

SCORE BY QUARTERS

Team	1st	2nd	3rd	4th	Total
Clemson	7	3	7	7	24
Texas	7	21	3	7	38

SCORING SUMMARY

Qtr	Time	Scoring Play	V-H
1st	08:14	CLM - #0 A.Williams 22 yd pass from #2 C.Klubnik (#81 N.Hauser kick), 12-75, 06:46	7-0
1st	02:04	TEX - #26 Q.Wisner 3 yd rush (#45 B.Auburn kick), 12-75, 06:10	7-7
2nd	12:49	TEX - #23 J.Blue 38 yd rush (#45 B.Auburn kick), 5-65, 02:04	7-14
2nd	07:26	TEX - #26 Q.Wisner 16 yd rush (#45 B.Auburn kick), 6-82, 02:57	7-21
2nd	01:33	CLM - #81 N.Hauser 32 yd FG, 7-40, 01:07	10-21
2nd	00:28	TEX - #85 G.Helm 19 yd pass from #3 Q.Ewers (#45 B.Auburn kick), 7-65, 01:05	10-28
3rd	08:10	TEX - #45 B.Auburn 22 yd FG, 14-71, 06:50	10-31
3rd	03:29	CLM - #21 J.Green 25 yd pass from #2 C.Klubnik (#81 N.Hauser kick), 4-55, 01:05	17-31
4th	11:43	CLM - #1 T.Moore 7 yd pass from #2 C.Klubnik (#81 N.Hauser kick), 10-64, 04:12	24-31
4th	10:48	TEX - #23 J.Blue 77 yd rush (#45 B.Auburn kick), 2-83, 00:51	24-38

TIME DETAILS

Kickoff time: 03:11 PM End of Game: 06:43 PM Total elapsed: 03:32

OFFICIALS

Referee: Ron Snodgrass Umpire: Robert Colosimo Linesman: Ric Hinkamper Line judge: Sergio DeHoyos Back judge: Robert Smith Jr. Field judge: Justin Nelson Side judge: Phil Hicks Center judge: Jason Nickleby Replay Official: Thomas Kissinger

WEATHER

Weather: Sunny 60 F Wind: East





FULL GAME

CLEMSON

RUSHING	No.	Gain	Loss	Net	TD	Lg	Avg
Adam Randall	4	47	3	44	0	41	11.0
Keith Adams Jr.	3	12	1	11	0	7	3.7
Phil Mafah	2	9	0	9	0	7	4.5
Jarvis Green	2	7	0	7	0	4	3.5
Cade Klubnik	13	38	33	5	0	11	0.4
Totals:	24	113	37	76	0	41	3.2

PASSING			C-A	-I	Yds	Т	C	Lor	ıg	Sack
Cade Klubnik			26-43	3-1	336	3		30)	3
	Tot	als:	26-43	3-1	336	3	1	30)	3
RECEIVING			TAR	No.	Yard	ls	YAC	רכ	D	Long
T.J. Moore			12	9	116	6	16		1	30
Jake Briningstool			6	4	69		24		0	28
Antonio Williams			7	4	66		35		1	22
Bryant Wesco Jr.			10	3	30		1		0	12
Jarvis Green			2	2	35		4		1	25
Phil Mafah			2	2	15		17		0	13
Keith Adams Jr.			1	1	4		6		0	4
Adam Randall			3	1	1		4		0	1
	Tot	als:	43	26	336	5	107	'	3	30
PUNTING			No.	Yds	Avg	L	ong	g I	n20	ТВ
Aidan Swanson			4	142	35.5	5	41		1	0
	als:	4	142	35.5	5	41		1	0	
RETURNS		Pun	t		Kicko	ff		Ir	ntero	cept
	No	Yds	s Lg	No	Yds	L	g I	No	Yd	s Lg
Antonio Williams	1	9	9	0	0	C)	0	0	0
Adam Randall	0	0	0	2	33	18	8	0	0	0
R.J. Mickens	0	0	0	0	0	C)	1	6	6
Totals:	1	9	9	2	33	18	8	1	6	6
FIELD GOALS			Qtr	Т	ime		Dist	:	Re	sult
Nolan Hauser			2nd	0	1:33		32		G	DOD
KICKOFFS			No.	Ya	rds	A	vg	Т	в	OB
Robert Gunn III			5	3	17	6	3.4		3	1
ALL-PURPOSE			Rush	Rc	v K	R	PR	1	R	Total
T.J. Moore			0	11	6 0)	0		0	116
I.J. WOOre			44 1 33			-	1	-	70	
Adam Randall			44	1	3	3	0		0	78
			44 0	1 66			0 9		0 0	78 75
Adam Randall					6 C)	-		-	-

Clemson - Cade Klubnik 1-0

Texas - Silas Bolden 1-0

TEXAS

RUSHING		No.	Gain	L	.oss	Ne	et	TD	Lg	Avg
Jaydon Blue		14	148		2	14	6	2	77	' 10.4
Quintrevion Wisner		15	110		0	11	0	2	22	7.3
Jerrick Gibson		9	37		2	35	5	0	21	3.9
Ryan Wingo		1	7		0	7		0	7	7.0
Arch Manning		3	3		3	0		0	3	0.0
Quinn Ewers		4	11		14	-3	3	0	11	-0.8
TEAM		2	0		3	-3	3	0	0	-1.5
	Totals:	48	316		24	29	2	4	77	6.1
PASSING	·	C	C-A-I	١	Yds	Т	D	Lo	ng	Sack
Quinn Ewers		17	'-24-1	:	202	1		4	3	2
	Totals:	: 17	'-24-1	:	202	1		4	3	2
RECEIVING		TA	R No).	Yard	s	YA	С	TD	Long
Gunnar Helm		7	6		77		3	5	1	19
Matthew Golden		4	2		49		3		0	43
Jaydon Blue		2	2		31		23	3	0	21
Ryan Wingo		4	2		23		23	3	0	13
DeAndre Moore Jr.		3	2		13		4		0	7
Quintrevion Wisner		3	2		0		1	1	0	6
Silas Bolden		1	1		9		2		0	9
	Totals	: 24	4 17	7	202	2	10	1	1	43

PUNTING			No.	Yds	Avg	Lo	ng	In20	ТВ
Michael Kern			1	42	42.0	4	2	0	0
	Tot	als:	1	42	42.0	4	2	0	0
RETURNS		Pun	t	H	Kickof	f		ntere	cept
	No	Yds	Lg	No	Yds	Lg	No	Yd	s Lg
Silas Bolden	1	0	0	0	0	0	0	0	0
Matthew Golden	0	0	0	1	17	17	0	0	0
Colin Simmons	0	0	0	0	0	0	1	-2	2 0
Totals:	1	0	0	1	17	17	1	-2	2 0
FIELD GOALS		-	Qtr	T	ime	Di	st	Result	
Bert Auburn			3rd	08	3:10	2	2	GOOD	
KICKOFFS		-	No.	Ya	rds	Avg	J	ΤВ	OB
Will Stone			7	44	44	63.4	1	2	0
ALL-PURPOSE		-	Rush	Rc	v KF	P	R	IR	Total
Jaydon Blue			146	31	0	()	0	177
Quintrevion Wisner			110	0	0	()	0	110
Gunnar Helm			0	77	0	()	0	77
Matthew Golden			0	49	17	()	0	66





FULL GAME	CLM	TEX
FIRST DOWNS	20	26
Rushing	4	13
Passing	15	10
Penalty	1	3
NET YARDS RUSHING	76	292
Rushing Attempts	24	48
Average Per Rush	3.2	6.1
Rushing Touchdowns	0	4
Yards Gained Rushing	113	316
Yards Lost Rushing	37	24
NET YARDS PASSING	336	202
Completions-Attempts-Int	26-43-1	17-24-1
Average Per Attempt	7.8	8.4
Average Per Completion	12.9	11.9
Passing Touchdowns	3	1
TOTAL OFFENSE YARDS	412	494
Total offense plays	67	72
Average Gain Per Play	6.1	6.9
Fumbles: Number-Lost	1-0	1-0
Penalties: Number-Yards	5-65	2-10
PUNTS-YARDS	4-142	1-42
Average Yards Per Punt	35.5	42.0
Net Yards Per Punt	35.5	33
Inside 20	1	0
50+ Yards	0	0
Touchbacks	0	0
Fair catch	3	0
KICKOFF-YARDS	5-317	7-444
Average Yards Per Kickoff	63.4	63.4
Net Yards Per Kickoff	39.6	41.6
Touchbacks	3	2
Fair Catch Yards	0	70
Punt returns: Number-Yards-TD	1-9-0	1-0-0
Average Per Return	9.0	0.0
Kickoff returns: Number-Yds-TD	2-33-0	1-17-0
Average Per Return	16.5	17.0
Interceptions: Number-Yds-TD	1-6-0	12-0
Fumble Returns: Number-Yds-TD	0-0-0	0-0-0
Miscellaneous Yards	0	0
Possession Time	27:04	32:56
1st Quarter	08:50	06:10
	06:30	08:30
2nd Quarter 3rd Quarter	04:36	10:24
4th Quarter		
	07:08	07:52
Third-Down Conversions	3-12	6-12
Fourth-Down Conversions	1-3	1-4
Red-Zone Scores-Chances	2-3	4-5
Touchdowns	1	3
Field goals	1	1
Sacks By: Number-Yards	2-14	3-29
PAT Kicks	3-3	5-5
2Pts Conversions	0-0	0-0
Field Goals	1-1	1-1
Points off Turnover	3	0





FULL GAME

# Name		Solo	Ast	Total	Sacks-Yds	TFL-Yds	FF	FR-Yds	Int-Yds	BrUp	Blks	QBH
47 Sammy Brown		6	5	11	0.0-0	1.0-1	0	0-0	0-0	0	0	0
17 Wade Woodaz		3	6	9	0.0-0	2.0-9	0	0-0	0-0	1	0	0
9 R.J. Mickens		5	3	8	0.0-0	0.5-1	0	0-0	1-6	1	0	1
55 Payton Page		4	4	8	0.0-0	0.0-0	0	0-0	0-0	0	0	0
20 Avieon Terrell		5	1	6	0.0-0	0.0-0	0	0-0	0-0	2	0	0
0 Barrett Carter		3	3	6	0.0-0	0.0-0	0	0-0	0-0	0	0	0
7 Khalil Barnes		3	2	5	0.0-0	0.0-0	0	0-0	0-0	0	0	0
19 DeMonte Capeh	art	1	4	5	0.0-0	0.5-0	0	0-0	0-0	0	0	0
11 Peter Woods		2	2	4	0.0-0	0.5-1	0	0-0	0-0	0	0	0
23 Ashton Hampton	ı	1	3	4	0.0-0	0.0-0	0	0-0	0-0	1	0	0
3 T.J. Parker		2	1	3	0.0-0	0.5-1	0	0-0	0-0	0	0	0
8 Tré Williams		2	0	2	2.0-14	2.0-14	0	0-0	0-0	0	0	0
45 Vic Burley		0	2	2	0.0-0	0.0-0	0	0-0	0-0	0	0	0
44 Cade Denhoff		1	0	1	0.0-0	0.0-0	0	0-0	0-0	0	0	0
10 Jeadyn Lukus		1	0	1	0.0-0	0.0-0	0	0-0	0-0	0	0	0
9 Jake Briningsto	bl	1	0	1	0.0-0	0.0-0	0	0-0	0-0	0	0	0
25 Ricardo Jones		1	0	1	0.0-0	0.0-0	0	0-0	0-0	0	0	0
15 Jahiem Lawson		0	1	1	0.0-0	0.0-0	0	0-0	0-0	0	0	0
99 A.J. Hoffler		0	1	1	0.0-0	0.0-0	0	0-0	0-0	0	0	0
90 Stephiylan Gree	n	0	0	0	0.0-0	0.0-0	0	0-0	0-0	0	0	1
	Totals	41	38	79	2.0-14	7.0-27	0	0-0	1-6	5	0	2

TEXAS

#	Name		Solo	Ast	Total	Sacks-Yds	TFL-Yds	FF	FR-Yds	Int-Yds	BrUp	Blks	QBH
0	Anthony Hill Jr.		7	2	9	0.0-0	0.0-0	0	0-0	0-0	0	0	0
5	Malik Muhammad		5	0	5	0.0-0	0.0-0	0	0-0	0-0	0	0	0
18	Liona Lefau		3	2	5	0.0-0	0.0-0	0	0-0	0-0	1	0	0
3	Jaylon Guilbeau		4	0	4	0.0-0	1.0-1	0	0-0	0-0	0	0	0
91	Ethan Burke		3	1	4	1.0-10	1.5-12	0	0-0	0-0	0	0	0
95	Alfred Collins		2	2	4	0.0-0	0.5-1	0	0-0	0-0	0	0	0
7	Jahdae Barron		3	0	3	0.0-0	0.0-0	0	0-0	0-0	2	0	1
25	Jelani McDonald		2	1	3	0.0-0	0.0-0	0	0-0	0-0	0	0	0
4	Andrew Mukuba		1	2	3	0.0-0	0.0-0	0	0-0	0-0	1	0	0
88	Barryn Sorrell		1	2	3	1.0-5	1.5-5	0	0-0	0-0	1	0	1
37	Morice Blackwell Jr.		2	0	2	0.0-0	0.0-0	0	0-0	0-0	0	0	0
16	Michael Taaffe		1	1	2	0.0-0	0.0-0	0	0-0	0-0	1	0	0
8	Trey Moore		1	1	2	0.0-0	0.0-0	0	0-0	0-0	0	0	1
15	Bill Norton		1	1	2	1.0-14	1.5-15	1	0-0	0-0	0	0	0
26	Ty'Anthony Smith		1	0	1	0.0-0	0.0-0	0	0-0	0-0	0	0	0
21	Ryan Niblett		1	0	1	0.0-0	0.0-0	0	0-0	0-0	0	0	0
9	Gavin Holmes		1	0	1	0.0-0	0.0-0	0	0-0	0-0	1	0	0
11	Colin Simmons		0	1	1	0.0-0	0.5-1	0	0-0	12	0	0	1
45	Vernon Broughton		0	1	1	0.0-0	0.5-2	0	0-0	0-0	1	0	0
33	David Gbenda		0	1	1	0.0-0	0.0-0	0	0-0	0-0	0	0	0
		Totals	39	18	57	3.0-29	7.0-37	1	0-0	12	8	0	4





CI EMSON

CLEMS	SON		TEXAS		
Pos	##	OFFENSE	Pos	##	OFFENSE
WR	0	Williams, Antonio	WR	0	Moore Jr., DeAndre
WR	1	Moore, T.J.	WR	2	Golden, Matthew
WR	12	Wesco Jr., Bryant	RB	26	Wisner, Quintrevion
QB	2	Klubnik, Cade	QB	3	Ewers, Quinn
OC	53	Linthicum, Ryan	WR	5	Wingo, Ryan
OL	64	Parks, Walker	OL	52	Campbell, DJ
RB	7	Mafah, Phil	OL	56	Williams, Cameron
OL	71	Leigh, Tristan	OL	65	Majors, Jake
OL	74	Tate, Marcus	OL	76	Conner, Hayden
OL	78	Miller, Blake	OL	78	Banks Jr., Kelvin
TE	9	Briningstool, Jake	TE	85	Helm, Gunnar
Pos	##	DEFENSE	Pos	##	DEFENSE
LB	0	Carter, Barrett	LB	0	Hill Jr., Anthony
DL	11	Woods, Peter	DB	16	Taaffe, Michael
LB	17	Woodaz, Wade	LB	18	Lefau, Liona
CB	20	Terrell, Avieon	DB	3	Guilbeau, Jaylon
CB	23	Hampton, Ashton	DB	4	Mukuba, Andrew
DE	3	Parker, T.J.	DL	45	Broughton, Vernon
DE	44	Denhoff, Cade	DB	5	Muhammad, Malik
LB	47	Brown, Sammy	DB	7	Barron, Jahdae
DT	55	Page, Payton	DL	8	Moore, Trey
S	7	Barnes, Khalil	DL	88	Sorrell, Barryn
S	9	Mickens, R.J.	DL	95	Collins, Alfred

Clemson

10-Lukus, Jeadyn, 11-Patt-Henry, Olsen, 14-Billings, Rob, 15-Lawson, Jahiem, 16-Hanafin, Ronan, 18-Kelley, Misun, 19-Capehart, DeMonte, 19-Adams Jr., Keith, 2-Lewis, Shelton, 21-Green, Jarvis, 22-Turner, Cole, 22-Crayton, Dee, 24-Venables, Tyler, 24-Eziomume, David, 25-Jones, Ricardo, 32-Anderson, Jamal, 38-Gunn III, Robert, 39-Swanson, Aidan, 44-Pope, Banks, 45-Florenzo, Philip, 45-Burley, Vic, 5-Sapp, Josh, 50-Cothran, Fletcher, 58-Caspersen, Holden, 6-Brown, Tyler, 73-Sewell, Harris, 8-Williams, Tré, 8-Randall, Adam, 81-Hauser, Nolan, 83-Earle, Hampton, 87-Bentancur, Christian, 88-Swinney, Clay, 90-Green, Stephiylan, 94-Pendergrass, Chapman, 96-O'Connell, Ronan, 99-Hoffler, A.J.

Texas

11-Simmons, Colin, 11-Bolden, Silas, 15-Stone, Will, 15-Norton, Bill, 16-Manning, Arch, 21-Niblett, Ryan, 23-Johnson-Rubell, Jordon, 23-Blue, Jaydon, 24-Roberson, Warren, 25-McDonald, Jelani, 26-Smith, Ty'Anthony, 33-Gbenda, David, 37-Blackwell Jr., Morice, 39-Kern, Michael, 45-Auburn, Bert, 54-Hutson, Cole, 58-St. Louis, Lance, 6-Black, Kobe, 67-Agbo, Malik, 74-Goosby, Trevor, 75-Chatman, Jaydon, 81-Davis, Juan, 83-Shannon, Spencer, 9-Holmes, Gavin, 9-Gibson, Jerrick, 91-Burke, Ethan, 92-Vasek, Colton, 99-Lole, Jermayne





CLEMSON

			Drive Sta	rted		Drive I	Ended	Consu	med
Team	Qtr	Spot	Time	Obtained	Spot	Time	How lost	PI - Yds	TOP
CLM	1st	CLM25	15:00	Kickoff	TEX00	08:14	*TOUCHDOWN	12 - 75	06:46
CLM		CLM25	02:04	Kickoff	CLM34	14:53	Punt	3 - 9	02:11
CLM	2nd	CLM19	12:44	Kickoff	TEX46	10:23	Punt	4 - 35	02:21
CLM		CLM20	07:22	Kickoff	CLM23	05:54	Interception	3 - 3	01:28
CLM		CLM18	04:09	Downs	CLM21	03:19	Punt	3 - 3	00:50
CLM		CLM46	02:40	Interception	TEX14	01:33	*FIELD GOAL	7 - 40	01:07
CLM		CLM25	00:28	Kickoff	CLM42	00:00	End of half	3 - 17	00:28
CLM	3rd	CLM25	08:10	Kickoff	CLM37	05:34	Punt	5 - 12	02:36
CLM		CLM45	04:34	Punt	TEX00	03:29	*TOUCHDOWN	4 - 55	01:05
CLM		CLM36	00:55	Downs	TEX00	11:43	*TOUCHDOWN	10 - 64	04:12
CLM	4th	CLM25	10:48	Kickoff	TEX02	07:24	Downs	9 - 73	03:24
CLM		CLM43	01:43	Downs	TEX26	01:16	Downs	5 - 31	00:27

Clemson	Q1	Q2	Q3	Q4	H1	H2	Total
Time of possession	08:50	06:30	04:36	07:08	15:20	11:44	27:04
3rd down conversions	2-3	0-4	0-2	1-3	2-7	1-5	3-12
Average field position	CLM25	CLM26	CLM35	CLM34	CLM25	CLM35	CLM29
4th down conversions	0-0	0-0	1-1	0-2	0-0	1-3	1-3

TEXAS

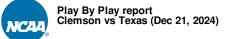
			Drive S	started	1		Driv	i	Consumed			
Team	Qtr	Spot	Time	Obta	ined	Spot	Time		How lost	PI - Yds	TOP	
TEX	1st	TEX25	08:14	Kick	off	CLM00	02:04		*TOUCHDOWN	12 - 75	06:10	
TEX	2nd	TEX35	14:53	Punt		CLM00	12:49		*TOUCHDOWN	5 - 65	02:04	
TEX		TEX18	10:23	Pu	nt	CLM00	07:26		*TOUCHDOWN	6 - 82	02:57	
TEX		CLM26	05:54	Interce	eption	CLM18	04:09		Downs	4 - 8	01:45	
TEX		TEX42	03:19	Pu	nt	TEX36	02:40		Interception	26	00:39	
TEX		TEX35	01:33	Kick	off	CLM00	00:28		*TOUCHDOWN	7 - 65	01:05	
TEX	3rd	TEX25	15:00	Kick	off	CLM04	08:10		*FIELD GOAL	14 - 71	06:50	
TEX		TEX22	05:34	Pu	nt	TEX22	04:34		Punt	3 - 0	01:00	
TEX		TEX25	03:29	Kick	off	CLM36	00:55		Downs	5 - 39	02:34	
TEX	4th	TEX17	11:39	Kick	off	CLM00	10:48		*TOUCHDOWN	2 - 83	00:51	
TEX		TEX02	07:24	Dov	/ns	CLM43	01:43		Downs	11 - 55	05:41	
TEX		TEX26	01:16	Dov	Ins	TEX23	00:00		End of half	23	01:16	
Texas				Q1	Q2	Q3		Q4	H1	H2	Total	
Time of pos	session			06:10	08:30	10:24		07:52	14:40	18:16	32:56	
3rd down co	onversions			1-2	1-2	2-5		2-3	2-4	4-8	6-12	
Average fie	ld position			TEX25	TEX41	TEX24		TEX15	TEX38	TEX20	TEX29	
4th down co	onversions			1-1	0-1	0-1		0-1	1-2	0-2	1-4	





			Drive Sta	rted	1	Drive I	Ended	Consumed			
Team	Qtr	Spot	Time	Obtained	Spot	Time	How lost	PI - Yds	TOP		
CLM	1st	CLM25	15:00	Kickoff	TEX00	08:14	*TOUCHDOWN	12 - 75	06:46		
TEX		TEX25	08:14	Kickoff	CLM00	02:04	*TOUCHDOWN	12 - 75	06:10		
CLM		CLM25	02:04	Kickoff	CLM34	14:53	Punt	3 - 9	02:11		
TEX	2nd	TEX35	14:53	Punt	CLM00	12:49	*TOUCHDOWN	5 - 65	02:04		
CLM		CLM19	12:44	Kickoff	TEX46	10:23	Punt	4 - 35	02:21		
TEX		TEX18	10:23	Punt	CLM00	07:26	*TOUCHDOWN	6 - 82	02:57		
CLM		CLM20	07:22	Kickoff	CLM23	05:54	Interception	3 - 3	01:28		
TEX		CLM26	05:54	Interception	CLM18	04:09	Downs	4 - 8	01:45		
CLM		CLM18	04:09	Downs	CLM21	03:19	Punt	3 - 3	00:50		
TEX		TEX42	03:19	Punt	TEX36	02:40	Interception	26	00:39		
CLM		CLM46	02:40	Interception	TEX14	01:33	*FIELD GOAL	7 - 40	01:07		
TEX		TEX35	01:33	Kickoff	CLM00	00:28	*TOUCHDOWN	7 - 65	01:05		
CLM		CLM25	00:28	Kickoff	CLM42	00:00	End of half	3 - 17	00:28		
TEX	3rd	TEX25	15:00	Kickoff	CLM04	08:10	*FIELD GOAL	14 - 71	06:50		
CLM		CLM25	08:10	Kickoff	CLM37	05:34	Punt	5 - 12	02:36		
TEX		TEX22	05:34	Punt	TEX22	04:34	Punt	3 - 0	01:00		
CLM		CLM45	04:34	Punt	TEX00	03:29	*TOUCHDOWN	4 - 55	01:05		
TEX		TEX25	03:29	Kickoff	CLM36	00:55	Downs	5 - 39	02:34		
CLM		CLM36	00:55	Downs	TEX00	11:43	*TOUCHDOWN	10 - 64	04:12		
TEX	4th	TEX17	11:39	Kickoff	CLM00	10:48	*TOUCHDOWN	2 - 83	00:51		
CLM		CLM25	10:48	Kickoff	TEX02	07:24	Downs	9 - 73	03:24		
TEX		TEX02	07:24	Downs	CLM43	01:43 Downs		11 - 55	05:41		
CLM		CLM43	01:43	Downs	TEX26	01:16	Downs	5 - 31	00:27		
TEX		TEX26	01:16	Downs	TEX23	00:00	End of half	23	01:16		





1st Quarter

Texas wins toss and defers; CLM will receive; TEX will defend North end-zone. #15 W.Stone kickoff 65 yards to the CLM00, Touchback. Clemson drive starts at 15:00 1-10 CLM25 No Huddle-Shotgun #2 C.Klubnik pass complete short left to #7 P.Mafah caught at CLM24, for 2 yards to the CLM27 (#0 A.Hill Jr.), out of bounds. P1 CLM27 No Huddle-Shotgun #2 C.Klubnik pass complete short right to #1 T.Moore caught at CLM36, for 13 yards to the CLM40 (#4 2-8 A.Mukuba; #18 L.Lefau), 1ST DOWN. 1-10 CLM40 No Huddle-Shotgun #2 C.Klubnik pass incomplete short left to #12 B.Wesco Jr. thrown to CLM50 broken up by #7 J.Barron. 2-10 CLM40 No Huddle-Shotgun #2 C.Klubnik pass complete short middle to #0 A.Williams caught at CLM43, for 8 yards to the CLM48 (#3 J.Guilbeau). CLM48 No Huddle-Shotgun #2 C.Klubnik rush right for 3 yards gain to the TEX49 (#0 A.Hill Jr.), out of bounds, 1ST DOWN. R2 3-2 1-10 TEX49 No Huddle-Shotgun #2 C.Klubnik pass complete short left to #12 B.Wesco Jr. caught at TEX40, for 9 yards to the TEX40 QB hurried by #11 C.Simmons (#18 L.Lefau). No Huddle-Shotgun #7 P.Mafah rush middle for 2 yards gain to the TEX38 (#91 E.Burke), 1ST DOWN. 2-1 TEX40 R3 No Huddle-Shotgun #7 P.Mafah rush middle for 7 yards gain to the TEX31 (#95 A.Collins). 1-10 TEX38 No Huddle-Shotgun #2 C.Klubnik pass complete short middle to #9 J.Briningstool caught at TEX25, for 6 yards to the TEX25 P4 2-3 TEX31 (#0 A.Hill Jr.), 1ST DOWN. (09:48) Timeout by CLM. 1-10 TEX25 No Huddle-Shotgun #2 C.Klubnik rush middle for 1 yard loss to the TEX26 (#3 J.Guilbeau). No Huddle-Shotgun #2 C.Klubnik rush middle for 4 yards gain to the TEX22 (#18 L.Lefau). 2-11 TEX26 No Huddle-Shotgun #2 C.Klubnik pass complete short middle to #0 A.Williams caught at TEX21, for 22 yards to the TEX00 P5 TEX22 3-7 TOUCHDOWN, clock 08:14, 1ST DOWN. TEX03 #81 N.Hauser kick attempt good (H: #88 C.Swinney, LS: #58 H.Caspersen). Clemson 7, Texas 0. 12 plays, 75 yards, 06:46 #38 R.Gunn III kickoff 65 yards to the TEX00, Touchback. Texas drive starts at 08:14 1-10 TEX25 No Huddle-Shotgun #26 Q.Wisner rush left for 5 yards gain to the TEX30 (#11 P.Woods; #23 A.Hampton). No Huddle-Shotgun #3 Q.Ewers pass complete short right to #26 Q.Wisner caught at TEX25, for 6 yards to the TEX36 (#20 P1 TEX30 2-5 A.Terrell), 1ST DOWN 1-10 TEX36 No Huddle-Shotgun #3 Q.Ewers pass complete short middle to #85 G.Helm caught at TEX41, for 13 yards to the TEX49 (#7 P2 K.Barnes), 1ST DOWN. 1-10 TEX49 No Huddle-Shotgun #3 Q.Ewers pass complete short middle to #5 R.Wingo caught at CLM48, for 13 yards to the CLM38 P3 (#23 A.Hampton), 1ST DOWN. 1-10 CLM38 No Huddle-Shotgun #3 Q.Ewers sacked for loss of 10 yards to the CLM48 (#8 T.Williams). 2-20 CLM48 No Huddle-Shotgun #3 Q Ewers pass complete short right to #5 R.Wingo caught at TEX49, for 10 yards to the CLM38 (#17 W.Woodaz; #20 A.Terrell). 3-10 CLM38 No Huddle-Shotgun #26 Q.Wisner rush right for 22 yards gain to the CLM16 (#20 A.Terrell), out of bounds, 1ST DOWN. R4 1-10 CLM16 No Huddle-Shotgun #26 Q.Wisner rush right for 2 yards gain to the CLM14 (#11 P.Woods) CLM14 No Huddle-Shotgun #3 Q.Ewers pass complete short left to #85 G.Helm caught at CLM10, for 6 yards to the CLM08 (#47 2-8 S.Brown) CLM08 No Huddle-Shotgun #23 J.Blue rush middle for 1 yard gain to the CLM07 (#47 S.Brown; #0 B.Carter). 3-2 CLM07 #9 J.Gibson rush middle for 4 yards gain to the CLM03 (#44 C.Denhoff), 1ST DOWN. 4-1 R5 1-G CLM03 No Huddle-Shotgun #26 Q.Wisner rush middle for 3 yards gain to the CLM00 TOUCHDOWN, clock 02:04. CLM03 #45 B.Auburn kick attempt good (H: #39 M.Kern, LS: #58 L.St. Louis). Clemson 7, Texas 7. 12 plays, 75 yards, 06:10 #15 W.Stone kickoff 64 yards to the CLM01 fair catch by #8 A.Randall at CLM01. Clemson drive starts at 02:04 1-10 CLM25 No Huddle-Shotgun #2 C.Klubnik sacked for loss of 5 yards to the CLM20 (#88 B.Sorrell). 2-15 CLM20 No Huddle-Shotgun #2 C.Klubnik pass complete short left to #8 A.Randall caught at CLM17, for 1 yard to the CLM21 (#18 L.Lefau; #88 B.Sorrell) 3-14 CLM21 No Huddle-Shotgun #2 C.Klubnik pass complete short left to #7 P.Mafah caught at CLM20, for 13 yards to the CLM34 (#0

3-14 CLM21 No Huddle-Shotgun #2 C.Klubnik pass complete short left to #7 P.Matan caught at CLI A.Hill Jr.), out of bounds.

		Time		1st D	owns		Conve	ersions			
Summary	Score	Poss	R	Р	Х	т	3rd	4td	Rushing	Passing	Penalties
Clemson	7	08:50	2	3	0	5	2-3	0-0	6-10	8-9-0-74	0-0
Texas	7	06:10	2	3	0	5	1-2	1-1	7-27	5-5-0-48	0-0



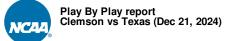


7-7

FIRST QUARTER Score FIRST DOWNS RUSHES-YARDS (NET) PASSING YDS (NET) Passes Cmp-Att-Int TOTAL OFFENSE PLAYS Fumble Returns-Yards Punt Returns-Yards Kickoff Returns-Yards Interception Returns-Yards	-YAR	IDS							CLM 7				TEX 7	[
FIRST DOWNS RUSHES-YARDS (NET) PASSING YDS (NET) Passes Cmp-Att-Int TOTAL OFFENSE PLAYS Fumble Returns-Yards Punt Returns-Yards Kickoff Returns-Yards	S-YAR	IDS											7		
RUSHES-YARDS (NET) PASSING YDS (NET) Passes Cmp-Att-Int TOTAL OFFENSE PLAYS Fumble Returns-Yards Punt Returns-Yards Kickoff Returns-Yards	-YAR	IDS													
PASSING YDS (NET) Passes Cmp-Att-Int TOTAL OFFENSE PLAYS Fumble Returns-Yards Punt Returns-Yards Kickoff Returns-Yards	-YAR	IDS							5				5		
Passes Cmp-Att-Int TOTAL OFFENSE PLAYS Fumble Returns-Yards Punt Returns-Yards Kickoff Returns-Yards	-YAR	DS							6-10				7-27	7	
TOTAL OFFENSE PLAYS Fumble Returns-Yards Punt Returns-Yards Kickoff Returns-Yards	-YAR	DS							74				48		
Fumble Returns-Yards Punt Returns-Yards Kickoff Returns-Yards	-YAR	DS							8-9-0				5-5-0)	
Punt Returns-Yards Kickoff Returns-Yards									15-84				12-7	5	
Kickoff Returns-Yards									0-0				0-0		
									0-0				0-0		
Interception Beturns-Vards									0-0				0-0		
interception neturns-raius									0-0				0-0		
Punts (Number-Avg)									0-0.0				0-0.0	C	
Fumbles-Lost									0-0				0-0		
Penalties-Yards									0-0				0-0		
Possession Time									08:50				06:1	0	
Third-Down Conversions									2 of 3				1 of	2	
Fourth-Down Conversions									0 of 0				1 of	1	
Red-Zone Scores-Chances									0-0				1-1		
	С	LEMS	SON							TEX	AS				
Rushing N	o. (Gain	Loss	Net	TD	Lg	Avg	Rushing	No.	Gain	Loss	Net	TD	Lg	Avg
Phil Mafah 2	2	9	0	9	0	7	4.5	Quintrevion Wisner	4	32	0	32	1	22	8.0
Cade Klubnik	1	7	6	1	0	4	0.2	Jerrick Gibson	1	4	0	4	0	4	4.0
								Jaydon Blue	1	1	0	1	0	1	1.0
								Quinn Ewers	1	0	10	-10	0	0	-10.0
Passing	C-A-I	Yd	ls	TD	Long	J	Sack	Passing	C-A-I	Y	′ds 1	D	Lon	g	Sack
Cade Klubnik	8-9-0	74	4	1	22		1	Quinn Ewers	5-5-0		48	0	13		1
Receiving T	AR	No.	Yards	s YA	AC	TD	Long	Receiving	TAR	No.	Yards	Y	AC	TD	Long
Antonio Williams	2	2	30	2	:6	1	22	Ryan Wingo	2	2	23	2	23	0	13
Phil Mafah	2	2	15	1	7	0	13	Gunnar Helm	2	2	19		10	0	13
T.J. Moore	1	1	13	4	4	0	13	Quintrevion Wisner	1	1	6		11	0	6
Bryant Wesco Jr.	2	1	9	(0	0	9								
Punting N	lo.	Yds	Avg	Lor	ng	In20	ТВ	Punting	No.	Yds	Avg	Lo	ng	In20	ТВ
Punt Returns	No.	١	Yards		TD	L	ong	Punt Returns	No.		Yards		TD	L	ong
Kick Returns	No.	١	Yards		TD	L	.ong	Kick Returns	No.		Yards		TD	L	ong
Tackles	UA-A	١	Total	:	Sacks		TFL	Tackles	UA-	4	Total		Sacks	;	TFL
Avieon Terrell	2-1		3		0.0		0.0	Anthony Hill Jr.	4-0		4		0.0		0.0
Ashton Hampton	1-1		2		0.0		0.0	Liona Lefau	2-2		4		0.0		0.0
Peter Woods	1-1		2		0.0		0.0	Barryn Sorrell	1-1		2		1.0		1.0
Sammy Brown	1-1		2		0.0		0.0	Jaylon Guilbeau	2-0		2		0.0		1.0
Qtr Time Scoring Play															V-H

1st 02:04 TEX - #26 Q.Wisner 3 yd rush (#45 B.Auburn kick), 12-75, 06:10

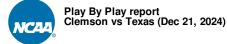




2nd Quarter

4-1 CLM34 #39 A.Swanson punt 31 yards to the TEX35 fair catch by #11 S.Bolden at TEX35.

4-1	CLM34	#39 A.Swanson punt 31 yards to the TEX35 fair catch by #11 S.Bolden at TEX35. 3 plays, 9 yards, 02:11	
		starts at 14:53	
1-10	TEX35	No Huddle-Shotgun #26 Q.Wisner rush middle for 1 yard gain to the TEX36 (#15 J.Lawson; #17 W.Woodaz).	DC
2-9 1-10	TEX36	No Huddle-Shotgun #26 Q.Wisner rush right for 12 yards gain to the TEX48 (#9 R.Mickens), 1ST DOWN. No Huddle-Shotgun #26 Q.Wisner rush right for 7 yards gain to the CLM45 (#7 K.Barnes; #99 A.Hoffler).	R6
2-3	CLM45	No Huddle-Shotgun #5 R.Wingo rush left for 7 yards gain to the CLM38 (#7 K.Barnes), 1ST DOWN.	R7
1-10	CLM38 CLM03	No Huddle-Shotgun #23 J.Blue rush right for 38 yards gain to the CLM00 TOUCHDOWN, clock 12:49, 1ST DOWN. #45 B.Auburn kick attempt good (H: #39 M.Kern, LS: #58 L.St. Louis).	R8
	OLINIOO	Clemson 7, Texas 14.	
		5 plays, 65 yards, 02:04	
Clem	son driv	#15 W.Stone kickoff 64 yards to the CLM01 #8 A.Randall return 18 yards to the CLM19 (#26 T.Smith). e starts at 12:44	
1-10 1-10	CLM19 TEX40	No Huddle-Shotgun #8 A.Randall rush middle for 41 yards gain to the TEX40 (#4 A.Mukuba), out of bounds, 1ST DOWN. No Huddle-Shotgun #8 A.Randall rush middle for 4 yards gain to the TEX36 (#16 M.Taaffe). No Huddle-Shotgun #2 C.Klubnik sacked for loss of 10 yards to the TEX46 (#91 E.Burke).	R6
3-16	TEX46	(10:35) Timeout by CLM. No Huddle-Shotgun #2 C.Klubnik pass incomplete short middle to #12 B.Wesco Jr. thrown to TEX34 broken up by #7	
4-16	TEX46	J.Barron. #39 A.Swanson punt 33 yards to the TEX13 fair catch by #11 S.Bolden at TEX13 PENALTY CLM Illegal Shift 5 yards from TEX13 to TEX18.	
		4 plays, 35 yards, 02:21	
		starts at 10:23 No Huddle-Shotgun #3 Q.Ewers pass complete short left to #11 S.Bolden caught at TEX25, for 9 yards to the TEX27 (#20	
		A.Terrell).	
		No Huddle-Shotgun #23 J.Blue rush right for 2 yards gain to the TEX29 (#0 B.Carter), 1ST DOWN. No Huddle-Shotgun #3 Q.Ewers pass complete deep middle to #2 M.Golden caught at CLM28, for 43 yards to the CLM28 (#20 A.Terrell), 1ST DOWN.	R9 P10
2-4	CLM22 CLM16	No Huddle-Shotgun #26 Q.Wisner rush right for 6 yards gain to the CLM22 (#17 W.Woodaz; #19 D.Capehart). No Huddle-Shotgun #26 Q.Wisner rush right for 6 yards gain to the CLM16 (#10 J.Lukus), 1ST DOWN. No Huddle-Shotgun #26 Q.Wisner rush right for 16 yards gain to the CLM00 TOUCHDOWN, clock 07:26, 1ST DOWN. #45 B.Auburn kick attempt good (H: #39 M.Kern, LS: #58 L.St. Louis).	R11 R12
	01.000	Clemson 7, Texas 21.	
Clem	son driv	6 plays, 82 yards, 02:57 #15 W.Stone kickoff 60 yards to the CLM05 #8 A.Randall return 15 yards to the CLM20 (#21 R.Niblett). e starts at 07:22	
1-10	CLM20	No Huddle-Shotgun #2 C.Klubnik rush middle for 6 yards gain to the CLM26 (#25 J.McDonald).	
2-4 3-7		No Huddle-Shotgun #8 A.Randall rush left for 3 yards loss to the CLM23 (#91 E.Burke; #11 C.Simmons). No Huddle-Shotgun #2 C.Klubnik pass intercepted by #11 C.Simmons at CLM24 broken up by #88 B.Sorrell #11 C.Simmons return for loss of 2 yards to the CLM26 (#9 J.Briningstool). <i>3 plays, 3 yards, 01:28</i>	
		starts at 05:54	
		No Huddle-Shotgun #23 J.Blue rush left for 8 yards gain to the CLM18 (#7 K.Barnes; #23 A.Hampton). No Huddle-Shotgun #23 J.Blue rush middle for 1 yard gain to the CLM17 (#55 P.Page).	
3-1 4-1		#9 J.Gibson rush middle for 0 yards to the CLM17 (#0 B.Carter; #17 W.Woodaz). #23 J.Blue rush left for 1 yard loss to the CLM18 (#47 S.Brown), TURNOVER ON DOWNS. 4 plays. 8 yards. 01:45	
		e starts at 04:09	
1-10	CLM18	No Huddle-Shotgun #2 C.Klubnik pass complete short left to #1 T.Moore caught at CLM15, for 3 yards to the CLM21 (#25 J.McDonald).	
2-7	CLM21	No Huddle-Shotgun #2 C.Klubnik pass incomplete short right to #0 A.Williams thrown to CLM27. The previous play is under automatic review - "Incomplete pass". PLAY STANDS.	
3-7	CLM21	No Huddle-Shotgun #2 C.Klubnik pass incomplete short middle to #12 B.Wesco Jr. thrown to CLM26 broken up by #45 V.Broughton.	
4-7	CLM21	#39 A.Swanson punt 37 yards to the TEX42 muffed by #11 S.Bolden at TEX42 recovered by TEX #11 S.Bolden at TEX42, End Of Play.	
T	a aladaaa a	3 plays, 3 yards, 00:50	
		starts at 03:19 No Huddle-Shotgun #3 Q.Ewers pass complete short right to #26 Q.Wisner caught at TEX36, for 6 yards loss to the TEX36	
	TEX36	QB hurried by #90 S.Green (#17 W.Woodaz). No Huddle-Shotgun #3 Q.Ewers pass intercepted by #9 R.Mickens at TEX45 #9 R.Mickens return 6 yards to the TEX39,	
		End Of Play PENALTY CLM Personal Foul (#8 T.Williams) 15 yards from TEX39 to CLM46. 2 plays, -6 yards, 00:39	
		e starts at 02:40	דם
		No Huddle-Shotgun #2 C.Klubnik pass complete short middle to #0 A.Williams caught at TEX45, for 18 yards to the TEX36 (#3 J.Guilbeau), 1ST DOWN.	P7
	TEX36	No Huddle-Shotgun #2 C.Klubnik rush middle for 5 yards gain to the TEX31 (#0 A.Hill Jr.). (02:00) Timeout.	Do
2-5	TEX31	No Huddle-Shotgun #2 C.Klubnik pass complete short left to #12 B.Wesco Jr. caught at TEX20, for 12 yards to the TEX19 (#5 M.Muhammad), 1ST DOWN.	P8
		No Huddle-Shotgun #2 C.Klubnik pass incomplete short left to #9 J.Briningstool thrown to TEX25 broken up by #18 L.Lefau. No Huddle-Shotgun #2 C.Klubnik rush middle for 5 yards gain to the TEX14 (#0 A.Hill Jr.; #8 T.Moore). (01:43) Timeout by TEX.	
3-5	TEX14	No Huddle-Shotgun #2 C.Klubnik pass incomplete short right to #12 B.Wesco Jr. thrown to TEX10.	
		POWERED BY genius sports	



4-5	TEX14	#81 N.Hauser field goal attempt from 32 yards GOOD (H: #88 C.Swinney, LS: #58 H.Caspersen), clock 01:33.									
		Clemson 10, Texas 21.									
7 plays, 40 yards, 01:07											
		#38 R.Gunn III kickoff 57 yards to the TEX08, out of bounds at TEX08.									
Теха	s drive s	starts at 01:33									
1-10	TEX35	No Huddle-Shotgun #3 Q.Ewers pass incomplete short left to #5 R.Wingo thrown to TEX45 broken up by #20 A.Terrell.									
2-10	TEX35	No Huddle-Shotgun #3 Q.Ewers pass complete short middle to #23 J.Blue caught at TEX33, for 21 yards to the CLM44 (#7	P13								
		K.Barnes), 1ST DOWN.									
1-10	CLM44	No Huddle-Shotgun #23 J.Blue rush left for 7 yards gain to the CLM37 (#3 T.Parker).									
2-3	CLM37	No Huddle-Shotgun #3 Q.Ewers pass incomplete short middle to #85 G.Helm thrown to CLM25 broken up by #9 R.Mickens.									
3-3	CLM37	No Huddle-Shotgun #3 Q.Ewers rush middle for 11 yards gain to the CLM26 (#47 S.Brown), 1ST DOWN.	R14								
1-10	CLM26	No Huddle-Shotgun #3 Q.Ewers pass complete short right to #0 D.Moore Jr. caught at CLM21, for 7 yards to the CLM19									
		(#47 S.Brown).									
		(00:33) Timeout by TEX.									
2-3	CLM19	No Huddle-Shotgun #3 Q.Ewers pass complete short middle to #85 G.Helm caught at CLM00, for 19 yards to the CLM00	P15								
		TOUCHDOWN, clock 00:28, 1ST DOWN.									
	CLM03	#45 B.Auburn kick attempt good (H: #39 M.Kern, LS: #58 L.St. Louis).									
		Clemson 10, Texas 28.									
		7 plays, 65 yards, 01:05									
		#15 W.Stone kickoff 62 yards to the CLM03 fair catch by #8 A.Randall at CLM03.									
Clem	son driv	re starts at 00:28									

1-10 CLM25 No Huddle-Shotgun #21 J.Green rush middle for 3 yards gain to the CLM28 (#8 T.Moore).
2-7 CLM28 No Huddle-Shotgun #2 C.Klubnik pass complete short middle to #21 J.Green caught at CLM34, for 10 yards to the CLM38 (#0 A.Hill Jr.), 1ST DOWN. (00:06) Timeout by CLM.
1 10 CLM38 (Ho A.Hill Shotgun #21 L Crean rush middle for 4 yards pain to the CLM38 (#0 A.Hill Jr.), 1ST DOWN. P9

1-10 CLM38 No Huddle-Shotgun #21 J.Green rush middle for 4 yards gain to the CLM42 (#95 A.Collins). *3 plays, 17 yards, 00:28*

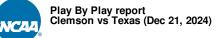
		Time		1st D	owns		Conve	ersions			
Summary	Score	Poss	R	Р	Х	т	3rd	4td	Rushing	Passing	Penalties
Clemson	3	06:30	1	3	0	4	0-4	0-0	9-55	4-10-1-43	2-20
Texas	21	08:30	7	3	0	10	1-2	0-1	15-121	6-9-1-93	0-0





SECOND QUARTER								CLM				TEX		
Score								3				21		
FIRST DOWNS								4				10		
RUSHES-YARDS (NE	T)							9-55				15-12	1	
PASSING YDS (NET))							43				93		
Passes Cmp-Att-Int							4	4-10-1				6-9-1		
TOTAL OFFENSE PL	AYS-YA	RDS						19-98				24-21	4	
Fumble Returns-Yards	3							0-0				0-0		
Punt Returns-Yards								0-0				1-0		
Kickoff Returns-Yards	i							2-33				0-0		
nterception Returns-Y	'ards							1-6				12		
Punts (Number-Avg)							÷	3-33.7				0-0.0)	
Fumbles-Lost								0-0				1-0		
Penalties-Yards								2-20				0-0		
Possession Time								06:30				08:30)	
Third-Down Conversio	ns							0 of 4				1 of 2		
Fourth-Down Conversi	ions							0 of 0				0 of 1	l	
Red-Zone Scores-Cha	inces							1-1				2-3		
		CLEM	SON						TEX	AS				
Rushing	No.	Gain	Loss	Net	TD Lg	Avg	Rushing	No.	Gain	Loss	Net	TD	Lg	Av
Adam Randall	3	45	3	42	0 41	14.0	Jaydon Blue	6	56	1	55	1	38	9.
Jarvis Green	2	7	0	7	0 4	3.5	Quintrevion Wisner	6	48	0	48	1	16	8.
Cade Klubnik	4	16	10	6	0 6	1.5	Quinn Ewers	1	11	0	11	0	11	11.
							Ryan Wingo	1	7	0	7	0	7	7.
														Cool
Passing	C-A	-1	Yds	TD	Long	Sack	Passing	C-A-	I Y	′ds T	D	Long	J	Sack
	C-A 4-10		Yds 43	TD	Long 18	Sack 1	Passing Quinn Ewers	C-A- 6-9-1			D	Long 43	1	0
Cade Klubnik	-			0	18			-				43	I TD	0
Passing Cade Klubnik Receiving Antonio Williams	4-10-	-1	43	0	18	1	Quinn Ewers	6-9-1		93	1	43 . C		0
Cade Klubnik Receiving Antonio Williams	4-10- TAR	-1 No.	43 Yards	0 YAC	18 TD	1 Long	Quinn Ewers Receiving	6-9-1 TAR	No.	93 Yards	I YA	43 . c	TD	0 Long
Cade Klubnik Receiving	4-10- TAR 3	-1 No. 1	43 Yards 18	0 YAC 9	18 5 TD 0	1 Long 18	Quinn Ewers Receiving Matthew Golden	6-9-1 TAR 1	No. 1	93 · · · · · · · · · · · · · · · · · · ·	1 YA 0	43 .c ·	TD 0	Long 43
Cade Klubnik Receiving Antonio Williams Bryant Wesco Jr.	4-10 TAR 3 4	-1 No. 1 1	43 Yards 18 12	0 YAC 9 1	18 TD 0 0	1 Long 18 12	Quinn Ewers Receiving Matthew Golden Jaydon Blue	6-9-1 TAR 1 1	No. 1 1	93 Yards 43 21	I YA 0 23	43 .C	TD 0 0	0 Long 43 21
Cade Klubnik Receiving Antonio Williams Bryant Wesco Jr. Jarvis Green T.J. Moore	4-10- TAR 3 4 1	-1 No. 1 1 1	43 Yards 18 12 10	0 9 1 4	18 TD 0 0 0 0 0	1 Long 18 12 10	Quinn Ewers Receiving Matthew Golden Jaydon Blue Gunnar Helm	6-9-1 TAR 1 1 2	No. 1 1 1	93 Yards 43 21 19	1 YA 0 23 0	43 .c	TD 0 0 1	0 Long 43 21 19
Cade Klubnik Receiving Antonio Williams Bryant Wesco Jr. Jarvis Green T.J. Moore Punting	4-10- TAR 3 4 1 1	-1 No. 1 1 1 1 1	43 Yards 18 12 10 3	0 9 1 4 6	18 TD 0 0 0 0 0	1 Long 18 12 10 3	Quinn Ewers Receiving Matthew Golden Jaydon Blue Gunnar Helm Silas Bolden	6-9-1 TAR 1 1 2 1	No. 1 1 1 1	93 Yards 43 21 19 9	1 YA 0 23 0 2	43 .c	TD 0 0 1 0	0 Long 43 21 19 9
Cade Klubnik Receiving Antonio Williams Bryant Wesco Jr. Jarvis Green	4-10- TAR 3 4 1 1 No.	-1 No. 1 1 1 1 1 Yds	43 Yards 18 12 10 3 Avg	0 9 1 4 6 Long	18 TD 0 0 0 0 In20 1	1 Long 18 12 10 3 TB	Quinn Ewers Receiving Matthew Golden Jaydon Blue Gunnar Helm Silas Bolden	6-9-1 TAR 1 1 2 1	No. 1 1 1 1	93 Yards 43 21 19 9	1 7 0 23 0 2 2 Lon	43 .c	TD 0 1 0 In20	0 Long 43 21 19 9
Cade Klubnik Receiving Antonio Williams Bryant Wesco Jr. Jarvis Green T.J. Moore Punting Aidan Swanson	4-10- TAR 3 4 1 1 No. 3	-1 No. 1 1 1 1 1 Yds	43 Yards 18 12 10 3 Avg 33.7	0 9 1 4 6 Long 37	18 TD 0 0 0 0 In20 1	1 Long 18 12 10 3 TB 0	Quinn Ewers Receiving Matthew Golden Jaydon Blue Gunnar Helm Silas Bolden Punting	6-9-1 TAR 1 1 2 1 No.	No. 1 1 1 1	93 Yards 43 21 19 9 Avg	1 YA 0 23 0 2 Lon	43 .C ·	TD 0 1 0 In20	0 Long 43 21 19 9 TE
Cade Klubnik Receiving Antonio Williams Bryant Wesco Jr. Jarvis Green T.J. Moore Punting Aidan Swanson	4-10- TAR 3 4 1 1 No. 3	-1 No. 1 1 1 1 1 Yds	43 Yards 18 12 10 3 Avg 33.7	0 9 1 4 6 Long 37	18 TD 0 0 0 In20 1 0	1 Long 18 12 10 3 TB 0	Quinn Ewers Receiving Matthew Golden Jaydon Blue Gunnar Helm Silas Bolden Punting Punt Returns	6-9-1 TAR 1 1 2 1 No.	No. 1 1 1 1	93 Yards 43 21 19 9 Avg Yards	1 0 23 0 2 Lon	43 .C · .3 .g	TD 0 1 0 In20	0 Long 43 21 19 9 TE
Cade Klubnik Receiving Antonio Williams Bryant Wesco Jr. Jarvis Green T.J. Moore Punting Aidan Swanson Punt Returns	4-10- TAR 3 4 1 1 No. 3 No.	-1 No. 1 1 1 1 1 Yds	43 Yards 18 12 10 3 Avg 33.7 Yards	0 9 1 4 6 Long 37	18 TD 0 0 0 In20 1 0 1 0	1 Long 18 12 10 3 TB 0 Long	Quinn Ewers Receiving Matthew Golden Jaydon Blue Gunnar Helm Silas Bolden Punting Punt Returns Silas Bolden	6-9-1 TAR 1 1 2 1 No. No.	No. 1 1 1 1	93 Yards 43 21 19 9 Avg Yards 0	1 0 23 0 2 Lon	43 .C · .3 .g .fD .0	TD 0 1 0 In20	0 Long 43 21 19 9 TE ong 0
Cade Klubnik Receiving Antonio Williams Bryant Wesco Jr. Jarvis Green T.J. Moore Punting Aidan Swanson Punt Returns Kick Returns	4-10- TAR 3 4 1 1 No. 3 No. No. 2	-1 No. 1 1 1 1 1 Yds 101	43 Yards 18 12 10 3 Avg 33.7 Yards Yards 33	0 9 1 4 6 Long 37 TE	18 TD 0 0 0 0 In20 1 0 1 0 1	1 Long 18 12 10 3 TB 0 Long 18	Quinn Ewers Receiving Matthew Golden Jaydon Blue Gunnar Helm Silas Bolden Punting Punt Returns Silas Bolden	6-9-1 TAR 1 1 2 1 No. No.	No. 1 1 1 1 Yds	93 Yards 43 21 19 9 Avg Yards 0	1 YA 0 23 0 2 Lon 1	43 .C · .3 .g .fD .0	TD 0 1 0 In20	0 Long 43 21 19 9 TI ong 0 ong
Cade Klubnik Receiving Antonio Williams Bryant Wesco Jr. Jarvis Green T.J. Moore Punting Aidan Swanson Punt Returns Kick Returns Adam Randall Tackles	4-10 TAR 3 4 1 1 No. 3 No. No.	-1 No. 1 1 1 1 Yds 101	43 Yards 18 12 10 3 Avg 33.7 Yards Yards	0 9 1 4 6 Long 37 TE 7 0 8 8	18 TD 0 0 0 In20 1 0 1 0	1 Long 18 12 10 3 TB 0 Long	Quinn Ewers Receiving Matthew Golden Jaydon Blue Gunnar Helm Silas Bolden Punting Punt Returns Silas Bolden Kick Returns Tackles	6-9-1 TAR 1 1 2 1 No. No. 1 No.	No. 1 1 1 1 Yds	93 Yards 43 21 19 9 Avg Yards 0 Yards	1 YA 0 23 0 2 Lon 1	43 .C · .3 .g .fD .0 .fD	TD 0 1 0 In20	0 Long 43 21 19 9 TI ong 0 ong
Cade Klubnik Receiving Antonio Williams Bryant Wesco Jr. Jarvis Green T.J. Moore Punting Aidan Swanson Punt Returns Kick Returns Adam Randall Tackles Khalil Barnes	4-10- TAR 3 4 1 1 No. 3 No. 2 UA- 2-2	-1 No. 1 1 1 1 Yds 101	43 Yards 18 12 10 3 Avg 33.7 Yards Yards 33 Total	0 9 1 4 6 Long 37 TC TC 0 0 Sa	18 TD 0 0 0 In20 1 0 0 0 0 0 0 0 0 0 0 0 0 0	1 Long 18 12 10 3 TB 0 Long 18 TFL 0.0	Quinn Ewers Receiving Matthew Golden Jaydon Blue Gunnar Helm Silas Bolden Punting Punt Returns Silas Bolden Kick Returns Tackles Anthony Hill Jr.	6-9-1 TAR 1 1 2 1 No. 1 No. 1 No. 2-1	No. 1 1 1 Yds	93 Yards 43 21 19 9 Avg Yards 0 Yards Vards	1 YA 0 23 0 2 Lon 1	43 43 9 9 7 0 7 0 7 0 7 0 7 0 7 0 7 0 7 0 7 0 7 0 7 0 7 0 7 0 7 0 7 7 7 7 7 7 7 7 7 7 7 7 7	TD 0 1 0 In20	0 Lon, 43 21 19 9 TI 0 0 0 0 0 TFL 0.0
Cade Klubnik Receiving Antonio Williams Bryant Wesco Jr. Jarvis Green T.J. Moore Punting Aidan Swanson Punt Returns Kick Returns Adam Randall Tackles Kade Woodaz	4-10- TAR 3 4 1 1 No. 3 No. 2 UA-	-1 No. 1 1 1 1 1 Yds 101 A	43 Yards 18 12 10 3 Avg 33.7 Yards Yards 33 Total 4	0 9 1 4 6 Long 37 TE 0 0 Sa 0 0 0 0 0 0 0 0 0 0 0 0 0	18 TD 0 0 0 In20 1 0 1 0 1 0 1 0 1 0 1 0 0 0 0 0 0 0 0 0 0 0 0 0	1 Long 18 12 10 3 TB 0 Long 18 TFL	Quinn Ewers Receiving Matthew Golden Jaydon Blue Gunnar Helm Silas Bolden Punting Punt Returns Silas Bolden Kick Returns Tackles	6-9-1 TAR 1 1 2 1 No. No. 1 No. UA-	No. 1 1 1 Yds	93 Yards 43 21 19 9 Avg Avg Yards 0 Yards Yards 3	1 YA 0 23 0 2 Lon 1	43 G G G TD C C C C C C C C C C C C C	TD 0 1 0 In20	0 Long 43 19 9 TE 0 0 0 0 0 0 0 0 0 0 0 0 0 0 0 0 0 0
Cade Klubnik Receiving Antonio Williams Bryant Wesco Jr. Jarvis Green T.J. Moore Punting Aidan Swanson Punt Returns Kick Returns Adam Randall Tackles Khalil Barnes Wade Woodaz Sammy Brown	4-10 TAR 3 4 1 1 No. 3 No. 2 UA- 2-2 1-3	-1 No. 1 1 1 1 Yds 101 A 2 3	43 Yards 18 12 10 3 3 Avg 33.7 Yards Yards 33 Total 4 4	0 9 1 4 6 Long 37 TE 0 0 Sa 0 0 0 0 0 0 0 0 0 0 0 0 0	IB 18 0 0 0 0 0 0 1 0 1 0 1 0 1 0 0 0 0 0 0 0 0 0 0 0	1 Long 18 12 10 3 TB 0 Long 18 TFL 0.0 1.0 1.0	Quinn Ewers Receiving Matthew Golden Jaydon Blue Gunnar Helm Silas Bolden Punting Punt Returns Silas Bolden Kick Returns Tackles Anthony Hill Jr. Ethan Burke Jelani McDonald	6-9-1 TAR 1 1 2 1 No. No. 1 No. UA- 2-1 1-1	No. 1 1 1 Yds A	93 Yards 43 21 19 9 Avg Avg Yards Vards Vards 3 2	1 YA 0 23 0 2 Lon 1	43 43 3 9 7 0 7 0 7 0 7 0 7 0 7 0 1.0	TD 0 1 0 In20	0 Long 43 21 19 9 TI 0 0 0 0 0 0 0 1.5 0.0
Cade Klubnik Receiving Antonio Williams Bryant Wesco Jr. Jarvis Green F.J. Moore Punting Aidan Swanson Punt Returns Kick Returns Kick Returns Kick Barnes Khalil Barnes Wade Woodaz Sammy Brown Avieon Terrell	4-10 TAR 3 4 1 1 No. 3 No. 2 UA- 2-2 1-3 3-0 2-0	-1 No. 1 1 1 1 Yds 101 A 2 3	43 Yards 18 12 10 3 4 vg 33.7 Yards Yards 33 Yards 33 Total 4 4 4 3	0 9 1 4 6 Long 37 TE 0 0 Sa 0 0 0 0 0 0 0 0 0 0 0 0 0	18 18 0 0 0 0 0 0 1 0 1 0 1 0 1 0 1 0 1 0 1 0 1 0 0 0 0 0 0 0 0 0	1 Long 18 12 10 3 TB 0 Long 18 TFL 0.0 1.0	Quinn Ewers Receiving Matthew Golden Jaydon Blue Gunnar Helm Silas Bolden Punting Punt Returns Silas Bolden Kick Returns Tackles Anthony Hill Jr. Ethan Burke	6-9-1 TAR 1 1 2 1 No. No. 1 No. 2-1 2-1 1-1 2-0	No. 1 1 1 Yds A	93 Yards 43 21 19 9 Avg Avg Vards 0 Yards 10 Yards 2 2	1 YA 0 23 0 2 Lon 1	43 43 9 9 7 0 7 0 0 7 0 0 1.0 0.0 1.0 0.0	TD 0 1 0 In20	0 Lon 43 21 19 9 T 0 0 0 0 0 0 0 0 0 0 0 0 0
Cade Klubnik Receiving Antonio Williams Bryant Wesco Jr. Jarvis Green T.J. Moore Punting Aidan Swanson Punt Returns Kick Returns Kick Returns Kick Barnes Kalil Barnes Wade Woodaz Sammy Brown Avieon Terrell Qtr Time Scoring	4-10 TAR 3 4 1 1 No. 3 No. 2 UA- 2-2 1-3 3-0 2-0 Play	-1 No. 1 1 1 1 Yds 101 0 4	43 Yards 18 12 10 3 3 Avg 33.7 Yards 33 Total 4 4 4 3 2	0 9 1 4 6 Long 37 TE 0 0 Sa 0 0 Sa 0 0 0 0 0 0 0 0 0 0 0 0 0	18 18 0 0 0 0 0 0 0 0 0 0 0 0 0 1 0 1 0 1 0 1 0 1 0 1 0 1 0 1 0 1 0 1 0 1 0 1 0 1 0 1 0	1 Long 18 12 10 3 TB 0 Long 18 TFL 0.0 1.0 1.0 0.0	Quinn Ewers Receiving Matthew Golden Jaydon Blue Gunnar Helm Silas Bolden Punting Punt Returns Silas Bolden Kick Returns Tackles Anthony Hill Jr. Ethan Burke Jelani McDonald	6-9-1 TAR 1 1 2 1 No. No. 1 No. 2-1 2-1 1-1 2-0	No. 1 1 1 Yds A	93 Yards 43 21 19 9 Avg Avg Vards 0 Yards 10 Yards 2 2	1 YA 0 23 0 2 Lon 1	43 43 9 9 7 0 7 0 0 7 0 0 1.0 0.0 1.0 0.0	TD 0 1 0 In20	0 Long 43 21 19 9 TI 0 0 0 0 0 0 0 0 0 0 0 0 0
Cade Klubnik Receiving Antonio Williams Bryant Wesco Jr. Jarvis Green T.J. Moore Punting Aidan Swanson Punt Returns Kick Returns Kick Returns Kick Barnes Wade Woodaz Sammy Brown Avieon Terrell Qtr Time Scoring I 2nd 12:49 TEX - #23	4-10- TAR 3 4 1 1 No. 3 No. 2 UA- 2-2 1-3 3-0 2-0 Play 3 J.Blue 3	-1 No. 1 1 1 1 Yds 101 101	43 Yards 18 12 10 3 3 Avg 33.7 Yards 33 Total 4 4 4 3 2 ush (#45 E	0 9 1 4 6 Long 37 TE 0 5 8 4 0 0 5 8 0 0 5 8 0 0 0 5 8 0 0 0 0 0 0 0	IB IB IB IB O O O In20 In20	1 Long 18 12 10 3 TB 0 Long 18 TFL 0.0 1.0 1.0 1.0 5, 02:04	Quinn Ewers Receiving Matthew Golden Jaydon Blue Gunnar Helm Silas Bolden Punting Punt Returns Silas Bolden Kick Returns Tackles Anthony Hill Jr. Ethan Burke Jelani McDonald	6-9-1 TAR 1 1 2 1 No. No. 1 No. 2-1 2-1 1-1 2-0	No. 1 1 1 Yds A	93 Yards 43 21 19 9 Avg Avg Vards 0 Yards 10 Yards 2 2	1 YA 0 23 0 2 Lon 1	43 43 9 9 7 0 7 0 0 7 0 0 1.0 0.0 1.0 0.0	TD 0 1 0 In20	0 Long 43 21 19 9 TF 0 0 0 0 0 0 0 0 0 0 0 0 0
Cade Klubnik Receiving Antonio Williams Bryant Wesco Jr. Jarvis Green T.J. Moore Punting Aidan Swanson Punt Returns Kick Returns Kick Returns Kick I Barnes Wade Woodaz Sammy Brown Avieon Terrell Qtr Time Scoring	4-10 TAR 3 4 1 1 No. 3 No. 2 UA- 2-2 1-3 3-0 2-0 Play 3 J.Blue 3 5 Q.Wisne	A 38 yd ru 38 yd ru 41 1 1 1 1 1 1 1 1 1 1 1 1 1	43 Yards 18 12 10 3 Avg 33.7 Yards Yards 33 Total 4 4 4 3 2 ush (#45 E d rush (#45	0 9 1 4 6 Long 37 TE 0 5 B.Auburn 5 B.Auburn	IB IB IB IB O O O In20 In20	1 Long 18 12 10 3 TB 0 Long 18 TFL 0.0 1.0 1.0 1.0 5, 02:04	Quinn Ewers Receiving Matthew Golden Jaydon Blue Gunnar Helm Silas Bolden Punting Punt Returns Silas Bolden Kick Returns Tackles Anthony Hill Jr. Ethan Burke Jelani McDonald	6-9-1 TAR 1 1 2 1 No. No. 1 No. 2-1 2-1 1-1 2-0	No. 1 1 1 Yds A	93 Yards 43 21 19 9 Avg Avg Vards 0 Yards 10 Yards 2 2	1 YA 0 23 0 2 Lon 1	43 43 9 9 7 0 7 0 0 7 0 0 1.0 0.0 1.0 0.0	TD 0 1 0 In20	0 Long 43 21 19 9 TE 0 0 0 0 0 0 1.5 0.0

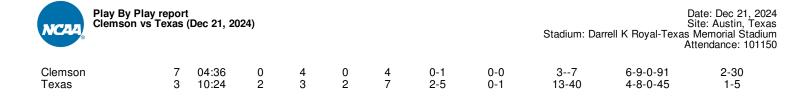




		3rd Quarter	
Texas	s drive s	#38 R.Gunn III kickoff 65 yards to the TEX00, Touchback. tarts at 15:00	
1-10 2-10	TEX25 TEX25	No Huddle-Shotgun #3 Q.Ewers pass incomplete short right to #2 M.Golden thrown to TEX30 broken up by #20 A.Terrell. No Huddle-Shotgun #26 Q.Wisner rush left for 7 yards gain to the TEX32 (#19 D.Capehart). No Huddle-Shotgun #3 Q.Ewers pass complete short middle to #0 D.Moore Jr. caught at TEX36, for 6 yards to the TEX38 (#9 R.Mickens), 1ST DOWN.	P16
1-10	TEX38	No Huddle-Shotgun #3 Q.Ewers pass complete short right to #85 G.Helm caught at TEX45, for 9 yards to the TEX47 (#0 B.Carter).	
3-1 1-10	TEX47 TEX50	No Huddle-Shotgun #26 Q.Wisner rush middle for 0 yards to the TEX47 (#9 R.Mickens). No Huddle-Shotgun #16 A.Manning rush right for 3 yards gain to the TEX50 (#47 S.Brown), out of bounds, 1ST DOWN. No Huddle-Shotgun #3 Q.Ewers pass complete short right to #85 G.Helm caught at TEX47, for 14 yards to the CLM36 QB hurried by #9 R.Mickens (#47 S.Brown), 1ST DOWN.	R17 P18
2-14	CLM40	No Huddle-Shotgun #3 Q.Ewers sacked for loss of 4 yards to the CLM40 (#8 T.Williams). No Huddle-Shotgun #26 Q.Wisner rush left for 1 yard gain to the CLM39 (#3 T.Parker). No Huddle-Shotgun #3 Q.Ewers pass incomplete deep right to #2 M.Golden thrown to CLM05 PENALTY CLM Pass	X19
1-G 2-G 3-G	CLM05 CLM02 CLM02	Interference (#20 A.Terrell) 15 yards from CLM39 to CLM24, 1ST DOWN. NO PLAY. No Huddle-Shotgun #26 Q.Wisner rush right for 19 yards gain to the CLM05 (#9 R.Mickens), 1ST DOWN. No Huddle-Shotgun #26 Q.Wisner rush left for 3 yards gain to the CLM02 (#9 R.Mickens; #45 V.Burley). No Huddle-Shotgun #16 A.Manning rush right for 0 yards to the CLM02 (#19 D.Capehart; #55 P.Page). #9 J.Gibson rush middle for 2 yards loss to the CLM04 (#3 T.Parker; #11 P.Woods). #45 B.Auburn field goal attempt from 22 yards GOOD (H: #39 M.Kern, LS: #58 L.St. Louis), clock 08:10.	R20
	01.000	Clemson 10, Texas 31.	
		14 plays, 71 yards, 06:50 #15 W.Stone kickoff 64 yards to the CLM01 fair catch by #8 A.Randall at CLM01. e starts at 08:10	
		No Huddle-Shotgun #2 C.Klubnik pass complete short right to #9 J.Briningstool caught at CLM29, for 8 yards to the CLM33 (#0 A.Hill Jr.). No Huddle-Shotgun #2 C.Klubnik pass complete short left to #12 B.Wesco Jr. caught at CLM42, for 9 yards to the CLM42	P10
		(#7 J.Barron), out of bounds, 1ST DOWN. No Huddle-Shotgun #2 C.Klubnik sacked for loss of 14 yards to the CLM28 (#15 B.Norton), fumble by #2 C.Klubnik	110
		recovered by CLM #64 W.Parks at CLM28, End Of Play. No Huddle-Shotgun #2 C.Klubnik pass complete short right to #1 T.Moore caught at CLM36, for 9 yards to the CLM37 QB	
		hurried by #88 B.Sorrell (#3 J.Guilbeau). No Huddle-Shotgun #2 C.Klubnik pass incomplete deep right to #0 A.Williams thrown to TEX42 broken up by #4 A.Mukuba	
4-15	CLM37	QB hurried by #7 J.Barron. #39 A.Swanson punt 41 yards to the TEX22 fair catch by #11 S.Bolden at TEX22. 5 plays, 12 yards, 02:36	
Texas	s drive s	tarts at 05:34	
2-10 3-10 4-10	TEX22 TEX22 TEX22	No Huddle-Shotgun #23 J.Blue rush middle for 0 yards to the TEX22 (#55 P.Page; #19 D.Capehart). No Huddle-Shotgun #3 Q.Ewers pass incomplete deep left to #5 R.Wingo thrown to CLM38 broken up by #23 A.Hampton. No Huddle-Shotgun #3 Q.Ewers pass incomplete short left to #26 Q.Wisner thrown to TEX20 broken up by #17 W.Woodaz. #39 M.Kern punt 42 yards to the CLM36 #0 A.Williams return 9 yards to the CLM45 (#18 L.Lefau). <i>3 plays, 0 yards, 01:00</i>	
		e starts at 04:34	
		No Huddle-Shotgun #8 A.Randall rush middle for 2 yards gain to the CLM47 (#91 E.Burke). No Huddle-Shotgun #2 C.Klubnik pass complete deep right to #9 J.Briningstool caught at TEX30, for 28 yards to the TEX25, End Of Play, 1ST DOWN.	P11
1-10 2-10	TEX25 TEX25	No Huddle-Shotgun #2 C.Klubnik pass incomplete short right to #8 A.Randall thrown to TEX30. No Huddle-Shotgun #2 C.Klubnik pass complete deep right to #21 J.Green caught at TEX00, for 25 yards to the TEX00 TOUCHDOWN, clock 03:29, 1ST DOWN.	P12
	TEX03	#81 N.Hauser kick attempt good (H: #88 C.Swinney, LS: #58 H.Caspersen).	t
		<u>Clemson 17, Texas 31.</u> 4 plays, 55 yards, 01:05	
_		#38 R.Gunn III kickoff 65 yards to the TEX00, Touchback.	
		tarts at 03:29 No Huddle-Shotgun #3 Q.Ewers pass complete short middle to #85 G.Helm caught at TEX35, for 16 yards to the TEX41 (#9	P21
		R.Mickens), 1ST DOWN. No Huddle-Shotgun #3 Q.Ewers pass incomplete deep right to #2 M.Golden thrown to CLM23 PENALTY CLM Pass Interference (#20 A.Terrell) 15 yards from TEX41 to CLM44, 1ST DOWN. NO PLAY. No Huddle-Shotgun #23 J.Blue rush middle for 8 yards gain to the CLM36 (#17 W.Woodaz).	X22
2-2 2-7 3-5 4-2	CLM36 CLM41 CLM39 CLM36	PENALTY TEX False Start (#74 T.Goosby) 5 yards from CLM36 to CLM41. NO PLAY. No Huddle-Shotgun #23 J.Blue rush left for 2 yards gain to the CLM39 (#55 P.Page). No Huddle-Shotgun #23 J.Blue rush middle for 3 yards gain to the CLM36 (#0 B.Carter). No Huddle-Shotgun #3 Q.Ewers pass incomplete short middle to #2 M.Golden thrown to CLM35, TURNOVER ON DOWNS. 5 plays, 39 yards, 02:34 e starts at 00:55	
1-10	CLM36	No Huddle-Shotgun #19 K.Adams Jr. rush middle for 5 yards gain to the CLM41 (#37 M.Blackwell Jr.).	
2-5	CLM41	No Huddle-Shotgun #2 C.Klubnik pass complete short right to #1 T.Moore caught at TEX49, for 12 yards to the TEX47 (#5 M.Muhammad), 1ST DOWN.	P13
1-10	TEX47	No Huddle-Shotgun #2 C.Klubnik pass incomplete deep left to #12 B.Wesco Jr. thrown to TEX22.	

		Time		1st D	owns		Conve	rsions	S				
Summary	Score	Poss	R	Р	Х	Т	3rd	4td	Rushing	Passing	Penalties		

POWERED BY **genius sports**







THIRD QUARTER								 	CLM				TEX	[
Score									7				3		
FIRST DOWNS									4				7		
RUSHES-YARDS (NE	T)								37				13-4	0	
PASSING YDS (NET)									91				45		
Passes Cmp-Att-Int									6-9-0				4-8-0)	
TOTAL OFFENSE PL	AYS-YAR	DS							12-84				21-8	5	
Fumble Returns-Yards									0-0				0-0		
Punt Returns-Yards									1-9				0-0		
Kickoff Returns-Yards									0-0				0-0		
Interception Returns-Y	ards								0-0				0-0		
Punts (Number-Avg)									1-41.0				1-42.	0	
Fumbles-Lost									1-0				0-0		
Penalties-Yards									2-30				1-5		
Possession Time									04:36				10:24	4	
Third-Down Conversion	าร								0 of 1				2 of	5	
Fourth-Down Conversion	ons								0 of 0				0 of	1	
Red-Zone Scores-Char	nces								1-1				1-1		
	C	LEM	SON							TEX	AS				
Rushing	No. (Gain	Loss	Net	TD	Lg	Avg	Rushing	No.	Gain	Loss	Net	TD	Lg	Ανο
Keith Adams Jr.	1	5	0	5	0	5	5.0	Quintrevion Wisner	5	30	0	30	0	19	6.0
Adam Randall	1	2	0	2	0	2	2.0	Jaydon Blue	4	13	0	13	0	8	3.2
Walker Parks	0	0	0	0	0	0	0.0	Arch Manning	2	3	0	3	0	3	1.5
Cade Klubnik	1	0	14	-14	0	0	-14.0	Jerrick Gibson	1	0	2	-2	0	0	-2.0
Passing	C-A-I	Y	′ds T	ΓD	Lon	g	Sack	Passing	C-A-I	Y	′ds 1	D	Long	g	Sack
Cade Klubnik	6-9-0		91	1	28		1	Quinn Ewers	4-8-0	4	45	0	16		1
Receiving	TAR	No.	Yards	5 Y.	AC	TD	Long	Receiving	TAR	No.	Yards	Y/	AC	TD	Long
Jake Briningstool	2	2	36		9	0	28	Gunnar Helm	3	3	39	2	5	0	16
T.J. Moore	2	2	21		3	0	12	DeAndre Moore Jr.	1	1	6	2	2	0	6
Jarvis Green	1	1	25		0	1	25	Matthew Golden	2	0	0	()	0	0
Bryant Wesco Jr.	2	1	9		0	0	9	Ryan Wingo	1	0	0	()	0	0
Punting	No.	Yds	Avg	Lo	ng	In20	тв	Punting	No.	Yds	Avg	Lor	ng	In20	ТВ
Aidan Swanson	1	41	41.0	4	1	0	0	Michael Kern	1	42	42.0	42	2	0	0
Punt Returns	No.		Yards		TD	I	ong	Punt Returns	No.		Yards		TD	L	.ong
Antonio Williams	1		9		0		9								
Kick Returns	No.		Yards		TD	I	ong	Kick Returns	No.		Yards		TD	L	.ong
Tackles	UA-A	1	Total		Sacks	3	TFL	Tackles	UA-A	4	Total	:	Sacks		TFL
R.J. Mickens	4-1		5		0.0		0.0	Anthony Hill Jr.	1-0		1		0.0		0.0
DeMonte Capehart	1-2		3		0.0		0.0	Bill Norton	1-0		1		1.0		1.0
Payton Page	1-2		3		0.0		0.0	Ethan Burke	1-0		1		0.0		0.0
Barrett Carter	2-0		2		0.0		0.0	Jahdae Barron	1-0		1		0.0		0.0
															V-H
Qtr Time Scoring F	Play														v-11
Qtr Time Scoring F 3rd 08:10 TEX - #45	-	1 22 yc	d FG, 14-	71, 06	50										0-3





446 0

		4th Quarter	
2-10	TEX47	No Huddle-Shotgun #2 C.Klubnik pass complete short left to #0 A.Williams caught at TEX29, for 18 yards to the TEX29, out	P14
		of bounds at TEX29, 1ST DOWN.	
1-10	TEX29	No Huddle-Shotgun #2 C.Klubnik pass complete short right to #1 T.Moore caught at TEX21, for 7 yards to the TEX22 (#7	
2-3	TEX22	J.Barron). No Huddle-Shotgun #2 C.Klubnik rush middle for 11 yards gain to the TEX11 (#37 M.Blackwell Jr.), 1ST DOWN.	R15
			1115
	TEX11	No Huddle-Shotgun #19 K.Adams Jr. rush left for 7 yards gain to the TEX04 (#0 A.Hill Jr.; #4 A.Mukuba).	
3-3	TEX04	No Huddle-Shotgun #2 C.Klubnik rush middle for 3 yards loss to the TEX07 (#45 V.Broughton; #95 A.Collins).	
4-6	TEX07	No Huddle-Shotgun #2 C Klubnik pass complete short middle to #1 T.Moore caught at TEX00, for 7 yards to the TEX00	P16
	TEVOO	TOUCHDOWN, clock 11:43, 1ST DOWN.	
	TEX03	#81 N.Hauser kick attempt good (H: #88 C.Swinney, LS: #58 H.Caspersen) PENALTY TEX Offside declined. Clemson 24, Texas 31.	
		10 plays, 64 yards, 04:12	
		#38 R.Gunn III kickoff 65 yards to the TEX00 #2 M.Golden return 17 yards to the TEX17 (#25 R.Jones).	
		tarts at 11:39	
1-10	TEX17	No Huddle-Shotgun #3 Q.Ewers pass complete short right to #2 M.Golden caught at TEX20, for 6 yards to the TEX23 (#17	
2.4	TEV00	W.Woodaz; #23 A.Hampton).	D 00
2-4		No Huddle-Shotgun #23 J.Blue rush left for 77 yards gain to the CLM00 TOUCHDOWN, clock 10:48, 1ST DOWN. #45 B.Auburn kick attempt good (H: #39 M.Kern, LS: #58 L.St. Louis).	R23
	OLIVIOO	Clemson 24, Texas 38.	
		2 plays, 83 yards, 00:51	
		#15 W.Stone kickoff 65 yards to the CLM00, Touchback.	
		e starts at 10:48	
		No Huddle-Shotgun #2 C.Klubnik pass incomplete short right to #1 T.Moore thrown to CLM40.	
2-10	CLIVI25	No Huddle-Shotgun #2 C.Klubnik pass complete short right to #1 T.Moore caught at CLM30, for 6 yards to the CLM31 (#7 J.Barron).	
3-4	CLM31	No Huddle-Shotgun #2 C.Klubnik pass complete deep right to #1 T.Moore caught at TEX43, for 29 yards to the TEX40 (#5	P17
		M.Muhammad), out of bounds, 1ST DOWN.	
1-10	TEX40	No Huddle-Shotgun #2 C.Klubnik pass incomplete short right to #8 A.Randall thrown to TEX43 QB hurried by #8 T.Moore.	
2-10	TEX40	No Huddle-Shotgun #2 C.Klubnik pass complete deep right to #1 T.Moore caught at TEX10, for 30 yards to the TEX10 (#5	P18
10		M.Muhammad), 1ST DOWN.	V10
1-G	IEAIU	No Huddle-Shotgun #2 C.Klubnik pass incomplete short right to #1 T.Moore thrown to TEX00 PENALTY TEX Roughing The Passer (#11 C.Simmons) 5 yards from TEX10 to TEX05, 1ST DOWN. NO PLAY.	X19
1-G	TEX05	No Huddle-Shotgun #2 C.Klubnik pass incomplete short left to #12 B.Wesco Jr. thrown to TEX02 broken up by #9	
		G.Holmes.	
2-G	TEX05	No Huddle-Shotgun #2 C.Klubnik rush middle for 4 yards gain to the TEX01 (#95 A.Collins; #25 J.McDonald).	
		(08:09) Timeout by CLM.	
	TEX01 TEX01	No Huddle-Shotgun #2 C.Klubnik rush right for 0 yards to the TEX01 (#33 D.Gbenda; #16 M.Taaffe). No Huddle-Shotgun #19 K.Adams Jr. rush middle for 1 yard loss to the TEX02 (#15 B.Norton; #88 B.Sorrell), TURNOVER	
Ψŭ	1 2/101	ON DOWNS.	
_		9 plays, 73 yards, 03:24	
		tarts at 07:24	
		No Huddle-Shotgun #23 J.Blue rush middle for 1 yard loss to the TEX01 (#9 R.Mickens; #19 D.Capehart).	X24
2-11	IEAUI	No Huddle-Shotgun #3 Q.Ewers pass incomplete deep left to #5 R.Wingo thrown to TEX23 PENALTY CLM Pass Interference (#20 A.Terrell) 15 yards from TEX01 to TEX16, 1ST DOWN. NO PLAY.	A24
1-10	TEX16	No Huddle-Shotgun #23 J.Blue rush right for 1 yard gain to the TEX17 (#11 P.Woods).	
	TEX17	No Huddle-Shotgun #3 Q.Ewers rush middle for 0 yards to the TEX17 (#55 P.Page).	
		(05:13) Timeout by TEX.	_
3-9	TEX17	No Huddle-Shotgun #3 Q.Ewers pass complete short left to #23 J.Blue caught at TEX27, for 10 yards to the TEX27 (#20	P25
1 10	TEV07	A.Terrell), out of bounds, 1ST DOWN. No Huddle-Shotgun #9 J.Gibson rush right for 3 yards gain to the TEX30 (#0 B.Carter; #45 V.Burley).	
		No Huddle-Shotgun #9 J.Gibson rush left for 0 yards to the TEX30 (#17 W.Woodaz; #47 S.Brown).	
3-7		No Huddle-Shotgun #9 J.Gibson rush right for 21 yards gain to the CLM49 (#55 P.Page), 1ST DOWN.	R26
1-10	CLM49	No Huddle-Shotgun #9 J.Gibson rush middle for 5 yards gain to the CLM44 (#47 S.Brown; #9 R.Mickens).	
o =	0	(02:00) Timeout.	
2-5	CLM44	No Huddle-Shotgun #9 J.Gibson rush left for 3 yards gain to the CLM41 (#47 S.Brown; #55 P.Page).	
3-2	CI M41	(01:53) Timeout by CLM. No Huddle-Shotgun #9 J.Gibson rush middle for 1 yard gain to the CLM40 (#47 S.Brown; #55 P.Page). The previous play is	
02		under automatic review - "Short of the line to gain". PLAY STANDS.	
		(01:46) Timeout by CLM.	
4-1	CLM40	#16 A.Manning rush right for 3 yards loss to the CLM43 (#17 W.Woodaz), TURNOVER ON DOWNS.	
01.0.00		11 plays, 55 yards, 05:41	
		e starts at 01:43 No Huddle-Shotgun #2 C.Klubnik pass complete short middle to #9 J.Briningstool caught at TEX45, for 27 yards to the	P20
1-10		TEX30 (#5 M.Muhammad), out of bounds, 1ST DOWN.	120
1-10	TEX30	No Huddle-Shotgun #2 C.Klubnik pass complete short right to #19 K.Adams Jr. caught at TEX32, for 4 yards to the TEX26	
		(#9 G.Holmes), out of bounds.	
2-6		No Huddle-Shotgun #2 C.Klubnik pass incomplete short middle to #9 J.Briningstool thrown to TEX16.	
3-6 ∕		No Huddle-Shotgun #2 C.Klubnik pass incomplete short left to #12 B.Wesco Jr. thrown to TEX10.	
4-6		No Huddle-Shotgun #2 C.Klubnik pass incomplete short middle to #1 T.Moore thrown to TEX25 broken up by #16 M.Taaffe, TURNOVER ON DOWNS.	
		5 plays, 31 yards, 00:27	
		tarts at 01:16	
1-10	TEX26	Kneel down by Texas at TEX24 for loss of 2 yards.	

POWERED BY genius sports



2-12 TEX24 Kneel down by Texas at TEX23 for loss of 1 yard.

O mlavia O	yards, 01:16
Z 0/4VS - 3	varne ur in

		Time		1st Downs			Conve	ersions			
Summary	Score	Poss	R	Р	Х	Т	3rd	4td	Rushing	Passing	Penalties
Clemson	7	07:08	1	5	1	7	1-4	1-3	6-18	8-15-0-128	1-15
Texas	7	07:52	2	1	1	4	2-3	0-1	13-104	2-2-0-16	1-5





7-7

													,			
FOURTH QUARTER									CLM				TEX	۲.		
Score									7				7			
FIRST DOWNS									7				4			
RUSHES-YARDS (NE	ET)								6-18				13-10)4		
PASSING YDS (NET))								128				16			
Passes Cmp-Att-Int									8-15-0				2-2-()		
TOTAL OFFENSE PL	LAYS-YA	RDS							21-146				15-12	20		
Fumble Returns-Yards	S								0-0				0-0			
Punt Returns-Yards										0-0						
Kickoff Returns-Yards	6								0-0			1-17				
Interception Returns-	rards								0-0			0-0				
Punts (Number-Avg)									0-0.0				0-0.0	C		
Fumbles-Lost									0-0				0-0			
Penalties-Yards									1-15			1-5				
Possession Time									07:08			07:52				
Third-Down Conversio	ons								1 of 4		2 of 3					
Fourth-Down Convers	ions								1 of 3			0 of 1				
Red-Zone Scores-Cha	ances								0-1				0-0			
		CLEN	ISON							TEX	AS					
Rushing	No.	Gain	Loss	Net	TD	Lg	Avg	Rushing	No.	Gain	Loss	Net	TD	Lg	A۱	
Cade Klubnik	4	15	3	12	0	11	3.0	Jaydon Blue	3	78	1	77	1	77	25	
Keith Adams Jr.	2	7	1	6	0	7	3.0	Jerrick Gibson	6	33	0	33	0	21	5	
								Quinn Ewers	1	0	0	0	0	0	0.	
								TEAM	2	0	3	-3	0	0	-1	
Passing	C-A-	·I	Yds	TD	Long		Sack	Passing	C-A-	I Y	ds 1	ГD	Long	g	Sac	
Cade Klubnik	8-15-	-0	128	1	30		0	Quinn Ewers	2-2-0) -	16	0	10		0	
Receiving	TAR	No.	Yards	s YA	AC T	D	Long	Receiving	TAR	No.	Yards	S YA	AC	TD	Lon	
T.J. Moore	8	5	79	3	3	1	30	Jaydon Blue	1	1	10	(0	0	10	
Jake Briningstool	2	1	27	1	5	0	27	Matthew Golden	1	1	6	5	3	0	6	
Antonio Williams	1	1	18	()	0	18									
Keith Adams Jr.	1	1	4	6	6	0	4									
Punting	No.	Yds	Avg	Lor	ng l	n20	тв	Punting	No.	Yds	Avg	Lor	ng	In20	Т	
Punt Returns	No.		Yards		TD	L	.ong	Punt Returns	No.		Yards		TD	L	ong	
Kick Returns	No.		Yards		TD	L	ong	Kick Returns	No.		Yards		TD	L	ong	
							-	Matthew Golden	1		17		0		17	
Tackles	UA-	Α	Total	:	Sacks		TFL	Tackles	UA-	Α	Total	(Sacks		TFL	
Payton Page	2-2	2	4		0.0		0.0	Malik Muhammad	3-0			0.0			0.0	
Sammy Brown 0-4		4		0.0		0.0	Alfred Collins	0-2	2	2 0.0		0.5				
Wade Woodaz 1-2		3	0.0			1.0	Jahdae Barron	2-0				0.0				
R.J. Mickens 0-2		2		0.0		0.5	Andrew Mukuba	0-1		1		0.0		0.0		
Qtr Time Scoring			_						5.						V-	
4th 11:43 CLM - #1	-	7 vd n	ass from	#2 C. KI	ubnik (#81 N	l Hauser ki	ck) 10-64 04·12							7.	
		, yu p				.011									-	

4th 10:48 TEX - #23 J.Blue 77 yd rush (#45 B.Auburn kick), 2-83, 00:51

