

Table of Contents

Biographies

Barker, James F. (President)76
Greene, Khalil (2002 National Player-of-the-Year) 64
LeCroy, Bradley (Volunteer Assistant Coach) 21
Leggett, Jack (Head Coach) 14-18
Miller, Seth (Student Assistant Coach) 21
O'Sullivan, Kevin (Associate Head Coach) 19
Phillips, Terry Don (Athletic Director)
Players
Riginos, Tom (Assistant Head Coach) 20
Seniors & Pro Signees, 2002 62,63
Wilhelm, Bill (Former Head Coach) 121

Clemson Baseball Information

ACC Baseball
Bat Girls
Compliance, NCAA
Directions to Doug Kingsmore Stadium 2
Facilities, Athletic
Glossary 10-13
Head Coaches, All Sports 79
Media Information2
Media Outlets 3
Mission Statement, Athletic Department
Omaha Challenge 82
Opponents
Outlook
Polls, Preseason
Quick Facts 6
Radio Network (Clemson Tiger Sports Properties) 22
Roster, Numerical & Alphabetical 4
Roster, Position 5
Roster, Radio/Television
Stadium, Doug Kingsmore 84,85
Support Staff, Athletic Department 78,79
Tradition, Championship
Travel Itinerary
University Profile
Vickery Hall (Student-Athlete Enrichment Program) 74,75

2003 Media Guide

Credits

The 2003 Clemson Baseball Media Guide was written, edited, and designed by Assistant SID Brian Hennessy. Statistical, editorial, and layout assistance provided by Sam Blackman, Tim Bourret, Bob Bradley, Farrell Finstad, Louis Garmendia, Andy Heck, Todd Lamb, Christine Long, Anne Miller, Philip Sikes, and Dr. Harold Vigodsky. Printing by Electric City Printing Company of Anderson, SC. Cover design by John Schaffhauser of Canton, MS.

On the Cover

Featured on the front cover are Clemson's five captains, including fifth-year seniors Michael Johnson (1B) and Kyle Frank (OF). Senior Paul Harrelson (RHP) along with juniors Patrick Hogan (RHP) and Russell Triplett (INF) also are on the front cover. Seniors Steve Pyzik (C) and David Slevin (2B) along with juniors Zane Green (OF) and Steven Jackson (RHP) are featured on the back cover. Tiger Head Coach Jack Leggett and the 2002 College World Series team is featured on the back cover as well.

Photo Credits

Cover photos courtesy of Mark Crammer, Randy Rampey, and Bob Waldrop. Interior photos courtesy of Eddie Cliffe, Mark Crammer, Jim Graham, Earle Martin, Randy Rampey, Dr. John Shea, Vern Verna, Bob Waldrop, and Major League Baseball

Special Thanks

The late Alan Mohrmann of Greenville, SC for statistical research.

Additional Copies

Send a check for \$7 to the Clemson SID office. See page 2 for mailing information.

Records
ACC Academic Honor Roll Members 115
ACC Tournament 123
ACC Tournament Results, Game-By-Game 122
Against All Competition 44
All-Americans (& Stats) 112-114
Batting (Individual)
Batting (Team) 98
Batting, Yearly (Team) 96
Career (Individual) 102,103
Coaches 120
Cycles 100
Fielding (Team) 98
Fielding, Yearly (Team)96
First-Round Draft Picks 90
Honors (Individual) 116,117
Innings, Highest-Scoring 104
Last Time it Happened 144
Leggett vs. All Competition
Lettermen 118,119
Major League Tigers (& Stats) 88,89
NCAA Top-25 Stat Rankings 111
NCAA Tournament 125
NCAA Tournament Results, Game-By-Game 124
No-Hitters
Pitching (Individual)
Pitching (Team) 98
Pitching, Yearly (Team)
Polls, Weekly (Clemson Rankings from 1987-02) 105
Pro Signees
Pro Tigers, 2002
Results, Game-By-Game 130-143
Results, Yearly 120
Season (Individual)
Stadium, Yearly (Doug Kingsmore)
Streaks, Hitting
Streaks, Winning
Timeline, Historical
Yearly Leaders 106-110

Records

Review, 2002

ACC Standings	92
Accomplishments, Team	59
All-ACC Team	92
Batting, Game-By-Game	55
Home Runs	54
Honors, Individual	60
Notes	46,47
Pitching, Game-By-Game (Career)	56-58
Polls, Final	61
Results	49
Starts By Position	59
Stats, 2002 ACC Regular-Season	50
Stats, 2002 ACC Tournament	51
Stats, 2002 NCAA Tournament	51
Stats, Career ACC Tournament	52
Stats, Career NCAA Tournament	53
Stats, Career (2003 Players)	50
Stats, Overall	48
Story	59-61
Superlatives, Team & Individual	54



Clemson hopes to make its third College World Series appearance in the last four seasons in 2003.

2003 Clemson Schedule

1	200.	Clemson Sch	euu	Carry
		February		
21	Fri.	at Auburn	WCCP	4:00
22	Sat.	at Auburn	WCCP	3:00
23	Sun.	at Auburn		2:30
26	Wed.	Charleston Southern	WCCP	3:00
1.12		March	CTSP	
1	Sat.	South Carolina	CTSP	1:00
2	Sun.	at South Carolina	WCCP	1:30
4 5	Tue. Wed.	Winthrop	WCCP	4:00 4:00
6	Thu.	College of Charleston ^ Chukyo (Japan)		4:00
7	Fri.	Old Dominion	WCCP	4:00
8	Sat.	Old Dominion		2:00
9	Sun.	Old Dominion	WCCP	1:00
11	Tue.	Tennessee Tech	WCCP	4:00
12	Wed.	Tennessee Tech	WCCP	4:00
14	Fri.	at Georgia Southern	WCCP	7:00
15	Sat.	at Georgia Southern	WCCP	4:00
16	Sun.	at Georgia Southern	WCCP	1:30
18	Tue.	at College of Charleston		6:00
20	Thu.	Maine	WCCP	7:15
21	Fri.	Maine	WCCP	7:15
22	Sat.	Maine	WCCP	2:00
25	Tue.	at Western Carolina	WCCP	7:00
26	Wed.	Georgia	CTSP	7:15
28	Fri.	* at N.C. State	CTSP	7:00
29	Sat.	* at N.C. State	CTSP	1:30
30	Sun.	* at N.C. State	CTSP	1:30
	_	April	CTSP	
1	Tue.	Western Carolina	CTSP	7:15
2	Wed. Fri.	at South Carolina	CTSP	7:00
4 5	Sat.	* Virginia * Virginia	CTSP	7:15 5:00
6	Sun.	*Virginia	CTSP	1:00
8	Tue.	at Furman	CTSP	7:00
9	Wed.	South Carolina	CTSP	7:15
11	Fri.	* at Florida State	CTSP	7:00
12	Sat.	* at Florida State	CTSP,TV	7:00
13	Sun.	* at Florida State	CTSP	1:00
15	Tue.	Coastal Carolina	CTSP	7:15
16	Wed.	Coastal Carolina	WCCP	4:00
18	Fri.	* at Maryland	CTSP	7:00
19	Sat.	* at Maryland	CTSP	1:00
20	Sun.	* at Maryland	CTSP	1:00
22	Tue.	at Georgia	CTSP	7:00
23	Wed.	East Tennessee State	CTSP	7:15
25	Fri.	* Georgia Tech	CTSP,TV	7:00
26	Sat.	* Georgia Tech	CTSP	7:00
27	Sun.	*Georgia Tech	CTSP	2:00
		May		
4	Sun.	*Duke	CTSP	7:00
5	Mon.	*Duke	CTSP	7:15
6	Tue.	*Duke	CTSP	7:15
7	Wed.	Elon	CTSP	7:15
10	Sat.	* North Carolina	CTSP,TV	1:00
11	Sun.	*North Carolina	CTSP	2:00
12	Mon.	*North Carolina	CTSP	4:00
13	Tue.	Furman	CTSP	7:15
15	Thu.	* at Wake Forest	CTSP	2:30
16	Fri.	* at Wake Forest	CTSP	1:30
17	Sat.	*at Wake Forest	CTSP,TV	1:00
20-2		+ ACC Tournament	CTSP CTSP	TBA
30-1		\$NCAA Regional	CISP	TBA
		June		
6-8		INCAA Super Regional	CTSP	тва
13-2	23	! College World Series	CTSP	TBA
1.50.5				

^ - exhibition; * - ACC regular-season game; WCCP - 104.9 FM in Clemson; CTSP - Clemson Tiger Sports Properties (radio) broadcast; + - Salem, VA; \$, ¶ - NCAA Tournament; ! - Omaha, NE; Note: Home games in bold; all times are Eastern and PM

www.clemsontigers.com

Media Information



SID Information





Andy Heck SID Graduate Assistant

SID Office Phone:	
SID Office Fax:	
Hennessy Office Phone:	(864) 656-1921
Hennessy Cell Phone:	
Hennessy Email:	bhennes@clemson.edu
Heck Email:	aheck@clemson.edu
SID Office Address:	P.O. Box 632,
	Clemson, SC 29633
Overnight Address:	100 Perimeter Road,
Jervey Athletic Ce	nter, Clemson, SC 29634
Athletic Website:	www.clemsontigers.com

ACC Media Relations

Amy Yakola is the baseball media relations contact for the ACC Office. She can be reached at (336) 851-6062 or ayakola@theacc.org.

Credentials

Members of the working press who desire a media credential to a Clemson baseball home game should contact **Brian Hennessy** in the Clemson Sports Information Office at (864) 656-1921. There is space for 21 writers in the press box in the Doug Kingsmore Stadium press areas, plus booths for each team's radio network. Season credentials will be issued. Credentials on a game-by-game basis will also be issued. Members of the media must request a pass at least one day prior to each game/ series to ensure admittance.

Email Distribution List

Notes, stats, and other information is emailed out on a game, series, and weekly basis from the Clemson SID office. Contact **Hennessy** at bhennes@clemson.edu to be placed on this email distribution list.

Head Coach Jack Leggett Availability

The best time to reach Coach Jack Leggett is weekday mornings. Please contact **Hennessy** at (864) 656-1921 to set up an interview with Coach Leggett.



17 Consecutive 40–Wi<u>n Seasons</u>

Internet

and another the second

Clemson boxscores, releases, statistics, player bios, livestats, and other items are available on the interent. Find us at <u>www.clemsontigers.com</u>. Statistics are updated following every game. Game notes will also be provided in pdf format.

Parking

Media members are requested to park in the McFadden Building parking lot, located on the hill above the stadium (behind home plate). The lot is not reserved for media members, therefore parking is on a first-come, first-serve basis. There is also parking available beyond the left-field fence and in the west endzone parking lot at Memorial (football) Stadium.

Photographer Positions

Television camera persons will be allowed to film from any unoccupied booths in the press box. There are also patio areas on both sides of the press box that are available to film from. Positions are on a first-come, first-serve basis.

Still photographers are allowed on the playing field, but only in "lined-off" areas near each dugout. Those positions are on a first-come, first-serve basis.

Player Availability

Players interviews will be conducted after a particular practice when the team does not have a game. Please notify **Hennessy** if you plan to attend practice. If attendance at practice is not possible, the Clemson Sports Information office can set up a phone interview. Campus telephone numbers for players will not be provided.

Postgame Interviews

Postgame interviews will take place outside the dugout of each team. A member of the Clemson Sports Information office will retrieve requested players and coaches from the lockerroom. The lockerroom is off limits to the media. Please see the opposing SID for their postgame player interview procedure.

Postgame Statistical Information

A final box score will be provided for all home games. A typed play-by-play is also available upon

Directions to Kingsmore

From Atlanta, GA

Take I-85 north to Exit 14 in South Carolina. Take a left, which crosses over the interstate, onto South Carolina Highway 187 until the road runs into U.S. Highway 76 and 28. Make a left at this traffic light. *Stay on this road until the Highway 93 exit, where you will exit and take a left at the stop light. The route runs into the Clemson campus. Stay straight until you reach the second stop light after the tennis courts (tennis courts will be on the left). Take a left at the stop light and then take the first right into the McFadden Building parking lot.

From Columbia, SC

Take I-26 west and exit onto I-385 west until it reaches I-85. Take I-85 south until it reaches exit 19-B. Take exit 19-B and follow the directions from Atlanta starting at the * symbol to arrive at Doug Kingsmore Stadium.

From Greenville, SC

Take I-85 south until it reaches exit 19-B. Take exit 19-B and follow the directions from Atlanta starting at the * symbol to arrive at Doug Kingsmore Stadium.

request. A final box score and game story will be fax broadcast within 30 minutes of the conclusion of each home game. For any other requests, please see **Hennessy** or another member of the Clemson sports information office prior to the conclusion of the game.

Press Entrance to Doug Kingsmore Stadium

Please enter Doug Kingsmore Stadium at the gate behind home plate. The stadium renovations include a new and expanded press box along with an elevator and stairs leading up to the press box behind the stadium.

Telephone Services

The new Doug Kingsmore Stadium press box will feature the most up-to-date phone services for media attending a game. There are also telephones available in the Sports Information Office (Room 102) just 100 yards from the press box in the Jervey Athletic Center.

Will Call

Press will call is located at the home-plate entrance.





Media Outlets

National

Baseball America

Collegiate Baseball

Sports Weekly

Print

The Augusta Chronicle

The Charlotte Observer Harry Pickett, Sports Writer P.O. Box 32188 Charlotte, NC 28232 (704) 358-5125 • Fax (704) 358-5110 Email ... obsports@charlotteobserver.com Websitewww.charlotte.com

(Clemson) Daily Journal

The (Clemson University) Tiger

The (Columbia) State Ken Tysiac, Beat Writer P.O. Box 1333 Columbia, SC 29202 (803) 771-8470 • Fax (803) 771-8613 Email ktysiac@aol.com Website <u>www.thestate.com</u>

The (Florence) Morning News Dan Scott, Beat Writer

P.O. Box 100528 Florence, SC 29501 (843) 317-7271 • Fax (843) 317-7292 Email writerdan33@aol.com Website www.morningnewsonline.com

The Greenville News

The (Myrtle Beach) Sun News

Thad Livingston, Sports Editor P.O. Box 406 Myrtle Beach, SC 29577 (843) 626-0313 • Fax (843) 626-0356 Email tlivingston@thesunews.com Website www.myrtlebeachonline.com

The (Orangeburg) Times & Democrat

The (Rock Hill) Herald

Spartanburg Herald–Journal

The (Sumter) Item

Radio

WSBF-FM (88.1)

WCCP-FM (104.9)

 Maurice Stanfield, Sports Director

 P.O. Box 1560

 Clemson, SC 29633

 (864) 654-5400 • Fax (864) 654-3300

 Email

 Email

 wccp@carol.net

 Website

WRIX-FM (103.1)

Keith Lunsford, Talk-Show Host 102 East Shockley Ferry Road Anderson, SC 29624 (864) 449-0635 • Fax (864) 224-0260 Email kelpadre@yahoo.com

WCSZ-AM (1070)

South Carolina News Network Phil Kornblut. Sports Director

Specialty

Clemson Tiger Sports Properties Don Williams, Sales & Operations Manager Jim Phillips, "Voice of the Tigers" P.O. Drawer 552 Clemson, SC 29633 (864) 654-5544 • Fax (864) 654-5509 Email dwilliams@clemsontigersp.com

(IPTAY) Orange & White

Television

WYFF (NBC, Ch. 4)

WHNS (Fox, Ch. 21)

WSPA (CBS, Ch. 7)

 Pete Yanity, Sports Director

 P.O. Box 1717

 Spartanburg, SC 29304

 (864) 587-5452 • Fax (864) 587-5430

 Email

 Email

 www.wspa.com

 Website

WNEG (CBS, Ch. 32)

Jason Maderer, Sports Director 100 Boulevard Toccoa, GA 30577 (706) 886-0032 • Fax (706) 886-7033 Email jmaderer@wneg32.com Website www.wneg32.com

WLOS (ABC, Ch. 13)

 Stan Pamfilis, Sports Director

 288 Macon Avenue

 Asheville, NC 28804

 (828) 255-4563 • Fax (828) 255-4618

 Website
 www.wlos.com

WIS (NBC, Ch. 10)

Rick Henry, Sports Director
P.O. Box 367
Columbia, SC 29202
(803) 758-1288 • Fax (803) 758-1278
Email rhenry@wis-tv.com
Website www.wistv.com

WLTX (CBS, Ch. 19)

WOLO (ABC, Ch. 25)

WBTW (CBS, Ch. 13)

WPDE (ABC, Ch. 15)

WCBD (NBC, Ch. 2)

WCIV (ABC, Ch. 4)

WCSC (CBS, Ch. 5)

Wire Service

(Columbia) Associated Press
Pete lacobelli, Sports Writer
1311 Marion Street
Columbia, SC 29201
(803) 799-5510 • Fax (803) 252-2913
Emailapcolumbia@ap.org
Website www.ap.org

Clemson Roster



He ly		HALLAN B	and the second	Milling .	Nume	rical	auste	A AM	差 月11月1日 7	No. 10	Alphabe	tical	Hill I
#	Player	Pos.	B-T	Hgt	Wgt	CI.	Exp.	Hometown	Previous School	#	Player	Pos.	CI.
1	Zane Green	OF	L-L	5-10	180	Jr.	2VL	Lake Park, GA	Lowndes HS	18	Jason Berken	RHP	Fr.
3	Herman Demmink	SS/2B	L-R	6-0	185	Fr.	HS	Midlothian, VA	Clover Hill HS	50	Pat Clayton	RHP	Fr.
5	Russell Triplett	INF	R-R	5-11	175	*Jr.	2VL	West Columbia, SC	Brookland-Cayce HS	36	Stephen Clyne	RHP	Fr.
6	Garrick Evans	INF/OF	R-R	6-2	200	So.	1VL	Burke, VA	Lake Braddock HS	48	Josh Cribb	RHP	*Fr.
8	Adam Walker	RHP	R-R	6-4	170	*Fr.	RS	Oak Ridge, TN	Oak Ridge HS	3	Herman Demmink	SS/2B	Fr.
9	Steve Pyzik	С	R-R	5-9	190	Sr.	3VL	Mount Airy, MD	Loyola HS	42	Jess Easterling	SS/2B	*Fr.
10	David Slevin	2B	R-R	5-10	170	Sr.	1VL	Port Saint Lucie, FL	Indian River CC	6	Garrick Evans	INF/OF	So.
12	Kyle Frank	OF	L-L	5-9	180	*Sr.	3VL	Wolfeboro, NH	Kingswood Regional HS	25	Brady Everett	С	So.
15	Ryan Hub	OF	R-R	6-1	185	*Jr.	2VL	Sumter, SC	Sumter HS	12	Kyle Frank	OF	*Sr.
16	Collin Mahoney	С	R-R	6-3	235	So.	1VL	Patterson, NY	Mount Saint Michael's Academy	1	Zane Green	OF	Jr.
17	Jeff Hourigan	RHP/OF/1B	R-R	6-0	205	So.	1VL	Beacon Falls, CT	Masuk HS	27	Jeff Hahn	RHP	*So.
18	Jason Berken	RHP	R-R	6-0	175	Fr.	HS	DePere, WI	West DePere HS	49	Paul Harrelson	RHP	Sr.
19	Dan West	INF	R-R	6-1	185	Fr.	HS	Myrtle Beach, SC	Myrtle Beach HS	35	Kris Harvey	RHP/1B/OF	Fr.
20	Roberto Valiente	OF	R-R	5-10	170	So.	1VL	Tampa, FL	Tampa Catholic HS	29	Patrick Hogan	RHP	*Jr.
21	Brad McCann	3B	R-R	6-3	200	So.	JC	Duluth, GA	Gulf Coast CC	17	Jeff Hourigan	RHP/OF/1B	
22	Steven Jackson	RHP	R-R	6-5	225	Jr.	2VL	Summerville, SC	Summerville HS	15	Ryan Hub	OF	*Jr.
23	Tanner Leggett	2B/SS	S-R	6-0	160	Fr.	HS	Clemson, SC	Daniel HS	37	John Ingram	3B/1B	Fr.
24	Tyler Lumsden	LHP	R-L	6-4	200	So.	1VL	Roanoke, VA	Cave Springs HS	22	Steven Jackson	RHP	Jr.
25	Brady Everett	С	R-R	6-0	195	So.	JC	Des Moines, WA	Edmonds CC	31	Michael Johnson	1B	*Sr.
26	Daniel Pritchard	2B	R-R	5-7	150	*Fr.	RS	Hartsville, SC	Hartsville HS	23	Tanner Leggett	2B/SS	Fr.
27	Jeff Hahn	RHP	R-R	6-4	220	*So.	1VL	Winchester, VA	Handley HS	41	John Leonard	RHP	Fr.
28	Gene Pierce	С	R-R	6-1	205	*So.	SQ	Columbia, SC	A.C. Flora HS	43	Justin Lepore	OF	Fr.
29	Patrick Hogan	RHP	R-R	6-4	230	*Jr.	2VL	Columbia, SC	Irmo HS	24	Tyler Lumsden	LHP	So.
31	Michael Johnson	1B	L-R	6-2	215	*Sr.	3VL	Georgetown, SC	Georgetown HS	16	Collin Mahoney	С	So.
33	Brock Thornburg	RHP	R-R	6-2	175	Fr.	HS	Hickory, NC	Saint Stephens HS	21	Brad McCann	3B	So.
35	Kris Harvey	RHP/1B/OF	R-R	6-2	175	Fr.	HS	Catawba, NC	Bandys HS	40	Brett Murphy	RHP	Fr.
36	Stephen Clyne	RHP	R-R	6-2	175	Fr.	HS	Parkland, FL	American Heritage HS	28	Gene Pierce	С	*So.
37	John Ingram	3B/1B	R-R	6-1	195	Fr.	HS	Alpharetta, GA	Chattahoochee HS	26	Daniel Pritchard	2B	*Fr.
40	Brett Murphy	RHP	R-R	6-1	180	Fr.	HS	Oviedo, FL	Oviedo HS	9	Steve Pyzik	С	Sr.
41	John Leonard	RHP	R-R	6-3	170	Fr.	HS	Virginia Beach, VA	Kellam HS	44	Robert Rohrbaugh	LHP	Fr.
42	Jess Easterling	SS/2B	R-R	5-9	165	*Fr.	RS	Hartsville, SC	Hartsville HS	10	David Slevin	2B	Sr.
43	Justin Lepore	OF	R-R	5-10	200	Fr.	HS	Madison, CT	Daniel Hand HS	33	Brock Thornburg	RHP	Fr.
44	Robert Rohrbaugh	LHP	L-L	6-2	165	Fr.	HS	Littlestown, PA	Littlestown HS	5	Russell Triplett	INF	*Jr.
47	Aaron Trolia	RHP	R-R	6-3	210	Jr.	JC	Tacoma, WA	Edmonds CC	47	Aaron Trolia	RHP	Jr.
48	Josh Cribb	RHP	R-R	5-9	185	*Fr.	RS	Florence, SC	Lake View HS	20	Roberto Valiente	OF	So.
49	Paul Harrelson	RHP	R-R	6-2	190	Sr.	3VL	Pauline, SC	Spartanburg Day School	8	Adam Walker	RHP	*Fr.
50	Pat Clayton	RHP	R-R	6-5	235	Fr.	HS	Marietta, GA	Walton HS	19	Dan West	INF	Fr.

The second second second

Head Coach:

Associate Head Coach: Assistant Head Coach: Volunteer Assistant Coach: Student Assistant Coach: Field Manager: Supervisor of Athletic Grounds: Student Equipment Managers: Graduate Trainer: 7 Jack Leggett (10th season, Maine '76)39 Kevin O'Sullivan (5th season, Virginia '91)

11 Tom Riginos (1st season, Stetson '90)

2 Bradley LeCroy (1st season, Clemson '01)

30 Seth Miller (1st season)

Ryan Brockington (Sr. • Orangeburg, SC)

Mike Echols (Clemson '85)

Josh Runion (Jr. • Kershaw, SC), Tim O'Day (So. • South Burlington, VT)

Jermile Brooks (College of Charleston '01)

* - has spent one season as a red-shirt player

Pronunciations	HAR E S MUMON	Players by State	A B E MANNY
Jermile Brooks juhr-MAYL	South Carolina (12)	Florida (4)	Washington (2)
3 Herman Demmink DEHM-ihnk	48 Josh Cribb Florence	36 Stephen Clyne Parkland	25 Brady Everett Des Moines
17 Jeff Hourigan HOHR-ih-guhn	42 Jess Easterling Hartsville	40 Brett Murphy Oviedo	47 Aaron Trolia Tacoma
2 Bradley LeCroy lee-CROY	49 Paul Harrelson Pauline	10 David Slevin Port Saint Lucie	
43 Justin Lepore luh-POHR	29 Patrick Hogan Columbia	20 Roberto Valiente Tampa	Maryland (1)
9 Steve Pyzik PI-zihk	15 Ryan Hub Sumter		9 Steve Pyzik Mount Airy
11 Tom Riginos ruh-JEEN-uhs	22 Steven Jackson Summerville	Georgia (4)	
10 David Slevin SLEHV-ihn	31 Michael Johnson Georgetown	50 Pat Clayton Marietta	New Hampshire (1)
47 Aaron Trolia TROH-lee-uh	23 Tanner Leggett Clemson	1 Zane Green Lake Park	12 Kyle Frank Wolfeboro
20 Roberto Valiente val-ee-EHN-tay	28 Gene Pierce Columbia	37 John Ingram Alpharetta	
	26 Daniel Pritchard Hartsville	21 Brad McCann Duluth	New York (1)
	5 Russell Triplett West Columbia		16 Collin Mahoney Patterson
	19 Dan West Myrtle Beach	Connecticut (2)	
		17 Jeff Hourigan Beacon Falls	Pennsylvania (1)
	Virginia (5)	43 Justin Lepore Madison	44 Robert Rohrbaugh Littlestown
	3 Herman Demmink Midlothian		
	6 Garrick Evans Burke	North Carolina (2)	Tennessee (1)
	27 Jeff Hahn Winchester	35 Kris Harvey Catawba	8 Adam Walker Oak Ridge
	41 John Leonard Virginia Beach	33 Brock Thornburg Hickory	
	24 Tyler Lumsden Roanoke		Wisconsin (1)

18 Jason Berken DePere



Position Roster

REELER

YELLEY

H	All and	and the state	Rettereddig	Mult	The second	Catc	hers	HILLING THE MANAGE
#	Player	Pos.	B-T	Hgt	Wgt	CI.	Birthdate	Hometown Address, Hometown Phone
25	Brady Everett	С	R-R	6-0	195	So.	7-8-83	26109 10th Place South; Des Moines, WA 98198; (253) 941-8121
16	Collin Mahoney	С	R-R	6-3	235	So.	12-26-82	36 Summerset Drive; Patterson, NY 12563; (845) 878-4684
28	Gene Pierce	С	R-R	6-1	205	*So.	4-3-82	1018 Rickenbaker Road; Columbia, SC 29205; (803) 782-9917
9	Steve Pyzik	С	R-R	5-9	190	Sr.	5-18-81	6644 Wind Ridge Road; Mount Airy, MD 21771; (301) 829-1997

Infielders	4
------------	---

#	Player	Pos.	B-T	Hgt	Wgt	CI.	Birthdate	Hometown Address, Hometown Phone
3	Herman Demmink	SS/2B	L-R	6-0	185	Fr.	9-21-83	2901 Sliding Rock Trail; Fort Mill, SC 29708; (803) 547-0306
42	Jess Easterling	SS/2B	R-R	5-9	165	*Fr.	11-23-82	2192 Patrick Highway; Hartsville, SC 29550; (843) 383-9045
6	Garrick Evans	INF/OF	R-R	6-2	200	So.	12-2-82	9220 Byron Terrace; Burke, VA 22015; (703) 764-4996
37	John Ingram	3B/1B	R-R	6-1	195	Fr.	10-21-83	12160 Winding Oak Trail; Alpharetta, GA 30005; (770) 740-0705
31	Michael Johnson	1B	L-R	6-2	215	*Sr.	6-25-80	4523 Johnson Road; Georgetown, SC 29440; (843) 546-8122
23	Tanner Leggett	2B/SS	S-R	6-0	160	Fr.	8-12-83	120 Santee Trail; Clemson, SC 29631; (864) 654-5009
21	Brad McCann	3B	R-R	6-3	200	So.	12-9-82	2782 Norwood Way; Duluth, GA 30096; (770) 476-3170
26	Daniel Pritchard	2B	R-R	5-7	150	*Fr.	4-13-83	1402 Ballentine Drive; Hartsville, SC 29550; (843) 332-4687
10	David Slevin	2B	R-R	5-10	170	Sr.	5-23-81	537 Southeast Brookside Trail; Port Saint Lucie, FL 34952; (561) 284-5635
5	Russell Triplett	INF	R-R	5-11	175	*Jr.	1-18-81	76 Sunset Drive; Johnston, SC 29832, (803) 275-2093
19	Dan West	INF	R-R	6-1	185	Fr.	12-29-83	3913 Pine Lakes Drive; Myrtle Beach, SC 29577; (843) 448-5446

	1	Sec.	24	Stock	10	71	38	
#	Player	Po	s. B-T	Hgt	Wgt	CI.	Birthdate	Hometown Address, Hometown Phone
12	Kyle Frank	OF	L-L	5-9	180	*Sr.	9-18-79	19 Old Lakeview Terrace; Wolfeboro, NH 03894, (603) 569-1378
1	Zane Green	OF	L-L	5-10	180	Jr.	5-17-82	3349 Loch Laurel Road; Lake Park, GA 31636; (912) 245-0487
15	Ryan Hub	OF	R-R	6-1	185	*Jr.	9-21-80	571 Yuma Court; Sumter, SC 29150; (803) 469-7930
43	Justin Lepore	OF	R-R	5-10	200	Fr.	9-11-83	71 Winterhill Road; Madison, CT 06443; (203) 421-5557
20	Roberto Valiente	OF	R-R	5-10	170	So.	3-4-83	4290 West Flora Street; Tampa, FL 33614; (813) 886-0104

Pitch	ers

48

Outfielders

Pos. RHP RHP RHP RHP RHP	B-T R-R R-R R-R R-R R-R	Hgt 6-0 6-5 6-2 5-9	Wgt 175 235 175 185	CI. Fr. Fr. Fr.	Birthdate 11-27-83 8-13-84 9-22-84	Hometown Address, Hometown Phone 663 Saint Joseph Street; DePere, WI 54115; (920) 336-1690 1319 Garrick Way; Marietta, GA 30068; (770) 641-9498
RHP RHP RHP RHP	R-R R-R R-R	6-5 6-2	235 175	Fr.	8-13-84	1319 Garrick Way; Marietta, GA 30068; (770) 641-9498
RHP RHP RHP	R-R R-R	6-2	175			
RHP RHP	R-R			Fr.	9-22-84	
RHP		5-9	105		5 22-04	12805 Northwest 69th Court; Parkland, FL 33076; (954) 757-0423
	пп		185	*Fr.	2-24-83	325 Layton Court; Marion, SC 29571; (843) 423-3691
	R-R	6-4	220	*So.	8-28-81	649 Treys Drive; Winchester, VA 22601; (540) 667-9999
RHP	R-R	6-2	190	Sr.	7-24-81	7719 Highway 215; Pauline, SC 29374; (864) 585-7160
RHP/1B/OF	R-R	6-2	175	Fr.	1-5-84	6397 Hudson Chapel Road; Catawba, NC 28609; (828) 281-5598
RHP	R-R	6-4	230	*Jr.	4-10-81	441 Winding Way; Columbia, SC 29212; (803) 781-9028
RHP/OF/1B	R-R	6-0	205	So.	2-14-83	38 Gruber Road; Beacon Falls, CT 06403; (203) 729-4390
RHP	R-R	6-5	225	Jr.	3-15-82	119 Boone Drive; Summerville, SC 29485; (843) 875-2263
RHP	R-R	6-3	170	Fr.	1-23-84	2253 Sandfiddler Road; Virginia Beach, VA 23456; (757) 721-4434
LHP	R-L	6-4	200	So.	5-9-83	3329 Valley Forge Avenue; Roanoke, VA 24018; (540) 772-2538
RHP	R-R	6-1	180	Fr.	1-19-84	2357 Blossomwood Drive; Oviedo, FL 32765; (407) 366-4255
LHP	L-L	6-2	165	Fr.	12-28-83	150 Valley View Drive; Littlestown, PA 17340; (717) 359-9447
RHP	R-R	6-2	175	Fr.	5-29-84	607 West Hillcrest Drive; Blacksburg, SC 29702; (864) 858-2196
RHP	R-R	6-3	210	Jr.	5-10-81	4409 69th Avenue Court West; Tacoma, WA 98466; (253) 565-2667
RHP	R-R	6-4	170	*Fr.	9-29-82	115 Newport Drive; Oak Ridge, TN 31830; (865) 482-6179
	RHP RHP/OF/1B RHP LHP RHP LHP RHP RHP RHP RHP	RHP R-R RHP/OF/1B R-R RHP R-R LHP R-L RHP R-R LHP R-R RHP R-R RHP R-R RHP R-R RHP R-R RHP R-R	RHP R-R 6-4 RHP/OF/1B R-R 6-0 RHP R-R 6-5 RHP R-R 6-3 LHP R-L 6-4 RHP R-R 6-1 LHP L-L 6-2 RHP R-R 6-3 RHP R-R 6-3 RHP R-R 6-3 RHP R-R 6-3 RHP R-R 6-4	RHP R-R 6-4 230 RHP/OF/1B R-R 6-0 205 RHP R-R 6-5 225 RHP R-R 6-3 170 LHP R-R 6-4 200 RHP R-R 6-1 180 LHP R-R 6-1 180 LHP L-L 6-2 165 RHP R-R 6-3 210	RHP R-R 6-4 230 *Jr. RHP/OF/1B R-R 6-0 205 So. RHP R-R 6-5 225 Jr. RHP R-R 6-3 170 Fr. LHP R-R 6-4 200 So. RHP R-R 6-1 180 Fr. LHP R-R 6-2 165 Fr. RHP R-R 6-2 175 Fr. RHP R-R 6-3 210 Jr.	RHP R-R 6-4 230 * Jr. 4-10-81 RHP/OF/1B R-R 6-0 205 So. 2-14-83 RHP R-R 6-5 225 Jr. 3-15-82 RHP R-R 6-3 170 Fr. 1-23-84 LHP R-L 6-4 200 So. 5-9-83 RHP R-R 6-1 180 Fr. 1-19-84 LHP L-L 6-2 165 Fr. 12-28-83 RHP R-R 6-3 210 Jr. 5-10-81

Head Coach: Associate Head Coach: Assistant Head Coach: Volunteer Assistant Coach: Student Assistant Coach: Field Manager: Supervisor of Athletic Grounds: Student Equipment Managers: Graduate Trainer:

7 Jack Leggett (10th season, Maine '76)

39 Kevin O'Sullivan (5th season, Virginia '91)

11 Tom Riginos (1st season, Stetson '90) 2 Bradley LeCroy (1st season, Clemson '01)

30 Seth Miller (1st season)

Ryan Brockington (Sr. • Orangeburg, SC)

Mike Echols (Clemson '85)

Josh Runion (Jr. • Kershaw, SC), Tim O'Day (So. • South Burlington, VT) Jermile Brooks (College of Charleston '01)

* - has spent one season as a red-shirt player



Quick Facts

D

2003 Team Information

Lettermen Returning:
Lettermen Lost:
Starting Position Players Returning (5): Kyle Frank (CF), Jeff Hourigan (DH),
Michael Johnson (1B), Steve Pyzik (C), David Slevin (2B)
Starting Position Players Lost (4): Jeff Baker (3B), L.J. DeMaino (LF),
Khalil Greene (SS), Jarrod Schmidt (RF)
Starting Pitchers Returning (2): Steven Jackson (R), Tyler Lumsden (L)
Starting Pitchers Lost (3): Matt Henrie (R), B.J. LaMura (R), Steve Reba (R)
All-ACC Players Returning (2): Michael Johnson (1B), Russell Triplett (INF)
All-ACC Players Lost (5): Jeff Baker (3B), Khalil Greene (SS), Matt Henrie (RHP),
Steve Reba (RHP), Jarrod Schmidt (OF/RHP)
All-Americans Returning (1): Michael Johnson (1B)
All-Americans Lost (4): Jeff Baker (3B), Khalil Greene (SS), Matt Henrie (RHP),
Steve Reba (RHP)

Returning Leaders

Batting Average:	Michael Johnson (.384)
Home Runs:	Michael Johnson (25)
Runs Scored:	
RBIs:	Michael Johnson (81)
Stolen Bases:	Michael Johnson (11)
Wins:	Steven Jackson (6)
ERA:	Jeff Hahn (3.19)
Strikeouts:	

2002 Review

Record: 54-17	7 Overall, 36-9 Home, 13-4 Away, 5-4 Neutral
	NCAA Clemson (SC) Regional Champions,
NCA	A Clemson (SC) Super Regional Champions,
	College World Series Participant
ACC Regular-Season Record (finish):	16-8 (4th)
ACC Tournament Record (finish):	
NCAA Tournament Record:	3-0 in Clemson (SC) Regional
	2-1 in Clemson (SC) Super Regional
	2-2 at College World Series
Final Clemson Rankings:	3rd by Baseball America,
	3rd by Collegiate Baseball,
Highest Rankings:	1st by Baseball America (Apr. 1- May 13),
1s	t by Collegiate Baseball (Mar. 25 - May 13),
	1st by Baseball Weekly (Mar. 25 - May 13)
Record vs. Top-25 Ranked Teams:	

2002 NCAA Statistical Rankings

	2002 NCAA Statistical	Rankings	
Team	Category	Stat	Rank
Clemson	Winning %	76.1	9
Clemson	Fielding %	.971	9
Clemson	Home Runs/Game	1.58	11
Clemson	Slugging %	.533	12
Clemson	Batting Average	.324	21
Clemson	Runs/Game	8.2	22
Clemson	Double Plays/Game	1.10	24
Clemson	ERA	4.19	36
Clemson	Doubles/Game	2.21	42
In the data of	0-1	01-1	Baul
Individual	Category	Stat	Rank
Khalil Greene	Slugging %	.877	2
Khalil Greene	Batting Average	.470	3
Matt Henrie	Wins	13	T-4
Steve Reba	Wins	13	T-4
Khalil Greene	Doubles/Game	0.46	7
Khalil Greene	Runs/Game	1.31	9
Khalil Greene	Home Runs/Game	0.38	11
Jeff Baker	Home Runs/Game	0.37	15
Michael Johnson	Home Runs/Game	0.35	20
Khalil Greene	RBIs/Game	1.28	22
Jeff Baker	RBIs/Game	1.28	23
Michael Johnson	Slugging %	.749	24
Paul Harrelson	Saves	8	T-33





General li	nformation
------------	------------

Institution:	Clemson University
Nickname:	Tigers
Location:	Clemson, SC 29633
Colors:	Orange & Purple
Enrollment:	
President:	James F. Barker (Clemson '70)
Athletic Director:	
	Office Phone - (864) 656-1935
	Email - wpamela@clemson.edu
	t (Clemson, Duke, Florida State, Georgia Tech, Maryland,
N	orth Carolina, North Carolina State, Virginia, Wake Forest)
Stadium:	Doug Kingsmore Stadium (Natural Grass) (5,000)
Field Dimensions:	LL - 320, LC - 370, C - 400, RC - 375, RL - 330
Press Box Phone Number:	

Baseball Staff

Head Coach:	Jack Leggett (Maine '76)		
Record at Clemson:			
Overall Record:			
	Office Phone - (864) 656-1947		
	Home Phone - (864) 654-4387		
Best time to contact Leggett:	9:00 AM - 11:00 AM weekdays		
Associate Head Coach:	Kevin O'Sullivan (Virginia '91)		
	Office Phone - (864) 656-1948		
	Home Phone - (864) 654-0403		
Assistant Head Coach:			
	Office Phone - (864) 656-1950		
	Home Phone - (864) 654-4599		
Volunteer Assistant Coach:			
	Office Phone - (864) 656-1950		
	Cell Phone - (864) 903-2955		
Student Assistant Coach:	Seth Miller (Sr. • Lakeland, FL)		
	Home Phone - (864) 653-7731		
Administrative Assistant:			
	Office Phone - (864) 656-1940		
	Email - rballie@clemson.edu		
Equipment Managers:			
	Tim O'Day (So. • South Burlington, VT)		
Field Manager:			
Supervisor of Athletic Facilities:			
Supervisor of Athletic Grounds:			
Trainer:			
Strength Coaches:			
David Helms (South Carolina '86), Ryan Kineard (Furman '00)			

SID Information

515 11101 114	lion
Office Phone:	(864) 656-2114
Fax Number:	
Mailing Address:	P.O. Box 31; Clemson, SC 29633
Overnight Address:	Jervey Athletic Center;
	Clemson, SC 29634
Website:	www.clemsontigers.com
Assistant AD/Sports Information Director:	Tim Bourret (Notre Dame '77)
	Home Phone - (864) 888-3490
	Email - btimoth@clemson.edu
Associate SID:	Sam Blackman (Clemson '85)
	Home Phone - (864) 639-4400
	Email - blackmj@clemson.edu
Assistant SID/Website Supervisor:	Louis Garmendia (Clemson '00)
	Home Phone - (864) 639-9612
	Email - ggarmen@clemson.edu
Assistant SID/Baseball Contact:	
Assistant SID:	
SID Graduate Assistants:	
Andy Heck (Clemson '01), Libby Kehn (Clem	
SID Student Assistants:	
Jeff Carter (Sr. • Goose Cre	
Ben Duncan (Sr. • Greenville, SC	
Jessa Huckaby (Sr. • Williamsburg, V	
Christine Long (So. • D	ayton, OH), Philip Sikes (Clemson '02),

Bryant Stone (Sr. • Great Falls, VA)

6



2003 Outlook

Overview

The 2002 Clemson baseball season was one of the most successful in school history. Besides the numerous team and individual milestones that were set, the Tigers ended their season in college baseball's holy land...Omaha, NE, and the College World Series. But with the loss of many key players, there is one question that predominates most fans' minds...can Clemson make it back to the College World Series?

"This will be an exiting year," said Jack Leggett, who is in his 10th year as Clemson's head coach. "We lost some offensive firepower, but we will be a different type of team. We will be an exciting team on the bases."

Gone are 2002 unanimous National Player-ofthe-Year Khalil Greene, Clemson's all-time homerun king Jeff Baker, and the versatile Jarrod Schmidt. The top two pitchers from last season, Matt Henrie and Steve Reba, also departed along with B.J. LaMura. However, the cupboard is not bare in 2003, as a solid defense, an All-American first baseman, and a deep pitching staff return.

"We will still have a little bit of pop," said Leggett. "Maybe not as much home run power, but we will still be able to play defense. Our pitching depth is going to be strong."

The leader of the team will be fifth-year senior Michael Johnson. The All-American turned down a professional baseball contract to come back to Tigertown and he needs just 14 homers to break Baker's career home run record of 59. The record will fall if he has anywhere near the season he had last year.

Johnson batted .384 with 25 home runs and 81 RBIs in 2002. He came up big in the clutch, hitting the game-winning home run against Arkansas to clinch the Super Regional and blasting two home runs in Omaha. Johnson, a 2003 Preseason Second-Team All-American by both **Baseball America** and **Collegiate Baseball**, dislocated his ankle in fall practice, but is expected to make a full recovery in time for the season opener in late February.



Centerfielder Kyle Frank, a fifth-year senior, is a team captain for the second time in as many years in 2003.

Along with Johnson, Kyle Frank, Paul Harrelson, Patrick Hogan, and Russell Triplett are team captains for the 2003 season

The returning Tigers will be joined by a host of freshmen and junior college transfers that **Collegiate Baseball** ranked as the nation's fifth-best recruiting class.

Despite losing four first-round draft picks to the professional ranks, Clemson still signed six players who were drafted, including Kris

Harvey, son of former Major Leaguer Bryan Harvey, and Brad McCann, who will vie for the starting spot at third base.

Along with the newcomers on the field, Tom Riginos was named assistant head coach, arriving from Stetson. He replaces nine-year assistant Tim Corbin, who was named head coach at Vanderbilt last summer. Bradley LeCroy and Seth Miller were also added to the coaching staff on a volunteer basis.

Leggett believes the unity of last year's squad will carry over into 2003. "I think the strength of this squad is team chemistry. Everyone has got to believe and everyone has got to be involved as one, and if we can do that, we have a chance to have a strong and tough team to beat. We will have a little more speed and our pitching depth is going to be good from top to bottom."


"We have to come up with a consistent shortstop, be consistent behind the plate, and play good defense. We are going to be an offensive team that takes advantage of opportunities and executes, and does a good job with the fundamentals."

Clemson will need unity in order to play what Leggett calls "one of the toughest schedules that anyone could play." There are 30 games against teams who played in the 2002 NCAA Tournament. Four games against South Carolina will once again highlight the non-conference schedule, along with road series at Auburn and Georgia Southern. Add ACC series against Florida State, Georgia Tech, Wake Forest, and the rest of one of the nation's toughest conferences.

Fans will find that 2003 Clemson Baseball will have a new look, both on and off the field. Tiger Pride renovations to Doug Kingsmore Stadium are on schedule to be completed for the home opener on February 26 against Charleston Southern. Among the new features will be a renovated plaza area with concession stands, new restrooms, new dugouts, a new press box, and chair-back seating in the middle portion of the stadium.

Catchers

The Tigers have two solid returnees behind the plate. Senior Steve Pyzik started 36 games, while sophomore Collin Mahoney started 26. Pyzik is an outstanding receiver behind the plate and has been



Fifth-year senior first baseman Michael Johnson has 46 career homers and needs 14 more to break the Tiger career record.

Ci	atch	ers		-	Low
# Player	в-т	CI.	ВА	HR	RBI
25 Brady Everett	R-R	So.			
16 Collin Mahoney	R-R	So.	.266	6	21
28 Gene Pierce	R-R	*So.			
9 Steve Pyzik	R-R	Sr.	.169	0	11
* - has spent one sea	ason as	a red	-shirt pl	ayer;	Note:
Stats are for the 2002	seaso	า.			

in the Tiger program for three seasons. Mahoney crushed most of his six homers last year. When the New York native put the ball in play last year, he was 25-for-45 (.556). However, he did strike out 49 times in 94 at bats.

Gene Pierce, who red-shirted last year after appearing in just six games in 2001, sophomore junior college transfer Brady Everett will also compete for time behind the plate. Pierce has one career homer in just two at bats, and improved vastly during his red-shirt season. Everett played only one season at Edmonds (WA) Community College.



Sophomore Collin Mahoney (above) and senior Steve Pyzik give Clemson a veteran presence behind the plate.

2003 Outlook



Infielders

The Tiger infield must replace it's All-Star left side (Baker and Greene). The biggest question mark on the diamond will be at shortstop. Sophomore Garrick Evans is a strong and athletic player who showed potential in limited action at the plate. He has some raw power uncommon to most middle infielders. He also has great speed.

Freshman Herman Demmink, who has already made his presence felt in the weight room and in the Omaha Challenge, will compete for the starting shortstop position. Jess Easterling and Daniel Pritchard, who both red-shirted last season, will vie for playing time up the middle.

Triplett, who was a Second-Team All-ACC utility player in 2002, has the versatility to play any infield position. He will compete for starting spots at second base, third base, and shortstop. Tanner Leggett, the only switch-hitter on the Clemson team and son of the Tigers' head coach, is another rookie in the infield.

The leader to take over for Baker at third base is Brad McCann, a junior college transfer who has three years of eligibility remaining. He was drafted in the 22nd round by the Philadelphia Phillies, but opted for Tigertown. McCann shined in fall workouts.

The undoubted offensive leader of the team is Johnson, who might have had the finest season in Tiger history if it were not for Greene. His defensive skills are just as finely tuned as his offensive skills, as **Baseball America** recently listed him as the best defensive first baseman in the ACC along with being the #2 senior prospect in the country by the same publication. His 24 career steals in 29 attempts prove his speed on the basepaths as well. Johnson was selected in the second round of the Major League Draft by the San Diego Padres last June, but decided to return to Clemson for his fifth season.


Joining Johnson on the right side of the infield will be David Slevin, who started 56 games at second base. Slevin is a slick-fielding second baseman with the ability to bat at the top of the lineup. He had an outstanding .968 fielding percentage a year ago, and committed just nine errors.

Jeff Hourigan is a versatile player who can play left or right field and first base along with his outstanding pitching abilities. He started 33 games as the designated hitter a season ago and showed some power with six home runs.

Harvey, a fifth-round pick last June out of Bandys High School in Catawba, NC, is a versatile

and the second	In	field	ler	s A		June
#	Player	в-т	CI.	ва	HR	RBI
3	Herman Demmink	L-R	Fr.			
42	Jess Easterling	R-R	*Fr.			
6	Garrick Evans	R-R	So.	.241	0	9
35	Kris Harvey	R-R	Fr.			
17	Jeff Hourigan	R-R	So.	.275	6	22
37	John Ingram	R-R	Fr.			
23	Tanner Leggett	S-R	Fr.			
21	Brad McCann	R-R	So.			
26	Daniel Pritchard	R-R	*Fr.			
10	David Slevin	R-R	Sr.	.284	0	22
5	Russell Triplett	R-R	*Jr.	.301	0	18
19	Dan West	R-R	Fr.			
* -	has spent one sea	son as	a red-	shirt pl	aver: I	Note:

* - has spent one season as a red-shirt player Stats are for the 2002 season.



and an and a second second



Junior Russell Triplett (left) and senior David Slevin (right) are middle infielders that helped Clemson set the team single–season record for fielding percentage in 2002.

player who showed great potential at the plate and on the mound in fall workouts. He along with fellow freshmen John Ingram and Dan West will compete for spots at the corner infield positions.

Outfielders

Frank, the starting centerfielder, returns to give the Tigers veteran leadership. He started all but one game in 2002, did not commit an error, and hit .324 with four home runs and 43 RBIs. He is a fifthyear senior who Leggett will look to provide stability at the top of the Tiger lineup.

Outfielder Zane Green is poised for a breakout season after a torrid 2002 NCAA Tournament. From the leadoff spot, he hit six home runs in the NCAA Tournament. The junior had gone over 150 at bats to begin his Tiger career without hitting a home run. Green is expected to start and give the Tigers another long-ball threat.

Roberto Valiente started 30 games in the outfield and batted .323 overall. The colorful sophomore started all 10 NCAA Tournament games in Clemson's postseason run.

Ryan Hub will provide depth in the outfield in 2003. He has been in the Tiger program for three years and has shown flashes of power and speed. Harvey and Hourigan both have the ability to play left or right field. They hope to succeed another talented, multi-purpose player in Schmidt, who had an 18-3 career record along with his stout offensive numbers. Freshman Justin Lepore was injured in the fall, but hopes to make contributions in the out-


and the second	Out	-	hours				
#	Player	в-т	CI.	ва	HR	RBI	
6	Garrick Evans	R-R	So.	.241	0	9	
12	Kyle Frank	L-L	*Sr.	.324	4	43	
1	Zane Green	L-L	Jr.	.333	6	20	
35	Kris Harvey	R-R	Fr.				
17	Jeff Hourigan	R-R	So.	.275	6	22	
15	Ryan Hub	R-R	*Jr.	.000	0	1	
43	Justin Lepore	R-R	Fr.				
20	Roberto Valiente	R-R	So.	.323	1	19	
* - has spent one season as a red-shirt player; Note:							
Stat	ts are for the 2002	season	۱.				

field. Evans, who played solely as an infielder in 2002, will also have a chance to play in the outfield.

Pitchers

The pitching staff returns sophomore Jeff Hahn and Hogan, a junior, who had the hottest arms at the end of the season and should take on expanded roles in 2003. Hahn, who was 3-0 with a 3.19 ERA, notched one of his three saves to clinch the Clemson Regional title and picked up a win in relief against Georgia Tech in the College World Series. Hogan finished the year with a 2-1 record and a 3.79 ERA along with four saves. Both have excellent control and have the ability to appear in long relief and starting roles.

Senior sidearmer Paul Harrelson led the team with eight saves a year ago and will be one of the leaders in the bullpen. The Tiger bullpen returns



Junior captain Patrick Hogan had four saves and a 3.79 ERA in 2002.



2003 Outlook

and the	Pi	tc	her	S	F	June		
#	Player	т	CI.	ERA	W-L/S	IP		
18	Jason Berken	R	Fr.					
50	Pat Clayton	R	Fr.					
36	Stephen Clyne	R	Fr.					
48	Josh Cribb	R	*Fr.					
27	Jeff Hahn	R	*So.	3.19	3-0/3	42.1		
49	Paul Harrelson	R	Sr.	3.33	1-1/8	27.0		
35	Kris Harvey	R	Fr.					
29	Patrick Hogan	R	*Jr.	3.79	2-1/4	54.2		
17	Jeff Hourigan	R	So.	4.25	1-2/3	29.2		
22	Steven Jackson	R	Jr.	5.37	6-1/0	63.2		
41	John Leonard	R	Fr.					
24	Tyler Lumsden	L	So.	5.28	4-1/2	58.0		
40	Brett Murphy	R	Fr.					
44	Robert Rohrbaugh	L	Fr.					
33	Brock Thornburg	R	Fr.					
47	Aaron Trolia	R	Jr.					
8	Adam Walker	R	*Fr.					
* - has spent one season as a red-shirt player; Note: Stats are for the 2002 season.								

pitchers who accounted for 20 of the team's ACC

After starting in the bullpen, sophomore lefty Tyler Lumsden found a home as a starter. The #19 sophomore prospect in the nation by Baseball America had a 4-1 record late in the season and could become an effective starter as one of only two southpaws on the 2003 squad. Freshman Robert

Hard-throwing junior Steven Jackson finished the 2002 season 6-1 and will compete for a starting spot in the rotation. He could become a dominant force if he can maintain control of his fastball and

Despite being a freshman, Hourigan showed that he could be as dominant as any Tiger hurler last season. He struck out 32 while walking only nine in 29.2 innings pitched. The Beacon Falls, CT native also tallied three saves. The Tiger coaching staff is hoping for similar numbers from Harvey,

record 26 saves in 2002.

Rohrbaugh is the other lefty.

breaking ball.

whose fastball impressed Kevin O'Sullivan, Clemson's pitching coach.

Harvey, who is rated as the #15 freshman prospect in the nation by Baseball America, is one of 11 new pitchers in 2003. Aaron Trolia, like Everett, is a junior college transfer from Edmonds Community College in the state of Washington. Pat Clayton, a seventh-round draft pick of the Atlanta Braves last June and the #40 freshman prospect by Baseball America, is a talented and tall righthander. He comes to Clemson from Walton High School in Marietta. GA.

Red-shirt freshmen righthanders Josh Cribb and Adam Walker spent last season conditioning and preparing to contribute in 2003. They will be looked upon to provide valuable innings.

Jason Berken, Stephen Clyne, John Leonard, Brett Murphy, and Brock Thornburg are five other first-year freshmen righties who will vie for innings on the mound this year.

> Sophomore Jeff Hourigan brings a hard-throwing style along with the versatility to play in the outfield and at first base for the Tigers in 2003.

La la	Since 1990	J.
	40–Win Seasons	
1.	Clemson	13
	Florida State	13
	Louisiana State	13
	Notre Dame	13
	Wichita State	13
6.	Georgia Tech	11
	Miami (FL)	11
	Oklahoma State	11
9.	Texas Tech	10
10.	Southern California	9
	50–Win Seasons	
1.	Florida State	10
2.	Wichita State	8
3.	Clemson	7
	Louisiana State	7
5.	Miami (FL)	6
N	CAA Tourney Appeara	nces
	Clemson	13
	Miami (FL)	13
	Florida State	13
	Louisiana State	13
5.		12
	Georgia Tech	12
	South Alabama	12
	Southern California	12
	Stanford	12
	Wichita State	12
11.	Long Beach State	11
	Oklahoma State	11
	Texas	11
14.	Fresno State	10
	Mississippi State	10
Coi	nsecutive Years in NCAA To	ournev
	Miami (FL)	30
	Florida State	25
	Clemson	16
	Louisiana State	15
	Cal. State-Fullerton	12
	Southern California	11
	Stanford	10
	Rice	9
Col	llege World Series Appea	rances
	Florida State	8
	Louisiana State	8
	Miami (FL)	8
4	Stanford	7

4.	Stanford
5.	Cal. State-Fullerton

6. Clemson

Piper a

(HHHH)

1000		1533333			1	B. Lorente C.	Cold Cold Cold	1.10	-42 - 32		de la compañía de la
	Baseball America				Collegiate Baseball				Sports Wee	ekly	
Rk	School	2002 W-L	*Rk	Rk	School 2	2002 W-L	*Rk	Rk	School	2002 W-L	*Rk
1.	Georgia Tech	52-16	8	1.	Texas	57-15	1	1.	Texas	57-15	1
2.	Rice	52-14	5	2.	Florida State	60-14	9	2.	Georgia Tech	52-16	5
3.	Stanford	47-18	4	3.	Southern California	37-24	12	3.	Florida State	60-14	9
4.	Florida State	60-14	7	4.	Rice	52-14	7	4.	Rice	52-14	6
5.	Texas	57-15	1	5.	Georgia Tech	52-16	5	5.	Stanford	47-18	4
6.	Southern California	37-24	14	6.	Louisiana State	44-22	11	6.	Southern California	37-24	14
7.	Wake Forest	47-13-1	12	7.	Cal. State-Fullerton	37-22		7.	Louisiana State	44-22	11
8.	Arizona State	37-21	22	8.	South Carolina	57-18	2	8.	South Carolina	57-18	2
9.	Louisiana State	44-22	11	9.	Stanford	47-18	4	9.	Arizona State	37-21	19
10.	Baylor	36-26		10.	Houston	48-17	10	10.	Cal. State-Fullerton	37-22	
11.	Houston	48-17	10	11.	Mississippi State	34-24-1		11.	Houston	48-17	10
12.	Notre Dame	50-18	6	12.	Arizona State	37-21		12.	Wake Forest	47-13-1	13
13.	Cal. State-Fullerton	37-22		13.	Long Beach State	39-21		13.	Baylor	36-26	
14.	South Carolina	57-18	2	14.	Miami (FL)	34-29	17	14.	Notre Dame	50-18	7
15.	Richmond	53-13	16	15.	Wake Forest	47-13-1	14	15.	Clemson	54-17	3
16.	Long Beach State	39-21	21	16.	Richmond	53-13	13	16.	Long Beach State	39-21	
17.	Mississippi State	34-24-1		17.	Baylor	36-26		17.	Mississippi State	34-24-1	
18.	Stetson	42-19		18.	Clemson	54-17	3	18.	Richmond	53-13	16
19.	Clemson	54-17	3	19.	Notre Dame	50-18	6	19.	Nebraska	47-21	8
20.	Nebraska	47-21	9	20.	South Alabama	42-19	25	-20.	Miami (FL)	34-29	20
21.	Auburn	34-26		21.	Florida Atlantic	46-21	15	21.	Auburn	34-26	
22.	North Carolina	43-21	17	22.	Nebraska	47-21	8	22.	South Alabama	42-19	
23.	South Alabama	42-19		23.	Tulane	36-27		23.	Stetson	42-19	
24.	Florida Atlantic	46-21	19	24.	Southwest Missouri State	43-21		24.	North Carolina	43-21	21
25.	Virginia Commonwealth	n 38-27		25.	California	29-27		25.	Florida Atlantic	46-21	18
* - fi	nal ranking of 2002		12.00	* - fi	nal ranking of 2002			* - fi	nal ranking of 2002		

- All 2003 Preseason Polls

www.clemsontigers.com

2003 Clemson Baseball

16 Consecutive NCAA Tournament Appearances

6 5

Adkins, Rusty

Former Clemson great and infielder Rusty Adkins had his jersey retired and was inducted into the Clemson Baseball Ring of Honor during ceremonies prior to the Florida State game on April 24, 1998. Adkins is the only three-time All-American in Clemson baseball history, as he wore #3 for the Tigers from 1965-67.

Adkins hit safely in 41 consecutive games, which is still the sixth-longest streak in college baseball history and is the longest streak in Tiger history. He had to go to his last at bat to get a hit just three times in the 41 games. In 23 of the 41 games he had at least two hits. He was 74-for-169 (.438) during the streak that lasted from April 10, 1965 to May 17, 1966.

The versatile player of the wooden-bat era hit .444 as a freshman, a record that lasted until the 2002 season, when Khalil Greene hit an incredible .470 in a national player-of-the-year season. Adkins hit .379 in his career, an ACC record for the woodenbat era. Adkins earned his degree from Clemson in industrial management in 1967 and later earned a master's degree from the Clemson-Furman MBA program in 1972. He is also a member of the state of South Carolina athletic Hall of Fame.

In the fall of 2002, he was named to the ACC's

50-Year Anniversary team, the second-oldest Clemson athlete in any sport selected. Citing his age is a compliment to Adkins, as it shows how his accomplishments have stood the test of time.

Attendance

Clemson has been outstanding at Doug Kingsmore Stadium in terms of its record. Since the facility opened in 1970, Clemson is 245-51 against ACC teams, an .828 winning percentage, and 780-172 overall, an .819 winning percentage. During Jack Leggett's head-

coaching career, the Tigers have accumulated a 278-54 (.837) record overall and 85-21 (.802) record against the ACC in the friendly confines the last nine seasons, all under Leggett.

That success can be attributed in part to the tremendous fan support from Tiger faithful. Clemson has finished each of the last nine years ranked in the top 20 in the nation in attendance. Clemson drew an average of 3,592 fans for its 45 home dates in 2002, a school record on a total-attendance and per-game basis. The 2002 year marked the seventh-straight season ticket sales surpassed the 1,000 mark. With a renovated Doug Kingsmore Stadium, that mark will be eclipsed again in 2003.

The Tiger regular-season, single-game record for attendance came against North Carolina on Saturday, April 1, 1995, when 6,223 fans saw the Tigers pummel the Tar Heels 20-1. The overall attendance record was set at the 2000 Super Regional against Mississippi State. On that June 3 night, the attendance stood at 6,392.

To order season tickets, which includes a reserved, chair-back seat with the season ticketholder's name on the seat, and the right to reserve the seat if the Tigers host a regional, call toll free at 1-800-CLEMSON.

Birthday Parties

The Later Hall

One of Clemson's most popular attractions for young and old kids at Doug Kingsmore Stadium are birthday parties. You can have all the fun times that comes with a day at a Clemson ballgame along with a birthday cake on the Jervey Pavilion overlooking the stadium. You can also throw out the first pitch before the game, all for just \$30. The ball is yours to keep and you will have your name announced by the PA announcer as well as flashed on the scoreboard. Call the John Seketa in Clemson promotions office at (864) 656-1923 to sign up.

Bradley Award

For the third-straight year, the Clemson MVP of the Clemson-South Carolina series will receive the Bob Bradley Award. The award will be given to the top player from Clemson over the four-game series between the two teams each year. South

Carolina's top player will

be presented the Tom Price Award. The presentation will be made after the final game of the season between the two teams.

Both Bradlev and Price had a tremendous positive influence on the baseball programs at Clemson and South Carolina as the school's sports information directors. Bradley passed away on October 30, 2000. He served as Clemson's baseball SID for 45 years and still served as Clemson's official scorer for most of the 2000 season. Price continues to serve the

South Carolina program in an emeritus capacity.

Bush, George

Not the current president, but the former president played against Clemson. During the 1947 NCAA Tournament, the Tigers traveled to Yale for an Elite Eight game with the Bulldogs and firstbaseman George Bush. Bush went 1-for-3 that day in leading Yale to a 7-3 victory, allowing Yale to advance to the College World Series (then only four teams). It ended Clemson's Southern Conference Championship season at 24-5. Years later when he came to Clemson to speak, Sports Information Director Bob Bradley presented Bush with a laminated and framed copy of the scorebook from that game.

Conference

Clemson is a member of the Atlantic Coast Conference. The Tigers were charter members of the league, which started in 1953-54. Prior to that year, Clemson was in the Southern Conference from 1921-52. Clemson was in the Southern Intercollegiate Athletic Association before then, and has been a charter member of every conference with which it has been affiliated.

Clemson has won the ACC regular-season title 20 times in 49 previous seasons, more than any other school. The Tigers have also won eight tournament championships, more than any other school, and been to the finals 20 times, also a league high. Overall, Clemson has been the declared ACC baseball champion 13 times, more than any other school. Clemson had 12 players chosen to the ACC's 50-Year Anniversary team this past year, more than any other school.

Draft, Highest Selections

The Clemson baseball program had two of the top four selections in the Major League draft on June 4, 1996. Kris Benson was the #1 pick of the draft by the Pittsburgh Pirates, while Billy Koch went in the first round as the #4 overall pick overall of the Toronto Blue Jays. They rank as the first and tied for second-highest draft picks in Clemson history, regardless of sport.

Banks McFadden, the #4 pick of the 1940 NFL draft, was the highest draft pick in Clemson history (regardless of sport) prior to 1996. Having two players taken from the same school in the first five picks of the Major League draft is noteworthy. In fact, it had happened just once previously in the baseball draft. In 1978, Arizona State's Bob Horner was the first choice of the draft by the Atlanta Braves, and teammate Hubie Brooks was the third choice of the draft by the Mets.

This was the first time two pitchers from the same college team have been taken in the first 10 picks. Only once previously have two pitchers been taken in the first 15 choices of the first round. That happened in 1987, when Georgia's Derek Lilliquist (sixth pick by the Braves) and Cris Carpenter (14th pick by the Cardinals) were both chosen in the first 15 selections.

Koch and Benson proved the general managers who made the decision to make them such high picks were soothsayers. Both made it to the Majors by 1999 and played well. In fact, both were in the top five in their respective leagues in rookie-of-theyear voting.

Koch has ranked in the top 10 in the American League in saves each of the last four years and is now with the Chicago White Sox. Benson ranked 15th in the National League in ERA (3.85) in 2000. He missed 2001 with an injury and came back last year to post a winning record over the second half of the season.

Clemson's Highest Draft Picks

Year	Player	Sport	Team	#
1996	Kris Benson	Baseball	Pirates	1
1940	Banks McFadden	Football	Dodgers	4
1996	Billy Koch	Baseball	Blue Jays	4
1979	Jerry Butler	Football	Bills	5
1982	Jeff Bryant	Football	Seahawks	6
1994	Sharone Wright	Basketball	76ers	6
1983	Terry Kinard	Football	Giants	10
1987	Horace Grant	Basketball	Bulls	10
1997	Matt Jordan	Soccer	Rapids	10
Note:	Includes all Clemso	n sports.		

The late Bob Bradley, pictured with wife Louise, gave over 45 years of his life to Clemson athletics. The Bradley Award is given annualy to the top Tiger in the Clemson-South Carolina series.

Eight members of Clemson's 2002 team were drafted in the Major League draft, tied for the most ever in Clemson history. The list includes five Tigers taken in the first seven rounds, including firstrounder Khalil Greene and second-rounder Michael Johnson, both picked by the Padres. The 1980 and 1996 Tiger teams had eight players taken as well.

Clemson Draftees From 2002 Team

#	Player, Pos.	CI.	Rd	Pick	Organization
14	Khalil Greene, SS	Sr.	1	13	Padres
31	Michael Johnson^, 1B	*Jr.	2	54	Padres
19	Jeff Baker, 3B	Jr.	4	111	Rockies
18	B.J. LaMura, RHP	Jr.	5	150	White Sox
21	Matt Henrie, RHP	*Jr.	7	219	Diamondbacks
43	Steve Reba, RHP	Sr.	21	621	Rockies
25	Jarrod Schmidt, OF	Jr.	24	705	Reds
45	Ryan Childs, RHP	Jr.	33	976	Orioles
* - 5	spend one season as a	a red-s	shirt pla	ayer; ^	- did not sign

Fifty-Win Seasons

Clemson won 54 games in 2002, the 10th time in history the Tigers have won at least 50 games in a season. Five of the 10 have come under current Head Coach Jack Leggett.

Clemson's first 50-win season came in 1987 under Bill Wilhelm, when it had a 54-14-1 record. Clemson also won at least 50 games in 1988 and 1989. All three of those clubs reached a regional final but failed to reach the College World Series.

The 1991 Clemson team did reach the College World Series and posted a 60-10 record, an ACC record for wins in a season. Clemson sported the #1 seed in the College World Series that year, but lost to hometown Creighton in a nationally-televised game on CBS in the first round, then lost on a walk-off home run to Long Beach State.

Jack Leggett's winningest team was the 1994 Tigers that won 57 contests. That team benefited by a 65-game regular-season schedule, as the Tigers played nine extra games in Hawaii that year. Each of Leggett's last four College World Series teams have won at least 50 games and finished in the top 10 of all three final polls.

Clemson's 50–Win Seasons

Year	Overall	Win %	NCAA	*BA-*CB-*SW			
1987	54-14-1	.790	3-2	10-10-NP			
1988	54-14	.794	2-2	15-21-NP			
1989	50-20	.714	3-2	14-14-NP			
1991	60-10	.857	4-2	4-8-NP			
1992	50-14	.781	1-2	7-10-NP			
1994	57-18	.760	2-2	4-9-9			
1995	54-14	.794	4-2	8-8-8			
1996	51-17	.750	6-2	5-4-4			
2000	51-18	.739	6-2	7-6-5			
2002	54-17	.760	7-3	3-3-3			
* - final	poll						

Greatest Team?

Clemson has had some great teams over the years, including the 2002 club that finished tied for third at the College World Series and won 19 games against top-25 teams. The team, which one 54 games overall, hit .317 and had a 3.23 team ERA.

One way to measure greatness over a period of time is to determine the number of future Major League players on a given roster. Clemson's 1995 team has had six former players make it to the Majors, including current players Kris Benson (Pirates), Billy Koch (White Sox), and Matthew LeCroy (Twins). Others who played on the 1995 team who played in the Majors are Ken Vining (White Sox), Scott Winchester (Reds), and Shane Monahan (Mariners).

Heisman, John

The man whose name is most recognized with college football holds a unique distinction at Clemson. Many people know that he was the head football coach for four seasons at Clemson. But he also served as the baseball coach at Clemson from 1901-04. Heisman, who was Clemson's second baseball coach, had a record of 36-11-2, good for a .755 winning percentage. It still holds today as the best winning percentage in Tiger history given a minimum of two seasons.

In 1904, Georgia Tech, who had suffered a 73-0 loss to Heisman's gridders in 1903, offered the young coach \$2,250 plus a percentage of the gate to coach football. Unfortunately for Clemson, he accepted.

Howard, Frank

Frank Howard is synonymous with Clemson football. But most people do not know that Howard was the baseball coach in 1943 and did quite well. He led the Tigers to a 12-3 record. The .800 winning percentage is the highest by any coach in Clemson baseball history.

The native of Barlow Bend, AL won 165 football games in 30 seasons at Clemson and was inducted into the College Football Hall of Fame in 1989. He served Clemson University for 65 years, including as the track coach from 1931-39 and as the athletic director from 1940-71, all the while being the school's best-known ambassador.

Howard died at the age of 86 on January 28, 1996. His ability to "bring the house down" when he spoke with his homespun oratory will forever be remembered by players, coaches, and fans alike.

Internet Site

Weekly releases, player bios, and other items on Clemson baseball are available on the internet. Find us at <u>www.clemsontigers.com</u>, the official website of Clemson University athletics.

ΙΡΤΑΥ

IPTAY stands for "I Pay Ten a Year," the original name with a meaning deriving from the minimum contribution of its donors when the organization began in 1934. It is the Clemson athletic department's scholarship fund-raising organization. The organization raised over \$10 million and had over 23,000 members in 2001-02, records in both areas. The executive director of IPTAY is George Bennett. It is Bennett's second tour of duty as the organization's leader, as he held the post from 1971-80. He returned to his alma mater in the summer of 1994.

IPTAY recently added two clubs to create an influx of youth into the organization. The Tiger Cub Club and Collegiate Club allow young and collegeage Tigers to be a part of IPTAY. These two clubs are the largest of their kind in the country. Call (864) 656-2115 to reach the IPTAY office, located at the northwest corner of Memorial Stadium.


Legend of Clemson Baseball

For 36 seasons (1958-1993), Bill Wilhelm led the Tiger program to 1,161 wins, making him the fifth-winningest coach in the history of college baseball at the time of his retirement. But perhaps the most amazing stat of all is that Wilhelm never had a losing season.

Wilhelm's coaching career spanned nine United States Presidents, from Dwight Eisenhower to Bill Clinton. He coached 100 players that signed professional contracts, 20 All-Americans, and 88 First-Team All-ACC players.

Wilhelm also coached Clemson teams to six College World Series appearances and 11 ACC Championships. No other ACC baseball coach has more than four ACC titles. He still comes to most of the games, unless he has a golf match he thinks he can win.

Believe us, there is nothing like watching a baseball game with Bill Wilhelm. It is like going to Fenway Park or Wrigley Field. You have to do it at least once. For more on the career of legendary coach Bill Wilhelm, see page 121.



The 1995 Tiger team had a 54–14 record and played in the College World Series. That team also had six players that went on to play in the Major Leagues.

Major League Draft, Active Tigers

Clemson has 12 current Tigers who have been drafted by a Major League team. The list includes Michael Johnson, a second-round draft choice in 2002 by the San Diego Padres, who decided to return to Clemson for his senior year.

Two current Tigers, sophomore Tyler Lumsden and freshman Kris Harvey, were fifth-round selections after their high school careers.

Current Tigers in the Major League Draft

# Player, Pos.	CI.	Team	Year	Rd
31 Michael Johnson, 1B	*Sr.	Padres	2002	2
35 Kris Harvey, RHP/1B/OF	Fr.	Braves	2002	5
24 Tyler Lumsden, LHP	So.	Marlins	2001	5
50 Pat Clayton, RHP	Fr.	Braves	2002	7
10 David Slevin, 2B	Sr.	Brewers	2001	11
21 Brad McCann, 3B	So.	Phillies	2002	22
6 Garrick Evans, INF/OF	So.	Blue Jays	2001	23
44 Robert Rohrbaugh, LHP	Fr.	Expos	2002	30
47 Aaron Trolia, RHP	Jr.	Reds	2001	31
22 Steven Jackson, RHP	Jr.	Devil Rays	2000	38
25 Brady Everett, C	So.	Royals	2001	44
16 Collin Mahoney, C	So.	Angels	2001	48

* - has spent one season as a red-shirt player

NCAA Tournament History

Clemson has been to an NCAA Regional 28 times in its history dating to the 1947 season. That year, Clemson actually advanced to the Final Eight of the NCAA Tournament, but it is not considered a College World Series season because only four teams went to Omaha in those days.

Clemson won the District III Tournament in Charlotte in 1947 by coming through the losers' bracket. The Tigers, coached by Randy Hinson, lost in the first round to Alabama 8-2, then came back with one win over Auburn and two wins over Alabama to advance to the next stage. Clemson's season ended when a Yale team, led by future President George Bush, defeated the Tigers in New Haven, CT (7-3). Bush was 1-for-3 as the starting first baseman for Yale that day.

Clemson made its first trip to the College World Series in 1958 when the Tigers again came through the losers' bracket. After losing to Florida in the first round, Clemson came back to defeat George Washington, Florida State, and Florida (twice) to advance under first-year Head Coach Bill Wilhelm. Clemson defeated Florida 15-14 and 3-1 on June 9 that year to advance. Harold Stowe struck out 17 batters in that second game on June 9, still a Clemson singlegame record for strikeouts in an NCAA Tournament game.

The Tigers have been to the NCAA Tournament every year since 1987, making College World Series appearances in 1991, 1995, 1996, 2000, and 2002. That means Jack Leggett has taken Clemson to the College World Series four times in his previous nine seasons.

Clemson's streak of 16 consecutive regional appearances is the third-longest active streak in the country, behind Miami (FL) (30) and Florida State (25). Clemson's streak of 16 in a row is the fifthlongest streak in college baseball history.

Orange & White

Publication founded by former Clemson Assistant Sports Information Director Al Adams that is in its 25th academic year of issue. Adams is no longer with the paper, but you may soon see him on one of those insurance commercials, because he is the State Farm man of Forest City, NC.

The Landstein

The publication is going strong under Publisher Phil Batson. To contact Batson, call (864) 260-1230. It is now the official publication of IPTAY, replacing the **IPTAY Report**, which dated back to 1952.

Polls

Clemson is certainly no stranger

to college baseball polls. In fact, it is a rare occurrence when Clemson does not show up in at least one of the three polls. Clemson had a streak of 146 weeks of being ranked in one of the major polls, a streak that ran from 1991 to 1999. Clemson had a 407-138 (.747) record over that span that lasted over eight seasons.

Clemson was back in the rankings in 2000, appearing in the top 25 of all three polls every week. Clemson was a consensus top-10 team from March 12 through the final poll. Clemson continued the streak in 2001, making the ranking in every poll throughout the season.

It was a third-straight year in every poll in 2002. In fact, Clemson was in the top seven in every poll every week of 2002. Clemson was ranked #1 in all three polls from April 1 through May 19, a run of seven-straight polls. Clemson now has an active streak of 68 consecutive polls with a ranking in at least one of the three polls. Clemson has been ranked in the top 25 of all three polls for 63-straight polls.

Clemson was first ranked #1 in the nation (in any poll) in 1977. The Tigers were tied for first in the nation with Hawaii on April 29, 1977 in the **Collegiate Baseball** poll. Clemson has been ranked #1 in the nation at least once during the 1994, 1995, 2000, and 2002 seasons.

Raleigh, NC

This ACC city has been the site of two of Clemson's most bizarre victories in history. On April 7 ,1979, Clemson scored 18 runs in the top of the ninth inning and defeated the Wolfpack by a score of 41-9. The 41 runs remains the most runs scored by one team in a game in ACC history.

Clemson Hall of Famer Neil Simons led the attack with three home runs and a school-recordtying 10 RBIs. He hit a grand slam during the 18run ninth-inning. Robert Bonnette and Tony Masone each had five hits to pace the 27-hit attack. Every Clemson player in the order had at last one hit, one run scored, and one RBI. In fact, eight different players tallied at least three runs and seven had at least three RBIs.

Sixteen years and one week later (April 14, 1995), Clemson scored 11 runs in the top of the ninth inning and went on to a 17-15 victory in extra innings in Raleigh. It is the greatest deficit overcome



Matthew LeCroy and Shane Monahan (#11 above) had key hits in Clemson's 11-run, ninth-inning comeback at N.C. State in 1995.

to gain victory in Clemson history. Clemson trailed 15-4 entering the top of the ninth. then scored the 11 to tie the score. even after the leadoff batter in the inning was retired. Clemson scored twice in the 10th inning to gain victory. Future Major Leaguers Shane Monahan (three-run homer) and Matthew LeCroy (four RBIs) provided the big hits in the ninth frame. Another fu-

ture Major Leaguer, Scott Winchester, earned the win in relief.

Regional Hosts

The 2002 season marked the ninth time in history that Clemson played host to an NCAA Regional at Doug Kingsmore Stadium. Clemson has a 27-7 record in NCAA Tournament games played at home, including 13 wins in the last 14 games. Clemson's only NCAA Tourney loss during that span came to Southern California, who defeated the Tigers 8-5 on May 23, 1998. That Trojan team went on to win the National Championship.

Clemson first played host to an NCAA Regional in 1980. The Tigers swept through three games that year, including a 17-12 win over rival South Carolina that clinched Clemson's trip to Omaha.

Clemson has celebrated a trip to Omaha by winning a regional on its home field five times in history, including each of the last four times Clemson has advanced to the College World Series.

Clemson has played host to a regional in seven of the nine years Jack Leggett has been the head coach. The Tigers have a 24-5 NCAA Tournament record at home under Leggett, including 22 wins in its last 25 games. The 1994 and 1998 seasons are the only years Clemson failed to advance from a regional played at home under Leggett.

Clemson did play an NCAA Tournament "playin" game in 1954, but the official NCAA recordbook does not consider that to be an NCAA Tournament game. That year, Clemson lost to Virginia Tech in a game at Clemson, 11-10, then traveled to Blacksburg two days later and lost 7-1.

Clemson Regional Attendances Since 1994

Year	Teams	NCAA	W-L	Attendance
1994	6	Regional	2-2	20,708
1995	6	Regional	4-0	25,600
1996	6	Regional	4-0	20,797
1998	6	Regional	1-2	19,022
2000	4	Sub	3-0	15,770
	2	Super	2-0	12,700
2001	4	Sub	3-0	16,256
2002	4	Sub	3-0	18,435
	2	Super	2-1	15,953

Streaks

Clemson won 54 games in 2002, which was the Tigers' 17th-straight season winning 40 games or more. The Tigers also participated in the NCAA



Tournament for the 16th-straight season. Only Miami (FL) (30) and Florida State (25) have longer current streaks in college baseball than Clemson.

Uniform Uniqueness

Under legendary Head Coach Bill Wilhelm and up to today, Clemson has had a uniform uniqueness. The first aspect of the uniform stressed by Wilhelm was the word itself (uniform), which means "the same." Wilhelm wanted all his players to look consistent and not have different pant lengths, different colored undershirts, etc. So he, with the help of some ideas from players and coaches, came up with aspects of uniforms that have stuck.

Wilhelm came up with the idea of wearing white shoes from Joe Lutz, who was the coach at Southern Illinois in the 1960s. Lutz was also the first to have female bat girls. Wilhelm liked those ideas and the two have been with the Tiger baseball program ever since.

But perhaps the most synonymous part of Tiger baseball is the long pants. Clemson was one of the first schools to wear non-wool uniforms. The Tigers wore nylon uniforms starting in the 1968 season. This and having the long pants was done from the advice of a former Big Leaguer's (Rick Rickardt's) father, who was a doctor. Wilhelm read an article by Dr. Rickardt saying how there was so much pressure being put around the upper portion of the lower leg due to wrapping rubber bands to keep players' socks from falling and having the elastic around the bottom of the pant legs.

A few years later, Bill Foley, a catcher at Clemson in the mid-1970s, had just returned from a tournament in Japan. He had received a pair of long pants from Rawlings and wore them to practice one day before the 1976 season. Foley liked the nylon stretched pants and Wilhelm followed suit. Wilhelm liked how the pants did not have a zipper and how they were custom-made. He also liked that players could wear low socks, and how that saved time and money from using the customary sanitary socks. Wilhelm decided to experiment with the long pants in the 1976 and 1977 seasons, and changed over to them permanently in 1978.

Since then, Clemson has also had a tradition of wearing white pants for all games, home and away, much to the chagrin of equipment managers.

Voice of the Tigers

Fans in South Carolina will listen to the "Voice of the Tigers" Jim Phillips for the 13th season behind the microphone broadcasting Clemson baseball games in 2003. His voice is truly synonymous with Clemson sports, as he has worked Tiger men's basketball (35th season), women's basketball (10 seasons), football (423 games over 35 seasons) along with baseball since he first came to Clemson in 1968. Phillips is the dean of all broadcasters in the ACC. He is also the lone voice in the conference to broadcast football, basketball, and baseball on a full-time basis.

Walk-Off Hits

Clemson has had a flair for the dramatic under Head Coach Jack Leggett. No less than 18 times in his nine years at Clemson, a Tiger has had a walkoff, game-winning hit. It happened three times in 2002, including two times that gave Clemson 11-10 victories. Khalil Greene had a double to beat rival South Carolina on March 3 to give Clemson an 11-10 win, and Jeff Baker doubled home a run to beat Nebraska in the College World Series.

Four times, the game-winning, game-ending hit has been a home run. Baker did it last year against Winthrop to give Clemson a 6-4 victory. That blast culminated quite a night for Baker, as it was his third home run of the night. He became the first Clemson player to hit three home runs in a game and have the final shot be a game-winner. He was also the first Clemson player to hit three home runs in one game at Doug Kingsmore Stadium.

Wins Over #1

Clemson's win over #1-ranked Florida State in Tallahassee on April 10, 1999 was the ninth time in Tiger baseball history that Clemson upset a #1ranked team, and the first since the 1996 College World Series, when Clemson defeated #1-ranked Alabama. All nine wins over the #1 team have taken place away from Clemson. Current Head coach Jack Leggett has four of the nine wins over the #1 team, while former Clemson Head Coach Bill Wilhelm has the other five.

The nine wins over top-ranked teams by the Clemson baseball program are more than any other Tiger sport.

Clemson Wins Over #1 – Ranked Teams

Date	Opponent	Site	Score
5-21-1977	Miami (FL)	Miami, FL	7-2
5-22-1977	Miami (FL)	Miami, FL	10-9
5-10-1986	Miami (FL)	Greenville, SC	7-4
5-11-1986	Miami (FL)	Greenville, SC	9-5
5-17-1993	Georgia Tech	Greenville, SC	9-8
5-13-1994	Georgia Tech	Atlanta, GA	9-8
5-15-1994	Georgia Tech	Atlanta, GA	7-4
6-4-1996	Alabama	Omaha, NE	14-13
4-10-1999	Florida State	Tallahassee, FL	8-4

World Series Champions & All-Stars

Clemson has had four different former players win Major League World Series Championship rings. The first to do it was Flint Rhem, who was a member of the Saint Louis Cardinals, champions of 1926 and 1931. Rhem was a pitcher who had a 20-7 record in 1926, the most wins in the National League that season.

Tim Teufel was a member of the New York Mets in 1986, the year they defeated the Boston Red Sox to win the World Series. He hit .247 for the Mets that year in 93 games. He played over 1,000 games in his Major League career.

Mark Davidson gave the Tigers a World Series Champion two years in a row when he played on the Minnesota team that won it all in 1987. Davidson played in 102 games and hit .267 that season, his second year in the Majors.

Jimmy Key has had the most impressive World Series career of all the former Tigers. He played on the 1992 Toronto Blue Jay and the 1996 New York Yankee teams that won the World Series. He holds the distinction of being the only player in baseball to gain the clinching victory in two different World Series in the 1990s. He was 2-0 in the 1992 World Series, winning games four and six, the latter in relief. He was 3-1 with a 2.50 ERA during his World Series career.

Clemson has had two former players participate in the Major League All-Star game. Billy O'Dell, a star pitcher for Clemson in the 1950s, is the only former Tiger to earn MVP honors at the All-Star game. He earned the victory and pitched 3.0 scoreless innings in the 1958 game in Baltimore, MD. He was a member of the Orioles at the time, so that was quite a special afternoon. O'Dell also played in the 1959 All-Star game.

Key is the other former Tiger to play in an All-Star game. Key was chosen four different seasons, including 1985, his rookie year. He was also chosen in 1991, 1993, and 1994. He is second to Michael Dean Perry in Clemson athletic history in terms of All-Star game selections at the professional level. Perry played in six Pro Bowls in his career as an NFL football player.

Clemson's World Series Champions

Player	Year	Team
Flint Rhem	1926	Saint Louis Cardinals
	1931	Saint Louis Cardinals
Tim Teufel	1986	New York Mets
Mark Davidson	1987	Minnesota Twins
Jimmy Key	1992	Toronto Blue Jays
	1996	New York Yankees

Zaney Numbers

Clemson outfielder Zane Green holds the distinction of owning the Clemson NCAA Tournament record for home runs. The current junior from Lake Park, GA hit six homers in the 2002 Tournament, more than any other player in a single NCAA Tourney in Tiger history.

The remarkable aspect of the accomplishment is that Green had never hit a home run in his previous 89 games as a Tiger. He then hit six in 10 NCAA Tournament games. Furthermore, he did it from the leadoff spot in the lineup. It was quite a story considering Green was not even on the travel roster for most of the ACC road trips during the season.

Twice during the NCAA Tournament, against Georgia Southern and East Carolina, he hit the first pitch of the game for a home run, getting Clemson off on the best possible start. He also led off the game against Arkansas with a round-tripper in the Super Regional on June 8. He also homered on the first pitch against South Carolina in the College World Series on June 19, meaning he hit at least one home run at each level of the 2002 tournament.



Zane Green hit six homers in 10 NCAA Tournament games in 2002. He entered the tourney without a career home run.





Jack Leggett is no stranger to success. In just nine seasons, he has led Clemson to 434 wins (more than 48 per season), nine NCAA Tournament berths, and four College World Series appearances. Clemson is the third-winningest pro-

gram in college baseball during his time as head coach.

The enthusiastic mentor, who turns 49 on March 5 when Clemson plays host to College of Charleston, has not built up that win total against easy competition. Of his 434 victories, 111 (nearly 26 percent) have come against teams ranked in the top 25 of at least one of the three major polls heading into the game. He also already has 59 victories over top-10 teams and 35 wins in NCAA Tournament competition.

The South Burlington, VT native has been with the Clemson program since the 1992 season. He served as recruiting coordinator and assistant head coach under Bill Wilhelm in 1992 and 1993. He was a major contributor to a pair of Clemson teams that were ranked in the final top 20 of every poll and advanced to two NCAA Regionals. The Tigers also won the ACC Tournament title in 1993.

The word "championship" is also in the lexicon of terms when summarizing Leggett's first nine years as the head coach in Tigertown. In 1994, Clemson won the ACC regular-season championship and went on to win the tournament title as well. In 1995, the Tigers repeated as regular-season conference champions and won the NCAA East Regional title. The 1996 season brought Clemson another NCAA Regional title and a second-consecutive berth to the College World Series. In 1999, Clemson won four games in two days to capture the Fayetteville (AR) Regional.

100	22	Tinette 31	100
Rk	Team	Wins	Avg.
1.	Florida State	478	53.1
2.	Wichita State	451	50.1
3.	Clemson	434	48.2
4.	Louisiana State	431	47.9
5.	Miami (FL)	427	47.4
6.	Rice	413	45.9
7.	Cal. State-Fullerton	408	45.3
8.	Stanford	402	44.7
9.	Notre Dame	400	44.4
10.	Georgia Tech	396	44.0
11.	Texas Tech	393	43.7
12.	Alabama	392	43.6
13.	Oklahoma State	387	43.0
	Southern California	387	43.0
15.	Tulane	382	42.4
16.	Auburn	380	42.2
17.	Florida International	376	41.8
18.	Central Florida	375	41.7
19.	Ohio State	372	41.3
20.	Delaware	370	41.1
	Tennessee	370	41.1
22.	South Carolina	366	40.7
23.	Florida	364	40.4
24.	Wake Forest	356	39.6
25.	Mississippi State	353	39.2
	South Alabama	353	39.2
	Texas	353	39.2

Most Wins Since 1994

The Tigers also won regional championships in 2000, 2001, and 2002. Clemson is one of just six schools to make it to the Super Regional round in each of the four years of its existence. Leggett also guided Clemson to the College World Series in 2000 and 2002.

Clemson has won at least 40 games for 17straight seasons and has participated in an NCAA Regional for 16 years in a row. Also, five of the nine seasons have seen the Tigers finish in the top 10 of all three major polls, and there has been at least one top-25 final ranking every season under Leggett. For his accomplishments, Leggett was named

> ACC Coach-of-the-Year in his first two seasons (1994,95). He is just one of a few coaches in the history of the ACC, regardless of sport, to be named ACC Coach-of-the-Year in each

of his first two seasons in

the league

Leggett's demeanor is one of aggressiveness and passion for the game. One can see Leggett sprinting to the third-base coaching box between innings and charging into the pregame huddle to get his players fired up. Leggett expects the same intensity and has gotten that out of his players.

Leggett's Tigers have shown excellence in all areas of the game over his nine seasons. Leggett's first year as Clemson's head coach was truly remarkable. The 1994 campaign was filled with unprecedented accomplishments. With just three starters returning in the field, Clemson was unranked in the preseason top 20, but the Tigers quickly reached the top 20 of every poll with a twogame sweep of a top-10 Tennessee team. Those were the first two of 19 wins over top-25 teams in 1994, a Clemson single-season record that the 2002 team tied.

The 1994 Tigers won a record 13 straight conference games to open the season and concluded the year with a 20-4 ACC ledger, a league record for conference wins in a season. That was quite an accomplishment considering the ACC had the #1-RPI ranking in college baseball that season. Clemson also had a 57-18 overall record thanks to an outstanding pitching staff that ranked in the top 25 in the nation in ERA.

After two wins over Miami (FL) in late April, 1994, Clemson ascended to the #1 ranking in the nation according to **Collegiate Baseball**. The ranking was a first in Clemson baseball history. Seven times in 1994, Clemson defeated a team ranked in the top three in the country.

Leggett's Tigers won the ACC regular-season championship, then captured the ACC Tournament by gaining victory in four games against top-20 teams in 1994. It was just the fifth time in Clemson history that the Tigers captured the regular season and the ACC Tournament titles in the same year. Clemson was rewarded as a regional host for the first time in 14 years as a result.

Clemson was eliminated in the NCAA Regional, but still concluded the 1994 season as the nation's winningest team. The Tigers' 57 victories ranked second in ACC history. All of this against a schedule ranked in the nation's top five. The summer following the 1994 season, Leggett was chosen to the University of Maine Hall of Fame.

In 1995, his Tigers had a 54-14 record, due in part to an offense that ranked in the top 10 in the nation in scoring (8.4 runs a game). The team also had six players who would go on to play in the Major Leagues. In 1996, the season ended with the Tiger pitching staff owning the best ERA (3.03) in the nation. With a record of 51-17, Clemson was fourth in the nation in wins.

The 1996 team also produced eight Major League draft choices, with seven of those going in the first 17 rounds. Included in those selections were pitchers Kris Benson, the first pick overall, and Billy Koch, the fourth pick overall. It was only the second time in the history of the draft, which dates back to 1965, that one school produced two of the first five picks.

In 1998, Clemson reached as high as #3 in the nation and finished the season as high as #19. Leggett also reached the 600-career-win plateau during the 1998 season. Ironically, he got his 600th win against his alma mater (Maine).

In 1999, Clemson was 6-6 against top-10 teams, with just one of the 12 games at Doug Kingsmore Stadium.

In 2000, the Tigers traveled back to Omaha for the first time in four seasons. Clemson went 1-2 at the College World Series after sweeping its way through the regional and super regional rounds, which were both played at Doug Kingsmore Stadium. The Tigers climbed to the #1 ranking by **Collegiate Baseball** after opening the season 23-3. Clemson



The Leggett Family: Jack along with daughter Colby (17) and son Tanner (19).

17 Consecutive 40-Win Seasons

finished with a 51-18 record overall and finished second in the ACC behind Georgia Tech. Clemson claimed 14 wins over top-25 teams, 11 of which were against teams ranked in the top 10.

The 2001 season saw Leggett and his team triumph over adversity. The Tigers suffered a fivegame losing streak and the unexpected loss of seniors Patrick Boyd and Mike Proto to injury. But Clemson finished second in the ACC and was a step away from the College World Series before being eliminated by eventual national champion Miami (FL).

The 2002 season saw Leggett receive region Coach-of-the-Year honors by the American Basebal Coaches Association, as the Tigers were 54-17 and finished tied for third in the nation in Omaha. That team also featured eight draft picks, including unanimous National Player-of-the-Year Khalil Greene. Greene set the national career record for doubles (93) and placed second in hits (403).

Heading into 2003, Leggett has 811 career wins. He also has a stellar 52-25 record against SEC teams as the Tiger head coach, including a

Leggett's Coaching Record

Leggett's Pre-Clemson Coaching Record				
Year	School	W-L	Pct.	
1978	Vermont	11-9	.550	
1979	Vermont	12-11	.522	
1980	Vermont	12-16	.429	
1981	Vermont	22-15	.595	
1982	Vermont	18-10	.643	
1983	Western Carolina	25-20	.556	
1984	Western Carolina	37-20	.649	
1985*	Western Carolina	37-35	.514	
1986*	Western Carolina	33-28	.541	
1987*	Western Carolina	36-20	.643	
1988*	Western Carolina	38-24	.613	
1989*	Western Carolina	23-31	.426	
1990	Western Carolina	37-25	.597	
1991	Western Carolina	36-26	.581	
* - Sout	hern Conference champi	on		

Leggett's Clemson Coaching Record

Year	Overall	ACC	Finish	NCAA
1994^	57-18	20-4	1st	Regional
1995	54-14	20-4	1st	CWS
1996	51-17	17-7	2nd	CWS
1997	41-23	13-10	4th	Regional
1998	43-16	14-9	T-2nd	Regional
1999	42-27	13-10	3rd	Super Reg.
2000	51-18	17-7	2nd	CWS
2001	41-22	17-7	2nd	Super Reg.
2002	54-17	16-8	4th	CWS
^ - ACC	Champion			

Leggett's Coaching Record by School School Seasons Years W-L Pct.

Vermont	5	1978-82	75-61	.551
Western Carolina	9	1983-91	302-229	.569
Clemson	9	1994-02	434-172	.716
Totals	23		811-462	.637

Leggett vs. ACC as Clemson Head Coach						
Team	Overall	Home	Away	Neutral		
Duke	21-7	10-2	10-5	1-0		
Florida State	16-24	10-5	2-10	4-9		
Georgia Tech	20-14	9-2	6-9	5-3		
Maryland	27-2	15-0	9-2	3-0		
North Carolina	21-9	9-3	10-5	2-1		
N.C. State	21-10	10-4	6-6	5-0		
Virginia	25-6	11-1	12-3	2-2		
Wake Forest	20-11	11-4	7-5	2-2		
Totals	171-83	85-21	62-45	24-17		

32-9 record at home. Leggett has been proving his expertise in recruiting for many years. But he also has experience in terms of teaching the finer points and game management.

Prior to his move to Clemson, Leggett served as a head coach for 14 years, five at Vermont and nine at Western Carolina. He already had 377 career wins, 302 at Western Carolina and 75 at Vermont, before he came to Clemson. Leggett enters the 2003 season with a career record of 811-462, six conference titles, and 14 NCAA Tournament appearances on his resumé. So far, 45 of the players Leggett has brought to Tigertown have signed professional baseball contracts.

Leggett led Western Carolina to five NCAA Tournaments (1985-1989), five Southern Conference baseball titles, and a national top-30 ranking during his tenure as head coach. His 1988 team set a school record for wins, posting a 38-24 record, while the 1989 squad set a conference record by winning its fifth-consecutive Southern Conference title. Under Leggett's guidance, the Catamounts averaged 33 wins per season during his time in Cullowhee, NC, and his teams played in the conference title game in eight of the nine seasons.

The 1991 Catamounts posted a 36-26 record. One of the 36 wins came in a 9-7 win over Clemson on March 31, one of just 10 losses the #4 Tigers had that season. Leggett was named the 1987 Division I Atlantic Region Coach-of-the-Year by the American Baseball Coaches Association and was also named the Southern Conference Coach-of-the-Year that same season. In 1989, he was appointed to the NCAA Division I Baseball Committee and served the committee through the 1995 season.

In his tenure at Western Carolina, Leggett produced 35 First-Team All-Southern Conference players, six conference players-of-the-year, and had 16 players sign professional contracts. Of the players who played under Leggett for four seasons, 100 percent graduated, and better than 50 percent compiled a 3.00 or better grade point average. He was inducted into the Western Carolina Athletic Hall of Fame in 2001.

The Leggett File

Full Name: Jackson Scott Leggett Born: March 5, 1954

- Education: Bachelor of Science in Physical Education and Minor in History at Maine (1976); Master of Education in Teacher Education at Vermont (1980)
- Playing Experience: 4-year letterman (baseball) at Maine (1973-76); 3-year letterman (football) at Maine (1974-76)
- Coaching Experience: Head Coach at Vermont (1978-82); Head Coach at Western Carolina (1983-91); Assistant Head Coach at Clemson (1992,93); Head Coach at Clemson (1994-present)
- Family: Son, Tanner (19), and daughter, Colby (17)

Leggett's first Clemson team had two first-team All-Americans in Mike Hampton and Shane Monahan. In 1995, a record-tying five different Clemson players were chosen to All-America teams, a mark the 2002 team tied. Leggett also coached the first Tiger player to be named a first-team Academic All-American in Paul Galloway (1995), who had a perfect 4.0 career GPA in mechanical engineering.

Before going to Western Carolina for the 1983 season, Leggett spent five seasons at Vermont, where he turned that team into a consistent winner from day one. He coached the Vermont club team in 1977 and then organized and coached the school's first intercollegiate team in 1978. At age 23, he was the youngest NCAA baseball coach in the nation. He had a winning season in his first year and had a 75-61 overall record at Vermont.

Leggett graduated with honors from Maine in 1976, where he was an all-star performer in both football and baseball. He captained the 1976 Maine team that advanced to the College World Series, and was a two-time All-Yankee Conference selection in football as a defensive back and placekicker. He still holds the Maine record for the longest field goal, a 52 yarder.

Leggett has two children - Tanner (8-12-83) and Colby (10-21-85). Tanner is a freshman middle infielder on the 2003 Clemson baseball squad.



Jack Leggett's enthusiasm has translated into success on and off the field. His Tigers have been to four College World Series, while many of his players have received academic accolades. Leggett has coached two national players-of-the-year as well.







Coaches Who Have Influenced Him

"Obviously, I admire Bill Wilhelm. He has taught me so much. I will never forget him for giving me this opportunity. I had some great coaches at Maine. Jack Butterfield was a tremendous coach for me and also John Winkin. Walter Abbot was my football coach at Maine and he taught me a lot about mental toughness. Jack Bicknell was also a football coach who influenced me."

"Paul Jordan was my high school football coach. He taught me what it takes to be a winner and taught me about the benefits of self-sacrifice, how to be organized, and how to prepare for a game. The current athletic director at Vermont, Rick Farnham, was also a coach whom I've drawn a lot from."

Doug Kingsmore Stadium

"Doug Kingsmore Stadium is one of the top baseball facilities in the country. I am certainly prejudiced, but I think we have the finest facility in the nation when you take into account the players, the fans, the media, and the support personnel."

"We have some unique features in our ballpark, with the terrace and the close proximity of the fans to the field. But the greatest feature is the fan support. We have ranked in the top 20 in the country in average attendance each of the last nine years, including a #9 ranking last year. Our fans make it an exciting atmosphere for our players. We have a season-ticket base of over 1,500 fans, so there is strong support for this program in the community."

Goals for the Program

"We strive to go to Omaha every year, that is our standard. We put "Omaha" on the backs of our caps because I want our players to know every day at practice and for every game what we are striving for. We end all our team huddles before games by saying, 'Omaha'." "We are actually changing that goal. We want to get to Omaha, but now we want to do more than just get there; we want to win a national championship. The more times you get there, the more experienced you get and the more you want to stay there and win the College World Series. We reached the final-three teams last year. Experience plays a great role in how you do."

"Our daily goals are to play at a national championship level. We strive to exhibit the discipline necessary in everything we do to win the national championship. We talk about it; we don't hide that."

Heroes

"Roberto Clemente was my favorite player of all-time. I respected the way he played. He played so hard all the time. I watched him play in person and I thought he was everything you wanted in a baseball player."

"My biggest heroes are my parents. My father was a coach for almost 40 years. I learned a lot just being around his teams. My mother was always so supportive and was at all the games. She has also been like a coach in my life. Any positive things I do I owe to them."

National Aspect of the Clemson Program

"We have seen a lot of players from all over the country come to Clemson in recent years. We have some geographic diversity on this team."

"That is part of the college experience, coming to a university and meeting people from all over the country. The entire process helps a young man mature."

"This is a great place to play baseball. People are coming to this program because it has become a national program. Players who have come here from far away have seen that the we care about baseball and that players go on to be successful in the professional ranks or their chosen field."

Philosophies of Baseball

"I like to play a very aggressive game offensively and defensively. You have to take the action to the opposition and force the other team into mistakes. I like to hit-andrun, bunt, squeeze, steal bases, and be aggressive on the basepaths. I am not a coach who likes to sit back for the big inning. This year's team will have to succeed in the fundamentals. We will have to situation-hit and move runners along, more than we did last year when we set the school record for home runs."

John Winkin, Leggett's coach at Maine in 1975 and 1976, was on hand to watch Clemson in the 2002 College World Series. "Consistency on defense is very important. It all begins on the mound. You can tell in our recruiting that this is an area we stress, because that is what carries teams to the NCAA Tournament."

Playing Experiences

"I enjoyed my college baseball experience at Maine. I was fortunate to play in the College World Series in 1976. It was a memorable time. Clemson was also at that College World Series. I can tell you who we played, what the score was, players on the other teams, what I did in each at bat, the player introductions, what hotel we stayed in, and the plane we took to get there."

"Having been there as a player and seen what a great experience it was, it motivates me to make that happen for our players."

"The college game has changed considerably in terms of exposure and the emphasis it receives at the local and national level. Players are better, and as a result the professional ranks look to the college players much more than they used to. The pros are drafting more college players than they did when I was in college and becoming more comfortable signing a player from college compared to high school because of the overall maturity factor."

Rewards of Being Clemson's Head Coach

"The most rewarding aspect of this job is being around the players. I am always thinking about ways to make their game better, but also try to make their lives better off the field. I am concerned in everything they do from on the field to academics to social life. I try to do what I can in all areas of their lives to help them make the right decisions. That is what college coaching is all about. I am a teacher. I am aware that the lessons they learn here will be carried with them the rest of their lives."


"Second, every day I work with a great coaching staff. It is rewarding to have such a strong staff that is dedicated to excelling in this profession. We have common goals and we mesh very well. We trust each other and that is important."

"Third, it is rewarding to have a university administration and fans that support this program. When we run a regional and we see university administrators, secretaries, and other employees from all over campus contribute their time and energy, it is very rewarding. I never take that for granted."

"Fourth is the challenge that you have in your job, the challenge to make your players better in all phases of their lives. That includes maturing as a player, mentally and physically. It is rewarding to see your players grow and improve to the point where they have a chance to play professionally. Obviously, seeing Kris Benson going from an undrafted player out of high school to the #1 pick in the Major League draft was a rewarding experience."

"We have had a lot of players come here out of high school who were not drafted and leave as a drafted player with a chance to play in the Major Leagues. Watching Khalil Greene improve to the point where he was the unanimous National Playerof-the-Year was very rewarding."

"You make a commitment during the recruiting process to a student-athlete that you will help them improve in all phases of their experience at Clemson. It is very rewarding to see our players grow academically, socially, and on the field."





Hills

4-24-98

Florida State

Selling Points of the Clemson Program

"First of all, we have a great tradition at Clemson. If a young man wants to get involved in a program that strives to go to Omaha and has a goal of winning the national championship, this is the place to be. That has been the case here for many vears. We have now been to the College World Series four of the last eight years and 10 different years overall. It is a program that has not had a losing season since 1957 and has won at least 40 games every year since 1986."

"In every good program, you have a strong tradition. We are fortunate that Bill Wilhelm set that tradition for us. He coached here 36 years and never had a losing season. I don't see anyone duplicating that feat in college baseball."

"I was a history minor in college, so I know how important that aspect is to a program. He brought it great stability. Every day I appreciate what he did for me and what he did for this program."

"Second, we have the facilities and the administrative backing to compete for the national championship. That is something I would be looking for as a player. Doug Kingsmore Stadium is one of the top facilities in the country. We are working on a multi-million dollar renovation to the stadium that will make it one of the best facilities in the nation. It is being done in a first-class manner in every way and we are very proud of it. We have tremendous support from our administration in all aspects of our program.

"Third, we have a tradition of playing host to regionals at Clemson and that means we have fan support. You don't host regionals without drawing sellout crowds. We drew over 160,000 fans last year and ranked ninth in the nation on a per-game basis. The people in this community really embrace this program.'

"Fourth, Vickery Hall, our academic learning facility, is among the best in the country. The programs at Vickery Hall show that Clemson cares about its student-athletes in all phases of his or her life. Any student-athlete at Clemson knows he or she has the chance to be successful in the classroom and graduate from Clemson. Vickery Hall is one of our top selling points."

"We have tremendous structure in our studyhall program. There is tradition in academics here as well. We have had academic All-Americans, and we average 15 players a semester on the Academic Honor Roll."

"Our team GPA last spring was 2.82, our highest on record. That means we had our highest-ever finish on the field in terms of national ranking (third) and our highest team GPA in the same year."

Starting the Program at Vermont

"I first went to Vermont in 1977 to coach the club team. I was paid a stipend to coach players who were already on campus. In the summer of 1977, the program was elevated to Division I status and I was named the head coach at the age of 23. the youngest coach in the country."

"I had to learn about budgets, scheduling, and practice organization in a hurry. I had no assistant coaches, so it was quite a crash course. It was odd because I was coaching some players who were older than I was. It was a great challenge, but it was a great opportunity to be exposed to all of that at a

ally.	THE THE	Legge	ett'	s 111	To	pp-	25 Wins	and the	parses	Mar.
Date	Opponent	Rank	Site	Score	4-2	5-98	Florida State	11-11-10	н	5-4
2-19-94	Tennessee	9-15-NR	Н	14-1	5-9-		North Carolina (2)	24-NR-NR	A	8-1
2-20-94	Tennessee	9-15-NR	н	4-2	10.000	0-98	North Carolina	24-NR-NR	A	7-6
3-25-94	Washington	22-19-16	N1	3-2	0.000000000	5-99	Washington	NR-24-NR	N4	13-12
4-6-94	South Carolina	NR-NR-17	A	7-2	4-3-		Miami (FL)	8-6-6	N7	7-5
4-8-94	N.C. State	19-29-16	н	(10)10-8	10.000000	0-99	Florida State	1-1-1	A	8-4
4-9-94	N.C. State	19-29-16	н	9-5		1-99	South Carolina	20-22-20	н	5-4
4-10-94	N.C. State	19-29-16	н	6-5	5 - C - C - C - C - C - C - C - C - C -	3-99	Georgia Tech	NR-19-21	н	24-4
4-22-94	North Carolina	NR-NR-22	A	11-1	0 100 million 5000	1-99	Georgia Tech	NR-19-21	н	13-8
4-24-94	North Carolina	NR-NR-22	A	3-2	0.000 0.000	5-99	Georgia Tech	NR-19-21	н	6-5
4-26-94	Tennessee	11-13-14	A	3-2	5-9-		North Carolina	12-10-14	н	20-7
4-29-94	Miami (FL)	4-3-3	н	7-5	2)-99	North Carolina	15-14-18	н	5-4
5-1-94	Miami (FL)	4-3-3	Ĥ	(12)9-8	P 431,0400	2-99	Florida State	3-2-3	N8	8-7
5-7-94	Florida State	2-5-3	н	5-2	11 J. 11 J. 10 P.	9-99	Arkansas	10-8-10	A	12-4
5-8-94	Florida State	2-5-3	н	9-5	6-5-		Texas A&M	2-6-5	A	10-3
5-13-94	Georgia Tech	1-2-3	A	(10)9-8	N 101 101	3-00	Rice	14-7-7	N9	3-1
5-15-94	Georgia Tech	1-2-3	A	7-4	0.00000.000	9-00	Miami (FL)	5-5-4	N9	4-0
5-19-94	N.C. State	24-NR-20	N2	17-5	1. 1. 1. 1. 1. 1. 1. 1. 1. 1. 1. 1. 1. 1	1-00	East Carolina	22-17-21	Н	7-0
5-20-94	Georgia Tech	2-3-2	N2	9-6	4-1-		North Carolina	10-13-8	A	10-2
5-22-94	Florida State	8-13-8	N2	4-1	100 C 100 C 100	5-00	Wake Forest (1)	12-11-15	н	(12)6-5
3-1-95	Tennessee	11-8-11	Н	(10)6-4	0.00100000	5-00	Wake Forest (2)	12-11-15	н	5-4
3-2-95	Tennessee	11-8-11	н	7-6	0.00076412	0-00	Georgia Tech	8-5-11	A	13-12
3-4-95	Old Dominion (1)	21-NR-NR	н	10-5	5-6-		Florida State	2-2-2	н	8-7
3-4-95	Old Dominion (2)	21-NR-NR	н	12-6	5-7-		Florida State	2-2-2	Н	5-4
3-5-95	Old Dominion	21-NR-NR	н	7-1	5-8-		Florida State	7-4-4	н	7-4
3-7-95	James Madison	25-NR-NR	н	5-0	S 105 (S, 20, 1)	3-00	Florida State	8-8-4	N7	8-4
3-8-95	James Madison	25-NR-NR	н	16-6	6-2-		Mississippi State	14-10-14	н	11-4
3-21-95	Old Dominion	24-NR-NR	А	9-7	6-3-		Mississippi State	14-10-14	н	9-4
3-22-95	Old Dominion	24-NR-NR	А	4-2	6-9-		San Jose State	12-7-NR	N3	10-6
4-14-95	N.C. State	NR-NR-25		(10)17-15	3-3-		South Carolina	7-4-6	Α	7-4
4-15-95	N.C. State	NR-NR-25	А	13-1	C 0.1 COLUMN 1	3-01	Wake Forest	20-24-20	А	(12)4-1
4-16-95	N.C. State	NR-NR-25	А	13-4	3-2	5-01	Wake Forest	20-24-20	Α	9-1
5-13-95	Miami (FL)	9-11-11	Α	7-5	4-20	0-01	Georgia Tech	9-11-7	н	3-0
5-19-95	Florida State	5-7-6	N2	11-0	4-2	1-01	Georgia Tech	9-11-7	н	5-1
5-28-95	Alabama	19-17-16	н	7-4	2-2	2-02	Auburn	NR-NR-25	н	7-4
2-16-96	South Florida	22-NR-NR	н	4-0	2-2:	3-02	Auburn	NR-NR-25	н	8-5
2-27-96	Tennessee	4-7-7	Α	8-3	2-24	1-02	Auburn	NR-NR-25	н	6-5
2-28-96	Tennessee	4-7-7	А	(10)10-4	3-2-	02	South Carolina	5-4-4	Α	9-7
4-26-96	N.C. State	18-20-17	н	14-0	3-3-	02	South Carolina	5-4-4	н	(10)11-10
5-4-96	Florida State	4-6-3	н	3-0	4-12	2-02	North Carolina	21-13-24	Α	(10)11-7
5-5-96	Florida State	4-6-3	н	2-1	4-1:	3-02	North Carolina	21-13-24	Α	4-2
5-6-96	Florida State	7-8-7	н	2-0	4-24	1-02	South Carolina	5-5-6	Α	4-1
5-10-96	Georgia Tech	NR-18-NR	Α	(10)9-8	4-2	7-02	Wake Forest	3-5-3	н	5-3
5-12-96	Georgia Tech	NR-18-NR	Α	9-2	4-2	3-02	Wake Forest	3-5-3	н	4-0
5-24-96	Old Dominion	25-NR-NR	н	5-1	5-4-	02	Georgia Tech	13-13-9	Α	12-9
5-26-96	Tennessee	12-12-16	н	12-5	5-22	2-02	Georgia Tech	10-9-7	N5	10-0
6-2-96	Oklahoma State	11-8-17	N3	(10)8-5	5-2	5-02	Wake Forest	5-2-4	N5	8-6
6-4-96	Alabama	1-2-3	N3	14-13	6-1-	02	East Carolina	NR-NR-22	н	4-2
2-27-97	Cal. State-Northridge	23-19-25	N4	8-7	6-2-	02	East Carolina	NR-NR-22	н	21-1
4-4-97	Florida State	9-7-8	Α	10-7	6-8-		Arkansas	25-18-NR	н	8-7
4-15-97	Tennessee	8-11-9	н	13-5	6-9-		Arkansas	25-18-NR	н	7-4
4-25-97	Georgia Tech	18-6-10	н	7-4	R 10200AC	1-02	Nebraska	9-7-13	N3	11-10
5-15-97	Georgia Tech	11-4-6	N5	7-4	6-10	5-02	Georgia Tech	8-6-9	N3	9-7
5-17-97	N.C. State	20-20-19		(10)11-6	10 L / L 77 TA. K		olulu, HI; N2 - Green			
2-8-98	Auburn	11-22-10	N6	9-4	N 24 Y 27 Y 25 PM		Vegas, NV; N5 - S			
4-1-98	South Carolina	8-8-9	Α	6-4			ee, FL; N7 - Fort Mill,			
4-17-98	N.C. State	NR-NR-24	н	⁽¹²⁾ 11-10			uena Vista, FL; Not			
4-18-98	N.C. State	NR-NR-24	н	17-6	Am	erica	, Collegiate Baseba	all, Sports V	Veekly	; home

ALL AND THE OF MAL

vound ade."

"We had some success and we earned the respect of the campus, because the team also did well academically. It was a great place to start. The players on that first team were special and many of them are my friends for life."

11-11-10

н

2-1

wins in **bold**.

Support From the University Administration

"Clemson University was chosen the top public university in the nation by Time Magazine in 2001. That speaks volumes about this institution. That award has brought considerable attention to Clemson and the quality of our education."

"We are very lucky to have President Jim

Barker leading our campus. He is a dynamic leader who certainly is interested in athletics. He is a former Clemson athlete who comes to our games and supports our program. He has a keen understanding of the impact athletics can have on a university landscape. He is a very competitive person himself."

Same 25 million

"The support of the university administration is unique here. When we play host to a regional, everyone gets involved. We have university officials serve as ticket takers and ushers. Whenever I see my old coach from Maine (John Winkin), he reminds me how lucky I am in that regard. He has never seen a university community support a program like we do at Clemson."

2003 Clemson Baseball

16 Consecutive NCAA Tournament Appearances



Leggett vs. All Competition

Opponent	Overall	Pct.	UV	WCU	CU
Alabama	2-0	1.000			2-0
American	1-0	1.000	1-0		
Appalachian State		.677		18-10	3-0
Arkansas	3-1	.750			3-1
Arkansas State	1-0	1.000			1-0
Auburn	10-13	.435		6-12	4-1
Augusta	1-1	.500		1-1	
Austin Peay State	2-1	.667		2-1	
Boston College	1-1	.500	1-1		
Bridgeport	1-1	.500	1-1		
California State-Northrid	ge 1-1	.500			1-1
California	1-2	.333			1-2
Campbell	16-17	.485		16-17	
Carson-Newman	11-4	.733		11-4	
Central Florida	1-1	.500			1-1
Charleston Southe	rn 6-0	1.000			6-0
Charleston, College	of 3-0	1.000			3-0
Charlotte	2-4	.333		1-4	1-0
Citadel, The	37-15	.712		31-14	6-1
Clarkson	6-0	1.000	6-0		
Clemson	3-15	.167		3-15	
Coastal Carolina	16-2	.889			16-2
Connecticut	5-4	.556	5-4		
Creighton	1-1	.500			1-1
Dartmouth	2-0	1.000	2-0		
Davidson	22-11	.667		21-11	1-0
Delaware	1-0	1.000			1-0
Duke	21-7	.750			21-7
East Carolina	5-7	.417		0-3	5-4
East Tennessee Sta	te 19-6	.760		17-6	2-0
Eastern Connecticut Sta	ate 0-3	.000	0-3		
Eastern Kentucky	15-8	.652		15-8	
Elon	2-4	.333		1-3	1-1
Fairfield	3-4	.429	3-4		
Florida	3-9	.250		3-9	
Florida Atlantic	1-1	.500			1-1
Florida Internation	al 2-3	.400		2-3	
Florida State	16-24	.400			16-24
Fresno State	1-1	.500			1-1
Furman	39-7	.848		29-7	10-0
George Mason	6-0	1.000			6-0
Georgia	15-18	.455		3-12	12-6
Georgia Souther	n 12-11	.522		6-6	6-5
Georgia Tech	23-19	.548		3-5	20-14
Grand Canyon	2-0	1.000			2-0
Hawaii	1-0	1.000			1-0



Clemson has ranked in the top 20 in attendance in each of Leggett's nine seasons in Tigertown.



Leggett brings an aggressive and intense attitude to the Tiger baseball program. After the pregame lineup exchange, he sprints to the team huddle and gives an emotional pep talk.

Hawaii-Hilo	3-0	1.000			3-0
High Point	15-4	.789		15-4	
Holy Cross	3-2	.600	3-2		
Illinois	1-1	.500		0-1	1-0
Indiana State	0-1	.000		0-1	
lona	0-2	.000	0-2		
Jacksonville	1-0	1.000			1-0
James Madison	7-2	.778	0-2		7-0
Kansas State	3-0	1.000			3-0
Kentucky	3-0	1.000			3-0
La Salle	0-1	.000		0-1	
Lewis-Clark State	0-1	.000			0-1
Liberty	4-3	.571		3-0	1-3
Louisiana-Lafayette	0-1	.000			0-1
Maine	13-17	.433	2-13	1-4	10-0
Marshall	8-5	.615		8-5	
Maryland	27-2	.931			27-2
Massachusetts	5-4	.556	5-4		
Miami (FL)	5-10	.333		0-1	5-9
Middle Tennessee	3-2	.600		1-2	2-0
Middlebury	7-1	.875	7-1		
Milligan	4-0	1.000		4-0	
Mississippi State	3-2	.600		1-2	2-0
Morehead State	3-0	1.000			3-0
Navy	1-0	1.000			1-0
Nebraska	1-0	1.000			1-0
Nevada	1-1	.500			1-1
Nevada-Las Vegas	4-4	.500			4-4
New Hampshire	5-4	.556	4-4		1-0
New York Tech	3-0	1.000			3-0
Newberry	3-0	1.000		3-0	
North Adams State	4-0	1.000	4-0		
North Carolina	21-12	.636		0-3	21-9
North Carolina State	28-28	.500		7-18	21-10
North Carolina-Asheville	16-2	.889		14-2	2-0
North Carolina-Wilmington	6-0	1.000			6-0
Northeastern	2-2	.500	2-2		
Northwestern	2-0	1.000			2-0
Norwich	8-1	.889	8-1		20
Notre Dame	0-1	.000	0.		0-1
Ohio	9-1	.900		3-0	6-1
Ohio State	2-2	.500		2-2	01
Oklahoma State	1-3	.250		0-2	1-1
Old Dominion	15-1	.937		1-0	14-1
Oregon State	2-2	.500			2-2
Piedmont	4-1	.800		4-1	
. ioumonic		.000			

Providence	2-3	.400	2-2	0-1	
Purdue	4-0	1.000		1-0	3-0
Radford	3-1	.750		3-1	
Rhode Island	2-6	.250	2-6		
Rice	2-2	.500			2-2
Richmond	2-1	.666			2-1
Saint John's	1-0	1.000		1-0	
Saint Lawrence	2-3	.400	2-3		
Saint Michael's	8-0	1.000	8-0		
San Jose State	1-0	1.000			1-0
Seton Hall	2-0	1.000			2-0
Siena	3-2	.600	1-2		2-0
Slippery Rock	2-0	1.000		2-0	
South Alabama	2-2	.500			2-2
South Carolina	20-22	.476		3-8	17-14
South Carolina-Aiker	n 0-3	.000		0-3	
South Carolina-Spartanburg	6-2	.750		6-2	
South Florida	2-2	.500			2-2
Southeastern Massachusetts	0-1	.000	0-1		
Southern California	0-1	.000			0-1
Southwest Missouri State	2-1	.667			2-1
Southwest Texas State	e 0-1	.000			0-1
Stanford	0-2	.000			0-2
Stetson	3-0	1.000			3-0
Stonehill	2-0	1.000	2-0		
Tennessee	11-8	.579		2-5	9-3
Tennessee Tech	2-0	1.000		2-0	
Texas A&M	1-3	.250		0-1	1-2
Texas-Arlington	1-0	1.000			1-0
Virginia	27-6	.818	2-0		25-6
Virginia Commonwealth	2-0	1.000	2-0		
Virginia Military	12-2	.857		12-2	
Virginia Tech	4-3	.571		1-3	3-0
Wake Forest	21-12	.636		1-1	20-11
Washington	2-1	.667		• •	2-1
West Chester State		.000	0-2		
West Virginia	1-0	1.000	0 -		1-0
Western Carolina	17-3	.850			17-3
Western Kentucky	2-0	1.000		2-0	
Westfield State	0-1	.000	0-1	20	
William & Mary	2-0	1.000	01		2-0
Winthrop	6-1	.857		3-0	3-1
Wofford	10-2	.833		7-2	3-0
	311-462	.637	75-61	302-229	
101010		.007	10-01	50L-LLJ	-04-112

Note: Bold denotes 2003 opponent.



17 Consecutive 40-Win Seasons



Kevin O'Sullivan is in his fifth season as the Tigers' pitching coach. He was also promoted to the position of associate head coach this past offseason. He has been a part of five NCAA Tournament teams and two College World Series

squads while in Tigertown. O'Sullivan, who has made two instructional pitching videos, has also seen 13 of his Tiger pitchers sign professional contracts in just four seasons.

In his first season with the Tiger program, "Sully" fine-tuned Mike Paradis from having control problems his first two seasons to a first-round pick in 1999. He helped Ryan Mottl go 10-4 in 2000 and total 33 career wins at Clemson, the third most in school history. Those totals helped Mottl become a sixth-round pick by the Cincinnati Reds.

Under the guidance of O'Sullivan in 2001, Tiger pitchers had a 2.27 strikeout-to-walk ratio, fourth best in school history. One of his pitchers, Steve Reba, led the ACC in wins in 2001 with a 12-3 record. Clemson has ranked among national leaders in team ERA each of the last three seasons and O'Sullivan's ability to work with and develop young pitchers has been praised by Head Coach Jack Leggett.

He followed up 2001 with a 2002 season that saw Reba and Matt Henrie shine. They both had 13

Pitching Points

"We're here to win National Championships, but we're also here to help pitchers develop to the best of their abilities. There are three areas that are important to a pitcher's development...strength training, sound mechanics that can be repeated, and a regularly-scheduled throwing program."

"Our strength coaches do a tremendous job both inseason and offseason. Our players were challenged and pushed themselves this past fall. We saw great gains with all of our pitchers. Secondly, repeatable sound mechanics are vital to success. Poor mechanics will cause command and control problems, and also increase chances for injury. Lastly, throwing on a regular basis should improve mechanics and arm strength."

"We spent a lot of time this past fall breaking down each pitcher's strengths and weaknesses. We will continue to pitch to each pitcher's strengths. Our guys should have an understanding of strike percentages of each of their pitches. Furthermore, understanding counts and attacking batters with proper pitch sequence is extremely important."

"We teach our pitchers to be aggressive, throw strikes down in the zone, get ahead of batters, pitch to both sides of the plate, and work fast. An aggressive approach should translate into lesser pitch counts. We like to throw two of the first three pitches for strikes. This puts hitters on the defensive, keeps the defense ready, keeps the game rolling along, and gets starters to the later innings."

"I don't like to call pitches. You've got three choices and it shouldn't be that difficult. The bottom line is that we try to educate our pitchers on their percentages with their pitches, hitting counts, and recognizing hitters' weaknesses."

"For the most part, if you keep the ball down in the strike zone with command, you should be successful. It is a constant learning process. Also, learning what to throw and when to throw a certain pitch is part of their development. They must learn to think on their own because players ultimately win or lose the game." wins and both earn All-America honors. O'Sullivan helped mold Reba and Henrie into a formidable onetwo punch that led the Tigers to a third-place national finish. Henrie was drafted in the seventh round after going undrafted out of high school.

The 2002 team also featured B.J. LaMura, a hard-throwing righthander who was instrumental in Clemson's late-season surge. LaMura was a fifth-round draft pick, giving Clemson five pitchers from the 2002 squad who signed a Major League contract. And that total does not include Jarrod Schmidt, who had an 18-3 career record at Clemson. The 2002 team set an ACC record for saves (26) in a season as well.

The Jupiter, FL native spent the 1998 season with the Minnesota Twins' Rookie League team in Fort Myers, FL, where he was responsible for the development of the team's pitchers. He helped that team make the league playoffs for the first time.

O'Sullivan was the pitching coach at Virginia in the 1996 and 1997 seasons. Most noticeably, he coached All-America and first-round draft pick Seth Greisenger. The 1996 Cavalier team won its firstever ACC Tournament Championship thanks to the tutelage of O'Sullivan. That team also finished 44-21. He coached a total of three pitchers in the two seasons that were drafted in the top-five rounds, including a first-, second-, and fifth-round pick to go along with a 14th-round selection in 1997. O'Sullivan, who helped in the recruitment of student-

athletes at Virginia, coached players picked in the third and 44th rounds in 1997 as well.

His talents were noticed in the summer of 1996 and 1997, when he coached in the Valley League and the Cape Cod League, respectively. O'Sullivan coached the Bourne Braves to the secondbest overall record in the Cape while garnering

Manager-of-the-Year honors. He also coached former Tiger lefty Chris Heck in the summer of 1997.

In the summer of 1996, while coaching Waynesboro of the Valley League, he managed his team to the pennant and was named manager-ofthe-year, meaning he earned that honor both years as a head coach in the summer leagues. He also coached a total of 14 players in the two summers who were drafted, including two first-round picks.

O'Sullivan coached at Florida Atlantic in the 1994 and 1995 seasons. He was responsible for the hitters, catchers, infielders, and outfielders.

During the same time, he coached at Florida Atlantic, he was the head coach of the Jupiter American Legion Post 271 team. There, he was the District 12 Coach-of-the-Year in both seasons, as he led his team to an 82-15 record. In 1995, he led his team to the third-place finish in the Florida State Legion Tournament. He also coached 18 players who received college scholarships and two players who signed

The O'Sullivan File

Full Name: Kevin Michael O'Sullivan Born: December 27, 1968

- Education: Bachelor of Science in Education/Sports Medicine at Virginia (1991); Master of Science in Exercise Science and Wellness at Florida Atlantic in 1995
- Playing Experience: Two-year letterman at Florida CC (1988,89); two-year letterman at Virginia (1990,91)
- **Coaching Experience:** Assistant Coach at Florida CC (1992,93); Assistant Coach at Florida Atlantic (1994,95); Assistant Coach at Virginia (1996,97); Assistant Coach at Fort Myers (FL) (Twins rookie team) (1998); Assistant Coach at Clemson (1999-01); Assistant Head Coach at Clemson (2002); Associate Head Coach at Clemson (2003-present)

Family: Wife, Vicki

professional contracts.

Leggett Comments

"We continue to think Kevin is the top pitching

coach in the country. He turns out pitchers and im-

proves them on a regular basis. These kids get an

extreme amount of care. From 'Sully,' they are going

to get individual attention and knowledge based on

his experience as a minor league pitching coach and

the fact that he's been in this business for awhile. He

loves coaching and it is very evident in how he handles

the kids, how hard he works, and his knowledge base.

We are extremely glad to have him. He is one of the

reasons we are able to attract some of the top pitching

prospects in the country here at Clemson."

In 1992 and 1993, he was an assistant at Florida Community College in Jacksonville, where he was the hitting and catching instructor.

In O'Sullivan's brief but up-and-coming career (at Virginia, Clemson, and in the Cape Cod League), he has coached four first-round draft selections, 13 top-five round picks, 17 top-10 round picks, 37 players who have been drafted overall, and two players who are currently playing in the Major Leagues (Greisenger and Pat Daneker). It is no wonder Leggett chose O'Sullivan to maintain Clemson's tradition of producing All-America pitchers.

> O'Sullivan graduated from Virginia with a bachelor of science degree (with honors) in education/sports medicine in 1991. He was a member of Virginia's Captain Council and Student-Athlete Mentor Program. In 1995, he received a masters degree in exercise science and wellness from Florida Atlantic.

> > O'Sullivan starred

for Virginia as a catcher in 1990 and 1991, where he hit a combined .351. He was a First-Team All-ACC and All-ACC Tournament selection both seasons. He made the ACC Academic Honor Roll in 1990 as well. O'Sullivan also played for Florida Community College in the 1988 and 1989 seasons.

O'Sullivan and wife Vicki have a dog, Jake. O'Sullivan was born Dec. 27, 1968 in Goshen, NY.



Kevin O'Sullivan and wife Vicki.



Assistant Head Coach Tom Riginos



The Riginos File

Education: Bachelor of Arts in sports administration at

Stetson (1990); Master of Science in physical educa-

tion/sports administration at Eastern Kentucky in 1993

Playing Experience: Four-year letterman at Stetson

Coaching Experience: Assistant Coach at Country-

side (FL) High School (1991); Graduate Assistant

Coach at Eastern Kentucky (1992,93); Assistant

Coach at Stetson (1994-02); Assistant Head Coach

Family: Wife, Shaileen; the couple has twin girls,

Alexandra and Grace (2); Tom has a son, Ben (15)

was also a team captain during the 1990 season.

Full Name: Thomas Anthony Riginos

at Clemson (2003-present)

Born: April 5, 1968

(1987-90)



Clemson Head **Baseball Coach Jack** Leggett announced the addition of Tom Riginos to the coaching staff prior to the 2003 seasons. Riginos (pronounced ruh-JEEN-uhs) replaced Tim Corbin, who became head coach at Vanderbilt

in June of 2002, as Clemson's hitting and outfieders' coach. Riginos carries the title of assistant head coach in his first season in Tigertown.

Riginos, who will turn 35 when Clemson plays host to Virginia on April 5, coached nine seasons at Stetson as the Hatters' recruiting coordinator from 1994-02, where he also coached the hitters and outfielders, and was responsible for all aspects of the Stetson Junior Varsity team. While at Stetson, he recruited eight classes that gained national recognition. His 2002 class included three all-state performers and three prospects from the Central Florida area

Riginos will look to continue the Tigers' recent success of recruiting top talent from the state of Florida, including the unanimous 2002 National Player-of-the-Year Khalil Greene (Key West). Matt Henrie (Jupiter), a 2002 All-ACC pitcher, and 1999 All-America outfielder Patrick Boyd (Palm Harbor) were also celebrated recruits from Florida. Riginos also recruited six All-Americans and six freshman All-Americans during his tenure with the Hatter program.

As hitting coach at Stetson, Riginos led the 2001 Hatter squad to a .324 batting average and a school-record 78 home runs. That team also was ranked 24th nationally in batting average, 12th in slugging percentage, and 19th in home runs per game.

Riginos coached four All-Americans and four



Riginos will coach the Tiger outfielders and hitters in his first season at Clemson.

17 Consecutive 40-Win Seasons

of the top hitters in Stetson history, including shortstop Kevin Nicholson, catcher Sammy Serrano, outfielder Frank Corr, and catcher Chris Westervelt. Under his guidance, all four won conference playerof-the-year honors along with multiple All-America accolades

Nicholson was drafted by San Diego in the first round of the 1997 draft and made his Major League debut with the Padres in June, 2001. Serrano batted a school-record .457 in 1998 and was chosen in the second round that same year by the Giants' organization.

Corr set school and conference records for most career doubles (79), home runs (53), RBIs (258), and total bases (562). He also broke six single-season school records in 2000 when he batted .431 with 34 doubles, 18 home runs, and 98 RBIs. Westervelt had a .403 batting average with

18 homers and was a first-team Academic All-American.

Riginos is no stranger to Clemson and Doug Kingsmore Stadium, as Stetson visited Clemson for a threegame series in 1998, with Clemson coming away with a three-game sweep in the weekend series.

Prior to his nine seasons at Stetson, Riginos spent two sea-

sons as the top assistant coach and as a graduate assistant coach at Eastern Kentucky in Richmond,

KY. He helped coach the Colonels to an Ohio Valley Conference second-place finish in 1992 while serving as the team's hitting and outfield coach. Prior to his stint at Eastern Kentucky, Riginos spent one season on the coaching staff at his high school alma mater, Countryside High in Clearwater, FL.

Riginos was a four-year letterman for the Hatters between the 1987 and 1990 seasons, and helped Stetson to three NCAA Regional appearances and three Trans America Athletic Conference championships. He played in 225 games during his career and hit .279, while finishing as one of the top stolen-base leaders in Hatter history with 61. Riginos

Leggett Comments

"Tom is a very valuable addition to our baseball program this year. We chose the right guy after losing an outstanding coach in Tim Corbin. We were looking for somebody who could handle the outfielders, give us some great experience in working with our hitters, and help us in the recruiting area. Tom, being at Stetson for nine years, was the recruiting coordinator. He worked with the outfielders and hitters there. They had some outstanding hitting teams and I've had my eye on him for a long period of time. We are very excited about him working in our program and how he is going to help contribute to this team winning and continue our tradition. We're glad to have him here and we think it's a great mix for the both of us."



The Riginos Family: Tom and wife Shaileen. The couple has twin girls: Alexandra and Grace (2).

The native of Clearwater, FL earned his bachelor of arts degree in sports administration from Stetson in 1990. He later earned a master of science degree in physical education/ sports administration from Eastern Kentucky in 1993, where he had a 3.36 GPA. Riginos is married to the former Shaileen Kelley. The couple has twin girls, Alexandra and Grace, born November 22, 2000. Tom also has a

son, Ben (15). Riginos was born April 5, 1968 in Tampa, FL.





Bradley LeCroy enters his first season with the Tiger coaching staff in 2003. LeCroy will serve as the volunteer coach and will work with infielders and hitters.

LeCroy, no relation to former Tiger great and current Minnesota Twin

Matthew LeCroy, earned four letters with the Tigers from 1997-00. He was a valuable utility player who hit .266 in 173 games and 395 at-bats. He was the everyday shortstop on the 1999 team that came one inning from making it to the College World Series.

Leggett Comments

"We are extremely excited about having one of our former players be our volunteer coach this year. Bradley has been working at Anderson College the last couple of years and has done an outstanding job helping that program. We are excited he came over to Clemson to be part of our coaching staff. Once he gets some more experience in the coaching field, he is going to be an excellent coach. He has already done a lot tremendous things in the fall to help our team be more successful. He works with the infielders and hitters and throws excellent batting practice. He is willing to put in the extra hours that it takes to be a coach at this level. We are very excited about him being a part of our program and glad to have him back." He was also a member of Clemson's 2000 College World Series team and a member of four NCAA Tour-

Bradley LeCroy

nament teams as a Tiger. LeCroy, 25, was an assistant coach at nearby Anderson College during the 2001 and 2002 seasons. In 2001, he coached David Mattox, who was drafted in the 11th round by the New York Mets and was named Minor League Pitcher-of-the-Year in the Mets' organization in 2002. During the 2002 seasons, the Trojans led the Division II ranks in triples.

Both summers of 2001 and 2002, he was the head coach of Williamston American Legion in Williamston, SC. Both teams also played in the state playoffs.

LeCroy earned his bachelor's degree in education from Clemson in May of 2001. LeCroy (pronounced lee-CROY) was a threesport star at Walhalla High School, earning all-state honors in baseball, basketball, and football. He was born February 1, 1978 in Anderson, SC and is single.

Bradley LeCroy was Clemson's starting shortstop in 1999 alongside third baseman Khalil Greene.

The LeCroy File

Full Name: Bradley James LeCroy Born: February 1, 1978 Education: Bachelor's degree in education at Clemson (2001)

- Playing Experience: Four-year letterman at Clemson (1997-00)
- Coaching Experience: Assistant Coach at Anderson (SC) College (2001,02); Head Coach of Williamston (SC) American Legion (2001,02); Assistant Coach at Clemson (2003-present)

The Miller File

Education: Senior at Clemson majoring in speech &

Playing Experience: Two-year letterman at Lake City

(FL) Community College (1999,00); two-year

Full Name: Seth Daniel Miller

letterman at Clemson (2001.02)


Coaching Experience: None

Family: Single

Born: October 16, 1979

communication studies

Family: Single





Seth Miller enters his first season with the Tiger program. Miller will serve as a student assistant coach, the first under Head Coach Jack Leggett.

Miller, who lettered as a Tiger catcher in 2001 and 2002, is cur-

rently a senior at Clemson and is taking classes toward his degree in speech & communication studies.

The Lakeland, FL native played two seasons at Lake City (FL) Community College, where he was a First-Team Mid-Florida Conference catcher in 1999. Prior to that, he was an All-Star catcher at



"We are excited again that Seth is here as a student assistant coach, being a former player in our baseball program. He understands the system, the style of play, and what it takes to be successful. He will be working with the catchers and also contributing with the hitters. We are very excited about Seth finishing up his degree, putting in the time with us in the fall and spring, and giving us a great effort as one of our coaches. We are very pleased he is a part of our program as well." Santa Fe Catholic High School, where he lettered four times.

Miller was a career .317 hitter in 62 games over two seasons (2001,02), both which saw Clemson participate in the NCAA Tournament. He started 21 games in 2001 and hit .321 in 78 at bats. In 2002, he hit .310 in 42 at bats, including a hit in his only at bat in the College World Series against South Carolina.

During the 2002 NCAA football season, Miller traveled to Florida, working as a support employee for ESPN.

Miller, who was born on October 16, 1979 in Lakeland, FL, is single.

> Seth Miller was a two-time letterman as a Tiger catcher in 2001 and 2002.



2003 Clemson Baseball

16 Consecutive NCAA Tournament Appearances



Clemson Tiger Sports Properties



Clemson Baseball will be broadcast over the airways in 2003 thanks to **Jim Phillips**, **Bob Mahony**, and Clemson Tiger Sports Properties. The official Clemson sports network has broadcast a regular-season baseball package since 1991 and postseason games since the mid-1970s.

Clemson Tiger Sport Properties will broadcast 36 regular-season Clemson baseball games this season. It will broadcast all 24 conference games and 12 non-conference games, including all four games with South Carolina, two games each with Georgia and Furman, and one game each with Western Carolina, Coastal Carolina, East Tennessee State, and Elon. The network will also broadcast all postseason contests, including all games the Tigers play in the ACC Tournament and in the NCAA Tournament.

The broadcasts will begin 15 minutes prior to the start of each contest and will have comments and strategies from Clemson Head Coach **Jack Leggett**.

Additionally, WCCP-FM (104.9) in Clemson will broadcast 17 games, giving Clemson a radio presence in 53 of its 56 regular-season games. **Ed Jensen** will handle the play-by-play duties for the "Super Sports FM."

WCCP Broadcast Schedule

2/21 at Auburn	3/15 at Georgia Southern
2/22 at Auburn	3/16 at Georgia Southern
2/26 Charleston Southern	3/20 Maine
3/4 Winthrop	3/21 Maine
3/5 College of Charleston	3/22 Maine
3/7 Old Dominion	3/25 at Western Carolina
3/9 Old Dominion	4/16 Coastal Carolina
3/11 Tennessee Tech	
3/12 Tennessee Tech	Note: Home games in
3/14 at Georgia Southern	bold.



Jim Phillips is in his 13th year as the "Voice of Clemson Baseball." Synonymous with Clemson athletics since the late 1960s, he is one of the most respected play-by-play announcers in the country. He has provided play-by-play

for Tiger football and men's basketball games for 35 years, making him the dean of ACC broadcasters.

The Youngstown, OH native was inducted into the Clemson Athletic Hall of Fame in 1992. He also has been chosen the South Carolina Sportscasterof-the-Year five times and in 1992 was honored with the "Master's Award," the highest award offered by the state's Broadcaster's Association. The "Master's Award" recognizes lifetime achievement and had only been bestowed twice prior to his presentation.



Bob Mahony is in his 15th year providing color commentary for Tiger baseball games. He is no stranger to the Tiger program, as he was a walkon at Clemson in the 1970s and lettered in 1974-76. He later earned a full scholarship

and was co-captain of the 1976 team that participated in the College World Series in Omaha.

The Silver Springs, MD native also serves as the Associate Executive Director of IPTAY, Clemson's athletic fundraising organization. He is responsible for soliciting new IPTAY members, and planning and coordinating special activities and meetings.

Mahony is married to the former Robin Ann Lawrimore. The couple has two daughters, Allison (22) and Marion (17).

CTSP Baseball Affiliates


City	Station	Frequency
Charleston, SC	WSC	730 AM
Clemson, SC	WCCP*	104.9 FM
Clinton, SC	WPCC	1410 AM
Gaffney, SC	WAGI	105.3 FM
Greenwood, SC	WCRS	94.1 FM
Newberry, SC	WKDK	1240 AM
* - will carry all games; N	lote: Subject to ch	nange.

CTSP Broadcast Schedule

3/1 South Carolina	4/22 at Georgia
3/2 at South Carolina	4/23 East Tennessee State
3/26 Georgia	4/25 Georgia Tech
3/28 at N.C. State	4/26 Georgia Tech
3/29 at N.C. State	4/27 Georgia Tech
3/30 at N.C. State	5/4 Duke
4/1 Western Carolina	5/5 Duke
4/2 at South Carolina	5/6 Duke
4/4 Virginia	5/7 Elon
4/5 Virginia	5/10 North Carolina
4/6 Virginia	5/11 North Carolina
4/8 at Furman	5/12 North Carolina
4/9 South Carolina	5/13 Furman
4/11 at Florida State	5/15 at Wake Forest
4/12 at Florida State	5/16 at Wake Forest
4/13 at Florida State	5/17 at Wake Forest
4/15 Coastal Carolina	
4/18 at Maryland	Note: Home games in
4/19 at Maryland	bold; will also broadcast
4/20 at Maryland	all postseason games.

CTSP Contact Information

All correspondence concerning network clearances, advertising, and formatting should be directed to **Don Williams** of Clemson Tiger Sports Properties in Clemson via phone at (864) 654-5544.



Back Row

Erin Pshenishny, Elizabeth Edwards, Jocelyn Little, Emma Decot, Cindy Glenn, April Rushton, Julie Rooy.

Middle Row

Jessica Parker, Susannah Merrell, Lindsey Ricketts, Lindsay Lane, Kate McCrary, Ariel Mack


Front Row

Amy Hargette, Lindsay Donaldson, Kelli Holsonback, Elisabeth Forrester

Note: All identifications from left to right.



Meet the Tigers



2003 Clemson Baseball

16 Consecutive NCAA Tournament Appearances





18 **Jason Berken**

RHP • R-R • 6-0 • 175 • Fr. • HS DePere, WI • West DePere HS



The second second second

LEGGETT COMMENTS: "Jason is a very exciting young pitcher from Wisconsin. He has a very live arm and an excellent curveball. He also has a great demeanor on the mound, a great competitive spirit,

and a lot of confidence. I think he's going to be an outstanding pitcher for us in the future.'

BEFORE CLEMSON: Wisconsin state All-Star game MVP (Legion) at Miller Park in 2002...named all-area and all-conference in baseball, basketball, and football as a junior at West DePere High School...all-area, all-conference, and all-state as a senior in all three sports...team scoring champion in basketball as a junior and senior...named the best pitcher in his Legion league in 2001 and 2002...lettered four times in baseball, three times in basketball, and three times in football at West DePere High...coached by Sean Gibbons

PERSONAL: Majoring in general business...born Jason Thomas Berken on Nov. 27, 1983 in Green Bay, WI.



50 **Pat Clayton**

RHP • R-R • 6-5 • 235 • Fr. • HS Marietta, GA • Walton HS

Rated as the #40 freshman prospect in the nation according to Baseball America.

LEGGETT COMMENTS: "Pat is a very strong powerful pitcher. As a freshman, he's going to be a

contributor for us if he can become more consistent. He's got a very strong arm, an excellent split-finger fastball, and a great feel of a slider. With some work on his fundamentals, he's going to be an outstanding pitcher in our baseball program."


BEFORE CLEMSON: Drafted in the seventh round by the Braves in 2002...lettered three times each in baseball and football at Walton High School...named his high school's most valuable pitcher as a junior, where he had a schoolrecord 0.13 ERA...also a member of the all-area team as a junior and had a county-record 0.32 ERA...his team won the 6A state championship as a sophomore and senior...as a 16-year old, his AAU team won the national championship...coached by Dennis Jordan at Walton High.

PERSONAL: His father, Kevin, played football at Bowling Green...his brother, Ken, plays baseball at Auburn...majoring in speech & communication studies...born Patrick Kevin Clayton on Aug. 13, 1984 in Marietta, GA.



36 Stephen Clyne

RHP • R-R • 6-2 • 175 • Fr. • HS Parkland, FL • American Heritage HS



LEGGETT COMMENTS: "Stephen is a very exciting young freshman pitcher who has a great feel for his pitches and has great competitive spirit, and a lot of confidence as well. Stephen has an excellent

slider and ball movement. He's one of those guys that has a chance to be an excellent finesse pitcher. He'll see some playing time for us in the near future."

BEFORE CLEMSON: Set the American Heritage High School record for career wins (21) and lowest ERA (0.34) in a season...named Player-of-the-Year for A, AA, and AAA as a senior...AAA all-state selection as a senior...led team to state finals and set single-season school records for wins (11) and lowest ERA (0.34)...played in the Team One Showcase after his junior season...all-county and AAA all-state selection as a junior...had 10 wins and a 1.00 ERA as a junior; he also struck out 60 in 49.0 innings pitched that year...member of the state runnerup team as a freshman, where he pitched a perfect game ... MVP of the Walt Disney Invitational as a freshman...lettered three times in baseball and twice in football...coached by Todd Fitzgerald at American Heritage High.

PERSONAL: Majoring in general business...born Stephen Patrick Clyne on Sept. 22, 1984 in Fort Lauderdale, FL.



Josh Cribb 48

RHP • R-R • 5-9 • 185 • *Fr. • Florence, SC • Lake View HS

LEGGETT COMMENTS: "Josh comes off a redshirt year last year. He has excellent ball movement and has a knack for winning. He had an excellent high school career, and he's going to be carrying that

over into his college career here at Clemson. The red-shirting year did a great service for him, increasing his strength and confidence. We look for him to have some great outings for us this year."

2002: Red-shirted

BEFORE CLEMSON: Only high school pitcher in the State of South Carolina to have perfect 0.00 ERA in 2001 ... member of 2001 North-South All-Star team...led team to four conference titles and four South Carolina State titles...team held state record with 49 consecutive victories...was named All-Region 1998-2001...three-year SCBCAAll-State selection...named SCBCA State Player-of-the-Year in 2001...named team MVP in 2000 and 2001...USA Today Honorable Mention All-American in 2000...lettered four years in baseball and two in basketball...coached by Kip Herlong.

PERSONAL: Nicknamed "Cribb" ... majoring in PRTM ... named to the ACC Academic honor roll for the 2001-02 season, where he had a 3.30 GPA...born Josh William Cribb on Feb. 24, 1983.



Herman Demmink

SS/2B • L-R • 6-0 • 185 • Fr. • HS Midlothian, VA • Clover Hill HS

LEGGETT COMMENTS: "Herman is one of the most exciting young athletes we have in our baseball program this year. He has tremendous energy and explosion in his body. He is an excellent athlete and

is very versatile. He hustles and works as hard as any kid we've had in the baseball program. He has a chance to play some shortstop for us. He has versatility in his ability to play shortstop, second, and third, and even outfield if we had to in the future. We see him as a very strong infield prospect for us and someone who can play a lot of shortstop for us as a freshman."

BEFORE CLEMSON: First-Team All-State selection as a senior at Clover Hill High School...also named District Player-of-the-Year and Central Region Playerof-the-Year as a senior...was the runnerup as the state's player-of-the-year as both a junior and senior... USA Today Honorable Mention Virginia Player-ofthe-Year as well...selected as District Player-of-the-Year, First-Team Region, First-Team Metro Richmond, First-Team All-State, and USA Today Honorable Mention Virginia Player-of-the-Year as a sophomore and junior...hit .481 with 13 doubles and 20 steals as a junior, hit .500 with five homers, 12 doubles, and 16 steals as a sophomore, and .319 with 11 steals as a freshman...a Second-Team All-District pick as a freshman...lettered four times in baseball, twice in basketball, and twice in track...coached by Tim Lowery at Clover Hill High

PERSONAL: Pronounced DEHM-ihnk...major is undeclared...born Herman Demmink, III on Sept. 21, 1983 in Hickory, NC.





LEGGETT COMMENTS: "Jess is another freshman who is coming off a red-shirt year last year. He has improved his strength and his hitting ability. He is an excellent defensive infielder who can play short-

stop or second base. He is a kid that is going to be a very valuable baseball player on our team. He has really made some great improvements."

2002: Red-shirted

BEFORE CLEMSON: Led Dixie Boys State to National Championship in 1997...member of AAU Diamond Travelers in 2000...in 2000, named All-Re-





gion, All-State, and team offensive MVP...in 2001 was on the IP All-Tournament Team and ranked the #1 shortstop in South Carolina...led team to Region V AAAA Championship from 1999-2001...lettered five years in baseball...coached by Jimmy White.

PERSONAL: Majoring in general business...named to the ACC Academic honor roll for the 2001-02 season, where he had a 3.03 GPA...born Thomas Jess Easterling on Nov. 23, 1982.



Garrick Evans


INF/OF • R-R • 6-2 • 200 • So. • Burke, VA • Lake Braddock HS

Tall and lanky sophomore who has the makings of being a solid hitter in future seasons...has great speed and good "pop", especially to the opposite field. LEGGETT COMMENTS: "Garrick is a tremen-

dous athlete. We're still working on trying to find the best position for him in our program. He has worked really hard as a shortstop and really improved his infield skills. He has the ability to play shortstop, second, and third. We are going to train him to play the outfield as well because we think that if he gets some opportunities offensively, he is going to make some exciting things happen for us on the basepaths. He is going to be a great contributor to our success this year."

2002: Had seven hits in 29 at-bats over 24 games...played at third base, shortstop, and second base, mostly as a late-inning substitution...started three games, two at second base and one as the designated hitter...had two doubles, a triple, and nine RBIs to go along with two steals...six of his nine RBIs came with two outs...was 6-for-17 (.353) with two doubles and seven RBIs in 12 night games...got his first career hit, a three-run double, against UNC Asheville on Mar. 19...hit a two-run double off the bench against Coastal Carolina on Mar. 26...had a hit, scored a run, and drove in a run in a start at second base against East Tennessee State on Apr. 2...had a hit in three at-bats against Western Carolina on Apr. 16; he started at second base in the game ... had two hits and one RBI off the bench against Furman on Apr. 23...hit a pinch-hit, two-run triple at Virginia on May 11.

BEFORE CLEMSON: Selected in the 23rd round of the 2001 draft by Toronto...member of 1999 American Legion Team that went on to be league champions...member of the Northern Virginia Commonwealth Team and the Northern Virginia Barnstormers Showcase Team in 2000...the Barnstormers won the National Baseball Federation World Series...was named second-team All-Patriot District and first-team American Legion All-Star in 1999...led Lake Braddock HS in RBIs and American Legion team in home runs in 1999...in 2000, was named Lake Braddock HS first-team All-Patriot District, first-team All-Northern Region, first-team All-Times, first-team All-Journal, and Washington Post Athlete-of-the-Week...also in 2000, his HS team was regular-season champions, along with Patriot District champions...lettered four years in base-



ball, three years in football, and two years in basketball.

PERSONAL: His second cousin, Rondell White, is an outfielder for the New York Yankees...lived all over the world as a youth; he was born in Illinois then moved to Naples. Italy for three years, then to Arkansas and Montgomery, AL, then to Stuttgart, Germany for two years, then to Guam for two years; he finished his last two years of high school in Virginia; his parents have since moved back to Illinois...his father was working in the Pentagon when American Airlines Flight 77 hit the building; his father

was working on the opposite side of the Pentagon from where it was hit and was not injured...major is undeclared...born Garrick Kingsley Evans on Dec. 2, 1982.

Evans Career Stats

Year AVG G-GS AB R H 2B 3B HR RBI TB BB HBP SF OB% SB 2002 .241 24-3 29 2 1 0 9 11 3 1 0.333 2-2



Brady Everett C • R-R • 6-0 • 195 • So. • JC Des Moines, WA • Edmonds CC

LEGGETT COMMENTS: "Brady is a very talented junior college catcher coming into our program as a sophomore. We're very excited about his defensive abilities. Offensively, he is very steady and has

great bat control. He is a very competitive athlete. We think he is going to get some innings behind the plate and help our team win."

BEFORE CLEMSON: Drafted in the 44th round by the Royals in 2001...member of the NWAACC All-Star team and Pacific International League All-Star team...named the 2001 SPSL South League MVP...lettered three times in baseball and twice in football at Federal Way High School...set the league home run record as a senior on the state championship team...coached by Eric Fiedler at Federal Way High and Donny Marbut at Edmonds CC.

PERSONAL: Majoring in PRTM...born Brady Nathan Everett on July 8, 1983 in Burien, WA.





Wolfeboro, NH • Kingswood Regional HS

Solid defensive player who has committed only one error in three seasons...does not strike out alot and puts the ball in play ... a career .287 hitter in 169 games and 147 starts.


LEGGETT COMMENTS: "Kyle is a very experienced fifth-year player in our program, a two year captain, and a great leader. He is someone everyone on our team looks to for guidance and leadership. He played centerfield last year, flawlessly. He did not commit any errors. He has excellent bat control and understands the bunt game. He's a student of the game and a very, very competitive athlete. He's going to be a great contributor to our success this year in centerfield."

2002: One of four team captains...hit .324 with four homers, 18 doubles, and 43 RBIs in 70 starts...his 92 hits were 10th best in the ACC...did not commit an error in 135 chances; he also had two outfield assists...started six games in left field, 61 games in centerfield, and three games in right field...hit .347 with two outs...23 of his 43 RBIs came with two outs...struck out only 23 times in 284 at-bats...hit .400 in away games, second-best on the team...as he went, so went the team; in Clemson's wins, he hit .383; in Clemson's losses, he hit .143...had 28 multi-hit games, third-most on the team...led the team with five sacrifice flies...hit .361 with runners on base and .400 with runners on base and two outs...hit .500 in fifth innings...hit .418 in March...had five hits in eight atbats when bunting; also had three sacrifice bunts...went 3-for-4 with a double, homer, and two RBIs against Purdue on Mar. 8...had two doubles and three RBIs against South Alabama on Mar. 17...had three hits and two RBIs against North Carolina-Asheville on Mar. 19...went 3-for-5, including a clutch RBI single on an 0-2 count against Maine on Mar. 23...went 3-for-4 with three runs scored and two RBIs against Coastal Carolina on Mar. 26...had two hits and three runs scored against Maryland on Mar. 29...went 2-for-5 with a homer and three RBIs against Maryland on Mar. 30...hit a solo-homer against N.C. State on Apr. 5...went 2-for-5 with three runs scored at #13 North Carolina on Apr. 12...hit two doubles and scored two runs at Duke on Apr. 19...went 3-for-5 with a double at Duke on Apr. 20...extended his hitting streak to 13 games with a 3-for-3 night with three RBIs and a double at #5 South Carolina on Apr. 24...had a single, double, and two runs scored against #3 Wake Forest on Apr. 28...went 3-for-6 with two RBIs at #9 Georgia Tech on May 4...went 3-for-4 with two runs scored at Virginia on









The second second second

May 13; he also made a great over-the-shoulder catch in deep centerfield with the tying run at the plate for the final out...went 3-for-5 with a double, two runs scored, and two RBIs at Western Carolina on May 15...went 3-for-5 with two runs scored against N.C. State in the ACC Tournament on May 24...had a key two-run single against #2 Wake Forest in the ACC Tournament on May 25...went 2-for-5 with a homer and three RBIs against Georgia Southern in the Clemson Regional on May 31...went 1-for-2 with a double and RBI to go along with his steal of home against #22 East Carolina in the Clemson Regional on June 2...named to the Clemson Regional All-Tournament team; he was 5-for-12 (.417) with a double, homer, and four RBIs in the three games.

2001: Primary starter in right field despite a nagging hamstring injury...had 15 doubles, third-best on the team...had at least one hit in 10 of his first dozen games...batted 3-for-4 with one RBI in the season-opener against Richmond...went 3-for-4 with two RBIs in a 13-2 victory against Oregon State...showed his defensive prowess in a 5-1 victory over Georgia Tech; made a diving catch that saved at least one run and ended the seventh inning with the Tigers ahead just 1-0...picked up his play during the stretch run; went 4-for-9 with an RBI in a doubleheader versus Virginia...threw out a Florida State runner trying to reach on a double in the ACC Tournament...batted .308 with five RBIs in the Clemson Regional...went 3-for-6 with five RBIs in a 24-4 win over Seton Hall, including his first career homer...batted 3-for-8 with one RBI and a run scored in two games against Miami (FL) in the Super Regional.

2000: Red-shirted.

1999: Batted .255 in 94 at bats and 46 games (26 starts, 17 in right field and nine in left field)...had a .395 on-base percentage...scored 19 runs, and had six doubles, a triple, and 16 RBIs...did not commit an error while having 48 putouts in the outfield...had two four-hit games...was used as a defensive specialist in the latter part of the season...made the 25-player post-season travel roster...pitched 1.1 innings of relief in the second game of a doubleheader against Liberty on Mar. 6...was 2-for-2 with two RBIs against East Tennessee State on Apr. 1...went 4-for-5 with four RBIs at Western Carolina on Apr. 6...was 4-for-4 with two RBIs against Duke on Apr. 17.

BEFORE CLEMSON: All-State outfielder his last four seasons at Kingswood Regional High School...team's most outstanding offensive player and team MVP from 1996-98...Class I Player-of-the-Year as a junior...a member of the Junior Olympic Championship All-Star team in Fort Myers, FL...Team One Showcase member that played at Clemson in 1997...hit .493 with 38 runs while striking out just twice as a junior...team captain in both baseball and football as a junior and senior...earned four letters in both baseball and football...a Scholar Athlete his last four seasons and a National Honor Society member...two-time **Boston Globe** scholar-athlete...coached by Chip Skelley at Kingswood Regional High.

PERSONAL: Majoring in computer information systems...named to the ACC Academic honor roll for the 2001-02 season, where he had a 3.10 GPA...has a second-degree black belt in karate...born Kyle William Frank on Sept. 18, 1979 in Mount Kisco, NY.

				Fra	nk (Care	er S	itats						
AVG	G-GS	AB	R	н	2B	3B	HR	RBI	ΤВ	вв	HBP	SF	OB%	SB
.255	46-26	94	19	24	6	1	0	16	32	22	1	2	.395	2-4
.250	53-51	204	30	51	15	0	1	31	69	11	2	0	.295	1-2
.324	70-70	284	65	92	18	0	4	43	122	21	7	5	.379	7-9
.287	169-147	582	114	167	39	1	5	90	223	54	10	7	.354	10-15
ERA	W-L	G-(GS (CG SI	ю	sv	I	Р	н	R	E E	ER	BB	so
20.25	5 0-0		1-0	0	0	0	1	.1	4	3	3	3	0	1
	.255 .250 .324 .287 ERA	.255 46-26 .250 53-51 .324 70-70 .287 169-147 ERA W-L	.255 46-26 94 .250 53-51 204 .324 70-70 284 .287 169-147 582 ERA W-L G-0	.255 46-26 94 19 .250 53-51 204 30 .324 70-70 284 65 .287 169-147 582 114 ERA W-L G-GS	AVG G-GS AB R H .255 46-26 94 19 24 .250 53-51 204 30 51 .324 70-70 284 65 92 .287 169-147 582 114 167 ERA W-L G-GS CG S	AVG G-GS AB R H 2B .255 46-26 94 19 24 6 .250 53-51 204 30 51 15 .324 70-70 284 65 92 18 .287 169-147 582 114 167 39 ERA W-L G-GS CG SHO	AVG G-GS AB R H 2B 3B .255 46-26 94 19 24 6 1 .250 53-51 204 30 51 15 0 .324 70-70 284 65 92 18 0 .287 169-147 582 114 167 39 1 ERA W-L G-G-S CG SHO SV	AVG G-GS AB R H 2B 3B HR .255 46-26 94 19 24 6 1 0 .255 53-51 204 30 51 15 0 1 .324 70-70 284 65 92 18 0 4 .287 169-147 582 114 167 39 1 5 ERA W-L G-GS CG SHO SV 1	AVG G-GS AB R H 2B 3B HR RBI .255 46-26 94 19 24 6 1 0 16 .250 53-51 204 30 51 15 0 1 31 .324 70-70 284 65 92 18 0 4 43 .287 169-147 582 114 167 39 1 5 90 ERA W-L G-GS CG SHO SV IP	.255 46-26 94 19 24 6 1 0 16 32 .250 53-51 204 30 51 15 0 1 31 69 .324 70-70 284 65 92 18 0 4 43 122 .287 169-147 582 114 167 39 1 5 90 223	AVG G-GS AB R H 2B 3B HR RB TB BB .255 46-26 94 19 24 6 1 0 16 32 22 .250 53-51 204 30 51 15 0 1 31 69 11 .324 70-70 284 65 92 18 0 4 43 122 21 .287 169-147 582 114 167 39 1 5 90 223 54 ERA W-L G-GS CG SHO SV IP H R	AVG G-GS AB R H 2B 3B HR RBI TB BB HBP .255 46-26 94 19 24 6 1 0 16 32 22 1 .255 53-51 204 30 51 15 0 1 31 69 11 2 .324 70-70 284 65 92 18 0 4 43 122 21 7 .287 169-147 582 114 167 39 1 5 90 223 54 10 ERA W-L G-GS CG SHO SV IP H R E	AVG G-GS AB R H 2B 3B HR RBI TB BB HBP SF .255 46-26 94 19 24 6 1 0 16 32 22 1 2 .255 53-51 204 30 51 15 0 1 31 69 11 2 0 .324 70-70 284 65 92 18 0 4 43 122 21 7 5 .287 169-147 582 114 167 39 1 5 90 223 54 10 7 ERA W-L G-GS CG SHO SV IP H R EK	AVG G-GS AB R H 2B 3B HR RBI TB BB HBP SF OB% .255 46-26 94 19 24 6 1 0 16 32 22 1 2 .395 .255 46-26 94 19 24 6 1 0 16 32 22 1 2 .395 .250 53-51 204 30 51 15 0 1 31 69 11 2 0 .295 .324 70-70 284 65 92 18 0 4 43 122 21 7 5 .379 .287 169-147 582 114 167 39 1 5 90 223 54 10 7 .354 ERA W-L G-GS CG SHO SV IP H R ER <td< td=""></td<>





Has a .278 career batting average in 98 career games and 194 career at-bats...has not committed an error in 41 chances...has started 44 games in his two seasons...a career .354 hitter with six homers

in 15 NCAA Tournament games.

LEGGETT COMMENTS: "Zane is an athlete that we look for great things out of this year. He really came on strong at the end of last year, his sophomore year. He helped carry us through the Regional, Super Regional, and into Omaha. He seems to be a big-game player, a tournament-type player. His confidence is at a high level and we hope that he is going to be a great player for us this year. For us to be successful, I think we need to have a great year out of Zane. He's an excellent outfielder and he can play all three positions. He is also one of the fastest kids on our team."

2002: Came on late in the season to hit .333 overall with an outstanding .453 on-base percentage...he wasn't even on the travel roster for road ACC trips in the middle of the season...ended the season on a 10-game hitting streak...played in 48 games and started 19 games, including five in left field and





14 as the designated hitter...had seven doubles, two triples, and six homers to go along with 20 RBIs...all six of his homers came in the NCAA Tournament, which led the team; also hit .400 in the NCAA Tourney...his six homers in the NCAA Tourney set a Clemson record...slugged at a .667 clip...hit .385 in away games...hit .394 with the bases empty...hit .393 in games he started, secondbest on the team...hit .345 against top-25 teams...hit a team-best .405 in nine June games...reached base 66.7 percent of the time he led off an inning...was 4-for-7 (.571) with three home runs in first innings...he hit the game's first pitch for a homer on two different occasions during the NCAA Tournament...led the team with 29 games off the bench...had two hits in three at-bats at College of Charleston on Mar. 1...had a pinch-hit double against South Alabama on Mar. 17...went 1-for-1 with a triple, two runs scored, two RBIs, and a sacrifice bunt against East Tennessee State on Apr. 2; the triple came on a slash play, where he faked a bunt...in his first start in over a month, he went 2-for-3 with a triple, two RBIs, and a walk against Elon on May 9...had a double, scored a run, and had an RBI off the bench at Virginia on May 11...hit an RBI single off the bench at Virginia on May 12...hit a double against #2 Florida State on May 19...hit his first career homer against Georgia Southern in the Clemson Regional on May 31...went 2-for-3 with a double and two runs scored against #22 East Carolina in the Clemson Regional on June 1...batting leadoff for the first time in 2002, he hit the first pitch of the game over the right-field fence and added a bunt single against #22 East Carolina in the Clemson Regional on June 2...named to the Clemson Regional All-Tournament team; he was 5-for-10 with five runs scored, a double, two homers, and three RBIs in the three games...led off the game with a homer for the second time in three games, this time against #18 Arkansas in the Clemson Super Regional on June 8...hit a towering home run to give Clemson a 6-4 lead, as Clemson went on to win 7-4 against #18 Arkansas in the Clemson Super Regional on June 9 ... went 3-for-5 with a double, homer, and three RBIs against #7 Nebraska in the College World Series on June 14...hit the first pitch of the game over the left-field fence against #3 South Carolina in the College World Series on June 19...had two hits against #3 South Carolina in the College World Series on June 21.

2001: Appeared in 50 games and started 25 in either the outfield or as the designated hitter...drove in two runs and scored two runs against Oregon State in his first collegiate start...batted 3-for-4 with two RBIs and three runs scored in a 9-6 win over Maryland...went 2-for-3 with two runs scored against Wofford...batted 4-for-5 with three RBIs and three runs scored in a 13-0 win over New York Tech...went 2-for-4 with an RBI and a run scored in a 17-1 victory over Virginia; came through with the game-winning RBI as a pinch-hitter one day later against the Cavaliers, hitting a two-strike, two-out single in the bottom of the ninth to lead Clemson to a 5-4 win...started Clemson's first game in the Regional against William & Mary and played in the regional-clinching win against Seton Hall...had a pinch-hit in game two of the Super Regional at Miami (FL).

BEFORE CLEMSON: Hit .473 with 11 homers, 57 RBIs, and 12 stolen bases as a senior at Lowndes High School...named the AAAA State Player-of-the-Year and an All-State selection as a senior...All-American according to Collegiate Baseball...National High School Coaches Second-Team All-American...also named Region and Area Player-of-the-Year...team MVP as a senior...member of the state champions as a senior...2000 Connie Mack State and Southeast Region champs...Georgia Dugout All-Star selection and twotime Georgia selection ... hit .410 with seven homers, nine doubles, 30 RBIs, and 12 stolen bases as a junior...also was 3-1 with a 2.95 ERA and 24 strikeouts in 19.0 innings pitched as a junior...member of the AAAA State Final Four as a sophomore and junior...also a member of the Region 1-AAAA champions as a junior...First-Team All-Area and Second-Team All-Region selection as a junior...selected team's Junior MVP...high school teammate of Florida State's Stephen Drew and Auburn's Javon Moran...a Team One Showcase and Team Georgia selection as a junior...also a Perfect Game invitee...junior varsity MVP as a sophomore...lettered three times in baseball...coached by Danny Redshaw at Lowndes HS.

PERSONAL: Majoring in PRTM...named to the ACC Academic honor roll for the 2001-02 season, where he had a 3.43 GPA...born Matthew Zane Green on May 17, 1982 in Valdosta, GA.

Green Career Stats

Year	AVG	G-GS	AB	R	н	2B	3B	HR	RBI	ΤВ	BB	HBP	SF	OB%	SB
2001	.234	50-25	107	22	25	5	0	0	19	30	19	1	1	.352	3-3
2002	.333	48-19	87	24	29	7	2	6	20	58	19	0	0	.453	1-1
Total	.278	98-44	194	46	54	12	2	6	39	88	38	1	1	.397	4-4



27 Jeff Hahn

RHP • R-R • 6-4 • 220 • *So. • 1VL Winchester, VA • Handley HS

Shows the poise and command of a veteran on the mound.

LEGGETT COMMENTS: "Jeff had an excellent year last year as a relief pitcher. He has excellent

experience and control. He has great ball movement and throws a lot of groundballs. He is one of those guys that can come in different situations. He has great versatility on the mound and a great competitive spirit. We look for him to have a great year for us."

2002: Had a 3-0 record and 3.19 ERA in 23 relief appearances and 42.1 innings pitched as one of Clemson's top pitchers out of the bullpen...had a 3.00 ERA in 15.0 innings pitched in ACC regular-season games...kept the ball down in the strike zone all season, as he had 65 ground-ball outs compared to just 20 fly-ball outs...had three saves, tied for eighth place in the ACC...had a 2.33 ERA and 1-0 record in home games...had a 1-0 record and 1.10 ERA in 16.1 innings pitched in May...held opponents to a .208 batting average with two outs and runners in scoring position...after giving up five runs in his first two outings, he had a 2.18 ERA over his last 41.1 innings pitched of the season...pitched a scoreless inning against College of Charleston on Mar. 6...pitched 2.1 scoreless innings in relief, as he allowed just one hit, no walks, and struck out three against Purdue on Mar. 10...pitched 2.0 scoreless innings to earn his first career

save against Maryland on Mar. 29...allowed no runs, no walks, and one hit in 2.0 innings pitched against N.C. State on Apr. 6...earned his first career win against Georgia on Apr. 10; where he pitched perfect eighth а inning...pitched 1.2 scoreless innings at #9 Georgia Tech on May 6...pitched 5.1 innings in relief against Elon on May 9; he allowed four hits and one unearned run while striking out five...pitched 3.1 scoreless innings to earn the win at Western Carolina on May 15...picked up the save against N.C. State in the ACC Tourna-



ment on May 24; he pitched 2.0 scoreless innings, allowing two hits and no walks...pitched a scoreless ninth inning to pick up the save against #22 East Carolina in the Clemson Regional on June 1...earned the win against #6 Georgia Tech in the College World Series on June 16; he allowed two runs in 3.2 innings pitched.

2001: Red-shirted.

BEFORE CLEMSON: A **USA Today** Honorable Mention All-American as a junior at Handley High School...conference defensive Player-of-the-Year as a junior...broke the school record for wins in a season as a junior...Second-Team All-Metro pick as a junior according to the **Washington Post**, becoming the first Handley High player to ever garner that honor...first-team All-State, First-Team All-Area, first-team Northwestern Region II, and first-team Northwestern District selection as a junior...played on the AA State Champions as a junior...Second-Team All-District choice as a sophomore...lettered three times in baseball and two times in basketball...coached by Terry Shickle at Handley High.

PERSONAL: Majoring in marketing...born Jeffrey Allen Hahn on Sept. 28, 1981 in Bismarck, ND.

	SB							er Stat					
.352	3-3	Year	FRA	W-I	G-GS	CG SHO	SV	IP	н	R	FR	BB	so
.453	1-1	2002	3 10	3.0	23-0	0 0	3	42.1	46	16	15	15	
397	4-4	2002	0.10	00	20 0	0 0	5	72.1	40	10	10	10	50

16 Consecutive NCAA Tournament Appearances





49 **Paul Harrelson**

RHP • R-R • 6-2 • 190 • Sr. • 3VL Pauline, SC • Spartanburg Day School



and the second second second

Intelligent and crafty righthander who comes side-arm to right-handed batters and "three-quarters" to left-handed batters...one of the team's best personalities...has a 3.87 career ERA and 5-3 record in 76.2 innings pitched and 54 appearances...a 2003 team captain.


LEGGETT COMMENTS: "Paul is one of our captains. He shows great leadership qualities. He throws from the side. He's one of those guys that is going to have to be a role player for us, as a middle relief or a closing-type pitcher. He has excellent control, is very tough on right-handed batters, and fields the position really well. He is one of those guys we're going to be counting on late in the games to provide us with some outstanding innings."

2002: Had a team-best eight saves, tied for sixth-most in Tiger history in a single-season...the eight saves also ranked fourth in the ACC...has a 3.33 ERA and 1-1 record in 24 relief appearances and 27.0 innings pitched...had 25 strikeouts against only five walks...opponents hit just .215, second-best on the team...left-handed batters hit just .175...held opponents to a .171 batting average with runners on base and .152 average with two outs...had 36 ground-ball outs compared to just 14 fly-ball outs thanks to his excellent sinking action on his pitches...had a 2.55 ERA while striking out 17 and walking only two in 17 relief appearances at home...had a 0.79 ERA in 11 relief appearances in day games; also allowed just five hits, all singles, in 11.1 innings pitched in day games...had a 0.90 ERA, 12 strikeouts, and a .118 opponents' batting average while walking just one and allowing four hits in 10.0 innings pitched in March...held batters to no hits in 13 at-bats with runners in scoring position and two outs...in ninth innings, he allowed just two runs, nine hits, and one walk while striking out 13 in 15.1 innings pitched...picked up a save by pitching a perfect ninth inning in the season opener against #25 Auburn on Feb. 22...picked up the save by pitching 3.1 innings, allowing one run at #4 South Carolina on Mar. 2...picked up the save against Purdue on Mar. 9...pitched a perfect 1.2 innings to earn the save against Purdue on Mar. 10 ... retired all three batters he faced to earn the save against N.C. State on Apr. 5...pitched 1.1 perfect innings to pick up save #8 against Furman on Apr. 23...retired the only two batters he faced against #3 South Carolina in the College World Series on June 19.

2001: Appeared in 15 games with one start...gave up only one hit over 2.2 innings pitched and earned the decision in a 10-6 win over UNLV...pitched 1.1 scoreless innings against Wake Forest...threw 2.0 scoreless innings against Georgia...threw two scoreless innings against New York Tech...pitched one scoreless inning in a 7-6 win over North Carolina at the ACC Tournament.

2000: Had a 3-0 record with a 3.96 ERA as a long reliever and spot starter...made 13 relief appearances and two starts...allowed just one homer in 25.0 innings pitched...opposing righthanded hitters batted just .230...earned his first career victory against Ohio in the second game of a doubleheader on Mar. 10; he pitched 2.2 scoreless innings of relief...in his first career start, he earned the win against The Citadel on Mar. 26; he allowed six hits and two runs in 6.0 innings...allowed no earned runs and five hits in 5.2 innings to earn the win in a starting role against Furman on Apr. 5.

BEFORE CLEMSON: Had a 6-0 record with a 1.51 ERA in 59.0 innings in Legion in '99; also had 73 strikeouts against only 19 walks...in his sophomore through senior seasons, he had a school-record 335 strikeouts against just 61 walks in 187.1 innings...team MVP, All-County, All-Conference, and All-State as a senior at Spartanburg Day School...also was conference MVP, Carolina Athletic Association Player-of-the-Year, and played on the conference champions as a senior...was 6-2 with a 1.01 ERA in 46.0 innings as a senior; also had 72 strikeouts and only five walks ... #6 high school prospect in South Carolina by Baseball America...member of the Carolina Clippers (South Carolina's traveling team) All-Star team in 1998, where he was 6-0 in eight starts with 33 strikeouts in 41.2 innings; also allowed 16 walks and had a 2.91 ERA...he was his Legion team's Pitcher-of-the-Year in '97...in his sophomore and junior seasons at Spartanburg Day School, he combined for 263 strikeouts in 141.1 innings; also allowed just 75 hits and 56 walks, and had a 1.31 ERA...in 1996 and 1997 in Legion play, he was a combined 7-3 in 79.0 innings...earned First-Team All-Conference NCISSA-CAA honors as a freshman and sophomore and was the MVP in both seasons as well...lettered a total of six times in baseball...coached by Mike Johnson at Spartanburg Day School.



PERSONAL: Majoring in secondary education...named to the ACC Academic honor roll for the 2001-02 season, where he had a 3.23 GPA...nicknamed "Hawk"...drives a red 1973 Cadillac Fleetwood, which is about twice as long as most cars...born Paul Harper Harrelson on July 24, 1981 in Spartanburg, SC.

				Har	relso	on Ca	reer St	tats						
Year														
2000	3.96	3-0	15-2	0	0	0	25.0	32	14	11	16	11		
2001	4.38	1-2	15-1	0	0	0	24.2	30	15	12	10	18		
2002	3.33	1-1	24-0	0	0	8	27.0	20	10	10	5	25		
Total	3.87	5-3	54-3	0	0	8	76.2	82	39	33	31	54		



nation according to Baseball America. LEGGETT COMMENTS: "Kris is one of the most

exciting young freshmen that we have here. He was

a fifth-round pick last year of the Atlanta braves as a catcher/hitter. We think he has equal potential as a pitcher. He is one of those guys that is extremely coachable, very hard-working, and has a great competitive spirit along with a lot of confidence. He could be one of our top pitchers this year as a freshman and see a lot of work as a hitter as well. We're excited about him being in our baseball program as one of the top freshman in the country."

BEFORE CLEMSON: Drafted in the fifth round by the Braves...all-state pick as a junior and senior at Bandys High...three-time all-conference pick and conference player-of-the-year as a senior...named Charlotte Observer Player-ofthe-Year as a senior and a Charlotte Observer All-Star as a junior and senior...lettered four times in baseball at Bandys High...coached by Doug McRee.

PERSONAL: His father, Bryan, played in the Major Leagues for nine seasons (1987-95) with the Angels and Marlins, and totaled 177 saves and a 2.42 ERA...majoring in PRTM...born Bryan Harvey on Jan. 5, 1984 in Catawba, NC.





Righthander who shows poise and consistency on the mound...has a 2-2 career record and 4.15 ERA in 86.2 innings pitched over two seasons...has 67 career strikeouts against only 21 walks, good for a

3.19 strikeout-to-walk ratio and 2.18 walks per nine innings pitched mark...has





been used as a long reliever most of his career...a 2003 team captain.

LEGGETT COMMENTS: "Patrick is a fourth-year junior and one of our captains. He is one of our great leaders and one of our most competitive baseball players. He is a right-handed pitcher with an excellent curveball and a great feel for what it takes to be a competitor at this level. We look for him to have a great year on the mound for us and fulfill a number of different roles as a starter and reliever. He is one of the toughest competitors on our team. All of his teammates have a great deal of respect for him."

2002: Had a 2-1 record and 3.79 ERA in 21 relief appearances and one start over 54.2 innings pitched...had 36 strikeouts against only 11 walks, good for a 3.27 strikeout-to-walk ratio and 1.81 walks per nine innings pitched mark...had a 3.79 ERA and team-high three saves in ACC regular-season games...had four saves overall, good for seventh place in the ACC...only allowed 22 percent of leadoff batters to reach base...had a team-best 2.89 ERA in 18.2 innings pitched in away games...made five relief appearances in the NCAA Tournament, tying a Clemson record...only allowed two steals...had a 2.89 ERA and three saves in six relief appearances in away games...had a 2.57 ERA in 11 appearances in night games...had a 1.23 ERA in five relief appearances in April...held leadoff batters to a .130 batting average...held batters to a .222 batting average with runners on base and two outs...had a 1.29 ERA and .160 opponents' batting average in ninth innings...pitched a scoreless inning against Georgia Southern on Mar. 13...picked up the win in relief in 3.0 innings of work against UNC Asheville on Mar. 19...picked up his second win in relief against Maryland on Mar. 30; he allowed two runs and four hits in 4.0 innings...pitched 6.0 shutout innings in relief at Georgia on Apr. 9; he allowed just three hits and one walk to quiet the Bulldog bats after they had scored four first-inning runs...earned the save at Duke on Apr. 19 by pitching 2.2 innings, allowing no runs and one hit...earned the save at #5 South Carolina on Apr. 24 by pitching 2.0 innings, allowing two hits, no runs, and no walks...picked up the save against #3 Wake Forest on Apr. 27 by retiring the two batters he faced...pitched 1.1 scoreless innings at Virginia on May 13 to earn his fourth save ... pitched 3.2 scoreless innings in relief against #2 Florida State on May 17; he allowed just two hits and no walks while striking out three...in his second career start, he allowed no walks and two earned runs while striking out five in 6.0 innings pitched against #1 Florida State in the ACC Tournament on May 25; he suffered the loss to the Seminoles.

2001: Appeared in 16 games with one start...led the team with a .204 opponents batting average with runners in scoring position, including a 0-for-5 mark with the bases loaded...pitched 1.2 scoreless innings against College of Charleston...combined with Matt Henrie on March 18 at Maryland to toss a shutout; struck out five Terapins in 3.0 innings in picking up the first save of his career...did not allow a run in 2.1 innings pitched at Georgia...was outstanding against South Carolina on April 25; entered the game after a two-hour rain

delay and allowed two hits while striking out a careerbest six batters over four innings pitched...pitched 2.0 perfect innings in the regular-season finale against Virginia...allowed one hit in 2.0 innings of work against Virginia in the ACC Tournament.

2000: Red-shirted.

BEFORE CLEMSON: All-Region selection on the diamond as a senior at Irmo High School...#4 high school prospect in South Carolina accord-



ing to **Baseball America**...team MVP for Legion Post 174 in 1998, where he had a 4-2 record on the mound...a member of the AAAA State Champions at Irmo High in his junior season; that team had a #15 final ranking by **USA Today** and had a final record of 32-3; that team was also Region III AAAA champions...had a 7-1 record on the mound as a junior...was 4-2 in 1997 for Post 174; that team was the Upper State champions and state runner-ups...participated in the 1997 Junior Olympics - AAU Nationals...was 4-2 on the mound as a sophomore and 3-1 as a freshman...lettered four times in baseball and twice in basketball at Irmo High...played in the North-South All-Star basketball game as a senior...was also an All-Region selection as a senior on the hardwood...coached by Strother Sligh at Irmo High.

PERSONAL: His father, Mike, lettered in baseball at East Carolina from 1973-74...his grandfather (Leo Jenkins), former chancellor at East Carolina, is credited with being one of the founders of the Pirates' athletic program...his brother (Doug), a senior catcher at Irmo High this season, signed with Clemson in November, 2002 and will join the squad for the 2004 season...has a superstition of sitting beside Jeff Hahn on the bench during games...majoring in PRTM...born Patrick Michael Hogan on April 10, 1981 in Greenville, NC.

							-								
					Hog	Jan	Care	eer S	Stats	5					
Year	ERA	W-L	G-G	s (CG S	но	sv	1	P	н	R		ER	BB	so
2001	4.78	0-1	16-	1	0	0	1	32	.0	34	17	,	17	10	31
2002	3.79	2-1	22-	1	0	0	4	54	.2	60	28	3	23	11	36
Total	4.15	2-2	38-	2	0	0	5	86	.2	94	45	5	40	21	67
Year	AVG	G-GS	AB	R	н	2B	3B	HR	RBI	ΤВ	BB	HBP	SF	OB%	SB
2001	.000	1-0	1	0	0	0	0	0	0	0	0	0	0	.000	0-0



17 Jeff Hourigan

RHP/OF/1B • R-R • 6-0 • 205 • So. • 1VL Beacon Falls, CT • Masuk HS

The starting designated hitter for most of the 2002 season and showed his power-pitching style on the mound...will be counted on for his versatility in years to come.

LEGGETT COMMENTS: "Jeff is one of those kids that is very versatile. He is going to see more pitching innings for us this year because of his competitive spirit and his live fastball. He has excellent control and a great slider. He is an outstanding athlete as well. He saw a lot of work last year as a DH, and a little bit in the outfield and at first base. He also got a lot of innings in last year on the mound. We look for him to be one of our top pitchers."

2002: Hit .275 with six homers, nine doubles, and 22 RBIs in 46 games...Honorable Mention Freshman All-American by Collegiate Baseball...started 39 games, including 33 as the designated hitter and six in left field...hit .333 against righthanders...had 11 multi-hit games...had four hits in eight at-bats when coming off the bench...hit .311 with a .639 slugging percentage in March...hit .538 (7-for-13) in eighth innings...had a 1-2 record and 4.25 ERA in 15 relief appearances and two starts over 29.2 innings pitched...had three saves, tied for eighth place in the ACC...held opponents to a .267 batting average...had 32 strikeouts against only nine walks, good for a 3.56 strikeoutto-walk ratio...held right-handed batters to a .209 batting average...only allowed seven of 29 leadoff batters to reach base...had an 0.79 ERA and three saves in 11.1 innings pitched in away games; also had 16 strikeouts and allowed just one walk in away games...in 15 relief appearances (20.2 innings pitched), he allowed just five walks while striking out 28; he also had a 2.18 ERA out of the bullpen, best mark on the team...had a 0.93 ERA in March; he also allowed just one run, one walk, and four hits while striking out 13 in March...Clemson was 33-6 when he was in the starting batting lineup, including 6-0 when starting in left field, and 23-3 when starting a game batting seventh in the lineup...held leadoff batters to a .083 batting average...did not allow an earned run in 12.2 total innings pitched in seventh and eighth innings combined; he also walked just one and struck out 18 in those two innings combined...tallied two hits and two RBIs in his first game as a Tiger against #25 Auburn on Feb. 23...in his first appearance on the mound as a Tiger at College of Charleston on Mar. 1, he allowed no runs, no walks, and only one hit while striking out six in 4.0 innings pitched to earn the save...had three hits, including a home run against Georgia Southern on Mar. 12...had a double, homer, and three RBIs against South Ala-



bama on Mar. 15...hit a double, homer, and three RBIs against UNC Asheville on Mar. 19; also pitched a hitless and scoreless ninth inning in the same game ... pitched 2.0 scoreless innings, allowing one hit and no walks while striking out four, against Coastal Carolina on Mar. 26...retired all six batters he faced against East Tennessee State on Apr. 2...entered the game at #13 North Carolina on Apr. 13 with the bases loaded and one out with Clemson leading 4-2 and got Sean Farrell to ground into a double play to end the game; he picked up the save as well...had two hits, including a double, at Duke on Apr. 19...went 2-for-3 with a two-run homer at Duke on Apr. 20 ... went



and an an analysis and

2-for-5 with an RBI against #3 Wake Forest on Apr. 26...pitched 1.1 scoreless innings, striking out two and walking none to pick up his third save at #9 Georgia Tech on May 4...pitched 2.1 scoreless innings, allowing one hit and one walk while striking out four at Virginia on May 11...went 3-for-4 at Virginia on May 13...earned the win against #2 Wake Forest in the ACC Tournament on May 25; he allowed five runs on eight hits in 5.2 innings pitched...hit a double and scored a run in his only at-bat against Georgia Southern in the Clemson Regional on May 31...had a hit off the bench against #22 East Carolina in the Clemson Regional on June 2...pitched 1.1 scoreless innings against #3 South Carolina in the College World Series on June 21.

BEFORE CLEMSON: Rawlings All-America and Gatorade Connecticut Playerof-the-year as a senior...three-time all-state selection...member of the American Legion Zone V and American Legion East/West All-Star Classic in 1999 and 2000...named team MVP his senior year...also named MVP by the Connecticut Post and the New Haven Register...All-SWC Team in 1999 and 2000, and the MVP of the SWC in 2001...lettered four years in baseball, three years in basketball, and two years in soccer...coached by Ralph Franco.

PERSONAL: His father, Brian, played baseball at University of New Haven and brother, Brian, Jr., played baseball at Massachusetts...majoring in secondary education...pronounced HOHR-ih-guhn...born on Feb. 14, 1983.

Hourigan Career Stats



5	Ry	an	Hub	E I	
J	en y	un	nub	13	. B

OF • R-R • 6-1 • 185 • *Jr. • 2VL Sumter, SC • Sumter HS

LEGGETT COMMENTS: "Ryan has worked very hard in our baseball program the last few years. He has made some improvements the last couple years. If he becomes consistent with the bat, we think he

has chance to be a good player for us. He is very versatile in the outfield and one of our best defensive outfielders. He also has excellent speed and will find ways to help our team win."

2002: Played in 10 games, all off the bench...was 0-for-8 with a run scored and RBI...played one game at third base and had an assist.

2001: Red-shirted.

2000: Hit .229 in 31 games (nine starts, all in right field) and 35 at bats...had two hits in two at bats and scored a run against Middle Tennessee in the Clemson Regional on May 28.

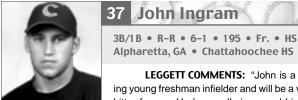
BEFORE CLEMSON: Played in the North-South All-Star game as a senior at Sumter High...also was All-Region and All-State as a senior...member of the

1998 Junior Showcase (High School Sports Report) All-Star team...Legion Post 15 team MVP and Legion State Tournament MVP in 1998...led Legion team in '98 in homers (12), doubles, slugging percentage, and sacrifice bunts; he batted over .375 in 30 games...received the Sumter High Baseball Silver Bat Award, going to the best hitter, as a junior...all-region selection as a junior...led his team in homers (6), slugging percentage, and doubles as a junior...lettered three times in baseball...coached by former Clemson All-ACC outfielder Brooks Shumake (1982-84) at Sumter High, who led Clemson in doubles (14) and runs scored (60) in '84, and stolen bases in all three seasons.



PERSONAL: Has lived in South Korea, Kuwait, and England; he is the son of a retired Air Force pilot; Michael retired in April 2000 after flying an F-111 for 27 years...Ryan hopes to pursue a career in the Marine Corps after graduation...majoring in political science...named to the ACC Academic Honor Roll in 2000-01 and 2001-02...had a 3.25 GPA in the 2001-02 academic year...born Ryan Michael Hub on September 21, 1980 in Suffolk, England.

			Hub Career Stats Year AVG G-GS AB R H 2B 3B HR RBI TB BB HBP SF OB%														
Year	AVG	G-GS	AB	R	н	2B	3B	HR	RBI	ΤВ	BB	HBP	SF	OB%	SB		
2000	.229	31-9	35	8	8	1	0	0	3	9	5	0	0	.325	0-0		
2002	.000	10-0	8	1	0	0	0	0	1	0	1	1	0	.200	0-0		
Total	.186	41-9	43	9	8	1	0	0	4	9	6	1	0	.300	0-0		



LEGGETT COMMENTS: "John is a very exciting young freshman infielder and will be a very strong hitter for us. He has really improved his defensive skills at third base and will probably be a corner in-

fielder. He could probably play left or right field for us with a little work. We think he is going to be an excellent hitter and very competitive baseball player."

BEFORE CLEMSON: Lettered four times in baseball and twice in football at Chattahoochee High ... a Senior Team and Junior Team Georgia All-Star ... a allregion, all-city, and all-county pick as a junior and senior...attended the same high school as Clemson quarterback Charlie Whitehurst...coached by Tim Lemons at Chattahoochee High.

PERSONAL: Major is undeclared...born John Aaron Ingram on Oct. 21, 1983 in Fort Worth, TX.



Steven Jackson 22

RHP • R-R • 6-5 • 225 • Jr. • 2VL Summerville, SC • Summerville HS

Rated as the #9 ACC prospect for the 2003 draft by Baseball America...tall righthander who has been used as a mid-week starter during his two seasons at Clemson...has an 8-2 career record and 5.36

ERA in 18 starts and 14 relief appearances (99.0 innings pitched) ... a power pitcher who reaches the low 90s.

LEGGETT COMMENTS: "Steven could be one of our top pitchers this year. We are just looking for him to be consistent and put it all together. He has an excellent moving fastball with a good slider and a good feel of a changeup. He is a tremendous competitor and a very good athlete. We look for him to be one of our top pitchers this year. When he has his confidence rolling, he is one of our best."






2002: Had a 6-1 record and 5.37 ERA in 12 starts and four relief appearances...pitched 63.2 innings, third-most on the team...threw 93 ground-ball outs compared to just 33 fly-ball outs...had 19 chances without committing an error...held lefthanded batters to a .246 batting average...had a 5-0 record in night games...did not allow a run while allowing just two hits in 5.1 innings pitched in as a reliever...had a 0.96 ERA, .129 opponents' batting average, and 1-0 record in three appearances against teams ranked in the top 25...Clemson was 10-2 when he started on the mound...held batters to a .206 batting average with runners in scoring position and two outs...did not allow a run in 5.1 innings pitched after the seventh inning...in his first start of the year against #25 Auburn on Feb. 24, he did not factor in the decision, but allowed just one run on four hits in 6.0 innings pitched...struck out 11 batters in 5.0 innings to pick up the win at College of Charleston on Mar. 1...picked up the win, allowing two runs in 5.0 innings pitched against Purdue on Mar. 10...allowed no runs, no walks, and two

hits in 6.0 innings pitched to earn the win against Maine on Mar. 22...allowed one earned run on four hits in 5.2 innings pitched against Winthrop on Apr. 3...pitched 2.1 hitless and scoreless innings to pick up the win at #13 North Carolina on Apr. 12...earned the win against Furman on Apr. 23; he pitched 7.0 innings, allowing nine hits, four earned runs, and no walks while striking out five...earned the victory against Wofford on May 8; he allowed one earned run on four hits in 5.0 innings pitched.

2001: Emerged as a mid-week starter early in the year...appeared in



16 games with six starts...held Richmond hitless in the ninth inning in the season opener in his first collegiate action...got his first collegiate start at UNLV on Feb. 22, allowing one earned run and four hits...pitched 6.0 innings and gave up two earned runs against Furman to earn his first career victory...allowed just one run over 5.0 innings pitched a week later in a win over College of Charleston...appeared in just one inning in each of five games in the middle of the season, allowing just two hits in that span...pitched scoreless innings against Furman and Virginia in the last week of the regular season.

BEFORE CLEMSON: An Honorable Mention **USA Today** All-American as a junior at Summerville High School...drafted in the 38th round by the Tampa Bay Devil Rays in 2000...an All-Region 6-AAAA selection as a junior...was 4-2 with a 2.50 ERA in 64.1 innings pitched as a junior...also hit .442 with 25 RBIs as a junior...a Team One Showcase and East Coast Professional Showcase participant in 1999...**High School Sports Report** Junior Select Camp participant...a 1998 and 1999 member of the Charleston Diamond Devil Fall traveling team...was 3-3 with a 1.70 ERA and 37 strikeouts against just six walks in 37.0 innings pitched in 1999 with the Diamond Devils...lettered four times in baseball and twice in football at Summerville High...coached by Burt Bazzle at Summerville High School.

PERSONAL: His grandfather, Scott, lettered three times in football at Clemson (1952-54) and was a co-captain for Frank Howard's Tigers...majoring in marketing...named to the ACC Academic honor roll for the 2001-02 season, where he had a 3.00 GPA...has a career GPA well over 3.0 at Clemson...also named to the ACC Academic honor roll in 2000-01...born Steven Nash Jackson on March 15, 1982 in Eutawville, SC.

Jackson Career Stats

				Juc	1301	i cui	cci su	115				
Year	ERA	W-L	G-GS	CG	SHO	sv	IP	н	R	ER	BB	SO
2001	5.35	2-1	16-6	0	0	0	35.1	47	25	21	14	23
2002	5.37	6-1	16-12	0	0	0	63.2	67	43	38	35	55
Total	5.36	8-2	32-18	0	0	0	99.0	114	68	59	49	78



Michael Johnson

1B • L-R • 6-2 • 215 • *Sr. • 3VL Georgetown, SC • Georgetown HS

Rated as the #2 senior prospect in the nation according to **Baseball America**...Preseason Second-Team All-America according to both **Baseball America** and **Collegiate Baseball**...Preseason First-

Team All-ACC pick, #5 ACC prospect for the 2003 draft, and top defensive firstbaseman in the ACC by **Baseball America**...power-hitting first-baseman who has 46 career homers in three seasons; he needs 14 to break the Clemson career record and 24 to break the ACC record...has a career .656 slugging percentage and has showed power to all fields...a career .346 hitter in 177 games...has a career .453 on-base percentage and 24 steals...his stock rose in terms of draft status thanks to his raw power and high batting average (14-for-28) with three homers, 10 RBIs, a 1.000 slugging percentage, and .559 onbase percentage in eight ACC Tournament games...has a career .397 batting average in NCAA Tournament play; also has hit nine homers, six doubles, and 24 RBIs along with a .921 slugging percentage and .500 on-base percentage in 20 NCAA Tourney games; the nine homers is a Clemson record for most homers in NCAA Tournament play in a career...very quiet and down home off the field...a 2003 team captain.

LEGGETT COMMENTS: "Michael is one of the top power hitters in the country returning to college. We are very excited about his return after being drafted last year. We think it is going to be a great year for Michael Johnson, one of our outstanding leaders and captains. He has excellent power and will hit in the middle of the lineup. He is also an excellent first baseman defensively. He is one of our most competitive and toughest athletes that we have on our baseball team."

2002: Second-Team All-American by ABCA...Third-Team All-American by Collegiate Baseball...drafted by the Padres in the second round (54th overall pick) in the Major League Draft ... co-captain ... hit .384 with 25 homers and 81 RBIs in starting all 71 games at first base...the .384 batting average was sixthbest in the ACC...his 101 hits was fifth-best in the ACC...his 25 homers ranked tied for second in the ACC, tied for the fourth-best mark in ACC history, and tied for the second-best mark in Tiger history...ranked fifth in the ACC in RBIs with 81...ranked second in the ACC in total bases with 197...ranked tied for second in the ACC in walks with 50 ... ranked fifth in the ACC with a .492 on-base percentage...ranked fourth in the ACC with a .749 slugging percentage...First-Team All-ACC pick...had a .749 slugging percentage and .492 on-base percentage thanks to 50 walks and eight hit-by-pitches...had 11 steals in 14 attempts...named the midseason's top junior first baseman by Baseball America...received the Tiger Baseball Leadership Award...hit .400 against lefties...hit .430 with the bases empty and reached base 51.7 percent of the time he led off an inning...hit a team-best .500 (17-for-34) with six doubles, a triple, four homers, and 14 RBIs in nine neutral-site games...hit .411 in 33 night games...hit .405 with 13 homers and 35 RBIs in 32 games against top-25 teams...hit .425 with 11 homers, 34 RBIs, and a .943 slugging percentage in 21 March games...hit .429 in May...hit .520 in third innings and .500 in fifth innings...had 29 multi-hit games and 20 multi-RBI games...had a 20-game hitting streak from Mar. 1-30, tying him for the 11th longest in Tiger history...received the Bob Bradley Award for the Most Outstanding Tiger player in the South Carolina series; he hit four homers and drove in seven runs in four regular-season games against the Gamecocks...was 12-for-20 (.600) with three doubles, a triple, two homers, and nine RBIs in five ACC Tournament games to earn All-Tournament honors; he also had at least two hits in all five games...his .600 batting average in the ACC Tourney set a Clemson record...earned College World Series All-Tournament honors by hitting two homers and three doubles with five RBIs in four games...hit .448 with a team-high seven homers and 21 RBIs in 15 postseason games...went 3-for-4 with a home run in the season opener against #25 Auburn on Feb. 22...hit a key home run at #4 South Carolina on Mar. 2...went 3-for-5 with two homers and four RBIs, including one to give the Tigers the lead late in the game, against #4 South Carolina on Mar. 3...named ACC Player-ofthe-Week on Mar. 4 when he hit 6-for-12 with seven RBIs and three homers in the previous week...went 3-for-5 with five RBIs and two home runs against College of Charleston on Mar. 6...hit a grand slam against Purdue on Mar. 9...went 4-for-5 with a homer, double, three runs scored, and three RBIs against UNC





BEFORE CLEMSON: All-Region VII

School Sports Report Select mini-camp

Society...attended the Clemson Baseball

1997...coached by his father, Mike

PERSONAL: His father, Mike Sr.,

Johnson Sr., at Georgetown High.

Asheville on Mar. 19...hit a home run and drove in four runs against Maine on Mar. 22...extended his hitting streak to 20 games and went 3-for-5 with a homer against Maryland on Mar. 30 ... went 3-for-4 with two RBIs and a stolen base at #13 North Carolina on Apr. 12...hit two, two-run homers against Western Carolina on Apr. 16...went 3-for-6 with a homer and three RBIs at #9 Georgia Tech on May 4...had three hits in four at-bats at #9 Georgia Tech on May 6...had two hits and three RBIs against Elon on May 9...went 3-for-6 with an RBI at Virginia on May 12...First-Team Preseason All-American according to the NCBWA...Third-Team Preseason All-American according to Collegiate Baseball...went 3-for-5 with a triple, double, and three RBIs against #7 Georgia Tech in the ACC Tournament on May 22...went 2-for-4 with a homer and three RBIs against #2 Wake Forest in the ACC Tournament on May 25...went 3-for-4 with a long home run


and states and states and

Regional game ... hit .306 with three homers and 27 RBIs in 121 at bats ... made 32 starts (30 at first base and two as the DH) and subbed in 12 other games...had three multi-RBI games, two of which were five-RBI games...hit a double in his first official career at bat against #23 Central Florida on Jan. 30 in the ACC Disney Blast at Lake Buena Vista, FL...hit two homers (first two of his career and first two by Clemson in 2000) against Old Dominion on Feb. 20; one of the homers was a grand slam and he went 3-for-4 with five RBIs...scored two runs and had an RBI along with a double and triple against #17 East Carolina on Mar. 14...had five RBIs, including a triple and home run, against Maryland on Mar. 17...went 2-for-3 with a two-run double, which turned out to be the decisive runs in Clemson's 3-2 win, against Furman on Apr. 5.

1999: Red-shirted.

against #1 Florida State in the ACC Tournament on May 25 ... went 3-for-3 with a three-run homer, three runs scored, two walks, and five RBIs against #22 East Carolina in the Clemson Regional on June 2...hit the go-ahead home run, a solo blast, against #18 Arkansas in the Clemson Super Regional on June 9...went 3-for-3 with three runs scored, two doubles, a homer, and two RBIs against #6 Georgia Tech in the College World Series on June 16...hit a two-run homer against #3 South Carolina in the College World Series on June 19.

2001: Established himself as the starter at first base...second on the team and third in the ACC in home runs (18)...his 18 home runs is the seventh most in a season at Clemson...homered in five consecutive games at the end of the season, the longest streak by a Tiger since Matthew LeCroy homered in five straight in 1996: it also tied the Clemson record for consecutive games with a home run...led the team with 43 walks, which was good enough for fifth in the ACC...second on the team in slugging percentage (.629) and on-base percentage (.442)...batted 3-for-4 with three RBIs in a 7-3 win over Richmond...homered in three straight games against Furman and



in the home-and-home games with South Carolina...went 3-for-5 with two runs scored in a 9-6 win over Maryland...went 2-for-4 with a home run in a 7-0 victory over Maryland...went 3-for-3 with three runs scored in a 9-1 win over Wake Forest...drove in five runs and homered twice in a 24-3 win against New York Tech...went 3-for-4 with an RBI in a 14-0 win over New York Tech...blasted two home runs in a 10-2 victory over Duke...broke out of a 6-for-54 slump by getting six hits in the Virginia series...went 5-for-5 with three RBIs and three runs scored in a 17-1 win over Virginia on May 12...hit his 14th home run of the year against Florida State in the ACC Tournament, despite having stomach problems the day of the game ... continued his hot streak in the Clemson Regional, where he was named tourney MVP...opened the scoring for Clemson with a home run in all three games of the Clemson Regional, including a solo shot against William & Mary, a three-run home run against Seton Hall on Saturday and a two-run homer against the Pirates on Sunday...went 3-for-5 with six RBIs in the 24-4 win over Seton Hall; the six RBIs tied a Clemson NCAA Tournament record, as he became just the third Tiger to tally six RBIs in an NCAA Tourney game...finished as the regional leader in batting average (.636), runs scored (7), RBIs (9), and homers (3)...his three home runs in a regional tied a school record and he is the first Tiger ever to homer in three straight NCAA Tournament games...homered and went 2-for-4 with three runs scored in game one of the Super Regional at Miami (FL); that gave him four home runs in the 2001 NCAA Tournament, a record for one tournament by a Clemson player at the time; the homer travelled over the centerfield batters' eye and was the only home run ball to do so all year at Mark Light Stadium.

2000: Missed 15 games up until the Clemson Regional with a broken hand, but returned to come off the bench in all three regional games and one Super 01...named to the ACC Academic honor roll for the 2001-02 season as well, where he had a 3.13 GPA...born William Michael Johnson, Jr. on June 25, 1980 in Georgetown, SC.

Johnson Career Stats

Year	AVG	G-GS	AB	R	н	2B	3B	HR	RBI	ΤВ	BB	HBP	SF	OB%	SB
2000	.306	44-32	121	27	37	9	2	3	27	59	13	2	2	.377	2-4
2001	.321	62-58	218	58	70	13	1	18	54	139	43	6	1	.444	11-11
2002	.384	71-71	263	62	101	19	1	25	81	197	50	8	2	.492	11-14
Total	.346	177-161	602	147	208	41	4	46	162	395	106	16	5	.453	24-29





LEGGETT COMMENTS: "Tanner has some excellent defensive skills at second base and shortstop. He has very quick feet, excellent hands, and good athletic ability. He needs to get a bit stronger and

work on offensive skills. He understands the bunt game well. He has an ability to control the bat and I think he's going to be a good player for us in the future if he continues to work hard."

BEFORE CLEMSON: Lettered in soccer at Daniel High School.

PERSONAL: Son of Jack Leggett...majoring in graphic communications...born Tanner Jackson Leggett on Aug. 12, 1983 in Cullowhee, NC.

17 Consecutive 40-Win Seasons





41 John Leonard

RHP • R-R • 6-3 • 170 • Fr. • HS Virginia Beach, VA • Kellam HS



LEGGETT COMMENTS: "John has an excellent curveball and a live fastball. He is one of those kids that has all the tools; he just needs to put together some maturity with his physical abilities. I think

he is going to be just fine and some day be able to contribute here."

BEFORE CLEMSON: Lettered four times in baseball, three times in basketball, and three times in football at Kellam High School...coached by St. Clair Jones at Kellam High.

PERSONAL: Majoring in PRTM...born John Mathie Leonard on Jan. 23, 1984 in Washington, D.C.



43 Justin Lepore

LEGGETT COMMENTS: "Justin is a freshman outfielder. He was injured during the fall and we're anxious to see how he comes along with his arm. He is a very hard worker, a great competitive young man,

and very dedicated to making himself a better athlete here at Clemson. We are looking forward to see how he come off his rehab and see how his skills continue to improve."

BEFORE CLEMSON: All-state selection as a junior and senior at Daniel Hand High School...also a two-time all-area and three-time All-SCC pick...won the state wrestling championship as a senior...earned four letters in baseball...played for Coach Schultz at Daniel Hand High.

PERSONAL: Pronounced luh-POHR...majoring in PRTM...born Justin Edward Lepore on Sept. 11, 1983 in Houston, TX.



24 Tyler Lumsden


LHP • R-L • 6-4 • 200 • So. • 1VL Roanoke, VA • Cave Springs HS

Rated as the #19 sophomore prospect in the nation and the #5 ACC prospect for the 2004 draft according to **Baseball America**...also listed by the same publication as having the best breaking ball in

the ACC...highly-touted lefthander who has shown flashes of dominance...one of just two lefties on the 2003 Tiger staff.

LEGGETT COMMENTS: "Tyler is one of our top returning pitchers. He had some tremendous outings for us last year. He is very valuable to our pitching staff because he is such a competitor and he throws from the left side, which is a valuable commodity for us. He is one of those guys that you look forward to seeing pitch in big ball games because you know he has what it take to compete against the best in the country. We look for him to have a great year."

2002: Had a 4-1 record and 5.28 ERA in seven starts and 20 relief appearances...his 27 appearances led the team and ranked eighth in the ACC...Honorable Mention Freshman All-American by **Collegiate Baseball**...had two saves and 63 strikeouts in 58.0 innings pitched...allowed only a .251 batting average...had a 3.86 ERA and 38 strikeouts against only 13 walks as a starter...did not allow a run in his first two ACC starts...allowed just three steals in six attemtps...held lefthanded batters to a .207 batting average...held opponents to a .219 batting average with two outs...had a 2.77 ERA and .170 opponents' batting average in nine relief appearances in night games...had a 2-0 record and 4.74 ERA in six postseason appearances...in April, he had a 1.06 ERA in 17.0 innings pitched; he also allowed just five hits and a .102 opponents' batting average in April...Clemson was 6-1 when he started on the mound...allowed only one hit in 11 at-bats with the bases loaded...had a 1.23 ERA and .136 opponents' batting average in ninth innings...pitched a hitless and score-



less ninth inning to earn the save against #25 Auburn on Feb. 23; it was his first appearance as a Tiger...pitched 2.0 hitless and scoreless innings of relief against UNC Asheville on Mar. 19...pitched 4.1 hitless and scoreless innings against Georgia on Apr. 10; he also struck out six Bulldog batters...picked up the save at Duke on Apr. 21; he allowed no runs and one hit in 2.2 innings pitched to preserve Clemson's 2-1 win...in his first career start, he picked up the win against #3 Wake Forest on Apr. 28 by pitching 7.1 scoreless innings; he allowed just four hits and four walks while striking out seven; he also got Demon Deacon batters to ground into four double plays...earned the win at

Virginia on May 13; he allowed no runs, five hits, and no walks while striking out six in 6.0 innings pitched in a starting role...pitched 7.0 innings, allowing eight hits, three walks, and two earned runs while striking out nine, to pick up the win against N.C. State in the ACC Tournament on May 24...allowed one run, one walk, and six hits while striking out four in 5.0 innings pitched, as he picked up the win against #22 East Carolina in the Clemson Regional on June 2...invited to the USA National Team trials in June.

BEFORE CLEMSON: Taken in the fifth round of the 2001 draft by Florida...member of the Virginia Commonwealth Games from 1998-00...part of the Chicago Cubs ECPBS and East Coast Prospects in 2000...named All-District and All-Region in 1999 and 2000...named the #5 prospect in the state of Virginia by **Baseball America**...led team to the District Championship in the 1999 and 2000 seasons...lettered four years each in baseball and basketball at Cave Springs High School...was a teammate and good friend of Duke star basketball guard J.J. Redick at Cave Springs High...coached by Randy Boone.

PERSONAL: Nicknamed "Lump"...is ambidextrious in terms of throwing a ball; he was clocked throwing a pitch right-handed 80 mph in high school and throws over 90 mph left-handed...majoring in PRTM...born Tyler Ryan Lumsden on May 9, 1983.

Lumsden Career Stats FRA W-L G-GS CG SHO SV IP н R FR BB SO 27-7 5.28 4-1 0 0 2 58.0 56 38 34 39 63

Collin Mahoney

C • R-R • 6-3 • 235 • So. • 1VL

Patterson, NY • Mount Saint Michael's Academy



Year

2002

LEGGETT COMMENTS: "There is no reason this young man shouldn't be one of the better players in the country at his position. He is physically strong and mentally tough. He has a tremendous work ethic.

We think he is going to be an outstanding catcher for us. He is going to provide a lot of power in the lineup. We just need him to get a little more consistent with the bat. When he does that, I think he is going to be an outstanding prospect and player in helping us be successful this year."

2002: Had a .266 batting average and six homers along with 21 RBIs in 38 games...started 26 games at catcher...struck out 45 times, meaning when he put the ball in play, he hit .510...hit .361 with runners in scoring position...hit .308 with runners on base...hit .303 in 27 home games...was 4-for-8 with two doubles in three NCAA Tournament games...was 6-for-14 (.429) with four doubles in 12 games off the bench...hit .394 with three homers and 13 RBIs in 13 games in the month of March...was 5-for-11 (.455) with four RBIs in first innings...hit a home run in his first collegiate start and second career at-bat against #25 Auburn on Feb. 24; he hit the homer off Eric Brandon, who in his next start threw a perfect game for Auburn...had three hits, including a home run over the centerfield

www.clemsontigers.com

Tiger Bios





batters' eye, against UNC Asheville on Mar. 19...had a double and a towering three-run homer against Maine on Mar. 22...went 2-for-4 with an RBI against Coastal Carolina on Mar. 27...hit a mammoth three-run homer against Maryland on Mar. 29...went 2-for-3 with a double and two RBIs against Maryland on Mar. 31...gave Clemson the lead in the eighth inning with a two-run homer against Georgia on Apr. 10 in a game the Tigers went on to win 6-5...hit a solo homer at #13 North Carolina on Apr. 12...hit a pinch-hit

and the second second

double at Virginia on May 11...hit a run-scoring double against Georgia Southern in the Clemson Regional on May 31...came off the bench and went 2-for-2 with a double against #22 East Carolina in the Clemson Regional on June 2...had a single in four at-bats against #3 South Carolina in the College World Series on June 19.

BEFORE CLEMSON: Selected in the 48th round of the 2001 Major League Draft by the Anaheim Angels...led team to New York City Catholic High School Championship in 2000...member of the Area Code Games in Los Angeles, CA in 2000...named New York **Daily News** Player-of-the-Year in 2000 and 2001...Catholic High School Archdiocese of New York MVP in 2001...two-time All-Division New York City Catholic High School in 1999 and 2000...New York First-Team All-City in 2000 and 2001...**Journal News** All-County selection in 2001...a second-team All-American by the National High School Baseball Coaches Association...Third-Team All-American by **Baseball America** in 2001...also named as the #1 high school prospect in New York as well as the #60 prospect in the nation by **Baseball America** in 2001...won Bayside Yankee Coaches Award in 1999...lettered three years in baseball and two years in basketball...coached by his father, Bernie, who was a catcher for Saint Bonaventure.

PERSONAL: Majoring in PRTM...born Collin Matthew Mahoney on Dec. 26, 1982.

Mahoney Career Stats

Year	AVG	G-GS	AB	R	н	2B	3B	HR	RBI	ΤВ	BB	HBP	SF	OB%	SB
2002	.266	38-26	94	18	25	6	0	6	21	49	14	1	0	.367	0-0



21 Brad McCann

3B • R-R • 6-3 • 200 • So. • JC Duluth, GA • Gulf Coast CC

LEGGETT COMMENTS: "Brad is an outstanding incoming junior college transfer who is a sophomore. He is an outstanding defensive and offensive player. We think he is going to provide some punch

in our lineup. He has excellent bat control and offensive skills. He works extremely hard and has a great baseball background with some instincts and savvy for the game. We think he is going to be a great contributor to our team this year on the offensive side of things and I think he is going to play a very good third base for us."

BEFORE CLEMSON: Drafted in the 22nd round of the 2002 Major League Draft by the Philadelphia Phillies' organization...all-state selection at Duluth High School outside of Atlanta, GA...played one season at Gulf Coast CC in Panama City, FL.

PERSONAL: Majoring in PRTM...born Bradley William McCann on Dec. 9, 1982 in Orlando, FL.



40 Brett Murphy

RHP • R-R • 6-1 • 180 • Fr. • HS Oviedo, FL • Oviedo HS

LEGGETT COMMENTS: "Brett is a very exciting young pitcher for us. He had a tremendous fall. He has excellent ball movement, poise on the mound, and has a great presence. He has the ability to throw

two different types of breaking balls and has a good feel for the changeup. He is one of those kids I think, with continued development, is going to be an outstanding pitcher."

BEFORE CLEMSON: Named Seminole County Player-of-the-Year as a senior at Oviedo High School...an all-state selection as the utility player...also named All-Central Florida, all-conference, and Gatorade Will-to-Win Athlete...led team to three district championships and two state final four appearances...lettered four times in baseball and once in football...coached by Kevin Wainscott at Oviedo High.

PERSONAL: His father, Brian, played soccer at Army...majoring in general business...born Brett Patrick Murphy on Jan. 19, 1984 in Richmond, VA.





LEGGETT COMMENTS: "Gene is a catcher who is very unselfish, a very hard worker, and has a tremendous role on this baseball team. He is someone we all have respect for. He has really improved his

offensive skills. He is one of the best defensive catchers we have on our team and certainly one of the best and most accurate arms we have behind the plate." **2002:** Red-shirted.

2001: A walk-on who appeared in six games as a catcher...valuable bullpen catcher for Tiger relief pitchers...came off the bench in game three of the New York Tech series to hit his first career home run; also played in all three games of the series...played against Richmond, Ohio, and UNLV as well.

BEFORE CLEMSON: Coaches' Association All-State catcher at A.C. Flora High School as a senior...All-Region 3-AAA and All-Area team selection in 1999 and 2000...team MVP as a senior after garnering defensive team MVP honors as a junior...Wendy's High School Heisman winner for A.C. Flora High School as a senior...team won Region 3-AAA championship in 1999...lettered four times in baseball and three times in cross country...coached by Andy Hallett...played in the North/South All-Star game and was a member of the Diamond Travelers in 2000.

PERSONAL: Majoring in civil engineering...named to the ACC Academic honor roll for the 2001-02 season, where he had a 3.23 GPA...born Gene Earl Pierce III on Apr. 3, 1982 in Lexington, SC.

Pierce Career Stats

Year	AVG	G-GS	AB	R	н	2B	3B	HR	RBI	ΤВ	BB	HBP	SF	OB%	SB
2001	.500	6-0	2	1	1	0	0	1	1	4	1	1	0	.750	0-0





LEGGETT COMMENTS: "Daniel is an extremely competitive and aggressive infielder. He plays primarily at second base. He has some great quickness and is not afraid to get dirty. That's how he got his

nickname 'Dirt.' He is one of those guys that is not afraid to layout and take a tough bounce and keep it in front of him all the time. He has a great deal of pride. He has improved his offensive skills and understands the bunt game. I look for him to be an excellent help in our success this year."

2002: Red-shirted.

BEFORE CLEMSON: Led team to District, State, and World Series Champi-





onship in 1997...member of Southern Baseball Classic All-Tournament Team and International Paper Classic All-Tournament Team in 2001...member of Region V 4A All-Region team and Southeastern Baseball Classic All-Tournament team in 2000...led team to Region V 4A Championship in 1998, 2000, and 2001...lettered four times in baseball at Hartsville High School...coached by Jimmy White.

PERSONAL: Majoring in agriculture, forestry, & life science...named to the ACC Academic honor roll for the 2001-02 academic year, where he had a 3.03 GPA...nicknamed "Dirt"...born Robert Daniel Pritchard on Apr. 13, 1983.



9 Steve Pyzik C • R-R • 5-9 • 190 • Sr. • 3VL



Catcher who has played in 125 games over three seasons...has a .231 career batting average and has committed just five errors...has 15 career sacrifice bunts...puts ball in play and does not strike out,

has only struck out 25 times in 294 career at-bats.

LEGGETT COMMENTS: "Steve has been in our program for four years now as a catcher. He always provides stability back there. He handles the bat very well, but he needs to work on his consistency offensively. He does an excellent job behind the plate, handling the pitchers extremely well. He has a strong and accurate arm. He has good defensive skills. We hope he will become a leader for us this year."

2002: Clemson's best defensive catcher; he threw out 15 of 39 potential base stealers...hit .169 with seven doubles and 11 RBIs in 118 at-bats, but his value was as a receiver...started 36 games at catcher (most on the team) and appeared in 11 other games...hit .270 in 14 games played in March...was 7-for-16 (.438) in fifth innings...went 2-for-5 with an RBI at College of Charleston on Mar. 1...had a hit and two RBIs against Georgia Southern on Mar. 12...had two hits in three at-bats against South Alabama on Mar. 15...had a pinch-hit double against Maine on Mar. 23...hit two doubles in three at-bats against Coastal Carolina on Mar. 26...had a hit and a bases-loaded walk at #13 North Carolina on Apr. 13...had two hits against #2 Wake Forest in the ACC Tournament on May 25...had a hit and an RBI against #22 East Carolina in the Clemson Regional on June 1...had a run-scoring single against #18 Arkansas in the Clemson Super Regional on June 8.



2001: Showed great bunting ability for a catcher and led the team with 11 sacrifice bunts, the second most in a season at Clemson...drove in two runs on a squeeze play and another run on a single to center field against Georgia Southern...batted .423 on the team's eight-game road trip over spring break...went 2-for-5 with an RBI in an 8-6 win over Maryland...went 3-for-4 with an RBI in a win against Old Dominion...reached base and drove in a run on a perfectly executed squeeze play during a 3-0 win over Georgia Tech...drove in the winning run with a base hit in the 10th inning against North Carolina...went 4-for-4 with two RBIs in a 10-2 win over N.C. State...sprained his left thumb in the first game against Virginia, catching it in the jersey of the Cavalier third baseman while he rounded third base; missed the final two games of the regular season with the injury but returned and played two games in the ACC Tournament...started two of the three games in the Clemson Regional...went 3-for-4 with one RBI in game one of the Super Regional at Miami (FL).

2000: Started nine games (all at catcher) and appeared in 17 others...hit .265 with a double, six runs scored, and five RBIs...was 6-for-13 (.462) against lefties...was 3-for-10 (.300) with runners in scoring position...was 2-for-2 in a pinch-hitting role...only struck out four times in 33 at bats...hit a pinch-hit single to drive home what turned out to be the winning run in the second game of a doubleheader against #11 Wake Forest on Apr. 15...had a pinch-hit single to bring in a run against Elon on Apr. 18...had a hit and scored a run in his only at bat against #1 Stanford in the College World Series on June 11.

BEFORE CLEMSON: All-Metro selection as a senior at Loyola High School...chosen for Team Maryland as a second baseman as a junior at Loyola High; started every game at second base and was the leadoff batter...played shortstop, second base, catcher, and pitcher at Loyola High School...received the Coaches Award and MVP in 1995...chosen junior varsity team MVP in ice hockey as a freshman; it was his first year playing the sport...varsity starter on the soccer squad as a junior and senior...lettered four times in baseball and two times in soccer...lettered in ice hockey at Loyola High as well...coached by Tim Nordbroock at Loyola High.

PERSONAL: Nicknamed "Pyzo"...majoring in management...pronounced PIzihk...born Steven Mark Pyzik on May 18, 1981 in Baltimore, MD.

Pyzik Career Stats

Year	AVG	G-GS	AB	R	н	2B	3B	HR	RBI	ΤВ	ΒВ	HBP	SF	OB%	SB
2000	.265	26-9	34	6	9	1	0	0	5	10	3	2	1	.350	0-0
2001	.275	52-41	142	14	39	6	0	0	26	45	10	0	0	.322	1-3
2002	.169	47-36	118	21	20	7	0	0	11	27	13	3	1	.267	1-1
Total	.231	125-86	294	41	68	14	0	0	42	82	26	5	2	.303	2-4



44 Robert Rohrbaugh

LHP • L-L • 6-2 • 165 • Fr. • HS Littlestown, PA • Littlestown HS

LEGGETT COMMENTS: "Robert is an exciting left-handed pitcher for us as a freshman, and we're looking for big things out of him. We only have two lefties on our team, so his curveball and his ability to

throw strikes are going to be assets for our pitching staff. We are excited about how he pitched in the fall and about his future in our program."

BEFORE CLEMSON: Drafted in the 30th round by the Expos in 2002...holds Littlestown High School record for career wins (22)...team captain as a junior and senior...was 8-0 with a 0.37 ERA along with 122 strikeouts (school record) against only 10 walks as a senior...was the first recipient of the Robert Weaver Baseball Scholarship at Littlestown High...named school's Outstanding Male Athlete-of-the-Year as a senior...**Gettysburg Times** First-Team All-Area pick as a junior and senior...named the **Hanover Evening Sun** Player-of-the-Year as a senior and to that publication's First-Team All-Area team as a sophomore, junior, and senior...helped lead school to the YAIAA Division I title as a senior...pitched two no-hitters and had a 7-0 record as a junior, where he gave up only one earned run and had a 0.15 ERA...also had 83 strikeouts and walked just 16 in 46.0 innings pitched as a junior...had a 5-1 record and pitched a nohitter in 2001 for Hanover Legion...helped lead Littlestown High to the District 3-AA playoffs four times...school's MVP as a junior and senior...lettered in baseball four times...coached by Steve Kress at Littlestown High.

PERSONAL: Majoring in PRTM...born Robert Edward Rohrbaugh on Dec. 28, 1983 in Hanover, PA.

www.clemsontigers.com







10 David Slevin

2B • R-R • 5-10 • 170 • Sr. • 1VL Port Saint Lucie, FL • Indian River CC

Showed a steady glove at second base in his first year with the Tiger program.

LEGGETT COMMENTS: "David is a very steady second baseman. He has a chance to provide some

offensive punch for us. He understands how to play the game, and has very good instincts and savvy. Defensively, he came from junior college and was an excellent player at that level. We think he will be an excellent player for us this year as a senior and provide some stability in the infield. He will probably get a lot of action at second base for us this year."


2002: Hit .284 in 60 games (56 starts)...started all but one of his games at second base...had a team-high five sacrifice bunts...had a .968 fielding percentage, committing just nine errors...reached base 44.9 percent of the time when he led off an inning...hit .330 at home...hit .319 in 32 day games...hit .320 in 14 games against SEC teams...hit a team-best .556 (5-for-9) in February...hit .361 in March...had 13 multi-hit games...Clemson was 10-1 when he started and batted seventh in the lineup...hit .371 when leading off an inning...hit .375 in second innings, .385 in fifth innings, and .364 in eighth innings...went 3-for-5 with two runs scored against #25 Auburn on Feb. 23 ... went 4-for-5 with two RBIs and a double at College of Charleston on Mar. 1...had two hits and two runs scored against #4 South Carolina on Mar. 3...went 3-for-4 against Purdue on Mar. 9...had three hits and a steal against Coastal Carolina on Mar. 27...had two hits and scored two runs against Georgia on Apr. 10...had the game-winning hit, a double, in the 10th inning at #13 North Carolina on Apr. 12...went 2for-4 with two runs scored at #5 South Carolina on Apr. 24...went 2-for-4 against #3 Wake Forest on Apr. 28...went 2-for-4 with two steals against Wofford on May 8...went 3-for-4 with a triple and four RBIs at Virginia on May 11...scored three runs, including the winning run in the bottom of the ninth inning, against #7 Nebraska in the College World Series on June 14...had a two-run single against #6 Georgia Tech in the College World Series on June 16.


BEFORE CLEMSON: Selected in the 11th round of the 2001 draft by Milwaukee...batted .360 with 44 runs scored, 39 RBIs, and four home runs at Indian River Community College in 2000...led the team in RBIs and hits as a freshman and was selected for the Florida Junior College All-Star game...also picked to the All-Southern Conference second team while leading his team to a 40-11 record and final national ranking of second...batted .452 with 37 runs scored and 33 RBIs, and led the area in hitting as a senior at John Carroll High School...named the team's offensive player of the year while gathering first team All-Area honors from the **Palm Beach Post**, **Stuart/Port St. Lucie News** and **Fort Pierce Tribune**...also named to the Cobra Classic All-Tournament Team and was named Athlete-of-the-Week by both the **Fort Pierce News** and the **Fort Pierce Tribune**...led John Carroll High School to a 29-4 record and district championship in 1999...high school teammate of Florida State's Matt Lynch...hit .489 and led the area in hitting as a junior...was named to the 2A All-State second team as a junior.

PERSONAL: Majoring in psychology...nicknamed "Slev"...pronounced SLEHV-ihn...born David Michael Slevin on May 23, 1981.

Slevin Career Stats

Year	AVG	G-GS	AB	R	н	2B	3B	HR	RBI	ΤВ	вв	HBP	SF	OB%	SB
2002	.284	60-56	204	46	58	8	2	0	22	70	15	6	3	.346	7-11





33 Brock Thornburg

RHP • R-R • 6-2 • 175 • Fr. • HS Hickory, NC • Saint Stephens HS



LEGGETT COMMENTS: "Brock is a freshman right-handed pitcher who we think has a great deal of potential. He has a very strong arm, strong will, and competitive spirit. He works hard, and is tough and

hard-nosed. He's very aggressive on the mound as well. We think there are going to be a lot of good things ahead for Brock."

BEFORE CLEMSON: Selected to the North Carolina/South Carolina All-Star game...named to the North Carolina state games as a sophomore, junior, and senior...all-conference, all-state, and conference player-of-the-year as a junior and senior at Saint Stephens High...played at the same high school as former Tiger first baseman Jason Harris (1998-99)...member of the conference champions as a junior and senior...lettered three times in baseball, three times in basketball, and twice in football...coached by Darrel Reese at Saint Stephens High.

PERSONAL: Major is undeclared...born Brock Alan Thornburg on May 29, 1984 in Hickory, NC.



Russell Triplett

INF • R-R • 5-11 • 175 • *Jr. • 2VL West Columbia, SC • Brookland-Cayce HS

Utility infielder who has filled in nicely at every infield position except first base...a career .298 hitter in 225 at-bats and 97 games...has started 53 games and has a career .948 fielding percentage...a 2003


team captain.

LEGGETT COMMENTS: "Russell is probably one of our more versatile athletes. He can play shortstop, second, or third. He is fighting for the starting shortstop position. He is one of our captains and good leaders on our baseball team. We are very excited about what he brings to the table. He was an allconference utility player last year. That certainly is one of his strengths in the fact that he can flip over and play any of the positions in the infield. He swung the bat for us well this fall. He is one of those guys that is very competitive and loyal to Clemson. He is working as hard as he can to win every time he steps onto the baseball field here and has a great deal of respect for his teammates."

2002: Hit .301 in 58 games and 37 starts...Second-Team All-ACC pick as the utility player...very valuable in that he started at third base (six starts), second base (14 starts), and shortstop (four starts)...had 14 multi-hit games, sixthbest on the team...Clemson was 12-0 when he started and batted eighth in the lineup...hit at least .400 in first, second, eighth, and ninth innings...had a .412 on-base percentage...the Tiger leadoff batter in the order five times...hit .354 against lefties...hit .333 with runners on base...hit .337 in 38 home games...hit .350 in 21 games off the bench...was 4-for-5 with four sacrifice bunts when bunting...had a hit and an RBI as a starter against Purdue on Mar. 10...went 2for-2 with two runs scored and two RBIs off the bench against Georgia Southern on Mar. 12...had two hits, including a double, scored two runs, and had two RBIs against Maryland on Mar. 30...went 2-for-3 with two RBIs against N.C. State on Apr. 7...was a late-starter at shortstop for an injured Khalil Greene against Georgia on Apr. 10; he went 3-for-4 with a run scored and RBI against the Bulldogs...went 2-for-5 at Duke on Apr. 20...went 2-for-5 with three RBIs and a triple against Furman on Apr. 23...went 2-for-4 with a run scored against #3 Wake Forest on Apr. 28...went 2-for-4 with a double and two runs scored at #9 Georgia Tech on May 4...had two hits in three at-bats and made a spectacular stop on a ball hit down the third-base line before he threw out the hitter at first at #9 Georgia Tech on May 6 ... went 2-for-5 with two runs scored and an RBI as the leadoff hitter against Wofford on May 8...went 2-for-3 with two walks batting leadoff against Elon on May 9...went 0-for-0 with three runs scored, three walks, and a hit-by-pitch at Virginia on May 11...hit two doubles at Virginia on May 12...had two hits against #1 Florida State in the ACC Tournament on May 23...had two hits against N.C. State in the ACC Tournament on May 24.

2001: Played in 37 games, starting 16...started eight games at designated hitter...hit a two-run single in his only at bat against Ohio...went 3-for-5 with

Tiger Bios



three runs scored in a win against Old Dominion...batted 4for-5 with an RBI and two runs scored in a 13-0 win over New York Tech...started for an injured Jeff Baker and went 3-for-4 with a key RBI in a 5-1 win over Georgia Tech...went 1-for-3 with a run scored in a 24-4 win over Seton Hall in the Clemson Regional...made the honor roll for the spring semester.

2000: Redshirted.

BEFORE CLEMSON: Batted .543 with 53 runs

scored, 13 doubles, three triples, eight homers, 42 RBIs, and 16 stolen bases in just 94 at bats as a junior at Brookland-Cayce High School...Region Player-ofthe-Year as a junior...was also the AAA State Player-of-the-Year by both the **High School Sports Report** and the Coaches Association as a junior, leading his team to the AAA State Championship and region title...was also All-State, All-Region, and All-Area as a junior...was an All-Region selection as a sophomore...helped his team to the region titles in his freshman and sophomore seasons...lettered four times in baseball and three times in football...was an outstanding quarterback; he played in the South Carolina North-South All-Star game in his senior year...coached by Charlie Assey at Brookland-Cayce High.

PERSONAL: Majoring in special education...nicknamed "Trip"...born Calvin Russell Triplett III on January 18, 1981 in Aiken, SC.

Triplett Career Stats

Year	AVG	G-GS	AB	R	н	2B	3B	HR	RBI	ΤВ	BB	HBP	SF	OB%	SB
2001	.291	39-16	79	15	23	6	0	0	7	29	7	0	0	.349	0-0
2002	.301	58-37	146	30	44	6	1	0	18	52	21	8	2	.412	3-8
Total	.298	97-53	225	45	67	12	1	0	25	81	28	8	2	.392	3-8



 7
 Aaron Trolia

 RHP • R-R • 6-3 • 210 • Jr. • JC

 Tacoma, WA • Edmonds CC

LEGGETT COMMENTS: "Aaron is an exciting incoming junior college right-handed pitcher from Edmonds Community College in Seattle, WA. He has a very strong arm with a very good feel of his changeup

and his slider. We think he is going to get some valuable innings for us this year. He brings to the table an excellent arm, control, and some experience. We are very excited about what the future holds for him."

BEFORE CLEMSON: Drated in the 31st round by the Reds in 2001...NWAAC All-Tournament team member in 2002 at Edmonds CC...missed the 2001 season due to injury...pitched 8.0 innings, allowing only one hit and one earned run while striking out 11 in the College Semi-Pro World Series in 2001...pitched a complete game two-hitter while striking out 11 against Team Japan in 2000...tied the Curtis High School single-game strikeout record twice, with 14 strikeouts, as a senior...First-Team All-League pick as a senior...team MVP as a junior...lettered three times in baseball and three times in football..all-league quarterback at Curtis High...led football team to an 8-1 league record...coached by Donnie Marbut at Edmonds CC and Joe Stortini at Curtis High.

PERSONAL: Pronounced TROH-lee-uh...National Honor Society member at Curtis High...his cousin, Kevin Miller, played baseball at Washington (1995-97) and was a third-round draft pick of the Athletics in 1997...majoring in economics...born Aaron Michael Trolia on May 10, 1981 in Seattle, WA.



20 Roberto Valiente

OF • R-R • 5-10 • 170 • So. • 1VL Tampa, FL • Tampa Catholic HS


Talented outfielder who has shown flashes of power with his free-swinging style...has good speed as well.

LEGGETT COMMENTS: "Roberto is an excel-

lent athlete. He has great baserunning skills. He has a chance to be excellent in the outfield with just a little more work there. He was one of our hottest hitters in the fall and had an excellent spring for us last year as a freshman. He has a chance to be an excellent baseball player. He will see a lot of action out in left field for us this year. We need to have a great year out of Roberto Valiente if we expect to have a very successful season."

2002: Hit .323 with a homer and 19 RBIs in 44 games (30 starts, 26 in left field and four in right field)...had seven doubles and two triples as well...the leadoff batter in the order 13 times...hit .347 against lefties and .429 with runners on base...had a .412 batting average with runners in scoring position and hit .463 with two outs...hit .536 with runners on base and two outs...hit .538 with runners in scoring position and two outs...was 8-for-13 (.615) in second innings and 8-for-17 (.471) in eighth innings...12 of his 19 RBIs came with two outs...hit .364 in 23 night games...hit a team-best .571 (8-for-14) in 14 games off the bench...hit .375 in nine starts against SEC teams...hit .368 in June...hit .400 in his nine games batting in the fifth spot in the lineup...hit .341 (14-for-41) in starting all 10 NCAA Tournament games...had a hit and RBI in his first career start against Purdue on Mar. 9...went 2-for-2 with two runs scored off the bench against UNC Asheville on Mar. 19...hit his first career homer against Maine on Mar. 22...had two hits, including a double, in a start against East Tennessee State on Apr. 2...had two hits, including a clutch two-out, two-run single at Georgia on Apr. 9...had a single and scored a run against #7 South Carolina on Apr. 17...hit a pinch-hit, RBI single at Duke on Apr. 19...went 2-for-4 with a double at Duke on Apr. 20...had two hits, two RBIs, and scored two runs off the bench against Furman on Apr. 23...had a run-scoring triple against #3 Wake Forest on

Apr. 27...had a runscoring single against #2 Florida State on May 19...had two hits and two RBIs against #7 Georgia Tech in the ACC Tournament on May 22, as he was playing in his hometown area...went 4-for-7 with three runs scored and two RBIs against #22 East Carolina in the Clemson Regional on June 2...went 2-for-4 with a double against #18 Arkansas in the Clemson Super Re-



gional on June 8...went 2-for-3 with a double and an RBI against #6 Georgia Tech in the College World Series on June 16...went 3-for-5 with an RBI against #3 South Carolina in the College World Series on June 19.

BEFORE CLEMSON: Batted .319 with 23 hits and 16 RBIs his junior year at Tampa Catholic High School...a member of the Hillsborough County All-Star Team in 2000...named Defensive Player-of-the-Year in 2000...lettered in base-ball three years...coached by Chuck Yingling.

PERSONAL: Nicknamed "Tico" because his father's name was also Roberto, so they added "Tico" to the end of his name ("Robertico") when he was growing up, meaning "little Roberto"...his parents are native of Cuba...Valiente means "brave" in spanish...majoring in PRTM...pronounced val-ee-EHN-tay...born Roberto Valiente on March 4, 1983.

Valiente Career Stats

 Year
 AVG
 G-GS
 AB
 R
 H
 2B
 3B
 HR
 RBI
 TB
 BB
 HBP
 SF
 OB%
 SB

 2002
 .323
 44-30
 127
 20
 41
 7
 2
 1
 19
 55
 10
 0
 0
 .372
 1-3

2003 Clemson Baseball

16 Consecutive NCAA Tournament Appearances

Tiger Bios





Adam Walker

RHP • R-R • 6-4 • 170 • *Fr. • RS Oak Ridge, TN • Oak Ridge HS

LEGGETT COMMENTS: "Adam is a very stronglooking right-handed pitcher with an outstanding arm, great mechanics, an excellent feel of a changeup and his breaking ball, and a live arm. He's a kid that we

feel is going to be an excellent contributor for us in the future. He continues to improve. He red-shirted last year as a freshman and it has come back to help him. The weight-lifting and time off did a great service for him. We think he is poised and ready to help our team win this year."

2002: Red-shirted.

BEFORE CLEMSON: Named a TSSAA Coaches' All Star and All-District in 2000...led Oak Ridge High School to a 36-22 record and second place finish in the district in 2000...All-District in 1999 when he was also the District ERA leader...lettered four years in baseball and four years in golf...coached by Tom Froning.

PERSONAL: Majoring in secondary education...born Adam Michael Walker on Sept. 29, 1982 in Omaha, NE.



19 Dan West

INF • R-R • 6-1 • 185 • Fr. • HS Myrtle Beach, SC • Myrtle Beach HS

LEGGETT COMMENTS: "Dan is a freshman infielder who can play some third, second, or first base. He has some versatility and works extremely hard. He is going to continue to improve his skills offen-

sively and on defense. If he continues to do those things, I don't see any reason why he can't help this team be successful in the future. He is a very dedicated, very disciplined, and extremely tough-minded player."

BEFORE CLEMSON: All-state and all-region pick as a junior and senior at Myrtle Beach High School..."Toast of the Coast" All-Star selection as a senior...lettered four times in baseball...coached by Scott Earley at Myrtle Beach High.

PERSONAL: Majoring in general business...born Daniel Patrick West on Dec. 29, 1983 in Myrtle Beach, SC.

2003 Travel Itinerary

ACC Tournament

Acciou	nument
Depart*:	Sunday, May 18 (10:00 AM)
Lodging Dates:	Sunday-TBA, May 18-TBA
Hotel:	AmeriSuites
Address:	. 5040 Valley View Boulevard
	Roanoke, VA 24012
Phone:	(540) 366-4700
Fax:	(540) 366-1157
Tournament Location:	Salem, VA
Game Dates:	Tuesday-Sunday, May 20-25
Return:	ТВА
^ - from Winston-Salem, NC	

Auburn

Depart:	Thursday, February 20 (4:00 PM)
Lodging Dates:	Thursday-Sunday, February 20-23
Hotel:	The Lodge & Conference Center
Address:	3700 Sunbelt Parkway
	Opelika, AL 36801
Phone:	(334) 741-9292
Fax:	(334) 741-9733
School Location:	Auburn, AL
Game Dates:	Friday, February 21 (4:00 PM)
	Saturday, February 22 (3:00 PM)
	Sunday, February 23 (2:30 PM)
Return:	Sunday, February 23 (11:30 PM)

College of Charleston

Depart*:	Sunday, March 16 (6:00 PM)
Lodging Dates:	Sunday-Tuesday, March 16-18
Hotel:	Hampton Inn
Address:	7424 Northside Drive
	North Charleston, SC 29420
Phone:	(843) 820-2030
Fax:	(843) 820-2010
School Location:	Charleston, SC
Game Date:	Tuesday, March 18 (6:00 PM)
Return:	. Wednesday, March 19 (3:00 AM)
* - from Statesboro, GA	

Florida State

Depart:	Thursday, April 10 (2:00 PM)
Lodging Dates:	Thursday-Sunday, April 10-13
Hotel:	Cabot Lodge
Address:	2735N Monroe Street
	Tallahassee, FL 32303
Phone:	(850) 386-8880
Fax:	(850) 386-4254
School Location:	Tallahassee, FL

 Game Dates:
 Friday, April 11 (7:00 PM)

 Saturday, April 12 (7:00 PM)
 Sunday, April 12 (7:00 PM)

 Sunday, April 13 (1:00 PM)
 Monday, April 13 (1:00 AM)

Furman

Depart:	Tuesday, April 8 (3:30 PM)
School Location:	Greenville, SC
Game Date:	Tuesday, April 8 (7:00 PM)
Return:	. Tuesday, April 8 (11:30 PM)

Georgia

Depart:	Tuesday, April 22 (2:30 PM)
School Location:	Athens, GA
Game Date:	Tuesday, April 22 (7:00 PM)
Return:	Wednesday, April 23 (12:00 AM)

Georgia Southern

Depart:	Thursday, March 13 (4:00 PM)
Lodging Dates:	Thursday-Sunday, March 13-16
Hotel:	Hampton Inn
Address:	616 Fair Road
	Statesboro, GA 30460
Phone:	(912) 681-7700
Fax:	(912) 681-9677
School Location:	Statesboro, GA
Game Dates:	Friday, March 14 (7:00 PM)
	Saturday, March 15 (4:00 PM)
	Sunday, March 16 (1:30 PM)
Note: Team will travel conclusion of the game	directly to Charleston, SC after the on March 16.

Marvland

IVIG	i yidilu
Depart:	Thursday, April 17 (12:00 PM)
Lodging Dates:	Thursday-Sunday, April 17-20
Hotel:	Courtyard by Marriott
Address:	6301 Golden Triangle Drive
	Greenbelt, MD 20770
Phone:	
Fax:	(301) 441-4978
School Location:	College Park, MD
Game Dates:	Friday, April 18 (7:00 PM)
	Saturday, April 19 (1:00 PM)
	Sunday, April 20 (1:00 PM)
Return:	Monday, April 21 (2:00 AM)

	N.C. State
Depart:	
Lodging Dates:	Thursday-Sunday, March 27-30
Hotel:	Clarion
Address:	4601 Creedmoor Road
	Raleigh, NC 27612
Phone:	(919) 787-7111
Fax:	(919) 783-0024
School Location:	Raleigh, NC
Game Dates:	Friday, March 28 (7:00 PM)
	Sunday, March 30 (1:30 PM)
Return:	Sunday, March 30 (11:30 PM)

South Carolina (1st trip)

Depart:	Sunday, March 2 (8:00 AM)
School Location:	Columbia, SC
Game Date:	Sunday, March 2 (1:30 PM)
Return:	Sunday, March 2 (7:30 PM)

South Carolina (2nd trip)

Depart:	Wednesday, April 2 (1:30 PM)
School Location:	Columbia, SC
Game Date:	Wednesday, April 2 (1:30 PM)
Return:	Thursday, April 3 (12:30 AM)

Wake Forest

Depart:	Wednesday, May 14 (12:00 PM)	
Lodging Dates:	. Wednesday-Sunday, May 14-18	
Hotel:	Holiday Inn Select	
Address:	5790 University Parkway	
	Winston-Salem, NC 27105	
Phone:	(336) 767-9596	
Fax:	(336) 744-8888	
School Location:	Winston-Salem, NC	
Game Dates:	Thursday, May 15 (2:30 PM)	
	Friday, May 16 (1:30 PM)	
	Saturday, May 17 (1:00 PM)	
Note: Team will travel directly to Salem, VA on May 18 at		
10:00 AM.		


Western Carolina

Depart:	Tuesday, March 25 (3:30 PM)
School Location:	Cullowhee, NC
Game Date:	Tuesday, March 25 (7:00 PM)
Return:	. Wednesday, March 26 (12:00 AM)

Note: All times Eastern; all trips via chartered bus.

17 Consecutive 40-Win Seasons

Radio/Television Roster



A REPORT

2003 Clemson Baseball

16 Consecutive NCAA Tournament Appearances 39



Auburn

February 21,22,23 at Auburn, AL

General Information

Location: Auburn, AL Enrollment: 21,775 Nickname: Tigers Colors: ... Burnt Orange & Navy Blue Conference: Southeastern First Year of Baseball: 1933



Home Field (Capacity): Hitchcock Field (4,096) Dimensions: LL-315, LC-335, C-385, RC-360, RL-315 Press Box Phone: (334) 844-4138

Coaching Information

Head Coach:	Steve Renfroe (Auburn '82)
Record at Auburn:	
Career Record:	
Assistant Coaches:	Mark Fuller (Auburn '92)
Ch	ris Finwood (Virginia Military '88)

Team Information

2002 Record (Rank):	34-26 (NR)
2002 SEC Record (Finish):	15-15 (3rd (West))
Lettermen Returning/Lost:	
Position Starters Returning/Lost:	
Pitchers Returning/Lost:	10/3
Series Record:	Auburn leads 40-37-3

SID Information

Baseball Contact:	Kirk Sampson
SID Phone:	(334) 844-9800
SID Fax:	(334) 844-9807
SID Email:	sampska@auburn.edu
Athletic Website:	www.auburntigers.com

Coastal Carolina April 15,16 at Clemson, SC

General Information

Location: Co	nway, SC
Enrollment:	5,600 ا 🛋
Nickname: Cha	anticleers
Colors: Coastal Green, Bron	nze, & Black 🥤
Conference:	Big South
First Year of Baseball:	1976

Stadium Information

Home Field (Capacity): Charles	Watson Stadium (2,000)
Dimensions:	LL-318, C-390, RL-318
Press Box Phone:	(843) 347-7453

Coaching Information

Head Coach: Gary Gilr	nore (Coastal Carolina '80)
Record at Coastal Carolina:	
Career Record:	494-269 (13 seasons)
Assistant Coaches:	Bill Jarman (Wingate '87)
Kevin Schnall (Coastal Carolina '01)	

Team Information

2002 Record (Rank):	44-19 (NR)
2002 Big South Record (Finish):	16-5 (1st)
Lettermen Returning/Lost:	
Position Starters Returning/Lost:	
Pitchers Returning/Lost:	
Series Record:	Clemson leads 29-4

SID Information

Baseball Contact:	Chris Jones
SID Phone:	(843) 349-2840
SID Fax:	(843) 349-2819
SID Email:	cjones1@coastal.edu
Athletic Website:	www.coastal.edu/athletics

20. 21	1997 - B		
Chaulasta	in Coil	14 40 00 10 10	A CONTRACT
Charlesto	N 201	Jinerr	Sec. Sugar
			and the second second

February 26 at Clemson, SC

General Information

Location:	Charleston, SC
Enrollment:	2,864
Nickname:	Buccaneers
Colors:	Blue & Gold
Conference:	Big South
First Year of Base	ball: 1967

Stadium Information

Home Field (Capacity): Buccaneer Field (500) Dimensions: LL-330, LC-380, C-400, RC-380, RL-330 Press Box Phone: (843) 863-7592

Coaching Information

Head Coach: Gary Murphy (Alma '79) Record at Charleston Southern: .. 119-194-1 (6 seasons) Career Record: 119-194-1 (6 seasons) Assistant Coaches: Dirk Thomas (West Liberty '88) Brian Richardson (Charleston Southern '02)

Team Information

2002 Record (Rank):	25-34 (NR)
2002 Big South Record (Finish):	12-9 (3rd)
Lettermen Returning/Lost:	14/7
Position Starters Returning/Lost:	
Pitchers Returning/Lost:	6/3
Series Record:	. Clemson leads 12-0

SID Information

Baseball Contact:	David Shelton
SID Phone:	(843) 863-7688
SID Fax:	(843) 863-7676
SID Email:	dshelton@csuniv.edu
Athletic Website:	<u>www.csusports.com</u>



	General morning
ocation:	Durham, NC
nrollment:	6,202
ickname:	Blue Devils
olors:	Royal Blue & White
onference:	Atlantic Coast
irst Year of B	Baseball: 1889

Stadium Information

Home Field (Capacity): Jack Coombs Field (2,000) Dimensions: LL-330, LC-375, C-400, RC-375, RL-330 Press Box Phone: (919) 684-6074

Coaching	Information

Head Coach:	Bill Hillier (Otterbein '79)	
Record at Duke:	64-108 (3 seasons)	
Career Record:	161-283 (8 seasons)	
Assistant Coaches: Bill Hillier, Jr. (UNC Asheville '97)		
1333	John Yurkow (Rowan '00)	

Team Information

2002 Record (Rank):	24-34 (NR)
2002 ACC Record (Finish):	4-20 (9th)
Lettermen Returning/Lost:	17/8
Position Starters Returning/Lost:	
Pitchers Returning/Lost:	
Series Record: Clen	nson leads 101-57-1

SID Information

Baseball Contact:	Melanie McCullough
SID Phone:	(919) 684-2668
SID Fax:	(919) 684-2489
SID Email:	melaniem@duke.edu
Athletic Website:	<u>www.goduke.com</u>

College of Charleston

March 5 at Clemson, SC • March 18 at Charleston, SC

General Information

Location:	Charleston, SC
Enrollment:	11,617
Nickname:	Cougars
Colors:	Maroon & White
Conference:	Southern
First Year of Base	eball: 1899



Stadium Information

Home Field (Capacity): Patriots Point Field (2,000) Dimensions: LL-330, LC-375, C-400, RC-375, RL-330 Press Box Phone: (843) 953-9141

Coaching Information

Head Coach:	John Pawlowski (Clemson '96)	
Record at College of Ch	arleston: 88-78-1 (3 seasons)	
Career Record:		
Assistant Coaches: Scott Foxhall (College of Charleston '02)		
Stuart Lake (Charleston Southern '94)		

Team Information

2002 Record (Rank):	36-22 (NR)
2002 SoCon Record (Finish):	19-11 (3rd)
Lettermen Returning/Lost:	20/18
Position Starters Returning/Lost:	
Pitchers Returning/Lost:	
Series Record:	Clemson leads 9-0

SID Information

Baseball Contact:	Tony Ciuffo
SID Phone:	
SID Fax:	
SID Email:	· · ·
Athletic Website:	www.cougars.cofc.edu



General Information

Location: Johnson City, TN	
Enrollment:	11,929
Nickname: B	uccaneers
Colors: Navy Blue a	& Old Gold
Conference:	Southern
First Year of Baseball:	1946

Stadium Information

Home Field (Capacity):	Cardinal Park (2,000)
Dimensions:	LL-325, C-430, RL-320
Press Box Phone:	(423) 461-4865

Coaching Information

Head Coach: Tony Skole (The Citadel '91) Record at East Tennessee State: 65-99 (3 seasons) Career Record: 160-156 (6 seasons) Assistant Coaches: .. Nate Goulet (Lincoln Memorial '97)

Team Information

2002 Record (Rank):	21-36 (NR)
2002 SoCon Record (Finish):	13-16 (T-8th)
Lettermen Returning/Lost:	13/12
Position Starters Returning/Lost:	
Pitchers Returning/Lost:	
Series Record:	Clemson leads 18-6

SID Information

Baseball Contact:	Matthew Snellings
SID Phone:	(423) 439-5263
SID Fax:	(423) 439-6138
SID Email:	snelling@etsu.edu
Athletic Website:	www.etsubucs.com









Elon

May 7 at Clemson, SC

General Information

Location:	Elon, NC	
Enrollment:	4,341	
Nickname:	Phoenix	FLON
Colors:	Maroon & Gold	******
Conference:	Big South	
First Year of Bas	eball: 1899	

Stadium Information

Home Field (Capacity): Latham Park (500) Dimensions: LL-317, LC-360, C-385, RC-370, RL-327 Press Box Phone: (336) 278-6788

Coaching Information

Head Coach:	Mike Kennedy (Elon '91)
Record at Elon:	177-148-1 (6 seasons)
Career Record:	177-148-1 (6 seasons)
Assistant Coaches: Greg	Starbuck (UNC Asheville '86)
Austin Alexand	ler (College of Charleston '97)
	Morgan Frazier (Elon '02)

Team Information

2002 Record (Rank):	
2002 Big South Record (Finish):	13-8 (2nd)
Lettermen Returning/Lost:	15/10
Position Starters Returning/Lost:	
Pitchers Returning/Lost:	4/1
Series Record:	Elon leads 2-1

SID Information

Baseball Contact:	Matt Eviston
SID Phone:	(336) 278-6711
SID Fax:	(336) 278-6768
SID Email:	meviston@elon.edu
Athletic Website:	. www.elon.edu/athletics



March 26 at Clemson, SC • April 22 at Athens, GA

General Information	
Athens, GA	
Bulldogs	
	Athens, GA 32,400

NICKName:	Bulldogs	
Colors:	Red & Black	
Conference:	Southeastern	
First Year of Ba	seball: 1886	

Stadium Information

Home Field (Capacity): Foley Field (3,291) Dimensions: LL-350, LC-375, C-410, RC-375, RL-320 Press Box Phone: (706) 542-6161

Coaching Information

Head Coach:	David Perno (Georgia '91)
Record at Georgia:	32-29 (1 season)
Career Record:	32-29 (1 season)
Assistant Coaches: Butch T	hompson (Birmingham Southern '92)
Rick Eckstein (Florida '97)	
Jas	son Eller (Georgia State '98)

Team Information

2002 Record (Rank):	32-29 (NR)
2002 SEC Record (Finish):	15-15 (T-3rd (East))
Lettermen Returning/Lost:	
Position Starters Returning/Lost:	
Pitchers Returning/Lost:	
Series Record: Geo	orgia leads 108-89-2

SID Information

Baseball Contact:	Christopher Lakos
SID Phone:	(706) 542-1621
SID Fax:	(706) 542-7993
SID Email:	clakos@sports.uga.edu
Athletic Website:	www.georgiadogs.com

Florida State

April 11,12,13 at Tallahassee, FL

General Information

Location:	. Tallahassee, FL
Enrollment:	35,462
Nickname:	Seminoles
Colors:	Garnet & Gold
Conference:	Atlantic Coast
First Year of Base	eball: 1948

Stadium Information

Home Field (Capacity): Dick Howser Stadium (6,000) Dimensions: LL-340, C-400, RL-320

Coaching Information

Head Coach:	Mike Martin (Florida State '66)
Record at Florida Sta	te: 1,239-416-3 (23 seasons)
Career Record:	
Assistant Coaches:	Jamey Shouppe (Florida State '92)
	Mike Martin, Jr. (Florida State '94)
	Link Jarrett (Florida State '94)

Team Information

2002 Record (Rank): 60	0-14 (#7 BA, #9 CB, #9 BW)
2002 ACC Record (Finish):	
Lettermen Returning/Lost:	
Position Starters Returning/	Lost: 5/4
Pitchers Returning/Lost:	4/1
Series Record:	. Florida State leads 51-40-1

SID Information

Baseball Contact:	Jeff Purinton
SID Phone:	(850) 644-1403
SID Fax:	(850) 644-3820
SID Email:	. jpurinto@mailer.fsu.edu
Athletic Website:	www.seminoles.com



General Information

Location:	. Statesboro, GA
Enrollment:	15,200
Nickname:	Eagles
Colors:	Blue & White
Conference:	Southern
First Year of Base	ball: 1933

Stadium Information

Home Field (Capacity): ... J.L. Clements Stadium (2,000) Dimensions: LL-330, LC-365, C-380, RC-365, RL-330 Press Box Phone: (912) 681-2508

Coaching Information

Head Coach: Rodney Hennon (Western Carolina '93)	
Record at Georgia Southern: 119-68 (3 seasons)	
Career Record: 200-106-1 (5 seasons)	
Assistant Coaches: Mike Tidick (Western Carolina '94)	
Sean Teague (Lousiana State '89)	
Matthew Boggs (Georgia Tech '02)	

Team Information

39-25 (NR)
18-11 (4th)
it:
1/2
. Clemson leads 45-27-1

SID Information

Baseball Contact:	Ricky Ray
	rray@gasou.edu
	www.georgiasoutherneagles.com

Furman

April 8 at Greenville, SC • May 13 at Clemson, SC

General Information

Location:	Greenville, SC
Enrollment:	2,700
Nickname:	Paladins
Colors:	. Purple & White
Conference:	Southern
First Year of Base	ball: 1891



Stadium Information

Home Field (Capacity): .. Furman Baseball Stadium (1,000) Dimensions: LL-332, LC-344, C-393, RC-371, RL-333

Coaching Information

Head Coach:	- Ron Smith (Furman '73)
Record at Furman:	206-271 (9 seasons)
Career Record:	206-271 (9 seasons)
Assistant Coaches:	Jeff Young (Morehead State '92)
	John Placko (Furman '96)

Team Information

2002 Record (Rank):	
2002 SoCon Record (Finish):	14-16 (T-6th)
Lettermen Returning/Lost:	
Position Starters Returning/Lo	st: 5/3
Pitchers Returning/Lost:	
Series Record:	. Clemson leads 130-53-4

SID Information

Baseball Contact:	Robby Campbell
SID Phone:	
SID Fax:	
SID Email:	robert.campbell@furman.edu
Athletic Website:	www.furmanpaladins.com



General Information

Location:	Atlanta, GA
Enrollment:	15,000
Nickname:	Yellow Jackets
Colors:	. Old Gold & White
Conference:	Atlantic Coast
First Year of Baseball: 1895	

Stadium Information

Home Field (Capacity): .. Russ Chandler Stadium (4,157) Dimensions: LL-328, LC-391, C-400, RC-353, RL-334 Press Box Phone: (404) 894-3167

Coaching Information

Head Coach:	Danny Hall (Miami (OH) '77)
Record at Georgia Tech:	
Career Record:	604-289 (15 seasons)
Assistant Coaches: Bobby Moranda (Eastern Kentucky '86)	
Scott Stricklin (Kent State '95)	
Jo	on Palmieri (Wake Forest '99)

Team Information

i cum morm	acion
2002 Record (Rank): 52-16	(#8 BA, #5 CB, #5 BW)
2002 ACC Record (Finish):	14-9 (5th)
Lettermen Returning/Lost:	
Position Starters Returning/Los	t: 5/4
Pitchers Returning/Lost:	11/3
Series Record:	. Clemson leads 85-83-3

SID Information

Baseball Contact:	Chris Capo
SID Phone:	(404) 894-5445
SID Fax:	. ,
SID Email:	ccapo@at.gtaa.gatech.edu
Athletic Website:	1 0 0





Maine

March 20,21,22 at Clemson, SC

General Information

Location:	Orono, ME	
Enrollment:	10,700	RE
Nickname:	Black Bears	
Colors:	Blue & White	
Conference:	America East	
First Year of Ba	seball: 1881	

Stadium Information

Home Field (Capacity): Maheny Diamond (4,000) Dimensions: LL-330, LC-375, C-400, RC-375, RL-330 Press Box Phone: (207) 581-1049

Coaching Information

Head Coach: Paul Kostacapolous (Providence '87)		
Record at Maine:	177-137 (6 seasons)	
Career Record:		
Assistant Coaches: Scott Friedholm (Providence '98)		
Mike Hubbard (Boston College '01)		
	Mike Ross	

Team Information

2002 Record (Rank):	40-17 (NR)
2002 America East Record (Finish):	16-6 (1st)
Lettermen Returning/Lost:	13/2
Position Starters Returning/Lost:	
Pitchers Returning/Lost:	6/3
Series Record: Cl	emson leads 11-0

SID Information

Baseball Contact:	Julia Eberhart
SID Phone:	(207) 581-1086
SID Fax:	(207) 581-3297
SID Email:	julia.eberhart@umit.maine.edu
Athletic Website:	www.goblackbears.com



General Information

-
iī.
ч
ii.
щ

Stadium Information

Home Field (Capacity): Doak Field (2,500) Dimensions: LL-325, LC-365, C-400, RC-380, RL-340 Press Box Phone: (919) 515-7643

Coaching Information

Head Coach: Elliott Avent (Virginia Commonwealth '83)	
Record at N.C. State:	
Career Record:	
Assistant Coaches:	Bill Kernen (Redlands '70)
Billy Jones (Oregon State '01)	
Matt Briggs (Wake Forest '99)	

Team Information

2002 Record (Rank):	33-26 (NR)
2002 ACC Record (Finish):	7-17 (7th)
Lettermen Returning/Lost:	17/11
Position Starters Returning/Lost:	8/1
Pitchers Returning/Lost:	5/5
Series Record: Clemson I	eads 87-60-1

SID Information

Baseball Contact:	Bruce Winkworth
SID Phone:	
SID Fax:	(919) 515-2898
SID Email:	bruce_winkworth@ncsu.edu
Athletic Website:	<u>www.gopack.com</u>

Maryland

April 18,19,20 at College Park, MD

General Information

Location:	College Park, MD
Enrollment:	34,160
Nickname:	Terrapins
Colors: Red, W	Vhite, Black, & Gold
Conference:	Atlantic Coast
First Year of Bas	seball: 1893



Stadium Information

Home Field (Capacity):	Shipley Field (2,500)
Dimensions:	LL-320, C-380, RL-325
Press Box Phone:	(301) 314-0379

Coaching Information

Head Coach:	Terry Rupp (Tampa '88)
Record at Maryland:	51-60 (2 seasons)
Career Record:	
Assistant Coaches: Greg	g Kilby (Southern Wesleyan '91)
13 3 4 1	Ben Bachmann (Lewis '97)
	J.C. Nolan (Tampa '00)

Team Information

2002 Record (Rank):	34-23 (NR)
2002 ACC Record (Finish):	6-18 (8th)
Lettermen Returning/Lost:	23/5
Position Starters Returning/Lost:	
Pitchers Returning/Lost:	12/1
Series Record:	Clemson leads 96-33

SID Information

Baseball Contact:	Dave Fratto
SID Phone:	(301) 314-8052
SID Fax:	(301) 314-9094
SID Email:	fratto@wam.umd.edu
Athletic Website:	<u>www.umterps.com</u>



General Information

General miorma
Norfolk, VA
19,500
Monarchs
Blue & Silver
Colonial Athletic
Baseball: 1930



Home Field (Capacity): ... Bud Metheny Complex (2,500) Dimensions: LL-320, LC-375, C-395, RC-375, RL-320 Press Box Phone: (757) 683-5036

Coaching Information

Head Coach:	Tony Guzzo (East Carolina '71)
Record at Old Domini	on: 256-191 (8 seasons)
Career Record:	687-557-2 (24 seasons)
Assistant Coaches:	Shohn Doty (Arkansas Tech '91)
	Jeff Sziksai (Western Carolina '98)
	Eric Folmar (Old Dominion '99)

Team Information

2002 Record (Rank):	26-27 (NR)
2002 CAA Record (Finish):	8-12 (8th)
Lettermen Returning/Lost:	16/7
Position Starters Returning/Lost:	
Pitchers Returning/Lost:	
Series Record:	Clemson leads 27-6

SID Information

Baseball Contact:	Carol Hudson, Jr.
SID Phone:	(757) 683-3372
SID Fax:	(757) 683-3119
SID Email:	chudson@odu.edu
Athletic Website:	<u>www.odusports.com</u>

North Carolina May 10,11,12 at Clemson, SC

General Information

Location: Chapel Hill, NC Enrollment: 15,844 Nickname: Tar Heels Colors: Carolina Blue & White Conference: Atlantic Coast First Year of Baseball: 1867



Stadium Information

Home Field (Capacity): .. Cary C. Boshamer Stadium (2,500) Dimensions: LL-335, LC-370, C-400, RC-362, RL-335 Press Box Phone: (919) 962-3509

Coaching Information

Head Coach:	Mike Fox (North Carolina '78)
Record at North Carolina:	161-82 (4 seasons)
Career Record:	
Assistant Coaches: Roger Williams (North Carolina '85)	
Chad Holbrook (North Carolina '93)	
	Ned French (Stetson '00)

Team Information

icum morm	ution
2002 Record (Rank): 43-21 (#1	7 BA, #19 CB, #21 BW)
2002 ACC Record (Finish):	17-7 (3rd)
Lettermen Returning/Lost:	
Position Starters Returning/Los	t: 5/4
Pitchers Returning/Lost:	
Series Record:	. Clemson leads 86-65-1

SID Information

David Tinson
(919) 962-0084
(919) 843-2309
son@uncaa.unc.edu
ww.tarheelblue.com



	General Informat	ion
Location:	Columbia, SC	
Enrollment:	23,000	
Nickname:	Gamecocks	
Colors:	Garnet & Black	
Conference: .	Southeastern	

First Year of Baseball: 1892



Stadium Information

Home Field (Capacity): Sarge Frye Field (6,000) Dimensions: LL-330, LC-360, C-390, RC-360, RL-320

Coaching Information

Head Coach:	Ray Tanner (N.C. State '80)	
Record at South Carolina:	274-113 (6 seasons)	
Career Record:	669-286-3 (15 seasons)	
Assistant Coaches: Jerry Meyers (lowa State '87)		
	Jim Toman (N.C. State '85)	
Monte I	Lee (College of Charleston '99)	

Team Information

2002 Record (Rank): 57	-18 (#2 BA , #2 CB , #2 BW)
2002 SEC Record (Finish):	21-8 (1st (East))
Lettermen Returning/Lost:	
Position Starters Returning/L	.ost: 4/5
Pitchers Returning/Lost:	
Series Record:	Clemson leads 152-105-2

SID Information

Baseball Contact:	Andrew Kitick
SID Phone:	(803) 777-5257
SID Fax:	(803) 777-2967
SID Email:	. kitick@gwm.sc.edu
Athletic Website:	www.uscsports.com



and the second	rennessee rech	Ì
	March 11,12 at Clemson, SC	
	General Information	
ocation	: Cookeville. TN	

Tonnorson Toch

	viiio, 114	- F - C
Enrollment:	8,900	24655
Nickname: Golder	n Eagles	" Non "
Colors: Purple	e & Gold 🛓	- <u>100</u> -
Conference: Oh	io Valley	ΓΕϹͰ
First Year of Baseball:	1948	

Stadium Information

Home Field (Capacity):	Averitt Express Baseball Complex (1,000)
Dimensions:	LL-340, C-400, RL-340
Press Box Phone:	(931) 979-0148

Coaching Information

Head Coach:	. Aaron Carroll (Chowan '94)
Record at Tennessee Tech:	62-57 (2 seasons)
Career Record:	62-57 (2 seasons)
Assistant Coaches: Ryan	Edwards (Southwest Baptist '99)
Tommy	Jackson (North Alabama '94)

Team Information

2002 Record (Rank):	29-27 (NR)
2002 OVC Record (Finish):	9-11 (5th)
Lettermen Returning/Lost:	12/3
Position Starters Returning/Lost:	5/3
Pitchers Returning/Lost:	5/4
Series Record:	First Meeting

SID Information

Baseball Contact:	Scott Wilson
SID Phone:	(931) 372-3293
SID Fax:	(931) 372-6139
SID Email:	swilson@tntech.edu
Athletic Website:	www.tntech.edu/athletics



General Information

. Cullowhee, NC	
	Carbon and
Catamounts	100
Purple & Gold	1 24 (33
Southern	where a
ball: 1929	
	7,034 Catamounts Purple & Gold Southern

Stadium Information

Home Field (Capacity): Childress Field (1,500) Dimensions: LL-325, LC-375, C-390, RC-375, RL-325

Coaching Information

Head Coach: Todd Raleigh (Western Carolina '	91)	
Record at Western Carolina: 78-87 (3 seaso	ns)	
Career Record: 78-87 (3 seaso	ns)	
Assistant Coaches: Chris Roberts (Florida State '92)		
Bergin Tatham (Western Carolina '76)		
Paul Menh	art	

Team Information

2002 Record (Rank):	33-23 (NR)
2002 SoCon Record (Finish):	20-10 (2nd)
Lettermen Returning/Lost:	17/8
Position Starters Returning/Lost:	
Pitchers Returning/Lost:	
Series Record:	. Clemson leads 43-8

SID Information

Baseball Contact:	Mike Cawood	
SID Phone:	(828) 227-2339	
SID Fax:	(828) 227-7688	
SID Email:	cawood@email.wcu.edu	
Athletic Website:	www.catamountsports.com	

1.100	1000		• 33	
Vi	ra	in	ia	
	• 9		ILU.	

April 4,5,6 at Clemson, SC

General Information

Location:	Charlottesville, VA
Enrollment:	18,848
Nickname:	Cavaliers
Colors: Na	avy Blue & Orange
Conference:	Atlantic Coast
First Year of Bas	seball: 1889

Stadium Information

Home Field (Capacity): UVA Baseball Stadium (2,000) Dimensions: LL-352, LC-377, C-408, RC-377, RL-352 Press Box Phone: (434) 295-9262

Coaching Information

Head Coach:	. Dennis Womack (Auburn '69)
Record at Virginia:	565-580-7 (22 seasons)
Career Record:	565-580-7 (22 seasons)
Assistant Coaches:	Steve Heon (Virginia '82)
	Chip Schaffner
	Neil Schaffner (Union '94)

Team Information

2002 Record (Rank):	25-32 (NR)
2002 ACC Record (Finish):	8-16 (6th)
Lettermen Returning/Lost:	
Position Starters Returning/Lost:	
Pitchers Returning/Lost:	
Series Record:	Clemson leads 96-26

SID Information

Baseball Contact:	Adam Jones
SID Phone:	(434) 982-5131
SID Fax:	(434) 982-5525
SID Email:	acj4b@virginia.edu
Athletic Website:	www.virginiasports.com



į
ľ
ļ

Stadium Information

Home Field (Capacity): The Winthrop Ballpark (2,000) Dimensions: LL-325, LC-370, C-390, RC-370, RL-325

Coaching Information

Head Coach:	Joe Hudak (Malone '72)
Record at Winthrop:	379-266-5 (11 seasons)
Career Record:	582-403-5 (19 seasons)
Assistant Coaches:	Jeremy Keller (Winthrop '96)
Scott Forbes	(North Carolina Wesleyan '98)
	Chris Cook (Rockford '98)

Team Information

2002 Record (Rank):	29-30 (NR)	
2002 Big South Record (Finish):	8-13 (6th)	
Lettermen Returning/Lost:	14/10	
Position Starters Returning/Lost:		
Pitchers Returning/Lost:		
Series Record:	Clemson leads 14-2	

SID Information

Baseball Contact:	John Verser
SID Phone:	
SID Fax:	
SID Email:	verserj@winthrop.edu
Athletic Website:	www.winthropeagles.com

Wake Forest

May 15,16,17 at Winston-Salem, NC

General Information

Location:	Winston-Salem, NC
Enrollment:	4,080
Nickname:	Demon Deacons
Colors:	Old Gold & Black
Conference: .	Atlantic Coast
First Year of I	Baseball: 1891



Stadium Information

Home Field (Capacity): Hooks Stadium (2,500) Dimensions: LL-340, LC-375, C-400, RC-370, RL-315 Press Box Phone: (336) 759-9711

Coaching Information

Head Coach:	. George Greer (Connecticut '68)
Record at Wake Forest:	562-325-4 (15 seasons)
Career Record:	667-447-8 (21 seasons)
Assistant Coaches:	Jamie Mabe (Mount Olive '94)
Mi	chael Holmes (Wake Forest '97)
	Scott Daeley (Wake Forest '94)

Team Information

2002 Record (Rank): 47-13-1 (#	#12 BA, #14 CB, #13 BW)
2002 ACC Record (Finish):	17-6 (2nd)
Lettermen Returning/Lost:	
Position Starters Returning/Los	st: 9/0
Pitchers Returning/Lost:	
Series Record:	Clemson leads 99-43-1

SID Information

40
40
du
om

2003 ACC Tournament

May 20-25 at Salem, VA

Tuesday, May 20	
0	

Game 1	#8 Seed vs. #9 Seed	7:30 P
Game 1	#8 Seed vs. #9 Seed	7:30

Wednesday, May 21

PM

Game 2	#4 Seed vs. #5 Seed	10:00 AM
Game 3	#1 Seed vs. Game 1 Winner	1:30 PM
Game 4	#2 Seed vs. #7 Seed	5:00 PM
Game 5	#3 Seed vs. #6 Seed	8:30 PM

Thursday, May 22

Game 6	Game 2 Loser vs. Game 3 Loser	10:00 AM
Game 7	Game 4 Loser vs. Game 5 Loser	1:30 PM
Game 8	Game 2 Winner vs. Game 3 Winner	5:00 PM
Game 9	Game 4 Winner vs. Game 5 Winner	8:30 PM

Friday, May 23

Game 10	Game 8 Loser vs. Game 7 Winner	12:00 PM
Game 11	Game 9 Loser vs. Game 6 Winner	3:30 PM
Game 12	Game 8 Winner vs. Game 9 Winner	7:30 PM

Saturday, May 24

Game 13	Game 12 Winner vs. Game 10/11 Winner	12:00 PM
Game 14	Game 12 Loser vs. Game 10/11 Winner	3:30 PM
Game 15	Game 13 Winner vs. Game 14 Winner	8:00 PM

Sunday, May 25

If the winner of Game 12 loses in Game 13, that team will receive a bye to Game 16 and play the winner of Game 15 for the title at 1:00 PM.

ACC Media Relations

P.O. Drawer ACC 4512 Weybridge Lane (27407) Greensboro, NC 27417-6724 Phone - (336) 851-6062 • Fax - (336) 854-8797



Against All Competition




Opponent Adalahi	First Game 1959	Last Game 1959	G 1	W	L 0	T 0	Win %	*CU	* Opp. 8	Michigan Michigan State	1925 1935	1929 1958	6	0 3	6 9	0 1	.000 .269	12 62	48
Adelphi Alabama	1959	1959	23	11	12	0	1.000 .478	16 129	8 134	Michigan State Middle Tennessee	2000	2000	13 2	3 2	9	0	.269	62 25	117 3
Appalachian State	1973	1997	20	18	2	0	.900	166	63	Mississippi	1968	1984	13	7	6	0	.538	62	79
Arizona Arizona State	1958 1977	1990 1977	5 1	2 0	3 1	0 0	.400 .000	27 7	23 10	Mississippi College Mississippi State	1923 1968	1923 2000	2 10	1 7	1 3	0 0	.500 .700	4 56	2 39
Arkansas	1977	2002	6	3	3	0	.500	40	34	Morehead State	1908	2000 1997	3	3	0	0	1.000	16	39
Arkansas State	1995	1995	1	1	0	0	1.000	7	2	Navy	1963	1995	2	2	0	0	1.000	25	8
Armstrong State	1989	1989	2	1	1	0	.500	7	6	Nebraska	1993	2002	2	1	1	0	.500	11	15
Auburn Augusta	1901 1984	2002 1991	80 3	37 3	40 0	3 0	.481 1.000	416 42	453 7	Nevada Nevada-Las Vegas	1997 1991	1999 2001	2 9	1 5	1 4	0 0	.500 .555	18 71	16 52
Austin Peay State	1973	1973	1	1	0	0	1.000	8	4	New Hampshire	1994	1994	1	1	0	0	1.000	4	1
Ball State	1984	1984	3	1	2	0	.333	15	11	New Orleans	1985	1989	7	3	4	0	.429	49	48
Belmont Abbey Birmingham Southern	1904 1975	1971 1975	6 1	6 0	0 1	0 0	1.000 .000	58 1	16 2	Newberry New York Tech	1900 2001	1977 2001	88 3	50 3	37 0	1 0	.574 1.000	475 51	369 3
Bradley	1950	1950	2	1	1	0	.500	10	3	North Carolina	1901	2002	152	86	65	1	.569	847	734
Brigham Young	1988	1988	1	0	1	0	.000	2	9	North Carolina State	1921	2002	148	87	60	1	.591	1,043	805
Buffalo California	1969 1980	1969 1997	3 4	3 1	0 3	0 0	1.000 .250	61 40	9 33	North Carolina-Asheville North Carolina-Charlotte	1998 1985	2002 2000	2 9	2 8	0 1	0 0	1.000 .889	37 110	11 39
California State-Fullerton		1977	1	0	1	0	.000	0	1	North Carolina-Wilmington	1976	1998	39	32	7	0	.821	315	148
California State-Northridge		1997	2	1	1	0	.500	13	25	North Georgia	1909	1925	5	3	2	0	.600	41	24
California-Los Angeles	1992 1982	1992 1990	1 5	0 3	1 2	0 0	.000. 600.	5 37	6 22	Northwestern Notre Dame	1997 1994	1997 1994	2 1	2 0	0 1	0 0	1.000 .000	22 1	9 8
Campbell Central Florida	1982	2000	2	3 1	2	0	.500	57	11	Oglethorpe	1994	1994	14	6	8	0	.000	61	0 72
Central Michigan	1973	1973	1	0	1	0	.000	4	8	Ohio	1937	2001	33	19	13	1	.593	217	176
Charleston Southern	1976	1998	12	12	0	0	1.000	113	43	Ohio State	1954	1988	14	10	4	0	.714	78	52
Charleston, College of Cincinnati	f 1899 1936	2002 1980	9 3	9 1	0 2	0 0	1.000 .333	83 19	20 21	Oklahoma Oklahoma State	1992 1991	1992 1996	1 3	0 2	1 1	0 0	.000 .667	6 16	7 10
Citadel, The	1900	2000	100	82	18	0	.820	850	413	Old Dominion	1983	2001	33	27	6	ŏ	.818	221	95
Coastal Carolina	1986	2002	33	29	4	0	.879	321	146	Oregon State	1988	2001	5	3	2	0	.600	42	29
Colorado State Columbus	1959 1977	1959 1991	1 8	1 7	0 1	0 0	1.000 .875	7 70	1 23	Penn State Presbyterian	1959 1906	1975 1950	2 75	0 56	2 19	0 0	.000 .747	4 569	12 324
Cornell	1899	1980	6	4	2	0	.667	40	23 34	Princeton	1900	1950	1	1	0	0	1.000	13	5
Creighton	1990	1999	5	1	4	0	.200	29	35	Purdue	2002	2002	3	3	0	0	1.000	18	11
Davidson	1903	1997	36	27	9	0	.750	354	135	Rhode Island	1967	1968	5	3	2	0	.600	26	19
Delaware Duke	1999 1904	1999 2002	1 159	1 101	0 57	0 1	1.000 .638	17 1,102	3 731	Rice Richmond	1994 1915	2000 2001	4 4	2 3	2 1	0 0	.500 .750	25 33	26 21
East Carolina	1968	2002	19	13	6	0	.684	114	64	Rider	1970	1970	2	2	0	0	1.000	10	3
East Tennessee State	1969	2002	24	18	6	0	.750	190	75	Riverside Military	1909	1910	3	2	1	0	.667	11	10
Eastern Kentucky Eastern Michigan	1992 1975	1992 1976	2 2	2 0	0 2	0 0	1.000 .000	29 5	0 8	Rollins Rutgers	1950 1988	1980 1993	11 2	4 1	7 1	0 0	.364 .500	60 8	59 9
Elon	1920	2002	3	1	2	Ő	.333	26	19	Saint John's	1975	1993	5	4	1	0	.800	43	17
Erskine	1898	1985	102	72	30	0	.706	537	335	San Jose State	2000	2000	1	1	0	0	1.000	10	6
Florida Florida Atlantic	1928 1998	1983 1998	30 2	12 1	18 1	0 0	.400 .500	186 11	202 11	Seton Hall Siena	1987 1996	2001 1996	6 2	6 2	0 0	0 0	1.000 1.000	70 27	26 5
Florida International	1985	1987	4	2	2	0	.500	14	19	South Alabama	1973	2002	11	6	5	0	.545	70	55
Florida Southern	1974	1976	4	2	2	0	.500	22	13	South Carolina	1899	2002	259	152	105	2	.591	1,587	1,309
Florida State Fordham	1958 1988	2002 1988	92 1	40 1	51 0	1 0	.440 1.000	511 3	559 2	South Carolina-Aiken South Florida	1984 1996	1985 1998	2 4	2 2	0 2	0 0	1.000 .500	26 15	6 15
Francis Marion	1976	1986	10	9	1	0	.900	95	37	Southern California	1990	1998	2	0	2	0	.000	5	9
Fresno State	1988	1994	6	2	4	0	.333	44	51	Southwest Missouri State	1993	1998	5	4	1	0	.800	33	46
Furman Gardner-Webb	1896 1975	2002 1975	187 1	130 1	53 0	4 0	.706 1.000	1,479 9	863 6	Southwest Texas State Springfield	1997 1967	1997 1968	1 3	0 3	1 0	0 0	.000. 1.000	7 22	12 6
George Mason	1995	1999	6	6	0	0	1.000	86	11	Stanford	1995	2000	2	0	2	0	.000	7	18
George Washington	1958	1988	4	3	1	0	.750	17	13	Stetson	1976	1998	7	6	1	0	.857	71	30
Georgia Georgia Southern	1900 1959	2002 2002	199 73	89 45	108 27	2 1	.452 .623	1,163 554	2,063 379	Tampa Temple	1992 1977	1992 1977	3 1	3 1	0 0	0 0	1.000 1.000	34 13	6 4
Georgia Tech	1902	2002	171	85	83	3	.506	1,090	1,017	Tennessee	1925	1997	34	23	11	0	.676	237	158
Gordon Military	1909	1909	1	0	1	0	.000	3	5	Texas A&M	1999	1999	3	1	2	0	.333	17	28
Grand Canyon Guilford	1994 1918	1994 1918	2 2	2 0	0 2	0 0	1.000 .000	12 3	1 7	Texas Tech Texas-Arlington	1993 1990	1993 1995	1 2	1 2	0 0	0 0	1.000 1.000	5 26	0 5
Hawaii	1994	1994	1	1	0	0	1.000	7	3	Toledo	1976	1977	8	5	3	0	.625	48	25
Hawaii-Hilo	1994	1994	3	3	0	0	1.000	32	9	Troy State	1982	1982	2	1	1	0	.500	7	5
High Point Hobart	1976 1902	1979 1902	7 1	7 1	0 0	0 0	1.000 1.000	41 10	8 2	Valdosta State Vanderbilt	1978 1984	1987 1986	17 3	13 2	4 1	0 0	.765 .667	100 26	60 13
Holy Cross	1958	1958	1	0	1	0	.000	4	17	Vermont	1970	1970	1	1	0	0	1.000	14	2
Howard	1978	1982	10	10	0	0	1.000	102	28	Villanova	1991	1991	1	1	0	0	1.000	8	3
Illinois Jacksonville	1986 1969	2000 1995	3 5	3 3	0 2	0 0	1.000 .600	24 32	10 29	Virginia Virginia Military	1955 1916	2002 1916	122 1	96 1	26 0	0 0	.787 1.000	961 2	492 0
James Madison	1909	2000	15	13	2	0	.800	129	29 62	Virginia Tech	1910	1916	39	19	18	2	.513	201	197
Kansas	1993	1993	1	0	1	0	.000	1	9	Wake Forest	1901	2002	143	99	43	1	.696	977	722
Kansas State	1993	1999	4	3	1	0	.750	31	17	Washington	1994	1999	3	2	1	0	.667	17	16
Kent State Kentucky	1969 1950	1969 1997	3 9	1 6	1 3	1 0	.500 .667	29 50	16 35	Washington & Lee Washington State	1948 1988	1954 1988	3 1	2 0	1 1	0 0	.667 .000	42 5	10 6
Lewis	1977	1978	6	6	0	0	1.000	31	12	West Virginia	1951	1996	9	9	0	0	1.000	80	18
Lewis-Clark State	1994	1994	1	0	1	0	.000	2	9	West Virginia Weslyan	1916	1917	3	1	2	0	.333	12	17
Liberty Long Beach State	1988 1988	2000 1991	5 2	2 1	3 1	0 0	.400 .500	39 21	38 19	Western Carolina Western Michigan	1974 1958	2002 1973	51 3	43 1	8 2	0 0	.843 .333	457 15	240 21
Louisiana-Lafayette	1993	2000	3	1	2	0	.333	29	23	Wichita State	1981	1973	1	0	1	0	.000	2	7
Louisville	1970	1972	6	6	0	0	1.000	55	5	William & Mary	2000	2001	2	2	0	0	1.000	14	7
Maine Marshall	1991 1975	2002 1990	11 17	11 15	0 2	0 0	1.000 .882	115 177	33 53	Wingate Winthrop	1983 1981	1983 2002	1 16	1 14	0 2	0 0	1.000 .875	11 139	7 64
Maryland	1923	2002	129	96	33	0	.002 .744	940	530	Wofford	1898	2002	92	68	23	1	.745	645	363
Massachusetts	1959	1969	6	5	1	0	.833	49	28	Yale	1947	1992	5	4	1	0	.800	32	19
Mercer Miami (FL)	1901 1977	1978 2001	29 35	15 13	13 21	1 1	.534 .382	144 193	115 245	Totals			3,428	2,188	1,211	29	.643	23,566	17,217
Miami (OH)	1965	1965	33	3	0	0	1.000	38	245	* - runs; Note: Bold dene	otes 2003	3 opponen	nt.						
										I									

I



2002 in Review



16 Consecutive NCAA Tournament Appearances



en



The 2002 Tigers Set Many Team Records

Clemson went 2-2 in the 2002 College World Series and finished tied for third in the tournament, tying for its highest finish in school history. The 1996 team also went 2-2 and finished tied for third. It was only the second time in 10 College World Series appearances that Clemson had won two games. Clemson defeated Nebraska and Georgia Tech before falling to South Carolina twice.

The Tigers also finished third in all three polls, finishing higher than they had ever finished before. The previous highest final ranking came in 1996, when **Collegiate Baseball** and **Sports**

Weekly ranked the Tigers fourth in the final polls. The 1991 and 1994 teams also received a final #4 ranking by **Baseball America**. Clemson was the #1 ranked team by the RPI most of the season and in the final ranking as well.

Clemson's 54 wins tied for thirdmost in school history, surpassed only by the 1991 team (60) and 1994 team

(57). The 1987, 1988, and 1995 teams also finished with 54 wins.

Tigers Reached 50–Win Mark for 10th Time

The Tigers won 50 or more games for the 10th times in history and fifth time under Head Coach Jack Leggett. His winningest team was the 1994 team that won 57 contests. That team benefited by a 66-game regular season schedule, as they played nine extra games in Hawaii. Each of Leggett's last three College World Series teams have won at least 50 games and finished in the top 10 of all three polls.

	Clemson's 50–Win Seasons								
Year	Record	Pct.	NCAA	BA-CB-SW					
1987	54-14-1	.790	3-2	10-10-NP					
1988	54-14	.794	2-2	15-21-NP					
1989	50-20	.714	3-2	14-14-NP					
1991	60-10	.857	4-2	4-8-NP					
1992	50-14	.781	1-2	7-10-NP					
1994	57-18	.760	2-2	4-9-9					
1995	54-14	.794	4-2	8-8-8					
1996	51-17	.750	6-2	5-4-4					
2000	51-18	.739	6-2	7-6-5					
2002	54-17	.761	7-3	3-3-3					

Tigers Win 40 for 17th-Straight Year

ALL CANES

It appears on every baseball sheet produced by the Clemson Media Relations office, but it is still worth noting over and over. That is Clemson's 17straight 40-win seasons. Clemson reached the 40win mark in 2002 with a 9-2 win against Wofford on May 8. Clemson also reached the NCAA Tournament for the 16th consecutive season in 2002.

Clemson Had 19 Top-25 Wins

Clemson had 54 wins in 2002, and 19 of the wins came over top-25 teams. In those 19 were 10 $\,$

over top-10 teams and six over top-five clubs. The 2002 Tiger team tied for the most top-25 wins and top-10 wins in school history.

> Through nine seasons at Clemson, Jack Leggett has 111 wins over teams ranked in the top 25. He picked up his 100th win against top-25 teams at #5 South Carolina on April 24 in Clemson's 4-1

win. Only two times in his nine seasons has he had a losing record against teams in the

top 25.

Year	Overall W-L	Top 25 W-L	Top 10 W-L	Top 5 W-L
1994	57-18	19-12	10-4	7-3
1995	54-14	15-10	4-10	1-6
1996	51-17	13-10	7-3	5-2
1997	41-23	6-11	4-7	1-2
1998	43-16	8-5	4-2	0-1
1999	42-27	12-12	6-6	3-4
2000	51-18	14-13	11-10	6-7
2001	41-22	5-12	3-8	1-6
2002	54-7	19-13	10-11	6-8
Totals	434-172	111-98	59-61	30-39

No Road Woes

After five straight seasons with a losing record on opponents' home fields, Clemson had a stellar 13-4 road record in 2002. Jack Leggett's first three seasons at Clemson saw the Tigers win over 73percent of their games on opponents' home fields. In 2002, Clemson had a 13-4 away record, including a 5-3 record against top-25 teams. Clemson was 20-5 in 1994, 16-8 in 1995, and 13-5 in 1996 on opponents' home fields. The Tigers were 5-4 in

The Tigers were 5-4 in neutral-site games in 2002, which included games in the ACC Tournament in Saint Petersburg, FL and the College World Series in Omaha, NE.

Homer Record Fell

Clemson continued to launch the long ball in 2002 after a big 2001 season. In fact, Clemson's 112 homers in 2002 broke the old school record of 111, set in 1991. That helped Clemson to a .533 slugging percentage, second only behind the school record of .571, also set in 1991. Three different Tigers reached the 25-homer mark in 2002, including Khalil Greene (27), Jeff Baker (25), and Michael Johnson (25), combining for 77 as a trio. That mark is the most in a season by a Tiger trio in school history. That total alone would have been tied for seventh most in a season by a Tiger team and each of the three broke the previous school record for homers in a season (24).

Infield Among Nation's Best

It's no secret why Clemson set school records in many team categories. It was due to the veteran infield of junior Jeff Baker (3B), senior Khalil Greene (SS), junior David Slevin (2B), and junior Michael Johnson (1B). But it was difficult for any infield to stack up to Clemson's in terms of defense. Baker (.924), Greene (.961), Slevin (.968), and Johnson (.989) all had very good fielding percentages, which is why Clemson's .971 fielding percentage in 2002 broke the school record of .969 set in 2000.

Clemson Had Top Semester in Classroom

Clemson set many records on the diamond in 2002 and was ranked #1 in the nation in at least one poll for eight-straight weeks. Jack Leggett's team also did the job at a record rate in the classroom.

According to data released by the Clemson Student-Athlete Enrichment Program on May 15, 2002, the Tiger baseball team had a 2.82 team GPA for the spring, 2002 semester, and 20 players were named to the Academic Honor Roll (3.0 GPA or better). That was the best figure on record for both areas for one semester. Five of the 20 players were named to the Dean's List as well.

The list of players on the Academic Honor Roll included Jeff Baker and Khalil Greene, two of the top players in the nation. Both were in the top-five for the Golden Spikes Award in 2002. The list of players with at least a 3.0 GPA also included #1 pitcher Steve Reba, starting centerfielder Kyle Frank, starting first baseman Michael Johnson, starting designated hitter Jeff Hourigan, catcher Collin Mahoney and starting rightfielder Jarrod Schmidt.

That is correct, eight of the 10 everyday starters (including Reba as the pitcher) posted a 3.0 or better in the spring semester. It would not be too far fetched to put Russell Triplett in the lineup at second base and Zane Green in left field. If you added Paul Harrelson as the relief pitcher, you would have had a lineup of 11 players that were all student-athlete honor-roll selections.

Below was a possible lineup of student-athlete all-stars and their 2002 spring semester GPAs.

Pos.	Player	Major	GPA
SP	Steve Reba	Speech & Communications	3.00
RP	Paul Harrelson	Secondary Education	3.40
С	Collin Mahoney	General Business	3.00
1B	Michael Johnson	Industrial Education	3.50
2B	Russell Triplett	Special Education	3.25
SS	Khalil Greene	Sociology	3.30
3B	Jeff Baker	PRTM	3.33
LF	Zane Green	PRTM	3.25
CF	Kyle Frank	Computer Information Systems	3.00
RF	Jarrod Schmidt	PRTM	3.40
DH	Jeff Hourigan	Undeclared	3.00

Saves By Committee

Clemson had 26 saves in 2002, the most ever by an ACC team in a single season. No pitcher had



Clemson made its 10th trip to the College World Series and fourth in the last eight seasons in 2002. The Tigers' third-place finish tied the 1996 team for the highest finish in school history.



more than eight saves, but nine Tigers registered at least one save: while six had at least two and five had at least three. Paul Harrelson led the team with eight, while Patrick Hogan had four, and Jeff Hourigan, Thomas Boozer, and Jeff Hahn all had three apiece. Therefore every relief pitcher on the postseason roster had at least one save in 2002.

Trio Best Ever in Clemson History

Clemson had one of the most feared lineups in the country in 2002, especially in the heart of the order. Khalil Greene, Jeff Baker, and Michael Johnson, combined for 77 homers and 259 RBIs in the 71 games of 2002. Only four times previously had a single Tiger ever hit 20 or more homers in a season, and each one had more homers in 2002 than any individual Tiger had in a year entering the 2002 season. Also, no pair of Tigers had ever hit at least 20 homers in a season.

Clemson Single–Season Homer Trio Leaders										
Rk	Players	Year	HR							
1.	Greene ⁽²⁷⁾ , Baker ⁽²⁵⁾ , Johnson ⁽²⁵⁾	2002	77							
2.	Baker ⁽²³⁾ , Johnson ⁽¹⁸⁾ , Schmidt ⁽¹⁶⁾	2001	57							
3.	Macrina ⁽²⁴⁾ , Crowlev ⁽¹⁷⁾ , DeBerrv ⁽¹⁵⁾	1991	56							

Clemson Single-Season RBI Trio Leaders

Rk Players		Year	RBI
1. Greene ⁽⁹¹⁾ , Baker ⁽⁸⁷⁾ ,	Johnson ⁽⁸¹⁾	2002	259
2. Macrina ⁽⁸⁴⁾ , Crowley ⁽⁷⁷⁾), M. Spiers ⁽⁷⁵⁾	1991	236

3. Burnham⁽⁸²⁾, M. LeCroy⁽⁷⁹⁾, Bultmann⁽⁶¹⁾ 1997 222

Reba, Henrie Provided One-Two Punch

Clemson's top two starters, Steve Reba and Matt Henrie, each won at least 10 games in 2002, becoming the first Tiger pair to do so since 1996. Kris Benson (14), Billy Koch (10), and Ken Vining (10) each won double-digit wins in 1996. Reba was 13-4, while Henrie sported a 13-5 record in 2002.

Leggett Named Region Coach-of-the-Year

Head Coach Jack Leggett was named Atlantic Regional Division I Coach-of-the-Year. He led the Tigers to a third-place finish in the College World Series, tying for their highest finish in school history. His Tigers won 54 games and had multiple All-Americans. Leggett won his 800th game during the 2002 season and his 434 wins in his nine years with at Clemson is third most in the nation over that span.

KG Unanimous National Player-of-the-Year

No other player in 2002 can say what Khalil Greene can say ... "I was the National Player-of-the-Year." Every award given to the nation's best player went to Greene, including the Dick Howser Trophy, Golden Spikes Award, and Rotary Smith Award. Every college baseball publication also lauded him with player-of-the-year honors. Even Kris Benson didn't even win every award, as the 1996 Golden Spikes Award went to Travis Lee. Both Benson and Lee played in the Majors in the 2002 season.

Greene Tops NCAA Career Doubles List

Senior Khalil Greene had 134 hits in 2002 and 403 for his Clemson career. Greene moved into second place on the all-time NCAA hits' list at the ACC Tournament when he went ahead of John Fishel, who played at Cal. State-Fullerton (1982-85).

Greene finished 15 hits shy of Phil Stephenson's (Wichita State, 1979-82) national record (418). Stephenson hit his toal in 288 games,

an average of 1.45 hits per game. Greene hit his total in 272 games, an average of 1.48 hits per game.

Greene also had 95 doubles in his Clemson career, breaking the NCAA record of 94, which was held by Wichita State's Mark Standiford (1985-88).

NCAA Career Doubles Leaders

Rk Player	School, Years	GP	2B
1. Khalil Greene	Clemson, 1999-02	272	95
2. Phil Standiford	Wichita State, 1985-88	287	94
3. Phil Stephenson	Wichita State, 1979-82	288	91
4. Clav Westlake	Arizona State, 1973-76	264	88

NCAA Career Hits Leaders

Rk	Player	School, Years	GP	Hits
1.	Phil Stephenson	Wichita State, 1979-82	288	418
2.	Khalil Greene	Clemson, 1999-02	272	403
3.	Steve Stanley	Notre Dame, 1999-02	256	385
4.	John Fishel	Cal. State-Fullerton, 1982-85	295	379
5.	Jim Thomas	Wichita State, 1979-82	288	373
6.	Tim Raley	Wichita State, 1984-87	273	370
7.	Jake Weber	N.C. State, 1995-98	248	366
8.	Philip Hartig	The Citadel, 1998-01	239	360
9.	Gary Cooper	Brigham Young, 1983-86	242	359

Ironman

Khalil Greene played in every game (272) as a Tiger and started all but one of those games. That one non-start came in the third game of his freshman season against Kansas State, meaning he started 269 games in a row. His 269 consecutive starts is believed to be an NCAA record. That stat is not kept in the NCAA records manual.

The 272 games played ranks atop the Clemson career charts. The previous record was 259, set by Bert Heffernan from 1985-88 until Greene broke it against N.C. State in the ACC Tournament. His ability to avoid injury could be attributed to his dedicated weight-room habits and pre-game stretch routine.

Baker Set Tiger Career Home Run Record

Third-baseman and Golden Spikes Award Finalist Jeff Baker broke Matthew LeCroy's Tiger career home-run record with his 54th at Western Carolina on May 15, 2002. Baker's 59 career home runs came in just three seasons in the Tiger program. LeCroy set the record in just three seasons (1995-97) as well. Baker's 59 is the fourth-most in ACC history as well.

Johnson Packed Punch in Postseason

Michael Johnson was 12-for-20 (.600) with three doubles, a triple, and two homers along with nine RBIs in five ACC Tournament games in 2002.

He was 4-for-10 with a homer and five RBIs in the Clemson Regional and 5-for-14 with two homers in the Clemson Super Regional. He was also 5for-14 (.357) in the College World Series, meaning he was 26-for-58 (.448) with seven homers and 21 RBIs in 15 postseason games.

Reba Won 12 Games for Second Time

Steve Reba became only the fourth Tiger in history to win double-digit games in two different seasons. Reba was 12-3 in 2001 and 13-4 in 2002. He joined Brian Barnes, who won 14 games in 1988 and 16 games in 1989; Andy Taulbee, who won 10 games in 1993 and 12 games in 1994; and Ryan Mottl, who won 10 games in 1997 and 10 games in 2000. Reba and Barnes are the only two Tigers to ever win at least 12 games in two seasons.

Tiger Tidbits

Clemson's Record...

At home	36-9
On opponents' home field	13-4
At neutral sites	5-4
In home ACC regular-season games	7-5
In road ACC regular-season games	9-3
In non-ACC regular-season games	28-4
In the ACC Tournament	3-2
In the NCAA Tournament	7-3
After a loss	
Against top-25 teams	19-13
Against top-10 teams	10-11
In day games	31-7
In night games	23-10
Against lefty starters	14-7
Against righty starters	40-10
In one-run games	6-1
In two-run games	13-4
When leading after 7 innings	50-2
When tied after 7 innings	3-1
When trailing after 7 innings	1-14
When leading after 8 innings	51-0
When tied after 8 innings	3-1
When trailing after 8 innings	0-16
In extra innings	2-0
When scoring 5 or more runs	47-5
When allowing less than 5 runs	35-3
When out-hitting opponents	41-2
When Clemson gets 10 or more hits	41-5
When Clemson commits 0 or 1 error	36-11

Inning-By-Inning Scoring

Team	1	2	3	4	5	6	7	8	9	Ex.
Clemson	54	62	56	58	106	65	75	74	26	5
Opponents	38	29	55	26	55	45	32	44	16	0

Tiger Multiple Hit Games											
# Player	2	3	4	5+	MHG						
14 Khalil Greene	21	17	2	2	42						
31 Michael Johnson	16	12	1	-	29						
12 Kyle Frank	18	10			28						
19 Jeff Baker	18	7	1	2585-0	26						
25 Jarrod Schmidt	16	2	2	1	21						
5 Russell Triplett	13	1	() - ()	-	14						
10 David Slevin	8	4	1	-	13						
20 Roberto Valiente	9	1	1	11 A	11						
17 Jeff Hourigan	9	2	199 - 19	-	11						
13 L.J. DeMaino	6	2	-	-	8						
1 Zane Green	6	1	-	-	7						
16 Collin Mahoney	4	1	10 - 1	-	5						
9 Steve Pyzik	4		-	-	4						
11 Chad Coder	2	1	-	-	3						
30 Seth Miller	3		800 <u>-</u> 80	-	3						
6 Garrick Evans	1	1622	- 1	-	1						
Clemson	154	61	8	3	226						
Opponents	119	32	7	0	158						
Timon Mar	141-1-	DDLC									
Tiger Mu	• * * * * * * * * * * * * * * * * * * *				MDC						
# Player	2	3	4	5+	MRG						
# Player 14 Khalil Greene	2 15	3 5	4 2	5+ 4	26						
# Player 14 Khalil Greene 19 Jeff Baker	2 15 7	3 5 12	4 2 3	5+ 4 2	26 24						
# Player14 Khalil Greene19 Jeff Baker31 Michael Johnson	2 15 7 9	3 5 12 5	4 2 3 4	5+ 4 2 2	26 24 20						
 # Player 14 Khalil Greene 19 Jeff Baker 31 Michael Johnson 25 Jarrod Schmidt 	2 15 7 9 12	3 5 12 5 4	4 2 3	5+ 4 2	26 24 20 18						
# Player 14 Khalil Greene 19 Jeff Baker 31 Michael Johnson 25 Jarrod Schmidt 12 Kyle Frank	2 15 7 9 12 7	3 5 12 5 4 4	4 2 3 4	5+ 4 2 2	26 24 20 18 11						
# Player 14 Khalil Greene 19 Jeff Baker 31 Michael Johnson 25 Jarrod Schmidt 12 Kyle Frank 17 Jeff Hourigan	2 15 7 9 12 7 4	3 5 12 5 4 4 2	4 2 3 4	5+ 4 2 2	26 24 20 18 11 6						
# Player 14 Khalil Greene 19 Jeff Baker 31 Michael Johnson 25 Jarrod Schmidt 12 Kyle Frank 17 Jeff Hourigan 13 L.J. DeMaino	2 15 7 9 12 7 4 5	3 5 12 5 4 4 2 1	4 2 3 4	5+ 4 2 2	26 24 20 18 11 6 6						
# Player 14 Khalil Greene 19 Jeff Baker 31 Michael Johnson 25 Jarrod Schmidt 12 Kyle Frank 17 Jeff Hourigan 13 L.J. DeMaino 5 Russell Triplett	2 15 7 9 12 7 4 5 4	3 5 12 5 4 4 2	4 2 3 4	5+ 4 2 2	26 24 20 18 11 6 5						
# Player 14 Khalil Greene 19 Jeff Baker 31 Michael Johnson 25 Jarrod Schmidt 12 Kyle Frank 17 Jeff Hourigan 13 L.J. DeMaino 5 Russell Triplett 20 Roberto Valiente	2 15 7 9 12 7 4 5 4 5	3 5 12 5 4 4 2 1 1	4 2 3 4 1 - - -	5+ 4 2 2	26 24 20 18 11 6 5 5						
# Player 14 Khalil Greene 19 Jeff Baker 31 Michael Johnson 25 Jarrod Schmidt 12 Kyle Frank 17 Jeff Hourigan 13 L.J. DeMaino 5 Russell Triplett 20 Roberto Valiente 16 Collin Mahoney	2 15 7 9 12 7 4 5 4 5 2	3 5 12 5 4 4 2 1 1 - 2	4 2 3 4	5+ 4 2 2	26 24 20 18 11 6 6 5 5 4						
# Player 14 Khalil Greene 19 Jeff Baker 31 Michael Johnson 25 Jarrod Schmidt 12 Kyle Frank 17 Jeff Hourigan 13 L.J. DeMaino 5 Russell Triplett 20 Roberto Valiente 16 Collin Mahoney 1 Zane Green	2 15 7 9 12 7 4 5 4 5 2 3	3 5 12 5 4 4 2 1 1	4 2 3 4 1 - - - - -	5+ 4 2 2	26 24 20 18 11 6 5 5 4 4						
# Player 14 Khalil Greene 19 Jeff Baker 31 Michael Johnson 25 Jarrod Schmidt 12 Kyle Frank 17 Jeff Hourigan 13 L.J. DeMaino 5 Russell Triplett 20 Roberto Valiente 16 Collin Mahoney 1 Zane Green 10 David Slevin	2 15 7 9 12 7 4 5 4 5 2 3 2	3 5 12 5 4 2 1 - 2 1 -	4 2 3 4 1 - - -	5+ 4 2 2	26 24 20 18 11 6 5 5 4 4 4 3						
# Player 14 Khalil Greene 19 Jeff Baker 31 Michael Johnson 25 Jarrod Schmidt 12 Kyle Frank 17 Jeff Hourigan 13 L.J. DeMaino 5 Russell Triplett 20 Roberto Valiente 16 Collin Mahoney 1 Zane Green 10 David Slevin 6 Garrick Evans	2 15 7 9 12 7 4 5 4 5 2 3 2 2 2	3 5 12 5 4 2 1 1 - 2 1 - 1	4 2 3 4 1 - - - - -	5+ 4 2 2	26 24 20 18 11 6 5 5 5 4 4 3 3						
# Player 14 Khalil Greene 19 Jeff Baker 31 Michael Johnson 25 Jarrod Schmidt 12 Kyle Frank 17 Jeff Hourigan 13 L.J. DeMaino 5 Russell Triplett 20 Roberto Valiente 16 Collin Mahoney 1 Zane Green 10 David Slevin 6 Garrick Evans 11 Chad Coder	2 15 7 9 12 7 4 5 4 5 2 3 2 2 2	3 5 12 5 4 2 1 - 2 1 -	4 2 3 4 1 - - - - -	5+ 4 2 2	26 24 20 18 11 6 5 5 4 4 3 3 1						
# Player 14 Khalil Greene 19 Jeff Baker 31 Michael Johnson 25 Jarrod Schmidt 12 Kyle Frank 17 Jeff Hourigan 13 L.J. DeMaino 5 Russell Triplett 20 Roberto Valiente 16 Collin Mahoney 1 Zane Green 10 David Slevin 6 Garrick Evans 11 Chad Coder 9 Steve Pyzik	2 15 7 9 12 7 4 5 4 5 2 3 2 2 - 1	3 5 12 5 4 2 1 - 2 1 - 1 - 1 -	4 2 3 4 1 - - - 1 - 1 -	5+ 4 2 1 - - - - - - - - - - - - - - -	26 24 20 18 11 6 5 5 4 4 3 3 1 1						
# Player 14 Khalil Greene 19 Jeff Baker 31 Michael Johnson 25 Jarrod Schmidt 12 Kyle Frank 17 Jeff Hourigan 13 L.J. DeMaino 5 Russell Triplett 20 Roberto Valiente 16 Collin Mahoney 1 Zane Green 10 David Slevin 6 Garrick Evans 11 Chad Coder 9 Steve Pyzik Clemson	2 15 7 9 12 7 4 5 4 5 2 3 2 2 2 - 1 7 8	3 5 12 5 4 2 1 1 - 2 1 - 1 1 5 39	4 2 3 4 1 - - - 1 - 1 - 1 1	5+ 4 2 2 1 1 - - - - - - - 9	26 24 20 18 11 6 5 5 4 4 3 3 1 1 1 137						
# Player 14 Khalil Greene 19 Jeff Baker 31 Michael Johnson 25 Jarrod Schmidt 12 Kyle Frank 17 Jeff Hourigan 13 L.J. DeMaino 5 Russell Triplett 20 Roberto Valiente 16 Collin Mahoney 1 Zane Green 10 David Slevin 6 Garrick Evans 11 Chad Coder 9 Steve Pyzik	2 15 7 9 12 7 4 5 4 5 2 3 2 2 - 1	3 5 12 5 4 2 1 - 2 1 - 1 - 1 -	4 2 3 4 1 - - - 1 - 1 -	5+ 4 2 1 - - - - - - - - - - - - - - -	26 24 20 18 11 6 5 5 4 4 3 3 1 1						

2002 Stats



#	Player	Avg	GP-GS	AB	R	н	2B	3B	HR	RBI	тв	Slg%	BB	HP	so	GDP	OB%	SF	SH	SB-SBA
	Khalil Greene	.470	71-71	285	93	134	33	1	27	91	250	.877	46	11	22	6	.552	4	1	17-18
31	Michael Johnson	.384	71-71	263	62	101	19	1	25	81	197	.749	50	8	46	1	.492	2	2	11-14
19	Jeff Baker	.325	68-67	265	71	86	12	2	25	87	177	.668	40	11	59	4	.429	3	0	17-24
12	Kyle Frank	.324	70-70	284	65	92	18	0	4	43	122	.430	21	7	23	7	.379	5	3	7-9
25	Jarrod Schmidt	.304	65-65	250	46	76	12	1	11	54	123	.492	25	5	49	6	.376	2	1	7-7
10	David Slevin	.284	60-56	204	46	58	8	2	0	22	70	.343	15	6	34	5	.346	3	5	7-11
								C	Others											
1	Zane Green	.333	48-19	87	24	29	7	2	6	20	58	.667	19	0	20	2	.453	0	2	1-1
20	Roberto Valiente	.323	44-30	127	20	41	7	2	1	19	55	.433	10	0	22	5	.372	0	3	1-3
11	Chad Coder	.321	34-10	53	18	17	8	0	1	6	28	.528	7	1	14	0	.410	0	0	3-3
30	Seth Miller	.310	27-9	42	9	13	0	0	0	2	13	.310	4	1	7	1	.383	0	0	2-2
5	Russell Triplett	.301	58-37	146	30	44	6	1	0	18	52	.356	21	8	23	1	.412	2	4	3-8
13	L.J. DeMaino	.291	49-30	127	32	37	3	5	0	15	50	.394	14	2	20	1	.368	1	1	12-14
17	Jeff Hourigan	.275	46-39	149	20	41	9	0	6	22	68	.456	18	1	28	2	.357	0	1	0-0
16	Collin Mahoney	.266	38-26	94	18	25	6	0	6	21	49	.521	14	1	45	5	.367	0	0	0-0
6	Garrick Evans	.241	24-3	29	4	7	2	1	0	9	11	.379	3	1	16	0	.333	0	0	2-2
9	Steve Pyzik	.169	47-36	118	21	20	7	0	0	11	27	.229	13	3	10	3	.267	1	3	1-1
15	Ryan Hub	.000	10-0	8	1	0	0	0	0	1	0	.000	1	1	5	1	.200	0	0	0-0
40	Jon Smith	.000	6-0	4	1	0	0	0	0	0	0	.000	1	0	4	0	.200	0	0	0-0
	CLEMSON	.324	71-71	2535	581	821	157	18	112	522	1350	.533	322	67	447	50	.411	23	26	91-117
	OPPONENTS	.264	71-71	2468	350	652	122	8	49	310	937	.380	236	55	520	69	.340	17	28	62-85

LOB - Team (574), Opp (548). DPs turned - Team (78), Opp (64). CI - Team (1), Pyzik 1. IBB - Team (16), Johnson 8, Greene 5, Baker 2, Schmidt 1, Opp (6).

and the second second

																Орр			
#	Player	ERA	W-L	APP	GS	CG	SHO/CBO	sv	IP	н	R	*ER	BB	SO	AB	Avg	WP	HBP	BK
21	Matt Henrie	3.12	13-5	21	18	0	0/2	1	112.2	112	52	39	25	81	433	.259	8	4	2
43	Steve Reba	4.39	13-4	20	19	1	0/1	0	112.2	121	67	55	44	82	437	.277	6	15	1
								Others											
4	Chad Bendinelli	2.70	0-0	4	0	0	0/1	0	3.1	3	1	1	1	0	12	.250	0	2	0
27	Jeff Hahn	3.19	3-0	23	0	0	0/0	3	42.1	46	16	15	15	30	161	.286	6	4	2
49	Paul Harrelson	3.33	1-1	24	0	0	0/1	8	27.0	20	10	10	5	25	93	.215	2	1	0
29	Patrick Hogan	3.79	2-1	22	1	0	0/0	4	54.2	60	28	23	11	36	217	.276	4	3	0
18	B.J. LaMura	4.17	6-2	19	8	0	0/1	1	58.1	45	28	27	31	61	214	.210	7	7	0
17	Jeff Hourigan	4.25	1-2	17	2	0	0/0	3	29.2	32	16	14	9	32	120	.267	1	3	0
45	Ryan Childs	4.57	2-0	11	3	0	0/0	1	21.2	25	13	11	5	15	89	.281	5	1	1
35	Thomas Boozer	5.11	1-0	26	0	0	0/0	3	44.0	54	30	25	9	32	187	.289	5	1	1
24	Tyler Lumsden	5.28	4-1	27	7	0	0/1	2	58.0	56	38	34	39	63	223	.251	6	10	2
22	Steven Jackson	5.37	6-1	16	12	0	0/2	0	63.2	67	43	38	35	55	249	.269	14	3	2
25	Jarrod Schmidt	9.39	2-0	5	1	0	0/1	0	7.2	11	8	8	7	8	33	.333	1	1	0
	CLEMSON	4.19	54-17	71	71	1	4/4	26	635.2	652	350	296	236	520	2468	.264	65	55	11
	OPPONENTS	7.66	17-54	71	71	3	2/1	7	606.0	821	581	516	322	447	2535	.324	56	67	27

PB - Team (21), Pyzik 11, Mahoney 7, Miller 3, Opp (7). Pickoffs - Team (9), Henrie 2, Jackson 2, Reba 2, Hahn 1, Harrelson 1, LaMura 1, Opp (10). IBB - Team (6), Hogan 2, Hahn 1, Henrie 1, Reba 1, Schmidt 1, Opp (4); * - Clemson had four team unearned runs. Note: **Bold** denotes returning player.

						_	_	
#	Player	GP-GS	С	PO	Α	E	FLD%	DP
12	Kyle Frank	70-70	135	133	2	0	1.000	1
30	Seth Miller	27-9	95	92	3	0	1.000	0
22	Steven Jackson	16-12	19	3	16	0	1.000	0
1	Zane Green	48-19	10	10	0	0	1.000	0
29	Patrick Hogan	22-1	10	5	5	0	1.000	0
49	Paul Harrelson	24-0	7	1	6	0	1.000	0
40	Jon Smith	6-0	5	5	0	0	1.000	0
45	Ryan Childs	11-3	4	1	3	0	1.000	0
18	B.J. LaMura	19-8	2	1	1	0	1.000	0
4	Chad Bendinelli	4-0	2	0	2	0	1.000	0
15	Ryan Hub	10-0	1	0	1	0	1.000	0
9	Steve Pyzik	47-36	257	231	24	2	.992	0
31	Michael Johnson	71-71	741	706	27	8	.989	74
25	Jarrod Schmidt	66-66	115	107	5	3	.974	3
16	Collin Mahoney	38-26	219	195	18	6	.973	2
10	David Slevin	60-56	284	92	183	9	.968	47
20	Roberto Valiente	44-30	56	54	0	2	.964	0
11	Chad Coder	34-10	28	27	0	1	.964	0
14	Khalil Greene	71-71	359	93	252	14	.961	54
21	Matt Henrie	21-18	42	8	32	2	.952	2
13	L.J. DeMaino	49-30	35	32	1	2	.943	0
17	Jeff Hourigan	55-40	17	14	2	1	.941	0
5	Russell Triplett	58-37	131	44	79	8	.939	18
27	Jeff Hahn	23-0	14	2	11	1	.929	0
19	Jeff Baker	68-67	171	42	116	13	.924	10
43	Steve Reba	20-19	26	6	18	2	.923	3
35	Thomas Boozer	26-0	10	0	9	1	.900	0
6	Garrick Evans	24-3	12	2	6	4	.667	2
24	Tyler Lumsden	27-7	8	1	4	3	.625	0
	CLEMSON	71-71	2815	1907	826	82	.971	78
	OPPONENTS	71-71	2608	1818	705	85	.967	64



Centerfielder Kyle Frank batted .324 and did not commit an error in 135 chances in the field in 2002.

48



54–17 Overall, 16–8 ACC Regular Season, 3–2 ACC Tournament, 7–3 NCAA Tournament, 36–9 Home, 13–4 Away, 5–4 Neutral, 31–7 Day, 23–10 Night, 6–1 One–Run Games, 2–0 Extra Innings, 19–13 vs. Top–25 Teams

	2					,			•		
Date	Opponent (Rank)	W-L	Score	Site	CU Rank	CU Pitcher	Opp. Pitcher	Time	CU R-H-E	Opp. R-H-E	Attendance
2-22	Auburn (NR-NR-25)	w	7-4	н	3-4-4	•Reba (1-0)	 L. Speigner (2-1) 	2:23	7 - 13 - 2	4-9-2	3,852
2-23	Auburn (NR-NR-25)	w	8-5	н	3-4-4	•Henrie (1-0)	•Paxton (2-1)	2:35	8 - 12 - 1	5-9-1	4,733
2-24	Auburn (NR-NR-25)	w	6-5	н	3-4-4	Schmidt (1-0)	Clayton (0-1)	2:38	6-6-0	5 - 10 - 1	3,779
3-1	College of Charleston	W	14 - 6	^A	2-3-3	 Jackson (1-0) 	• Johnson (3-1)	3:05	14 - 20 - 1	6-9-3	2,473
3-2	South Carolina (5-4-4)	W	9-7	^A	2-3-3	•Reba (2-0)	• Marchbanks (3-1)	3:19	9-9-1	7 - 10 - 3	6,218
3-3	South Carolina (5-4-4)	W ⁽¹⁰⁾	11 - 10	H	2-3-3	Schmidt (2-0)	M. Campbell (0-1)	3:28	11 - 13 - 1	10 - 14 - 1	5,130
3-6	College of Charleston	w	12 - 1	н	2-3-3	• Childs (1-0)	•Wentzky (2-2)	2:52	12 - 13 - 1	1-6-2	3,225
3-8	Purdue	w	5-3	н	2-3-3	•REBA (3-0)	•Blasko (1-1)	2:22	5-10-0	3-5-1	3,462
3-8		Ŵ	9-6		2-3-3					6-5-0	
	Purdue			н		•Henrie (2-0)	•Glant (0-1)	2:45	9 - 11 - 1		3,188
3-10	Purdue	W	4 - 2	н	2-3-3	• Jackson (2-0)	Pruemer (1-1)	2:21	4-6-1	2-7-1	4,125
3-12	Georgia Southern	W	20 - 8	н	2-2-2	•Childs (2-0)	• Tolbert (0-1)	3:27	20 - 23 - 4	8-12-2	1,500
3-13	Georgia Southern	W	9-2	н	2-2-2	•Reba (4-0)	•Harrison (0-2)	2:34	9-9-0	2 - 10 - 2	2,319
3-15	South Alabama	W	13-1	^H	2-2-2	•Henrie (3-0)	• Spivey (0-3)	2:48	13 - 14 - 0	1-7-1	3,858
3-16	South Alabama	L	4-6	н	2-2-2	 Jackson (2-1) 	• Smith (3-0)	2:39	4 - 11 - 2	6-8-2	3,129
3-17	South Alabama	w	11 - 3	н	2-2-2	•Reba (5-0)	• Girardeau (5-2)	2:34	11 - 10 - 3	3-9-2	1,500
3-19	North Carolina-Asheville	w	23-5	^H	2-2-2	Hogan (1-0)	•Ballard (1-2)	2:51	23 - 26 - 2	5-8-2	1,786
3-21	Maine	w	8-0	^H	2-2-2	•Henrie (4-0)	• Collar (1-1)	2:14	8 - 10 - 0	0-5-0	1,952
3-22	Maine	w	13-0	^H	2-2-2	 Jackson (3-1) 	 Laganiere (2-1) 	2:19	13- 9-2	0-2-1	1,815
3-23	Maine	w	8-3	н	2-2-2	• Reba (6-0)	 MacDonald (2-1) 	2:27	8 - 14 - 2	3-6-3	2,860
3-26	Coastal Carolina	w	19-1	^H	2-1-1	•Henrie (5-0)	• Sturge (5-2)	2:56	19 - 17 - 0	1-5-2	2,019
3-27	Coastal Carolina	w	6-2	н	2-1-1	•LaMura (1-0)	• Waack (2-1)	2:44	6 - 10 - 1	2-5-3	2,534
3-29	* Maryland	w	13-6	^H	2-1-1	•Reba (7-0)	• Stuart (3-1)	2:45	13 - 14 - 1	6 - 10 - 2	4,343
3-30	*Maryland ^M	w	16 - 7	н	2-1-1	Hogan (2-0)	• Ainsworth (4-2)	2:28	16 - 17 - 1	7 - 11 - 1	2,271
3-31	* Maryland	w	7-2	н	2-1-1	•Henrie (6-0)	•Clem (1-1)	2:04	7-9-2	2-8-2	2,127
4-2	East Tennessee State	w	7-1	^H	1-1-1	•LaMura (2-0)	• Simerly (0-2)	2:13	7 - 11 - 0	1-2-1	3,530
4-3	Winthrop	w	6-4	^H	1-1-1	Harrelson (1-0)	Chenard (1-2)	2:37	6-9-1	4-8-1	3,689
4-5	* N.C. State	w	6-4	^H	1-1-1	•Reba (8-0)	• McKee (2-3)	2:42	6-6-1	4- 4-1	4,841
4-5	* N.C. State	Ľ	0-4	Н	1-1-1		• •	2:42	0-4-0	3-8-0	5,226
4-0		w	10-2	н		•Henrie (6-1)	PROCHASKA (4-0)				
	* N.C. State				1-1-1	• LaMura (3-0)	• Caldwell (5-4)	2:40	10-16-1	2-9-2	2,868
4-9	Georgia	L	4 - 5	^A	1-1-1	Hourigan (0-1)	Carswell (2-3)	2:55	4 - 9 - 0	5-10-2	2,554
4-10	Georgia	W	6-5	^H	1-1-1	Hahn (1-0)	Sharpton (3-3)	2:55	6-13-0	5-7-0	4,645
4-12	*North Carolina (21-13-24)	W ⁽¹⁰⁾	11 - 7	^A	1-1-1	Jackson (4-1)	Gross (3-2)	3:36	11 - 15 - 2	7 - 14 - 0	2,105
4-13	*North Carolina (21-13-24)	W	4 - 2	A	1-1-1	• Henrie (7-1)	 Bakker (4-2) 	2:30	4 - 7 - 1	2 - 7 - 1	3,015
4-14	*North Carolina (21-13-24)	L	5 - 12	A	1-1-1	 LaMura (3-1) 	Harrell (6-3)	2:33	5-7-1	12 - 14 - 0	1,814
4-16	Western Carolina	w	13-9	^H	1-1-1	Boozer (1-0)	S. Foster (6-2)	3:04	13 - 17 - 2	9 - 14 - 1	2,297
4-17	South Carolina (8-7-7)	L	6-8	^H	1-1-1	Reba (8-1)	Rawl (1-1)	3:19	6-8-1	8 - 13 - 1	5,273
4-19	*Duke	W	5-3	^A	1 - 1 - 1	 Henrie (8-1) 	Schreiber (0-2)	2:48	5 - 10 - 1	3 - 10 - 0	605
4-20	*Duke	W	4 - 1	A	1 - 1 - 1	 LaMura (4-1) 	 Alleva (5-5) 	2:46	4 - 13 - 2	1-8-0	720
4-21	* Duke	W	2-1	А	1 - 1 - 1	•Reba (9-1)	 Layden (4-6) 	2:27	2 - 10 - 1	1-7-1	650
4-23	Furman	w	18-7	^H	1-1-1	 Jackson (5-1) 	•Corcoran (1-3)	3:01	18 - 18 - 1	7 - 13 - 1	2,482
4-24	South Carolina (5-6-6)	W	4 - 1	^A	1 - 1 - 1	•Henrie (9-1)	Bondurant (5-2)	2:36	4 - 8 - 2	1-8-0	6,811
4-26	* Wake Forest (3-5-3)	L	2-4	^H	1-1-1	Harrelson (1-1)	• Sleeth (9-0)	2:52	2-8-0	4-6-0	3,650
4-27	* Wake Forest (3-5-3)	w	5-3	^H	1-1-1	•LaMura (5-1)	•Hill (3-1)	3:01	5-8-1	3-7-1	4,391
4-28	* Wake Forest (3-5-3)	w	4-0	н	1-1-1	•Lumsden (1-0)	•Braun (1-1)	2:16	4 - 12 - 0	0-4-1	4,447
5-4	* Georgia Tech (13-13-9)	W	12 - 9	^A	1 - 1 - 1	•Reba (10-1)	Schmidt (3-2)	3:08	12 - 17 - 3	9 - 13 - 1	2,528
5-5	* Georgia Tech (13-13-9)	L	6 - 15	A	1-1-1	•Henrie (9-2)	•Burks (9-3)	3:11	6 - 13 - 0	15 - 18 - 2	2,169
5-6	* Georgia Tech (12-11-9)	L	0 - 11	^A	1-1-1	•LaMura (5-2)	• Goodman (6-0)	2:34	0 - 8 - 2	11 - 13 - 1	1,689
5-8	Wofford	w	9-2	^H	1-1-1		Osterman (3-7)	2:43	9-13-2	2-7-0	2,481
5-8	Elon	Ľ	6-8	^H	1-1-1	• Jackson (6-1)					
					1-1-1	Hourigan (0-2)	Cook (1-0)	3:25	6-10-2	8-10-1	1,869
5-11	* Virginia	W	15 - 4	A		• Reba (11-1)	• Kamrath (7-4)	3:24	15 - 14 - 2	4-9-1	991
5-12	* Virginia	W	15 - 2	A	1-1-1	•Henrie (10-2)	Koshansky (2-5)	2:43	15-18-0	2-6-1	1,022
5-13	* Virginia	W	5-3	A	1-1-1	• Lumsden (2-0)	Hansard (1-2)	2:27	5 - 10 - 1	3 - 11 - 1	408
5-15	Western Carolina	w.	12 - 4	A	1-1-1	Hahn (2-0)	•Burton (7-5)	2:44	12 - 12 - 2	4 - 9 - 2	1,422
5-17	* Florida State (5-7-2)	L	3-9	^H	1-1-1	•Reba (11-2)	•M. Lynch (12-1)	2:46	3 - 11 - 0	9 - 11 - 2	5,195
5-18	* Florida State (5-7-2)	L	3 - 12	^H	1-1-1	• Henrie (10-3)	• Varnes (7-3)	2:37	3-6-2	12 - 13 - 3	5,218
5-19	* Florida State (5-7-2)	L	3-9	н	1-1-1	 Lumsden (2-1) 	 LaMacchia (9-1) 	2:29	3-7-1	9 - 12 - 1	4,838
5-22	+Georgia Tech (10-9-7)	W	10-0	N1	6-6-5	•Reba (12-2)	 Goodman (6-1) 	2:31	10 - 11 - 0	0-7-3	2,007
5-23	+ Florida State (3-1-1)	L	4-9	N1	6-6-5	 Henrie (10-4) 	 M. LYNCH (13-1) 	2:21	4 - 7 - 1	9 - 11 - 3	3,508
5-24	+N.C. State	W	5-3	N1	6-6-5	 Lumsden (3-1) 	 Caldwell (7-8) 	2:47	5 - 13 - 2	3 - 10 - 0	1,383
5-25	+Wake Forest (5-2-4)	W	8-6	N1	6-6-5	 Hourigan (1-2) 	 Morley (5-3) 	2:38	8 - 10 - 0	6 - 14 - 0	3,270
5-25	+ Florida State (3-1-1)	L	1 - 4	^N1	6-6-5	• Hogan (2-1)	 LaMacchia (10-1) 	2:26	1 - 8 - 1	4 - 10 - 0	4,024
5-31	\$ Georgia Southern	w	15-1	^H2	5-7-4	•Reba (13-2)	•Dove (7-4)	2:38	15 - 15 - 2	1-4-2	4,980
6-1	\$East Carolina (NR-NR-22)	w	4-2	H2	5-7-4	•Henrie (11-4)	• Penny (8-4)	2:40	4-9-1	2-9-2	4,374
6-2	\$ East Carolina (NR-NR-22)	w	21 - 1	H2	5-7-4	•Lumsden (4-1)	•Mandryk (7-4)	3:01	21 - 21 - 0	1 - 10 - 4	3,886
6-7	¶Arkansas (25-18-NR)	L	6-9	^H3	5-5-4	•Reba (13-3)	 Isaacson (7-7) 	3:03	6 - 12 - 1	9 - 14 - 0	5,343
6-8	¶Arkansas (25-18-NR)	w	8-7	^H3	5-5-4	• Henrie (12-4)	• Gardner (4-4)	3:06	8 - 14 - 2	7-9-0	5,392
6-9	¶Arkansas (25-18-NR)	w	7-4	H3	5-5-4	LaMura (6-2)	Roehl (4-1)	2:51	7 - 11 - 1	4-6-0	5,218
6-14	!Nebraska (9-7-13)	w	11 - 10	^N4	4-4-4	Henrie (13-4)	Shirek (4-2)	4:01	11 - 10 - 1	10 - 11 - 0	24,711
6-16	! Georgia Tech (8-6-9)	Ŵ	9-7	N4	4-4-4	Hahn (3-0)	• Goodman (8-2)	3:00	9-9-1	7 - 14 - 0	25,581
6-19	South Carolina (3-3-5)	Ľ	4 - 12	^N4	4-4-4	•Reba (13-4)	M. Campbell (4-2)	2:45	4-9-2	12 - 15 - 1	21,429
6-21	South Carolina (3-3-5)	L	4 - 12 2 - 10	N4	4-4-4	• Henrie (13-4)	• BONDURANT (7-4)	2:45	4- 9-2 2- 8-3	10 - 13 - 0	11,634
5 21		L	2 10	11-1		10.00	20112011411 (1-4)	0.00	2 0-0	10 10-0	11,004

* - ACC regular season; +,N1 - ACC Tournament at Saint Petersburg, FL; \$,H2 - NCAA Regional at Clemson, SC; ¶,H3 - NCAA Super Regional at Clemson, SC; !,N4 - College World Series at Omaha, NE; ^ - night game; • - decision came in a starting role; ^M - due to inclement weather, game was completed on Mar. 31; Note: PITCHERS in all caps denotes a complete game; bold denotes a Clemson home game; rankings by Baseball America, Collegiate Baseball, ESPN/Baseball Weekly; official home attendance (45 dates): 161,640 (3,592 per date).



2002 Stats vs. the ACC



#	Player	Avg	GP-GS	AB	R	н	2B	3B	HR	RBI	тв	Slg%	BB	HP	so	GDP	OB%	SF	SH	SB-SBA
	Khalil Greene	.510	24-24	98	31	50	7	0	7	22	78	.796	12	4	5	3	.574	1	0	5-5
19	Jeff Baker	.388	21-21	80	17	31	1	1	9	28	61	.762	15	4	18	1	.505	0	0	4-8
31	Michael Johnson	.330	24-24	91	15	30	4	0	3	15	43	.473	17	4	15	0	.451	1	0	4-5
25	Jarrod Schmidt	.321	21-21	84	16	27	5	0	5	20	47	.560	8	0	18	2	.376	1	0	2-2
5	Russell Triplett	.294	22-20	68	12	20	5	0	0	6	25	.368	10	6	14	0	.424	1	1	2-2
12	Kyle Frank	.269	24-24	104	23	28	7	0	2	10	41	.394	8	2	6	2	.330	1	0	0-0
17	Jeff Hourigan	.258	17-16	62	4	16	3	0	1	6	22	.355	7	0	11	2	.333	0	1	0-0
10	David Slevin	.242	17-17	66	11	16	3	1	0	10	21	.318	2	3	8	3	.288	2	1	1-2
								C	others -											
30	Seth Miller	.333	11-5	21	3	7	0	0	0	2	7	.333	0	0	4	0	.333	0	0	1-1
1	Zane Green	.250	14-1	12	3	3	2	0	0	2	5	.417	5	0	2	1	.471	0	0	0-0
6	Garrick Evans	.250	6-0	4	1	1	0	1	0	2	3	.750	0	1	2	0	.400	0	0	0-0
16	Collin Mahoney	.216	14-11	37	7	8	2	0	2	8	16	.432	6	1	15	3	.341	0	0	0-0
13	L.J. DeMaino	.214	18-13	56	8	12	2	1	0	3	16	.286	4	0	13	1	.267	0	0	2-4
20	Roberto Valiente	.194	12-8	31	2	6	1	1	0	3	9	.290	1	0	5	1	.219	0	1	1-1
11	Chad Coder	.133	9-3	15	1	2	1	0	0	0	3	.200	1	1	6	0	.235	0	0	0-0
9	Steve Pyzik	.111	12-8	27	2	3	1	0	0	3	4	.148	2	0	4	2	.167	1	1	0-0
40	Jon Smith	.000	1-0	1	0	0	0	0	0	0	0	.000	0	0	1	0	.000	0	0	0-0
	CLEMSON	.303	24-24	857	156	260	44	5	29	140	401	.468	98	26	147	21	.388	8	5	22-30
	OPPONENTS	.282	24-24	827	131	233	38	2	16	119	323	.391	88	18	173	28	.360	8	15	26-35

LOB - Team (208), Opp (184). DPs turned - Team (31), Opp (23). CI - Team (1), Pyzik 1. IBB - Team (4), Greene 2, Johnson 2, Opp (3).

																Орр			
#	Player	ERA	W-L	APP	GS	CG	SHO/CBO	sv	IP	н	R	*ER	BB	SO	AB	Avg	WP	HBP	BK
21	Matt Henrie	4.09	4-3	8	7	0	0/1	0	44.0	52	25	20	12	31	170	.306	3	2	0
24	Tyler Lumsden	4.78	2-1	9	3	0	0/1	1	26.1	23	14	14	14	25	94	.245	1	4	2
43	Steve Reba	5.81	5-1	8	8	0	0/0	0	48.0	54	33	31	22	42	190	.284	6	3	0
								Others											
4	Chad Bendinelli	0.00	0-0	1	0	0	0/0	0	1.0	0	0	0	0	0	3	.000	0	0	0
27	Jeff Hahn	3.00	0-0	7	0	0	0/0	1	15.0	14	5	5	6	9	55	.255	4	1	0
45	Ryan Childs	3.38	0-0	4	0	0	0/0	0	2.2	5	2	1	1	2	14	.357	3	0	1
29	Patrick Hogan	3.79	1-0	7	0	0	0/0	3	19.0	20	8	8	4	14	72	.278	1	2	0
35	Thomas Boozer	5.30	0-0	12	0	0	0/0	1	18.2	22	14	11	4	19	77	.286	3	1	0
17	Jeff Hourigan	5.79	0-0	5	0	0	0/0	2	4.2	6	3	3	3	7	20	.300	0	0	0
22	Steven Jackson	6.14	1-0	3	1	0	0/0	0	7.1	5	5	5	4	3	27	.185	4	0	0
18	B.J. LaMura	6.64	3-2	6	5	0	0/0	0	20.1	23	16	15	16	16	81	.284	4	4	0
49	Paul Harrelson	7.71	0-1	7	0	0	0/0	1	7.0	9	6	6	2	5	24	.375	1	1	0
	CLEMSON	4.88	16-8	24	24	0	1/1	9	214.0	233	131	116	88	173	827	.282	30	18	3
	OPPONENTS	6.00	8-16	24	24	1	2/1	2	210.0	260	156	140	98	147	857	.303	16	26	6

PB - Team (7), Mahoney 4, Miller 2, Pyzik 1, Opp (4). Pickoffs - Team (4), Reba 2, Hahn 1, Henrie 1, Opp (3). IBB - Team (3), Henrie 1, Hogan 1, Reba 1, Opp (4); * - Clemson had three team unearned runs. Note: **Bold** denotes returning player.

H	and the second	Abbblance	FIFE	Car	·ee	n S	tat	S	of	200	03	Pla	ye	rs	Reen	in the second	FREEK	giilth,	HALL .	5
#	Player	Avg	GP-GS	AB	R	н	2B	3B	HR	RBI	тв	SIg%	вв	HP	so	GDP	OB%	SF	SH	SB-SBA
28	Gene Pierce	.500	6-0) 2	1	1	0	0	1	1	4	2.000	1	1	0	0	.750	0	0	0-0
31	Michael Johnson	.346	177-161	602	147	208	41	4	46	162	395	.656	106	16	130	3	.453	5	4	24-29
20	Roberto Valiente	.323	44-30) 127	20	41	7	2	1	19	55	.433	10	0	22	5	.372	0	3	1-3
5	Russell Triplett	.298	97-53	225	45	67	12	1	0	25	81	.360	28	8	35	1	.392	2	4	3-8
12	Kyle Frank	.287	169-147	582	114	167	39	1	5	90	223	.383	54	10	61	13	.354	7	11	10-15
10	David Slevin	.284	60-56	5 204	46	58	8	2	0	22	70	.343	15	6	34	5	.346	3	5	7-11
1	Zane Green	.278	98-44	194	46	54	12	2	6	39	88	.454	38	1	58	2	.397	1	3	4-4
17	Jeff Hourigan	.275	46-39) 149	20	41	9	0	6	22	68	.456	18	1	28	2	.357	0	1	0-0
16	Collin Mahoney	.266	38-26	6 94	18	25	6	0	6	21	49	.521	14	1	45	5	.367	0	0	0-0
6	Garrick Evans	.241	24-3	3 29	4	7	2	1	0	9	11	.379	3	1	16	0	.333	0	0	2-2
9	Steve Pyzik	.231	125-86	5 294	41	68	14	0	0	42	82	.279	26	5	25	6	.303	2	15	2-4
15	Ryan Hub	.186	41-9	43	9	8	1	0	0	4	9	.209	6	1	19	1	.300	0	2	0-0
29	Patrick Hogan	.000	1-0) 1	0	0	0	0	0	0	0	.000	0	0	1	0	.000	0	0	0-0
																	-			
												_					Opp			
	Player	ERA	W-L	APP	GS	CG	SHO/CB	0	SV	IP	Н	R	ER	BB	SO			WP		
27	Jeff Hahn	3.19	3-0	23	0	0	0/0		3	42.1	46	16	15	15	30			6		4 2
49	Paul Harrelson	3.87	5-3	54	3	0	0/2		8	76.2	82	39	33	31	54			8		2 0
29	Patrick Hogan	4.15	2-2	38	2	0	0/1		5	86.2	94	45	40	21	67			5		5 1
17	Jeff Hourigan	4.25	1-2	17	2	0	0/0		3	29.2	32	16	14	9	32			1		3 0
24	Tyler Lumsden	5.28	4-1	27	7	0	0/1		2	58.0	56	38	34	39	63			6		10 2
22	Steven Jackson	5.36	8-2	32	18	0	0/4		0	99.0	114	68	59	49	78			20		9 2
12	Kyle Frank	20.25	0-0	1	0	0	0/0		0	1.1	4	3	3	0	1	9	.500	0		0 0

50

Ą

C 23

Ð

2002 Postseason Stats

24 Tyler Lumsden 2.57 1-0 1 1 0 0/0 0 7.0 8 3 2 3 9 29 .276 0 1 0 29 Patrick Hogan 3.68 0-1 2 1 0 0/0 0 7.1 11 5 3 0 5 34 .324 1 0 0 35 Thomas Boozer 5.68 0-0 2 0 0/0 1 6.1 9 4 4 1 5 28 .321 0 0 0 0	H	AN AN AN	Abbu	FFFF	20	02	AC	C To	Du	Irn	am	en	nt S	ta	ts	The.	here	FFFFF	(Hitte	Here a	3
31 Michael Johnson .600 5-5 20 4 12 3 1 2 9 23 1.150 1 0 4 0 .591 1 0 1-1 14 Khalil Greene .471 5-5 17 6 8 3 0 1 2 14 .824 3 1 2 0 .571 0 1 00 19 Jeff Baker .400 5-5 20 4 8 0 0 5 11 .550 1 1 5 2 .455 0		12 A	2			1000	1989	7			36	_			-	5	R	14.		2	1
14 Khalil Greene .471 5-5 17 6 8 3 0 1 2 14 .824 3 1 2 0 .571 0 1 0-0 19 Jeff Baker .400 5-5 20 4 8 0 0 15 11 .550 1 1 5 2 .455 0 0 0 0 20 Roberto Valiente .273 5-5 22 3 6 2 1 0 4 10 .455 0			•										-								
19 Jeff Baker .400 5-5 20 4 8 0 0 1 5 11 .550 1 1 5 2 .455 0 0 0 1 5 11 .550 1 1 5 2 .455 0 0 0 1 5 .11 .550 1 1 5 2 .455 0 0 0 1 1 5 2 .455 0 0 0 1 1 5 2 .455 0 0 0 1 1 0 3 0 .207 0 0 0 0 0 0 1 1 0 0 0 0 1 0									-		-			-	-				-	-	
5 Russell Triplett .357 4.4 14 2 5 0 0 0 5 .357 1 0 3 0 .400 0 <th< td=""><td></td><td></td><td></td><td></td><td></td><td>-</td><td></td><td></td><td>-</td><td></td><td></td><td></td><td></td><td></td><td>1</td><td></td><td></td><td></td><td>-</td><td></td><td></td></th<>						-			-						1				-		
20 Roberto Valiente .273 5-5 22 3 6 2 1 0 4 10 .455 0 0 12 Kyle Frank .227 5-5 22 4 5 0 0 0 2 5 .227 0 0 3 0 .227 0	19								-		-			-	1				-	-	
12 Kyle Frank .227 5-5 22 4 5 0 0 2 5 .227 0 0 3 0 .227 0 <td>5</td> <td>•</td> <td></td> <td></td> <td></td> <td>-</td> <td></td> <td></td> <td>•</td> <td>-</td> <td>•</td> <td></td> <td></td> <td>-</td> <td>•</td> <td></td> <td></td> <td></td> <td></td> <td>•</td> <td></td>	5	•				-			•	-	•			-	•					•	
9 Steve Pyzik .214 5-4 14 2 3 1 0 0 0 4 .286 0 0 0 .214 0 <td></td> <td></td> <td></td> <td></td> <td></td> <td></td> <td></td> <td></td> <td></td> <td>-</td> <td>-</td> <td></td> <td></td> <td>-</td> <td>•</td> <td></td> <td></td> <td></td> <td></td> <td>•</td> <td></td>										-	-			-	•					•	
10 David Šlevin .056 5-5 18 3 1 0 0 0 1 .056 2 0 4 0 .150 0 0 0 0 25 Jarrod Schmidt .048 5-5 21 0 1 0 0 0 1 .048 0 1 7 1 .091 0				-					•			-		-	•		-		-	•	
25 Jarrod Schmidt .048 5-5 21 0 1 0 0 0 0 1 .048 0 1 7 1 .091 0 0 0 0 0 1 Zane Green .000 2-1 4 0 0 0 0 0 0 0 0 0 0 0 0 0 0 0 0 0 0 1 .200 0 <t< td=""><td></td><td></td><td></td><td>-</td><td>-</td><td>•</td><td></td><td></td><td>•</td><td>-</td><td>-</td><td>•</td><td></td><td>-</td><td>•</td><td>-</td><td>-</td><td></td><td>-</td><td>•</td><td></td></t<>				-	-	•			•	-	-	•		-	•	-	-		-	•	
1 Zane Green .000 2-1 4 0 1 .200 0 0 0 0 16 Collin Mahoney .000 1-1 2 0 0 0 0 0 0 0 0 0 0 0 1 0 <td></td> <td></td> <td></td> <td>-</td> <td></td> <td>-</td> <td></td> <td>•</td> <td>•</td> <td>-</td> <td>-</td> <td>•</td> <td></td> <td>_</td> <td>-</td> <td>-</td> <td>1</td> <td></td> <td></td> <td>•</td> <td></td>				-		-		•	•	-	-	•		_	-	-	1			•	
I Zane Green .000 2-1 4 0	25	Jarrou Schmidt	.040	5-	5 2	. 1	0		-	-	0	1	.040	0	1	'	1	.091	0	0	0-0
16 Collin Mahoney .000 1-1 2 0	1	Zana Graan	000	2	1	4	•				•••••	0	000	1	0	0	4	200	0	0	0.0
13 L.J. DeMaino .000 1-0 1 0	-			_	-				-	-	-			-	-					-	
30 Seth Miller 1-0 0 0 0 0 0 00																				-	
CLEMSON .280 5-5 175 28 49 9 2 4 23 74 .423 10 3 34 5 .328 1 1 1-2 OPPONENTS .301 5-5 173 22 52 8 0 5 22 75 .434 11 3 30 8 .349 2 0 1-3 LOB - Team (33), Opp (35). DPs turned - Team (10), Opp (5). V IP H R ER BB SO AB Avg WP HBP BK 43 Steve Reba 0.00 1-0 1 0 0/1 0 8.0 7 0 0 1 3 26 .269 0 2 0 0 43 Steve Reba 0.00 1-0 1 0 0/0 0 7.0 8 3 2 3 9 29 .276 0 1 0 29 Patrick Hogan 3.68 0-1 2 1 0 0/0 0 <				-	-	•			-	-	-	-		-	-		-			-	
OPPONENTS .301 5-5 173 22 52 8 0 5 22 75 .434 11 3 30 8 .349 2 0 1-3 LOB - Team (33), Opp (35). DPs turned - Team (10), Opp (5). Team (33), Opp (35). DPs turned - Team (10), Opp (5). Team (33), Opp (35). DPs turned - Team (10), Opp (5). Team (33), Opp (35). DPs turned - Team (10), Opp (5). Team (33), Opp (35). DPs turned - Team (10), Opp (5). Team (33), Opp (35). DPs turned - Team (10), Opp (5). Team (33), Opp (35). DPs turned - Team (10), Opp (5). Team (33), Opp (35). DPs turned - Team (10), Opp (5). Team (33), Opp (35). DPs turned - Team (10), Opp (5). Team (33), Opp (35). DPs turned - Team (10), Opp (5). Team (33), Opp (35). DPs turned - Team (10), Opp (5). Team (33), Opp (35). DPs turned - Team (10), Opp (35). DPs turned - Team (33), O	50		280		-	-			-	-	-	-	423	-	-		-	328	-	-	
LOB - Team (33), Opp (35). DPs turned - Team (10), Opp (5). # Player ERA W-L APP GS CG SHO/CBO SV IP H R ER BB SO AB Avg WP HBP BK 43 Steve Reba 0.00 1-0 1 1 0 0/1 0 8.0 7 0 0 1 3 26 .269 0 2 0 24 Tyler Lumsden 2.57 1-0 1 1 0 0/0 0 7.0 8 3 2 3 9 29 .276 0 1 0 0/0 0 7.1 11 5 3 0 5 34 .324 1 0 0 35 Thomas Boozer 5.68 0-0 2 0 0/0 1 6.1 9 4 4 1 5 28 .321 0 0 0				-					-											-	
# Player ERA W-L APP GS CG SHO/CBO SV IP H R ER BB SO AB Avg WP HBP BK 43 Steve Reba 0.00 1-0 1 1 0 0/1 0 8.0 7 0 0 1 3 26 .269 0 2 0 24 Tyler Lumsden 2.57 1-0 1 1 0 0/0 0 7.0 8 3 2 3 9 29 .276 0 1 0 0/0 0 7.1 11 5 3 0 5 34 .324 1 0 0 29 Patrick Hogan 3.68 0-1 2 0 0/0 1 6.1 9 4 4 1 5 28 .321 0 0 0 35 Thomas Boozer 5.68 0-0 2	LOF							. 0	v	5	~~~	75	.454		5	50	Ū	.545	-	Ū	1-5
# Player ERA W-L APP GS CG SHO/CBO SV IP H R ER BB SO AB Avg WP HBP BK 43 Steve Reba 0.00 1-0 1 1 0 0/1 0 8.0 7 0 0 1 3 26 .269 0 2 0 24 Tyler Lumsden 2.57 1-0 1 1 0 0/0 0 7.0 8 3 2 3 9 29 .276 0 1 0 0/0 0 7.1 11 5 3 0 5 34 .324 1 0 0 29 Patrick Hogan 3.68 0-0 2 0 0/0 1 6.1 9 4 4 1 5 28 .321 0 0 0 35 Thomas Boozer 5.68 0-0 2	201	5 loan (66), opp (66).	Diotanie	Ju Touri	1 (10), 0	op (0).												Opp			
43 Steve Reba 0.00 1-0 1 1 0 0/1 0 8.0 7 0 0 1 3 26 .269 0 2 0 24 Tyler Lumsden 2.57 1-0 1 1 0 0/0 0 7.0 8 3 2 3 9 29 .276 0 1 0 29 Patrick Hogan 3.68 0-1 2 1 0 0/0 0 7.1 11 5 3 0 5 34 .324 1 0 0 35 Thomas Boozer 5.68 0-0 2 0 0/0 1 6.1 9 4 4 1 5 28 .321 0 0 0	#	Plaver	ERA	W-L	APP	GS	CG	SHO/CB	0	sv	IP	н	R	ER	BB	so) АВ			НВР	вк
24 Tyler Lumsden 2.57 1-0 1 1 0 0/0 0 7.0 8 3 2 3 9 29 .276 0 1 0 29 Patrick Hogan 3.68 0-1 2 1 0 0/0 0 7.1 11 5 3 0 5 34 .324 1 0 0 35 Thomas Boozer 5.68 0-0 2 0 0/0 1 6.1 9 4 4 1 5 28 .321 0 0 0			0.00	1-0	1	1		0/1		0				0	1					2	
29 Patrick Hogan 3.68 0-1 2 1 0 0/0 0 7.1 11 5 3 0 5 34 .324 1 0 0 35 Thomas Boozer 5.68 0-0 2 0 0/0 1 6.1 9 4 4 1 5 28 .321 0 0 0 0	24	Tvler Lumsden	2.57	1-0	1	1	0	0/0		0	7.0		3	2	3				0		
	29	Patrick Hogan	3.68	0-1	2	1	0	0/0		0	7.1	11	5	3	0	5	5 34	.324	1	0	0
17 Jeff Houriaan 7.94 1-0 1 1 0 0/0 0 5.2 8 5 5 2 2 23 .348 0 0 0	35	Thomas Boozer	5.68	0-0	2	0	0	0/0		1	6.1	9	4	4	1	5	5 28	.321	0	0	0 (
	17	Jeff Hourigan	7.94	1-0	1	1	0	0/0		0	5.2	8	5	5	2	2	2 23	.348	0	0	0
Others		-							(Others -											
22 Steven Jackson 0.00 0-0 1 0 0 0/1 0 1.0 0 0 0 2 1 3 .000 0 0 0	22	Steven Jackson	0.00	0-0	1	0	0	0/1		0	1.0	0	0	0	2	1	3	.000	0	0	0
	18		0.00	0-0	1	0	0			0	2.0	1	0	0	1	1	6		0	0	0
	27		0.00	0-0	1	0	0			1		2	0	0	0	0			0	0	0
	21		9.64	0-1	1	1	0			0	4.2		5		1	4			0	0	0 (
					•	•	0			2						30			1		
OPPONENTS 4.40 2-3 5 1 0/0 1 43.0 49 28 21 10 34 175 .280 0 3 2 PB - Team (0) Opp (1) Note: Bold denotes returning player 0 1 43.0 49 28 21 10 34 175 .280 0 3 2					•	•	1	0/0		1	43.0	49	28	21	10	34	175	.280	0	3	2

PB - Team (0), Opp (1). Note: Bold denotes returning player.

ł	and the second	Shittere	eeqe	200)2 N		AI	0	uri	nar	ne	nt	Sta	ats	Thereau	terno (U	FREEHE	(HHHH)	Here Here	5
#	Player	Avg	GP-G	S AI	B R	н	2B	3B	HR	RBI	тв	Slg%	BB	HP	so	GDP	OB%	SF	SH SI	B-SBA
	Khalil Greene	.442	10-1	0 4	3 14	19	8	0	5	16	42	.977	7	2	2	1	.538	0	0	3-3
1	Zane Green	.400	10-1	0 4) 12	16	; 3	0	6	10	37	.925	5	0	7	0	.467	0	1	1-1
31	Michael Johnson	.368	10-1	0 3	3 12	14	3	0	5	12	32	.842	7	1	4	0	.478	0	0	1-1
25	Jarrod Schmidt	.350	10-1	0 4) 7	14	0	0	2	11	20	.500	5	2	8	0	.447	0	0	1-1
20	Roberto Valiente	.341	10-1	0 4	17	14	3	0	0	4	17	.415	5	0	6	2	.413	0	0	0-2
12	Kyle Frank	.289	10-1	0 3	36	11	1	0	1	5	15	.395	2	2	5	1	.357	0	1	1-1
19	Jeff Baker	.256	10-1	0 4	39	11	4	0	3	12	24	.558	5	1	14	1	.347	0	0	1-1
10	David Slevin	.214	10-	9 2	38	6	6 0	0	0	5	6	.214	7	0	7	1	.371	0	1	0-0
9	Steve Pyzik	.077	9-9	9 2	6 5	2	2 0	0	0	2	2	.077	6	1	2	0	.273	0	1	1-1
									Others -											
16	Collin Mahoney	.500	3-	1	31	4	2	0	0	1	6	.750	0	0	3	0	.500	0	0	0-0
17	Jeff Hourigan	.500	3-	0 4	41	2	2 1	0	0	0	3	.750	0	0	0	0	.500	0	0	0-0
30	Seth Miller	.500	3-	0 ·	4 0	2	2 0	0	0	0	2	.500	1	0	0	0	.600	0	0	0-0
13	L.J. DeMaino	.333	5-	0	3 3	2	2 0	0	0	0	2	.333	1	0	0	0	.429	0	0	1-1
5	Russell Triplett	.143	7-	1 .	72	1	1	0	0	3	2	.286	2	0	1	0	.333	0	1	0-0
6	Garrick Evans	.000	3-	0 :	30	0	0	0	0	0	0	.000	0	0	2	0	.000	0	0	0-0
	CLEMSON	.320	10-1	0 36	9 87	118	26	0	22	81	210	.569	53	9	61	6	.418	0	5	10-12
	OPPONENTS	.285	10-1	0 36	9 63	105	23	3	9	55	161	.436	34	13	64	5	.364	2	2	11-15
LOE	8 - Team (87), Opp (90).	DPs turn	ed - Team	n (6), Opp	(8). IBB	- Team ((4), Johns	son 3,	Greene	1, Opp	(1).									
																	Орр			
#	Player	ERA	W-L	APP	GS	CG	SHO/CE	30	sv	IP	н	R	ER	BB	SC				HBP	BK
21		2.57	3-1	5	3	0	0/0		1	21.0	20	12	6	5	12				1	0
18		4.26	1-0	5	0	0	0/0		1	12.2	10	6	6	6	18		.213	1	3	0
29	Patrick Hogan	4.76	0-0	5	0	0	0/0		0	11.1	14	9	6	6	7			2	1	0
24	Tyler Lumsden	6.00	1-0	5	3	0	0/0		0	12.0	18	11	8	6	12				4	0
43	Steve Reba	8.36	1-2	4	4	0	0/0		0	14.0	20	14	13	4	e	60 60	.333	0	2	0
									Others -											
17	Jeff Hourigan	0.00	0-0	1	0	0	0/0		0	1.1	3	0	0	1	1			0	0	0
49	Paul Harrelson	0.00	0-0	3	0	0	0/0		0	2.1	0	0	0	0	1				0	0
45		0.00	0-0	1	0	0	0/0		1	3.0	0	0	0	0		2 10			0	0
27	Jeff Hahn	6.00	1-0	3	0	0	0/0		1	6.0	9	4	4	3		4 25			2	1
35	Thomas Boozer	11.81	0-0	4	0	0	0/0		0	5.1	11	7	7	3	1				0	0
	CLEMSON	5.06	7-3	10	10	0	0/0		4	89.0	105	63	50	34	64				13	1
	OPPONENTS	8.04	3-7	10	10	1	0/0		1	87.1	118	87	78	53	61	1 369	.320	7	9	3

PB - Team (2), Pyzik 2. Pickoffs - Team (2), Harrelson 1, LaMura 1. IBB - Team (1), Hogan 1, Opp (4); Note: Bold denotes returning player.



Career ACC Tournament Stats



								4	-1 2 V		ank										
#	Player (Year)	Avg	GP-GS	. Δ	в	R	н		3B	yle Fr HR	RBI	тв	Slg%	вв	HP	so	GDP	OB%	SF	SH	SB-SBA
	Kyle Frank - 1999	.000	2-0		1	0	0		0	0	0	0	.000	0	0	1	0	.000	0	0	0-0
12	Kyle Frank - 2001	.167	3-3		12	0	2		0	0	0	3	.250	0	0	0	0	.167	0	0	0-0
	Kyle Frank - 2002	.227	5-5		22	4	5		0	0	2	5	.227	0	0	3	0	.227	0	0	0-0
12	Kyle Frank - Total	.200	10-8		35	4	7	1	0	0	2	8	.229	0	0	4	0	.200	0	0	0-0
								#	≠1 Za	ne Gr	een										
	Player (Year)	Avg	GP-GS		В	R	н		3B	HR	RBI	тв	SIg%	BB	HP	SO	GDP	OB%	SF	SH	SB-SBA
1	Zane Green - 2001 Zane Green - 2002	.000. .000	2-0 2-1		2 4	0 0	0 0		0 0	0 0	0 0	0 0	.000. 000.	0 1	0 0	2 0	0 1	.000	0 0	0 0	0-0 0-0
1 1	Zane Green - Total	.000	2-1 4-1		4 6	0	0		0	0	0	0	.000	1	0	2	1	.200 .143	0	0	0-0 0-0
•					•	•	•					•		•	•	-	•		•	•	
						_	-			leff Ha			_								
	Player (Year) Jeff Hahn - 2002	ERA 0.00	W-L 0-0	APP 1	GS 0	C	6 0	SHO/CE 0/0	0	5V 1	IP 2.0	H 2	R 0	ER 0	BB 0	SO 0		0/BA .333	WP 0	HE	BP BK 0 0
21	Jen Hann - 2002	0.00	0-0		0		0	0/0			2.0	2	0	0	0	0	0	.000	0		0 0
								#49	9 Pau	l Harr	elson										
	Player (Year)	ERA	W-L	APP	GS	С	G	SHO/CE	80	sv	IP	H	R	ER	BB	so		O/BA	WP		
49	Paul Harrelson - 2001	0.00	0-0	1	0		0	0/0		0	1.0	1	0	0	1	0	4	.250	0		0 0
								#2	9 Pat	rick H	logan										
#	Player (Year)	ERA	W-L	APP	GS	С	G	SHO/CE		sv	IP	н	R	ER	вв	so	AB	O/BA	WP	HE	BP BK
29	Patrick Hogan - 2001	0.00	0-0	1	0		0	0/0		0	2.0	1	0	0	0	2		.143	0		1 0
29	Patrick Hogan - 2002	3.68	0-1	2	1		0	0/0		0	7.1	11	5	3	0	5		.324	1		0 0
29	Patrick Hogan - Total	2.89	0-1	3	1		0	0/0		0	9.1	12	5	3	0	7	41	.293	1		1 0
								#1	7 Jef	ff Hou	rigan										
#	Player (Year)	ERA	W-L	APP	GS	С	G	SHO/CE	0	sv	ĪP	н	R	ER	вв	so	AB	O/BA	WP	HE	BP BK
17	Jeff Hourigan - 2002	7.94	1-0	1	1		0	0/0		0	5.2	8	5	5	2	2	23	.348	0		0 0
								#22	Stev	ven la	ckson										
#	Player (Year)	ERA	W-L	APP	GS	с	G	SHO/CE		sv	IP	н	R	ER	вв	so	AB	O/BA	WP	HE	вр вк
22	Steven Jackson - 2002	0.00	0-0	1	0		0	0/1		0	1.0	0	0	0	2	1	3	.000	0		0 0
								#21													
#	Player (Year)	Avg	GP-GS		в	R	н		3B	HR	ohnson RBI	тв	SIg%	вв	ΗР	so	GDP	OB%	SF	SH	SB-SBA
# 31	Michael Johnson - 2001	.250	3-3		8	1	2		0	1	1	5	.625	4	0	2	0	.500	0	о	0-0
31	Michael Johnson - 2002		5-5		20	4	12		1	2	9	23	1.150	1	0	4	0	.591	1	0	1-1
31	Michael Johnson - Total	.500	8-8	: 1	28	5	14	3	1	3	10	28	1.000	5	0	6	0	.559	1	0	1-1
								#24	4 Tvle	er Lun	nsden										
#	Player (Year)	ERA	W-L	APP	GS	с	G	SHO/CE		sv	IP	н	R	ER	вв	so	AB	O/BA	WP	HE	BP BK
24	Tyler Lumsden - 2002	2.57	1-0	1	1		0	0/0		0	7.0	8	3	2	3	9	29	.276	0		1 0
								#16	Coll	in Ma	honey										
#	Player (Year)	Avg	GP-GS	А	в	R	Пн		3B	HR	RBI	тв	SIg%	BB	HP	so	GDP	OB%	SF	SH	SB-SBA
	Collin Mahoney - 2002	.000	1-1		2	0	0		0	0	0	0	.000	1	0	2	0	.333	0	0	0-0
#	Playor (Voar)	Ave	GP-GS			R				eve Py		тр	Sla%	DD	цр	80	CDR	OB%	SF	eп	SB-SBA
	Player (Year) Steve Pyzik - 2000	Avg	GP-GS 1-0		. B 0	R 0	H 0		3B 0	HR 0	RBI 0	TB 0	Slg%	BB 0	HP 0	SO 0	GDP 0	08%	эг 0	SH 0	ЗВ-ЗВА 0-0
	Steve Pyzik - 2001	.143	2-2		7	1	1	1	0	0	0	2	.286	0	0	2	0	.143	0	Ő	0-0
	Steve Pyzik - 2002	.214	5-4		14	2	3		0	0	0	4	.286	0	0	0	0	.214	0	0	0-0
9	Steve Pyzik - Total	.190	8-6	; 1	21	3	4	2	0	0	0	6	.286	0	0	2	0	.190	0	0	0-0
								#	10 Da	ivid Sl	evin										
#	Player (Year)	Avg	GP-GS	A	в	R	н		3B	HR	RBI	тв	SIg%	BB	HP	so	GDP	OB%	SF	SH	SB-SBA
	David Slevin - 2002	.056	5-5		18	3	1		0	0	C O1	1	.056	2	0	4	1	.150	0	0	0-0
								#5	Ruce	ell Tr	inlett										
#	Player (Year)	Avg	GP-GS	. Δ	в	R	н		3B	HR	RBI	тв	Slg%	BB	HP	so	GDP	OB%	SF	SH	SB-SBA
	Russell Triplett - 2002	.357	4-4		14	2	5		0	0	0	5	.357	1	0	3	0	.400	0	0	0-1
									D - 1												
#	Player (Vear)	Ave	GP-GS		в	R	н		3B	erto V HR	aliente RBI	тв	SI~%	PD	HP	so	GDP	OB%	SF	SH	SB-SBA
	Player (Year) Roberto Valiente - 2002	Avg .273	5-5		22	к 3	п 6		э в 1	пк 0	кы 4	10	Slg% .455	BB 0	п г 0	30 4	0	.273	Эг 0	о	ЭБ-ЗБА 0-0



Patrick Hogan (left) and Michael Johnson (right) have been outstanding in ACC Tournament competition in recent seasons. Hogan has a career 2.89 ERA in 9.1 innings pitched, while Johnson has a career .500 batting average (14-for-28).



17 Consecutive 40-Win Seasons

52

I

2003 Clemson Baseball

www.clemsontigers.com

Career NCAA Tournament Stats

							#	6 Car	rick E	Vanc										
#	Player (Year)	Avg	GP-GS	AB	R			3B	HR	RBI	тв	Slg%	вв	HP	so	GDP	OB%	SF	SH	SB-SBA
	Garrick Evans - 2002	.000	3-0				0 0	0	0	0	0	.000	0	0	2	0	.000	0	0	0-0
-				-				-	-	-			-	-	_	•		•	-	
							#	≠12 K	yle Fr	ank										
#	Player (Year)	Avg	GP-GS	AB	R	: F	H 2B	3B	HR	RBI	тв	SIg%	BB	HP	SO	GDP	OB%	SF	SH	SB-SBA
	Kyle Frank - 1999	.500	4-0	2	1			0	0	0	1	.500	0	0	0	0	.500	0	0	0-0
12	Kyle Frank - 2001	.333	5-5	21	3		7 0	0	1	6	10	.476	0	1	1	0	.364	0	1	0-0
12	Kyle Frank - 2002	.289	10-10					0	1	5	15	.395	2	2	5	1	.357	0	1	1-1
12	Kyle Frank - Total	.311	19-15	61	10) 19	91	0	2	11	26	.426	2	3	6	1	.364	0	2	1-1
									-											
					_				ne Gr											
#	Player (Year)	Avg	GP-GS					3B	HR	RBI	TB	SIg%	BB	HP		GDP	OB%	SF	SH	SB-SBA
1	Zane Green - 2001	.125	5-1	8				0	0	0	1	.125	1	0	3	0	.222	0	0	0-0
1	Zane Green - 2002	.400	10-10	40 48	12 12			0 0	6 6	10 10	37 38	.925 .792	5 6	0 0	7 10	0 0	.467	0 0	1 1	1-1 1-1
	Zane Green - Total	.354	15-11	40	14		/ 3	U	0	10	30	./92	0	U	10	U	.426	U		1-1
								#27 J	Jeff Ha	hn										
#	Player (Year)	ERA	W-L	APP	GS	CG	SHO/CE		sv	IP	н	R	ER	BB	so	AB	O/BA	WP	HB	BP BK
27		6.00	1-0	3	0	0	0/0		1	6.0	9	4	4	3	4			0		2 1
							#4	9 Pau	ıl Harı	elson										
#	Player (Year)	ERA	W-L	APP	GS	CG	SHO/CE	30	sv	IP	н	R	ER	BB	SO	AB	O/BA	WP	HB	BP BK
49	Paul Harrelson - 2001	10.80	0-1	1	0	0	0/0		0	1.2	0	2	2	3	2	5	.000	1		0 0
49	Paul Harrelson - 2002	0.00	0-0	3	0	0	0/0		0	2.1	0	0	0	0	1			1		0 0
49	Paul Harrelson - 2002	4.50	0-1	4	0	0	0/0		0	4.0	0	2	2	3	3	12	.000	2		0 0
										_										
									trick H	•		_								
#	Player (Year)	ERA	W-L	APP	GS	CG	SHO/CE	30	sv	IP	н	R	ER	BB	SO			WP	HB	
29	Patrick Hogan - 2001	5.40	0-0	2	0	0	0/0		0	1.2	1	1	1	0	1			0		0 0
29	Patrick Hogan - 2002	4.76	0-0	5	0	0	0/0		0	11.1	14	9	6	6	7			2		1 0
29	Patrick Hogan - Total	4.85	0-0	7	0	0	0/0		0	13.0	15	10	7	6	8	52	.288	2		1 0
							#17 Jef	fHou	rigan	(Ditchi	na)									
#	Player (Year)	ERA	W-L	APP	GS	CG	SHO/CE		SV	IP	H	R	ER	BB	so	AB	О/ВА	WP	HB	BP BK
	Jeff Hourigan - 2002	0.00	0-0	1	0	0	0/0	50	0	1.1	3	0	0	1	1			0		0 0
	Contribungan 2002	0.00	00		Ŭ	Ŭ	0,0		Ŭ		Ũ	Ŭ	Ŭ	2			.120	Ū		0 0
							#17 Jet	ff Hou	urigar	ı (Battiı	na)									
#	Player (Year)	Avg	GP-GS	AB	R		H 2B	3B	HR	RBI	ТВ	SIg%	BB	HP	so	GDP	OB%	SF	SH	SB-SBA
17		.500	3-0	4	1	:	2 1	0	0	0	3	.750	0	0	0	0	.500	0	0	0-0
							#22	2 Stev	ven Ja	ckson										
#	Player (Year)	ERA	W-L	APP	GS	CG	SHO/CE	30	sv	IP	н	R	ER	BB	SO		O/BA	WP	HB	BP BK
22	Steven Jackson - 2001	0.00	0-0	1	0	0	0/0		0	1.1	2	0	0	0	0	5	.400	0		0 0
									7											
	D				-		#31			ohnson	-	.			~~			~-	~	
#	• • •	Avg	GP-GS	AB	R			3B	HR	RBI	TB	Slg%	BB	HP	so	GDP	OB%	SF	SH	SB-SBA
31	Michael Johnson - 2000	.167	5-0	6				0	0	0	2	.333	0	0	2	1	.167	0	0	0-0
31 31	Michael Johnson - 2001 Michael Johnson - 2002	.526 .368	5-5 10-10	19 38	10 12			0 0	4 5	12 12	24 32	1.263 .842	4 7	1 1	2 4	0 0	.625 .478	0 0	0 0	2-2 1-1
31	Michael Johnson - Total		20-15	63	23			0	9	24	52 58	.042 .921	11	2	8	1	.478	0	0	3-3
51		.557	20-13	05	20	, 2.	5 0	U	5	24	50	.521		2	0	•	.500	U	U	J-J
							#2	4 Tvle	er Lur	nsden										
#	Player (Year)	ERA	W-L	APP	GS	CG	SHO/CE		SV	IP	н	R	ER	BB	so	AB	O/BA	WP	HB	BP BK
	Tyler Lumsden - 2002	6.00	1-0	5	3	0	0/0		0	12.0	18	11	8	6	12	55	.327	1		4 0
							#16	5 Coll	in Ma	honey										
#	Player (Year)	Avg	GP-GS				H 2B	3B	HR	RBI	тв	Slg%	BB	HP	SO	GDP	OB%	SF	SH	SB-SBA
16	Collin Mahoney - 2002	.500	3-1	8	1	4	4 2	0	0	1	6	.750	0	0	3	0	.500	0	0	0-0
								"												
	D				_				eve P	-		.			~~					
#	• • •	Avg	GP-GS					3B	HR	RBI	тв	SIg%	BB	HP	so	GDP	OB%	SF	SH	SB-SBA
9	Steve Pyzik - 2000	.500	2-0					0	0	0	1	.500	0	0	1	0	.500	0	0	0-0
9	Steve Pyzik - 2001	.286 .077	4-4 9-9				4 0 2 0	0 0	0 0	1 2	4 2	.286 .077	1	0 1	0 2	0 0	.333 .273	0 0	0 1	0-0
9	Steve Pyzik - 2002 Steve Pyzik - Total	.077 .167	9-9 15-13				20 70	0	0	∠ 3	7	.077 .167	6 7	1	2	0	.273 .300	0	1	1-1 1-1
9	Sleve Fyzik - Tolai	.107	10-13	42	, i	,	/ 0	U	U	3	'	.107	'	•	3	U	.300	U		1-1
							#	10 Da	avid S	levin										
#	Player (Year)	Avg	GP-GS	AB	R		₩ 1 2B	3B	HR	RBI	тв	Slg%	BB	HP	so	GDP	OB%	SF	SH	SB-SBA
10	David Slevin - 2002	.214	10-9				6 0	0	0	5	6	.214	7	0	7	1	.371	0	1	0-0
				20			Ũ	2	Ŭ	5	č		•	2		-	~ •	-		
							#5	i Russ	sell Tr	iplett										
#	Player (Year)	Avg	GP-GS	AB	R	t I	H 2B	3B	HR	RBI	тв	SIg%	BB	HP	so	GDP	OB%	SF	SH	SB-SBA
5	Russell Triplett - 2001	.500	2-0				2 0	0	0	0	2	.500	0	0	0	0	.500	0	0	0-0
5			7-1	7	2	, .	1 1	0	0	3	2	.286	2	0	1	0	.333	0	1	0-0
	Russell Triplett - 2002	.143																		
5	Russell Triplett - 2002 Russell Triplett - Total	.143 .273	9-1	11			3 1	Ő	Ő	3	4	.364	2	Ő	1	0	.385	0	1	0-0
5							31	0	0	3					1				1	0-0
	Russell Triplett - Total	.273	9-1	11	3	: :	3 1 #20	0 Robe	0 erto V	3 aliente	4	.364	2	0		0	.385	0		
#				11 AB	3	; ; ; ;	3 1 #20 H 2B	0	0	3					1 SO 6				1 SH 0	0-0 SB-SBA 0-2



2002 Superlatives

At Bats:



Runs: Runs in Inning: Hits: **RBIs**: Doubles: Triples: Home Runs: Extra Base Hits: Total Bases: Walks by CU hitters: Runners Left on Base:

At Bats:

Sacrifice Bunts: Sacrifice Flies: Hit by Pitch: Stolen Bases: Stolen Base Attempts: **Batting Average:** Slugging Percentage: Putouts:

Assists:

Errors:

Victory Margin:

Longest Game: Shortest Game:

Innings Pitched:

20 vs. North Carolina-Asheville, 3/19 8 vs. Coastal Carolina, 3/26 3 vs. Virginia, 5/11 6 vs. Georgia Southern, 5/31 12 vs. North Carolina-Asheville, 3/19 48 vs. North Carolina-Asheville, 3/19 12 vs. many (3) 15 vs. Georgia Southern, 3/12 15 vs. Wake Forest, 4/26 3 vs. Auburn, 2/22 2 vs. many (3) 4 vs. Virginia, 5/13 7 vs. Wofford, 5/8 8 vs. Wofford, 5/8 .522 vs. Georgia Southern, 3/12 .974 vs. Georgia Southern, 5/31 *30 vs. South Carolina, 3/3 *30 vs. North Carolina, 4/12 18 vs. Georgia Tech, 5/22 **Double Plays Turned:** 4 vs. many (3) 4 vs. Georgia Southern, 3/12 +20 vs. East Carolina, 6/2 4:01 vs. Nebraska, 6/14 2:04 vs. Maryland, 3/31 *10.0 vs. South Carolina, 3/3 *10.0 vs. North Carolina, 4/12

Team

51 vs. North Carolina-Asheville, 3/19

23 vs. North Carolina-Asheville, 3/19

12 vs. Coastal Carolina, 3/26 (5th) 12 vs. East Carolina, 6/2 (6th) 26 vs. North Carolina-Asheville, 3/19

7 7 4 4 5	by Roberto Valiente vs. East Carolina, 6/2 by Jarrod Schmidt vs. East Carolina, 6/2 by Jeff Baker vs. Winthrop, 4/3
4 4	by Jeff Baker vs. Winthrop, 4/3
4	
5	by Khalil Greene vs. Virginia, 5/12
5	by Khalil Greene vs. Georgia Southern, 3/12
5	by Jarrod Schmidt vs. Virginia, 5/12
5	by Khalil Greene vs. Georgia Southern, 5/31
6	by Jarrod Schmidt vs. College of Charleston, 3/1
6	by Jeff Baker vs. North Carolina-Asheville, 3/19
*3	by Khalil Greene vs. South Carolina, 3/3
1	by many (10) vs. many (13), many games (14), many times (18)
3	by Jeff Baker vs. Winthrop, 4/3
4	by Khalil Greene vs. Georgia Southern, 5/31
13	by Khalil Greene vs. Georgia Southern, 5/31
3	by many (4)
1	by many (11) vs. many (15), many games (21), many times (26)
1	by many (9) vs. many (15), many games (20), many times (23)
2	by many (4) vs. many (3)
2	many (4) vs. many (4), many games (5), many times (6)
2	by many (7) vs. many (9), many games (10), many times (13)
16	by Michael Johnson vs. N.C. State, 4/6
8	by Khalil Greene vs. Western Carolina, 4/16
3	by Khalil Greene vs. South Carolina, 6/21
9.0	by Steve Reba vs. Purdue, 3/8
11	by Steven Jackson vs. College of Charleston, 3/1
	6 6 6 *3 1 3 4 13 3 1 1 2 2 2 16 8 3 9.0

Individual

7 by Michael Johnson vs. Georgia Southern, 3/12

Strikeouts by CU Pitchers: 17 vs. College of Charleston, 3/1

H	the second	SHIPPING STATE	FH	effe	144	54. 3	unt	2002	Home	Ru	n	S	190	TRAN	THE REAL PROPERTY IN	HHH	14	4	5
#	Player (#)	Opponent (Date)	Inn.	Out	t T I	L/R	40.	Schmidt (5)	* Maryland (3/29)	3rd	1	2	R	80. Greene (18)	Western Carolina (5/15) 1st	1	2	R
	. Baker (1)	Auburn (2/22)	1st		2	R		Baker (6)	* Maryland (3/29)	4th	1	2	R	81. Baker (20)	Western Carolina (5/15	<i>'</i>	2	1	R
	. Baker (2)	Auburn (2/22)	3rd	1	1	R		Mahoney (4)	* Maryland (3/29)	7th	1	3	R	82. Greene (19)	Western Carolina (5/15) 9th	2	2	R
	Johnson (1)	Auburn (2/22)	8th		1	R		Frank (2)	* Maryland (3/30)	1st	2	2	R	83. Johnson (18)	Western Carolina (5/15	·	2	2	R
	. Mahoney (1)	Auburn (2/24)	3rd		1	R		Greene (9)	* Maryland (3/30)		2	1	R	84. Greene (20)	* Florida State (5/17	·	1	2	L
5	Schmidt (1)	College of Charleston (3/1)	5th	1	3	R	45.	Baker (7)	* Maryland (3/30)	3rd	0	1	L	85. Baker (21)	* Florida State (5/18) 2nd	0	1	R
6	Greene (1)	South Carolina (3/2)	4th	0	2	L	46.	Johnson (12)	* Maryland (3/30)	5th	2	1	L	86. Greene (21)	* Florida State (5/19) 1st	2	1	R
7	Johnson (2)	South Carolina (3/2)	7th	0	2	R	47.	Schmidt (6)	* Maryland (3/30)	5th	2	1	L	87. Greene (22)	+ Georgia Tech (5/22) 5th	0	2	R
8	Johnson (3)	South Carolina (3/3)	5th	1	2	R	48.	Greene (10)	East Tennessee State (4/2) 5th	1	1	L	88. Johnson (19)	+ Wake Forest (5/25) 4th	2	2	L
9	Johnson (4)	South Carolina (3/3)	7th	2	2	L	49.	Baker (8)	East Tennessee State (4/2) 5th	1	1	L	89. Baker (22)	+ Wake Forest (5/25) 7th	1	2	R
10	Johnson (5)	College of Charleston (3/6)	5th	1	3	L	50.	Baker (9)	Winthrop (4/3)	1st	2	2	L	90. Johnson (20)	+ Florida State (5/25) 7th	0	1	R
11	. Johnson (6)	College of Charleston (3/6)	8th	1	2	R	51.	Baker (10)	Winthrop (4/3)	5th	0	1	R	91. Baker (23)	\$ Georgia Southern (5/3) 3rd	0	2	R
12	. Greene (2)	Purdue (3/8)	1st	2	1	R	52.	Baker (11)	Winthrop (4/3)	9th	0	2	R	92. Green (1)	\$ Georgia Southern (5/3) 3rd	1	2	R
13	. Frank (1)	Purdue (3/8)	5th	0	1	R	53.	Johnson (13)	* N.C. State (4/5)	2nd	1	1	R	93. Greene (23)	\$ Georgia Southern (5/3) 4th	2	1	R
14	. Johnson (7)	Purdue (3/9)	5th	1	4	R	54.	Frank (3)	* N.C. State (4/5)	3rd	2	1	R	94. Baker (24)	\$ Georgia Southern (5/3) 4th	2	1	R
15	. Schmidt (2)	Purdue (3/9)	5th	1	1	R	55.	Baker (12)	* N.C. State (4/7)	7th	1	2	R	95. Greene (24)	\$ Georgia Southern (5/3) 5th	2	2	R
16	. Hourigan (1)	Georgia Southern (3/12)	2nd	0	1	R	56.	Schmidt (7)	* N.C. State (4/7)	7th	1	2	R	96. Frank (4)	\$ Georgia Southern (5/3) 7th	2	2	R
17	. Schmidt (3)	Georgia Southern (3/12)	2nd	2	1	R	57.	Mahoney (5)	Georgia (4/10)	8th	2	2	R	97. Schmidt (10)	\$ East Carolina (6/1) 6th	0	2	R
18	. Johnson (8)	Georgia Southern (3/12)	4th	0	1	L	58.	Mahoney (6)	* North Carolina (4/12	3rd	0	1	R	98. Green (2)	\$ East Carolina (6/2) 1st	0	1	R
19	. Greene (3)	Georgia Southern (3/12)	6th	2	1	L	59.	Baker (13)	* North Carolina (4/14	4th	0	4	L	99. Johnson (21)	\$ East Carolina (6/2) 6th	2	3	R
20	. Greene (4)	Georgia Southern (3/13)	2nd	2	4	R	60.	Baker (14)	Western Carolina (4/16) 1st	2	2	R	100. Schmidt (11)	\$ East Carolina (6/2) 6th	2	2	R
21	. Baker (3)	Georgia Southern (3/13)	4th	1	3	R	61.	Johnson (14)	Western Carolina (4/16) 3rd	0	2	R	101. Baker (25)	¶Arkansas (6/7)	8th	2	2	R
22	. Hourigan (2)	South Alabama (3/15)	5th	1	1	R	62.	Johnson (15)	Western Carolina (4/16) 6th	2	2	R	102. Green (3)	¶Arkansas (6/8)	1st	0	1	R
23	. Greene (5)	South Alabama (3/15)	8th	2	3	L	63.	Greene (11)	Western Carolina (4/16) 7th	1	3	R	103. Greene (25)	¶ Arkansas (6/8)	3rd	2	2	R
24	. Greene (6)	South Alabama (3/16)	1st	2	1	R	64.	Johnson (16)	South Carolina (4/17) 2nd	1	1	L	104. Johnson (22)	¶ Arkansas (6/8)	4th	0	1	R
25	. Greene (7)	South Alabama (3/16)	3rd	1	1	R		Greene (12)	South Carolina (4/17) 6th	2	1	R	105. Johnson (23)	¶ Arkansas (6/9)	8th	0	1	R
26	. Hourigan (3)	South Alabama (3/17)	4th	1	2	R	66.	Baker (15)	* Duke (4/20)	5th	2	2	R	106. Green (4)	¶Arkansas (6/9)	9th	2	1	R
27	. Greene (8)	South Alabama (3/17)	8th		2	R		Hourigan (6)	* Duke (4/20)	7th	2	2	R	107. Greene (26)	¶ Arkansas (6/9)	9th	2	1	R
28	. Johnson (9)	UNC Asheville (3/19)	1st		3	R		Greene (13)	Furman (4/23)	1st	0	3	R	108. Green (5)	! Nebraska (6/14)	6th	0	3	R
	. Mahoney (2)	UNC Asheville (3/19)	5th	2	1	R		Baker (16)	Furman (4/23)	8th	2	2	R	109. Greene (27)	!Nebraska (6/14)	7th	2	3	L
	. Baker (4)	UNC Asheville (3/19)	6th		1	L		Greene (14)	* Georgia Tech (5/4	,	1	2	L	110. Johnson (24)	! Georgia Tech (6/16	,	1	1	R
	. Hourigan (4)	UNC Asheville (3/19)	6th		2	L		Johnson (17)	* Georgia Tech (5/4	·	2	1	L	111. Green (6)	South Carolina (6/19	<i>'</i>	0	1	R
32	. Baker (5)	UNC Asheville (3/19)	7th	1	3	R		Greene (15)	* Georgia Tech (5/5) 1st	2	1	R	112. Johnson (25)	South Carolina (6/19) 3rd	1	2	R
	. Hourigan (5)	Maine (3/21)	2nd		2	R		Greene (16)	* Virginia (5/11)	8th	1	2	R						_
	. Schmidt (4)	Maine (3/21)	6th		2	R		Schmidt (8)	* Virginia (5/12)	2nd	0	1	L	0	ason; + - ACC Touri				
	. Johnson (10)	Maine (3/22)	5th		3	L		Greene (17)	* Virginia (5/12)	3rd	0	1	L		AA Regional at Cle				
	Coder (1)	Maine (3/22)	5th		3	L		Baker (17)	* Virginia (5/12)	3rd	0	1	L		Clemson, SC; ! - Col	•			
37	. Mahoney (3)	Maine (3/22)	7th	1	3	R	77.	Schmidt (9)	* Virginia (5/12)	3rd	1	2	L	Omaha, NE; ⁺ - 1;	Solo, 22-run, 33-	run, 4	Grar	nd Sla	am;
	Valiente (1)	Maine (3/22)	7th	1	2	R		Baker (18)	* Virginia (5/12)	9th	1	3	R		t weather, game wa			-	

Maine (3/23)

6th 0 1

R

79. Baker (19)

39. Johnson (11)

* Virginia (5/13)

0 2 L

5th

31; Note: Bold denotes a Clemson home game.



2002 Game-By-Game Batting

		Pakan	DoMaina	Evanc	Enank	Croon	Croone	Hourigan	lohncon	Mahanay	Millon	Durik	Schmidt	Clovin	Triplatt	Valianta
Date	Opponent	abrhbi	DeMaino abrhbi	Evans abrhbi	Frank abrhbi	abrhbi	Greene abrhbi	abrhbi	abrhbi	abrhbi	Miller abrhbi	abrhbi	Schmidt abrhbi	abrhbi	Triplett abrhbi	abrhbi
2-22	Auburn	•4-2-2-3	•3-0-1-0		•4-1-1-0		•4-1-2-2		•4-2-3-1			•3-1-1-0	•4-0-1-0	•3-0-1-0	•3-0-1-1	
2-23	Auburn	•3-2-1-2			•4-1-2-0	•3-0-1-1	•4-1-2-1	•4-0-2-2	•2-1-0-0	1-0-0-0		•3-0-0-0	•3-1-1-2	•5-2-3-0		
2-24	Auburn	•3-0-2-3	•3-2-1-0	•2-0-0-0	•4-0-1-1	1-0-0-0	•3-1-0-1		•3-0-0-0	•2-1-1-1		0-1-0-0	•4-0-0-0	1-1-1-0	•2-0-0-0	
3-1	College of Charleston	•6-1-1-0	•3-1-1-0	1-0-0-0	•3-1-2-1	•3-1-2-1	•3-3-1-1		•4-2-2-1	1-0-0-0		•5-1-2-1	•6-3-4-6	•5-1-4-2	1-0-0-0	
3-2 3-3	South Carolina South Carolina	•3-3-1-0 • 4-1-1-1	2-0-1-2 • 2-0-0-1		•4-2-1-0 • 5-2-1-1	2-0-1-0 •2-1-1-1	•5-1-2-2 • 4-2-4-1	•3-0-0-0	•2-1-1-2 • 5-2-3-4			•5-1-1-0 • 4-0-0-0	•3-1-1-2 • 4-1-1-0	•5-0-0-0 • 5-2-2-0	1-0-0-0	
3-5	College of Charleston	•2-2-0-1	•3-1-1-0	1-0-0-0	•3-1-2-1	1-1-1-1	•4-2-4-1	•3-0-0-0	•5-2-3-4	•4-2-1-1			•2-0-0-0	•2-1-2-0	2-0-1-0	2-1-1-0
3-8	Purdue	•4-0-0-0	•3-1-1-0		•4-1-3-2	•2-0-0-0	•4-1-2-2	2-0-1-0	•2-0-1-0			•3-1-0-1	•3-0-1-0	•3-1-1-0		1-0-0-0
3-9	Purdue	•4-1-1-1			•5-0-1-0		•5-1-2-0	•3-1-0-0	•3-2-1-4	•3-0-0-0			•4-2-2-2	•4-2-3-1		•3-0-1-1
3-10	Purdue	•3-1-0-0	•3-0-0-0		•4-0-0-0		•4-0-3-0	1-0-0-0	•2-1-1-1			•3-0-0-0	•3-1-1-0	•2-1-0-0	•3-0-1-1	
3-12	Georgia Southern	•4-1-2-4		1-1-0-0	•2-2-1-0	•1-1-0-0	•5-2-5-3	•4-2-3-1	•7-1-2-2	3-1-1-1		•2-1-1-2	•4-2-2-1	•3-1-1-1	2-2-2-2	2-0-1-0
3-13 3-15	Georgia Southern South Alabama	•3-1-1-3 •4-2-1-0	•3-2-0-0	1-0-0-0 0-0-0-0	•3-1-2-1 •5-1-2-1	0-0-0-0	•4-2-3-5 •5-1-2-4	•3-0-0-0 •4-2-2-3	•3-0-1-0 •4-2-2-1	•2-1-0-0 1-1-1-1	1-0-0-0	0-0-0-0 •3-1-2-0	•4-1-1-0 •3-1-0-0	•3-1-1-0 •4-1-1-0	1-0-0-0 1-1-1-0	0-0-0-0 •2-0-0-0
3-15	South Alabama	•5-0-0-0	0-0-0-0		•4-0-0-0	1-0-0-0	•4-2-3-2	•3-1-2-0	•5-0-1-1	•2-0-0-0	1-0-0-0	2-0-1-1	•5-0-1-0	•5-0-2-0	1-1-1-0	-2-0-0-0
3-17	South Alabama	•4-1-0-0	•4-1-1-0	0-1-0-0	•5-2-2-3	1-1-1-0	•4-2-3-3	•2-1-1-2	•4-0-1-1	0-0-0-0		•2-1-0-0	•4-1-1-0	•3-0-0-0	1-0-0-0	0-0-0-0
3-19	North Carolina-Asheville	•5-3-3-6	•4-2-2-0	2-0-1-3	•4-2-3-2	2-0-0-0	•6-3-3-1	•6-2-2-3	•5-3-4-3	•4-2-3-1	2-0-0-0		•4-0-1-0	0-0-0-0	•3-0-0-0	2-2-2-1
3-21	Maine	•3-0-0-0	•3-1-1-0	0-0-0-0	•2-2-1-1	2-0-0-0	•4-0-2-2	•3-1-1-2	•4-1-1-1		2-0-0-0	•2-0-0-0	•4-2-2-2	•1-0-0-0	1-1-1-0	0-0-0-0
3-22	Maine	•4-2-1-0		1-0-0-0	•3-0-0-0	1-1-0-0	•2-2-0-0	•3-1-1-0	•5-1-2-4	•3-1-2-3	0-0-0-0	4440	•2-1-1-1	•3-0-0-0	0-1-0-0	1-1-1-2
3-23 3-26	Maine Coastal Carolina	•5-0-2-0 •3-2-1-3	•4-2-3-3 2-2-2-2	2-0-1-2	•5-0-3-1 •4-3-3-2	1-0-0-0 1-0-0-0	•3-1-1-2 •4-1-1-1	•3-1-1-0 •3-0-1-1	•4-1-1-1 •3-1-1-1		•2-0-0-0 1-2-1-0	1-1-1-0 •3-2-2-1	•4-1-2-0 •3-1-2-2	•4-2-1-1	•4-1-0-0 1-1-0-0	2-0-0-0
3-27	Coastal Carolina	•4-1-0-0	•2-1-1-0		•3-1-1-1		•3-1-1-0	•4-0-0-0	•2-0-1-0	•4-0-2-1			•3-0-0-2	•4-1-3-0		
3-29	* Maryland	•5-1-3-3	•5-1-1-0		•3-3-2-0	0-1-0-0	•5-2-2-2	•3-0-1-0	•4-2-2-1	•3-1-1-3	0-0-0-0		•4-2-2-3	•3-0-0-0	0-0-0-0	0-0-0-0
3-30	* Maryland [™]	•4-2-3-3	•1-2-1-2	0-0-0-0	•5-2-2-3	1-0-0-0	•5-2-3-1	•4-0-1-1	•5-1-3-1		2-1-0-0	•2-1-0-0	•5-3-2-2		•4-2-2-2	0-0-0-0
3-31	* Maryland	•4-1-1-0	•4-0-0-0		•3-0-1-1	0-0-0-0	•4-0-0-0	•4-1-2-0	•2-2-0-0	•3-1-2-2			•4-1-2-1	•2-1-1-1	1-0-0-0	0-0-0-0
4-2	East Tennessee State	•5-1-2-1		•5-1-1-1	•4-1-1-0	•1-2-1-2	•3-1-1-2		•2-0-1-0		•3-1-2-0		•4-0-0-0			•4-0-2-0
4-3 4-5	Winthrop * N.C. State	•4-4-3-5 •3-0-0-0	•4-0-1-0 •4-1-1-0		•4-1-1-0 •3-1-1-2	1-0-0-0 0-1-0-0	•4-1-1-0 •3-1-1-2	•3-0-1-0 •3-0-1-0	•3-0-0-0 •2-2-1-2	•3-0-0-0 1-0-0-0	0-0-0-0 •2-0-0-0		•2-0-1-1 •3-0-0-0		•4-0-1-0 •4-1-1-0	
4-6	*N.C. State	•1-0-0-0			•3-0-0-0		•4-0-2-0	•3-0-0-0	•4-0-1-0	•3-0-0-0			•3-0-0-0		•3-0-1-0	
4-7	* N.C. State	•5-1-3-3	•5-2-2-0		•5-0-1-0	0-0-0-0	•5-2-3-2	•3-1-0-0	•5-2-2-0			•3-0-0-1	•5-2-3-2		•3-0-2-2	
4-9	Georgia	•4-1-2-0	1-0-0-0		•4-0-2-0		•4-1-0-0	•4-0-0-0	•4-1-2-1			•2-0-0-0	•4-1-1-0	•4-0-0-0	1-0-0-0	•3-0-2-2
4-10	Georgia	•4-1-2-0	2-0-0-0		•4-0-1-1		•5-0-1-1	•3-0-1-1	•4-0-1-0	•4-1-1-2				•4-2-2-0	•4-1-3-1	•2-0-1-0
4-12	* North Carolina * North Carolina	•4-1-1-2			•5-3-2-0		•5-3-3-0	•6-0-1-1	•4-1-3-2	•4-1-1-1		0-0-0-0	•5-0-1-2	•6-1-2-1	•4-0-1-1	
4-13 4-14	*North Carolina	•3-0-0-0 •4-1-1-4	•5-0-1-0	1-0-0-0	•4-1-1-0 •4-1-1-0		•5-1-2-0 •3-1-0-0	 1-0-1-1	•3-0-1-0 •4-0-0-0	1-0-0-0	•2-0-0-0	•3-0-1-1	•3-1-0-1 •3-1-1-0	•3-1-1-1 •4-1-1-0	•4-0-0-0 •3-0-1-0	•2-0-0-0
4-16	Western Carolina	•3-3-2-2	•6-1-3-2	•3-0-1-0	•5-1-1-0	0-0-0-0	•5-2-2-3	•5-1-2-0	•3-2-2-4		0-0-0-0	•5-0-1-0		0-0-0-0	0-1-0-0	
4-17	South Carolina	•5-0-0-0	1-0-0-0		•5-0-1-1		•3-1-1-1	•4-1-1-0	•3-1-1-1	•3-0-1-1				•4-0-1-1		•3-1-1-0
4-19	* Duke	•3-0-1-1	•5-1-2-1	0-0-0-0	•5-2-2-1	1-0-0-0	•4-0-1-1	•4-1-2-0	•4-0-0-0	•3-1-1-0		0-0-0-0		•3-0-0-0		1-0-1-1
4-20	*Duke	•4-2-1-2	•2-0-0-0		•5-1-3-0		•5-0-2-0	•3-1-2-2	•4-0-0-0		1-0-1-0	•3-0-0-0			•5-0-2-0	•4-0-2-0
4-21	*Duke	•4-0-3-0	0-0-0-0		•4-1-2-0		•4-1-3-0	•3-0-0-0	•4-0-1-1	•2-0-0-0		2-0-0-0		•4-0-0-0		•5-0-0-0
4-23 4-24	Furman South Carolina	• 5-2-2-3 1-0-0-0	•0-1-0-0	3-0-2-1	•2-1-1-0 •3-1-3-3	1-0-0-0	• 4-2-2-5 •2-0-1-0	0-0-0-0 •3-0-0-0	• 4-2-2-1 •3-0-0-0	0-0-0-0 •3-0-0-0	•2-2-0-0		• 6-2-3-0 •4-0-1-0	• 3-1-1-0 •4-2-2-0	• 5-2-2-3 •4-0-0-0	3-2-2-2 •3-1-1-0
4-26	*Wake Forest		•5-0-2-0		•5-0-0-0		•4-1-3-0	•5-0-2-1	•4-1-1-0	•2-0-0-0			•3-0-0-0	•4-0-0-0	•3-0-0-0	
4-27	* Wake Forest		1-0-0-0		•4-0-0-0		•2-1-1-1	•4-0-0-0	•4-0-1-1		•3-1-2-1	0-0-0-0	•3-1-1-0	•3-1-1-1	•2-1-1-0	•5-0-1-1
4-28	* Wake Forest		•3-0-0-0		•4-2-2-0		•4-1-3-0	•4-0-0-0	•2-0-1-2	•4-0-1-1			•4-0-1-0	•4-0-2-0	•4-1-2-0	
5-4	* Georgia Tech	•4-0-2-1			•6-2-3-2	0-0-0-0	•5-2-4-5	•5-0-0-0	•6-1-3-3	•4-2-1-1			•6-1-1-0		•4-2-2-0	•4-2-1-0
5-5 5-6	* Georgia Tech * Georgia Tech	•4-0-3-1 •4-0-0-0	•5-1-1-0 1-0-0-0	1-0-0-0	•5-1-2-0 •4-0-0-0	1-0-0-0 2-0-0-0	•3-2-3-2 •3-0-1-0		•1-1-0-0 •4-0-3-0		•4-1-2-0 •4-0-1-0		•5-0-1-0 •4-0-0-0	•5-0-1-1 •4-0-1-0	•4-0-0-0 •3-0-2-0	•2-0-0-0
5-8	Wofford	•3-1-1-3	0-0-0-0	0-0-0-0	• 4-2-2-0	2-0-0-0 1-0-0-0	• 4-2-2-1	•4-0-1-1	•2-1-1-0	•3-0-0-0		0-0-0-0	•3-0-2-2	•4-0-1-0 •4-1-2-0	•5-2-2-1	•2-0-0-0
5-9	Elon	•3-0-0-0	1-1-1-0		•4-1-1-1	•3-1-2-2	•4-1-1-0	•3-1-0-0	•5-0-2-3	1-0-0-0	•3-1-1-0	0-0-0-0	•2-0-0-0		•3-0-2-0	
5-11	* Virginia	•3-3-2-1	•4-0-0-0	1-0-1-2	•5-0-0-0	2-1-1-1	•5-3-3-2		•5-1-1-0	1-1-1-0		•3-0-0-1	•4-1-2-3	•4-2-3-4	•0-3-0-1	
	* Virginia	•5-3-2-4	1-0-0-0	1-1-0-0	•5-0-0-0	1-0-1-1	•3-4-3-1		•6-1-3-1	•3-0-0-0	2-0-1-1		•5-3-5-4	•5-2-1-1	•4-1-2-0	
	* Virginia	•4-1-1-2	0-0-0-0		•4-2-3-0	1-0-0-0	•4-1-2-1	•4-0-3-0	•3-0-0-1			•4-0-0-0	•3-0-0-0	•4-1-1-0	•3-0-0-0	
5-15 5-17	Western Carolina * Florida State	•5-2-2-1 • 5-0-2-0	•5-2-2-2		•5-2-3-2 • 4-1-0-0		•5-2-2-4 • 5-2-3-2		•3-1-1-2 • 4-0-2-0			•3-1-0-0 • 4-0-1-0	•4-1-1-0 • 4-0-2-1	•4-1-1-0 • 4-0-0-0	•4-0-0-0 • 5-0-1-0	•4-0-0-0
	* Florida State	•4-1-1-1	•5-0-1-0		•5-0-0-0	0-0-0-0	•4-1-1-0			•3-0-0-0	1-0-0-0		•4-0-2-1	•4-1-1-0	•3-0-0-0	
	* Florida State	•3-0-1-0			•4-0-0-1	•3-0-1-0	•4-1-1-1		•4-0-0-0				•4-0-2-0		•2-1-0-0	•4-0-1-1
5-22	+ Georgia Tech	•4-2-1-0			•5-1-1-0		•3-3-2-2		•5-1-3-3		0-0-0-0	•4-0-1-0	•5-0-0-0	•4-1-0-0	•3-1-1-0	•5-1-2-2
	+ Florida State	•4-0-0-0			•4-0-0-0		•4-0-1-0		•4-1-2-0			•3-1-0-0	•4-0-0-0	•4-1-1-1	•4-1-2-0	•4-0-1-1
	+N.C. State	•5-0-4-2	1-0-0-0		•5-2-3-0		•3-1-1-0		•3-0-2-2	•2-0-0-0		0-0-0-0	•5-0-0-0	•3-1-0-0	•5-0-2-0	•5-1-1-1
	+ Wake Forest + Florida State	•3-2-2-3 •4-0-1-0			•4-1-1-2 •4-0-0-0	1-0-0-0 •3-0-0-0	•3-2-2-0 •4-0-2-0		•4-1-2-3 •4-1-3-1			•4-1-2-0 •3-0-0-0	•4-0-0-0 •3-0-1-0	•4-0-0-0 •3-0-0-0	•2-0-0-0	•4-1-1-0 •4-0-1-0
	\$Georgia Southern	•4-0-1-0 • 5-2-2-3	1-1-0-0	0-0-0-0	•4-0-0-0 • 5-2-2-3		•4-0-2-0 • 5-3-5-3		•4-1-3-1 • 4-1-1-0	2-0-1-1			•3-0-1-0 • 4-1-1-1	•3-0-0-0 • 2-1-0-0	2-1-1-1	•4-0-1-0 •3-1-0-0
	\$East Carolina	•4-0-1-0	1-0-0-0		•5-0-2-0	•3-2-2-0	•3-0-1-0		•3-1-0-0				•4-1-2-2	•3-0-0-0	0-0-0-0	•3-0-0-0
	\$East Carolina	•3-2-0-1	2-1-1-0	2-0-0-0	•2-1-1-1		•5-3-2-1		•3-3-3-5	2-1-2-0	2-0-1-0	•3-1-0-0		2-0-0-1	•1-1-0-2	
	¶Arkansas	•5-1-2-2			•5-0-2-0	•4-1-1-0	•5-1-1-2		•4-1-2-0				•5-0-1-2	•2-0-1-0	1-0-0-0	•5-1-2-0
	¶ Arkansas	•4-1-1-0			•4-0-1-0	•4-1-2-1	•5-2-3-2		•5-1-1-1			•3-0-1-1	•4-1-2-3	•2-1-1-0	1-0-0-0	•4-1-2-0
	¶Arkansas	• 5-0-2-1 •4-1-1-1			• 4-1-1-0 •3-1-0-0	• 4-1-1-1 •5-3-3-3	• 4-2-2-3 •5-1-3-5		• 5-1-2-1 •5-0-1-1			• 4-0-0-0 •3-2-0-0	• 3-1-2-0 •3-0-0-0	• 4-1-1-1 •2-3-1-1		• 4-0-0-0 •4-0-1-0
	! Nebraska ! Georgia Tech	•4-1-1-1 •5-1-1-3	1-0-0-0		•3-1-0-0 •4-1-1-1	•5-3-3-3 •5-0-1-0	•5-1-3-5 •4-1-0-0		•3-3-3-2				•3-0-0-0 •3-0-0-0	•2-3-1-1 •4-1-1-2		•4-0-1-0 •3-1-2-1
6-19	South Carolina	•5-1-0-0			•3-0-0-0	•3-1-1-1	•3-1-1-0		•3-1-1-2				•3-0-2-0	•4-0-0-0	1-0-0-0	•5-0-3-1
	South Carolina	•3-0-1-1	1-1-1-0	1-0-0-0	•3-0-1-0				•3-0-0-0		1-0-1-0		•4-0-0-0			•3-0-0-0

* - ACC regular season; + - ACC Tournament at Saint Petersburg, FL; \$ - NCAA Regional at Clemson, SC; ¶ - NCAA Super Regional at Clemson, SC; ! - College World Series at Omaha, NE; • - start; ^M - due to inclement weather, game was completed on Mar. 31; Note: **Bold** denotes a Clemson home game.



Career Game-By-Game Pitching



	200	0 • Fr						
Date	Opponent	IP	н	R	ER	BB	SO D	ес
1-30	DB Central Florida	^1.0	0	0	0	0	1	
2-18	Old Dominion	1.0	0	0	0	0	1	
2-26	James Madison	0.2	1	2	2	1	0	
3-17	* Maryland	0.0	1	4	4	2	0	
3-22	North Carolina-Charlotte	1.0	0	0	0	2	1	
3-29	Georgia	^2.0	4	1	1	0	1	
4-5	Furman	2.1	2	1	1	1	0	
4-18	Elon	1.0	1	0	0	1	0	
4-26	Western Carolina	^1.0	1	1	1	1	0	

	2002	• *Sc) .					
Date	Opponent	IP	н	R	ER	BB	SO De	ec
3-6	College of Charleston	1.0	0	0	0	0	0	
3-21	Maine	1.0	0	0	0	1	0	
4-7	* N.C. State	^1.0	0	0	0	0	0	
4-16	Western Carolina	0.1	3	1	1	0	0	

#35 Thomas Boozer, LHP

1999 • Fr.

	199		•						
Date	Opponent	IP	н	R	ER	BB	so	Dec	
2-12	Kansas State	^4.1	5	2	2	0	2	w	
2-25%	6 Washington	^1.0	0	0	0	0	0	S	
2-27 %	% Nevada	•4.2	6	7	7	1	7	L	
3-3	The Citadel	2.0	5	3	3	1	0	L	
3-6	Liberty (2)	•7.1	7	3	1	3	5	w	
3-13	George Mason (2)	^2.0	1	0	0	0	3		
3-17	East Carolina	•0.1	4	4	4	2	0	L	
3-24	Wofford	•5.0	6	2	2	4	1	w	
4-1	East Tennessee State	•5.0	5	1	1	4	0	w	
4-7	Western Carolina	•5.0	10	6	6	2	6	w	
4-13	Furman	•3.0	9	6	6	3	3	**	
	* North Carolina	^1.0	0	0	0	0	2		
	+ Maryland	4.0	3	0	0	3	2	W	
	\$ Southwest Missouri State	2.2	5	6	6	2	2		
6-4	¶Texas A&M	^1.2	1	0	0	1	1		
	2000) • Sc							
Date	Opponent	IP	,. Н	R	FP	вв	so	Dec	
	[®] Central Florida	•5.1	7	к 3	3	2	30	L	
2-20	Old Dominion	•5.1 ^1.0	Ó	ა 0	0 0	2	3 2	L	
				-	-	-	-		
2-27	James Madison	1.0	2	1	1	0	0		
3-3	Nevada-Las Vegas	^1.0	0	0	0	0	2		
3-5	Nevada-Las Vegas	0.2	0	1	0	1	1		
3-8	William & Mary	^1.0	2	1	1	0	0		
3-14	East Carolina	1.0	1	0	0	1	1		
	* Maryland (2)	1.0	1	1	1	1	0		
3-25	The Citadel	0.2	0	0	0	0	0		
3-26	The Citadel	2.0	1	0	0	1	0		
3-29	Georgia	0.2	1	1	1	1	1		
3-31	* North Carolina	0.0	1	2	2	0	0		
4-7	* N.C. State	^1.0	3	1	1	0	0		
4-9	* N.C. State	0.1	0	0	0	0	0		
4-12	South Carolina	2.1	2	1	1	2	2		
4-15	* Wake Forest (1)	^0.1	0	0	0	0	0	w	
	* Wake Forest (2)	1.0	1	0	0	0	1		
4-19	South Carolina	0.1	1	0	0	0	1		
4-21	* Duke	0.0	1	0	0	0	0		
	* Georgia Tech	0.1	0	1	1	1	1		
5-6	* Florida State	0.2	Ō	0	0	0	1		
5-13	* Virginia (2) ^v	^1.1	0	0	0	1	0		
	+ Georgia Tech	0.0	1	0	0	1	0		
6-11	! Stanford	0.0	1	0	0	0	0		
0-11	Stanioru	0.1		0	0	0	0		
	200	1 • Jr							
Date	Opponent	IP	н	R	ER	ΒВ	so	Dec	
2-17	Richmond	1.2	2	0	0	0	2		
2-22%	6 Nevada-Las Vegas	0.0	2	2	2	0	0		
	6 Oregon State	^3.0	1	0	0	0	1		
3-7	College of Charleston	0.2	1	1	1	0	2		
3-11	Ohio	1.1	1	0	0	0	0	w	
3-16	Maryland	2.2	3	0	0	2	0	-	
3-21	Old Dominion	0.2	1	0	0	0	0		
	* Wake Forest	^1.0	0	0	0	1	2		
3-23	Georgia	0.1	1	1	1	0	1		
5-20	Georgia	0.1		1		0			

3-31 New Tork Tech	1.0	1	0	0	1	0	
4- 4 Winthrop	0.0	0	1	1	1	0	
4-8 * Florida State	3.2	1	0	0	0	2	
4-10 Coastal Carolina	3.0	1	1	0	1	1	
4-15 * Duke	2.2	2	0	0	0	0	
4-18 South Carolina	1.1	2	2	2	2	1	
4-22 * Georgia Tech	•3.2	5	3	2	3	3	
4-27 * North Carolina	1.0	1	0	0	0	1	w
4-28 * North Carolina	0.0	2	2	1	0	0	
5- 5 * N.C. State (1)	0.0	0	0	0	0	0	
5-9 Furman	0.1	3	3	3	0	0	
5-13 * Virginia	1.0	2	0	0	0	0	
5-16 + Virginia	0.1	0	0	0	0	0	
6- 2 ¶Miami (FL)	0.0	1	2	1	1	0	
	0.0		2			0	
200	2 • Sr						
			-			~~ .	_
Date Opponent	IP	н		ER			Dec
2-24 Auburn	0.1	0	0	0	0	1	
3-3 South Carolina	0.2	0	0	0	0	0	
3-12 Georgia Southern	^3.0	4	4	2	0	2	S
3-15 South Alabama	0.1	0	0	0	0	1	
3-23 Maine	1.0	1	0	0	0	0	
3-27 Coastal Carolina	2.0	2	0	0	0	0	
3-31 * Maryland	3.0	1	0	0	0	1	
4- 5 * N.C. State	0.2	2	2	2	1	1	
4- 5 N.C. State 4- 7 * N.C. State	1.0	1	0	0	ò	0	
		-					
	0.1	1	0	0	0	0	
4-14 * North Carolina	0.0	1	1	1	0	0	
4-16 Western Carolina	^3.1	2	1	1	1	2	w
4-20 * Duke	^3.2	0	0	0	1	4	S
4-26 * Wake Forest	0.1	1	1	1	0	0	
4-27 * Wake Forest	3.1	5	1	1	0	4	
5- 4 * Georgia Tech	0.2	1	3	0	2	2	
5- 6 * Georgia Tech	0.2	2	1	1	0	0	
5-8 Wofford	3.0	3	0	0	0	1	
5-13 * Virginia	0.2	4	3	3	0	0	
5-18 * Florida State	^4.1	3	2	2	Õ	7	
5-23 + Florida State	^3.0	3	3	3	1	3	ç
5-23 + Florida State 5-25 + Wake Forest	^3.0 ^3.1	3 6	3 1	3 1	1 0	3 2	s
5-23 + Florida State 5-25 + Wake Forest 6- 2 \$East Carolina	^3.0 ^3.1 1.0	3 6 1	3 1 0	3 1 0	1 0 1	3 2 0	S
5-23 + Florida State 5-25 + Wake Forest 6- 2 \$East Carolina 6- 7 ¶Arkansas	^3.0 ^3.1 1.0 2.2	3 6 1 5	3 1 0 2	3 1 0 2	1 0 1 0	3 2 0 1	S
5-23 + Florida State 5-25 + Wake Forest 6- 2 \$East Carolina 6- 7 ¶Arkansas 6-14 !Nebraska	^3.0 ^3.1 1.0 2.2 1.2	3 6 1 5 3	3 1 0 2 3	3 1 0 2 3	1 0 1 0 2	3 2 0 1 0	S
5-23 + Florida State 5-25 + Wake Forest 6- 2 \$East Carolina 6- 7 ¶Arkansas	^3.0 ^3.1 1.0 2.2	3 6 1 5	3 1 0 2	3 1 0 2	1 0 1 0	3 2 0 1	S
5-23 + Florida State 5-25 + Wake Forest 6- 2 \$East Carolina 6- 7 ¶Arkansas 6-14 !Nebraska	^3.0 ^3.1 1.0 2.2 1.2	3 6 1 5 3	3 1 0 2 3	3 1 0 2 3	1 0 1 0 2	3 2 0 1 0	S
5-23 + Florida State 5-25 + Wake Forest 6- 2 \$East Carolina 6- 7 ¶Arkansas 6-14 !Nebraska	<pre>^3.0 ^3.1 1.0 2.2 1.2 0.0</pre>	3 6 1 5 3 2	3 1 0 2 3 2	3 1 0 2 3 2	1 0 1 0 2	3 2 0 1 0	S
5-23 + Florida State 5-25 + Wake Forest 6- 2 \$East Carolina 6- 7 ¶Arkansas 6-14 !Nebraska 6-19 !South Carolina #45 Ryan	^3.0 ^3.1 1.0 2.2 1.2 0.0	3 6 1 5 3 2	3 1 0 2 3 2	3 1 0 2 3 2	1 0 1 0 2	3 2 0 1 0	S
5-23 + Florida State 5-25 + Wake Forest 6- 2 \$East Carolina 6- 7 ¶Arkansas 6-14 !Nebraska 6-19 !South Carolina #45 Ryan 200	^3.0 ^3.1 1.0 2.2 1.2 0.0 Child	3 6 1 5 3 2 ds,	3 1 2 3 2 RH	3 1 2 3 2	1 0 1 0 2 0	3 2 0 1 0 0	
5-23 + Florida State 5-25 + Wake Forest 6- 2 \$East Carolina 6- 7 ¶Arkansas 6-14 !Nebraska 6-19 !South Carolina #45 Ryan 200 Date Opponent	^3.0 ^3.1 1.0 2.2 1.2 0.0 Child 0 ● Fr	з 6 1 5 2 ds,	3 1 2 3 2 RH	3 1 2 3 2 P	1 0 1 0 2 0	3 2 0 1 0 0	
5-23 + Florida State 5-25 + Wake Forest 6-2 \$East Carolina 6-7 ¶Arkansas 6-14 !Nebraska 6-19 !South Carolina #45 Ryan 200 Date Opponent 2-18 Old Dominion	^3.0 ^3.1 1.0 2.2 1.2 0.0 Child 0 ● Fr IP ^1.0	3 6 1 5 3 2 ds, H 0	3 1 2 3 2 RHI 0	3 1 2 3 2 P	1 0 1 0 2 0 8 B B 1	3 2 0 1 0 0	
5-23 + Florida State 5-25 + Wake Forest 6-2 \$East Carolina 6-7 ¶Arkansas 6-14 ! Nebraska 6-19 ! South Carolina #45 Ryan 200 Date Opponent 2-18 Old Dominion 2-26 James Madison	^3.0 ^3.1 1.0 2.2 1.2 0.0 Child 0 ● Fr IP ^1.0 1.0	3 6 1 5 3 2 ds, 1 0	3 1 2 3 2 RHI 0 0	3 1 2 3 2 P ER	1 0 1 0 2 0 8 BB 1 0	3 2 0 1 0 0 0 SO 0 0	
5-23 + Florida State 5-25 + Wake Forest 6-2 \$East Carolina 6-7 ¶Arkansas 6-14 !Nebraska 6-19 !South Carolina #45 Ryan 200 Date Opponent 2-18 Old Dominion 2-26 James Madison 3-10 Ohio (2)	^3.0 ^3.1 1.0 2.2 1.2 0.0 Child 0 ● Fr IP ^1.0 1.0 •4.1	3 6 1 5 3 2 ds, 1 5	3 1 2 3 2 RHI 0 0 1	3 1 2 3 2 P ER	1 0 1 0 2 0 8 BB 1 0 3	3 2 0 1 0 0 0 SOI	Dec
5-23 + Florida State 5-25 + Wake Forest 6-2 \$ East Carolina 6-7 ¶Arkansas 6-14 !Nebraska 6-19 !South Carolina #45 Ryan 200 Date Opponent 2-18 Old Dominion 2-26 James Madison 3-10 Ohio (2) 3-15 East Carolina	^3.0 ^3.1 1.0 2.2 1.2 0.0 Child 0 ● Fr IP ^1.0 1.0 •4.1 •4.2	3 6 1 5 3 2 ds, 1 5 6	3 1 2 3 2 RHI 0 1 6	3 1 2 3 2 P ER 0 0 6	1 0 1 0 2 0 8 B B 1 0 3 2	3 2 0 1 0 0 0 50 0 4 1	Dec
5-23 + Florida State 5-25 + Wake Forest 6-2 \$ East Carolina 6-7 ¶Arkansas 6-14 !Nebraska 6-19 !South Carolina #45 Ryan 200 Date Opponent 2-18 Old Dominion 2-26 James Madison 3-10 Ohio (2) 3-15 East Carolina 3-22 North Carolina-Charlotte	^3.0 ^3.1 1.0 2.2 1.2 0.0 Child 0 ● Fr IP ^1.0 1.0 •4.1 •4.2 •5.0	3 6 1 5 3 2 ds, 1 5 6 3	3 1 2 3 2 RH 0 1 6 1	3 1 2 3 2 P ER 0 0 0 6 1	1 0 1 0 2 0 8 BB 1 0 3 2 2 2	3 2 0 1 0 0 50 1 0 4 1 1	Dec
5-23 + Florida State 5-25 + Wake Forest 6- 2 \$ East Carolina 6- 7 ¶Arkansas 6-14 ! Nebraska 6-19 ! South Carolina #45 Ryan 200 Date Opponent 2-18 Old Dominion 2-26 James Madison 3-10 Ohio (2) 3-15 East Carolina 3-22 North Carolina-Charlotte 3-29 Georgia	^3.0 ^3.1 1.0 2.2 1.2 0.0 Child 0 ● Fr IP ^1.0 1.0 •4.1 •4.2 •5.0 0.2	3 6 1 5 3 2 ds, H 0 1 5 6 3 0	3 1 2 3 2 RHI 0 1 6 1 3	3 1 2 3 2 P ER 0 0 0 6 1 2	1 0 1 0 2 0 8 B B 1 0 3 2 2 2	3 2 0 1 0 0 0 5 0 1 0 0 4 1 1 0	Dec
5-23 + Florida State 5-25 + Wake Forest 6-2 \$ East Carolina 6-7 ¶Arkansas 6-14 !Nebraska 6-19 !South Carolina #45 Ryan 200 Date Opponent 2-18 Old Dominion 2-26 James Madison 3-10 Ohio (2) 3-15 East Carolina 3-22 North Carolina-Charlotte	^3.0 ^3.1 1.0 2.2 1.2 0.0 Child 0 ● Fr IP ^1.0 1.0 •4.1 •4.2 •5.0	3 6 1 5 3 2 ds, 1 5 6 3	3 1 2 3 2 RH 0 1 6 1	3 1 2 3 2 P ER 0 0 0 6 1	1 0 1 0 2 0 8 BB 1 0 3 2 2 2	3 2 0 1 0 0 50 1 0 4 1 1	Dec
5-23 + Florida State 5-25 + Wake Forest 6- 2 \$ East Carolina 6- 7 ¶Arkansas 6-14 ! Nebraska 6-19 ! South Carolina #45 Ryan 200 Date Opponent 2-18 Old Dominion 2-26 James Madison 3-10 Ohio (2) 3-15 East Carolina 3-22 North Carolina-Charlotte 3-29 Georgia	^3.0 ^3.1 1.0 2.2 1.2 0.0 Child 0 ● Fr IP ^1.0 1.0 •4.1 •4.2 •5.0 0.2	3 6 1 5 3 2 ds, H 0 1 5 6 3 0	3 1 2 3 2 RHI 0 1 6 1 3	3 1 2 3 2 P ER 0 0 0 6 1 2	1 0 1 0 2 0 8 B B 1 0 3 2 2 2	3 2 0 1 0 0 0 5 0 1 0 0 4 1 1 0	Dec
5-23 + Florida State 5-25 + Wake Forest 6-2 \$ East Carolina 6-7 ¶Arkansas 6-14 ! Nebraska 6-19 ! South Carolina #45 Ryan 200 Date Opponent 2-18 Old Dominion 2-26 James Madison 3-10 Ohio (2) 3-15 East Carolina 3-22 North Carolina 3-29 Georgia 4-4 Western Carolina	^3.0 ^3.1 1.0 2.2 1.2 0.0 Child 0 ● Fr IP ^1.0 1.0 •4.1 •4.2 •5.0 0.2 •4.2	3 6 1 5 3 2 ds, H 0 1 5 6 3 0 5	3 1 2 3 2 RHI 0 1 6 1 3 4	3 1 2 3 2 P ER 0 0 0 6 1 2 2	1 0 1 0 2 0 8 B B 1 0 3 2 2 2 2 2	3 2 0 1 0 0 0 5	Dec L W
5-23 + Florida State 5-25 + Wake Forest 6-2 \$ East Carolina 6-7 ¶Arkansas 6-14 ! Nebraska 6-19 ! South Carolina #45 Ryan 200 Date Opponent 2-18 Old Dominion 2-26 James Madison 3-10 Ohio (2) 3-15 East Carolina 3-22 North Carolina-Charlotte 3-29 Georgia 4-4 Western Carolina	^3.0 ^3.1 1.0 2.2 1.2 0.0 Child 0 ● Fr IP ^1.0 1.0 •4.1 •4.2 •5.0 0.2 •4.2 •6.0	3 6 1 5 3 2 ds, 1 5 6 3 0 5 7	3 1 2 3 2 RHI 0 1 6 1 3 4 4	3 1 2 3 2 P ER 0 0 0 6 1 2 2 4	1 0 1 0 2 0 8 B B 1 0 3 2 2 2 2 2 2 2	3 2 0 1 0 0 0 5 3	Dec L W
5-23 + Florida State 5-25 + Wake Forest 6-2 \$East Carolina 6-7 ¶Arkansas 6-14 ! Nebraska 6-19 ! South Carolina #45 Ryan 200 Date Opponent 2-18 Old Dominion 2-26 James Madison 3-10 Ohio (2) 3-15 East Carolina 3-22 North Carolina 3-22 Sorth Carolina 3-29 Georgia 4-4 Western Carolina 4-11 Georgia 4-18 Elon	^3.0 ^3.1 1.0 2.2 1.2 0.0 Child 0 ● Fr IP ^1.0 1.0 •4.2 •5.0 0.2 •4.2 •6.0 •6.0	3 6 1 5 3 2 ds, 1 5 6 3 0 5 7 3	3 1 2 3 2 RHI 0 1 6 1 3 4 4 1	3 1 2 3 2 P ER 0 0 0 6 1 2 2 4 0	1 0 1 0 2 0 8 B 1 0 3 2 2 2 2 2 2 4	3 2 0 1 0 0 0 5 3 5	Dec L W
5-23 + Florida State 5-25 + Wake Forest 6-2 \$ East Carolina 6-7 ¶Arkansas 6-14 !Nebraska 6-19 !South Carolina #45 Ryan 200 Date Opponent 2-18 Old Dominion 2-26 James Madison 3-10 Ohio (2) 3-15 East Carolina 3-22 North Carolina-Charlotte 3-29 Georgia 4-4 Western Carolina 4-11 Georgia 4-18 Elon 4-23 *Duke 4-26 &Western Carolina	^3.0 ^3.1 1.0 2.2 1.2 0.0 • Frr IP ^1.0 • 4.1 • 4.2 • 5.0 0.2 • 4.2 • 6.0 0.1 • 6.0	3 6 1 5 3 2 ds, H 0 1 5 6 3 0 5 7 3 2	3 1 2 3 2 RHI 0 1 6 1 3 4 4 1 4	3 1 2 3 2 P ER 0 0 0 6 1 2 2 4 0 4	1 0 2 0 BB 1 0 3 2 2 2 2 2 4 2	3 2 0 1 0 0 0 5 3 5 0	Dec L W W
5-23 + Florida State 5-25 + Wake Forest 6-2 \$ East Carolina 6-7 ¶Arkansas 6-14 ! Nebraska 6-19 ! South Carolina #45 Ryan 200 Date Opponent 2-18 Old Dominion 2-26 James Madison 3-10 Ohio (2) 3-15 East Carolina 3-12 North Carolina 3-22 North Carolina 3-22 North Carolina 3-22 Sordi Carolina 3-23 Votth Carolina 4-4 Western Carolina 4-11 Georgia 4-18 Elon 4-23 * Duke 4-26 & Western Carolina 4-30 * Georgia Tech	^3.0 ^3.1 1.0 2.2 1.2 0.0 Child 0 • Fr IP ^1.0 1.0 •4.1 •4.2 •6.0 0.1 •6.0 1.2	3 6 1 5 3 2 ds, 1 5 6 3 0 5 7 3 2 5 1	3 1 2 3 2 RHI 0 0 1 6 1 3 4 4 1 4 3 0	3 1 2 3 2 P ER 0 0 6 1 2 2 4 0 4 1 0	1 0 1 0 2 0 8 B 1 0 3 2 2 2 2 2 2 2 4 2 0 0	3 2 0 1 0 0 0 5 0 4 1 1 0 5 3 5 0 4 1	Dec L W W
5-23 + Florida State 5-25 + Wake Forest 6-2 \$ East Carolina 6-7 ¶Arkansas 6-14 ! Nebraska 6-19 ! South Carolina #45 Ryan 200 Date Opponent 2-18 Old Dominion 2-26 James Madison 3-10 Ohio (2) 3-15 East Carolina 3-22 North Carolina 3-22 North Carolina 3-29 Georgia 4-4 Western Carolina 4-11 Georgia 4-18 Elon 4-23 * Duke 4-30 * Georgia Tech 5-8 * Florida State	^3.0 ^3.1 1.0 2.2 1.2 0.0 Child 0 • Frr IP ^1.0 •4.1 •4.2 •5.0 0.2 •4.2 •6.0 0.12 0.0	3 6 1 5 3 2 ds, H 0 1 5 6 3 0 5 7 3 2 5 1 0	3 1 2 3 2 RHI 0 1 6 1 3 4 4 1 4 3 0 0	3 1 2 3 2 P ER 0 0 6 1 2 2 4 0 4 1 0 0 0	1 0 1 0 2 0 BB 1 0 3 2 2 2 2 4 2 0 0 1	3 2 0 1 0 0 0 4 1 1 0 5 3 5 0 4 1 0	Dec W W W
5-23 + Florida State 5-25 + Wake Forest 6-2 \$ East Carolina 6-7 ¶Arkansas 6-14 ! Nebraska 6-19 ! South Carolina #45 Ryan 200 Date Opponent 2-18 Old Dominion 2-26 James Madison 3-10 Ohio (2) 3-15 East Carolina 3-22 North Carolina 3-22 North Carolina 3-22 North Carolina 3-23 Voth Carolina 4-4 Western Carolina 4-18 Elon 4-18 Elon 4-23 * Duke 4-26 & Western Carolina 4-30 * Georgia Tech 5-8 * Florida State 5-11 Liberty	^3.0 ^3.1 1.0 2.2 1.2 0.0 Chille 0 ● Frr IP ^1.0 1.0 •4.1 •4.2 •5.0 0.2 •4.2 •6.0 0.1 •6.0 0.1 2.00 •6.1	3 6 1 5 3 2 ds, H 0 1 5 6 3 0 5 7 3 2 5 1 0 6	3 1 2 3 2 RHI 0 1 6 1 3 4 4 1 4 3 0 0 6	3 1 2 3 2 P ER 0 0 6 1 2 2 4 0 4 1 0 0 6	1 0 1 0 2 0 BB 1 0 3 2 2 2 2 4 2 0 0 1 2	3 2 0 1 0 0 0 0 4 1 1 0 5 3 5 0 4 1 1 0 3	Dec L W W
5-23 + Florida State 5-25 + Wake Forest 6-2 \$ East Carolina 6-7 ¶Arkansas 6-14 ! Nebraska 6-19 ! South Carolina #45 Ryan 200 Date Opponent 2-18 Old Dominion 2-26 James Madison 3-10 Ohio (2) 3-15 East Carolina 3-22 North Carolina 3-22 North Carolina 3-22 North Carolina 3-29 Georgia 4-4 Western Carolina 4-11 Georgia 4-18 Elon 4-23 * Duke 4-26 * Western Carolina 4-30 * Georgia Tech 5-8 * Florida State 5-11 Liberty 5-20 + Georgia Tech	^3.0 ^3.1 1.0 2.2 1.2 0.0 Child 0 ● Frr IP ^1.0 1.0 •4.1 •4.2 •5.0 0.2 •6.0 0.1 •6.0 •6.1 •6.0	3 6 1 5 3 2 ds, ds, H 0 1 5 6 3 0 5 7 3 2 5 1 0 6 8	3 1 2 3 2 RHI R 0 1 6 1 3 4 4 1 4 3 0 0 6 4 4 3 0 0 6 4	3 1 2 3 2 P ER 0 0 6 1 2 2 4 0 4 1 0 6 4 1 0 6 4 1 0 6 4 1 0 0 6 1 0 0 0 0 0 0 0 0 0 0 0 0 0	1 0 1 0 2 0 BB 1 0 3 2 2 2 2 2 4 2 0 0 1 2 1	3 2 0 1 0 0 0 0 4 1 1 0 5 3 5 0 4 1 0 3 3	Dec W W W
5-23 + Florida State 5-25 + Wake Forest 6-2 \$ East Carolina 6-7 ¶Arkansas 6-14 ! Nebraska 6-19 ! South Carolina #45 Ryan 200 Date Opponent 2-18 Old Dominion 2-26 James Madison 3-10 Ohio (2) 3-15 East Carolina 3-22 North Carolina 3-22 North Carolina 3-22 North Carolina 3-23 Voth Carolina 4-4 Western Carolina 4-18 Elon 4-18 Elon 4-23 * Duke 4-26 & Western Carolina 4-30 * Georgia Tech 5-8 * Florida State 5-11 Liberty	^3.0 ^3.1 1.0 2.2 1.2 0.0 Chille 0 ● Frr IP ^1.0 1.0 •4.1 •4.2 •5.0 0.2 •4.2 •6.0 0.1 •6.0 0.1 2.00 •6.1	3 6 1 5 3 2 ds, H 0 1 5 6 3 0 5 7 3 2 5 1 0 6	3 1 2 3 2 RHI 0 1 6 1 3 4 4 1 4 3 0 0 6	3 1 2 3 2 P ER 0 0 6 1 2 2 4 0 4 1 0 0 6	1 0 1 0 2 0 BB 1 0 3 2 2 2 2 4 2 0 0 1 2	3 2 0 1 0 0 0 0 4 1 1 0 5 3 5 0 4 1 1 0 3	Dec W W W
5-23 + Florida State 5-25 + Wake Forest 6-2 \$ East Carolina 6-7 ¶Arkansas 6-14 ! Nebraska 6-19 ! South Carolina #45 Ryan 200 Date Opponent 2-18 Old Dominion 2-26 James Madison 3-10 Ohio (2) 3-15 East Carolina 3-12 North Carolina-Charlotte 3-29 Georgia 4-4 Western Carolina 4-11 Georgia 4-18 Elon 4-23 * Duke 4-26 *Western Carolina 4-30 * Georgia Tech 5-8 * Florida State 5-11 Liberty 5-20 + Georgia Tech 6-11 ! Stanford	^3.0 ^3.1 1.0 2.2 1.2 0.0 Child 0 ● Frr IP ^1.0 1.0 •4.1 •4.2 •5.0 0.2 •6.0 0.1 •6.0 •6.1 •6.0	3 6 1 5 3 2 ds, . H 0 1 5 6 3 0 5 7 3 2 5 1 0 6 8 4	3 1 2 3 2 RHI R 0 1 6 1 3 4 4 1 4 3 0 0 6 4 4 3 0 0 6 4	3 1 2 3 2 P ER 0 0 6 1 2 2 4 0 4 1 0 6 4 1 0 6 4 1 0 6 4 1 0 0 6 1 0 0 0 0 0 0 0 0 0 0 0 0 0	1 0 1 0 2 0 BB 1 0 3 2 2 2 2 2 4 2 0 0 1 2 1	3 2 0 1 0 0 0 0 4 1 1 0 5 3 5 0 4 1 0 3 3	Dec W W W
5-23 + Florida State 5-25 + Wake Forest 6-2 \$ East Carolina 6-7 ¶Arkansas 6-14 ! Nebraska 6-19 ! South Carolina #45 Ryan 200 Date Opponent 2-18 Old Dominion 2-26 James Madison 3-10 Ohio (2) 3-15 East Carolina 3-12 North Carolina-Charlotte 3-29 Georgia 4-4 Western Carolina 4-11 Georgia 4-18 Elon 4-23 * Duke 4-26 *Western Carolina 4-30 * Georgia Tech 5-8 * Florida State 5-11 Liberty 5-20 + Georgia Tech 6-11 ! Stanford	^3.0 ^3.1 1.0 2.2 1.2 0.0 Child 0 • Fr IP ^1.0 1.0 •4.2 •6.0 0.1 •6.0 1.2 0.0 •6.1 •6.0 3.1	3 6 1 5 3 2 ds, . H 0 1 5 6 3 0 5 7 3 2 5 1 0 6 8 4	3 1 2 3 2 RH 0 0 1 6 1 3 4 4 1 4 3 0 0 6 4 3	3 1 2 3 2 P ER 0 0 6 1 2 2 4 0 4 1 0 6 4 1 0 6 4 1 0 6 4 1 0 0 6 1 0 0 0 0 0 0 0 0 0 0 0 0 0	1 0 1 0 2 0 BB 1 0 3 2 2 2 2 4 2 0 0 1 2 1 0	3 2 0 1 0 0 0 4 1 1 0 5 3 5 0 4 1 0 3 3 1	Dec W W W L
5-23 + Florida State 5-25 + Wake Forest 6-2 \$ East Carolina 6-7 ¶Arkansas 6-14 ! Nebraska 6-19 ! South Carolina #45 Ryan 200 Date Opponent 2-18 Old Dominion 2-26 James Madison 3-10 Ohio (2) 3-15 East Carolina 3-12 North Carolina 3-22 North Carolina 3-22 North Carolina 3-23 Worth Carolina 3-24 Western Carolina 4-14 Georgia 4-18 Elon 4-23 * Duke 4-26 & Western Carolina 4-30 * Georgia Tech 5-8 * Florida State 5-11 Liberty 5-20 + Georgia Tech 6-11 ! Stanford	^3.0 ^3.1 1.0 2.2 1.2 0.0 Child 0 • Fr IP ^1.0 •4.1 •4.2 •5.0 0.2 •4.2 •6.0 0.1 •6.0 1.2 0.0 •6.1 •6.0 3.1 1 • So	3 6 1 5 3 2 ds, H 0 1 5 6 3 0 5 7 3 2 5 1 0 6 8 4	3 1 2 3 2 RH 0 0 1 6 1 3 4 4 1 4 3 0 0 6 4 3	3 1 2 3 2 P ER 0 0 6 1 2 2 4 0 4 1 0 6 4 3	1 0 1 0 2 0 BB 1 0 3 2 2 2 2 4 2 0 0 1 2 1 0	3 2 0 1 0 0 0 4 1 1 0 5 3 5 0 4 1 0 3 3 1	Dec W W W L
5-23 + Florida State 5-25 + Wake Forest 6-2 \$ East Carolina 6-7 ¶Arkansas 6-14 ! Nebraska 6-19 ! South Carolina #45 Ryan 200 Date Opponent 2-18 Old Dominion 2-26 James Madison 3-10 Ohio (2) 3-15 East Carolina 3-22 North Carolina 3-22 North Carolina 3-22 North Carolina 3-29 Georgia 4-4 Western Carolina 4-11 Georgia 4-18 Elon 4-23 * Duke 4-26 * Western Carolina 4-30 * Georgia Tech 5-8 * Florida State 5-11 Liberty 5-20 + Georgia Tech 6-11 ! Stanford 200 Date Opponent 2-18 Richmond	^3.0 ^3.1 1.0 2.2 1.2 0.0 Chill 0 ● Frr IP ^1.0 1.0 •4.1 •4.2 •5.0 0.2 •4.2 •6.0 0.1 •6.0 0.1 •6.0 0.1 •6.0 1.2 0.0 1.2 •0.0 1.2 •0.0 •0 •1.0	361532 ds, H0156305732510684 H1	3 1 0 2 3 2 RHI 6 1 3 4 4 1 4 3 0 0 6 4 3 8 7 2 8 8 1 8 7 8 8 8 8 8 8 8 8 8 8 8 8 8 8 8	3 1 2 3 2 P E C 0 0 6 1 2 2 4 0 6 1 2 2 4 0 6 4 1 0 6 4 3 2 5 2 7 0 0 6 1 2 2 4 0 0 6 4 1 1 0 5 2 5 2 5 6 7 1 1 2 5 7 1 1 1 2 5 7 1 1 2 5 7 1 1 2 1 2 1 2 1 2 1 2 1 2 1 2 1 2 1 2	1 0 1 0 2 0 0 BB 1 0 3 2 2 2 2 4 2 0 0 1 2 1 0 BB 1 0 BB 1	3 2 0 1 0 0 0 4 1 1 0 5 3 5 0 4 1 1 0 3 3 1 S 2 2	Dec W W U L
5-23 + Florida State 5-25 + Wake Forest 6-2 \$ East Carolina 6-7 ¶Arkansas 6-14 ! Nebraska 6-19 ! South Carolina #45 Ryan 200 Date Opponent 2-18 Old Dominion 2-26 James Madison 3-10 Ohio (2) 3-15 East Carolina 3-12 North Carolina-Charlotte 3-29 Georgia 4-4 Western Carolina 4-11 Georgia 4-18 Elon 4-23 * Duke 4-26 A Western Carolina 4-30 * Georgia Tech 5-8 * Florida State 5-11 Liberty 5-20 + Georgia Tech 6-11 ! Stanford 200 Date Opponent 2-13 Richmond 2-23 % Nevada-Las Vegas	^3.0 ^3.1 1.0 2.2 1.2 0.0 • Frr IP ^1.0 • 4.1 • 4.2 • 5.0 0.2 • 6.0 0.1 • 6.0 0.2 • 6.0 0.1 • 6.0 0.1 • 6.0 3.1 • 1.0 • 1.2 • 0.0 • 1.2 • 0.2 •	361532 ds, H0156305732510684 H16	3 1 0 2 3 2 RHI R 0 0 1 6 1 3 4 4 1 4 3 0 0 6 4 3 R 2 R 1 2 R 1 3 2 R 1 3 2 R 1 3 2 R 1 3 2 R 1 3 2 R 1 3 2 R 1 3 2 R 1 3 2 R 1 3 2 R 1 3 2 R 1 3 2 R 1 3 2 R 1 3 2 R 1 3 2 R 1 3 2 R 1 3 2 R 1 3 2 R 1 3 2 R 1 3 2 R 1 3 2 R 1 3 2 R 1 3 2 R 1 3 2 R 1 3 2 R 1 3 2 R 1 3 2 R 1 3 2 R 1 3 2 R 1 3 2 R 1 3 2 R 1 3 2 R 1 3 2 R 1 3 2 R 1 3 2 R 1 3 2 R 1 3 2 R 1 3 2 R 1 3 3 4 R 1 3 3 4 R 1 3 4 R 1 3 7 R 1 3 R 1 3 R 1 3 R 1 3 R 1 3 R 1 3 R 1 3 R 1 3 R 1 3 R 1 3 R 1 3 R 1 3 R 1 3 R 1 3 R 1 3 R 1 3 R 1 3 R 1 3 R 1 3 R 1 3 R 1 3 R 1 3 R 1 3 R 1 3 R 1 3 R 1 3 R 1 3 R 1 3 R 1 3 R 1 R 1 3 R 1 3 R 1 3 R 1 3 R 1 3 R 1 3 R 1 3 R 1 R 1 3 R 1 R 1 R 1 R 1 R 1 R 1 R 1 R 1 R 1 R 1 R 1 R R R 1 R 1 R 1 R R 1 R R R R R R R R R R	3 1 0 2 3 2 P E C 0 0 6 1 2 2 4 1 0 0 6 1 2 2 4 0 0 6 1 2 2 4 0 0 6 1 2 2 4 0 0 6 1 2 2 4 0 0 6 1 2 2 4 0 0 6 1 2 1 1 1 1 1 1 1 1 1 1 1 1 1	1 0 1 0 2 0 0 BB 1 0 3 2 2 2 2 4 2 0 0 1 2 1 0 BB 1 2 1 0 BB 1 2	3 2 0 1 0 0 0 4 1 1 0 5 3 5 0 4 1 1 0 3 3 1 5 0 4 1 0 3 3 1 5 0 4 1 0 0 3 3 1 5 0 4 1 0 0 3 3 1 5 0 0 4 1 0 0 3 3 1 5 0 0 4 1 0 0 3 3 1 5 0 0 4 1 0 0 3 3 1 5 0 0 4 1 0 0 3 3 1 5 0 0 4 1 0 0 3 3 1 5 0 0 0 0 0 0 0 0 0 0 0 0 0 0 0 0 0 0	Dec W W W L
5-23 + Florida State 5-25 + Wake Forest 6-2 \$ East Carolina 6-7 ¶Arkansas 6-14 ! Nebraska 6-19 ! South Carolina #45 Ryan 200 Date Opponent 2-18 Old Dominion 2-26 James Madison 3-10 Ohio (2) 3-15 East Carolina 3-22 North Carolina-Charlotte 3-29 Georgia 4-4 Western Carolina 4-11 Georgia 4-18 Elon 4-23 * Duke 4-28 * Western Carolina 4-30 * Georgia Tech 5-8 * Florida State 5-11 Liberty 5-20 + Georgia Tech 6-11 ! Stanford 200 Date Opponent 2-18 Richmond 2-23 % Nevada-Las Vegas 3-11 Ohio	^3.0 ^3.1 1.0 2.2 1.2 0.0 • Frr IP ^1.0 0.2 • 4.2 • 5.0 0.2 • 4.2 • 6.0 0.1 • 6.0 1.2 0.0 • 6.1 • 6.0 3.1 • Son IP • 1.2 • 1.2 • 1.2 • 0.0 • 4.2 • 1.2 • 1.2 • 1.2 • 1.2 • 0.0 • 4.2 • 4.1 • 4.1	361532 ds, H0156305732510684 H165	3 1 2 3 2 RHI R 0 0 1 6 1 3 4 4 1 4 3 0 0 6 4 3 R 2 R 1 2 R 1 2 R 1 3 2 R 1 3 2 R 1 3 2 R 1 3 2 R 1 3 2 R 1 3 2 R 1 3 2 R 1 3 2 R 1 3 2 R 1 3 2 R 1 3 2 R 1 3 2 R 1 3 2 R 1 3 2 R 1 3 2 R 1 3 2 R 1 3 2 R 1 3 2 R 1 3 2 R 1 3 2 R 1 3 2 R 1 3 2 R 1 3 2 R 1 3 2 R 1 3 2 R 1 3 2 R 1 3 2 R 1 3 2 R 1 3 2 R 1 3 2 R 1 3 2 R 1 3 2 R 1 3 2 R 1 3 2 R 1 3 2 R 1 3 2 R 1 3 2 R 1 3 3 2 R 1 3 3 2 R 1 3 3 2 R 1 3 3 2 R 1 3 3 2 R 1 3 2 R 1 3 3 4 4 3 1 3 3 4 4 3 1 3 3 4 4 3 3 R 1 3 3 4 4 5 1 3 3 4 4 3 1 3 3 4 4 5 1 3 3 4 4 5 3 5 R 1 3 5 R 1 5 5 R 1 5 5 R 1 5 R 1 5 R 1 5 R 1 5 R 1 5 R 1 5 R 1 5 R 1 5 R 1 5 R 1 5 R 1 5 R 1 5 R 1 5 R 1 5 R 1 5 R 1 5 R 1 5 R 1 5 R 1 5 R 1 5 R 1 5 R 1 5 R 1 5 R 1 5 R 1 5 R 1 5 R 1 5 R 1 5 R 1 5 R 1 5 R 1 5 R 1 5 R 1 5 R 1 5 R 1 5 R 1 5 R 1 5 R 1 5 R 1 5 R 1 5 R 1 5 R 1 5 R 1 5 R 1 5 R 1 5 R 1 5 R 1 5 R 1 5 R 1 5 R 1 5 R 1 5 R 1 5 R 1 5 R 1 5 R 1 5 R 1 5 R 1 5 R 1 5 R R R R 1 5 R 1 R R 1 R R 1 R R R R R R R R R R	3 1 2 3 2 P ER 0 0 6 1 2 2 4 0 4 1 0 6 4 3 ER 1 4 0 0 6 4 3 0 5 6 1 2 2 4 0 4 1 0 0 6 6 1 2 0 0 6 6 1 0 0 0 6 6 1 0 0 0 0 0 0 0 0 0	1 0 1 0 2 0 B 1 0 3 2 2 2 2 2 4 2 0 0 1 2 1 0 B 1 2 1	3 2 0 1 0 0 4 1 1 0 5 3 5 0 4 1 0 3 3 1 0 4 1 0 4 1 0 0 4	Dec W W U L L
5-23 + Florida State 5-25 + Wake Forest 6-2 \$ East Carolina 6-7 ¶Arkansas 6-14 ! Nebraska 6-19 ! South Carolina #45 Ryan 200 Date Opponent 2-18 Old Dominion 2-26 James Madison 3-10 Ohio (2) 3-15 East Carolina 3-22 North Carolina-Charlotte 3-29 Georgia 4-4 Western Carolina 4-11 Georgia 4-18 Elon 4-23 * Duke 4-26 *Western Carolina 4-30 * Georgia Tech 5-8 * Florida State 5-11 Liberty 5-20 + Georgia Tech 6-11 ! Stanford 200 Date Opponent 2-18 Richmond 2-23 % Nevada-Las Vegas 3-11 Ohio 3-17 * Maryland	^3.0 ^3.1 1.0 2.2 1.2 0.0 Child 0 • Fr IP ^1.0 1.0 •4.1 •4.2 •6.0 0.2 •4.2 •6.0 0.1 •6.0 0.1 •6.0 1.2 0.0 •6.1 •6.1 •6.1 1.2 0.0 •1.2 •1.0 •1.0 •1.0 •1.0 •1.0 •1.0 •1.0 •1.0 •1.0 •1.0 •1.2 •1.2 •1.2 •1.2 •1.2 •1.0 •1.0 •1.0 •1.2 •1.2 •1.2 •1.2 •1.2 •1.2 •1.0 •1.0 •1.2 ·1.2	361532 ds, H0156305732510684 H1657	3 1 0 2 3 2 RH R 0 0 1 6 1 3 4 4 1 4 3 0 0 6 4 3 R 2 R 1 2 R 1 2 R 1 3 2 R 1 3 2 R 1 3 2 R 1 3 2 R 1 3 2 R 1 3 2 R 1 3 2 R 1 3 2 R 1 3 2 R 1 3 2 R 1 3 2 R 1 3 2 R 1 3 2 R 1 3 2 R 1 3 2 R 1 3 2 R 1 3 2 R 1 3 2 R 1 3 2 R 1 3 2 R 1 3 2 R 1 3 2 R 1 3 2 R 1 3 2 R 1 3 2 R 1 3 2 R 1 3 2 R 1 3 2 R 1 3 2 R 1 3 2 R 1 3 2 R 1 3 2 R 1 3 2 R 1 3 2 R 1 3 3 2 R 1 3 2 R 1 3 2 R 1 3 3 2 R 1 3 3 2 R 1 3 3 2 R 1 3 3 R 1 3 2 R 1 3 3 R 1 3 3 4 4 1 3 3 4 4 1 3 3 4 4 1 3 3 7 5 R 1 3 7 R 1 3 7 R 1 3 7 R 1 3 7 R 1 3 7 R 1 3 7 R 1 3 7 R 1 3 7 R 1 3 7 R 1 3 7 R 1 3 7 R 1 3 7 R 1 3 7 R 1 3 7 R 1 3 7 R 1 7 R 1 7 R 1 3 7 R 1 3 7 R 1 3 7 R 1 3 7 R 1 3 7 R 1 3 7 R 1 7 R 1 3 7 R 7 R 7 7 R 7 7 R 7 7 7 R 7 7 7 7 7 7 7 7 7 7 7 7 7 7 7 7 7 7 7	3 1 2 3 2 9 7 8 7 8 7 9 8 7 9 8 7 9 8 7 9 8 7 9 9 8 7 9 9 9 8 7 9 9 9 9	1 0 1 0 2 0 BB 1 0 3 2 2 2 2 4 2 0 0 1 2 1 0 BB 1 2 1 2	3 2 0 1 0 0 0 4 1 1 0 5 3 5 0 4 1 1 0 3 3 1 1 2 0 4 2	Dec W W U L Dec L W
5-23 + Florida State 5-25 + Wake Forest 6-2 \$ East Carolina 6-7 ¶Arkansas 6-14 ! Nebraska 6-19 ! South Carolina #45 Ryan 200 Date Opponent 2-18 Old Dominion 2-26 James Madison 3-10 Ohio (2) 3-15 East Carolina 3-22 North Carolina-Charlotte 3-29 Georgia 4-4 Western Carolina 4-11 Georgia 4-18 Elon 4-23 * Duke 4-28 * Western Carolina 4-30 * Georgia Tech 5-8 * Florida State 5-11 Liberty 5-20 + Georgia Tech 6-11 ! Stanford 200 Date Opponent 2-18 Richmond 2-23 % Nevada-Las Vegas 3-11 Ohio	^3.0 ^3.1 1.0 2.2 1.2 0.0 • Frr IP ^1.0 0.2 • 4.2 • 5.0 0.2 • 4.2 • 6.0 0.1 • 6.0 1.2 0.0 • 6.1 • 6.0 3.1 • Son IP • 1.2 • 1.2 • 1.2 • 0.0 • 4.2 • 1.2 • 1.2 • 1.2 • 1.2 • 0.0 • 4.2 • 4.1 • 4.1	361532 ds, H0156305732510684 H165	3 1 2 3 2 RHI R 0 0 1 6 1 3 4 4 1 4 3 0 0 6 4 3 R 2 R 1 2 R 1 2 R 1 3 2 R 1 3 2 R 1 3 2 R 1 3 2 R 1 3 2 R 1 3 2 R 1 3 2 R 1 3 2 R 1 3 2 R 1 3 2 R 1 3 2 R 1 3 2 R 1 3 2 R 1 3 2 R 1 3 2 R 1 3 2 R 1 3 2 R 1 3 2 R 1 3 2 R 1 3 2 R 1 3 2 R 1 3 2 R 1 3 2 R 1 3 2 R 1 3 2 R 1 3 2 R 1 3 2 R 1 3 2 R 1 3 2 R 1 3 2 R 1 3 2 R 1 3 2 R 1 3 2 R 1 3 2 R 1 3 2 R 1 3 2 R 1 3 2 R 1 3 3 2 R 1 3 3 2 R 1 3 3 2 R 1 3 3 2 R 1 3 3 2 R 1 3 2 R 1 3 3 4 4 3 1 3 3 4 4 3 1 3 3 4 4 3 3 R 1 3 3 4 4 5 1 3 3 4 4 3 3 5 R 1 3 3 4 4 3 3 7 5 R 1 3 3 5 R 1 3 5 R 1 3 5 R 1 5 R 1 3 5 R 1 5 R 1 5 R 1 5 R 1 5 R 1 5 R 1 5 R 1 5 R 1 5 R 1 5 R 1 5 R 1 5 R 1 5 R 1 5 R 1 5 R 1 5 R 1 5 R 1 5 R 1 5 R 1 5 R 1 5 R 1 5 R 1 5 R 1 5 R 1 5 R 1 5 R 1 5 R 1 5 R 1 5 R 1 5 R 1 5 R 1 5 R 1 5 R 1 5 R 1 5 R 1 5 R 1 5 R 1 5 R 1 5 R 1 5 R 1 5 R 1 5 R 1 5 R 1 5 R 1 5 R 1 5 R 1 5 R 1 5 R 1 5 R 1 5 R 1 5 R 1 5 R 1 5 R 1 5 R 1 5 R 1 5 R 1 5 R R R 1 5 R 1 5 R R 1 5 R 1 5 R R 1 5 R R R R R R R R R R	3 1 2 3 2 P ER 0 0 6 1 2 2 4 0 4 1 0 6 4 3 ER 1 4 0 0 6 4 3 0 5 6 1 2 2 4 0 4 1 0 0 6 6 1 2 0 0 6 6 1 0 0 0 6 6 1 0 0 0 0 0 0 0 0 0	1 0 1 0 2 0 B 1 0 3 2 2 2 2 2 4 2 0 0 1 2 1 0 B 1 2 1	3 2 0 1 0 0 4 1 1 0 5 3 5 0 4 1 0 3 3 1 0 4 1 0 4 1 0 0 4	Dec W W U L L

0.1	2	4	4	2	0	
•6.0	5	3	1	0	4	W
1.2	1	0	0	0	1	
0.0	0	0	0	1	0	
•6.1	6	6	6	2	3	L
•6.0	8	4	4	1	3	
3.1	4	3	3	0	1	
• So						
IP	н	R	ER I	BB \$	SO I	Dec
1.0	1	2	1	1	2	
•1.2	6	5	4	2	0	L
•4.1	5	2	0	1	4	
•6.1	7	4	4	2	2	W
•0.2	3	7	4	3	1	L
2.0	1	0	0	0	1	
1.0	0	0	0	0	1	
1.0	2	1	1	1	2	
1.0	0	0	0	0	0	
1.0	3	1	1	0	0	
01	1	1	0	1	1	
0.1			•			
	1.2 0.0 •6.1 •6.0 3.1 • So IP 1.0 •1.2 •4.1 •6.1 •0.2 2.0 1.0 1.0 1.0 1.0	 ●6.0 5 1.2 1 0.0 0 ●6.1 6 ●6.0 8 3.1 4 ●SO. IP H 1.0 1 •1.2 6 •6.1 7 •0.2 3 2.0 1 1.0 0 1.0 0 1.0 0 1.0 3 	•6.0 5 3 1.2 1 0 0.0 0 0 •6.1 6 6 •6.0 8 4 3.1 4 3 •SO: I 1 I.0 1 2 •1.2 6 5 •0.1 1 2 •1.2 6 5 •0.1 7 4 •0.2 3 7 2.0 1 0 1.0 0 1 1.0 3 1	•6.0 5 3 1 1.2 1 0 0 0.0 0 0 0 •6.1 6 6 6 •6.0 8 4 4 3.1 4 3 3 •So. IP H R ER 1.0 1 2 1 •1.2 6 5 4 •1.2 6 5 4 •1.2 6 5 4 •0.2 3 7 4 2.0 1 0 0 1.0 0 0 0 1.0 2 1 1 1.0 3 1 1	•6.0 5 3 1 0 1.2 1 0 0 0 0.0 0 0 1 •6.1 6 6 6 2 •6.0 8 4 4 1 3.1 4 3 3 0 •So. IP H R ER BB 1.0 1 2 1 1 •1.2 6 5 4 2 •0.2 3 7 4 3 2.0 1 0 0 0 1.0 0 0 0 1.0 0 0 0 1.0 3 1 1 0	•6.0 5 3 1 0 4 1.2 1 0 0 0 1 0 0.0 0 0 0 1 0 •6.1 6 6 2 3 •6.0 8 4 4 1 3 3.1 4 3 3 0 1 •So. IP H R ER BB SO 1 2 •1.0 1 2 1 1 2 1 4 3 3 1 •4.1 5 2 0 1 4 4 2 2 0 •4 •6.1 7 4 4 2 2 2 •0.2 3 7 4 3 1 1 1 2 1 1 0 0 0 1 1 1 0 0 0 1 1 1 1 1 1 1 1 1 1 1 1 1 1 1 1

5-26	\$ Seton Hall	2.0	1	1	1	1	1	
6-2	¶ Miami (FL)	1.0	4	2	2	0	1	
	2002	2 • Jr						
Date	Opponent	IP	н	R	ER	BB	so I	Dec
2-23	Auburn	1.0	2	2	2	0	0	
3-6	College of Charleston	•5.0	2	0	0	2	4	w
3-12	Georgia Southern	•6.0	8	4	4	2	4	w
3-19	North Carolina-Asheville	•3.0	5	3	2	0	2	
3-30	* Maryland [™]	^1.0	2	0	0	0	0	
4-7	* N.C. State	0.2	1	0	0	0	0	
4-14	* North Carolina	0.0	2	2	1	0	0	
4-23	Furman	0.0	3	2	2	0	0	
5-8	Wofford	^1.0	0	0	0	0	1	
5-11	* Virginia	^1.0	0	0	0	1	2	
5-31	\$ Georgia Southern	^3.0	0	0	0	0	2	s

#12 Kyle Frank, OF

1999 • Fr.								
Date	Opponent	IP	н	R	ER	BB	SO Dec	
3-6	Liberty (2)	1.1	4	3	3	0	1	


#27 Jeff Hahn, RHP

	2002 • *Fr.											
Date	Opponent	IP	н	R	ER I	BB \$	SO I	Dec				
2-23	Auburn	1.0	2	2	2	0	2					
3-2	South Carolina	0.0	3	3	3	0	0					
3-6	College of Charleston	1.0	1	0	0	0	1					
3-10	Purdue	2.1	1	0	0	0	3					
3-17	South Alabama	0.2	1	0	0	0	0					
3-26	Coastal Carolina	^2.0	1	0	0	1	2					
3-29	* Maryland	^2.2	0	0	0	1	1	s				
4-3	Winthrop	1.1	2	1	1	0	1					
4-6	* N.C. State	^2.0	1	0	0	0	2					
4-10	Georgia	1.0	0	0	0	0	0	w				
4-12	* North Carolina	2.2	4	1	1	0	2					
4-14	* North Carolina	1.2	2	2	2	0	1					
4-17	South Carolina	0.2	1	0	0	1	0					
4-21	* Duke	0.1	1	0	0	1	0					
4-23	Furman	0.2	1	0	0	0	1					
5-6	* Georgia Tech	1.2	1	0	0	1	0					
5-9	Elon	5.1	4	1	0	2	5					
5-15	Western Carolina	3.1	4	0	0	2	2	W				
5-19	* Florida State	^4.0	5	2	2	3	3					
5-24	+ N.C. State	^2.0	2	0	0	0	0	S				
6-1	\$ East Carolina	^1.0	2	0	0	0	1	s				
6-8	¶ Arkansas	1.1	2	2	2	0	0					
6-16	! Georgia Tech	3.2	5	2	2	3	3	W				

#49 Paul Harrelson, RHP

2000 • Fr.										
Date Opponent	IP	н	R	ER	BB	so	Dec			
1-30 DB Central Florida	0.1	1	0	0	0	0				
2-20 Old Dominion	1.0	1	2	0	1	0				
2-26 James Madison	^1.1	3	0	0	0	2				
3-10 Ohio (2)	2.2	2	0	0	1	1	w			
3-15 East Carolina	0.2	3	2	2	0	1				
3-18 * Maryland (2)	1.0	1	0	0	0	0				
3-22 North Carolina-Charlott	e 1.0	0	0	0	0	0				
3-26 The Citadel	•6.0	6	2	2	4	2	w			
3-31 * North Carolina	0.2	1	2	2	1	0				
4-5 Furman	•5.2	5	1	0	2	3	w			
4-11 Georgia	0.1	1	1	1	2	0				
4-16 * Wake Forest	0.2	1	1	1	0	0				
4-23 * Duke	^1.2	2	1	1	1	1				
4-28 * Georgia Tech	^1.0	2	0	0	1	0				
5-13 * Virginia (2) ^v	1.0	3	2	2	3	1				
20	01 • So									
Date Opponent	IP	н	ь	ED	DD	so	Dee			
2-18 Richmond	1.0	0	0	0	0	0	Dec			
2-16 Richmond 2-22 % Nevada-Las Vegas		1	0	0	0	1	w			
0	s 2.2	1	0	-	2	0	vV			
2-25 % Oregon State			-	0		2				
3-3 South Carolina	4.0	6	3	3	1	2				





Paul Harrelson had eight saves and 25 strikeouts against only five walks in 2002.

3-24 * Wake Forest	1.2	0	0	0	0	0	
3-28 Georgia	^1.0	0	0	0	0	0	
3-31 New York Tech	^2.0	0	0	0	0	4	
4- 6 * Florida State	^2.2	5	2	0	0	3	
4-10 Coastal Carolina	•2.1	7	6	5	0	2	L
4-18 South Carolina	1.1	4	2	2	1	2	
4-28 * North Carolina	0.1	0	0	0	1	0	
5-9 Furman	1.0	3	0	0	1	1	
5-12 * Virginia (1)	1.0	2	0	0	0	1	
5-17 + North Carolina	1.0	1	0	0	1	0	
6- 2 ¶ Miami (FL)	1.2	0	2	2	3	2	L
200	2 • Jr						
Date Opponent	IP	н	R	ER I	вв :	so	Dec
2-22 Auburn	^1.0	0	0	0	0	2	S
2-24 Auburn	^1.0	3	1	1	1	0	s
3- 2 South Carolina	^3.1	4	1	1	1	4	s
3-9 Purdue	^0.2	0	Ō	0	0	1	s
3-10 Purdue	^1.2	Ō	õ	Ō	Ō	3	s
3-15 South Alabama	0.1	0	0	0	0	0	-
3-17 South Alabama	^1.0	Ō	Ō	0	0	1	
3-22 Maine	^1.0	0	0	0	0	1	
3-27 Coastal Carolina	^1.0	0	0	0	0	1	
3-31 * Maryland	^1.0	0	0	0	0	1	
4- 3 Winthrop	^2.0	2	1	1	0	3	w
4- 5 * N.C. State	^1.0	0	0	0	0	0	s
4-10 Georgia	^1.0	1	1	1	0	0	s
4-12 * North Carolina	1.0	2	2	2	0	0	-
4-14 * North Carolina	^1.0	1	0	0	0	1	
4-17 South Carolina	^1.1	1	0	0	1	1	
4-23 Furman	^1.1	0	0	0	0	1	s
4-26 * Wake Forest	0.2	3	2	2	0	1	Ĺ
5- 6 * Georgia Tech	^1.1	2	2	2	1	2	
5-13 * Virginia	1.0	1	0	0	1	0	
5-15 Western Carolina	^1.0	0	0	0	0	1	
6- 2 \$East Carolina	1.0	Ō	Ō	0	0	1	
6- 7 ¶Arkansas	^0.2	0	0	0	0	0	
6-19 South Carolina	^0.2	0	0	0	0	0	

#21 Matt Henrie, RHP

1999 • Fr.									
Date Opponent	IP	н	R	ER	BB	SO Dec			
2-28 % Creighton	0.0	1	1	1	1	0			
3-10 Coastal Carolina	0.1	4	4	4	1	0			
4-1 East Tennessee State	1.0	0	0	0	1	0			
4-16 * Duke	^1.0	0	0	0	1	0			
4-23 * Georgia Tech	1.0	1	0	0	2	1			

	• *So		_				
Date Opponent	IP	н					Dec
2-16 Richmond	1.0 ^3.1	3 3	4 0	1 0	1 0	1 1	s
2-23 % Oregon State 2-28 Furman	^{2.0}	0 0	0	0	0	1	3
3- 3 South Carolina	0.1	3	5	4	1	0	
3- 7 College of Charleston	0.1	2	1	1	0	1	
3-10 Ohio	^2.0	1	0	0	ŏ	2	s
3-13 Georgia Southern	2.1	0	Ō	Ō	1	2	•
3-18 * Maryland	•6.0	3	0	0	3	5	W
3-25 * Wake Forest	•8.0	6	1	1	1	5	W
3-31 New York Tech	•5.0	1	0	0	2	6	w
4-8 * Florida State	•4.1	9	6	6	2	0	L
4-13 * Duke	•7.0	3	1	0	0	7	w
4-18 South Carolina	•3.1	3	3	3	4	6	L
4-28 * North Carolina	•3.1	5	6	3	2	3	
5- 6 * N.C. State	•7.0	5	0	0	2	4	W
5-12 * Virginia (2)	^2.0 •4.1	0 7	0 4	0 3	0 1	2 4	
5-16 + Virginia 5-27 \$Seton Hall	•4.1 •6.0	5	4	3 1	4	4 4	w
5-27 \$ Seton Hall	-0.0	5	'	•	4	4	vv
2002 Date Opponent	ال× ● 2 IP	г. Н	R	ER I	BB	soi	Dec
2-23 Auburn	•6.0	5	1	1	1	5	w
3- 3 South Carolina	•4.2	8	5	5	3	4	
3-9 Purdue	•6.0	2	1	0	1	6	w
3-15 South Alabama	•7.1	5	1	1	1	3	w
3-21 Maine	•7.0	5	0	0	0	5	w
3-26 Coastal Carolina	•5.0	3	1	0	0	4	w
3-31 * Maryland	•5.0	7	2	2	1	2	w
4- 6 * N.C. State	•6.2	7	2	2	3	4	L
4-13 * North Carolina	•8.1	7	2	2	5	6	W
4-19 *Duke	•6.1	9	3	2	0	5	W
4-24 South Carolina	•7.0	6	1	1	1	7	W
4-28 * Wake Forest	^1.2	0	0 7	0 7	0 1	3	
5- 5 * Georgia Tech 5-12 * Virginia	•4.1 •7.0	10 6	2	2	1	2 8	L W
5-12 Virginia 5-18 * Florida State	•4.2	6	7	23	1	1	L
5-23 + Florida State	•4.2	6	5	5	1	4	Ľ
6- 1 \$East Carolina	•8.0	7	2	Õ	2	7	w
6- 8 ¶Arkansas	•7.0	7	5	3	2	4	w
6-14 !Nebraska	^1.0	0	0	0	0	1	W
6-16 ! Georgia Tech	^2.1	1	0	0	0	0	s
6-21 ! South Carolina	•2.2	5	5	3	1	0	L
#20 Dateia	k II.a.		р				
#29 Patric	к поц	Jan	, ni	пг			
2001 Date Opponent	IP ● IP	r. Н	R	ER I	RR :	sol	Dec
2-16 Richmond	2.2	2	3	3	1	3	
2-23 % Nevada-Las Vegas	2.0	5	3	3	0	1	
3-7 College of Charleston	1.2	1	0	0	1	1	
3-13 Georgia Southern	1.0	0	0	0	0	2	
3-18 * Maryland	^3.0	2	0	0	1	5	S
3-21 Old Dominion	3.0	5	2	2	2	4	
3-28 Georgia	2.1	3	0	0	2	0	
3-30 New York Tech	^1.0	1	1	1	0	0	
4- 4 Winthrop	•2.1	6	4	4	1	1	L
4-10 Coastal Carolina	2.1	4	3	3	0	1	
4-17 Georgia 4-25 South Carolina	1.0 ^4.0	1 2	0 0	0 0	1 1	3 6	
5-12 * Virginia (2)	^{~4.0} 2.0	0	0	0	0	1	
5-16 + Virginia	2.0	1	0	0	0	2	
5-27 \$ Seton Hall	1.0	2	2	2	õ	Õ	
6- 1 ¶ Miami (FL)	^0.2	0	0	0	0	1	
,							
	2 • *So IP). Н	Р	ER I		<u>د</u> م ،	200
Date Opponent 2-24 Auburn	0.2	н 2	к 1	בא ו 1	вв : 0	1	Jec
3- 3 South Carolina	2.1	4	3	3	0	0	
3-13 Georgia Southern	1.0	1	õ	ō	ŏ	ŏ	
3-19 North Carolina-Asheville	3.0	3	2	2	ŏ	4	w
3-27 Coastal Carolina	0.2		0	0	0	1	

5-5 * Georgia Tech	^3.1	8	4	4	0	3	
5-9 Elon	^1.1	0	0	0	0	1	
5-13 * Virginia	^1.1	1	0	0	0	0	S
5-17 * Florida State	^3.2	2	0	0	0	3	
5-23 + Florida State	1.1	2	1	1	0	0	
5-25 + Florida State	•6.0	9	4	2	0	5	L
6- 2 \$East Carolina	^1.0	2	0	0	0	0	
6- 7 ¶Arkansas	4.0	2	2	1	3	5	
6- 9 ¶Arkansas	0.2	1	0	0	0	0	
6-14 !Nebraska	3.1	3	2	1	2	0	
6-19 ! South Carolina	2.1	6	5	4	1	2	

#17 Jeff Hourigan, OF/1 B/RHP

	2002 • Fr.										
Date	Opponent	IP	н	R	ER	BB	SO I	Dec			
3-1	College of Charleston	^4.0	1	0	0	0	6	S			
3-3	South Carolina	0.1	0	0	0	0	0				
3-9	Purdue	2.1	2	1	1	1	2				
3-19	North Carolina-Asheville	^1.0	0	0	0	0	1				
3-26	Coastal Carolina	2.0	1	0	0	0	4				
4-2	East Tennessee State	2.0	0	0	0	0	3				
4-5	* N.C. State	0.1	0	0	0	1	1				
4-9	Georgia	^2.0	3	1	1	0	4	L			
4-13	* North Carolina	^0.2	0	0	0	0	0	S			
4-17	South Carolina	•3.1	7	4	4	2	2				
5-4	* Georgia Tech	^1.1	1	0	0	0	2	S			
5-9	Elon	0.0	0	2	0	0	0	L			
5-11	* Virginia	2.1	1	0	0	1	4				
5-15	Western Carolina	1.0	1	0	0	0	0				
5-18	* Florida State	0.0	4	3	3	1	0				
5-25	+ Wake Forest	•5.2	8	5	5	2	2	W			
6-21	! South Carolina	^1.1	3	0	0	1	1				

#22 Steven Jackson, RHP

2001 • Fr.											
Date	Opponent	IP	н	R	ER	ΒВ	so	Dec			
2-16	Richmond	^1.0	0	0	0	0	0				
2-22	% Nevada-Las Vegas	•3.1	4	1	1	1	0				
2-28	Furman	•6.0	9	4	2	0	7	w			
3-7	College of Charleston	•5.0	6	1	1	5	4	w			
3-13	Georgia Southern	•3.2	7	7	5	2	3				
3-17	* Maryland	^1.0	3	1	1	0	0				
3-21	Old Dominion	•2.2	6	7	7	2	2	L			
3-27	Wofford	2.0	2	0	0	0	4				
3-31	New York Tech	1.0	1	0	0	1	0				
4-11	Coastal Carolina	•3.1	5	3	3	0	1				
4-14	* Duke	^1.0	1	0	0	1	1				
4-24	Western Carolina	^1.0	0	0	0	1	0				
5-6	* N.C. State	^1.0	1	1	1	0	1				
5-9	Furman	1.0	0	0	0	1	0				
5-13	* Virginia	1.0	0	0	0	0	0				
6-2	¶ Miami (FL)	1.1	2	0	0	0	0				
2002 • So.											
	2002	2 • So									
Date	2002 Opponent	2 • So IP	н	R	ER	BB	SO	Dec			
Date 2-24				R 1	ER 1	ВВ 2	SO 6	Dec			
	Opponent	IP	н					Dec W			
2-24	Opponent Auburn	IP •6.0	Н 4	1	1	2	6				
2-24 3- 1	Opponent Auburn College of Charleston	IP •6.0 •5.0	H 4 8	1 6	1 5	2 2	6 11				
2-24 3- 1 3- 6	Opponent Auburn College of Charleston College of Charleston	IP •6.0 •5.0 ^1.0	H 4 8 2	1 6 0	1 5 0	2 2 1	6 11 1	w			
2-24 3- 1 3- 6 3-10	Opponent Auburn College of Charleston College of Charleston Purdue	IP •6.0 •5.0 ^1.0 •5.0	H 4 8 2 6	1 6 0 2	1 5 0 2	2 2 1 4	6 11 1 5	w w			
2-24 3- 1 3- 6 3-10 3-16	Opponent Auburn College of Charleston College of Charleston Purdue South Alabama	IP •6.0 •5.0 ^1.0 •5.0 •5.0	H 4 2 6 6	1 6 0 2 5	1 5 0 2 4	2 2 1 4 2	6 11 1 5 6	W W L			
2-24 3- 1 3- 6 3-10 3-16 3-22	Opponent Auburn College of Charleston College of Charleston Purdue South Alabama Maine	IP •6.0 •5.0 •1.0 •5.0 •5.0 •6.0	H 8 2 6 2	1 6 2 5 0	1 5 0 2 4 0	2 2 1 4 2 0	6 11 1 5 6 4	W W L			
2-24 3- 1 3- 6 3-10 3-16 3-22 3-30	Opponent Auburn College of Charleston College of Charleston Purdue South Alabama Maine * Maryland ^M	IP •6.0 •5.0 ^1.0 •5.0 •5.0 •6.0 •4.0	H 4 2 6 2 5	1 6 2 5 0 5	1 5 0 2 4 0 5	2 2 1 4 2 0 3	6 11 1 5 6 4 0	W W L			
2-24 3- 1 3- 6 3-10 3-16 3-22 3-30 4- 3	Opponent Auburn College of Charleston College of Charleston Purdue South Alabama Maine * Maryland ^M Winthrop	IP •6.0 •5.0 •1.0 •5.0 •5.0 •6.0 •4.0 •5.2	H 4 2 6 2 5 4	1 6 2 5 0 5 2	1 5 2 4 5 1	2 2 1 4 2 0 3 2	6 11 1 5 6 4 0 4	W W L			
2-24 3- 1 3- 6 3-10 3-16 3-22 3-30 4- 3 4- 9	Opponent Auburn College of Charleston College of Charleston Purdue South Alabama Maine * Maryland ^M Winthrop Georgia	IP •6.0 •5.0 •5.0 •5.0 •6.0 •4.0 •5.2 •0.2	H 8 2 6 2 5 4 4	1 6 2 5 0 5 2 4	1 5 2 4 5 1 4	2 1 4 2 0 3 2 2	6 11 1 5 6 4 0 4 1	W W L W			
2-24 3-1 3-6 3-10 3-16 3-22 3-30 4-3 4-9 4-12	Opponent Auburn College of Charleston College of Charleston Purdue South Alabama Maine * Maryland ^M Winthrop Georgia * North Carolina	IP •6.0 •5.0 •1.0 •5.0 •5.0 •6.0 •4.0 •5.2 •0.2 ^2.1	H 8 2 6 6 2 5 4 4 0	1 6 0 2 5 0 5 2 4 0	1 5 0 2 4 0 5 1 4 0	2 2 4 2 0 3 2 2 1	6 11 1 5 6 4 0 4 1 2	W W L W			
2-24 3- 1 3- 6 3-10 3-16 3-22 3-30 4- 3 4- 9 4-12 4-16	Opponent Auburn College of Charleston College of Charleston Purdue South Alabama Maine * Maryland ^M Winthrop Georgia * North Carolina Western Carolina Furman Wofford	IP •6.0 •5.0 •1.0 •5.0 •6.0 •4.0 •5.2 •0.2 *2.1 •5.1	H 4 8 2 6 6 2 5 4 4 0 9	1 6 0 2 5 0 5 2 4 0 7	1 5 2 4 0 5 1 4 0 7	2 1 4 2 0 3 2 2 1 4	6 11 1 5 6 4 0 4 1 2 2	W W L W			
2-24 3-1 3-6 3-10 3-16 3-22 3-30 4-3 4-9 4-12 4-16 4-23	Opponent Auburn College of Charleston College of Charleston Purdue South Alabama Maine * Maryland ^M Winthrop Georgia * North Carolina Western Carolina Furman Wofford * Virginia	IP •6.0 •5.0 •1.0 •5.0 •6.0 •4.0 •5.2 •0.2 ^2.1 •5.1 •7.0	 H 4 8 2 6 6 2 5 4 4 0 9 9 	1 6 0 2 5 0 5 2 4 0 7 5	1 5 2 4 0 5 1 4 0 7 4	2 2 1 4 2 0 3 2 2 1 4 0	6 11 1 5 6 4 0 4 1 2 2 5 4 1	W W W W W			
2-24 3-1 3-6 3-10 3-16 3-22 3-30 4-3 4-9 4-12 4-16 4-23 5-8	Opponent Auburn College of Charleston College of Charleston Purdue South Alabama Maine * Maryland ^M Winthrop Georgia * North Carolina Western Carolina Furman Wofford	IP •6.0 •5.0 •5.0 •5.0 •6.0 •5.2 •0.2 *2.1 •5.1 •5.1 •5.0 *1.0 •3.2	H 4 8 2 6 6 2 5 4 4 0 9 9 4	1 6 0 2 5 0 5 2 4 0 7 5 2	1 5 0 2 4 0 5 1 4 0 7 4 1	2 2 1 4 2 0 3 2 2 1 4 0 6	6 11 1 5 6 4 0 4 1 2 2 5 4 1 2	W W W W W			
2-24 3-1 3-6 3-10 3-16 3-22 3-30 4-3 4-9 4-12 4-16 4-23 5-8 5-12 5-15	Opponent Auburn College of Charleston College of Charleston Purdue South Alabama Maine * Maryland ^M Winthrop Georgia * North Carolina Western Carolina Furman Wofford * Virginia	IP •6.0 •5.0 •5.0 •5.0 •6.0 •5.2 •0.2 *2.1 •5.1 •5.1 •5.0 *5.0 *1.0	 H 4 8 2 6 6 2 5 4 4 0 9 9 4 0 	1 6 0 2 5 0 5 2 4 0 7 5 2 0 7 5 2 0	1 5 0 2 4 0 5 1 4 0 7 4 1 0	2 2 1 4 2 0 3 2 2 1 4 0 6 0	6 11 1 5 6 4 0 4 1 2 2 5 4 1	W W W W W			

3.1

^2.2

3-27

3-30 * Maryland[™]

4-24 South Carolina

4-27 * Wake Forest

4-9 Georgia 4-14 * North Carolina

4-19 * Duke

Coastal Carolina



1

1 1

1 0 0 1 3 S

0.2 0 0 0 0

4.0 4 2 2 2 3 W

^2.0 2 0 0 0 0 S

^0.2 0 0 0 0 1 S

 $6.0 \ 3 \ 0 \ 0 \ 1 \ 3$

4 2 2

areer Game-By-Game Pitching



#18 B.J. LaMura, RHP

2000 • Fr.												
Date Op	ponent	IP	н				SO	Dec				
2-26 Jar	nes Madison	1.0	1	2	1	2	1					
	io (1)	^1.0	4	2	2	0	1					
	ryland (2)	^1.0	2	0	0	0	2					
	C. State	^1.0	1	0	0	1	3					
4-18 Elo		0.0	2	4	4	2	0					
	ginia (2) ^v	1.2	2	3	1	0	1					
5-20 + Virg		^1.1	3	1	1	2	1					
6-11 !Sta	nford	^1.0	0	0	0	0	0					
	2001	• So).									
	ponent	IP	н	R			so	Dec				
2-17 Ric	hmond	1.0	1	2	2	2	1					
2-23 % Nev	vada-Las Vegas	3.1	6	4	3	0	3					
3-3 So	uth Carolina	^3.0	4	5	4	0	5					
3-11 Oh	io	1.1	0	0	0	0	1					
3-14 Ge	orgia Southern	2.0	2	1	1	3	0					
3-16 Ma	ryland	^1.0	2	4	2	2	1					
3-21 Old	l Dominion	0.1	0	0	0	1	1					
3-24 *Wa	ke Forest	^1.0	2	2	2	3	1					
3-27 Wo	fford	^1.0	1	0	0	1	2					
3-30 Ne	w York Tech	2.0	0	1	0	2	3					
4-13 *Du	ke	^1.0	1	0	0	0	1					
4-24 We	stern Carolina	1.0	1	0	0	0	0					
5-9 Fur	man	1.0	3	2	2	1	1					
5-12 * Vir	ginia (1)	^1.0	0	0	0	0	2					
5-26 \$Set	on Hall	^2.0	0	0	0	0	0					
6- 2 ¶Mia	ami (FL)	^0.1	1	2	2	1	0					
	2002	2 • Jr										
Date Op	ponent	IP	Н	R	ER	вв	so	Dec				
2-22 Au	burn	2.0	0	0	0	2	1					
3-13 Ge	orgia Southern	2.0	1	0	0	0	1					
3-16 So	uth Alabama	^4.0	2	1	1	2	4					
3-22 Ma	ine	2.0	0	0	0	0	3					
3-27 Co	astal Carolina	•5.0	2	0	0	2	7	w				
4-2 Eas	t Tennessee State	•6.0	2	1	1	0	6	w				
4-7 *N.C	C. State	•6.1	7	2	2	3	6	w				
4-14 * Nor	rth Carolina	•2.0	4	5	5	0	1	L				
4-20 * Dul	ke	•5.1	8	1	1	3	5	w				
4-27 * Wa	ke Forest	•5.0	2	2	2	5	4	w				
5-6 *Ge	orgia Tech	•0.2	2	6	5	4	0	L				
5-9 Elo	n	•2.1	4	4	4	2	4					
5-12 * Virg	ginia	1.0	0	0	0	1	0					
5-25 + Flo		^2.0	1	0	0	1	1					
6-2 \$Eas	st Carolina	1.0	1	0	0	0	3					
6-8 ¶Ark	ansas	^0.2	0	0	0	0	2	s				
6-9 ¶Ark	ansas	^4.1	1	0	0	0	6	w				
6-14 !Nel	braska	1.2	3	2	2	2	2					
6-21 !Sou	uth Carolina	5.0	5	4	4	4	5					

#24 Tyler Lumsden, LHP

2002 • Fr.														
Date	e Opponent IP H R ER BB SO Dec													
2-23	Auburn	^1.0	0	0	0	1	2	S						
3-2	South Carolina	0.2	0	0	0	1	0							
3-6	College of Charleston	1.0	1	1	1	1	2							
3-9	Purdue	0.0	1	4	4	3	0							
3-13	Georgia Southern	^1.0	2	1	1	1	2							
3-19	North Carolina-Asheville	2.0	0	0	0	0	2							
3-23	Maine	^1.0	0	0	0	0	1							
3-27	Coastal Carolina	0.1	1	2	2	4	0							
4-2	East Tennessee State	^1.0	0	0	0	0	1							
4-6	* N.C. State	0.1	0	1	1	1	1							
4-10	Georgia	4.1	0	0	0	3	6							
4-13	* North Carolina	0.0	0	0	0	1	0							
4-17	South Carolina	0.1	0	1	1	1	1							
4-21	* Duke	^2.2	1	0	0	1	1	S						
4-26	* Wake Forest	^1.0	0	0	0	0	1							
4-28	* Wake Forest	•7.1	4	0	0	4	7	w						
5-5	* Georgia Tech	0.1	0	4	4	3	1							
5-6	* Georgia Tech	3.2	6	2	2	2	4							
5-9	Elon	0.0	2	1	1	1	0							
5-13	* Virginia	•6.0	5	0	0	0	6	W						
5-19	* Florida State	•5.0	7	7	7	2	4	L						

5-24 + N.C. State 6- 2 \$East Carolina 6- 9 ¶Arkansas 6-14 !Nebraska 0-40 !Coardia Tach	•7.0 •5.0 •4.0 0.0	8 6 4 0	3 1 4 0	2 1 3 0	3 1 1 0	9 4 4 0 4	w w					
6-16 !Georgia Tech 6-21 !South Carolina	•3.0 0.0	8 0	5 1	3 1	2 2	4 0						
#43 Steve	e Ret	oa,	RH	Р								
1999 • Fr. Date Opponent IP H R ER BB SO Dec												
2-13 Kansas State	^2.0	0	0	0	0	2	Dec					
2-25 % Washington 2-26 % Nevada-Las Vegas	0.2 ^4.0	2 6	1 4	1 4	2 5	1 5	L					
3- 3 The Citadel	2.0	4	4 4	4 4	5 1	5 1	L					
3-5 Liberty	^1.2	2	0	0	2	1						
3-13 George Mason (2) 3-16 East Carolina	• 5.0 ^2.2	1 1	0 0	0 0	1 1	8 1	w					
3-23 Georgia	•5.0	9	4	4	1	2	w					
3-28 * Wake Forest 4-1 East Tennessee State	•5.0 1.0	8 0	7 0	6 0	3 0	4 1	L					
4- 4 #Miami (FL)	•2.2	3	4	4	3	0	L					
4- 6 Western Carolina4- 9 * Florida State	0.1 ^1.2	1 2	1 0	1 0	1 1	0 2						
4- 9 Flohda State 4-13 Furman	2.0	2	2	2	2	2	w					
5- 2 * Virginia	^1.0	0	0	0	0	1						
5- 7 Winthrop 5-11 * North Carolina	•6.0 0.1	6 0	0 0	0 0	5 0	5 0	w					
5-14 *N.C. State ^s	2.0	10	7	7	1	1						
5-22 + Wake Forest	•4.1	8	6 3	6 3	2 1	1	L W					
5-29 \$Arkansas 6- 4 ¶Texas A&M	•6.2 0.2	8 5	3 6	3 5	2	6 1	vv					
-	0 • So											
Date Opponent	IP	'. Н	R	ER I	вв	so	Dec					
1-28 ^{DB} Rice	2.0	0	0	0	1	1						
2-19 Old Dominion 3-1 Coastal Carolina	3.0 •5.0	1 0	0 0	0 0	0 3	5 2	w					
3-8 William & Mary	•5.2	5	2	1	1	7						
3-24 The Citadel 4-21 * Duke	0.2 1.1	1 1	1 1	0 1	1 0	2 4						
4-21 Duke 4-26 ^A Western Carolina	2.0	2	0	0	1	4						
4-28 * Georgia Tech	0.2	1	0	0	0	1						
4-30 *Georgia Tech 5- 6 *Florida State	0.0 ^0.1	3 0	4 0	4 0	1 0	0 1	s					
5- 7 * Florida State	^2.2	Ő	Ő	Ō	Ō	2	w					
5-11 Liberty	^1.2	1	0	0	0	0						
5-14 * Virginia 5-19 + Georgia Tech	2.0 3.1	3 3	1 2	1 2	0 2	2 0						
5-20 + Georgia Tech	0.2	3	2	2	1	0						
5-28 \$ Middle Tennessee 6- 3 ¶ Mississippi State	1.0 4.2	0 5	0 2	0 1	0 2	0 2	w					
6- 9 !San Jose State	4.2 ^4.0	3 2	2 0	0	2 1	2	S					
6-14 ! Louisiana-Lafayette	1.1	2	1	1	1	0						
200	1 • Jr	-										
Date Opponent 2-18 Richmond	IP •6.0	Н 2	R 1	ER I 1	BB 3 1	SO 9	Dec W					
2-25 % Oregon State	•5.0	2 1	0	0	2	9 4	w					
3- 4 South Carolina	•4.0	4	3	3	4	5						
3-10 Ohio 3-16 * Maryland	• 7.0 •5.1	1 5	2 2	2 2	2 1	8 2	W W					
3-23 * Wake Forest	•8.1	10	1	1	1	7	w					
3-30 New York Tech	•5.0	2	1	0	1	5	w					
4- 6 * Florida State 4-11 Coastal Carolina	•5.1 ^1.1	7 0	5 0	3 0	3 2	5 2	L W					
4-14 * Duke	•6.0	2	1	1	3	12	w					
4-20 * Georgia Tech 4-25 South Carolina	•^9.0 •5.0	3 3	0 2	0 1	1 2	7 1	W L					
4-29 *North Carolina	•5.0 •8.1	3 8	4	4	0	5	L					
5- 5 * N.C. State (1)	•6.1	8	4	3	1	7	w					
5-12 * Virginia (1) 5-17 + North Carolina	• 7.0 •6.2	6 11	1 5	1 2	0 3	7 5	W W					
5-25 \$William & Mary	•^9.0	4	1	1	1	8	w					
6- 1 ¶Miami (FL)	•3.1	7	6	6	3	4						
	2 • Sr		в	E P '		60	Doc					
Date Opponent 2-22 Auburn	IP •6.0	Н 9	к 4	ER I 3	вв : 4	3	W					

3-2 South Carolina	•5.0	3	3	3	4	1	W
3-8 Purdue	•^9.0	5	3	3	3	6	w
3-13 Georgia Southern	•5.0	6	1	1	0	4	w
3-17 South Alabama	•7.1	8	3	1	0	8	w
3-23 Maine	•7.0	5	3	0	3	8	w
3-29 * Maryland	•6.1	10	6	6	3	7	w
4- 5 * N.C. State	•7.0	2	2	2	4	6	w
4-12 * North Carolina	•3.2	7	4	4	2	3	
4-17 South Carolina	3.1	4	3	0	3	1	L
4-21 *Duke	•6.0	5	1	1	3	9	W
4-26 * Wake Forest	•7.0	2	1	1	4	3	
5-4 * Georgia Tech	•7.0	11	6	5	0	5	W
5-11 * Virginia	•5.2	8	4	3	3	2	W
5-17 * Florida State	•5.1	9	9	9	3	7	L
5-22 + Georgia Tech	•8.0	7	0	0	1	3	W
5-31 \$Georgia Southern	•6.0	4	1	1	0	2	w
6- 7 ¶Arkansas	•1.2	7	5	5	1	0	L
6-14 !Nebraska	•1.1	2	3	3	3	2	
6-19 ! South Carolina	•5.0	7	5	4	0	2	L
			-		-	-	-

#25 Jarrod Schmidt, OF/RHP

2000 • Fr.											
Date Opponent	IP	.н	P	FD	BB	so	Dec				
2-19 Old Dominion	•5.0	4	1	1	1	3					
2-27 James Madison	•5.1	4	2	1	4	6					
3- 5 Nevada-Las Vegas	•7.0	3	2	1	4	6					
3-11 Ohio ^o	4.2	3	0	ò	3	6	w				
3-18 * Maryland (1)	•7.0	6	3	2	1	4	w				
3-25 The Citadel	•7.1	9	4	4	2	4	w				
4- 1 * North Carolina	•^9.0	7	2	0	1	5	w				
4- 9 * N.C. State	•5.1	8	2	2	3	4	w				
4-15 * Wake Forest (2)	•5.2	8	3	3	3	2	w				
4-22 *Duke	•6.2	6	2	2	5	5	W				
4-28 * Georgia Tech	•4.0	7	3	2	3	2					
5- 6 * Florida State	•2.1	5	5	5	4	2					
5-13 * Virginia (1)	•5.0	7	5	4	4	3	w				
5-19 + Georgia Tech	•5.0	6	6	5	3	2					
5-28 \$ Middle Tennessee	•6.0	8	3	3	1	5	w				
6-14 !Louisiana-Lafayette		6	3	2	1	4					
	1 • So IP). Н	-			so	D				
Date Opponent 2-16 Richmond	•4.0	н 4	к 3	ER 1	вв 1	4	L				
	•5.2	4 6	3 5	5	2	4	W				
2-22 % Oregon State 3- 4 South Carolina	•0.2	2	5 5	5 5	2	4	L				
3-14 Georgia Southern	•5.0	2	2	2	1	6	w				
3-20 Old Dominion	•6.0	4	1	1	2	9	W				
3-28 Georgia	•3.1	7	5	3	2 5	9 5	L				
4- 7 * Florida State	^2.1	1	0	0	0	1	L				
4-11 Coastal Carolina	1.2	1	0	0	1	Ó					
4-15 * Duke	•5.1	8	4	3	3	4	w				
4-21 * Georgia Tech	•^9.0	5	1	1	1	4	w				
4-27 * North Carolina	•5.2	5	3	3	3	4					
5- 5 * N.C. State (2)	•6.0	5	2	2	4	5					
5-12 * Virginia (2)	•5.0	3	2	2	3	4	w				
5-18 + Florida State	•5.1	10	3	3	0	4	••				
5-26 \$ Seton Hall	•5.0	4	3	3	3	3	w				
6- 2 ¶ Miami (FL)	•4.2	5	4	3	3	1					
• _ <u> </u>											
200	2 • Jr										
Date Opponent	IP	н	R	ER	BB	so	Dec				
2-24 Auburn	1.0	1	2	2	2	1	w				
3-3 South Carolina	^2.0	2	2	2	3	2	w				
3-15 South Alabama	^1.0	2	0	0	0	2					
3-21 Maine	^1.0	0	0	0	0	2					
4-10 Georgia	•2.2	6	4	4	2	1					

* - ACC regular season; % - UNLV/Coors Desert Classic at Las Vegas, NV; # - Fort Mill, SC; DB - ACC Disney Blast at Lake Buena Vista, FL; ^A - Asheville, NC; + - ACC Tournament; \$ - NCAA Sub Regional; ¶ - NCAA Super Regional; ! - College World Series; • - start; ^ - finished game; ^s - due to inclement weather, game was completed on May 15; ${}^{\rm o}$ - due to inclement weather, game was completed on Mar. 12; $^{\nu}$ due to inclement weather, game was completed on May 14; M - due to inclement weather, game was completed on Mar. 31; Note: Bold denotes a Clemson home game; does not 3 4 3 W include stats of transfers at previous schools.



58



On many individual and team fronts, the 2002 campaign was one of the most successful in the history of Clemson baseball. The usual benchmarks were reached, a 17th-consecutive 40-win season and a 16th-consecutive NCAA Tournament appearance, but the 2002 squad went where few Tiger teams have gone before.

After falling just short of the College World Series in 2001, the Tigers returned with a vengeance in 2002 and made their fourth trip in nine years under Head Coach Jack Leggett. The team won 50 games for the 10th time in school history and the 54 wins tied for the third-most in a single season. Clemson was ranked #1 in the nation for two months during the season and finished third in every poll, the highest ever finish for the baseball program.

A high-octane offense was the catalyst for the explosive season, as Clemson set a single-season record with 112 home runs. The unit was led by unanimous National Player-of-the-Year Khalil Greene, who replaced Kris Benson as the school's most decorated collegiate baseball player while rewriting season and career record books. Greene's accomplishments are too numerous to list here, but the shortstop returned for his senior season to set Clemson single-season records for home runs, RBIs, and doubles, just to name a few.

Greene was joined by juniors Michael Johnson and Jeff Baker to form the most formidable trio in school history. All three shattered the previous single-season home run record of 24, with Johnson and Baker each belting 25 home runs and

2002 Starts by Position

22 22 51		ALL STREET	
Pitcher		Third Base	
# Player	GS	# Player	GS
43 Steve Reba	19	19 Jeff Baker	65
21 Matt Henrie	18	5 Russell Triplett	6
22 Steven Jackson	12		
18 B.J. LaMura	8	Left Field	
24 Tyler Lumsden	7	# Player	GS
45 Ryan Childs	3	13 L.J. DeMaino	28
17 Jeff Hourigan	2	20 Roberto Valiente	26
29 Patrick Hogan	1	12 Kyle Frank	6
25 Jarrod Schmidt	1	17 Jeff Hourigan	6
		1 Zane Green	5
Catcher			
# Player	GS	Center Field	
9 Steve Pyzik	36	# Player	GS
16 Collin Mahoney	26	12 Kyle Frank	61
30 Seth Miller	9	11 Chad Coder	10
First Base		Right Field	
# Player	GS	# Player	GS
31 Michael Johnson	71	25 Jarrod Schmidt	64
		20 Roberto Valiente	4
Second Base		12 Kyle Frank	3
# Player	GS		
10 David Slevin	55	Designated Hitt	er
5 Russell Triplett	14	# Player	GS
6 Garrick Evans	2	17 Jeff Hourigan	33
		1 Zane Green	14
Shortstop		5 Russell Triplett	13
# Player	GS	14 Khalil Greene	4
14 Khalil Greene	67	19 Jeff Baker	2
5 Russell Triplett	4	13 L.J. DeMaino	2
		6 Garrick Evans	1
		25 Jarrod Schmidt	1
		10 David Slevin	1
		Note: Bold denotes	re-
		turning player.	

Greene hitting 27. The group combined for 77 home runs and 259 RBIs, the most (by far) of any threeman team in Tiger history. Baker was named a First-Team All-American by Baseball America and NCBWA, while Johnson was a second-team All-American according to ABCA.

A successful team is comprised of more than just a good offense, and the 2002 Tigers were no exception. The squad set a Clemson record with 826 assists and a fielding percentage of .971. Centerfielder Kyle Frank led the charge with an error-free season in 135 chances. Steve Reba and Matt Henrie each won 13 games to lead the pitching staff, the first Tiger duo to record double-digit victories in a single season since 1996. The staff also relied on a strong bullpen that set an ACC record with 26 saves. Paul Harrelson led the way with eight saves, although four other hurlers had at least three saves.

The Tigers began the season strong with a home-opening sweep over #25 Auburn. The key win was Sunday's 6-5 victory in which Baker keyed a four-run eighth-inning rally with a three-run double and Harrelson got out of a no-out, bases-loaded jam to preserve the victory. Baker led the offense with a 5-for-10 performance against Auburn and was named the ACC Co-Player-of-the-Week.

Leggett, who was named Region Coach-ofthe-Year, then took his team on the road for earlyseason tests at the College of Charleston and #4 South Carolina. Jarrod Schmidt drove in six runs and Steven Jackson struck out 11 batters, the highest total for any Tiger hurler in 2002, to garner a 14-6 victory. In Columbia, the Tigers and Gamecocks scrapped for the first of many meetings in 2002, as Clemson came away with a 9-7 victory. Johnson and Greene each homered while Harrelson went 3.1 strong innings of relief to close the game. The teams squared off a day later in Clemson in a thrill-

ing contest. South Carolina erased a 5-1 deficit in the fifth inning and came back to tie the score with two runs in the ninth. In the 10th inning, Greene slapped a base hit to left that brought Kyle Frank racing home to the plate. The co-captain just slid under the tag as Clemson triumphed 11-10.

The Tigers took out College of Charleston 12-1 at home behind the hot bat of Johnson, who was named ACC Player-of-the-Week for his performance against South Carolina. The iunior, who homered in the two previous games against the Gamecocks, went deep twice against the Cougars.

The pace continued in a weekend series against Purdue. Reba, a native of Indiana, threw Clemson's only complete game in 2002 in a 5-3 victory in game one. Johnson homered for the fourth-straight game in that

2002 Team Accomplishments

- Made the school's 10th trip to the College World Series, including second in the last three seasons and fourth in the last eight years
- · Won two games in the College World Series, tying for third place, its highest finish in school history.
- · Finished ranked #3 in all three polls, its highest ranking in a final poll in school history.
- Won 40 or more games for the 17th consecutive year. · Played in the NCAA Tournament for the 16th straight year. It is the third-longest current streak in the coun-
- try, trailing only Miami (FL) (30) and Florida State (25). · Reached the Super Regional round for the fourth time in four years of its existence, one of only six schools
- that can make that claim.
- · Had 19 top-25 wins, including 10 top-10 wins and six top-five wins.
- Set single-season school records for home runs (112). saves (26), and fielding percentage (.971).
- Had a 51-0 record when leading after eight innings. · Had five players selected to at least one All-America team
- Tied the school record with eight players selected in the Major League Draft.
- Had the unanimous National Player-of-the-Year in Khalil Greene, who hit .470 with 27 homers and 91 RBIs along with setting NCAA records for career doubles (95) and consecutive starts (269). He also finished second in NCAA history in career hits (403).
- Averaged a school-record 3,592 fans per home date. · Had a team GPA of 2.82 for the spring, 2002 semes-
- ter, a school semester record. A school-record 20 different Tigers were also named to the Academic Honor Roll (3.0 GPA or higher).

contest and then followed with a game-breaking grand slam in game two that keyed a 9-6 win. The Tigers completed the sweep of the Boilermakers and then took a 20-8 win over Georgia Southern that set a new Clemson record for team batting average in a single game (.522).

After defeating the

Eagles 9-2 a day later, Clemson dropped South Alabama 13-1 in the first of a three-game set. The win pushed the team's record to 13-0, but the Jaguars ended the perfect mark a day later with a 6-4 win. The Tigers started another 13-game winning streak and bounced back strong in Sunday's series finale with an 11-3 win. The game saw Greene homer in his last at-bat, marking his fifth-straight game with a homer, tying the school record.

Clemson churned out 26 hits on its way to a 23-5 victory over UNC Asheville and posted backto-back shutouts over Maine, 8-0 and 13-0, before sweeping the series with an 8-3 victory. The wins moved Clemson to the top spot in the Collegiate Baseball and the ESPN/Baseball Weekly polls, the program's



American in 2002, as he won 13 games and had a 3.12 ERA.



2002 Season Review



2002 Individual Honors

#19 Jeff Baker • 3B • Jr.

- Finalist for the Golden Spikes Award
- Semi-finalist for the Dick Howser Trophy & Rotary Smith Award
- First-Team All-American (Baseball America & NCBWA)
- Third-Team All-American (Collegiate Baseball)
- Second-Team All-ACC selection
- Fourth-round draft selection of the Rockies
- Clemson Regional All-Tournament selection

#45 Ryan Childs • RHP • Jr.

33rd-round draft selection of the Orioles

#12 Kyle Frank • OF • * Jr. • Clemson Regional All-Tournament selection

#1 Zane Green • OF • So.

Clemson Regional All-Tournament selection

#14 Khalil Greene • SS • Sr.

- Dick Howser Trophy, Golden Spikes Award, Rotary Smith Award winner
- National Player-of-the-Year (ABCA, Baseball America, Collegiate Baseball)
- First-Team All-American (ABCA, Baseball America, Baseball Weekly, Collegiate Baseball, NCBWA)
- District IV Player-of-the-Year (NCBWA)
- ACC Player-of-the-Year
- Co-IPTAY Athlete-of-the-Year
- First-Team All-ACC selection
- First-round draft selection (13th overall) of the Padres
- All-ACC Tournament selection
- Clemson Regional MVP
- Clemson Regional All-Tournament selection
- Strength & Conditioning All-American (NSCA)

#21 Matt Henrie • RHP • *Jr.

- Third-Team All-American (NCBWA)
 Second-Team All-ACC selection
- · Second-Team All-ACC selection
- Seventh-round draft selection of the Diamondbacks
 Clemson Regional All-Tournament selection

#17 Jeff Hourigan • OF/1 B/RHP • Fr.

 Honorable Mention Freshman All-American by Collegiate Baseball

#31 Michael Johnson • 1B • *Jr. • Second-Team All-American (ABCA)

- Third-Team All-American (Collegiate Baseball)
- First-Team All-ACC selection
- Second-round draft selection of the Padres
- College World Series All-Tournament selection
- All-ACC Tournament selection
 - #18 B.J. LaMura RHP Jr.

Fifth-round draft selection of the White Sox

#24 Tyler Lumsden • LHP • Fr.

- Honorable Mention Freshman All-American by Collegiate Baseball
- Invited to USA National Team tryouts

#43 Steve Reba • RHP • Sr.

- Second-Team All-American (NCBWA)
- Third-Team All-American (ABCA, Collegiate Baseball)
- First-Team All-ACC selection
- 24th-round draft selection of the Rockies
- All-ACC Tournament selection
- Clemson Regional All-Tournament selection

#25 Jarrod Schmidt • OF/RHP • Jr.

- 21st-round draft selection of the Reds
- Clemson Regional All-Tournament selection

#5 Russell Triplett • INF • *So.

Second-Team All-ACC selection

first #1 ranking since 2000. **Baseball America** would join suit a week later and elevate the Tigers to #1, marking just the fourth time in school history Clemson was ranked #1 by all three polls at the same time. The Tigers would hold the unanimous top ranking for seven weeks, a school record. The team proved it

was worthy of the praise in its first game as the nation's top team. Clemson scored 12 runs in the fifth inning, the most ever in the fifth in school history, in a 19-1 victory over Coastal Carolina, and then notched a 6-2 victory over the Chanticleers a day later.

The Tigers opened conference play with a three-game sweep of

Maryland, winning the games by a combined score of 36-15. After a 7-1 win over East Tennessee State, the Tigers were tested by Winthrop. The Eagles stayed close and tied the score at 4-4 in the eighth. But **Baker**, who had already homered twice in the contest, would not let his team lose. He launched a walk-off, two-run homer to give Clemson a 6-4 win. It was the first three-homer performance by a Tiger since **Shane Monahan** in 1993 and the walk-off hit was just a precursor to another game-winner for **Baker** in 2002.

The Tigers jumped back into conference play and took a 6-4 win over N.C. State despite only six hits. The semi-slump would hurt the Tigers a day later, as Wolfpack lefty **Mike Prochaska** tossed a complete-game shutout to give his team a 3-0 win. The Tigers took the series with a 10-2 win before heading down to Georgia to take on the Bulldogs.

After surrendering four first-inning runs, Clemson battled back, but lost 6-5 on a double in the bottom of the ninth. The teams faced off a day later at Doug Kingsmore Stadium and freshman catcher **Collin Mahoney** was the hero in a 6-5 win. Clemson once again fell behind 4-0 but took its first lead of the game in the eight when **Mahoney** blasted a two-run, opposite-field homer.

The Tigers then faced its sternest challenge yet, a three-game set at #13 North Carolina, in an important early battle for positioning in the ACC race. Friday's opener saw a close contest that went into extra-innings when **David Slevin** knocked in the first of four runs in the 10th inning as Clemson took an 11-7 win. **Henrie** allowed just two runs in 8.1 innings and **Jeff Hourigan** induced a game-ending double play with the bases loaded to lead Clemson in a 4-2 victory. North Carolina managed a 12-5 victory in game three, but the Tigers left with their #1 ranking and conference title hopes intact.

Homers by **Baker**, **Greene**, and two by **Johnson** triggered a 13-9 victory over Western



Khalil Greene set the NCAA record for career doubles (95) at the College World Series. The 1 3th overall pick of the 2002 Major League Draft also finished second in NCAA history in career hits (403). Carolina a day before the third matchup against South Carolina. The Gamecocks scored a run in each of the first five innings and notched its first win in the season series, an 8-6 decision.

Clemson then swept Duke on the road behind solid pitching. The Tigers won by scores of 5-3, 4-1, and 2-1 before returning home and exploding for 10 runs in the eighth in an 18-7 win over Furman.

Clemson then avenged its loss to #5 South Carolina a week before with a 4-1 victory in Columbia. **Henrie** allowed just one run in 7.0 innings and Columbia native **Patrick Hogan** earned the save.

Third-ranked Wake Forest then came

to town for another ACC showdown and took the opener 4-2. A 5-3 Tiger win on Saturday set up a pivotal game three that saw freshman **Tyler Lumsden** make his first start. The lefthander shined, allowing no runs on four hits while striking out seven over 7.1 innings. He combined with **Henrie** for a 4-0 shutout victory. The Tigers took a week off for exams before traveling to Georgia Tech. The Tigers trailed 5-0 before reeling off 12 unanswered runs to down the #9 Yellow Jackets 12-9, but Georgia Tech won game two 15-6 and used 8.0 innings from **Chris Goodman** to blank the Tigers 11-0 and hand Clemson its first series loss of the season.

After a 9-2 win over Wofford, the Tigers were surprised by Elon 8-6 in a game that was delayed by rainy conditions and did not end until midnight. The weary squad then traveled to Virginia needing a strong outing, and that was exactly what it got.

After a 15-4 victory in game one, Clemson dominated the Cavaliers 15-2 behind **Schmidt's** 5for-5, two-homer performance. **Lumsden**, a Roanoke, VA native, made his second career start in game three and led Clemson to a 5-3 win. The game saw **Leggett** notch his 800th career victory, **Baker** tie the Clemson career home run record, and **Greene**, who broke the ACC career hits record a day earlier, tie the ACC career doubles record.

The trio of **Baker**, **Greene**, and **Johnson** each homered at Western Carolina for the second time in 2002 in a 12-4 win. The tuneup set the stage for a showdown with #2 Florida State, with the winner taking the ACC regular-season title. Instead of a classic series, the Tigers were handed their biggest setback of the year. The Seminoles dominated the weekend in winning 9-3, 12-3, and 9-3 to take the ACC title and drop Clemson to a #4 seed for the ACC Tournament.

With his team at its lowest point, **Leggett** rallied his troops for the ACC Tournament in Saint Petersburg, FL. First up was Georgia Tech and



Goodman, who stymied the Tigers in Atlanta. But the Tiger bats would not be denied in the opener and hurler **Reba** came up big as Clemson dropped the Yellow Jackets 10-0.

Florida State came next and the Seminoles once again proved to be too much by overcoming a four-run deficit in a 9-4 win. The Tigers bounced back to eliminate N.C. State 5-3 behind another strong outing from **Lumsden** and played its way into the ACC title game with an 8-6 win over Wake Forest that saw **Hourigan** notch his first career win.

The title game once again matched the Tigers and Seminoles. **Hogan** made his first start of the year and pitched well, allowing only two earned runs over 6.0 innings. But Florida State's **Marc LaMacchia** pitched 8.0 innings of one-run ball to lead the Seminoles to the conference crown.

Greene, Johnson, and Reba were named to the All-ACC Tournament team as a part of Clemson's successful trip to Florida. The selections came after the announcement of the All-ACC team, which included first-team selections Greene, who was also named the ACC Player-of-the-Year, Johnson, and Reba and second-team selections Baker, Henrie, and Russell Triplett. Despite falling short again versus the Seminoles, the Tigers had reestablished their confidence as they headed into the NCAA Tournament as the nation's #2 seed.

Clemson once again played host to a regional as the top seed and opened against #4 seed Georgia Southern, a team it dominated in two regularseason meetings. The Tigers picked up where they left off and set a school NCAA Tournament record with six home runs in a 15-1 win.

Henrie did not allow an earned run as Clemson got past #2-seed East Carolina 4-2 and into the regional championship game. The Tigers and Pirates squared off again, but the rematch was no contest. Zane Green homered on the game's first pitch and put Clemson on the way to a 21-1 victory. Clemson scored 12 runs in the sixth inning, the most runs in a single NCAA Tournament inning by a Tiger team. Greene garnered MVP honors and was joined by Green, Reba, Henrie, Baker, Schmidt, and Frank on the Clemson Regional All-Tournament Team.

All that stood between Clemson and Omaha was a feisty Arkansas team that advanced out of the Wichita (KS) Regional as a #3 seed. The Razorbacks jumped out to a 7-0 lead in game one before a furious Clemson rally capped by **Baker's** tworun homer brought the Tigers to within 7-6. Arkansas, however, held on for a 9-6 win.

With their backs against the wall, the Tigers fought tooth and nail to stave off elimination and take an 8-7 win. **Henrie** allowed three earned runs in 7.0 innings pitched and helped the Tigers to an 8-5 lead before Arkansas scored two runs in the ninth. After Arkansas put a runner on with one out, **Leggett** called on reliever **B.J. LaMura**, who struck out the only two batters he faced to end the game and keep Clemson's season alive.

Game three proved to be another nail-biter, as the teams entered the eighth inning tied 4-4. **Johnson** broke the tie with a solo shot in the eighth, **Green** homered in the ninth, and then **Greene** homered in his last at-bat at Doug Kingsmore Sta-

dium as Clemson advanced to Omaha with a 7-4 win. **LaMura** was once again the hero on the mound, this time earning the win after striking out six and allowing one hit in 4.1 innings.

The Tigers made their 10th trip to the College Word Series and faced a stiff opening test in hometown Nebraska, which was making its second straight appearance. Clemson dug itself an early 7-2 hole and battled all night to dig out of it. **Green** continued his torrid postseason and cut the deficit to one in the sixth inning with a three-run homer. The Tigers took their first lead of the game in the seventh when **Greene** came to bat.

Nebraska brought in a new pitcher to face college baseball's best player, but **Greene** sent the first

2002 Final Polls

	Baseball A	merica		Collegiate Baseball					Baseball Weekly					
Rk	School	W-L	Pvs	Rk	School	W-L	Pts	Pvs	Rk	School	W-L	Pts	Pvs	
1.	Texas	57-15	2	1.	Texas	57-15	494	2	1.	Texas (41)	57-15	1,025	3	
2.	South Carolina	57-18	3	2.	South Carolina	57-18	490	3	2.	South Carolina	57-18	977	5	
3.	Clemson	54-17	4	3.	Clemson	54-17	489	4	3.	Clemson	54-17	929	4	
4.	Stanford	47-18	5	4.	Stanford	47-18	485	5	4.	Stanford	47-18	915	8	
5.	Rice	52-14	1	5.	Georgia Tech	52-16	482	6	5.	Georgia Tech	52-16	835	9	
6.	Notre Dame	50-18	6	6.	Notre Dame	50-18	479	8	6.	Rice	52-14	809	2	
7.	Florida State	60-14	7	7.	Rice	52-14	476	1	7.	Notre Dame	50-18	780	16	
8.	Georgia Tech	52-16	8	8.	Nebraska	47-21	473	7	8.	Nebraska	47-21	738	13	
9.	Nebraska	47-21	9	9.	Florida State	60-14	472	9	9.	Florida State	60-14	685	1	
10.	Houston	48-17	6	10.	Houston	48-17	471	10	10.	Houston	48-17	618	11	
11.	Louisiana State	44-22	8	11.	Louisiana State	44-22	463	11	11.	Louisiana State	44-22	535	14	
12.	Wake Forest	47-13-1	12	12.	Southern California	37-24	452	12	12.	Alabama	51-15	507	6	
13.	Alabama	51-15	13	13.	Richmond	53-13	451	13	13.	Wake Forest	47-13-1	470	7	
14.	Southern California	37-24	14	14.	Wake Forest	47-13-1	450	14	14.	Southern California	37-24	453	19	
15.	Florida	46-19	15	15.	Florida Atlantic	46-21	448	15	15.	Florida	46-19	403	10	
16.	Richmond	53-13	16	16.	Alabama	51-15	447	16	16.	Richmond	53-13	373	25	
17.	North Carolina	43-21	17	17.	Miami (FL)	34-29	442	17	17.	Wichita State	47-17	289	12	
18.	Cal. State-Northridge	41-17	18	18.	Arkansas	35-28	439	18	18.	Florida Atlantic	46-21	242		
19.	Florida Atlantic	46-21	19	19.	North Carolina	43-21	438	19	19.	Arizona State	37-21	233	15	
20.	Miami (FL)	34-29	20	20.	Florida	46-19	435	20	20.	Miami (FL)	34-29	212		
21.	Long Beach State	39-21	21	21.	Oral Roberts	48-19	432	21	21.	North Carolina	43-21	208	18	
22.	Arizona State	37-21	22	22.	Wichita State	47-17	430	22	22.	Arkansas	35-28	187		
23.	Wichita State	47-17	23	23.	Cal. State-Northridge	41-17	429	23	23.	Cal. State-Northridge	41-17	181	17	
24.	San Jose State	45-17	24	24.	Texas Tech	42-20	425	24	24.	East Carolina	43-20	116	22	
25.	Arkansas	35-28	25	25.	South Alabama	42-19	422	25	25.	San Jose State	45-17	112	20	

pitch he saw towering over the left-field fence for a three-run homer. The Cornhuskers later tied the score, but Clemson threatened in the bottom of the ninth. **Green** was intentionally walked to bring up **Baker**, who came through with his second walk-off, game-winning hit of the season that plated **Slevin** and gave Clemson an 11-10 victory.

The win set up a fifth meeting with Georgia Tech, and once again the Tigers had the right stuff against the Yellow Jackets. **Johnson** and **Roberto Valiente** each notched two hits in a second inning that saw the Tigers score eight runs. Georgia Tech slowly climbed back into the game and closed to within 8-6 before a solo homer by **Johnson**. The Yellow Jackets put one runner on with one out in the ninth when **Eric Patterson** ripped a line-drive

> headed for the left-center field gap. But Greene, who saw his 34-game hit streak snapped in the game, made a leaping catch that saved a sure double. Henrie then made a stab of a grounder heading for centerfield to pick up the save, as Clemson was off to its first ever 2-0 start in Omaha. The Tigers were stopped just short of the national championship

game by a red-hot Gamecock club. Despite dropping three of four to the Tigers in the regular season and losing its opener in Omaha, South Carolina caught fire and downed Clemson 12-4 and 10-2 to end the Tigers' year.

Despite falling just short of a national championship, Clemson finished tied for third in the country, which tied for the best finish in school history. **Greene** won every national player-of-the-year award in 2002 as well, as he became the all-time NCAA leader in doubles with 95. He also finished his fouryear Tiger career with 403 hits, second all-time in NCAA history. He was taken with the 13th pick in the Major League draft and was one of eight Tigers drafted. **Baker, Johnson, Henrie**, and **Reba** also garnered All-America honors.

2002 Seniors & Pro Signees

so

34 16

16

89 59



#19 Jeff Baker 3B/SS • R-R • 6-1 • 205 • 3VL Woodbridge, VA

Clemson's all-time leader in homers with 59 in three seasons, fourthmost in ACC history...had a career .334 batting average with 226 RBIs (second in Tiger history) and a .626 slugging percentage...had 12 career

multi-homer games...the only Tiger to ever have two 20homer seasons...named to the ACC's 50-Year Anniversary team...2002: First-Team All-American by Baseball America and NCBWA...Third-Team All-American by Collegiate Baseball ... hit .325 with 25 homers and 87 RBIs along with a .668 slugging percentage...his 25 homers ranked tied for second in the ACC, tied for the fourth-best mark in ACC history and tied for the second-best mark in Tiger history his 87 RBIs were only behind Khalil Greene's 91 in 2002 in Tiger history...drafted by the Rockies in the fourth round...Second-Team All-ACC...one of five finalists for the Golden Spikes Award semi-finalist for the Dick Howser Trophy and the Rotary Smith Award...became the 10th Tiger to hit three homers in one game (and first at Doug Kingsmore Stadium) against Winthrop on Apr. 3: he also hit the gamewinning walk-off homer in the ninth inning and accounted for five of Clemson's six RBIs...named to the Clemson Regional All-Tournament team...hit a walk-off double against #7 Nebraska in the College World Series on June 14...2001: Named first-team All-American by Baseball America and Collegiate Baseball, the first Tiger so honored since Kris Benson in 1996 ... was a second-team All-America pick by Baseball Weekly. The Sporting News, and ABCA ... First-Team All-ACC selection who led the ACC in homers (23) and RBIs (75)...led Clemson in total bases (172), runs scored (66), on-base percentage (.464), and slugging percentage (.738)...was 7-for-9 with two homers and seven runs scored in the first two games against South Carolina, including a 5for-5 performance...keyed a 10-inning victory over the Tar Heels when he homered twice, including a two-run shot in the bottom of the ninth with two outs and Clemson down by two runs, to lead the Tigers to a 10-9 win...2000: Freshman All-America shortstop according to Collegiate Baseball ... hit .313 with a team-best 11 homers and 64 RBIs...his 11 homers tied for the second most in a season by a Tiger freshman in history...hit 11 of Clemson's 37 homers (30 percent)...went 3-for-4 with a double against #7 Rice on Jan. 28 in the ACC Disney Blast at Lake Buena Vista, FL in his first collegiate game ... in his first NCAA Tournament dame. he hit two solo homers against Middle Tennessee in the Clemson Regional on May 26...one of the first 20 players invited to the USA National Team trials...BEFORE CLEMSON: One of 18 players selected for the United States Junior National Baseball team and thus played in the IBA Junior World Championships in Taiwan in the summer of 1999 and was the team MVP for the United States team that captured the World Championship...was 13-for-27 (.481) with eight runs scored, four doubles, a homer, 12 RBIs, and three steals in seven games...also drove in the winning run in the championship game against Chinese Taipei...drafted in the fourth round by the Indians in 1999...Virginia Player-of-the-Year as a senior at Gar-Field Senior High...All-American by Baseball America...lettered four times in baseball...PERSONAL: Majored in PRTM...born on June 21, 1981.

Baker Career Stats

Year	AVG	G-GS	AB	R	н	2B	3B	HR	RBI	OB%	SB
2000	.313	68-67	275	54	86	16	0	11	64	.377	4-4
2001	.369	60-60	233	66	86	13	2	23	75	.464	5-9
2002	.325	68-67	265	71	86	12	2	25	87	.429	17-24
Total	.334	196-194	773	191	258	41	4	59	226	.422	26-37



#35 Thomas Boozer LHP • L-L • 6-2 • 200 • 4VL Columbia, SC

Lefthander who had a 10-4 career record in 145.3 innings pitched over four seasons...made 88 career appearances, second-most in Clemson history, and 79 career relief appearances, third-most in Clemson history ... 2002: Had a 1-0 record and 5.11 ERA in 26 relief

appearances...one of only two lefties on the staff...had three saves...struck out 32 and walked nine...pitched 3.1 relief innings, allowing one run and no walks while striking out four against #3 Wake Forest on Apr. 27 ... picked up the save against #2 Wake Forest in the ACC Tournament on May 25...2001: Was the only lefty on the team to see significant action...used primarily as a reliever but started one game...2000: Had a 1-1 record and 4.63 ERA in 23 relief appearances and one start...1999: Had a 6-3 record and 6.98 ERA in seven starts and eight relief appearances...won his last four decisions...earned the save in his second outing, this time against #24 Washington; he entered the game with the bases loaded and no outs with Clemson ahead 13-11; he then forced a ground-ball double play and got the final batter to foul out to end the game...BEFORE CLEMSON: All-Region and All-Area at Richland Northeast High School earned four letters in baseball PERSONAL: Majored in financial management...born on Dec. 23, 1979.

Boozer Career Stats ERA W-L R ER BB G-GS SV IP н 6.98 6-3 1-1 15-7 49.0 67 40 13 38 12 26 12 0 4.63 24-1 23.1 26 2-0 23-1 0 29.1 33 18 14 12 4.30

Year

1999

2000

2001

2002

5.11 1-0 26-0 3 4 44.0 54 30 25 9 32

5.50 10-4

88-9

#45 Ryan Childs RHP • L-R • 6-3 • 225 • 3VL Gaithersburg, MD

145.2 180 101

Righthander who had a 7-4 career record in 41 appearances...pitched 103.0 innings in his three seasons and had a 5.42 career ERA...2002: Had a 2-0 record and 4.57 ERA in three starts and eiaht relief

appearances...had 15 strikeouts against just five walks...drafted by the Orioles in the 33rd round...did not allow a run or hit in his last three outings...2001: Appeared in 14 games and had a 1-2 record in four starts...2000: Had a 4-2 record and 5.21 ERA in nine starts and seven relief appearances...BEFORE CLEMSON: Member of USA Junior National Team in 1999 ... drafted in the 17th round by the Chicago White Sox in the 1999 draft...#69 high school prospect in the nation according to Baseball America in 1999...Maryland Gatorade Player-of-the-Year as a senior...All-County, All-Metro, and Honorable Mention All-American by USA Today as a senior...lettered four times in baseball and twice in basketball...PERSONAL: Majored in business management...born on August 16, 1981.

Childs Career Stats												
Year	ERA	W-L	G-GS	sv	IP	н	R	ER	BB	SO		
2000	5.21	4-2	16-9	0	57.0	56	40	33	24	31		
2001	6.66	1-2	14-4	0	24.1	34	26	18	12	17		
2002	4.57	2-0	11-3	1	21.2	25	13	11	5	15		
Total	5.42	7-4	41-16	115	79	62	41	63				



#14 Khalil Greene SS/3B • R-R • 5-10 • 190 • 4VL Key West, FL

Re-wrote the Clemson and ACC recordbooks...ranked first in ACC history and second in NCAA history with 403 career hits ranked first in NCAA history in career doubles with 95; he had 11 doubles in his last 15 games

to break the record...ranked first in ACC history in career RBIs with 276 ... ranked first in ACC history and second in NCAA history with 1,069 at-bats...ranked first in Clemson history in total bases (fourth in NCAA history), extra base hits, hit-by-pitches; and tied for third in homers with 52...ranked second in Tiger history and and tied for fourth in ACC history with 265 runs scored...had a career .377 batting average, seventh-best in Clemson history...had a career on-base percentage of .468 and had at least a .400 onbase percentage in all four seasons...never missed a game as a Tiger, playing in all 272 games and started 269 games in a row (believed to be an NCAA record)...had a career fielding percentage of .942, an outstanding mark for a shortstop...made countless "highlight reel" plays in his two

seasons at shortstop after playing his first two years at third base...a complete player who brought consistency to each and every game ... quiet player who preferred not to be in the spotlight...a career .386 hitter with 22 doubles, six homers, and 34 RBIs in 31 career NCAA Tournament games...had 55 career steals...named to the ACC's 50-Year Anniversary team...2002: Senior shortstop and co-captain who had one of the best seasons by a Tiger in history...unanimous National Player-of-the-Year...winner of the Dick Howser Trophy, Golden Spikes Award, and Rotary Smith Award...National Player-of-the-Year and First-Team All-American by ABCA, Baseball America, and Collegiate Baseball ... First-Team All-American by Baseball Weekly...First-Team All-American by NCBWA...hit .470 with 27 homers, 33 doubles, and 91 RBIs in 71 games overall...drafted by the Padres in the first round (13th overall pick) in the Major League Draft...led the nation in hits (134), runs scored (93), total bases (250), and doubles (33)...his 134 hits also led the ACC by 28, his 93 runs scored led the ACC by 13, and his 33 doubles led the ACC by seven...the .470 batting average was the second-best mark in ACC history...his .470 average led the ACC and was third in the nation...had a .552 on-base percentage and .877 slugging percentage...the slugging mark was the best in Clemson history by a wide margin...his 27 homers led the ACC and was the third-most by an ACC player in history...his .552 onbase percentage led the ACC by 42 points...his .877 slugging percentage led the ACC by 49 points...had 61 extra base hits, easilty surpassing the old Tiger single-season record of 48...had a tremendous .961 fielding percentage, as he committed just 14 errors...District IV Player-of-the-Year by NCBWA...First-Team All-ACC pick and ACC Playerof-the-Year...co-recipient (with golfer D.J. Trahan) of the IPTAY Athlete-of-the-Year Award...did not commit an error in ACC regular-season games, where he played 21 at shortstop...had 50 hits and hit .510 in 24 ACC regular-season games; the ACC was regarded as the nation's top conference...named a Strength and Conditioning All-American by the NSCA ... set the Tiger single-season marks for doubles total bases extra base bits homers and RBIs had a 34-game hitting streak, third-longest in Tiger history...had 17 steals in 18 attempts...hit .513 with runners in scoring position and .496 with runners on base ... had 42 multi-hit games and 21 games of at least three hits...hit safely in 65 of 71 games and reached base via a hit or walk in all but one game ... had a 14-game hitting streak early in the season, which included a 10-game multi-hit streak, tying the Tiger record...homered in five straight games, tying a Clemson record...hit .442 with a .977 slugging percentage in 10 NCAA Tournament games ... went 4-for-4 with a Clemson record-tying three doubles against #4 South Carolina on Mar. 3...went 5-for-5 with a double, homer, and three RBIs against Georgia Southern on Mar. 12...named ACC Player-of-the-Week on Mar. 18 when he hit 16-for-22 (.727) with two doubles, six homers, and 17 RBIs in just five games...he was also named a Louisville Slugger National Player-of-the-Week by Collegiate Baseball and NCBWA for his efforts...had streaks over three games of eight straight hits and 13 straight plate appearances reaching base...went 5-for-5 with two homers, two doubles, three runs scored, and three RBIs against Georgia Southern in the Clemson Regional on May 31...had another streak of eight straight at-bats with a hit snapped against #22 East Carolina in the Clemson Regional on June 1...named the Clemson Regional Tournament MVP...went 3-for-5 with a double, homer, and five RBIs against #7 Nebraska in the College World Series on June 14: the three-run homer gave Clemson a 10-8 lead in the seventh inning...hit his 95th career double against #3 South Carolina in the College World Series on June 21 to break the NCAA record ... 2001 : First-team All-ACC and was the only Tiger to start every game ... set a school record for fielding percentage by a shortstop (.965)...2000: Second-Team All-ACC; would probably have been a first-team selection if it were not for Georgia Tech All-American Mark Teixeira...hit .364 in starting all 69 games at third base...had 24 doubles, three triples, five homers, and 64 RBIs along with a .470 on-base percentage ... had a 20-game hitting streak from Apr. 21 to May 26 ... went 5-for-6 with two RBIs and a double at Duke on Apr. 23...went 5-for-5 with a double. three runs scored, and an RBI against Virginia in the ACC

2002 Seniors & Pro Signees

Tournament on May 20...had four doubles in three College World Series games...1999: A Third-Team Freshman All-American by Baseball America...one of three Tigers to play in all 69 games...started 68 games, all at third base...broke Shane Monahan's freshman record for hits with 98...batted .358 overall with eight homers, 20 doubles, and 69 RBIs...named to the All-Regional Team in Fayetteville by hitting a tourney-best .611 (11-for-18) with five doubles and 10 RBIs; was one of just two unanimous selections to the team...hit .519 (14-for-27) in the NCAA Tournament and .467 (21-for-45) in the postseason...had 10 doubles in his last 13 games...was 4-for-5 with three doubles (team-season high) and three RBIs in the Fayetteville Regional at #8 Arkansas on May 29...BEFORE CLEMSON: The all-time hits and singleseason runs scored leader in Key West High history...lettered three times in baseball ... PERSONAL: Majored in sociology...born on Oct. 21, 1979.

Greene Career Stats

Year	AVG	G-GS	AB	R	н	2B	3B	HR	RBI	OB%	SB
1999	.358	69-68	274	58	98	20	1	8	69	.436	9-12
2000	.364	69-69	269	59	98	24	3	5	64	.470	12-16
2001	.303	63-63	241	55	73	18	2	12	52	.403	17-21
2002	.470	71-71	285	93	134	33	1	27	91	.552	17-18
Total	.377	272-271	1069	265	403	95	7	52	276	.468	55-67



#21 Matt Henrie RHP • L-R • 6-3 • 200 • 3VL Jupiter, FL

Rangy righthander who struggled his first season, but came on to be a reliable starter his last two seasons after red-shirting in his second season...had a career 3.28 ERA and 19-8 record in 28 starts and 16 relief

appearances...opponents hit .250 in 183.2 innings pitched...had a career 2.47 strikeout-to-walk ratio and 2.70 walks per nine innings pitched mark ... 2002: Led the team with a 3.12 ERA in 112.2 innings pitched...the 3.12 ERA also was second-best in the ACC...had a 13-5 record in 18 starts and three relief appearances...his 13 wins tied for second in the ACC and tied for fifth in Clemson history...Third-Team All-American by NCBWA...had 81 strikeouts against only 25 walks (3.24 strikeout-to-walk ratio)...had a 2.00 walks per nine innings pitched mark...drafted by the Diamondbacks in the seventh round...Second-Team All-ACC...improved to 9-1 at #5 South Carolina on Apr. 24; where he pitched 7.0 innings, allowing six hits, one walk, and one run while striking out seven...picked up the win of the season in relief against #7 Nebraska in the College World Series on June 14; he pitched a perfect ninth inning...pitched 2.1 scoreless innings, allowing just one hit, to earn the save against #6 Georgia Tech in the College World Series on June 16...2001: Named ACC Pitcher-of-the-Week twice...ranked fourth in the ACC in ERA (3.26) and fourth in opponents' batting average (.228)...2000: Red-shirted...1999: Appeared in five games...BEFORE CLEMSON: A Second-Team All-County selection at Cardinal Newman High School, where he was both an oustanding pitcher and position player...PERSONAL: Majored in management...born on Nov. 28, 1979.

Henrie Career Stats

rear	ERA	VV-L	6-63	31	IP		ĸ	ER	DD	30
1999	13.50	0-0	5-0	0	3.1	6	5	5	6	1
2001	3.06	6-3	18-10	2	67.2	59	32	23	24	54
2002	3.12	13-5	21-18	1	112.2	112	52	39	25	81
Total	3.28	19-8	44-28	3	183.2	177	89	67	55	136
Year	AVG	G-GS	AB	R	H 2B	3B	HR F	RBI OB	3%	SB
2001	.000	1-0	1	0	0 0	0	0	0.0	000	0-0



#18 B.J. LaMura RHP • R-R • 6-0 • 190 • 3VL Ronkonkoma, NY

Hard-throwing and smart righthander...threw as high as the mid 90s...strong athlete who was the top Tiger in the Omaha Challenge conditioning program in the offseason before his junior season...had a 6-2 ca-

reer record and 5.48 ERA in eight starts and 35 relief appearances (88.2 innings pitched)...2002: Had a 6-2 record

and 4.17 ERA along with a save in eight starts and 11 relief appearances...drafted by the White Sox in the fifth round...allowed just a .210 batting average and two homers...came in the game with the scored tied 4-4 and pitched near flawless, allowing one hit, no runs, and no walks while striking out six in 4.1 innings pitched to earn the win against #18 Arkansas in the Clemson Super Regional on June 9...2001: Appeared in 16 games, all in relief...2000: Appeared in eight games, all in relief...BEFORE CLEMSON: #100 High School prospect in the nation by Baseball America in 1999...PERSONAL: Majored in marketing...born on January 1, 1981.

LaMura Career Stats

Year	ERA	W-L	G-GS	sv	IP	н	R	ER	BB	so
2000	10.13	0-0	8-0	0	8.0	15	12	9	7	9
2001	7.25	0-0	16-0	0	22.1	24	23	18	16	26
2002	4.17	6-2	19-8	1	58.1	45	28	27	31	61
Total	5.48	6-2	43-8	1	88.2	84	63	54	54	96

#30 Seth Miller C • R-R • 6-1 • 185 • 2VL



Lakeland, FL Had a .317 career batting average in two seasons ... 2002: Hit .310 in 27 games and nine starts...had a single in his only at-bat against #3 South Carolina in the College World Series on June 21...2001: A consistent

backup who also started 21 games...BEFORE CLEMSON: First-Team Mid-Florida Conference catcher in 1999 at Lake City Community College ... a Polk County All-Star selection as a senior at Santa Fe Catholic High...lettered four times in baseball...PERSONAL: Majoring in speech & communications...born on Oct. 16, 1979.

Miller Career Stats

Year	AVG	G-GS	AB	R	н	2B	3B	HR	RBI	OB%	SB
2001	.321	35-21	78	14	25	6	0	0	7	.365	1-2
2002	.310	27-9	42	9	13	0	0	0	2	.383	2-2
Total	.317	62-30	120	23	38	6	0	0	9	.371	3-4



#43 Steve Reba RHP • R-R • 6-3 • 180 • 4VL Fort Wayne, IN

Had a 33-11 career record in four seasons...the 33 wins tied for thirdmost in Tiger history and tied for ninthmost in ACC history...one of only two pitchers in Tiger history to have at least 12 wins in two different

vears...had a career 4.11 ERA in 45 starts and 33 relief appearances...pitched 319.1 career innings and had 263 career strikeouts...a First-Team All-ACC selection both years...2002: Second-Team All-American by NCBWA...Third-Team All-American by ABCA and Collegiate Baseball...co-captain...had a 13-4 record and 4.39 ERA in 19 starts and one relief appearance...his 13 wins tied for second in the ACC ... First-Team All-ACC ... drafted by the Rockies in the 21st round...had a string of 12 straight wins and 15 straight wins as a starter dating back to 2001...pitched 112.2 innings...pitched a complete game, the only one by a Tiger, to earn the win against Purdue on Mar. 8...pitched 8.0 shutout innings to earn his 12th win against #7 Georgia Tech in the ACC Tournament on May 22 ... 2001: Third-team All-American by Collegiate Baseball and ABCA ... First-Team All-ACC pick who led the league in wins (12), ERA (2.58), strikeouts (103), and opponents' batting average (.212)...led Clemson in innings pitched (108.0)...threw a shutout against Georgia Tech, the Tigers' first in ACC play since 1996; he struck out seven against the Yellow Jackets and allowed only one runner to reach second base ... 2000: Made two starts and 17 relief appearances...had a 3-0 record, two saves, and a 2.79 ERA...retired all eight batters he faced while striking out two in 2.2 innings pitched to earn the win against #2 Florida State on May 7...earned the save against #7 San Jose State in the College World Series on June 9...1999: Had a 5-4 record and 7.46 ERA in 14 relief appearances and seven starts...BEFORE CLEMSON: Drafted in the ninth round in 1998 by the Cubs ... PERSONAL: Majored in speech & communications...born on Mar. 23, 1980.

Reba Career Stats

Year	ERA	W-L	G-GS	sv	IP	н	R	ER	BB	so
1999	7.46	5-4	21-7	0	56.2	78	49	47	34	45
2000	2.79	3-0	19-2	2	42.0	33	16	13	15	33
2001	2.58	12-3	18-17	0	108.0	84	39	31	31	103
2002	4.39	13-4	20-19	0	112.2	121	67	55	44	82
Total	4.11	33-11	78-45	2	319.1	316	171	146	124	263



#25 Jarrod Schmidt OF/1B/RHP • R-R • 6-2 • 205 • 3VL Marietta, GA

One of the most versatile players in Clemson history...had an 18-3 career record...a career .284 hitter with 32 homers and 131 RBIs in 173 games...a career .424 hitter in NCAA Tournament play...his .857 career win-

ning percentage tied for fourth-best in Tiger history...had a career 4.17 ERA...2002: Hit .304 with 11 homers, 12 doubles, and 54 RBIs in 65 starts...appeared in just five games on the mound, tallying a 2-0 record...drafted by the Reds in the 24th round...went 4-for-6 with a double, homer, three runs scored, and six RBIs at College of Charleston on Mar. 1...went 5-for-5 with three runs scored, two homers, a double, and four RBIs at Virginia on May 12; he also had seven straight hits over a two-game span...2001: First-Team All-ACC as the designated hitter...third on the team with 16 homers...second on the team in wins (7)...allowed just five hits and one run during a 5-1 complete game victory over Georgia Tech...2000: Had one of the finest freshman seasons for a pitcher in Clemson history...Freshman All-America pitcher by Collegiate Baseball ... Second-Team All-ACC starting pitcher...was 9-0 in 15 starts and one relief appearance...won in seven consecutive outings from Mar. 11 to Apr. 22...had a 3.61 ERA...pitched a complete game at #8 North Carolina on Apr. 1: he allowed seven hits. no earned runs, and one walk while striking out five to earn the win...BEFORE CLEMSON: #22 High School prospect in the nation by Baseball America in 1999...First-Team All-American according to Baseball America ... a USA Today Preseason Top-25 Player in 1999...drafted in the 23rd round by the Marlins in 1999...team MVP as a senior at Lassiter High School...team captain, First-Team All-State, Region Playerof-the-Year, and Georgia Gatorade Player-of-the-Year as a senior...team finished 35-2 and won the state title as a senior...lettered four times in baseball...PERSONAL: Majored in PRTM...born on October 2, 1980.

Schmidt Career Stats

Year	AVG	G-GS	AB	R	н	2B	3B	HR	RBI	OB%	SB
2000	.230	49-43	152	20	35	8	2	5	26	.343	1-1
2001	.298	59-58	215	43	64	12	0	16	51	.354	4-5
2002	.304	65-65	250	46	76	12	1	11	54	.376	7-7
Total	.284	173-166	617	109	175	32	3	32	131	.360	12-13
Year	ER/	A W-L	G-GS	s sv		IP	н	F	₹E	R BI	B SO
Year 2000	ER/ 3.61		G-GS 16-1			IP 92.1	Н 97	F 40		R BI 37 4	
		1 9-0		5 0) 9			4	6 3		3 63
2000	3.6	1 9-0 4 7-3	16-1	5 0 4 0) 9) 7	92.1	97	40 42	6 3	37 4 36 3	3 63



#40 Jon Smith C/1B • R-R • 5-11 • 190 • 3VL Kinston, NC

Outstanding team player who spent four seasons in the Tiger program...2002: Played in six games and went 0-for-4...2001: Appeared in 17 games...blasted a three-run home run against Ohio in his first at-bat of the

season...was 8-for-22 (.364) with three doubles, a homer, and six RBIs...2000: Appeared in eight games...was 0-for-4...1999: Red-shirted...BEFORE CLEMSON: Attended Lenoir Community College in 1998...played baseball at South Lenoir High School...lettered four times in baseball and four times in football...PERSONAL: Majored in marketing...born on Sept. 25, 1979.

Smith Career Stats

Year	AVG	G-GS	AB	R	н	2B	3B	HR	RBI C)B%	SB
2000	.000	8-0	4	0	0	0	0	0	0	.000	0-0
2001	.364	17-2	22	6	8	3	0	1	6	.391	0-0
2002	.000	6-0	4	1	0	0	0	0	0	.200	0-0
Total	.267	31-2	30	7	8	3	0	1	6	.313	0-0

Khalil Greene



Six-for-six. No, not one of his amazing performances on the field. That was what Khalil Greene went in terms of earning national recognition in the form of national player-of-the-year in 2002 by the six services that give the award. Greene's incredible season permanently cemented him as the most decorated player in Clemson baseball history.

Greene, whose first name means "gift from God," was born near Pittsburgh, PA. Despite moving to Key West, FL at a young age, he remained a devout Pirate fan and admired then Pirate Barry Bonds.

The soft-spoken, blondehair ballplayer, who grew up on the beaches of the Florida Keys, arrived at Clemson in 1998 and soon after began his quest to become the finest collegiate baseball player in the country by career's end.

Head Coach Jack Leggett knew he had a special player, even though Greene was not drafted after his high school career.

In 1999, the then freshman was the everyday starter at third base and hit .358 with eight home runs and 69 RBIs.

Greene continued his torrid hitting as a sophomore when he batted .364 and helped lead Clemson to its first College World Series appearance since the 1996 season.

Then he made the move to shortstop during his junior season, a move that helped the team on defense.

But after that season, when he hit .303 with 12 homers and 52 RBIs, he was drafted lower than expected and decided to return for his senior season, a decision that literally earned him millions.

Greene's 2002 campaign was one for the recordbooks. He led the nation in hits (134), doubles (33),

total bases (250), and runs scored (93). His incredible .470 batting average, 27 home runs, 91 RBIs, and 17 stolen bases coupled with a .961 fielding

Records Set by Greene

100 EE 20 E	State of the second sec	CONTRACT OF A
Category	Record	Stat
Games	Clemson Career	272
At-Bats	ACC Career	1,069
Hits	ACC Career	403
Doubles	Clemson Season	33
	NCAA Career	95
Home Runs	Clemson Season	27
Total Bases	ACC Season	250
	Clemson Career	668
Slugging %	Clemson Season	.877
Extra Base Hits	Clemson Season	61
	Clemson Career	154
RBIs	Clemson Season	91
	ACC Career	276
Hit-By-Pitch	Clemson Career	58
Sacrifice Flies	Clemson Career	*20
* - tied record: Note:	All season records set in 2	2002

percentage (an outstanding mark for a shortstop) helped him to be named national player-of-the-year by every service.

The second states of the second se

After four years of playing in all 272 games as a Tiger, which included an NCAA record 269 consecutive starts, he set the NCAA record for doubles (95) and finished second in NCAA history in hits (403). The doubles record stood for 14 years before Greene surpassed Phil Standiford's (Wichita State) mark of 94.

Despite these unprecedented accomplishments, you will never hear boastful remarks from Greene, who led the Tigers to a third-place national finish at the 2002 College World Series. In fact, he stressed his pride in his defense, which included many "highlight-ree!" plays at shortstop his final two seasons.

"Khalil always took a great deal of pride in his defense, even more so than his offensive skills," stated Leggett. "He was certainly one of the best players I've ever coached, in all facets of the game." The culmination of the 2002 season resulted in Greene, who was a ACC 50-Year Anniversary team selection, being selected in the first round of the Major League Draft, the 13th overall pick by the San Diego Padres. And it was all because of his desire and hard work in returning for his senior season, a lesson that Leggett has not lost

"Khalil showed the two main ingredients in returning for his senior season, patience and confidence," said Leggett. "He proved that those two qualities mean a great deal if you believe in your abilities. Sure enough, he proved that coming back for your senior year is not a negative, but rather a posi-

tive."

He hit a schoolrecord 27 homers in 2002, but his last two

long balls were his most memorable. In his last at-bat in front of Clemson fans at Doug Kingsmore Stadium, he hit a dramatic and fitting home run against Arkansas that clinched Clemson's berth in the College World Series. Then

against hometown favorite Nebraska in the College World Series, he hit a towering three-run home run with two outs in the seventh inning to give the Tigers a 10-8 lead. Clemson went on to win 11-10 in the game that saw the senior total three hits and five RBIs.

"He had, from start to finish, the best college baseball season I have ever seen in my 25 years of collegiate coaching," exclaimed Leggett. "Not only did he contribute to the team defensively and offensively, but his leadership and how he played the game was something that the team played off all year long."

"His contributions go far deeper than statistics and his abilities on the field. He was voted "most dedicated" in the weight room by his teammates,

Baseball America on Greene

"A mature, confident player. He plays the game with ease and goes hard every day, with no highs or lows. He has a real big league approach and is polished with the bat. He waits for his pitch and rarely misses, and can drive it to the gap either way. He'll hit a lot of doubles, but he also has plus power to the pull side and uses leverage well. He has good bat speed and the looseness is apparent in his swing. This guy loves to hit with men on base – you want him up with the game on the line. Plus, he gets out of the box quick, is a consistent 4.3 to first from the right side, and uses his instincts well on the basepaths."

"Defensively, I know people have always questioned him as a shortstop. But he has enough arm for the shortstop hole, and he will surprise you with his range. He makes the routine play easy with soft hands and solid actions, and his instincts help give him a good first step. He moves well laterally and makes body control plays with ease."

"You've really got to see him on an everyday basis to truly appreciate his athleticism - it will surprise you. Coaches love his work ethic and his leadership on and off the field. He's just a very focused and driven player. Think of all he went through this year, what a long season it was for him mentally and physically, and he finished very strong for (Class A) Lake Elsinore. His first season went very well."

Sept. 30 - Oct. 13, 2002 issue of Baseball America

and he proved that good work habits off the field can make a difference in how you perform on the field. We would not have made it to the College World Series without Khalil Greene. He was a tremendous player in clutch situations all year long and throughout his career. Khalil was certainly as good a player as I've ever coached."

During his remarkable senior season, he maintained Honor Roll status. He is only a semester away from earning his degree in sociology and plans to return to Clemson in the near future to finish his course work.

All this for a person who made it difficult for some to get a word out of him when he first stepped

on campus in 1998. By career's end, he had given so many award acceptance speeches, one might mistake him for someone who actually enjoys the limelight.


So as Greene ventures off into a future of Major League baseball, it is only fitting that we remember #14 as, not only a great player on the field, but a great person off the field. What a great example for any baseball player with dreams of play-

ing college baseball and making it to the "show."

Greene's 2002 Honors

- Dick Howser Trophy, Golden Spikes Award, Rotary Smith Award winner
- National Player-of-the-Year (ABCA, Baseball America, Collegiate Baseball)
- First-Team All-American (ABCA, Baseball America, Baseball Weekly, Collegiate Baseball, NCBWA)
- District IV Player-of-the-Year (NCBWA)
- ACC Player-of-the-Year
- First-Team All-ACC selection
- First-round draft selection (13th overall) of the Padres
 ACC 50-Year Anniversary team selection
- Co-IPTAY Athlete-of-the-Year
- Strength & Conditioning All-American (NSCA)

64



Clemson University



Thomas Green Clemson believed that South Carolina needed an institution of higher education dedicated to science and agriculture. With his belief came the foundation that was laid for Clemson Agricultural College. On April 6, 1888, Thomas Clemson died, leaving most of his estate to the state of South Carolina with the purpose of establishing a college that would teach scientific agriculture and the mechanical arts to the young people of South Carolina.

The college formally opened its doors in 1893 with an enrollment of 446 students. As an all-male military school, the college quickly became recognized across the nation as an important part of the national system of state universities and land-grant colleges. In 1955 Clemson became a civilian coeducational college. As the school expanded its academic offerings and research pursuits, the state Legislature renamed the college Clemson University in 1964.

Today, Clemson is much more than Thomas Clemson could have ever envisioned. The campus is located on 1,400 acres of beautiful rolling hills on what once was the plantation of former U. S. Vice-President John C. Calhoun. Landmarks such as Fort Hill, the former home of the Clemsons and the Calhouns, Tillman Hall, with its clocktower, the statue of Thomas Green Clemson, and the outdoor amphitheater all help retain the air of tradition.

The Clemson Education

- U.S. News & World Report ranked Clemson the leading national university in South Carolina and 39th among the nation's top public universities. The university's goal is to be one of the top-20 public universities in the nation.
- Clemson features a diverse curriculum, there are 84 undergraduate degree programs and 65 graduate degrees.
- Average class size is 31 students.
- Clemson's five different colleges include: Agriculture, Forestry, and Life Sciences; Architecture, Arts, and Humanities; Business and Behavioral Science; Engineering and Science; and Health, Education, and Human Development.
- The Calhoun Honors College strives to enrich the educational experience of highly motivated, academically talented students by providing opportunities for scholarship and research not ordinarily available to undergraduates. Established in 1962, Calhoun College is the oldest honors program in South Carolina.
- Clemson University is accredited by the Commission on Colleges of the Southern Association of Colleges and Schools to award the bachelor's, master's, specialist, and doctoral degrees.
- Clemson was one of the two South Carolina institutions to be selected for inclusion in America's 100 Best College Buys, 2001-02.
- Clemson was the first state-supported institution in South Carolina to be recognized in Peterson's Competitive Colleges: Top Colleges for Top Students.
- The Finance Department is among the best in the country and is listed ahead of such schools as Yale and Penn State according to the Journal of Finance.
- The Management Department is ranked among the top 10 in the nation by Decisions Sciences In-



Sikes Hall

stitute in research productivity in production and operations management.

- Our Department of Parks, Recreation, & Tourism Management ranks among the top three of its kind in the nation.
- Clemson's six-year graduation rate is 69 percent 20 points higher than the national average for public universities.
- The Program for Educational Enrichment and



Tillman Hall

Retention (PEER) helped bring Clemson's graduation rate of African American engineering students to the fifth highest in the nation among predominantly white schools.

 Clemson's College of Engineering and Science grants more than two-thirds of all engineering degrees in South Carolina and enrolls nearly 75 percent of the state's engineering students.

The Clemson Experience

- Whether its walking to the Hendrix Center to have a milkshake or taking a stroll through the State's Botanical Gardens or even taking part in a pickup basketball game at Fike Recreation Center, there are plenty of activities for Clemson students when they are not in the classroom.
- Clemson has more than 230 student organizations active on campus, including 23 social fraternities and 14 social sororities. There are organizations related to every course of study, groups such as the Accounting Club and the American Institute of Architects. For students who enjoy writing or photography, The Tiger, the campus newspaper, TAPS, the university yearbook, and the Chronicle, the student variety magazine, are available.
- Located in the University Union are the offices of the student government. Student government gives students the opportunity to influence campus policy.
- Fike Recreation Center currently under renovation and expansion, has a host of opportunities for students to let off steam through physical activity. Inside Fike is an eight-lane swimming pool, a diving tank, two gyms used for basketball and other activities, various weight lifting facilities, and room for aerobics. Outside Fike are several spacious fields used for the extensive intramural program and for student enjoyment. There are indoor and lighted outdoor tennis courts across the street from Fike at the Hoke A. Sloan Tennis Center.



17 Consecutive 40-Win Seasons



Clemson University



Hendrix Student Center

The Clemson Facilities

- Opened in January of 2000, the Hendrix Student Center is a 108,000 square foot facility in the heart of Clemson's campus that contains a convenience store, food court, movie theater, hair salon, coffee shop, copy shop, and telecommunications center. The center has 15,000 square feet of meeting rooms and a 2,600 square-foot student lounge. The student center also is the home of the Office of Career Services and Placement, the Multicultural Affairs Department, the Student Bookstore, the student media, and the University Union.
- The main University library, Robert Muldrow Cooper Library, is situated in the center of campus. The library has become one of the national lead-

ers in automated information retrieval. Its bibliographic records are accessible from anywhere in the world electronically, easing the task of finding information in its collections, which total more than 1.7 million items. Numerous periodical indexes are housed on-line and available for automated searching. The collections are particularly strong in agriculture, natural and physical sciences, economics

and technology. Of special interest are the James F. Byrnes and Edgar A. Brown Rooms, which have the collections of papers of these statesmen.

- A cornerstone of the University is its computer facilities. Clemson's computer center, which supports student course work and research in all disciplines, is also used by government and industry. The center provides general computing services on a network. Remote sites housing more than 1,600 terminals and 600 microcomputers are conveniently located in many different areas of campus. International and national telephone modem access is also available.
- All students are assigned a user identification code when they enroll, which allows them to use the various mainframe applications such as electronic mail, job placement service, library card catalog

www.clemsontigers.com

and information databases, and housing and course registration.

- The \$12.5 million Robert Howell Brooks Center for the Performing Arts opened in 1996. The facility brings an exciting array of fine arts productions to the University, while working to make the arts accessible to a new and larger audience.
- Recently finished McCabe Hall replaces a portion of Johnstone Hall and serves students with new updated comfortable dormitory living in an attractive building inside and out.
- The Office of Career Services and Placement can help with planning and finding summer and fulltime employment. The office assists in career counseling and planning, searching for a job, preparing resumes and developing job inter-

view strategies. Resources include staff expertise, books, videotapes and literature provided by companies and agencies. Clemson has developed one of the best automated placement systems in the country, allowing students to research employers and sign up for interviews from any mainframe computer terminal on campus.

The Clemson Faculty

- Clemson's student-to-faculty ratio of 16-to-1 gives the faculty the opportunity to interact with many of their students on a one-to-one basis. Critical thinking, problem solving, creative learning, and selfdevelopment are just a few of the things emphasized in the Clemson classroom.
- The Clemson faculty includes 33 Fulbright Scholars and 59 endowed chairs, named professorships and alumni professorships.
- Faculty members at Clemson come from a wide range of backgrounds. Over 500 institutions of higher learning that promote excellence in teaching, research, and scholarship are represented among the Clemson faculty.
- Over 85 percent hold doctoral degrees, the highest degree in their field, and many have achieved

special academic recognition. Many have also been honored by colleagues and students as master teachers for their excellence in the classroom and by the Outstanding Educators of America.


- When a student enrolls at Clemson, the interaction between student and faculty solidifies as each student is assigned a faculty adviser in his or her chosen field of study. The faculty adviser will assist the student with class scheduling and academic counseling throughout his or her stay at Clemson as well.
- Clemson is among the top-25 universities in the nation in generated revenue from patents and intellectual properties according to the **Wall Street Journal/Southeast Journal**.

The Clemson Student

- In 2001, Time Magazine ranked Clemson its "Public College of the Year."
- Almost 57 percent of last year's entering freshmen participated in the Advanced Placement program with more than 61 percent receiving credit for one or more courses.
- There is plenty of room for individual attention in the classroom, Clemson features a student to instructor ratio of 16/1.
- Clemson features a competitive student body, and thus a degree that has meaning. Clemson's 2001 entering freshman class achieved an average SAT score of 1191. This score is the highest ever attained by Clemson's entering students and once again leads the state's public colleges and universities.
- Clemson has a mentoring program to help students prepare and compete for Rhodes, Truman, Marshall, or Fulbright Scholarships.
- Clemson's total enrollment of 16,876 represents 50 states and 95 foreign countries.
- More than 450 employers interview Clemson students on campus each year through the University's Career Center.
- The Clemson University family includes a mentoring and support network of over 80,000 alumni worldwide.



Clemson was named "Public College-ofthe-Year" by Time Magazine in 2001.





Campus Life

and an an and the ball of

1 (200)





The Madren Center is a new convention and meeting facility that attracts major corporations and other national organizations to the Clemson campus. In 1998, the Martin Inn was opened in conjunction with this modern facility that borders Lake Hartwell at the Walker Golf Course.

68



The Walker Golf Course is one of the most picturesque areas of Clemson's campus. It is one of the top courses in the state and features the signature 17th hole, a challenging par three whose green and four accompanying bunkers are in the shape of Clemson's Tiger Paw logo.

LE FE



gen

Campus Life



Recreational Facilities

Fike Recreation Center


- Basketball courts
- Dance room
- Diving Tank
- Eight-lane swimming pool • Exercise room
- Gymnasiums
- Handball courts
- Raquetball courts
- Saunas
- Table tennis

University Union

- Billiard tables Bowling alley
- Video gameroom

Other Campus Facilities

- Baseball fields
- · Cooper Beach swim area
- · Cross country trail
- East Bank beach
- · East Bank picnic area
- Golf driving range Indoor tennis courts
- Indoor track
- Lacrosse field
- Outdoor basketball courts Outdoor lighted tennis courts
- Rugby field
- Sand volleyball courts Soccer fields
- Softball fields
- Walker Golf Course



in I watchildte

Entertainment With a famous and specious stadium, more than just fooball games come to Death Valley. Concerts featuring the likes of George Strait, The Eagles. U2. and the Rolling Stones have been held at Clemson in recent years.



Homecoming Homecoming weekend is a special Time at Clemson. It is a weekend filled with color and pageantry that makes college lootball in the South a special event.



Atlantic Coast Conference Clemson plays in the ACC, one of the top conferences in the nation.

Lake Hartwell

1222

With an average temperature of 75 degrees, including 68 degrees during the football season, the Clemson campus scene is enhanced by Lake Hartwell, which borders the campus. The lake provides an opportunity for the Clemson community to enjoy water sports or simulty to enjoy water sports or simply a quiet place to relax.

17 Consecutive 40–Win Seasons

70



Campus Life



1.1.1.1.725-171

Spirit Clemson is fortunate to have some of the most loval fans in collegiate athletics. The gameday atmosphere at Clemson is made special by the fans.



Tradition The Clemson campus dates to 1889, and many of the buildings, like Tillman Hall, are steeped in tradition. A statue of the University's founder. Thomas Green Clemson, greets visitors in front of Tillman Hall.

...

www.clemsontigers.com


2003 Clemson Baseball



yen







and the second second

1 1000



Clemson, SC

The signs on the side of the highway as you enter Clemson say "Clemson: In Season Every Season." From the point of view of most Clemson graduates, the seasons this slogan speaks of are football, basketball, baseball, etc. But a drive through town in the middle of spring, when the azaleas and dogwoods are in full bloom, or a walk through campus in October, when the trees are blazing in the brilliant colors of autumn, will leave little doubt that Clemson is indeed in season, every season.

Nestled in the foothills of the Blue Ridge Mountains and caressed by the shores of the beautiful Lake Hartwell, Clemson is located in the northwestern corner of South Carolina, two hours northeast of Atlanta, GA and two hours southwest of Charlotte, NC. The town may not be one of the state's largest most days, but on many autumn Saturdays, it becomes one of the largest cities, as over 81,000 fans come from all directions to watch the Tigers play football; but the friendly residents of Clemson and the surrounding towns welcome the visitors home each year with a true dose of southern hospitality.

Clemson is steeped in history. The University campus is located on what was Fort Hill Plantation, home of John C. Calhoun, one of the great statesmen of the 19th century, and his sonin-law, Thomas Green Clemson. The house, which was built in 1806, stands in the center of campus and is open to the public. Also on the Clemson campus is a 1716 low-country French Huguenot home (Hanover House), which was transported to Clemson in 1941. Just a mile or so down the road, is the Pendleton Historic District, where several other antebellum homes are open to the public. The entire village of Pendleton is on the National Register of Historic Places.

The area boasts a great variety of restaurants, ranging from the downtown barbecue and hamburger spots, to the historic Liberty Hall Inn and Calhoun Corners. Any palate or budget can find something to his or her liking, as more than 50 eating establishments are located in the Clemson/Pendleton/Central area. The area adopts "Clemson Fever," as Tiger Paws are omnipresent on local billboards and entrances.

The mild climate of the foothills lends itself to many outdoor activities throughout the year. Clemson has excellent and ample facilities for tennis, golf, fishing, swimming, hiking, whitewater rafting, and various other pursuits.

And when one wants to leave Clemson, they do not have far to go to find whatever they are looking for. Professional sports are only a couple of hours away in Atlanta and Charlotte. Clemson was the home of the NFL's Carolina Panthers for eight regular-season and two exhibition games in 1995.

For sun and fun, its an easy interstate drive to the coast of South Carolina, to Hilton Head Island, Myrtle Beach, or even historic Charleston. And for those who enjoy cooler climates, the mountains of North Carolina are only an hour's drive away.







and the states of the

Vickery Hall

Since its inception in 1991, the five-faceted Student-Athlete Enrichment Program has provided its student-athletes a continued commitment to excellence. Our approach is to address the total student-athlete, and we are committed to coaching our student-athletes to success (C.A.T.S.) not only in the athletic arena but in the academic, personal growth, career, and service arenas as well. As an original member of the NCAA Life Skills/CHAMPS Program, we provide opportunities and services to address the changing needs and skills of studentathletes in the years during college and after graduation.

Clemson University's commitment to provide its student-athletes with the very best of facilities is evident in many ways. From the soaring upper decks of Memorial Stadium, to the state-of-the-art strength training facility, young men and women from all 19 of Clemson's varsity sports have the very best in facilities for training and competition. Vickery Hall is no exception, as the \$3 million structure is as impressive aesthetically as any of the other facilities. But the importance of Vickery Hall to the University's athletic department is not found in the structure itself, but in the many programs that the building houses.

Vickery Hall opened in the spring of 1991 and was the first facility in the country built solely for the all-around academic support of student-athletes. The two-story, 27,000 square-foot building is open throughout the day and into the evening to accommodate the extended schedules of student-athletes.

The mission of the Student-Athlete Enrichment Programs is to monitor, guide, and encourage student-athletes to fulfill their long-term goals, and to achieve their academic and career potential.

Vickery Hall focuses on five primary areas to meet the student-athlete's needs.

Academic Commitment

The academic commitment aspect of Clemson's Student-Athlete Enrichment Programs has provided one of the best academic support and advising programs in the nation.

Clemson student-athletes posted an overall GPA of 2.85, the highest on record, for the spring semester of 2002. A record 37 student-athletes earned selection to the President's List with a perfect 4.0 for the semester, while 104 made the Dean's List, just one off the all-time semester record.

Two-hundred-and-twenty-one Clemson student-athletes earned at least a 3.0 or better for the semester, meaning nearly 50 percent of all Clemson student-athletes were on the academic honor roll. Seven of the 15 programs had a semester GPA of at least 3.0.

The Clemson baseball team had a 2.82 team GPA for the spring semester of 2002, the best ever semester for the baseball team. One player who excelled in the classroom was Khalil Greene, the unanimous 2002 National Player-of-the-Year. He had had a 3.30 GPA in sociology the same semester he was setting NCAA records on the diamond. He was one of 20 Tigers to have a 3.0 GPA or better in that semester.

The Academic Counselors, led by Head Baseball Counselor Wayne Coffman, perform a variety of duties to track the student-athletes' academic progress. These duties include providing assistance in registration and scheduling, contacting faculty, personally checking classes, recording information,

counseling sessions with student-athletes, providing diagnostic testing, and directing career aspirations.

One of the most prestigious programs that has received recognition essential to the growth of Vickery Hall is the tutorial program. Of 450 tutoring programs certified by CRLA, the Clemson Student-Athlete Enrichment Program was one of the first three student-athlete programs in the country to be granted all three levels of certification from the College of Reading and Learning Association, International Tutor Certification Program. The program was also honored with the CHAMPS Life Skills Excellence Award in 1999, one of only six schools across the nation so honored.

Having tutor certification allows student-athletes to be provided the highest quality of academic assistance possible. Approximately 80 tutors are hired to provide academic support in the many subject areas offered.

Many postgraduate scholarships and internships are also available to student-athletes continuing their education through postgraduate studies. Our student-athletes are provided timely information regarding these opportunities and the resources necessary to assist in the application process for either scholarships or internships.

The Department of Student-Athlete Enrichment Programs has recognized the need for students to have access to high-quality computing equipment and has made a commitment to provide Clemson student-athletes with one of the largest computer labs in the nation. Located on the first floor of Vickery Hall is the Dick Hendley Microcomputer Laboratory. The lab is open seven days a week, for 16 hours on Monday through Thursday, and a limited time on the weekend. Vickery Hall is now a "wireless facility," which allows students in the building with laptop computers to access the campus mainframe without physically plugging into the system.

The lab staff has a full-time computer manager, and also graduate students, many of whom are pursuing advanced degrees in computer science. Lab staff members are available for tutoring of any Computer Science course, as well as the many management, engineering, and business courses that deal with personal computers.

The Department of Student-Athlete Enrichment Programs is committed to providing state-ofthe-art computing facilities. New computers have recently been purchased bringing the lab to a state of the art facility. More than 50 computers are available for student-athletes.

All computers are fully connected to the internet, allowing for access of computers throughout the world for research and communication.

Athletic Commitment

Nine Clemson athletic teams posted top-25 finishes in 2001-02, contributing to Clemson's #27 finish in the Sears Director's Cup. Clemson set a school record for points scored in that national ranking and the finish was its best in four years. Clemson had 29 All-Americans, its third-highest total ever.

Clemson had a spring to remember as the Clemson golf, men's track & field, and baseball



Dick Hendley Computer Room



Vickery Hall

teams all finished in the top four in the nation. It marked the first time in school history that three different sports finished in the "Final Four" in the same spring. Clemson was the only school in the nation to finish in the top four in all three of those men's spring sports. The women's track & field and rowing teams also finished in the top 25 in the spring.

Clemson boasted some of its greatest athletes in history in 2001-02. Clemson became the second school in history to have the National Player-of-the-Year in golf and baseball in the same academic year. D.J. Trahan won the Jack Nicklaus Award as the top player in college golf, while baseball shortstop Khalil Greene was national Player-of-the-Year according to the American Baseball Coaches Association, **Collegiate Baseball**, **Baseball America**, and many other services. Women's track & field All-American Jamine Moton won the NCAA Outdoor championship in the hammer throw.

Career Development Commitment

The Career Assistance Program provides student-athletes an opportunity to fulfill career aspirations by participating in various career seminars offered by the Vickery Hall staff. The philosophy of this program is to provide student-athletes with jobsearching skills and strategies, internships, practical experience, and summer employment. These programs are designed to address specific career op-



Wayne Coffman Baseball Academic Counselor

Employment Assistance Program. The program's main goal is to provide the student-athletes with job experience and a work history, which he or she can apply to his or her academic discipline.

The Career Assistance Program is coordinated from the academic colleges, the Placement Center, and through the Athletic Department contacts. This program is designed to better prepare the student-athlete for full-time employment and focuses on resume writing and interview techniques.

The SAEP career assistance program has a full-time counselor housed in Vickery Hall. Unique to our program, the career counselor is a member of the Michelin Career Center staff as well as the Student-Athlete Enrichment staff. This link between athletics and the Michelin Career Center provides student-athletes the most up-to-date information and resources in career development and preparation for entrance into the job market upon graduation.


Personal Development Commitment

One of the most important programs that helps student-athletes reach their full potential and engage successfully in this college experience is the



By using the resources available to the University, Alumni Center, and the Athletic Department, the staff is working to establish a network of businesses, companies, and executives who will help assist

with the Summer





B.J. LaMura (left), who had a 3.78 GPA in sports marketing, and Michael Johnson (right), who had a 3.5 GPA in industrial education in the 2002 spring semester, were two of 20 Tigers named to the Academic Honor Roll (3.0 GPA or higher) for the 2002 spring semester. Vickery Hall was a vital reason the 2002 Clemson baseball squad set a team record for highest semester GPA.

Personal Growth and Development Program.

One of the key components of this program is the first-semester freshman transition class designed to assist the student-athlete in making a successful transition into his/her university and athletic life. All first-semester freshmen attend a semester-long series of workshops targeting the transitional issues of time management, organizational strategies, health and wellness issues, athletic issues, diversity issues, career orientation, and service training. Throughout the academic year, all student-athletes are required to attend four large-group programs, which focus on social, health, and athletic issues.

Service Commitment

Providing community and outreach service to student-athletes and the surrounding community by engaging the student-athletes in hands-on interactive programs is an important aspect of the Student-Athlete Enrichment Programs. The staff of SAEP coordinates various activities each year to engage student-athletes in community outreach projects along with academic programs.

Another aspect of the service commitment is that of community service. The purpose of community service is to allow the student-athletes to become involved with the happenings of the community while giving back at the same time. Each year every team is required to perform at least two community outreach projects. Recently implemented was a new community service program entitled Success Away From the Game. The purpose of this program is to combine athletes of different sports in community outreach programs. By doing this, each outreach program participates, thus creating a diverse group of athletes with new and different ideas. At the end of each year, six student-athletes who have demonstrated outstanding commitment and contributions to the community are recognized as the Top Six by the ACC.

LifeLine, another aspect of community service, consists of chosen football players who work together in specific community outreach projects. LifeLine has many members along with a president, vice president and secretary. Once a month, these young men meet to discuss future projects. To date, they have sponsored Hi-Five Day, planted a garden at Helping Hands Children Shelter, and held reading programs at elementary schools. These young men have vital roles in both the community and the athletic arena.

To assist our student-athletes in becoming effective service leaders and communicators, we provide service and speaking training, which anticipates the demands placed on a student-athlete when he or she might be speaking with a group of young people or with members of the media.

Another aspect of the service commitment is that of community service. The purpose of community service is to allow the student-athletes to become involved with the happenings of the community while giving back at the same time. Each year, every team is required to perform at least two community outreach projects. Recently implemented was a new community service program entitled "Success Away From the Game." The purpose of this program is to combine athletes of different sports in community outreach programs.


By doing this, each outreach program participates, thus creating a diverse group of athletes with new and different ideas. At the end of each year, six student-athletes who have demonstrated outstanding commitment and contributions to the community are recognized as the Top Six by the ACC.

To assist our student-athletes in becoming effective service leaders and communicators we provide service and speaking training, which anticipates the demands placed on a student-athlete when he/ she might be speaking with a group of young people or also speaking with the media.

2003 Clemson Baseball

President James F. Barker





Clemson University's 14th President, James F. Barker, is first and foremost an architect. So it comes as no surprise that he came to the office with a clear blueprint of Clemson's future in mind - a future built around such ideas as collaboration, community, and quality.

A 1970 Clemson graduate, the former dean of the university's College of Architecture, Arts, and Humanities was named president in October 1999, having outlined for the Board of Trustees a vision of making Clemson one of the top-20 public universities in the country. From that vision came the development of a set of 10-year goals adopted in 2001 - goals that are already showing results, including:

- a near 100 percent increase in research support over three years, earning Clemson top-100 national ranking in university research;
- a capital campaign that raised \$295 million;
- · the enrollment of Clemson's brightest class ever, with an average SAT over 1,200;
- recognition in 2001 as Time Magazine's Public College-of-the-Year for its innovative communication across the curriculum program.

Building a Future for Clemson



Barker earned his bachelor of architecture degree from Clemson University and his master of architecture and urban design degree from Washington University in Saint Louis, MO. Before returning to Clemson in 1986 to serve as dean of the College of Architecture, he was dean of the School of Architecture at Mississippi State University. In 1995, he became dean of the new College of Architecture, Arts, and Humanities, which was created after a comprehensive reorganization and has received national attention as a new model in education.

He is a recipient of the National Distinguished Professor Award of the Association of Collegiate Schools of Architecture and served as president of that association. Barker was named Fellow of the American Institute of Architects. He also has been a partner in an architectural practice.

He has been awarded honorary doctoral degrees from S.C. State University and Mars Hill College, and has served on the Truman Scholars selection committee. He currently serves on the Commission of the Southern Association of Colleges and Schools, the region's accrediting agency.

At Clemson, Barker co-founded the South Carolina Design Arts Partnership to support community design outreach projects, initiated the Charleston Architecture Center, established the

> university's "Arts in April" program, and developed a Mayors' Institute to help city leaders learn how to manage issues related to growth and development.

> Despite his responsibilities as president, Barker remains committed to the classroom. Each spring, he is part of a team that teaches an undergraduate course exploring "a sense of place" in architecture, literature, and history.

> Success in athletics is important to Barker. The former pole vaulter at Clemson is omnipresent at Tiger athletic events and follows all of the school's programs closely. He recently directly chaired the three-person committee that hired new athletic director Terry Don Phillips.

The Barkers. Jim and Marcia. have two sons, 18-year-old Britt,

Barker's Goals by 2010

Academics, Research, & Service

- 1. Excel in teaching, at both the undergraduate and graduate levels.
- 2. Increase research and sponsored programs to exceed \$100 million a year in research support.
- 3. Set the standard in public service for land-grant universities by engaging the whole campus in service and outreach, including a focus on strategic emphasis areas.
- 4. Foster Clemson's academic reputation through strong academic programs, mission-oriented research and academic centers of excellence, relevant public service, and highly regarded faculty and staff.
- 5. Seek and cultivate areas where teaching, research, and service overlap.

Campus Life

- 1. Strengthen our sense of community and increase our diversity.
- 2. Recognize & appreciate Clemson's distinctiveness. 3. Create greater awareness of international programs
- and increase activity in this area.
- 4. Increase our focus on collaboration.
- 5. Maintain an environment that is healthy, safe, and attractive

Clemson's National Reputation

- 1. Promote high integrity and professional demeanor among all members of the University community.
- 2. Establish a Phi Beta Kappa chapter. 3. Have at least two Clemson students win Rhodes
- Scholarships.
- 4. Send student ensembles to perform at Carnegie Hall. 5. Have at least two Clemson faculty win recognition
- by national academies. 6. Publicize both national and international accomplish-
- ments of faculty, staff, and students.
- 7. While maintaining full compliance, achieve notable recognition with another national football championship, two championships in Olympic sports, and two Final Four appearances in basketball.

Educational Resources

- 1. Campaign goal surpassed by 40 percent.
- 2. Rededicate our energy and resources to improving the library.
- 3. Increase faculty compensation to a level competitive with top-20 public universities.
- 4. Increase academic expenditures per student to a level competitive with top-20 public universities.
- 5. Manage enrollment to ensure the highest quality classroom experiences.

Student Performance


- 1. Attract more students who are ranked in the top 10 percent of their high school classes and who perform exceptionally well on the SAT/ACT.
- 2. Promote high graduation rates by increasing freshman retention, meeting expectations of high achievers, and providing support systems for all students. 3. Promote excellence in advising.
- 4. Increase the annual number of doctoral graduates to the level of a top-20 public research university.
- 5. Improve the national competitiveness of graduate student admissions and financial aid.

a senior at Daniel High School in Clemson, and Jacob, 28, who works for an advertising agency in Greenville, SC. Jacob received his undergraduate degree from North Carolina, where he was also a member of the baseball team. He earned his master's degree from Clemson in 2002 and worked in the sports information office while he was pursuing that degree.



President Barker threw out the "first pitch" at a Clemson home baseball game just days after being named Clemson University's 14th president in February, 2000.





Terry Don Philips is the newest addition to the Clemson athletic family, but he is no stranger to the world of college athletics. The long-time administrator and teacher is charged with the duty of leading Clemson into the new millennium. He will undoubtedly call on his vast experience in all areas of athletic administration to address the challenges set forth in the University's vision statement to become a top-20 public university. He began his tenure as Clemson's 10th athletic director on July 1, 2002.

The three-person committee charged with finding a replacement for retiring 17-year Athletic Director Bobby Robinson found a perfect match for Clemson University in Phillips. His resumé is one of the most impressive, well-rounded personal documents in college athletics.

Academically, Phillips has an undergraduate degree from Arkansas (1970), a master's degree from Virginia Tech (1974), a doctorate from Virginia Tech (1978), and a law degree from the Arkansas School of Law (1996). He is a member of the Arkansas Bar and the American Bar Association. Phillips has also served in an adjunct faculty role at his previous stops and plans to continue to teach a course in legal studies at Clemson.

From an experience standpoint, Phillips has worked in just about all phases of college athletics.

He served as an assistant football coach at Virginia Tech, supervised spring sports and student-athlete enrichment at Florida, handled athletic fundraising and facility enhancement at Missouri and Arkansas, and has 15 years experience as an athletic director, including 13 at the Division I level.

When it comes to success on the field and in the classroom, Phillips' programs have been among the nation's best. The achievements of the Oklahoma State program during his tenure (1994-02) included two national titles in men's golf, a men's basketball Final Four, two trips to the College World Series, 13 Big 12 titles, and 11 individual national champions. It also had 53 academic All-Americans.

A New Era Begins

Phillips knows the importance of rivalries and Oklahoma State notched four football wins over archnemesis Oklahoma in his tenure in Stillwater, including a 16-13 victory in 2001 against the defending national champion and #4 Sooners. Before his arrival in 1995, the Cowboys had just three wins over Oklahoma in the previous 48 years. The Cowboys also won the first-ever Bedlam Championship in 2001, the all-sports competition between the two.

From a facilities enhancement standpoint, Phillips has significant experience, an important aspect to his new job at Clemson, where facilities improvements and corresponding fund-raising challenges command his attention immediately.

In Stillwater, the program compiled a long list of successful facilities projects, including the completion of nearly \$65 million in new construction.

Gallagher-Iba Arena, the Cowboys' basketball arena, was expanded from 6,000 to 13,611 seats, and 14 suites were added. It was named the best college venue in the nation by CBS Sportsline. An equestrian center, softball stadium, women's soccer complex, golf training facility, and indoor baseball/softball facility were also a part of a broad range of facility improvements.

Phillips also supervised the planning of a \$50 million renovation to Oklahoma State's football stadium that will add 2,300 club seats, 10 suites, and rebuilt concession, restrooms, press, and concourse areas. Additionally, Phillips and his staff raised approximately \$20 million for capital projects, the most in the school's history, a \$9 million budget growth to nearly \$23 million, and a \$1 million deficit reduction while expanding programs to conform with Title IX.

The Longview, TX native also knows how to attract and lead members of his community. He iniated the Orange Peel Rally, a student-produced spirit rally before the first Oklahoma State home football game that averaged approximately 20,000 in attendance. His blueprint for the event was Clemson's Tigerama, which had impressed him in 1978 when he made his first trip to Clemson with the Virginia Tech football team. The athletic program also started the Best of America Rally that introduced grade-school age youngsters to Oklahoma State University.

Phillips is the Chair of the NCAA Division I Infractions Appeals Committee, which serves the appellate role for all University and individual appeals arising from the Committee on Infractions. He also serves on the Olympic Sports Liaison Committee. He served the Big 12 Conference on the Board of Athletic Directors, Bowl Subcommittee, and Post-Graduate Scholarship and Television Committees.

Before leading Oklahoma State, Phillips served as senior associate athletic director at Arkansas from 1988-94. He ran the daily operations and had oversight of facility projects for the men's programs, and was president of the Razorback Foundation.

Phillips was also athletic director of the University of Southwestern Louisiana from 1983-88 and Liberty College from 1980-81. He was an assistant athletic director at Missouri from 1981-83 where he supervised athletic fund-raising. George Bennett, current Clemson Executive Director of IPTAY and a leader in that field, met with Phillips when he first accepted that position. Phillips began his administrative career in 1978 as an assistant athletic director at Florida, where he worked with Spring sports and student-athlete enrichment.

Phillips also has considerable experience in coaching. He began his coaching career as a graduate assistant at Arkansas from 1970-71. He then moved on to Virginia Tech as an assistant coach from 1971-78 before joining the ranks of athletic administration. During his coaching career there, he served with former Clemson Head Coaches Charley Pell and Danny Ford, and worked directly under former Tiger defensive coordinator Tom Harper.

Winning has been in Phillips's resume since his playing days. At Arkansas, Phillips lettered on

Frank Broyles teams of 1966, 1968, and 1969. The Razorbacks were a combined 27-5 in those three seasons and played in two Sugar Bowl games. Phillips played for the Razorbacks in the famous 1969 Arkansas-Texas game that decided the National Championship. One of the assistant coaches on the 1968 and 1969 Arkansas teams was former Clemson Head Coach Hootie Ingram.

Phillips has two children, John Dennis (25) and Sarah Jane (21). He has three step-children, Meagan (13), Marshall (12), and Madison (10). He is married to Tricia Phillips.



Terry Don Phillips and wife Tricia attended the 2002 NCAA Baseball Tourney with President Barker and his wife Marcia.

Athletic Department Staff





Rick Bagby Video Services Director



110

Roberta Balliet Administrative Assistant



Joey Batson Strength Training Director



George Bennett IPTAY Executive Director



Tim Bourret Assistant Athletic Director. Sports Information



Dr. Larry Bowman Team Orthopedic Surgeon



Ryan Brockington Field Manager



Jermile Brooks Graduate Trainer



Samantha Carruth Sports Information



Bill D'Andrea Senior Associate Athletic Director



Bobby Douglas Interim Student-Athlete Enrichment Director



Mike Echols Supervisor of Athletic Grounds



Louis Garmendia Assistant SID, Website Coordinator



Dr. Byron Harder Team Physician



Rob Heller Public Address Announcer



David Helms Assistant Strength



Van Hilderbrand Associate Athletic Director, Tickets



Katie Hill Senior Associate Athletic Director



Dr. Cecil Huey NCAA Faculty Representative

Tim O'Day

Student Manager

17 Consecutive 40–Win Seasons



Les Jones Associate Athletic Director, Capital Improvements



Ryan Kineard Assistant Strength Training Coach





Tom Melton Assistant Strength Training Coach



Robert Ricketts Associate Athletic Director, Finance



Matt Money Supervisor of Athletic Facilities



Josh Runion Student Manager



Danny Poole Director of Sports Medicine



Senior Associate Athletic Director



Assistant Equipment Manager





Abe Reed







Training Coach

Tim Match





Athletic Department Staff



John Seketa Assistant Athletic Director, Promotions



Bobby Skelton Assistant Ticket Manager



Alphonso Smith Head Equipment Manager



Lynn Sparks Director of Sales



Gary Wade Assistant Athletic Director, Facilities



Linda White Associate Athletic Director, Senior Women's Administrator





Clemson's Head Coaches



Trevor Adair Men's Soccer



Tommy Bowden Football



Todd Bramble Women's Soccer



Jim Davis Women's Basketball



Nancy Harris Women's Tennis



Jolene Hoover Women's Volleyball



Christopher Ip Men's & Women's Swimming & Diving



Chuck Kriese Men's Tennis



Jack Leggett Baseball





Larry Shyatt Men's Basketball

Mission Statement

The Department of Athletics offers nationally prominent athletic programs. Through a dedicated commitment to educational interests, a competitive athletic program, and integrity in all areas, the student-athletes, coaches, and staff strive to bring credit and recognition to Clemson University.

The mission of the Athletic Department is to sponsor a broad-based athletic program that provides educational and athletic opportunities for young men and women to grow, develop, and serve the interests of Clemson University by complementing and enhancing its diversity and quality of life.

Furthermore, the Athletic Department seeks to be a source of pride for the citizens of the State of South Carolina and to be recognized as a nationally prominent program, through consistently high levels of performance and accomplishment in athletic competitions.

The Athletic Department strives to develop student-athletes academically and athletically with the total commitment of aiding their efforts to graduate from Clemson University and advance to careers that will enable them to be productive members of society.

The Athletic Department will act in an ethical and honest manner, dedicated to compliance with all Federal, State, NCAA, Conference, and University rules and regulations.



Marcia Noad Women's Track & Field



Larry Penley Men's Golf



Bob Pollock Men's Track & Field



NCAA Compliance

This brief NCAA rules education is aimed at outlining basic recruiting rules to help potential student-athletes and parents better understand the process. Clemson University is committed to recruiting and conducting our athletic program with the highest level of integrity. If you have questions about NCCA rules, please contact compliance services at (864) 656-1580 or through our website at <u>www.clemsontigers.com</u> and click on "compliance." You can also visit the NCAA online at <u>www.ncaa.com</u>.

Important NCAA Terms

Academic Credentials - Check with your guidance office to see if you are taking classes that will meet NCAA eligibility standards. Do it early - end of your sophomore year - and keep track of core courses. You'll need to take either the ACT or SAT for NCAA certification.

Contact - NCAA rules define a contact as a face-to-face interaction with you and/or your parents off Clemson's campus by a coach. NCAA rules allow for a total of three contacts your senior year.

Core Courses - Courses at your high school that are considered college preparatory. For the class entering Clemson in 2003-04, 13 core courses are required: four in English, two in math, two in science, one additional from English, math, or science, two social sciences, and two additional courses. Your guidance counselor will have a list of your school's core courses, or go to www.act.org/ncaa for more information.

Evaluation - Coaches may come to your high school and review your athletic and academic credentials with your high school coach. They also will watch you compete at other locations. You may notice college coaches before your senior year, but they may not talk with you until that time.

Home Visit - During the contact period, you may invite college coaches to your home to meet your

parents and to talk in detail about the team and academic offerings at any college you are considering.

Prospect - Any student who has entered the ninth grade. Once you become a prospect, NCAA rules define how college coaches can interact with you.

Receiving Mail - When you are in the ninth and 10th grades, NCAA rules allow us to only mail a questionnaire and summer camp brochures to you. After September 1 of your junior year, our coaches can write personalized letters, send you a media guide, copies of newspaper articles, and schedule cards. You can receive a game program when you visit our campus.

Recruiting - A term used to describe the process of acquainting you with a college and the coaches of that college learning more about you. Only coaches can recruit - no one else can try and persuade you to play sports at a particular university.

> Telephone - After July 1 following your junior year, college coaches will call you once a week, and you can expect unlim-

ited calls five days before your official visit and once you've signed a National Letter of Intent.

Frequently Asked Questions

- Are my parents invited for an official visit? Yes. NCAA rules allow a school to provide lodging and meals for parents or legal guardians who accompany their child on an official visit. NCAA rules do not allow schools to provide transportation for parents, unless they drive with their child.
- Can I visit Clemson anytime I'm in high school? Yes. Have your high school coach call our coaches to schedule you for an unofficial visit. You can attend a game and talk with our coaches, and it does not count as a contact when it is on Clemson's campus. There are times you cannot visit - NCAA rules refer to them as "dead periods" and our



Compliance Information



Rebecca Bowman Associate Athletic Director, Compliance Services



Eric Baumgartner Assistant Athletic Director, Compliance Services

Compliance Office Phone:
Compliance Office Fax:
Bowman Office Phone: (864) 656-0541
Bowman Email: rbowman@clemson.edu
Baumgartner Office Phone: (864) 656-7163
Baumgartner Email: ebaumga@clemson.edu
Compliance Address: P.O. Box 31,
Clemson, SC 29633
Overnight Address: 100 Perimeter Road,
Jervey Athletic Center, Clemson, SC 29634
Compliance Website:
www.clemsontigers.com/compliance/clem-compliance.html

coaches will not schedule to meet with you during that time.

- Can IPTAY members help recruit me? No. NCAA rules are clear - only our coaches can telephone, contact, and evaluate you. Only college coaches can offer unofficial and official visits.
- Is my high school coach invited for an official visit? NCAA rules are such that high school coaches may not be provided any expenses for official visits.
- What is a National Letter of Intent (NLI)? It is like a contract - you and your parents sign a promise that you will attend a particular college. In return, that college promises you financial aid. You sign it during your senior year. Once you sign it, you cannot be recruited by any other school, and it is binding for your first year in college. It is a binding commitment for you and the school that offers it.
- What is an official visit? After September 1 of your senior year, you can take five official visits which are expense-paid. Before you visit, you have to present a high school transcript and proof of SAT, ACT, PACT, or PSAT test. Official visit invitations are extended by our coaches.
- What is IPTAY? IPTAY is an organization of Clemson fans. It generates financial support for the athletics department, and it is the best in the country! It has over 23,000 members.
- What is the NCAA Clearinghouse? It is the agency that certifies your eligibility for NCAA I and II. You should register with it beginning your senior year in high school. Applications are available in your guidance office. Cost is \$30.

17 Consecutive 40-Win Seasons

WHY DOES CLEMSON USE EASTON? BECAUSE "COLLEGE WORLD SERIES" SOUNDS WAY BETTER THAN "ACC CONTENDER."



CONNEXION™ 2 PIECE TECHNOLOGY


Always looking to raise the bar, Eastan developed a patented two piece bat with the largest sweet spot in the game. The Connextion " utilizes an exclusive elastamer piece which significantly reduces vibration and shock to the hands while creating Facus Fies." power by storing and releasing more energy for the utilinate in performance.

The Difference is Easton

www.eastonsports.com







2002 Fall Omaha Challenge

In the fall of 1998, Head Coach Jack Leggett conceived of a competition to test his players and help them reach their strength goals. The contest was named "Omaha Challenge". Its purpose is to serve as an intense form of evaluation to measure muscular endurance, mental toughness, and develop team unity using a variety of resistance, agility, and conditioning tests.

Before the 2003 season, the fielders competed against each other as did the pitchers. The fielders performed the dumbbell bench press (55 pounds), pullups, sled pull, "Hercules Hold," dips, 120-yard "Omaha Shuttle," "Omaha Four-Lapper" (2.2 miles), and agility circuit. The pitchers performed in the same events as the fielders except the pitchers did a 50-pound dumbbell bench press.

Freshman infielder **Herman Demmink** captured the fielders' competition with over 2,648 points, more than 320 points more than the closest competitor. Senior righthander **Paul Harrelson** won the pitchers' event, totaling over 2,372 points.

Fielders	Pitchers		
Rk Player Points	RkPlayer Points		
1. Herman Demmink 2,648	1. Paul Harrelson 2,373		
2. Ryan Hub 2,329	2. Pat Clayton 2,334		
3. Roberto Valiente 2,288	3. Jeff Hourigan 2,313		
4. Kyle Frank 2,230	4. Stephen Clyne 2,262		
5. John Ingram 2,213	5. Jeff Hahn 2,218		
6. Garrick Evans 2,180	6. Steven Jackson 2,171		
7. Steve Pyzik 2,110	7. Brett Murphy 2,159		
8. Zane Green 2,083	8. Aaron Trolia 2,116		
9. Collin Mahoney 2,046	9. Adam Walker 2,100		
Dumbbell Bench Press Kyle Frank	Dumbbell Bench Press Jeff Hourigan		
Pull Ups	Pull Ups		
Herman Demmink 40	Paul Harrelson 27		
Sled Pull	Sled Pull		
Collin Mahoney 34.27	Pat Clayton 37.33		
Hercules Hold	Hercules Hold		
John Ingram 2:00.9	Adam Walker 1:36.0		
Omaha Shuttle	Omaha Shuttle		
Herman Demmink 1:36.03	Paul Harrelson 1:44.19		
Omaha Four-Lapper	Omaha Four–Lapper		
Herman Demmink 11:52	Aaron Trolia 14:23		
Agility Circuit	Agility Circuit		
Herman Demmink 1:04.90	Jeff Hourigan 1:07.80		
Team St	tandings		
Rk Team	Points		
1. Frank & Beans	14,644		
2. Team Triplett	14,222		
3. Hogan Heroes	14,148		
4. Birds of Prey	13,955		

82

Do You

Want It?



Athletic Facilities

Jervey Athletic Center

The Jervey Athletic Center, named in honor of one of Clemson's most beloved sons, Frank Johnstone Jervey, is a two-level complex that is the home of the University's intercollegiate athletic program.

The 67,000 square-foot building houses under one roof offices for all of the coaching and related staffs for Clemson's sports, a unique feature that places the center among the most modern of its kind anywhere. These offices are centrally located on the main level and recently had a \$500,000 renovation.

Within the complex is all of the personnel and related facilities needed to conduct an effective, top-flight intercollegiate athletic program.

Beneath the main floor are dressing rooms for the varsity sports. Other facilities on this level include coaches' dressing rooms, a spacious training room, sauna and steam rooms, and an athletic equipment room.

Attached to and complementing the administrative-coaching personnel building is a two-level, multi-purpose structure of 29,000 square feet. The upper level of this building is where the Jervey Gym is located. The Jervey Athletic Center provides Tiger athletes with the most modern and up-to-date facilities in the country. It is one reason the Clemson athletic program is recognized as one of the best in America.

Strength Training Room

One of Clemson's most impressive athletic facilities is not quite as visible as Death Valley, Littlejohn Coliseum, or even Doug Kingsmore Stadium, even though it may be an even more important reason for the Tigers' success in all 19 varsity sports. Clemson's strength training facility, located in Jervey Athletic Center and adjacent to Doug Kingsmore Stadium, provides Clemson athletes with the very best in equipment, supervision, and atmosphere, as the Clemson strength training staff knows that success in the area of strength training will translate into success in athletic competition.

The strength training staff for baseball, headed by Tom Melton along with assistants David Helms and Ryan Kineard, works constantly to ensure the strength training facility is one of the nation's best. Several renovations have been made over the last several years that has ensured it is among the best, on both the collegiate and professional levels.

Perhaps the most impressive characteristic of the facility is its size. In 1995, the facility was enlarged to an astounding 14,000 square feet, making it one of the largest in the nation. The facility

boasts two full lines of Nautilus machines and over 12 tons of weights. The large number of machines and free weights allows the weight room to be used by athletes from several different sports at the same time, without anyone having to wait in line at a particular station.

The Tiger strength training room is bustling with action year-round. When an athlete enters the etched-glass doors, he or she is greeted by plush, wall-to-wall carpeting, walls lined with mirrors, ceiling fans, and music from a 26-speaker sound system, a worthy backdrop for well over \$500,000 worth of state-of-the-art equipment.

Four color television monitors are also positioned throughout the strength training facility. These monitors are used for training and instruction, as strength coaches film the athletes and work with them on correction. When not in use for this purpose, the televisions, which are hooked into the sound system, provide atmosphere, as most Tiger student-athletes enjoy working out to the tune of the latest music videos.



Clemson has a new training facility with top-of-the-line equipment, including an aquatic center used to enhance rehabilitation.

Training Room

The training room is one of the fine facilities in the Jervey Athletic Center. It is run by Danny Poole and it houses all of the latest training equipment. Poole heads up a staff of four full-time individuals with decades of experience. This professional staff, 13 students and 11 graduate student trainers, gives athletes the best possible care.

The training room underwent renovations last summer, making it one of the top facilities in the nation. Along with the cosmetic improvements, additions were made, including a hydrotherapy area, hot and cold jacuzzis and a treatment tank with an underwater treadmill.

The training room retained its whirlpools, cybex machine, numerous stationary bikes, upper-body exerciser, Stairmaster, and all the latest devices for all kinds of treatment. Doctors have offices and an orthopedic examining room, and there is a conference room and a library. There is someone in the training room from 7:00 AM until late in the evening and doctors staff the room daily from 2:00 PM until closing and is available at all hours for special situations.



Clemson's strength training facility features the very best in equipment, supervision, and atmosphere.

2003 Clemson Baseball

Doug Kingsmore Stadium



Former Clemson baseball star and Board of Trustees Emeritus Doug Kingsmore gave the Clemson athletic department a \$1 million gift towards renovation of Clemson's baseball stadium, formerly known as Tiger Field. George Bennett, executive director of IPTAY, made the announcement on January 28, 2000 at a dinner at the Madren Center on the Clemson campus. Bennett also announced that the facility would be called Doug Kingsmore Stadium.

And this past offseason, Doug Kingsmore Stadium underwent a radical renovation. Over \$4 million has been spent to make the facility among the best in the nation.

Kingsmore played for the Tiger varsity squad from 1952-54. An All-ACC and All-District III outfielder in 1954, Kingsmore became the first Clemson player in history to hit 10 home runs in a season.

Clemson at Doug Kingsmore

and the second second	100 C	The second	147 IV.	1000
Cle	mson's Y	'ear-by-	Year Recor	d
Year	ACC	Pct.	Overall	Pct.
1970	10-1	.909	20-1	.952
1971	6-1	.857	17-6	.739
1972	4-1	.800	12-3	.800
1973	3-1	.750	8-7	.533
1974	6-1	.857	13-3	.813
1975	7-1	.875	18-2	.900
1976	7-0	1.000	15-4	.789
1977	6-2	.750	23-4	.852
1978	6-0	1.000	24-2	.923
1979	5-0	1.000	17-2	.895
1980	7-2	.778	26-6	.813
1981	7-0	1.000	17-9	.654
1982	7-1	.875	21-7	.750
1983	4-1	.800	16-5	.762
1984	6-2	.750	21-10	.677
1985	5-0	1.000	16-9	.640
1986	6-2	.750	23-7	.767
1987	8-2	.800	30-6	.833
1988	11-0	1.000	31-2	.939
1989	7-1	.875	27-5	.844
1990	8-2	.800	26-5	.839
1991	10-1	.909	31-1	.969
1992	10-2	.833	27-4	.871
1993	4-6	.400	23-8	.742
1994	11-1	.917	26-5	.839
1995	11-1	.917	33-1	.971
1996	9-3	.750	34-8	.810
1997	9-2	.818	28-5	.848
1998	9-2	.818	33-6	.846
1999	9-3	.750	25-7	.781
2000	10-2	.833	37-5	.881
2001	10-2	.833	26-8	.764
2002	7-5	.583	36-9	.800
Totals	245-51	.828	780-172	.819
Clomeou			ingsmore St	muihe
Team	1 V3. ACC U	it boug k	W-L	Pct.
Duke			31-4	.886
Florida St	ato		13-5	.000
Georgia 1			19-9	.679
Maryland	CON		45-1	.978
North Ca	olina		32-7	.821
N.C. State			30-13	.698

North Carolina	32-7	.821
N.C. State	30-13	.698
South Carolina	2-1	.667
Virginia	38-4	.905
Wake Forest	35-7	.833
Totals	245-51	.828

Single-Season Attendance Bests Rk Year Dates Attendance Avg. 1. 2002 45 161,640 3,592 2. 2000 39 110,475 2,833

88.949

2.695

33

He did that in 1954 while playing in just 24 games. He led the ACC in home runs and runs scored (25) that year, and led the Tigers in batting average (.371), slugging percentage (.742), and RBIs (27).

Kingsmore played three years of professional baseball in the Baltimore Oriole organization before beginning a successful business career. He is currently president and chief executive of the Graniteville Company in Aiken, SC. He served three terms on the Clemson University Board of Trustees and became Trustee Emeritus when his current elected term expired in 2002.

In 2002, Clemson finished the season with at least 40 wins for the 17th straight season. In addition to a 16th straight NCAA appearance, Clemson ranked ninth in the country in average attendance with an average of 3,592 fans per game. It marked the ninth straight top-20 national ranking for the Tigers in atendance.

Towards the end of the 1994 season, Clemson had six games against Miami (FL) and Florida State and the six games averaged 4,333 fans. The Florida State series drew 14,500, the highest three-game series total in Clemson history.

On Saturday, June 3, 2000, 6,392 fans looked on as Clemson beat Mississippi State to earn its first trip to the College World Series in four seasons. The crowd was the largest in Clemson history. In the opening game of the Super Regional, 6,308 fans attended the game. The two-game average of 6,350 gave Clemson the third-best attendance in the Super Regional round. Almost 16,000 fans also saw the three-game Super Regional against Arkansas in 2002.

This outstanding fan support from the Clemson community and the Upstate of South Carolina has contributed to Clemson's outstanding home-field record. Clemson has played at Doug Kingsmore Stadium for 33 years and has a winning percentage of 82 percent. This includes a 245-51 mark in ACC regular-season games, an 83-percent mark.

In 1995, Clemson had a 33-1 record at home. The Tigers have won at least 74 percent of their home games for 17 consecutive seasons. Clemson is 278-54 at Doug Kingsmore Stadium during Head Coach Jack Leggett's nine years at at Clemson, an 84-percent mark. Nine times during the 1994 season an opposing top-20 team tasted defeat at Doug Kingsmore Stadium and four times a team ranked in the top three in the country lost to the Tigers. Seven wins against top-20 teams, including three

wins over a top-10 Florida State team, were recorded at home in 1996. In 2000, the Tigers were 8-3 against top-25 foes at Doug Kingsmore Stadium. After Clemson won three games against #2-ranked Florida State team, Seminole coach Mike Martin voiced his opinion on just how tough it is to play at Doug Kingsmore Stadium.

"If you had told me in 1992 that we were going to go to a place where we'd be 2-13 over the next eight years, I would have gone to the administration and suggested we join another conference," Martin told the **Tal**-

2002 Attendance Leaders

Rk Team	Dates	Attendance	Avg.
1. Louisiana State	36	271,159	7,532
2. Mississippi State	33	201,523	6,501
3. Alabama	39	202,615	5,195
4. Texas A&M	33	169,619	5,140
5. Texas	38	172,483	4,539
6. Nebraska	34	139,740	4,110
7. Wichita State	30	116,911	3,897
8. South Carolina	41	151,521	3,696
9. Clemson	45	161,640	3,592
10. Tulane	31	97,663	3,150

lahassee Democrat. "Clemson is a very tough place to play. The toughest place to play of any place I've ever competed in all my years of college baseball. The good news is it's 727 days before we have to go back to Clemson."

Doug Kingsmore Stadium has seen steady improvement since 1970 and is now one of the top facilities in the country. Just ask people at **Baseball America**, who released a coaches' ranking that had Doug Kingsmore Stadium as the 16th-best college facility in the nation in January of 2003. And that ranking was done before any of the new renovations had been done. Evidence of its rating among facilities across the country has been demonstrated in recent years when Doug Kingsmore Stadium was named as the site for the 1994, 1995, 1996, 1998, 2000, 2001, and 2002 NCAA Regionals.

Renovations to Doug Kingsmore Stadium (costing \$4 million) began in the summer of 2002, which will keep Clemson's ballpark among the nation's best. The stadium has a new brick façade that surrounds every entrance. A new green roof that covers much more of the stands and a press box that is now twice as large will add to the comfort of fans attending the game and the media covering it. The press box, which is accessible by elevator, includes four large booths for broadcasting and a separate media center that will accommodate 21 writers.

There is also a new patio area outside the new press box that will be above the existing stands along the third and first-base lines. It will be used for receptions, birthday parties, and other events throughout the year.

New ticket booths, concession stands, complete with adjoining picnic area, and enlarged restrooms make the facility easily accessible and



The stadium's exterior renovations include a brick façade and an ornamental metal fence with brick columns.

3. 1995

Doug Kingsmore Stadium

fan friendly. New reserved seats have also been added to the grandstand, and a new viewing area in left field will be concluded by the end of this season.

A grand stairway leading from the McFadden parking lot to the main entrance behind home plate is an added feature from a convenience and aesthetic aspect. The entrance will also feature a Hall of Fame area and the Pawlings Stitch Plaza, a half basebal

Rawlings Stitch Plaza, a half baseball protruding from the ground at the main entrance.

The players also realize improvements, as four new batting cages have been constructed beyond the right-field fence. The dugouts have been almost doubled in length and width as well.

Tiger Pride is the capital campaign established

New Stadium Features

- Ornamental metal fence
- Plaza area
- Brick façade
- Overhanging roof
- Enlarged & temperature-controlled press box
- · Patio areas above the stands
- Ticket booths
- · Enlarged concession stands
- Enlarged restrooms
- Chair-back seats
- Left-field grandstand
- Grand stairway entrance with Hall of Fame area
- Indoor batting cages
- Falanad durante
- Enlarged dugouts
- V.I.P. parking lot and drop-off

to raise money for the cost of the renovations to Doug Kingsmore Stadium and renovation to other Clemson athletic venues. Those interested in learning more about Tiger Pride should contact the IPTAY office at Clemson University at (864) 656-2115.

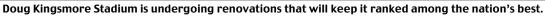
The facility is also equipped with a "Super-Sopper," which cuts down on rainouts. Clemson is one of a few schools with this machine that removes water from the field.

Doug Kingsmore

Stadium is located in the middle of Clemson's athletic facilities. It is across the street from Littlejohn Coliseum, the home of the Tiger basketball program, and Memorial Stadium, the home of Clemson's football program. It is located behind Jervey Athletic Center, home of the athletic administrative offices.

The stadium has 3,500 permanent seats, but is capable of holding more than 6,000 thanks to a hill area down the left-field line that is popular with the Clemson student-body. In 2001, the ballpark shrank its dimensions. The fences are now 320 feet down the left-field line, 370 feet in left-center, 400 feet to straight-away center, 375 feet in the rightcenter alley, and 330 feet down the right-field line. The park also features a terrace in the outfield area adjacent to the fence, similar to the old Crosley Field in Cincinnati, OH, which ironically was torn down the year Doug Kingsmore Stadium was built. Bill Wilhelm, Clemson's long-time coach who was the Tiger mentor when the field was constructed, liked the looks and practicality of a field with grass all the way around the outfield instead of gravel.

Boston Red Sox catcher Jason Varitek, who played at Georgia Tech, says Doug Kingsmore Stadium was his favorite venue to play at. "They had rowdy fans. The outfield warning track runs uphill. And the fans are right on the action. They were closer to the on-deck circle than we were."



ń

i is undergoing renovations that will keep it ran 2003 Clemson Baseball

16 Consecutive NCAA Tournament Appearances

KINGSMORE STADIUM






A new indoor hitting facility, with four full—size batting cages, is included in the renovations.

The second **Championship Tradition**





1.10



Championship Tradition

Tiger Titles ACC Regular-Season Titles ACC Overall Year 8-4 14-10 1954 1958 12-3 22-8 1959 11-5 24-8 1967 11-2 29-9 1974 10-1 23-15 1975 10-2 33-10 1976 10-2 36-15 1977 9-1 42-10 1978 10-2 39-14 1979 10-1 40-15 1981 10-4 34-24 1982 10-2 37-22 1984 12-2 38-17 1985 9-4 36-30-1 1988 18-2 54-14 1991 18-3 60-10 1981 1992 19-5 50-14 1994 20-4 57-18 1995 20-4 54-14 **ACC Tournament Titles** Tourney Year Overall 1976 3-0 36-15 1978 3-0 39-14 1980 4-0 38-21 1981 5-1 34-24 1989 5-0 50-20 1991 5-0 60-10 1993 5-1 45-20 1994 4-1 57-18 **NCAA Regional Titles** Year Tourney Overall 1947 3-1 24-5 1958 4-1 22-8 1959 3-0 24-8 1976 3-0 36-15 1977 3-1 42-10 1980 3-0 38-21 1991 4-0 60-10 1995 4-0 54-14 1996 4-0 51-17 1999 4-1 42-27 2000 3-0 51-18 2001 3-0 41-22 2002 3-0 54-17 **NCAA Super Regional Titles** Tourney Overall Year in 2000 51-18 2002 2-1 54-17 **College World Series Appearances** Tourney Year Overall 1958 1-2 22-8 1959 1-2 24-8

Clemson Baseball...A Championship Tradition

Clemson has made 10 appearances in the College World Series and has won 13 NCAA Regional Championships, including two Super Regional Championships in the last three seasons. The tradition dates to 1947, when Clemson advanced to the Final Eight of the NCAA Tournament before losing to Yale and a first baseman named George Bush. Clemson has gone to the College World Series four times (1995,96,00,02) in Head Coach Jack Leggett's nine seasons in Tigertown.

Clemson has won the ACC Regular-Season Championship 20 times, more than double any other ACC school. Clemson has also won 13 ACC Championships, five more than any other school. The program has the most ACC Tournament Championships (eight) in history as well.
 1977
 1-2
 42-10

 1980
 0-2
 38-21

 1991
 0-2
 60-10

 1995
 0-2
 54-14

 1996
 2-2
 51-17

 2000
 1-2
 51-18

 2002
 2-2
 54-17



Tigers in the Major Leagues





Brian Barnes, LHP Clemson Tigers (1986-89), Montreal Expos (1990-93), Cleveland Indians (1994), Los Angeles Dodgers (1994)



Kris Benson, RHP Clemson Tigers (1994-96), Pittsburgh Pirates (1999,00,02)



Jerry Brooks, 3B Clemson Tigers (1986-88), Los Angeles Dodgers (1993), Florida Marlins (1996)



Mike Brown, RHP Clemson Tigers (1978-80), Boston Red Sox (1982-86), Seattle Mariners (1986,87)




Ty Cline, OF Clemson Tigers (1959,60), Cleveland Indians (1960-62), Milwaukee/Attanta Braves (1963-67), Chicago Cubs (1966), San Francisco Giants (1967,88), Montreal Expos (1969,70), Cincinnati Reds (1970,71)



John Curtis, LHP Clemson Tigers (1968), Boston Red Sox (1970-73), Saint Louis Cardinals (1974-76), San Francisco Giants (1977-79), San Diego Padres (1980-82), California Angels (1982-84)



Mark Davidson, OF Clemson Tigers (1982), Minnesota Twins (1986-88), Houston Astros (1989-91)



Rusty Gerhardt, LHP Clemson Tigers (1969-72), San Diego Padres (1974)



Bert Heffernan, C Clemson Tigers (1985-88), Seattle Mariners (1992)



Mike Holtz, LHP Clemson Tigers (1991-94), Anaheim Angels (1996-01), Oakland Athletics (2002), San Diego Padres (2002)



Jimmy Key, LHP Clemson Tigers (1980-82), Toronto Blue Jays (1984-92), New York Yankees (1993-96), Baltimore Orioles (1997,98)



Billy Koch, RHP Clemson Tigers (1994-96), Toronto Blue Jays (1999-01), Oakland Athletics (2002)




Brian Kowitz, OF Clemson Tigers (1988-90), Atlanta Braves (1995)



Joe Landrum, RHP Clemson Tigers (1946,47), Brooklyn Dodgers (1950,52)



Matthew LeCroy, C Clemson Tigers (1995-97), Minnesota Twins (2000-02)



Billy McMillon, OF Clemson Tigers (1991-93), Florida Marlins (1996,97), Philadelphia Phillies (1997), Detroit Tigers (2000,01), Oakland Athletics (2001)



Mike Milchin, LHP Clemson Tigers (1986-89), Minnesota Twins (1996), Baltimore Orioles (1996)



Shane Monahan, OF Clemson Tigers (1993-95), Seattle Mariners (1998,99)




Ron Musselman, RHP Clemson Tigers (1976,77), Seattle Mariners (1982), Toronto Blue Jays (1984,85)



Billy O'Dell, LHP Clemson Tigers (1952-54), Baltimore Orioles (1954,56-59), San Francisco Giants (1960-64), Milwaukee/Atlanta Braves (1965,66), Pittsburgh Pirates (1966,67)



John Pawlowski, RHP Clemson Tigers (1983-85), Chicago White Sox (1987,88)



Chuck Porter, RHP Clemson Tigers (1974-76), Milwaukee Brewers (1981-85)



Flint Rhem, RHP Clemson Tigers (1923,24), Saint Louis Cardinals (1924-28,30-32,34,36), Philadelphia Phillies (1932,33), Boston Braves (1934,35)



Bill Schroeder, C Clemson Tigers (1977-79), Milwaukee Brewers (1983-88), California Angels (1989,90)

88





Kurt Seibert, SS Clemson Tigers (1974-76), Chicago Cubs (1979)



Danny Sheaffer, C Clemson Tigers (1980), Boston Red Sox (1987), Cleveland Indians (1989), Colorado Rockies (1993,94), Saint Louis Cardinals (1995-97)



Vet Sitton, RHP Clemson Tigers (1904,05), Cleveland Indians (1909)



Brian Snyder, LHP Clemson Tigers (1977-79), Seattle Mariners (1985), Oakland Athletics (1989)



Bill Spiers, SS Clemson Tigers (1985-87), Milwaukee Brewers (1989-94), New York Mets (1995), Houston Astros (1996-01)




Harold Stowe, LHP Clemson Tigers (1957-59), New York Yankees (1960)




Tim Teufel, 2B Clemson Tigers (1979,80), Minnesota Twins (1983-85), New York Mets (1986-91), San Diego Padres (1991-93)



Ken Vining, LHP Clemson Tigers (1994-96), Chicago White Sox (2001)



Denny Walling, 1B/3B Clemson Tigers (1975), Oakland Athletics (1975,76), Houston Astros (1977-88,92), Saint Louis Cardinals (1988-90), Texas Rangers (1991)



Keith Williams, OF Clemson Tigers (1991-93), San Francisco Giants (1996)



Scott Winchester, RHP Clemson Tigers (1993-95), Cincinnati Reds (1997,98,00,01)

Player	Last Team	Years (Seasons)	G	AB	R	н	2B	3B	HR	RBI	B
Jerry Brooks	Marlins	1993,96 (2)	17	14	4	4	1	1	1	4	.28
Ty Cline	Reds	1960-71 (12)	892	1834	251	437	53	25	6	125	.23
Mark Davidson	Astros	1986-91 (6)	413	661	88	149	27	3	6	57	.22
Bert Heffernan	Mariners	1992 (1)	8	11	0	1	1	0	0	1	.09
Brian Kowitz	Braves	1995 (1)	10	24	3	4	1	0	0	3	.16
Matthew LeCroy	Twins	2000-02 (3)	134	388	43	93	26	1	15	56	.24
Billy McMillon	Tigers	1996,97,00,01 (4)	151	356	41	91	20	3	7	56	.25
Shane Monahan	Mariners	1998,99 (2)	78	226	20	53	8	1	4	28	.23
Bill Schroeder	Angels	1983-90 (8)	376	1262	153	303	49	1	61	152	.24
Kurt Seibert	Cubs	1979 (1)	7	2	2	0	0	0	0	0	.00
Danny Sheaffer	Cardinals	1987,89,93-97 (7)	389	946	87	219	38	5	13	110	.23
Bill Spiers	Astros	1989-01 (13)	1252	3408	477	922	158	35	37	388	.27
Tim Teufel	Padres	1983-93 (11)	1073	3112	415	789	185	12	86	379	.25
Denny Walling	Astros	1975-92 (18)	1271	2945	372	799	142	30	49	380	.27
Keith Williams	Giants	1996 (1)	9	20	0	5	0	0	0	0	.25
Player	Last Team	Years (Seasons)	W-L	Pct.	Арр	GS	IP	н	so	вв	ER
Brian Barnes	Dodgers	1990-94 (5)	14-22	.389	116	56	406.1	364	275	204	3.9
Kris Benson	Pirates	1999,00,02 (3)	30-32	.484	88	88	544.2	542	402	219	4.1
Aike Brown	Mariners	1982-87 (6)	12-20	.375	61	42	253.2	324	115	102	5.7
John Curtis	Angels	1970-84 (15)	89-97	.478	438	199	1641.0	1695	825	669	3.9
Rusty Gerhardt	Padres	1974 (1)	2-1	.667	23	1	35.2	44	22	17	7.0
Wike Holtz	Padres	1996-02 (7)	16-19	.457	350	0	238.1	242	221	127	4.6
Jimmy Key	Orioles	1984-98 (15)	186-117	.614	470	389	2591.2	2518	1538	668	3.5
Billy Koch	Athletics	1999-02 (4)	22-17	.564	278	0	305.1	275	265	127	3.4
Joe Landrum	Dodgers	1950,52 (2)	1-3	.250	16	5	44.2	58	22	11	5.6
Mike Milchin	Orioles	1996 (1)	3-1	.750	39	0	32.2	44	29	17	7.4
Ron Musselman	Blue Jays	1982,84,85 (3)	4-2	.667	48	4	89.1	95	47	40	3.7
Billy O'Dell	Pirates	1954,56-67 (13)	105-100	.512	479	199	1817.0	1697	1133	556	3.2
John Pawlowski	White Sox	1987,88 (2)	1-0	1.000	8	0	17.2	27	12	6	7.6
Chuck Porter	Brewers	1981-85 (5)	13-13	.500	54	34	237.0	278	136	54	4.1
Flint Rhem	Cardinals	1924-28,30-36 (12)	105-97	.520	294	230	1725.1	1958	534	529	4.2
Vet Sitton	Indians	1909 (1)	3-2	.600	14	5	50.0	50	16	16	2.8
Brian Snyder	Athletics	1985,89 (2)	1-2	.333	17	6	36.0	46	24	21	6.7
Harold Stowe	Yankees	1960 (1)	0-0		1	0	1.0	0	0	1	9.0
Ken Vining	White Sox	2001 (1)	0-0		8	0	6.2	15	3	7	17.5
Scott Winchester	Reds	1997,98,00,01 (4)		.272	47	17	116.1	149	55	35	5.4

Clemson's Major League Bests

cientson s major League desis							
Led League in Stat Category							
Yea	r Player	Team (League)	Cat.	Stat			
192	6 Flint Rhem	Cardinals (NL)	Wins	20			
198	7 Jimmy Key	Blue Jays (AL)	ERA	2.76			
	Jimmy Key	Blue Jays (AL)	Opp. BA	.221			
	Jimmy Key	Blue Jays (AL)	Opp. OB %	.273			
199	3 Jimmy Key	Yankees (AL)	Win. %	.750			
199	4 Jimmy Key	Yankees (AL)	Wins	17			
	Most Ma	jor League S	easons				
Rk	Player	Years		easons			
1.	Denny Walling	1975-92		18			
2.	John Curtis	1970-84		15			
	Jimmy Key	1984-98		15			
4.	Billy O'Dell	1954-67		14			
5.	Bill Spiers	1989-01		13			
6.	Flint Rhem	1924-28,30	-36	12			
	Ty Cline	1960-71		12			
8.	Tim Teufel	1983-93		11			
9.	Bill Schroeder	1983-90		8			
	М	ost Career Hit	s				
Rk	Player	Years (Sea	sons)	Hits			
1.	Bill Spiers	1989-01 (1:	3)	922			
2.	Denny Walling	1975-92 (18	B)	799			
3.	Tim Teufel	1983-93 (1	1)	789			
4.	Ty Cline	1960-71 (1	2)	437			
5.	Bill Schroeder	1983-90 (8))	303			
	Мо	st Career Wii	15				
Rk	Player	Years (Sea	sons)	W-L			
	Jimmy Key	1984-98 (1		186-117			
2.	Flint Rhem	1924-28.30-3	36 (12)	105-97			

89

Pro Signees

Year		Round
1958	Bud Spiers, SS	FA
1959	Larry Bagwell, 3B	FA
	Doug Hoffman, OF	FA
	Harold Stowe, P	FA
1960	Ty Cline, OF	FA
1962	Dave Olson, P	FA
1963	Gene Harbeson, P	FA
	Johnny Jones, OF Elmo Lam, SS	FA FA
1965	Tommy Chapman,	
1305	Jack McCall, SS	*12
	Rusty Adkins, OF	*14
1966	Charles Watson, P	*#6
	Rusty Adkins, SS	*\$7
	Charles Watson, P	*\$7
	Jack McCall, SS	15
	George Sutton, OF	*39
1967	Rusty Adkins, 2B	*#\$7
	Charles Watson, P	#\$7
	Garry Helms, SS	12
	Eddie Barbary, P	FA
	Mike McCall, 3B	FA
1968	John Curtis, P	\$1
	Nelson Gibson, P	24
1070	Bill James, P	FA ¢1
1970 1971	Don Russell, 3B Johnny Severs, OF	\$1 \$4
1971	Craig White, OF	φ4 *6
1072	Rusty Gerhardt, P	
1973	Ken Bagwell, 2B	#3
	Craig White, OF	12
	Lindsay Graham, P	
1974	Steve Cline, P	6
	Richard Haynes, P	8
	Lyn Hamilton, C	10
1975	Denny Walling, OF	
1976	Kurt Seibert, SS	3
	Chuck Porter, P	7
	Bob Mahony, P	FA
1977	Dave Caldwell, OF	4
	Ron Musselman, F	5 6
	Bill Foley, C Bill Wingo, 2B	FA
1978	Pete Peltz, 3B	9
	Robert Bonnette, St	
1979	Mike Sullivan, P	1
	Tim Teufel, 2B	*\$3
	Brian Snyder, P	7
	Bill Schroeder, C	8
	Tony Masone, OF	10
	Len Bradley, P	*10
	David Buffamoyer,	
	Todd Freeman, 3B	FA
4000	Pete Khoury, OF	FA
1980	Robbie Allen, SS	\$1
	Mike Brown, P Tim Teufel, 2B	2 2
	Robbie Allen, SS	∠ *#4
	Len Bradley, P	5
	Neil Simons, OF	14
	Billy Weems, OF	20
	Bobby Kenyon, P	25

Team Kansas City Athletics Washington Senators Washington Senators New York Yankees **Cleveland Indians** New York Yankees San Francisco Giants Milwaukee Braves Philadelphia Phillies Philadelphia Phillies Baltimore Orioles Houston Astros Kansas City Athletics **Detroit Tigers Cleveland Indians** California Angels New York Mets Kansas City Athletics Washington Senators Pittsburgh Pirates **Pittsburgh Pirates** Philadelphia Phillies Boston Red Sox Seattle Pilots **Cleveland Indians** Houston Astros New York Mets California Angels San Diego Padres Chicago White Sox New York Yankees Texas Rangers San Francisco Giants Houston Astros San Diego Padres **Oakland Athletics** Chicago Cubs California Angels **Baltimore Orioles Baltimore Orioles** Seattle Mariners Milwaukee Brewers Atlanta Braves Cleveland Indians **Cleveland Indians** Cincinnati Reds Chicago White Sox Seattle Mariners Milwaukee Brewers Cincinnati Reds Cleveland Indians New York Yankees Milwaukee Brewers New York Yankees Los Angeles Dodgers **Boston Red Sox Minnesota Twins** Los Angeles Dodgers Chicago White Sox Houston Astros Houston Astros Los Angeles Dodgers

A DECEMBER OF A DECEMBER OF

1981

19

19

19

19

19

19

19

19

19

19

19

19

19

19

19

Danny Sheaffer, C

Greg Guin, 1B

Glenn Gallagher, OF

#1

3

12

First-Round Draft Picks

Year	Player	Pos.	Team
1968	John Curtis	LHP	Red Sox
1975	Denny Walling	OF	Athletics
1979	Mike Sullivan	Р	Reds
1987	Bill Spiers	SS	Brewers
1995	David Miller	1B	Indians
1996	* Kris Benson	RHP	Pirates
1996	Billy Koch	RHP	Jays
1997	Matthew LeCroy	С	Twins
1999	Mike Paradis	RHP	Orioles
2002	Khalil Greene	SS	Padres
* - first	overall pick		


	Greg Guin, 1B	12	Saint Louis Cardinals
82	Jimmy Key, P	3	Toronto Blue Jays
	Ricky Hester, OF	*\$4	Cleveland Indians
	Mark Davidson, OF	11	Minnesota Twins
	Jeff Gilbert, P	*32	San Francisco Giants
	Coe Brier, C	FA	Minnesota Twins
83	Jeff Gilbert, P	10	Milwaukee Brewers
	Ricky Hester, SS	25	Texas Rangers
	Scott Parrish, P	*26	Los Angeles Dodgers
84	Brooks Shumake, 3B	5	Cincinnati Reds
	Scott Powers, SS	17	Atlanta Braves
	Scott Parrish, P	21	Oakland Athletics
		22	
	Tim Rice, P		Chicago Cubs
85	John Pawlowski, P	6	Chicago White Sox
	Jim McCollom, C	9	California Angels
	George Stone, P	18	Chicago White Sox
	Tommy Smith, 1B	23	San Francisco Giants
87	Bill Spiers, SS	1	Milwaukee Brewers
01			
	Bert Heffernan, C	*9	Texas Rangers
	Chuck Baldwin, 2B	11	Cleveland Indians
	Steve Baucom, 2B	25	Toronto Blue Jays
	Ray Williams, OF	FA	Seattle Mariners
88	Bert Heffernan, C	9	Milwaukee Brewers
	Jerry Brooks, 3B	12	Los Angeles Dodgers
	•		
	Mike Pomeranz, P	13	Minnesota Twins
	Brian Barnes, P	*25	Baltimore Orioles
	Randy Mazey, OF	28	Cleveland Indians
	Burke Fairey, OF	FA	Chicago Cubs
	Phil Lowery, P	FA	Atlanta Braves
00		2	
89	Mike Milchin, P		Saint Louis Cardinals
	Brian Barnes, P	4	Montreal Expos
	Mike Couture, C	*12	California Angels
	Alan Botkin, P	23	Saint Louis Cardinals
	Henry Threadgill, 2B	34	California Angels
	Rusty Charpia, SS	38	Milwaukee Brewers
00			
90	Tim Parker, P	3	Chicago Cubs
	Brian Kowitz, OF	9	Atlanta Braves
	Ron Frazier, P	12	New York Yankees
	Brian Faw, P	17	New York Yankees
	David Tripp, P	*25	Oakland Athletics
	David Tripp, P Mike Couture, C	*25 28	Oakland Athletics Milwaukee Brewers
	David Tripp, P Mike Couture, C Tim Rigsby, SS	*25 28 FA	Oakland Athletics Milwaukee Brewers Cleveland Indians
91	David Tripp, P Mike Couture, C Tim Rigsby, SS Joe DeBerry, 1B	*25 28 FA 3	Oakland Athletics Milwaukee Brewers Cleveland Indians Cincinnati Reds
91	David Tripp, P Mike Couture, C Tim Rigsby, SS Joe DeBerry, 1B Jim Crowley, 2B	*25 28 FA	Oakland Athletics Milwaukee Brewers Cleveland Indians
91	David Tripp, P Mike Couture, C Tim Rigsby, SS Joe DeBerry, 1B	*25 28 FA 3	Oakland Athletics Milwaukee Brewers Cleveland Indians Cincinnati Reds
991	David Tripp, P Mike Couture, C Tim Rigsby, SS Joe DeBerry, 1B Jim Crowley, 2B Todd Stefan, SS	*25 28 FA 3 11	Oakland Athletics Milwaukee Brewers Cleveland Indians Cincinnati Reds Boston Red Sox Chicago Cubs
	David Tripp, P Mike Couture, C Tim Rigsby, SS Joe DeBerry, 1B Jim Crowley, 2B Todd Stefan, SS Scott Miller, P	*25 28 FA 3 11 FA 3	Oakland Athletics Milwaukee Brewers Cleveland Indians Cincinnati Reds Boston Red Sox Chicago Cubs Oakland Athletics
	David Tripp, P Mike Couture, C Tim Rigsby, SS Joe DeBerry, 1B Jim Crowley, 2B Todd Stefan, SS Scott Miller, P Jason Angel, P	*25 28 FA 3 11 FA 3 5	Oakland Athletics Milwaukee Brewers Cleveland Indians Cincinnati Reds Boston Red Sox Chicago Cubs Oakland Athletics Cincinnati Reds
	David Tripp, P Mike Couture, C Tim Rigsby, SS Joe DeBerry, 1B Jim Crowley, 2B Todd Stefan, SS Scott Miller, P Jason Angel, P Paxton Briley, P	*25 28 FA 3 11 FA 3 5 5	Oakland Athletics Milwaukee Brewers Cleveland Indians Cincinnati Reds Boston Red Sox Chicago Cubs Oakland Athletics Cincinnati Reds California Angels
	David Tripp, P Mike Couture, C Tim Rigsby, SS Joe DeBerry, 1B Jim Crowley, 2B Todd Stefan, SS Scott Miller, P Jason Angel, P Paxton Briley, P Ted Corbin, SS	*25 28 FA 3 11 FA 3 5 5 21	Oakland Athletics Milwaukee Brewers Cleveland Indians Cincinnati Reds Boston Red Sox Chicago Cubs Oakland Athletics Cincinnati Reds California Angels Minnesota Twins
	David Tripp, P Mike Couture, C Tim Rigsby, SS Joe DeBerry, 1B Jim Crowley, 2B Todd Stefan, SS Scott Miller, P Jason Angel, P Paxton Briley, P	*25 28 FA 3 11 FA 3 5 5	Oakland Athletics Milwaukee Brewers Cleveland Indians Cincinnati Reds Boston Red Sox Chicago Cubs Oakland Athletics Cincinnati Reds California Angels
	David Tripp, P Mike Couture, C Tim Rigsby, SS Joe DeBerry, 1B Jim Crowley, 2B Todd Stefan, SS Scott Miller, P Jason Angel, P Paxton Briley, P Ted Corbin, SS	*25 28 FA 3 11 FA 3 5 5 21	Oakland Athletics Milwaukee Brewers Cleveland Indians Cincinnati Reds Boston Red Sox Chicago Cubs Oakland Athletics Cincinnati Reds California Angels Minnesota Twins
	David Tripp, P Mike Couture, C Tim Rigsby, SS Joe DeBerry, 1B Jim Crowley, 2B Todd Stefan, SS Scott Miller, P Jason Angel, P Paxton Briley, P Ted Corbin, SS Kevin Northrup, OF Aaron Jersild, P	*25 28 FA 3 11 FA 3 5 21 31	Oakland Athletics Milwaukee Brewers Cleveland Indians Cincinnati Reds Boston Red Sox Chicago Cubs Oakland Athletics Cincinnati Reds California Angels Minnesota Twins Montreal Expos Toronto Blue Jays
92	David Tripp, P Mike Couture, C Tim Rigsby, SS Joe DeBerry, 1B Jim Crowley, 2B Todd Stefan, SS Scott Miller, P Jason Angel, P Paxton Briley, P Ted Corbin, SS Kevin Northrup, OF Aaron Jersild, P Mike Lockhart, C	*25 28 FA 3 11 FA 3 5 5 21 31 43	Oakland Athletics Milwaukee Brewers Cleveland Indians Cincinnati Reds Boston Red Sox Chicago Cubs Oakland Athletics Cincinnati Reds California Angels Minnesota Twins Montreal Expos Toronto Blue Jays Cleveland Indians
	David Tripp, P Mike Couture, C Tim Rigsby, SS Joe DeBerry, 1B Jim Crowley, 2B Todd Stefan, SS Scott Miller, P Jason Angel, P Paxton Briley, P Ted Corbin, SS Kevin Northrup, OF Aaron Jersild, P Mike Lockhart, C Keith Williams, OF	*25 28 FA 3 11 FA 3 5 21 31 43 FA 7	Oakland Athletics Milwaukee Brewers Cleveland Indians Cincinnati Reds Boston Red Sox Chicago Cubs Oakland Athletics Cincinnati Reds California Angels Minnesota Twins Montreal Expos Toronto Blue Jays Cleveland Indians San Francisco Giants
92	David Tripp, P Mike Couture, C Tim Rigsby, SS Joe DeBerry, 1B Jim Crowley, 2B Todd Stefan, SS Scott Miller, P Jason Angel, P Paxton Briley, P Ted Corbin, SS Kevin Northrup, OF Aaron Jersild, P Mike Lockhart, C Keith Williams, OF Billy McMillon, OF	*25 28 FA 3 11 FA 3 5 5 21 31 43 FA 7 8	Oakland Athletics Milwaukee Brewers Cleveland Indians Cincinnati Reds Boston Red Sox Chicago Cubs Oakland Athletics Cincinnati Reds California Angels Minnesota Twins Montreal Expos Toronto Blue Jays Cleveland Indians San Francisco Giants Florida Marlins
92	David Tripp, P Mike Couture, C Tim Rigsby, SS Joe DeBerry, 1B Jim Crowley, 2B Todd Stefan, SS Scott Miller, P Jason Angel, P Paxton Briley, P Ted Corbin, SS Kevin Northrup, OF Aaron Jersild, P Mike Lockhart, C Keith Williams, OF Billy McMillon, OF Chris Carter, C	*25 28 FA 3 11 FA 3 5 5 21 31 43 FA 7 8 30	Oakland Athletics Milwaukee Brewers Cleveland Indians Cincinnati Reds Boston Red Sox Chicago Cubs Oakland Athletics Cincinnati Reds California Angels Minnesota Twins Montreal Expos Toronto Blue Jays Cleveland Indians San Francisco Giants Florida Marlins Milwaukee Brewers
992	David Tripp, P Mike Couture, C Tim Rigsby, SS Joe DeBerry, 1B Jim Crowley, 2B Todd Stefan, SS Scott Miller, P Jason Angel, P Paxton Briley, P Ted Corbin, SS Kevin Northrup, OF Aaron Jersild, P Mike Lockhart, C Keith Williams, OF Billy McMillon, OF Chris Carter, C Chad Phillips, P	*25 28 FA 3 11 FA 3 5 5 21 31 43 FA 7 8	Oakland Athletics Milwaukee Brewers Cleveland Indians Cincinnati Reds Boston Red Sox Chicago Cubs Oakland Athletics Cincinnati Reds California Angels Minnesota Twins Montreal Expos Toronto Blue Jays Cleveland Indians San Francisco Giants Florida Marlins Milwaukee Brewers Florida Marlins
92	David Tripp, P Mike Couture, C Tim Rigsby, SS Joe DeBerry, 1B Jim Crowley, 2B Todd Stefan, SS Scott Miller, P Jason Angel, P Paxton Briley, P Ted Corbin, SS Kevin Northrup, OF Aaron Jersild, P Mike Lockhart, C Keith Williams, OF Billy McMillon, OF Chris Carter, C	*25 28 FA 3 11 FA 3 5 5 21 31 43 FA 7 8 30	Oakland Athletics Milwaukee Brewers Cleveland Indians Cincinnati Reds Boston Red Sox Chicago Cubs Oakland Athletics Cincinnati Reds California Angels Minnesota Twins Montreal Expos Toronto Blue Jays Cleveland Indians San Francisco Giants Florida Marlins Milwaukee Brewers
992	David Tripp, P Mike Couture, C Tim Rigsby, SS Joe DeBerry, 1B Jim Crowley, 2B Todd Stefan, SS Scott Miller, P Jason Angel, P Paxton Briley, P Ted Corbin, SS Kevin Northrup, OF Aaron Jersild, P Mike Lockhart, C Keith Williams, OF Billy McMillon, OF Chris Carter, C Chad Phillips, P Andy Taulbee, P	*25 28 FA 3 11 FA 3 5 5 21 31 43 FA 7 8 30 *41	Oakland Athletics Milwaukee Brewers Cleveland Indians Cincinnati Reds Boston Red Sox Chicago Cubs Oakland Athletics Cincinnati Reds California Angels Minnesota Twins Montreal Expos Toronto Blue Jays Cleveland Indians San Francisco Giants Florida Marlins Milwaukee Brewers Florida Marlins
992	David Tripp, P Mike Couture, C Tim Rigsby, SS Joe DeBerry, 1B Jim Crowley, 2B Todd Stefan, SS Scott Miller, P Jason Angel, P Paxton Briley, P Ted Corbin, SS Kevin Northrup, OF Aaron Jersild, P Mike Lockhart, C Keith Williams, OF Billy McMillon, OF Chris Carter, C Chad Phillips, P Andy Taulbee, P Mike Hampton, 3B	*25 28 FA 3 11 FA 3 5 5 21 31 43 FA 7 8 30 *41 2 4	Oakland Athletics Milwaukee Brewers Cleveland Indians Cincinnati Reds Boston Red Sox Chicago Cubs Oakland Athletics Cincinnati Reds California Angels Minnesota Twins Montreal Expos Toronto Blue Jays Cleveland Indians San Francisco Giants Florida Marlins Milwaukee Brewers Florida Marlins San Francisco Giants Cincinnati Reds
992	David Tripp, P Mike Couture, C Tim Rigsby, SS Joe DeBerry, 1B Jim Crowley, 2B Todd Stefan, SS Scott Miller, P Jason Angel, P Paxton Briley, P Ted Corbin, SS Kevin Northrup, OF Aaron Jersild, P Mike Lockhart, C Keith Williams, OF Billy McMillon, OF Chris Carter, C Chad Phillips, P Andy Taulbee, P Mike Hampton, 3B Scott Winchester, P	*25 28 FA 3 1 FA 3 5 5 21 31 43 FA 7 8 30 *41 2 4 *16	Oakland Athletics Milwaukee Brewers Cleveland Indians Cincinnati Reds Boston Red Sox Chicago Cubs Oakland Athletics Cincinnati Reds California Angels Minnesota Twins Montreal Expos Toronto Blue Jays Cleveland Indians San Francisco Giants Florida Marlins Milwaukee Brewers Florida Marlins San Francisco Giants Cincinnati Reds Detroit Tigers
992 993 994	David Tripp, P Mike Couture, C Tim Rigsby, SS Joe DeBerry, 1B Jim Crowley, 2B Todd Stefan, SS Scott Miller, P Jason Angel, P Paxton Briley, P Ted Corbin, SS Kevin Northrup, OF Aaron Jersild, P Mike Lockhart, C Keith Williams, OF Billy McMillon, OF Chris Carter, C Chad Phillips, P Andy Taulbee, P Mike Hampton, 3B Scott Winchester, P Mike Holtz, P	*25 28 FA 3 1 FA 3 5 5 21 31 43 FA 7 8 30 *41 2 4 *16 17	Oakland Athletics Milwaukee Brewers Cleveland Indians Cincinnati Reds Boston Red Sox Chicago Cubs Oakland Athletics Cincinnati Reds California Angels Minnesota Twins Montreal Expos Toronto Blue Jays Cleveland Indians San Francisco Giants Florida Marlins Milwaukee Brewers Florida Marlins San Francisco Giants Cincinnati Reds Detroit Tigers California Angels
992	David Tripp, P Mike Couture, C Tim Rigsby, SS Joe DeBerry, 1B Jim Crowley, 2B Todd Stefan, SS Scott Miller, P Jason Angel, P Paxton Briley, P Ted Corbin, SS Kevin Northrup, OF Aaron Jersild, P Mike Lockhart, C Keith Williams, OF Billy McMillon, OF Chris Carter, C Chad Phillips, P Andy Taulbee, P Mike Hampton, 3B Scott Winchester, P Mike Holtz, P David Miller, 1B	*25 28 FA 3 11 FA 3 5 5 21 31 43 FA 7 8 30 *41 2 4 *16 17 1	Oakland Athletics Milwaukee Brewers Cleveland Indians Cincinnati Reds Boston Red Sox Chicago Cubs Oakland Athletics Cincinnati Reds California Angels Minnesota Twins Montreal Expos Toronto Blue Jays Cleveland Indians San Francisco Giants Florida Marlins Milwaukee Brewers Florida Marlins San Francisco Giants Cancinnati Reds Detroit Tigers California Angels Cleveland Indians
992 993 994	David Tripp, P Mike Couture, C Tim Rigsby, SS Joe DeBerry, 1B Jim Crowley, 2B Todd Stefan, SS Scott Miller, P Jason Angel, P Paxton Briley, P Ted Corbin, SS Kevin Northrup, OF Aaron Jersild, P Mike Lockhart, C Keith Williams, OF Billy McMillon, OF Chris Carter, C Chad Phillips, P Andy Taulbee, P Mike Hampton, 3B Scott Winchester, P Mike Holtz, P	*25 28 FA 3 1 FA 3 5 5 21 31 43 FA 7 8 30 *41 2 4 *16 17	Oakland Athletics Milwaukee Brewers Cleveland Indians Cincinnati Reds Boston Red Sox Chicago Cubs Oakland Athletics Cincinnati Reds California Angels Minnesota Twins Montreal Expos Toronto Blue Jays Cleveland Indians San Francisco Giants Florida Marlins Milwaukee Brewers Florida Marlins San Francisco Giants Cincinnati Reds Detroit Tigers California Angels
992 993 994	David Tripp, P Mike Couture, C Tim Rigsby, SS Joe DeBerry, 1B Jim Crowley, 2B Todd Stefan, SS Scott Miller, P Jason Angel, P Paxton Briley, P Ted Corbin, SS Kevin Northrup, OF Aaron Jersild, P Mike Lockhart, C Keith Williams, OF Billy McMillon, OF Chris Carter, C Chad Phillips, P Andy Taulbee, P Mike Hampton, 3B Scott Winchester, P Mike Holtz, P David Miller, 1B	*25 28 FA 3 11 FA 3 5 5 21 31 43 FA 7 8 30 *41 2 4 *16 17 1	Oakland Athletics Milwaukee Brewers Cleveland Indians Cincinnati Reds Boston Red Sox Chicago Cubs Oakland Athletics Cincinnati Reds California Angels Minnesota Twins Montreal Expos Toronto Blue Jays Cleveland Indians San Francisco Giants Florida Marlins Milwaukee Brewers Florida Marlins San Francisco Giants Cancinnati Reds Detroit Tigers California Angels Cleveland Indians
992 993 994	David Tripp, P Mike Couture, C Tim Rigsby, SS Joe DeBerry, 1B Jim Crowley, 2B Todd Stefan, SS Scott Miller, P Jason Angel, P Paxton Briley, P Ted Corbin, SS Kevin Northrup, OF Aaron Jersild, P Mike Lockhart, C Keith Williams, OF Billy McMillon, OF Chris Carter, C Chad Phillips, P Andy Taulbee, P Mike Hampton, 3B Scott Winchester, P Mike Holtz, P David Miller, 1B Shane Monahan, OF Seth Brizek, SS	*25 28 FA 3 11 FA 3 5 5 21 31 43 FA 5 5 21 31 43 FA 7 8 0 *41 2 4 *16 17 2 8	Oakland Athletics Milwaukee Brewers Cleveland Indians Cincinnati Reds Boston Red Sox Chicago Cubs Oakland Athletics Cincinnati Reds California Angels Minnesota Twins Montreal Expos Toronto Blue Jays Cleveland Indians San Francisco Giants Florida Marlins San Francisco Giants Cincinnati Reds Detroit Tigers Cleveland Indians Seattle Mariners
992 993 994	David Tripp, P Mike Couture, C Tim Rigsby, SS Joe DeBerry, 1B Jim Crowley, 2B Todd Stefan, SS Scott Miller, P Jason Angel, P Paxton Briley, P Ted Corbin, SS Kevin Northrup, OF Aaron Jersild, P Mike Lockhart, C Keith Williams, OF Billy McMillon, OF Chris Carter, C Chad Phillips, P Andy Taulbee, P Mike Hampton, 3B Scott Winchester, P Mike Holtz, P David Miller, 1B Shane Monahan, OF Seth Brizek, SS Mark Watson, P	*25 28 FA 3 11 FA 3 5 5 21 31 43 FA 7 8 30 *41 2 4 *16 17 1 2 8 8	Oakland Athletics Milwaukee Brewers Cleveland Indians Cincinnati Reds Boston Red Sox Chicago Cubs Oakland Athletics California Angels Minnesota Twins Montreal Expos Toronto Blue Jays Cleveland Indians San Francisco Giants Florida Marlins San Francisco Giants Florida Marlins San Francisco Giants Clincinnati Reds Detroit Tigers California Angels Cleveland Indians Seattle Mariners Seattle Mariners Florida Marlins
992 993 994	David Tripp, P Mike Couture, C Tim Rigsby, SS Joe DeBerry, 1B Jim Crowley, 2B Todd Stefan, SS Scott Miller, P Jason Angel, P Paxton Briley, P Ted Corbin, SS Kevin Northrup, OF Aaron Jersild, P Mike Lockhart, C Keith Williams, OF Billy McMillon, OF Chris Carter, C Chad Phillips, P Andy Taulbee, P Mike Hampton, 3B Scott Winchester, P Mike Holtz, P David Miller, 1B Shane Monahan, OF Seth Brizek, SS Mark Watson, P Jason Dawsey, P	*25 28 FA 3 11 FA 3 5 5 21 31 FA 3 5 5 21 31 FA 7 8 30 *41 2 4 8 8 10 7 10 8 8 10 7 10 7 8 10 7 10 7 1	Oakland Athletics Milwaukee Brewers Cleveland Indians Cincinnati Reds Boston Red Sox Chicago Cubs Oakland Athletics California Angels Minnesota Twins Montreal Expos Toronto Blue Jays Cleveland Indians San Francisco Giants Florida Marlins Milwaukee Brewers Cleveland Indians San Francisco Giants Cincinnati Reds Detroit Tigers California Angels Cleveland Indians Seattle Mariners Florida Marlins
992 993 994	David Tripp, P Mike Couture, C Tim Rigsby, SS Joe DeBerry, 1B Jim Crowley, 2B Todd Stefan, SS Scott Miller, P Jason Angel, P Paxton Briley, P Ted Corbin, SS Kevin Northrup, OF Aaron Jersild, P Mike Lockhart, C Keith Williams, OF Billy McMillon, OF Chris Carter, C Chad Phillips, P Andy Taulbee, P Mike Hampton, 3B Scott Winchester, P Mike Holtz, P David Miller, 1B Shane Monahan, OF Seth Brizek, SS Mark Watson, P Jason Dawsey, P Jeff Sauve, P	*25 28 FA 3 11 FA 3 5 5 21 31 FA 3 5 5 21 31 FA 7 8 30 *41 2 4 8 8 10 T1 2 8 8 10 7 11 7 8 7 8 30 7 8 30 7 8 7 8 7 8 7 8 7 8 7 8 7 8 7 8 7 8 7	Oakland Athletics Milwaukee Brewers Cleveland Indians Cincinnati Reds Boston Red Sox Chicago Cubs Oakland Athletics California Angels Minnesota Twins Montreal Expos Toronto Blue Jays Cleveland Indians San Francisco Giants Florida Marlins Milwaukee Brewers Florida Marlins San Francisco Giants Cincinnati Reds Detroit Tigers California Angels Cleveland Indians Seattle Mariners Seattle Mariners Florida Marlins Milwaukee Brewers Florida Marlins
992 993 994 995	David Tripp, P Mike Couture, C Tim Rigsby, SS Joe DeBerry, 1B Jim Crowley, 2B Todd Stefan, SS Scott Miller, P Jason Angel, P Paxton Briley, P Ted Corbin, SS Kevin Northrup, OF Aaron Jersild, P Mike Lockhart, C Keith Williams, OF Billy McMillon, OF Chris Carter, C Chad Phillips, P Andy Taulbee, P Mike Hampton, 3B Scott Winchester, P Mike Holtz, P David Miller, 1B Shane Monahan, OF Seth Brizek, SS Mark Watson, P Jason Dawsey, P Jeff Sauve, P	*25 28 FA 3 11 FA 3 5 21 31 43 FA 7 8 0 *41 2 4 6 7 1 2 8 0 11 7 1 2 8 0 11 7 8 0 8 0 11 7 8 0 11 7 8 0 11 7 8 0 11 7 8 11 7 8 0 11 7 8 11 8 11 7 8 11 8 11 7 8 11 8 11 7 8 11 11	Oakland Athletics Milwaukee Brewers Cleveland Indians Cincinnati Reds Boston Red Sox Chicago Cubs Oakland Athletics California Angels Minnesota Twins Montreal Expos Toronto Blue Jays Cleveland Indians San Francisco Giants Florida Marlins Milwaukee Brewers Florida Marlins San Francisco Giants Cincinnati Reds Detroit Tigers California Angels Cleveland Indians Seattle Mariners Seattle Mariners Florida Marlins Milwaukee Brewers Florida Marlins Milwaukee Brewers Florida Marlins Seattle Mariners Seattle Mariners Seattle Mariners Boston Red Sox
992 993 994	David Tripp, P Mike Couture, C Tim Rigsby, SS Joe DeBerry, 1B Jim Crowley, 2B Todd Stefan, SS Scott Miller, P Jason Angel, P Paxton Briley, P Ted Corbin, SS Kevin Northrup, OF Aaron Jersild, P Mike Lockhart, C Keith Williams, OF Billy McMillon, OF Chris Carter, C Chad Phillips, P Andy Taulbee, P Mike Hampton, 3B Scott Winchester, P Mike Holtz, P David Miller, 1B Shane Monahan, OF Seth Brizek, SS Mark Watson, P Jason Dawsey, P Jeff Sauve, P	*25 28 FA 3 11 FA 3 5 5 21 31 FA 3 5 5 21 31 FA 7 8 30 *41 2 4 8 8 10 T1 2 8 8 10 7 11 7 8 7 8 30 7 8 30 7 8 7 8 7 8 7 8 7 8 7 8 7 8 7 8 7 8 7	Oakland Athletics Milwaukee Brewers Cleveland Indians Cincinnati Reds Boston Red Sox Chicago Cubs Oakland Athletics California Angels Minnesota Twins Montreal Expos Toronto Blue Jays Cleveland Indians San Francisco Giants Florida Marlins Milwaukee Brewers Florida Marlins San Francisco Giants Cincinnati Reds Detroit Tigers California Angels Cleveland Indians Seattle Mariners Seattle Mariners Florida Marlins Milwaukee Brewers Florida Marlins
992 993 994 995	David Tripp, P Mike Couture, C Tim Rigsby, SS Joe DeBerry, 1B Jim Crowley, 2B Todd Stefan, SS Scott Miller, P Jason Angel, P Paxton Briley, P Ted Corbin, SS Kevin Northrup, OF Aaron Jersild, P Mike Lockhart, C Keith Williams, OF Billy McMillon, OF Chris Carter, C Chad Phillips, P Andy Taulbee, P Mike Hampton, 3B Scott Winchester, P Mike Holtz, P David Miller, 1B Shane Monahan, OF Seth Brizek, SS Mark Watson, P Jason Dawsey, P Jeff Sauve, P	*25 28 FA 3 11 FA 3 5 21 31 43 FA 7 8 0 *41 2 4 6 7 1 2 8 0 11 7 1 2 8 0 11 7 8 0 8 0 11 7 8 0 11 7 8 0 11 7 8 0 11 7 8 11 7 8 0 11 7 8 11 8 11 7 8 11 8 11 7 8 11 8 11 7 8 11 11	Oakland Athletics Milwaukee Brewers Cleveland Indians Cincinnati Reds Boston Red Sox Chicago Cubs Oakland Athletics California Angels Minnesota Twins Montreal Expos Toronto Blue Jays Cleveland Indians San Francisco Giants Florida Marlins Milwaukee Brewers Florida Marlins San Francisco Giants Cincinnati Reds Detroit Tigers California Angels Cleveland Indians Seattle Mariners Seattle Mariners Florida Marlins Milwaukee Brewers Florida Marlins Milwaukee Brewers Florida Marlins Seattle Mariners Seattle Mariners Seattle Mariners Boston Red Sox
992 993 994 995	David Tripp, P Mike Couture, C Tim Rigsby, SS Joe DeBerry, 1B Jim Crowley, 2B Todd Stefan, SS Scott Miller, P Jason Angel, P Paxton Briley, P Ted Corbin, SS Kevin Northrup, OF Aaron Jersild, P Mike Lockhart, C Keith Williams, OF Billy McMillon, OF Chris Carter, C Chad Phillips, P Andy Taulbee, P Mike Hampton, 3B Scott Winchester, P Mike Holtz, P David Miller, 1B Shane Monahan, OF Seth Brizek, SS Mark Watson, P Jason Dawsey, P Jeff Sauve, P Scott Winchester, P Kris Benson, P Billy Koch, P	*25 28 FA 3 11 FA 3 5 5 21 31 34 FA 7 8 30 *41 2 4 16 17 1 2 8 8 10 11 14 1	Oakland Athletics Milwaukee Brewers Cleveland Indians Cincinnati Reds Boston Red Sox Chicago Cubs Oakland Athletics California Angels Minnesota Twins Montreal Expos Toronto Blue Jays Cleveland Indians San Francisco Giants Florida Marlins Milwaukee Brewers Florida Marlins San Francisco Giants Cincinnati Reds Detroit Tigers California Angels Cleveland Indians Seattle Mariners Florida Marlins Seattle Mariners Florida Marlins Milwaukee Brewers Boston Red Sox Cleveland Indians Pittsburgh Pirates
992 993 994 995	David Tripp, P Mike Couture, C Tim Rigsby, SS Joe DeBerry, 1B Jim Crowley, 2B Todd Stefan, SS Scott Miller, P Jason Angel, P Paxton Briley, P Ted Corbin, SS Kevin Northrup, OF Aaron Jersild, P Mike Lockhart, C Keith Williams, OF Billy McMillon, OF Chris Carter, C Chad Phillips, P Andy Taulbee, P Mike Hampton, 3B Scott Winchester, P Mike Holtz, P David Miller, 1B Shane Monahan, OF Seth Brizek, SS Mark Watson, P Jason Dawsey, P Jeff Sauve, P Scott Winchester, P Kris Benson, P Billy Koch, P David Shepard, P	$\label{eq:Factor} \begin{array}{c} *25\\ 28\\ FA\\ 3\\ 11\\ FA\\ 3\\ 5\\ 5\\ 21\\ 1\\ 3\\ 4\\ FA\\ 7\\ 8\\ 30\\ 1\\ 2\\ 4\\ 4\\ 16\\ 7\\ 1\\ 2\\ 8\\ 8\\ 10\\ 11\\ 1\\ 1\\ 3\\ 3\\ 1\\ 1\\ 1\\ 3\\ 3\\ 3\\ 1\\ 1\\ 1\\ 1\\ 3\\ 3\\ 3\\ 1\\ 1\\ 1\\ 1\\ 3\\ 3\\ 3\\ 1\\ 1\\ 1\\ 1\\ 3\\ 3\\ 1\\ 1\\ 1\\ 1\\ 3\\ 3\\ 1\\ 1\\ 1\\ 1\\ 3\\ 3\\ 1\\ 1\\ 1\\ 1\\ 3\\ 3\\ 1\\ 1\\ 1\\ 1\\ 3\\ 3\\ 1\\ 1\\ 1\\ 1\\ 1\\ 3\\ 3\\ 1\\ 1\\ 1\\ 1\\ 1\\ 3\\ 3\\ 1\\ 1\\ 1\\ 1\\ 1\\ 3\\ 3\\ 1\\ 1\\ 1\\ 1\\ 1\\ 3\\ 3\\ 1\\ 1\\ 1\\ 1\\ 1\\ 1\\ 3\\ 3\\ 1\\ 1\\ 1\\ 1\\ 1\\ 1\\ 1\\ 1\\ 3\\ 3\\ 1\\ 1\\ 1\\ 1\\ 1\\ 1\\ 1\\ 1\\ 1\\ 1\\ 3\\ 3\\ 1\\ 1\\ 1\\ 1\\ 1\\ 1\\ 1\\ 1\\ 1\\ 1\\ 3\\ 3\\ 1\\ 1\\ 1\\ 1\\ 1\\ 1\\ 1\\ 1\\ 1\\ 1\\ 1\\ 1\\ 1\\$	Oakland Athletics Milwaukee Brewers Cleveland Indians Cincinnati Reds Boston Red Sox Chicago Cubs Oakland Athletics Cincinnati Reds California Angels Minnesota Twins Montreal Expos Toronto Blue Jays Cleveland Indians San Francisco Giants Florida Marlins San Francisco Giants Cleveland Indians San Francisco Giants Cleveland Indians Seattle Mariners Seattle Mariners Seattle Mariners Florida Marlins Milwaukee Brewers Boston Red Sox Cleveland Indians Milwaukee Brewers Boston Red Sox
992 993 994 995	David Tripp, P Mike Couture, C Tim Rigsby, SS Joe DeBerry, 1B Jim Crowley, 2B Todd Stefan, SS Scott Miller, P Jason Angel, P Paxton Briley, P Ted Corbin, SS Kevin Northrup, OF Aaron Jersild, P Mike Lockhart, C Keith Williams, OF Billy McMillon, OF Chris Carter, C Chad Phillips, P Andy Taulbee, P Mike Hampton, 3B Scott Winchester, P Mike Holtz, P David Miller, 1B Shane Monahan, OF Seth Brizek, SS Mark Watson, P Jason Dawsey, P Jeff Sauve, P Scott Winchester, P Kris Benson, P Billy Koch, P David Shepard, P Ken Vining, P	*25 28 A 3 11 A 3 5 5 21 3 13 4 F 7 8 30 4 2 4 4 6 7 1 2 8 8 10 11 1 1 1 3 4	Oakland Athletics Milwaukee Brewers Cleveland Indians Cincinnati Reds Boston Red Sox Chicago Cubs Oakland Athletics Cincinnati Reds California Angels Minnesota Twins Montreal Expos Toronto Blue Jays Cleveland Indians San Francisco Giants Florida Marlins Milwaukee Brewers Florida Marlins San Francisco Giants Cleveland Indians Seattle Mariners Florida Marlins Milwaukee Brewers Seattle Mariners Florida Marlins Milwaukee Brewers Boston Red Sox Cleveland Indians Pittsburgh Pirates Toronto Blue Jays Cincinnati Reds
992 993 994 995	David Tripp, P Mike Couture, C Tim Rigsby, SS Joe DeBerry, 1B Jim Crowley, 2B Todd Stefan, SS Scott Miller, P Jason Angel, P Paxton Briley, P Ted Corbin, SS Kevin Northrup, OF Aaron Jersild, P Mike Lockhart, C Keith Williams, OF Billy McMillon, OF Chris Carter, C Chad Phillips, P Andy Taulbee, P Mike Hampton, 3B Scott Winchester, P Mike Holtz, P David Miller, 1B Shane Monahan, OF Seth Brizek, SS Mark Watson, P Jason Dawsey, P Jeff Sauve, P Scott Winchester, P Kris Benson, P Billy Koch, P David Shepard, P Ken Vining, P Brian Matz, P	*25 28 A 3 11 A 3 5 5 21 31 34 A 7 8 30 *41 2 4 *16 17 1 2 8 8 10 11 14 1 1 3 4 9	Oakland Athletics Milwaukee Brewers Cleveland Indians Cincinnati Reds Boston Red Sox Chicago Cubs Oakland Athletics California Angels Minnesota Twins Montreal Expos Toronto Blue Jays Cleveland Indians San Francisco Giants Florida Marlins Milwaukee Brewers Florida Marlins San Francisco Giants Cincinnati Reds Detroit Tigers California Angels Cleveland Indians Seattle Mariners Seattle Mariners Seattle Mariners Seattle Mariners Seattle Mariners Soton Red Sox Cleveland Indians Pittsburgh Pirates Toronto Blue Jays Cincinnati Reds
992 993 994 995	David Tripp, P Mike Couture, C Tim Rigsby, SS Joe DeBerry, 1B Jim Crowley, 2B Todd Stefan, SS Scott Miller, P Jason Angel, P Paxton Briley, P Ted Corbin, SS Kevin Northrup, OF Aaron Jersild, P Mike Lockhart, C Keith Williams, OF Billy McMillon, OF Chris Carter, C Chad Phillips, P Andy Taulbee, P Mike Hampton, 3B Scott Winchester, P Mike Holtz, P David Miller, 1B Shane Monahan, OF Seth Brizek, SS Mark Watson, P Jason Dawsey, P Jeff Sauve, P Scott Winchester, P Kris Benson, P Billy Koch, P David Shepard, P Ken Vining, P Brian Matz, P Paul Galloway, 3B	*25 28 A 3 11 A 3 5 5 21 31 3 4 A 7 8 30 *4 2 4 4 16 7 1 2 8 8 10 11 14 1 1 3 4 9 14	Oakland Athletics Milwaukee Brewers Cleveland Indians Cincinnati Reds Boston Red Sox Chicago Cubs Oakland Athletics Cincinnati Reds California Angels Minnesota Twins Montreal Expos Toronto Blue Jays Cleveland Indians San Francisco Giants Florida Marlins Milwaukee Brewers Florida Marlins San Francisco Giants Cincinnati Reds Detroit Tigers California Angels Cleveland Indians Seattle Mariners Seattle Mariners Seattle Mariners Boston Red Sox Cleveland Indians Pittsburgh Pirates Toronto Blue Jays Cincinnati Reds San Francisco Giants Milwaukee Brewers Boston Red Sox
992 993 994 995	David Tripp, P Mike Couture, C Tim Rigsby, SS Joe DeBerry, 1B Jim Crowley, 2B Todd Stefan, SS Scott Miller, P Jason Angel, P Paxton Briley, P Ted Corbin, SS Kevin Northrup, OF Aaron Jersild, P Mike Lockhart, C Keith Williams, OF Billy McMillon, OF Chris Carter, C Chad Phillips, P Andy Taulbee, P Mike Hampton, 3B Scott Winchester, P Mike Holtz, P David Miller, 1B Shane Monahan, OF Seth Brizek, SS Mark Watson, P Jason Dawsey, P Jeff Sauve, P Scott Winchester, P Kris Benson, P Billy Koch, P David Shepard, P Ken Vining, P Brian Matz, P Paul Galloway, 3B Doug Livingston, 2B	$\label{eq:25} \begin{array}{c} *25\\ 28\\ 3\\ 1\\ 1\\ 6\\ 3\\ 5\\ 5\\ 1\\ 1\\ 3\\ 4\\ 5\\ 5\\ 1\\ 1\\ 1\\ 1\\ 1\\ 1\\ 1\\ 1\\ 3\\ 4\\ 9\\ 1\\ 1\\ 1\\ 1\\ 1\\ 1\\ 1\\ 1\\ 1\\ 1\\ 1\\ 1\\ 1\\$	Oakland Athletics Milwaukee Brewers Cleveland Indians Cincinnati Reds Boston Red Sox Chicago Cubs Oakland Athletics Cincinnati Reds California Angels Minnesota Twins Montreal Expos Toronto Blue Jays Cleveland Indians San Francisco Giants Florida Marlins San Francisco Giants Cleveland Indians San Francisco Giants Cleveland Indians Seattle Mariners Seattle Mariners Florida Marlins Milwaukee Brewers Seattle Mariners Florida Marlins Milwaukee Brewers Soton Red Sox Cleveland Indians Pittsburgh Pirates Toronto Blue Jays Cincinnati Reds San Francisco Giants Clorado Rockies
992 993 994 995	David Tripp, P Mike Couture, C Tim Rigsby, SS Joe DeBerry, 1B Jim Crowley, 2B Todd Stefan, SS Scott Miller, P Jason Angel, P Paxton Briley, P Ted Corbin, SS Kevin Northrup, OF Aaron Jersild, P Mike Lockhart, C Keith Williams, OF Billy McMillon, OF Chris Carter, C Chad Phillips, P Andy Taulbee, P Mike Hampton, 3B Scott Winchester, P Mike Holtz, P David Miller, 1B Shane Monahan, OF Seth Brizek, SS Mark Watson, P Jason Dawsey, P Jeff Sauve, P Scott Winchester, P Kris Benson, P Billy Koch, P David Shepard, P Ken Vining, P Brian Matz, P Paul Galloway, 3B	*25 28 A 3 11 A 3 5 5 21 31 3 4 A 7 8 30 *4 2 4 4 16 7 1 2 8 8 10 11 14 1 1 3 4 9 14	Oakland Athletics Milwaukee Brewers Cleveland Indians Cincinnati Reds Boston Red Sox Chicago Cubs Oakland Athletics Cincinnati Reds California Angels Minnesota Twins Montreal Expos Toronto Blue Jays Cleveland Indians San Francisco Giants Florida Marlins Milwaukee Brewers Florida Marlins San Francisco Giants Cincinnati Reds Detroit Tigers California Angels Cleveland Indians Seattle Mariners Seattle Mariners Seattle Mariners Boston Red Sox Cleveland Indians Pittsburgh Pirates Toronto Blue Jays Cincinnati Reds San Francisco Giants Milwaukee Brewers Boston Red Sox
992 993 994 995	David Tripp, P Mike Couture, C Tim Rigsby, SS Joe DeBerry, 1B Jim Crowley, 2B Todd Stefan, SS Scott Miller, P Jason Angel, P Paxton Briley, P Ted Corbin, SS Kevin Northrup, OF Aaron Jersild, P Mike Lockhart, C Keith Williams, OF Billy McMillon, OF Chris Carter, C Chad Phillips, P Andy Taulbee, P Mike Hampton, 3B Scott Winchester, P Mike Holtz, P David Miller, 1B Shane Monahan, OF Seth Brizek, SS Mark Watson, P Jason Dawsey, P Jeff Sauve, P Scott Winchester, P Kris Benson, P Billy Koch, P David Shepard, P Ken Vining, P Brian Matz, P Paul Galloway, 3B Doug Livingston, 2B Gary Burnham, OF	$\label{eq:25} \begin{array}{c} *25\\ 28\\ 3\\ 1\\ 1\\ 6\\ 3\\ 5\\ 5\\ 1\\ 1\\ 3\\ 4\\ 5\\ 5\\ 1\\ 1\\ 1\\ 1\\ 1\\ 1\\ 1\\ 1\\ 3\\ 4\\ 9\\ 1\\ 1\\ 1\\ 1\\ 1\\ 1\\ 1\\ 1\\ 1\\ 1\\ 1\\ 1\\ 1\\$	Oakland Athletics Milwaukee Brewers Cleveland Indians Cincinnati Reds Boston Red Sox Chicago Cubs Oakland Athletics California Angels Minnesota Twins California Angels Montreal Expos Toronto Blue Jays Cleveland Indians San Francisco Giants Florida Marlins San Francisco Giants California Angels Cleveland Indians Seattle Marlins Seattle Marliners Florida Marlins Seattle Mariners Florida Marlins Seattle Mariners Florida Marlins Milwaukee Brewers Boston Red Sox Cleveland Indians Pittsburgh Pirates Toronto Blue Jays Cincinnati Reds San Francisco Giants Montreal Expos San Francisco Giants Cloveland Athletics
992 993 994 995	David Tripp, P Mike Couture, C Tim Rigsby, SS Joe DeBerry, 1B Jim Crowley, 2B Todd Stefan, SS Scott Miller, P Jason Angel, P Paxton Briley, P Ted Corbin, SS Kevin Northrup, OF Aaron Jersild, P Mike Lockhart, C Keith Williams, OF Billy McMillon, OF Chris Carter, C Chad Phillips, P Andy Taulbee, P Mike Hampton, 3B Scott Winchester, P Mike Holtz, P David Miller, 1B Shane Monahan, OF Seth Brizek, SS Mark Watson, P Jason Dawsey, P Jeff Sauve, P Scott Winchester, P Kris Benson, P Billy Koch, P David Shepard, P Ken Vining, P Brian Matz, P Paul Galloway, 3B Doug Livingston, 2B	$\label{eq:F25} \begin{array}{c} *25\\ 28\\ F \\ 3 \\ 1 \\ F \\ 3 \\ 5 \\ 5 \\ 21 \\ 1 \\ 3 \\ 4 \\ 5 \\ 5 \\ 21 \\ 1 \\ 3 \\ 4 \\ 7 \\ 8 \\ 3 \\ 1 \\ 1 \\ 1 \\ 2 \\ 8 \\ 8 \\ 10 \\ 11 \\ 1 \\ 1 \\ 3 \\ 4 \\ 9 \\ 14 \\ 1 \\ 7 \\ 8 \\ 10 \\ 1 \\ 1 \\ 1 \\ 3 \\ 4 \\ 9 \\ 14 \\ 1 \\ 7 \\ 8 \\ 10 \\ 1 \\ 1 \\ 1 \\ 1 \\ 1 \\ 3 \\ 1 \\ 1 \\ 1 \\ 1$	Oakland Athletics Milwaukee Brewers Cleveland Indians Cincinnati Reds Boston Red Sox Chicago Cubs Oakland Athletics Cincinnati Reds California Angels Minnesota Twins Montreal Expos Toronto Blue Jays Cleveland Indians San Francisco Giants Florida Marlins San Francisco Giants Cleveland Indians San Francisco Giants Cleveland Indians Seattle Mariners Seattle Mariners Florida Marlins Milwaukee Brewers Seattle Mariners Florida Marlins Milwaukee Brewers Soton Red Sox Cleveland Indians Pittsburgh Pirates Toronto Blue Jays Cincinnati Reds San Francisco Giants Clorado Rockies

Boston Red Sox Toronto Blue Javs Saint Louis Cardinals foronto Blue Jays Cleveland Indians Minnesota Twins n Francisco Giants Minnesota Twins lilwaukee Brewers **Texas Rangers** Angeles Dodgers Cincinnati Reds Atlanta Braves **Oakland Athletics** Chicago Cubs nicago White Sox California Angels Chicago White Sox n Francisco Giants Iwaukee Brewers Texas Rangers **Cleveland Indians** Toronto Blue Jays Seattle Mariners Iwaukee Brewers Angeles Dodgers Minnesota Twins Baltimore Orioles Cleveland Indians Chicago Cubs Atlanta Braves nt Louis Cardinals Montreal Expos California Angels int Louis Cardinals California Angels lilwaukee Brewers Chicago Cubs Atlanta Braves New York Yankees New York Yankees Oakland Athletics lilwaukee Brewers Cleveland Indians Cincinnati Reds Boston Red Sox Chicago Cubs Oakland Athletics Cincinnati Reds California Angels Minnesota Twins Montreal Expos Toronto Blue Jays Cleveland Indians Francisco Giants Florida Marlins lilwaukee Brewers Florida Marlins r Francisco Giants Cincinnati Reds **Detroit Tigers** California Angels Cleveland Indians Seattle Mariners Seattle Mariners Florida Marlins lilwaukee Brewers Boston Red Sox leveland Indians Pittsburgh Pirates oronto Blue Javs Cincinnati Reds Francisco Giants Montreal Expos n Francisco Giants Colorado Rockies **Oakland Athletics Minnesota Twins**



Seth Brizek

1998	Matt Padgett, OF	5	
1000	Matt White, P	15	
	Scott Clackum, P	FA	
1999	Mike Paradis, P	1	
1000	Chris Heck, P	5	
	Brian Adams, P	*11	
	Doug Roper, SS/P	26	
	Ryan Mottl, P	*27	
	Kurt Bultmann, 2B	34	
2000	Patrick Boyd, OF	*4	
2000	Ryan Mottl, P	6	
	Scott Berney, P	18	
	Mike Calitri, INF	FA	
	Justin Lombardi, P	FA	
	Henri Stanley, OF	FA	
	Justin Singleton, OF/INF		
2001	Josh Cram, P	4	Sa
2001	Patrick Boyd, OF	7	
	Khalil Greene, SS	*14	
	Steve Reba, P	*16	
	Nick Glaser, P	FA	
	Ryan Riley, 2B	FA	-
2002	Khalil Greene, SS	1	
	Michael Johnson, 1B	*2	
	Jeff Baker, 3B	4	
	B.J. LaMura, P	5	
	Matt Henrie, P	7	Ariz
	Jarrod Schmidt, OF	21	
	Steve Reba, P	24	
	Ryan Childs, P	33	
	Thomas Boozer, P	FA	I
استاب *	ite al boot alial a staira. A	-l	



Florida Marlins Cleveland Indians Florida Marlins **Baltimore Orioles** San Diego Padres San Diego Padres **Toronto Blue Jays** Texas Rangers Pittsburgh Pirates **Pittsburgh Pirates** Cincinnati Reds Colorado Rockies Cincinnati Reds Florida Marlins Houston Astros Toronto Blue Jays an Francisco Giants Texas Rangers Chicago Cubs Oakland A's Philadelphia Phillies Tampa Bay Devils San Diego Padres San Diego Padres Colorado Rockies Chicago White Sox zona Diamondbacks Cincinnati Reds Colorado Rockies **Baltimore Orioles** ndependent League

* - drafted but did not sign; \$ - drafted in secondary phase; # - drafted in January; ^ - supplemental pick between first and second rounds; Note: No draft prior to 1965; Major League players in **bold**.

World Series Participants

Year	Player	Pos.	Team (League)
1926	* Flint Rhem	RHP	Cardinals (NL)
1928	Flint Rhem	RHP	Cardinals (NL)
1930	Flint Rhem	RHP	Cardinals (NL)
1931	* Flint Rhem	RHP	Cardinals (NL)
1962	Billy O'Dell	LHP	Giants (NL)
1970	Ty Cline	OF	Reds (NL)
1986	* Tim Teufel	2B	Mets (NL)
1987	* Mark Davidson	OF	Twins (AL)
1992	* Jimmy Key	LHP	Blue Jays (AL)
1996	* Jimmy Key	LHP	Blue Jays (AL)
* - World	d Series champion		

All-Star	Game Se	lections
-----------------	---------	----------

Year	Player	Pos.	Team (League)
1958	Billy O'Dell	LHP	Giants (NL)
1959	Billy O'Dell	LHP	Giants (NL)
1985	Jimmy Key	LHP	Blue Jays (AL)
1991	Jimmy Key	LHP	Blue Jays (AL)
1993	Jimmy Key	LHP	Yankees (AL)
1994	Jimmy Key	LHP	Yankees (AL)

17 Consecutive 40-Win Seasons

Tigers in the Pros in 2002



Kris Benson RHP • Pirates Majors • Pittsburgh, PA Clemson (1994-96)



Scott Berney RHP • Independent Albany, NY Clemson (2000)



Thomas Boozer LHP • Independent Albany, NY Clemson (1999-02)



Patrick Boyd OF • Rangers A • Savannah, GA Clemson (1998-01)



Gary Burnham OF • Blue Jays AAA • Syracuse, NY Clemson (1994-97)



INF • Rangers A • Stockton, CA Clemson (1998-00)



Josh Cram RHP • Giants A • San Jose, CA Clemson (2001)



Nick Glaser RHP • Phillies A • Batavia, NY Clemson (2000,01)



Khalil Greene SS • Padres A • Lake Elsinore, CA Clemson (1999-02)



A • Lancaster, CA



Mike Holtz LHP • Padres Majors • San Diego, CA Clemson (1991-94)



Billy Koch RHP • Athletics Majors • Oakland, CA Clemson (1994-96)



B.J. LaMura RHP • White Sox R • Bristol, VA Clemson (2000-02)



Matthew LeCroy C • Twins Majors • Minneapolis, MN Clemson (1995-97)



Justin Lombardi LHP • Marlins A . Greenshoro NC Clemson (1999,00)



Kevin Lynn RHP • Independent Brockton, MA Clemson (2000,01)



RHP • Diamondbacks Clemson (1999,01,02)



David Miller OF • Reds AA • Chattanooga, TN Clemson (1993-95)



Shane Monahan OF • Royals AA • Wichita, KS Clemson (1993-95)



Ryan Mottl RHP • Rangers A • Stockton, CA Clemson (1997-00)



Matt Padgett OF • Marlins AA • Portland, ME Clemson (1996-98)



Mike Paradis RHP • Orioles AA • Bowie, MD Clemson (1997-99)



Joe Don Reames OF • Rangers R • Port Charlotte, FL Clemson (1999)



Billy McMillon

OF • Yankees

AAA • Columbus, OH

Clemson (1991-93)

Steve Reba RHP • Rockies A • Pasco, WA Clemson (1999-02)



Ryan Riley 2B • Devil Rays A • Charleston, SC Clemson (2000,01)



Jarrod Schmidt OF • Reds R • Billings, MT Clemson (2000-02)



David Shepard RHP • Giants AA • Norwich, CT



Justin Singleton OF • Cardinals AA • Sevierville, TN Clemson (1998-00)



Henrí Stanley OF • Astros AA • Round Rock, TX Clemson (1997-00)



Casey Stone OF • Independent Washington, PA Clemson (1998-01)



Ken Vining I HP • White Sox AAA • Charlotte, NC Clemson (1994-96)



Matt White I HP • Indians AAA • Buffalo, NY Clemson (1996-98)



Keith Williams OF • Independent Saint Paul, MN Clemson (1991,92)





Scott Winchester RHP • Blue Jays AAA • Syracuse, NY Clemson (1993-95)

16 Consecutive NCAA

Tournament Appearances







ACC Baseball

Player



Years

1965-67

1989-92

2000-02

1982-84

1987-90

1986-89

1994-96

1979-81

1967,68

1984-86

1992-94

1968-71

1995-97

1992-94

1969-72

1999-02

1982-85

1994-96

1999-01

1986-88

1992-95

1985-88

1986.87

1991-94

1993-95

1980-82

1994-96

1995-97

1997-99

1989-92

1999.00

1980-83

1993-95

1994-97

1968-70

1996-99

1992-94

1986-88

1992-94

1993-96

1962-64

1994-97

1978-81

1985-87

1983-85

1999-01

1991-94

1995-98

1983-85

1992-94

1982-84

1985-88

Huy E	THE FREE	and the second	200	2 A C	C Sta	andings	Ě	A.	Firmer	parass	4. ¹
			ACC						Overall		
Team	w	L	Pct	Hm	Rd	w	L	Pct	Hm	Rd	Neu
1.^* Florida State	18	6	.750	12-0	6-6	60	14	.811	38-6	17-8	5-0
2. * Wake Forest	17	6	.739	9-2	8-4	47	13	.779	26-5	17-6	4-2
3. * North Carolina	17	7	.708	10-2	7-5	43	21	.672	28-7	9-11	6-3
4. * Clemson	16	8	.667	7-5	9-3	54	17	.761	36-9	13-4	5-4
5. * Georgia Tech	14	9	.609	9-3	5-6	52	16	.765	36-4	11-7	5-5
6. Virginia	8	16	.333	2-10	6-6	25	32	.439	12-14	12-14	1-4
7. N.C. State	7	17	.292	6-6	1-11	33	26	.559	27-9	5-13	1-4
8. Maryland	6	18	.250	6-6	0-12	34	23	.596	25-7	7-13	2-3
9. Duke	4	20	.167	1-11	3-9	24	34	.414	18-20	5-12	1-2
* - NCAA Tournamer	nt participar	nt; ^ - A	ACC Tour	nament	champior	n; Note: Wake Fo	orest h	nad one i	non-conf	erence ro	oad tie.

The Tradition

Consistency. It's the mark of true excellence in any endeavor.

However, in today's intercollegiate athletics, competition has become so balanced and so competitive that it is virtually impossible to maintain a high level of consistency.

Yet the Atlantic Coast Conference has defied the odds. Now in its 50th year of competition, the ACC has long enjoyed the reputation as one of the strongest and most competitive intercollegiate conferences in the nation. And that is not mere coniecture, the numbers support it.

Since the league's inception in 1953, ACC schools have captured 86 national championships, including 44 in women's competition and 42 in men's. In addition, 120 men and 32 women have earned

2002 All-ACC Team

First Team					
Pos.	Player	Team	CI.		
С	Tony Richie	Florida State	So.		
1B	Michael Johnson	Clemson	Jr.		
2B	Eric Patterson	Georgia Tech	Fr.		
SS	Khalil Greene	Clemson	Sr.		
3B	Ryan Barthelemy	Florida State	Sr.		
OF	Adam Bourassa	Wake Forest	Jr.		
OF	Adam Greenberg	North Carolina	Jr.		
OF	Brian Wright	N.C. State	Sr.		
UT	Chris Maples	North Carolina	Sr.		
DH	Ryan Johnson	Wake Forest	Jr.		
SP	Matt Lynch	Florida State	Jr.		
SP	Steve Reba	Clemson	Sr.		
SP	Kyle Sleeth	Wake Forest	So.		
RP	Dave Bush	Wake Forest	Sr.		
	Second	Team			
Pos.	Player	Team	CI.		
С	Tyler Parker	Georgia Tech	Jr.		
1B	Jerrod Brown	Florida State	Jr.		
2B	Nick Blue	Wake Forest	Jr.		
SS	Stephen Drew	Florida State	Fr.		
3B	Jeff Baker	Clemson	Jr.		
OF	Tony McQuade	Florida State	So.		
OF	Matt Murton	Georgia Tech	So.		
OF	Nick Rogers	Florida State	Sr.		
UT	Russell Triplett	Clemson	So.		
DH	Dan Street	Virginia	Sr.		
SP	Kyle Bakker	Georgia Tech	So.		
SP	Matt Henrie	Clemson	Jr.		
SP	Jeff Kamrath	Virginia	So.		
RP	Jeff Watchko	Georgia Tech	Jr.		
	Player-of-the-Year: Khalil Greene Clemson				

Rookie-of-the-Year: Stephen Drew Coach-of-the-Year:

Florida State George Greer Wake Forest

the coveted title of NCAA champion. The ACC has placed at least four teams in the NCAA Baseball Tournament in 11 consecutive years, including five squads a year ago. Over the past seven years, the ACC is 113-72 (.611) in NCAA Tournament play with nine College World Series participants.

Over the past 10 years, 42 of the 51 teams that have competed in the NCAA Tournament have won at least two games with 47 of 51 winning a minimum of one game. In 2002, each of the five teams that participated in the tournament won a minimum of three games, with Clemson winning seven and Georgia Tech recording six wins.

For the 11th straight season, the ACC posted a non-conference winning percentage over 61 percent, winning 77 percent of the games played against non-conference opponents. The ACC was 249-74-1 a year ago, bettering the conference's record to 2,809-1,096-17 (.718) in non-league play since 1990.

In recent years, the ACC has garnered considerable attention at the national level, stocking major league rosters with talented players. Over the past nine years, an NCAA-high 30 players from the ACC have been selected in the first round of the Major League Baseball Draft, including three in 2002.

The ACC has produced two #1 overall picks in Florida State's Paul Wilson in 1994 and Clemson's Kris Benson in 1996.

The History

The ACC was founded on May 8, 1953, at the Sedgefield Inn near Greensboro, NC, with seven charter members - Clemson, Duke, Maryland, North Carolina, N.C. State, South Carolina, and Wake Forest - drawing up the conference by-laws.

The withdrawal of seven schools from the Southern Conference came early on the morning of May 8, 1953, during the Southern Conference's annual spring meeting. On June 14, 1953, the seven members met in Raleigh, NC, where a set of bylaws were adopted and the name officially became the Atlantic Coast Conference.

On December 4, 1953, conference officials met again at Sedgefield and officially admitted Virginia as the league's eighth member. The first and only withdrawal of a school from the ACC came in 1971, when South Carolina tendered its resignation.

The ACC operated with seven members until April 3, 1978, when Georgia Tech was admitted. The Atlanta school had withdrawn from the Southeastern Conference in January of 1964. The ACC expanded to nine members on July 1, 1991, with the addition of Florida State.

50-Year Anniversary Team Team

Rusty Adkins Clemson Jake Austin Wake Forest Jeff Baker Clemson Scott Bankhead North Carolina Brian Bark N.C. State **Brian Barnes** Clemson Kris Benson Clemson Scott Bradley North Carolina Tom Bradley Maryland Kevin Brown Georgia Tech Brian Buchanan Virginia N.C. State Mike Caldwell J.D. Drew Florida State Nomar Garciaparra Georgia Tech **Rusty Gerhardt** Clemson Khalil Greene Clemson Tommy Gregg Wake Forest Seth Greisinger Virginia John-Ford Griffin Florida State Ty Griffin Georgia Tech Terry Harvey N.C. State Bert Heffernan Clemson Riccardo Ingram Georgia Tech **Rvan Jackson** Duke Jonathan Johnson Florida State Jimmy Key Clemson **Billy Koch** Clemson Matthew LeCroy Clemson Mike MacDougal Wake Forest Quinton McCracken Duke Florida State Marshall McDougall **Bill Merrifield** Wake Forest Shane Monahan Clemson Jeremy Morris Florida State Jim Norris Maryland Jon Palmieri Wake Forest Jav Pavton Georgia Tech Jim Poole Georgia Tech Brad Rigby Georgia Tech Scott Schoeneweis Duke **Billy Scripture** Wake Forest Tom Sergio N.C. State Brick Smith Wake Forest **Bill Spiers** Clemson B.J. Surhoff North Carolina Mark Teixeira Georgia Tech Jason Varitek Georgia Tech Jake Weber N.C. State Walt Weiss North Carolina Paul Wilson Florida State N.C. State Tracy Woodson N.C. State **Turtle Zaun**

Note: Clemson players in bold.

3. Big 12

Boyd Nation's 2002 RPI

By Team				
Rk	Team	W-L	Rating	
1.	Clemson	54-17	.667	
2.	Florida State	60-14	.662	
3.	Texas	55-15	.644	
4.	Wake Forest	47-13-1	.643	
5.	South Carolina	57-18	.642	
6.	Georgia Tech	50-16	.640	
7.	Stanford	47-18	.633	
8.	Houston	48-17	.632	
9.	Louisiana State	44-22	.629	
10.	Rice	52-14	.625	
By Conference				
Rk	Conference	W-L	Rating	
1.	Atlantic Coast	368-196	.601	
2.	Southeastern	430-289	.582	


.568

347-235





Tiger Records



1.1112/2011

2003 Clemson Baseball



Batting Records



		Games	
Season:	*75	Seth Brizek, 1994	
	*75	Mike Hampton, 1994	
Career:	*75 272	Shane Monahan, 1994 Khalil Greene, 1999-02	
Garoon	212		
0	*0	At Bats	
Game:	*9	Tony Masone vs. N.C. State, Apr. 6, 1979	Season:
	*9	Bert Heffernan vs. Fordham, May 26,	Career:
Second 1	*220	1988 (19 innings)	
	*330 ,069	Shane Monahan, 1994 Khalil Greene, 1999-02	Game:
Inning:	*3	Hits Robert Bonnette vs. N.C. State, (9th)	Season:
innig.	0	Apr. 6, 1979	Career:
Game:	6	Joey Taylor vs. South Carolina, May	
	6	8, 1962 Neil Simons vs. Georgia, Feb. 27,	
		1980	Game:
	6 6	Greg Guin vs. Georgia, Apr. 8, 1981 Bob Paulling vs. Georgia Tech, Apr.	
	0	17, 1983	
	6	Bert Heffernan vs. Auburn, Mar. 25,	
	6	1987 Jerry Brooks vs. North Carolina-Char-	Season:
	U	lotte, Feb. 24, 1988	Career:
	6	Chad Phillips vs. Maryland, Mar. 15,	
Season:	[•] 137	1992 Shane Monahan, 1994	Season:
Career:	403	Khalil Greene, 1999-02	
Consecutive:	9	Bob Paulling vs. Georgia Tech (6) and Virginia (3), Apr. 17-20, 1983	
Hitting Streak:	*41	Rusty Adkins, 1965-66	
		Devides	
Game:	3	Doubles Joey Taylor vs. South Carolina, May	Career:
		8, 1962	
	3	Pat Fitzsimmons vs. Wake Forest, Apr. 25, 1975	
	3	Dave Caldwell vs. Arizona State, Jun.	
	2	10, 1977 Tim Taufalua Mastera Carolina Fab	
	3	Tim Teufel vs. Western Carolina, Feb. 28, 1980	
	3	Bert Heffernan vs. Auburn, Mar. 25,	
	3	1987 Mike Couture vs. Coastal Carolina,	Season:
	5	Feb. 18, 1989	Career:
	3	Mike Lockhart vs. Davidson, Apr. 3,	
	3	1989 Khalil Greene vs. Arkansas, May 29,	
		1999	
	3	Khalil Greene vs. North Carolina, Apr. 1, 2000	
	3	Khalil Greene vs. South Carolina, Mar.	
_		3, 2002	
Season: Career:	33 *95	Khalil Greene, 2002 Khalil Greene, 1999-02	- AR
			-
Game:	*2	Triples by many	1620
Season:	11	Bill Spiers, 1987	1.200
Career:	21	Shane Monahan, 1993-95	14
		Home Runs	-
Inning:	*2	Brooks Shumake vs. Maryland, Apr.	367
	*2	15, 1982 (1st) Chuck Baldwin vs. Maryland, Mar. 27,	1-12
	2	1986 (1st)	1
Game:	3	Ray Mathews vs. Furman, May 1,	
	3	1950 Bill Barnett vs. Furman, Apr. 22, 1953	a participation
	Ũ	(14 innings)	- 74

I

- 3 Jack McCall vs. Georgia Tech, Apr. 14, 1964
- 3 Denny Walling vs. Wake Forest, Apr. 19, 1975
- 3 Neil Simons vs. N.C. State, Apr. 7, 1979

17 Consecutive 40–Win Seasons

94

3 3	Bob Paulling vs. Georgia, Apr. 6, 1983 Steve Baucom vs. North Carolina- Charlotte, Mar. 31, 1987	Game:
3	Chuck Baldwin vs. Maryland, May 5, 1987	
3	Shane Monahan vs. N.C. State, Apr. 11, 1993	Season:
3	Jeff Baker vs. Winthrop, Apr. 3, 2002	Career:
: 27 59	Khalil Greene, 2002 Jeff Baker, 2000-02	
E	xtra Base Hits	Game:
5	Joey Taylor vs. South Carolina, May	•
61	8, 1962 (3 doubles, 2 home runs) Khalil Greene, 2002 (33 doubles, 1 triple, 27 home runs)	Season: Career:
154	Khalil Greene, 1999-02 (95 doubles, 7 triples, 52 home runs)	Game:
	RBIs	
10	Ray Mathews vs. Furman, May 1, 1950	Season:
10	Neil Simons vs. N.C. State, Apr. 6, 1979	Career:
10	Jerry Brooks vs. North Carolina-Char- lotte, Feb. 24, 1988	
91	Khalil Greene, 2002	
276	Khalil Greene, 1999-02	Game:
Ba	atting Average	Season:
.485	Dude Buchanan, 1941 (33 H, 68 AB) (min. 50 AB)	Career:
.470	Khalil Greene, 2002 (134 H, 285 AB) (min. 100 AB)	Game:
.470	Khalil Greene, 2002 (134 H, 285 AB) (min. 150 AB)	Season: Career:
.421	Denny Walling, 1975 (59 H, 140 AB) (min. 100 AB)	
.402	Dude Buchanan, 1939-41 (74 H, 184 AB) (min. 150 AB)	Game:
.396	Shane Monahan, 1993-95 (337 H, 865 AB) (min. 500 AB)	Season:
.396	Shane Monahan, 1993-95 (337 H, 865 AB) (min. 700 AB)	Career:
Slug	ging Percentage	Game:
.877	Khalil Greene, 2002 (250 TB, 285 AB) (min. 50 AB, 100 AB, & 150 AB)	Season:
.807	(min. 50 AB, 100 AB, & 150 AB) Denny Walling, 1975 (113 TB, 140 AB) (min. 100 AB)	Career:
.668	Tim Teufel, 1979-80 (224 TB, 365 AB) (min. 300 AB)	Season:

A R. L. HATCHING .

- .656 Michael Johnson, 2000-02 (395 TB, 602 AB) (min. 400 AB)
- .626 Jeff Baker, 2000-02 (484 TB, 773 AB) (min. 700 AB)

		1951 (1 1B, 2 3B, 2 HR)
	15	Joey Taylor vs. South Carolina, May
		8, 1962 (1 1B, 3 2B, 2 HR)
ason:	*250	Khalil Greene, 2002 (73 1B, 33 2B, 1
		3B, 27 HR)
reer:	668	Khalil Greene, 1999-02 (249 1B, 95
		2B, 7 3B, 52 HR)
		Runs Scored
me:	*7	David Buffamoyer vs. N.C. State, Apr.
	07	6, 1979
ason:	97	
reer:	285	Bert Heffernan, 1982-85
		Stolen Bases
me:	5	Fred Knoebel vs. Furman, Apr. 26,
		1950
	*5	
ason:	47	1989 Henry Threadgill, 1989 (54 attempts)
15011.	47	
eer:	85	
	00	tempts)
	85	• /
		a antifica Dunta
		acrifice Bunts
me:		by many Casey Stone, 2000
ason:		Casey Stone, 2000 Casey Stone, 1998-00
reer:	25	Casey Stolle, 1990-00
	:	Sacrifice Flies
me:	2	by many
ason:	11	
reer:		Matthew LeCroy, 1995-97
	*20	Khalil Greene, 1999-02
		Hit-by-Pitch
me:	3	Khalil Greene vs New York Tech,
		March 30, 2001
ason:	21	Khalil Greene, 2001
reer:	58	Khalil Greene, 1999-2002

Total Bases

15 Dick Hendley vs. Davidson, May 4,

Walks

	Walks
5	by many
64	Jason Harris, 1999
64	Henrí Stanley, 1999
207	Bert Heffernan, 1985-88

Walks Per At Bat

1/2.93	Brian Ellis, 1998
1/3.85	Kurt Seibert, 1974-76

* - ACC record

Career:



Ray Mathews had 10 RBIs in Clemson's 21-6 victory over Furman on May 1, 1950.



Pitching Records

Games			
Season:	33	Scott Winchester, 1995	
	33	Nick Glaser, 2000	
Career:	98	Matt Additon, 1997-00	
		Starts	
Season:	19	Brian Barnes, 1988	
	19	Brian Barnes, 1989	
	19	Jason Dawsey, 1995	
	19	Kris Benson, 1996	
	19	Ryan Mottl, 2000	
	19	Steve Reba, 2002	
Career:	68	Ryan Mottl, 1997-00	
	Co	omplete Games	
Season:	11	Chuck Porter, 1976	
Career:	26	Rusty Gerhardt, 1969-72	
		Shutouts	
Season:	*4		
ocuson.	*4		
Career:	6		
		Wins	
Season:	*16		
Consecutive		Kris Benson, 1995-96	
Consecutive	12		
	12	,	
	12		
Career:	*44	J.,	
Galeer.		Bhan Barries, 1960-05	
	Win	ning Percentage	
Season:		Chuck Porter, 1976 (12-0)	
Career:	.944	Mike Kimbrell, 1988-91 (17-1)	
	h	nnings Pitched	
Game:	*16.0	Chuck Porter vs. Virginia, Apr. 19, 1974	
Season:	156.0	Kris Benson, 1996	
Career:	*475.1	Brian Barnes, 1986-89	
		ERA	
Season:	0.79	,	
C	4 54	DIIL OD IL 4050 54 (07 50 040 0	

Season:	0.79	Billy O'Dell, 1954 (8 ER, 91.1 IP)
Career:	1.51	Billy O'Dell, 1952-54 (37 ER, 219.2
		IP) (min. 100.0 IP)



Chuck Porter pitched an ACC record 16 innings against Virginia on April 19, 1974.

Season:

Career:

Game:

Strikeouts

Game:

- Billy O'Dell vs. South Carolina, Apr. 21 4, 1952
- Joe Hazle vs. The Citadel, Apr. 18, 20
- 1947 18 Billy O'Dell vs. Furman, Apr. 23, 1952
- 18 Brian Barnes vs. Appalachian State, Mar. 6, 1988
- 18 Brian Barnes vs. Old Dominion, Mar. 7,1989
- 17 Harold Stowe vs. Florida, Jun. 8, 1958





Ron Musselman (left) and Kris Benson (right) each pitched four shutouts in a single	e
season, tying an ACC record. Musselman pitched four shutouts in 1976, while Benso	on
pitched four shutouts in his National Player-of-the-Year season of 1996.	

17	Damon Vincent vs. Wake Forest, May
	14, 1962
17	Brian Barnes vs. South Carolina, Mar.
	31, 1989
17	Brian Barnes vs. Wake Forest, May
	19, 1989
17	Kris Benson vs. Virginia Tech, Mar. 10,
	1996
*208	Brian Barnes, 1989
*513	Brian Barnes, 1986-89
	,
Strikeo	uts Per Nine Innings
21.0	Billy O'Dell vs. South Carolina, Apr.
	4. 1952
13 //	

Season:	13.44	Billy O'Dell, 1953 (108 K, 72.1 IP)
		(min. 50.0 IP)
Career:	12.29	Billy O'Dell, 1952-54 (300 K, 219.2 IP)
		(min. 100.0 IP)
	Strike	out-to-Walk Ratio

Season:	7.56	Kris Benson, 1996 (204 K, 27 BB)
Career:	4.51	Kris Benson, 1994-96 (356 K, 79 BB)

Season:	3.11	Billy O'Dell, 1953 (25 H, 72.1 IP)
Career:	5.29	Billy O'Dell, 1952-54 (129 H, 219.2 IP)

Fewest Walks Per Nine Innings

	rewest	valks Per Nine Innings
Season:	1.17	Phillip Lowery, 1987 (7 BB, 53.2 IP)
Career:	1.71	Phillip Lowery, 1986-88 (32 BB, 168.2 IP)

		Saves
Season:	15	Nick Glaser, 2000
Career:	34	Scott Winchester, 1993-95

		Batters Faced
Season:	606	Kris Benson, 1996
Career:	2,052	Brian Barnes, 1986-89

* - ACC record

16 Consecutive NCAA Tournament Appearances



Yearly Batting & Fielding



																	Bat.	Slug.		F	ielding		
Year	W-L-T	G	AB	R	н	2B	3B	HR	тв	RBI	SH	SF	HP	SB	BB	so	Avg.	Pct.	Α	PO	E	DP	Pct.
1939	10-7	17	539	85	140	20	7	8	198	52	_	_	_	18	—	_	.259	.367	185	445	45	9	.933
1940 1941	11-2- 2 10-6	15 16	499 598	141 139	139 173	14 27	13 8	5 16	194 264	107	_	_	_	16 21	_	_	.279 .289	.389 .441	177 180	401 417	56 45	8 11	.912 .930
1942	8-8	16	611	130	190	21	7	9	252	_	_	—	_	31	71	62	.311	.412	157	439	63	11	.904
1943	12-3	15	512	168	168	22	11	14	254	-		_	_	50	—	_	.328	.496	165	397	46	8	.924
1944 1945	7-5	12	402	81	83	9	3	4	110	•••••• N	o leam	••••••••	••	15	61	67	.206	.274	127	295	38	4	.917
1946	12-5	17	639	125	166	23	9	5	222	85	_	_	_	15	79	90	.260	.347	235	476	65	5	.916
1947	24-5	29	975	244	252	48	11	15	367	157	—	—	_	40	155	123	.258	.376	_		78	—	_
1948	14-12-1	27	968	148	241	33	9	20	352	114	_	_	_	51	72	144	.249	.364	_	—	79	_	—
1949 1950	11-12 20-11	23 31	895 1162	180 277	276 340	47 45	13 13	27 32	430 507	155 235	_	_	_	24 92	_	_	.308 .293	.480 .436	_	_	65 83	_	_
1951	16-6	22	758	177	215	33	9	15	311	116	_	_	_	75	98	60	.284	.410	_	_	57	_	_
1952	10-12	22	669	145	191	37	5	16	286	133	2	—	_	8	92	83	.286	.428	_		75	_	
1953 1954	11-6 14-10	17 24	583 824	111 155	153 210	30 23	6 12	13 25	234 332	94 130	10 14	_	6 10	15 38	56 126	98 121	.263 .255	.401 .403	161 231	440 624	57 66	5 13	.913 .928
1955	7-11	18	627	100	176	28	6	13	255	80	5	_	8	9	75	101	.233	.403	189	464	66	10	.908
1956	4-14	18	625	104	152	13	8	19	238	93	11	—	_	8	_	_	.243	.381	178	478	68	7	.897
1957	6-12	18	602	70	131	15	5	5	173	57	3	1	—	5	68	109	.216	.287	183	465	48		.931
1958 1959	22-8 24-8	30 32	1057 1107	211 223	289 302	47 38	10 22	13 17	395 435	181 184	18 12	12 15	— 12	18 45	133 191	170 173	.273 .273	.374 .393	313 308	795 860	71 70	18 21	.940 .940
1960	11-10-1	22	786	152	228	32	15	20	350	132	6	11	14	23	111	107	.290	.445	262	583	55	28	.939
1961	12-11	23	793	182	230	40	8	16	334	161	4	14	17	11	154	154	.290	.421	245	577	50	17	.943
1962	17-8	25	905	215	282	42	7	49	458	182	6	7	8	21	130	141	.313	.508	321	645	43	29	.957
1963 1964	15-11 13-13	26 26	953 903	185 174	269 251	34 34	14 15	22 26	397 393	160 151	8 6	9 11	8 15	27 13	140 126	143 170	.282 .278	.417 .435	271 306	694 692	57 48	29 12	.944 .954
1965	18-10- 2	30	1028	190	298	51	16	26	459	166	8	15	9	24	122	166	.289	.446	295	771	62	22	.945
1966	20-7- 2	29	1048	264	336	49	18	35	526	230	2	15	13	36	159	169	.321	.502	309	764	47	30	.958
1967 1968	29-9 27-14	38	1269 1243	206	335 291	55 39	17	20 21	484 423	178	7 7	14 8	14 24	42 24	168 169	224 255	.264 .234	.381	387 433	1005 976	55 76	35 33	.962 .949
1969	27-14 27-17- 2	41 46	1495	189 332	427	59 60	15 25	43	423 666	158 275	8	17	24 11	24 44	256	255	.234	.340 .455	433	1104	90	43	.949 .945
1970	32-16	48	1447	243	364	54	31	21	543	197	22	16	28	47	214	251	.252	.371	456	1145	81	29	.952
1971	27-14	41	1357	199	343	52	20	18	489	168	11	11	15	30	201	275	.253	.360	399	1068	84	21	.946
1972 1973	19-14 24-16	33 40	1079 1254	161 200	282 325	42 46	14 14	17 29	403 486	140 180	15 12	5 11	21 15	19 20	141 160	214 175	.261 .259	.374 .388	346 397	827 987	55 68	20 31	.955 .953
1974	23-15	38	1355	254	393	72	16	26	575	228	10	18	18	31	203	163	.290	.424	480	1018	87	45	.945
1975	33-10	43	1422	306	405	75	14	32	604	257	6	21	16	88	226	209	.285	.425	417	1095	61	32	.961
1976 1977	36-15 42-10	51 52	1802 1776	327 403	496 548	79 99	28 22	39 43	748 820	288 345	16 20	27 24	32 15	50 75	267 307	240 222	.275 .309	.415 .462	602 583	1394 1340	68 66	68 60	.967 .967
1977	42-10 39-14	52 53	1699	403 378	546 504	99 93	22	43 43	820 772	345 320	20 29	24 12	10	75 143	307 294	222	.309 .297	.462 .454	563 561	1340	84	30	.967 .957
1979	40-15	55	1906	457	586	104	20	82	976	412	20	22	11	102	293	233	.307	.512	552	1415	104	31	.950
1980	38-21	59	1996	384	581	104	19	46	861	348	13	17	23	117	287	196	.291	.431	688	1540	106	49	.955
1981 1982	34-24 37-22	58 59	2098 2133	405 482	601 637	129 129	18 18	57 64	937 994	365 415	11 5	28 22	12 16	73 103	290 334	325 302	.287 .299	.447 .466	701 730	1550 1559	107 101	48 54	.955 .958
1983	30-20-1	51	1756	331	505	88	14	44	753	294	11	17	17	92	243	294	.288	.429	613	1320	85	53	.958
1984	38-17	55	1856	384	539	86	20	48	809	342	15	26	21	78	297	331	.290	.436	673	1425	90	61	.959
1985 1986	36- 30 -1 42-21	67 63	2333 2384	469 550	719 771	131 146	25 39	77 80	1131 1235	418 490	15 4	39 32	45 19	114 129	298 323	369 301	.308 .323	.485 .518	777 780	1704 1696	135 113	60 70	.948 .956
1980	42-21 54-14-1	69	2304	580	770	140	33	66	1235	490 516	6	38	29	129	318	337	.323	.488	787	1769	96	70	.950
1988	54-14	68	2398	564	757	160	24	82	1208	477	3	37	41	188	304	325	.316	.504	742	1795	98	65	.963
1989	50-20	70	2406	503	679	143	26	57	1046	453	14	38	41	163	397	446	.282	.435	702	1875	109	59	.959
1990 1991	43-23 60 -10	66 70	2287 2562	524 698	696 874	120 189	27 33	75 111	1095 1462	459 622	16 23	37 46	42 40	119 94	310 382	379 455	.304 .341	.479 .571	697 790	1709 1847	99 117	46 61	.960 .958
1992	50-14	64	2240	481	687	135	27	35	981	411	27	27	38	131	303	307	.307	.438	717	1701	89	56	.964
1993	45-20	65	2302	482	719	143	29	54	1082	419	20	41	49	71	258	355	.312	.470	713	1723	113	58	.956
1994	57-18	75 69	2639	514	774 767	145	27	48 75	1117 1107	441	28	40 21	67 57	115	386	394 405	.293	.423	818	2067	117	60	.961
1995 1996	54-14 51-17	68 68	2419 2320	570 473	767 682	143 145	31 17	75 64	1197 1050	481 427	35 36	31 37	57 54	88 63	344 364	405 452	.317 .294	.495 .453	751 748	1830 1847	96 95	81 51	.964 .965
1997	41-23	64	2310	565	725	141	11	95	1173	509	18	28	59	51	369	426	.314	.508	697	1705	100	56	.960
1998	43-16	59	2102	529	686	133	16	64	1043	473	36	30	36	82	388	407	.326	.496	703	1589	83	41	.965
1999 2000	42-27 51-18	69 69	2436 2387	612 516	746 725	169 141	11 28	72 37	1153 1033	550 458	36 47	31 26	47 65	121 112	463 319	507 432	.306 .304	.473 .433	778 801	1843 1852	100 86	75 62	.963 .969
2000	41-22	63	2307	486	694	138	20 11	85	1109	438	38	28	69	97	239	432 379	.304	.433	719	1691	79	55	.968
2002	54-17	71	2535	581	821	157	18	112	1350	522	26	23	67	91	322	447	.324	.533	826	1907	82	78	.971

Note: Bolded figures denote Clemson single-season high.



Yearly Pitching

Year	W-L	Saves	CG	SHO	IP	н	H/9 IP	R	ER	ERA	so	SO/9 IP	вв	SO/BB
1953	11-6	_	7	3	149.0	93	5.62	79	39	2.36	159	9.60	77	2.06
1954	14-10	—	14	3	207.0	183	7.96	112	67	2.91	178	7.96	83	2.14
1955	7-11	_	9	0	160.0	-	_	_	—	_	113	6.62	75	1.51
1956	4-14	—	8	0	163.0	182	10.05	94	94	5.20	97	5.36	113	0.86
1957	6-12	—	9	1	155.0	157	9.12	91	75	4.35	91	5.28	58	1.57
1958	22-8	—	13	0	265.0	255	8.66	146	109	3.69	223	7.57	130	1.72
1959	24-8	—	9	3	286.2	195	6.12	111	76	2.39	276	8.67	122	2.26
1960	11-10-1	_	4	2	194.0	196	9.14	118	85	3.94	116	5.38	84	1.38
1961	12-11	—	10	1	192.1	187	8.76	134	100	4.68	129	6.04	126	1.02
1962	17-8	—	10	1	215.0	220	9.21	143	111	4.65	140	5.86	123	1.14
1963	15-9	—	5	0	231.1	226	8.79	161	113	4.40	181	7.04	138	1.31
1964	13-13	_	11	1	230.2	222	8.66	144	98	3.82	159	6.20	109	1.46
1965	18-10- 2	_	11	4	257.0	220	7.70	125	88	3.08	238	8.33	131	1.82
1966	20-7 -2	—	5	2	254.2	216	7.63	142	107	3.78	203	7.17	157	1.29
1967	29-9	_	8	7	335.0	244	6.56	103	78	2.16	268	7.20	135	1.99
1968	27-14	_	15	6	325.1	258	6.34	140	89	2.46	238	6.58	131	1.82
1969	27-12-2	_	14	2 5	368.0	332	8.12	232	176	4.30	293	7.17	227	1.29
1970 1971	36-12 27-14	_	17 12	5 4	381.2 356.0	297 295	7.00 7.46	161 154	120 117	2.83 2.96	288 307	6.79 7.76	197 142	1.46 2.16
1971	19-14	_	12	8	275.2	295	7.40	114	89	2.90	184	6.00	142	1.46
1972	24-16	_	8	6	329.0	262	7.17	167	126	3.45	242	6.62	120	1.40
1974	23-15	_	12	5	339.1	202	7.77	156	111	2.94	183	4.85	166	1.10
1975	33-10	13	14	4	365.0	233	6.83	133	100	2.34	253	6.24	183	1.38
1976	36-15	9	27	7	464.2	401	7.77	213	163	3.16	303	5.87	100	1.71
1977	42-10	13	19	11	446.2	409	8.24	209	166	3.34	309	6.23	210	1.47
1978	39-14	10	20	5	433.1	405	8.41	215	166	3.45	307	6.38	166	1.85
1979	40-15	10	14	5	471.2	437	8.34	255	184	3.51	353	6.74	203	1.74
1980	38-21	12	15	9	513.1	442	7.75	254	197	3.45	340	5.96	219	1.55
1981	34-24	9	15	4	516.2	537	9.35	328	265	4.62	255	4.44	237	1.08
1982	37-22	10	16	5	519.2	530	9.18	281	220	3.81	284	4.92	219	1.30
1983	30-20-1	11	4	5	440.0	387	7.92	223	170	3.48	251	5.13	221	1.14
1984	38-17	9	14	6	475.0	418	7.92	209	158	2.99	289	5.48	192	1.51
1985	36- 30- 1	10	18	4	567.2	639	10.13	426	329	5.18	337	5.34	317	1.06
1986	42-21	12	6	1	565.1	568	9.04	374	300	4.78	299	4.76	317	0.94
1987	54-14-1	16	17	6	589.2	570	8.67	315	248	3.79	399	6.09	290	1.38
1988	54-14	19	12	3	598.1	545	8.20	307	246	3.70	489	7.36	261	1.87
1989	50-20	17	12	6	625.0	531	7.65	293	224	3.22	626	9.01	297	2.11
1990	43-23	10	11	4	569.0	537	8.49	320	260	4.11	480	7.59	267	1.80
1991	60 -10	12	9	4	615.2	577	8.43	313	251	3.67	480	7.01	262	1.83
1992	50-14	14	6	8	567.1	484	7.68	222	180	2.86	463	7.34	221	2.10
1993	45-20	15	4	1	574.1	603	9.45	332	265	4.15	450	7.05	223	2.02
1994	57-18	18	3	3	689.0	649	8.48	346	265	3.46	626	8.18	249	2.51
1995	54-14	17	4	8	610.0	504	7.43	287	219	3.23	591	8.72	242	2.44
1996	51-17	10	12	10	615.2	494	7.22	254	207	3.03	663	9.69	210	3.16
1997	41-23	12	5	1	568.1	701	11.10	475	401	6.35	474	7.51	295	1.61
1998	43-16	12	2	3	531.0	501	8.49	302	252	4.27	465	7.88	222	2.09
1999	42-27	9	1	1	614.1 617.1	726	10.64	480	397	5.82	538	7.88	318	1.69
2000 2001	51-18	21	3 3	6 5	617.1	618	9.01	323	274	3.99	438	6.39	257	1.70
2001	41-22	10 26	3	5 4	563.2	584 652	9.34	319 350	259	4.14 4.19	482	7.71 7.36	212 236	2.27
2002	54-17	20	Т	4	635.2	00Z	9.23	320	296	4.19	520	1.30	230	2.20

Note: Bolded figures denote Clemson single-season high.

March Martin	No-Hitters	1	E PROV
Player(s)	Opponent	Date	Score
Doc Ezell	Erskine	4/12/1913	5-0
Elmer Long	Virginia Military	4/29/1916	2-0
Lefty Smith	South Carolina	4/17/1924	6-0
Joe Landrum	Erskine	3/29/1946	6-0
Billy O'Dell	South Carolina	5/8/1953	2-0
Nelson Gibson & Charlie Watson	Georgia Tech	5/6/1967	3-0
Dave Van Volkenburg	#Florida State	4/17/1971	11-0
Lindsay Graham	^Maryland	3/6/1973	3-0
Ron Musselman	Virginia	4/17/1976	9-0
Brian Snyder	North Carolina-Wilmington	3/17/1977	8-0
Mike Brown	*# North Carolina-Wilmington	3/10/1980	2-0
Jeff Gilbert	Western Carolina	3/5/1982	5-0
Scott Parrish	#The Citadel	3/6/1984	6-0
* - perfect game; # - seven-inning	g game; ^ - eight-inning game		

Billy Koch, a closer for the Chicago White Sox, was part of the 1996 pitching staff that struck out a Tiger record 663 batters.



2003 Clemson Baseball



Team Records



-											
1		Batting	Per Ga	me:	*2.8	1978			1 . I	E	and the second
ii ii		A4 D - 4 -							1 A 18	Sec. B.	A STREET OF
Inninas	*00	At Bats				Dito	hing		and and		and the second
Inning: Game:		vs. N.C. State, Apr. 6, 1979 (9th) vs. Fordham, May 26, 1988 (19 in-				rite	ming		And in case of	and a	1 1 1 1 1 A
Game.	75	nings)			li li	nninas	Pitched			100.00	1 1 0 0
Both Teams	: 135	vs. Fordham, May 26, 1988 (Clemson	Game:			-	dham, May 26	6, 1988	1 2 4 7	1000	And and the owner.
		70, Fordham 65) (19 innings)	Seasor	י ו:	*689.0	1994					A 19 1
3	125	vs. Georgia Southern, Apr. 21, 1996			F						2 2 79
Second.	*0 600	(GS 64, Clemson 61) (18 innings)	Como				ts Allowed	. The Citedal	and the second second		and the second
Season:	2,639	1994	Game:		0		6, 1984)	vs. The Citadel,	1000		100
6		Hits	Seasor	า:	93	1953	0, 1004)				
Inning:	12	vs. N.C. State, Apr. 6, 1979 (9th)	Per 9 IF	P:	5.62	1953 (93 H, 149.0 IP	?)	Khalil Cr		nt E fan E as Clamson
		vs. Maryland, Mar. 21, 1998 (3rd)			_						nt 5-for-5 as Clemson
Game: Both Teams		vs. Auburn, May 8, 1982	Game:				ns Allowed				single–game batting orgia Southern in 2002
Both learns	: 48	vs. Auburn, May 8, 1982 (Clemson 29, Auburn 19)	Game: Seasor			many t 1953	imes		average v		orgia Southern in 2002
Season:	*874	1991	Per Ga			1967					
5										Dou	ble Plays
1		Doubles					d Runs Allo	wed	Game:		New Orleans, May 21, 1989
Game:		vs. Coastal Carolina, Feb. 18, 1989	Game:			many t	imes		Deth Teemer		Georgia, Apr. 5, 1995
Both Teams	. 12	vs. Auburn, May 8, 1982 (Clemson 7, Auburn 5)	Seasor Per Ga			1953 1967			Both Teams:		North Carolina-Wilmington, Fe 7, 1988 (Clemson 4, UNCW 4)
Season:	*189	1991	1 01 04		2.00	1001			Season:	81 1995	
							eouts				
4		Triples	Game:				uth Carolina, A	Apr. 4, 1952		•	ole Plays
Game: Both Teams		vs. Duke, Apr. 6, 1986 vs. Howard, Apr. 8, 1978 (Clemson 4,	Seasor Per 9 IF			1996 1996			Game:		many (last vs. George Maso b. 26, 1995)
Both learns	6: 7	Howard 3)	Per 9 II	-:	9.69	1996			Season:		5, 1971, 1995)
Season:	*39	1986				Fewes	t Walks		ocusoni	1 1000	, 1011, 1000
			Game:		0	many t	imes		Miscella	aneous Si	ngle Season Records
		Home Runs	Seasor			1957			Games:		*75 1994
Inning:		vs. South Carolina, May 8, 1962 (6th)	Per 9 IF	P:	3.07	1996			Consecutive Games V Wins:	V/O Being Shutou	it: 232 Apr. 24, 1984 - May 4, 19 *60 1991
Game: Both Teams		vs. South Carolina, May 8, 1962 vs. South Carolina, May 8, 1962							Consecutive V	Nins:	*26 1977
Both reams		(Clemson 8, South Carolina 3)				Fiel	ding		Winning Perc		*.857 1991 (60-10)
Season:	112	2002					5		Slugging Perc	entage:	.571 1991 (1,462 TB, 2,562 A
						Err	ors		Runners Left	on Base:	*610 1999
0	*07	RBIs	Game:				orgia, Apr. 6, 1		Complete Gar	nes:	27 1976
Game:		vs. N.C. State, Apr. 6, 1979	Both Te	eams:	18	vs. Ge	orgia, Apr. 6, 1 orgia, Apr. 6, 1		Complete Gar Pitching Shut	nes:	27 1976 *11 1977
Game: Both Teams				eams:	18				Complete Gar Pitching Shut ERA:	nes: outs:	27 1976
	: *52	vs. N.C. State, Apr. 6, 1979 vs. South Carolina, Apr. 23, 1997	Both Te	eams:	18 135 Fiel	vs. Ge 1985 ding P	orgia, Apr. 6, 1 ercentage	1946	Complete Gar Pitching Shut ERA:	nes: outs:	27 1976 *11 1977 2.16 1967 (78 ER, 335 IP)
Both Teams	:: *52 *622	vs. N.C. State, Apr. 6, 1979 vs. South Carolina, Apr. 23, 1997 (South Carolina 36, Clemson 16) 1991	Both Te Seasor Game:	eams: 1:	18 135 Fiel 1.000	vs. Ge 1985 ding P many t	orgia, Apr. 6, 1 ercentage imes	1946	Complete Gar Pitching Shut ERA: Strikeout-to-V Saves:	nes: outs: Valk Ratio:	27 1976 *11 1977 2.16 1967 (78 ER, 335 IP) 3.16:1 1996 (663 K, 210 BB
Both Teams Season:	:: *52 *622 B	vs. N.C. State, Apr. 6, 1979 vs. South Carolina, Apr. 23, 1997 (South Carolina 36, Clemson 16) 1991 atting Average	Both Te Seasor	eams: 1:	18 135 Fiel	vs. Ge 1985 ding P many t	orgia, Apr. 6, 1 ercentage	1946	Complete Gar Pitching Shut ERA: Strikeout-to-V	nes: outs: Valk Ratio:	27 1976 *11 1977 2.16 1967 (78 ER, 335 IP) 3.16:1 1996 (663 K, 210 BB
Both Teams	:: *52 *622 B	vs. N.C. State, Apr. 6, 1979 vs. South Carolina, Apr. 23, 1997 (South Carolina 36, Clemson 16) 1991 atting Average vs. Georgia Southern, Mar. 12, 2002	Both Te Seasor Game:	eams: 1:	18 135 Fiel 1.000	vs. Ge 1985 ding P many t	orgia, Apr. 6, 1 ercentage imes	1946 15 chances)	Complete Gar Pitching Shut ERA: Strikeout-to-V Saves: * - ACC record	nes: outs: Valk Ratio:	27 1976 *11 1977 2.16 1967 (78 ER, 335 IP) 3.16:1 1996 (663 K, 210 BB
Both Teams Season:	:: *52 *622 B .522	vs. N.C. State, Apr. 6, 1979 vs. South Carolina, Apr. 23, 1997 (South Carolina 36, Clemson 16) 1991 atting Average	Both Te Seasor Game:	eams: 1:	18 135 Fiel 1.000	vs. Ge 1985 ding P many t	orgia, Apr. 6, 1 ercentage imes	1946 15 chances)	Complete Gar Pitching Shut ERA: Strikeout-to-V Saves:	nes: outs: Valk Ratio:	27 1976 *11 1977 2.16 1967 (78 ER, 335 IP) 3.16:1 1996 (663 K, 210 BB
Both Teams Season: Game:	:: *52 *622 B .522	vs. N.C. State, Apr. 6, 1979 vs. South Carolina, Apr. 23, 1997 (South Carolina 36, Clemson 16) 1991 atting Average vs. Georgia Southern, Mar. 12, 2002 (23 H, 44 AB) 1991 (874 H, 2562 AB)	Both Te Seasor Game: Seasor	eams: n: n:	18 135 Fiel 1.000 .971	vs. Ge 1985 ding P many t 2002 (i	ercentage imes 32 errors, 2,81	1946 15 chances) Winning	Complete Gar Pitching Shut ERA: Strikeout-to-V Saves: * - ACC record	nes: outs: Valk Ratio:	27 1976 *11 1977 2.16 1967 (78 ER, 335 IP) 3.16:1 1996 (663 K, 210 BB *26 2002
Both Teams Season: Game: Season:	:: *52 *622 B .522 .341	vs. N.C. State, Apr. 6, 1979 vs. South Carolina, Apr. 23, 1997 (South Carolina 36, Clemson 16) 1991 atting Average vs. Georgia Southern, Mar. 12, 2002 (23 H, 44 AB) 1991 (874 H, 2562 AB) Total Bases	Both Te Seasor Game: Seasor	eams: n: n: Gms	18 135 Fiel 1.000 .971	vs. Ge 1985 ding P many t 2002 (i Year	orgia, Apr. 6, 1 ercentage imes 32 errors, 2,81 score	1946 15 chances) Winning First Oppor	Complete Gar Pitching Shut ERA: Strikeout-to-V Saves: * - ACC record	nes: outs: Valk Ratio: Score	27 1976 *11 1977 2.16 1967 (78 ER, 335 IP) 3.16:1 1996 (663 K, 210 BB *26 2002 Ended By
Both Teams Season: Game:	:: *52 *622 B .522 .341	vs. N.C. State, Apr. 6, 1979 vs. South Carolina, Apr. 23, 1997 (South Carolina 36, Clemson 16) 1991 atting Average vs. Georgia Southern, Mar. 12, 2002 (23 H, 44 AB) 1991 (874 H, 2562 AB) Total Bases vs. South Carolina, May 8, 1962 (12	Both Te Seasor Game: Seasor Rk 1.	eams: n: n: Gms 26	18 135 Fiel 1.000 .971	vs. Ge 1985 ding P many t 2002 (i Year 1977	orgia, Apr. 6, 1 ercentage imes 32 errors, 2,81 errors, 2,81 Score 12-2	1946 15 chances) Winning First Oppor Columbus	Complete Gar Pitching Shut ERA: Strikeout-to-V Saves: * - ACC record Streaks nent	nes: outs: Valk Ratio: Score 1-2	27 1976 *11 1977 2.16 1967 (78 ER, 335 IP) 3.16:1 1996 (663 K, 210 BB *26 2002 Ended By South Carolina
Both Teams Season: Game: Season:	:: *52 *622 .522 .341 56	vs. N.C. State, Apr. 6, 1979 vs. South Carolina, Apr. 23, 1997 (South Carolina 36, Clemson 16) 1991 atting Average vs. Georgia Southern, Mar. 12, 2002 (23 H, 44 AB) 1991 (874 H, 2562 AB) Total Bases	Both Te Seasor Game: Seasor	eams: n: n: Gms	18 135 Fiel 1.000 .971	vs. Ge 1985 ding P many t 2002 (i Year	orgia, Apr. 6, 1 ercentage imes 32 errors, 2,81 score	1946 15 chances) Winning First Oppor	Complete Gar Pitching Shut ERA: Strikeout-to-V Saves: * - ACC record Streaks nent	nes: outs: Valk Ratio: Score	27 1976 *11 1977 2.16 1967 (78 ER, 335 IP) 3.16:1 1996 (663 K, 210 BB *26 2002 Ended By
Both Teams Season: Game: Season: Game:	:: *52 *622 .522 .341 56	vs. N.C. State, Apr. 6, 1979 vs. South Carolina, Apr. 23, 1997 (South Carolina 36, Clemson 16) 1991 atting Average vs. Georgia Southern, Mar. 12, 2002 (23 H, 44 AB) 1991 (874 H, 2562 AB) Total Bases vs. South Carolina, May 8, 1962 (12 1B, 6 2B, 8 HR)	Both Te Seasor Game: Seasor Rk 1. 2.	eams: 1: 1: Gms 26 25	18 135 Fiel 1.000 .971	vs. Ge 1985 ding P many t 2002 (i Year 1977 1995	orgia, Apr. 6, 1 ercentage imes 32 errors, 2,81 errors Score 12-2 18-0	1946 15 chances) Winning First Oppor Columbus Texas-Arling Ohio State Eastern Ken	Complete Gar Pitching Shut ERA: Strikeout-to-V Saves: * - ACC record Streaks nent tton	nes: outs: Valk Ratio: Score 1-2 2-4	27 1976 *11 1977 2.16 1967 (78 ER, 335 IP) 3.16:1 1996 (663 K, 210 BB *26 2002 Ended By South Carolina South Carolina
Both Teams Season: Game: Season: Game:	:: *52 *622 .522 .341 56 :: *94	vs. N.C. State, Apr. 6, 1979 vs. South Carolina, Apr. 23, 1997 (South Carolina 36, Clemson 16) 1991 atting Average vs. Georgia Southern, Mar. 12, 2002 (23 H, 44 AB) 1991 (874 H, 2562 AB) Total Bases vs. South Carolina, May 8, 1962 (12 1B, 6 2B, 8 HR) vs. South Carolina, May 8, 1962 (22	Both Te Seasor Game: Seasor Rk 1. 2. 3.	eams: n: Gms 26 25 21 17 15	18 135 Fiel 1.000 .971	vs. Ge 1985 ding P many t 2002 (i Year 1995 1988 1992 1988	ercentage imes 32 errors, 2,81 Score 12-2 18-0 4-3 7-0 23-6	1946 15 chances) Winning First Oppor Columbus Texas-Arling Ohio State Eastern Ken North Caroli	Complete Gar Pitching Shut ERA: Strikeout-to-V Saves: * - ACC record Streaks hent	nes: outs: Valk Ratio: Valk Ratio: 1-2 2-4 7-11 9-10 2-9	27 1976 *11 1977 2.16 1967 (78 ER, 335 IP) 3.16:1 1996 (663 K, 210 BB *26 2002 Ended By South Carolina South Carolina South Carolina South Carolina Maryland % Brigham Young
Both Teams Season: Game: Season: Game: Both Teams	:: *52 *622 .522 .341 56 :: *94	vs. N.C. State, Apr. 6, 1979 vs. South Carolina, Apr. 23, 1997 (South Carolina 36, Clemson 16) 1991 atting Average vs. Georgia Southern, Mar. 12, 2002 (23 H, 44 AB) 1991 (874 H, 2562 AB) Total Bases vs. South Carolina, May 8, 1962 (12 1B, 6 2B, 8 HR) vs. South Carolina, May 8, 1962 (22 1B,11 2B, 2 3B,11 HR) 1991	Both Te Seasor Seasor Rk 1. 2. 3. 4. 5.	eams: 1: Gms 26 25 21 17 15 15	18 135 Fiel 1.000 .971	vs. Ge 1985 ding P many t 2002 (i Year 1995 1988 1992 1988 1996	ercentage imes 32 errors, 2,81 Score 12-2 18-0 4-3 7-0 23-6 7-3	1946 15 chances) Winning First Oppor Columbus Texas-Arling Ohio State Eastern Ken North Caroli Maine	Complete Gar Pitching Shut ERA: Strikeout-to-V Saves: * - ACC record Streaks nent tton	nes: outs: Valk Ratio: Valk Ratio: Score 1-2 2-4 7-11 9-10 2-9 4-7	27 1976 *11 1977 2.16 1967 (78 ER, 335 IP) 3.16:1 1996 (663 K, 210 BB *26 2002
Both Teams Season: Game: Season: Game: Both Teams Season:	:: *52 *622 .522 .341 56 :: *94 *1,462	vs. N.C. State, Apr. 6, 1979 vs. South Carolina, Apr. 23, 1997 (South Carolina 36, Clemson 16) 1991 atting Average vs. Georgia Southern, Mar. 12, 2002 (23 H, 44 AB) 1991 (874 H, 2562 AB) Total Bases vs. South Carolina, May 8, 1962 (12 1B, 6 2B, 8 HR) vs. South Carolina, May 8, 1962 (22 1B,11 2B, 2 3B,11 HR) 1991 Runs Scored	Both Te Seasor Game: Seasor Rk 1. 2. 3. 4. 5. 7.	eams: 1: Gms 26 25 21 17 15 15 14	18 135 Fiel 1.000 .971	vs. Ge 1985 ding P many t 2002 (2 Year 1977 1995 1988 1992 1988 1996	ercentage imes 32 errors, 2,81 Score 12-2 18-0 4-3 7-0 23-6 7-3 7-5	1946 15 chances) Winning First Oppor Columbus Texas-Arling Ohio State Eastern Kar North Caroli Maine Seton Hall	Complete Gar Pitching Shut ERA: Strikeout-to-V Saves: * - ACC record Streaks nent tton	nes: outs: Valk Ratio: Valk Ratio: Score 1-2 2-4 7-11 9-10 2-9 4-7 4-5	27 1976 *11 1977 2.16 1967 (78 ER, 335 IP) 3.16:1 1996 (663 K, 210 BB *26 2002 Ended By South Carolina South Carolina South Carolina South Carolina Maryland % Brigham Young Duke Maryland
Both Teams Season: Game: Season: Game: Both Teams	:: *52 *622 .522 .341 56 :: *94 *1,462 *19	vs. N.C. State, Apr. 6, 1979 vs. South Carolina, Apr. 23, 1997 (South Carolina 36, Clemson 16) 1991 atting Average vs. Georgia Southern, Mar. 12, 2002 (23 H, 44 AB) 1991 (874 H, 2562 AB) Total Bases vs. South Carolina, May 8, 1962 (12 1B, 6 2B, 8 HR) vs. South Carolina, May 8, 1962 (22 1B,11 2B, 2 3B,11 HR) 1991	Both Te Seasor Seasor Rk 1. 2. 3. 4. 5.	eams: 1: Gms 26 25 21 17 15 15	18 135 Fiel 1.000 .971	vs. Ge 1985 ding P many t 2002 (i Year 1995 1988 1992 1988 1996	ercentage imes 32 errors, 2,81 Score 12-2 18-0 4-3 7-0 23-6 7-3	1946 15 chances) Winning First Oppor Columbus Texas-Arling Ohio State Eastern Ken North Caroli Maine	Complete Gar Pitching Shut ERA: Strikeout-to-V Saves: * - ACC record Streaks nent tton	nes: outs: Valk Ratio: Valk Ratio: Score 1-2 2-4 7-11 9-10 2-9 4-7	27 1976 *11 1977 2.16 1967 (78 ER, 335 IP) 3.16:1 1996 (663 K, 210 BB *26 2002
Both Teams Season: Game: Season: Game: Both Teams Season: Inning:	:: *52 *622 .522 .341 56 :: *94 *1,462 *19 *11	vs. N.C. State, Apr. 6, 1979 vs. South Carolina, Apr. 23, 1997 (South Carolina 36, Clemson 16) 1991 atting Average vs. Georgia Southern, Mar. 12, 2002 (23 H, 44 AB) 1991 (874 H, 2562 AB) Total Bases vs. South Carolina, May 8, 1962 (12 1B, 6 2B, 8 HR) vs. South Carolina, May 8, 1962 (12 1B, 12B, 2 3B, 11 HR) 1991 Runs Scored vs. Maryland, Mar. 21, 1998 (3rd)	Both Te Seasor Game: Seasor Rk 1. 2. 3. 4. 5. 7. 8.	eams: n: Gms 26 25 21 17 15 15 15 14 13 13 13 13	18 135 Fiel 1.000 .971	vs. Ge 1985 ding P many t 2002 (i Year 1995 1988 1992 1988 1992 1988 1999 2002 2002	ercentage imes 32 errors, 2,81 Score 12-2 18-0 4-3 7-0 23-6 7-3 7-5 6-3 7-4 11-3	1946 15 chances) Winning First Oppor Columbus Texas-Arling Ohio State Eastern Ken North Caroli Maine Seton Hall Tennessee Auburn South Alaba	Complete Gar Pitching Shut ERA: Strikeout-to-V Saves: * - ACC record Streaks nent ton tucky na-Charlotte	nes: outs: Valk Ratio: Score 1-2 2-4 7-11 9-10 2-9 4-7 4-5 4-5 4-8 4-6 0-3	27 1976 *11 1977 2.16 1967 (78 ER, 335 IP) 3.16:1 1996 (663 K, 210 BB *26 2002 Ended By South Carolina South Carolina South Carolina Maryland % Brigham Young Duke Maryland ! Creighton South Alabama N.C. State
Both Teams Season: Game: Season: Game: Both Teams Season: Inning: Game: Both Teams	:: *52 *622 .522 .341 56 :: *94 *1,462 *19 *41 :: *54	vs. N.C. State, Apr. 6, 1979 vs. South Carolina, Apr. 23, 1997 (South Carolina 36, Clemson 16) 1991 atting Average vs. Georgia Southern, Mar. 12, 2002 (23 H, 44 AB) 1991 (874 H, 2562 AB) Total Bases vs. South Carolina, May 8, 1962 (12 1B, 6 2B, 8 HR) vs. South Carolina, May 8, 1962 (22 1B,11 2B, 2 3B,11 HR) 1991 Runs Scored vs. Maryland, Mar. 21, 1998 (3rd) vs. N.C. State, Apr. 6, 1979 vs. South Carolina, Apr. 23, 1997 (South Carolina 38, Clemson 16)	Both Te Seasor Game: Seasor Rk 1. 2. 3. 4. 5. 7.	eams: n: Gms 26 25 21 17 15 15 14 13 13 13 12	18 135 Fiel 1.000 .971	vs. Ge 1985 ding P many t 2002 (i Year 1977 1995 1988 1992 1988 1999 1989 1989 1989 1989	ercentage imes 32 errors, 2,81 Score 12-2 18-0 4-3 7-0 23-6 7-3 7-5 6-3 7-4 11-3 4-1	1946 15 chances) Winning First Oppor Columbus Texas-Arling Ohio State Eastern Ken North Caroli Maine Seton Hall Tennesue Eanusuer South Alaba Erskine	Complete Gar Pitching Shut ERA: Strikeout-to-V Saves: * - ACC record Streaks nent ton tucky na-Charlotte	nes: outs: Valk Ratio: Score 1-2 2-4 7-11 9-10 2-9 4-7 4-5 4-8 4-6 0-3 5-7	27 1976 *11 1977 2.16 1967 (78 ER, 335 IP) 3.16:1 1996 (663 K, 210 BB *26 2002 Ended By South Carolina South Carolina South Carolina Maryland % Brigham Young Duke Maryland ! Creighton South Alabama N.C. State N.C. State
Both Teams Season: Game: Season: Game: Both Teams Season: Inning: Game:	:: *52 *622 .522 .341 56 :: *94 *1,462 *19 *41 :: *54	vs. N.C. State, Apr. 6, 1979 vs. South Carolina, Apr. 23, 1997 (South Carolina 36, Clemson 16) 1991 atting Average vs. Georgia Southern, Mar. 12, 2002 (23 H, 44 AB) 1991 (874 H, 2562 AB) Total Bases vs. South Carolina, May 8, 1962 (12 1B, 6 2B, 8 HR) vs. South Carolina, May 8, 1962 (22 1B,11 2B, 2 3B,11 HR) 1991 Runs Scored vs. Maryland, Mar. 21, 1998 (3rd) vs. South Carolina, Apr. 23, 1997	Both Te Seasor Game: Seasor Rk 1. 2. 3. 4. 5. 7. 8.	eams: n: Gms 266 255 211 177 155 144 133 133 122 12	18 135 Fiel 1.000 .971	vs. Ge 1985 ding P many t 2002 (f 2002 (f 2002 (f 1988 1995 1988 1996 1988 1996 1989 1991 2002 2002 1951 1967	ercentage imes 32 errors, 2,81 Score 12-2 18-0 4-3 7-0 23-6 7-3 7-5 6-3 7-4 11-3 4-1 6-5	1946 15 chances) Winning First Oppor Columbus Texas-Arling Ohio State Eastern Ken North Caroli Maine Seton Hall Tennessee Auburn South Alaba Erskine Furman	Complete Gar Pitching Shut ERA: Strikeout-to-V Saves: * - ACC record Streaks nent ton tucky na-Charlotte	nes: outs: Valk Ratio: Valk Ratio: Score 1-2 2-4 7-11 9-10 2-9 4-7 4-5 4-8 4-6 0-3 5-7 2-4	27 1976 *11 1977 2.16 1967 (78 ER, 335 IP) 3.16:1 1996 (663 K, 210 BB *26 2002 Ended By South Carolina South Carolina South Carolina South Carolina South Carolina Maryland % Brigham Young Duke Maryland !Creighton South Alabama N.C. State N.C. State N.C. State Virginia Tech
Both Teams Season: Game: Season: Game: Both Teams Season: Inning: Game: Both Teams	:: *52 *622 .522 .341 56 :: *94 *1,462 *19 *41 :: *54 *698	vs. N.C. State, Apr. 6, 1979 vs. South Carolina, Apr. 23, 1997 (South Carolina 36, Clemson 16) 1991 atting Average vs. Georgia Southern, Mar. 12, 2002 (23 H, 44 AB) 1991 (874 H, 2562 AB) Total Bases vs. South Carolina, May 8, 1962 (12 1B, 6 2B, 8 HR) vs. South Carolina, May 8, 1962 (22 1B, 11 2B, 2 3B, 11 HR) 1991 Runs Scored vs. Maryland, Mar. 21, 1998 (3rd) vs. N.C. State, Apr. 6, 1979 vs. South Carolina, Apr. 23, 1997 (South Carolina 38, Clemson 16) 1991	Both Te Seasor Game: Seasor Rk 1. 2. 3. 4. 5. 7. 8.	eams: n: Gms 26 25 21 17 15 15 14 13 13 13 12	18 135 Fiel 1.000 .971	vs. Ge 1985 ding P many t 2002 (i Year 1977 1995 1988 1992 1988 1999 1989 1989 1989 1989	ercentage imes 32 errors, 2,81 Score 12-2 18-0 4-3 7-0 23-6 7-3 7-5 6-3 7-4 11-3 4-1	1946 15 chances) Winning First Oppor Columbus Texas-Arling Ohio State Eastern Ken North Caroli Maine Seton Hall Tennesue Eanusuer South Alaba Erskine	Complete Gar Pitching Shut ERA: Strikeout-to-V Saves: * - ACC record Streaks nent ton tucky na-Charlotte	nes: outs: Valk Ratio: Score 1-2 2-4 7-11 9-10 2-9 4-7 4-5 4-8 4-6 0-3 5-7	27 1976 *11 1977 2.16 1967 (78 ER, 335 IP) 3.16:1 1996 (663 K, 210 BB *26 2002 Ended By South Carolina South Carolina South Carolina Maryland % Brigham Young Duke Maryland ! Creighton South Alabama N.C. State N.C. State
Both Teams Season: Game: Season: Game: Both Teams Season: Inning: Game: Both Teams	:: *52 *622 .522 .341 56 :: *94 *1,462 *19 *41 :: *54 *698 Hig	vs. N.C. State, Apr. 6, 1979 vs. South Carolina, Apr. 23, 1997 (South Carolina 36, Clemson 16) 1991 atting Average vs. Georgia Southern, Mar. 12, 2002 (23 H, 44 AB) 1991 (874 H, 2562 AB) Total Bases vs. South Carolina, May 8, 1962 (12 1B, 6 2B, 8 HR) vs. South Carolina, May 8, 1962 (22 1B,11 2B, 2 3B,11 HR) 1991 Runs Scored vs. Maryland, Mar. 21, 1998 (3rd) vs. N.C. State, Apr. 6, 1979 vs. South Carolina, Apr. 23, 1997 (South Carolina 38, Clemson 16)	Both Te Seasor Game: Seasor Rk 1. 2. 3. 4. 5. 7. 8.	eams: n: Gms 26 25 21 17 15 14 13 13 13 12 12 12 12	18 135 Fiel 1.000 .971	vs. Ge 1985 ding P many t 2002 (f Year 1977 1995 1988 1995 1988 1999 1991 2002 2002 2002 2002 2002 1967 1967	ercentage imes 32 errors, 2,81 Score 12-2 18-0 4-3 7-0 23-6 7-3 7-5 6-3 7-5 6-3 7-4 11-3 4-1 16-5 7-6	1946 15 chances) Winning First Oppor Columbus Texas-Arling Ohio State Eastern Ken Eastern Ken North Caroli Maine Seton Hall Tennessee Auburn South Alaba Erskine Furman Ohio	Complete Gar Pitching Shut ERA: Strikeout-to-V Saves: • - ACC record Streaks nent toon htucky na-Charlotte	nes: outs: Valk Ratio: Score 1-2 2-4 7-11 9-10 2-9 4-7 4-5 4-8 4-6 0-3 5-7 2-4 1-2	27 1976 *11 1977 2.16 1967 (78 ER, 335 IP) 3.16:1 1996 (663 K, 210 BB *26 2002 Ended By South Carolina South Carolina South Carolina South Carolina Maryland % Brigham Young Duke Maryland !Creighton South Alabama N.C. State N.C. State N.C. State Virginia Tech South Carolina
Both Teams Season: Game: Season: Game: Both Teams Season: Inning: Game: Both Teams Season: Game:	:: *52 *622 .522 .341 56 :: *94 *1,462 *19 *41 :: *54 *698 #ig +32	vs. N.C. State, Apr. 6, 1979 vs. South Carolina, Apr. 23, 1997 (South Carolina 36, Clemson 16) 1991 atting Average vs. Georgia Southern, Mar. 12, 2002 (23 H, 44 AB) 1991 (874 H, 2562 AB) Total Bases vs. South Carolina, May 8, 1962 (12 1B, 62B, 8 HR) vs. South Carolina, May 8, 1962 (22 1B,11 2B, 2 3B,11 HR) 1991 Runs Scored vs. Maryland, Mar. 21, 1998 (3rd) vs. N.C. State, Apr. 6, 1979 vs. South Carolina, Apr. 23, 1997 (South Carolina 38, Clemson 16) 1991 phest Run Margin vs. N.C. State, Apr. 6, 1979 (41-9 score)	Both Te Seasor Game: Seasor Rk 1. 2. 3. 4. 5. 7. 8.	eams: n: Gms 26 25 21 17 15 15 15 14 13 13 13 13 12 12 12 12 12 12 12 12 12 12	18 135 Fiel 1.000 .971	vs. Ge 1985 ding P many t 2002 (i Year 1995 1988 1992 1988 1992 1988 1999 1989 1989	ercentage imes 32 errors, 2,81 Score 12-2 18-0 4-3 7-0 23-6 7-3 7-5 6-3 7-4 11-3 4-1 6-5 7-6 10-3 6-5 14-11	1946 15 chances) Winning First Oppor Columbus Texas-Arling Ohio State Eastern Ken North Caroli Maine Seton Hall Tennessee Auburn South Alaba Erskine Furman Ohio Georgia North Caroli Auburn	Complete Gar Pitching Shut ERA: Strikeout-to-V Saves: * - ACC record Streaks nent notucky na-Charlotte ma	nes: outs: Valk Ratio: Score 1-2 2-4 7-11 9-10 2-9 4-7 4-5 4-8 4-6 0-3 5-7 2-4 1-2 2-3 14-15 6-13	27 1976 *11 1977 2.16 1967 (78 ER, 335 IP) 3.16:1 1996 (663 K, 210 BB *26 2002 Ended By South Carolina South Carolina South Carolina South Carolina Maryland % Brigham Young Duke Maryland % Brigham Young Duke Maryland ! Creighton South Alabama N.C. State N.C. State N.C. State N.C. State N.C. State N.C. State Virginia Tech South Carolina \$Eastern Michigan Georgia Georgia
Both Teams Season: Game: Season: Game: Both Teams Season: Inning: Game: Both Teams Season:	:: *52 *622 .522 .341 56 :: *94 *1,462 *19 *41 :: *54 *698 #ig +32	vs. N.C. State, Apr. 6, 1979 vs. South Carolina, Apr. 23, 1997 (South Carolina 36, Clemson 16) 1991 atting Average vs. Georgia Southern, Mar. 12, 2002 (23 H, 44 AB) 1991 (874 H, 2562 AB) Total Bases vs. South Carolina, May 8, 1962 (12 1B, 6 2B, 8 HR) vs. South Carolina, May 8, 1962 (22 1B,11 2B, 2 3B,11 HR) 1991 Runs Scored vs. Maryland, Mar. 21, 1998 (3rd) vs. N.C. State, Apr. 6, 1979 vs. South Carolina, Apr. 23, 1997 (South Carolina 38, Clemson 16) 1991 yhest Run Margin vs. N.C. State, Apr. 6, 1979 (41-9 score) 1991 (698 Clemson runs - 313 oppo-	Both Te Seasor Game: Seasor Rk 1. 2. 3. 4. 5. 7. 8.	eams: n: Gms 26 25 21 17 15 15 14 13 13 13 12 12 12 12 12 12 12 12 12 12	18 135 Fiel 1.000 .971	vs. Ge 1985 ding P many t 2002 (i Year 1977 1995 1988 1992 1988 1999 2002 2002 1951 1967 1976 1979 1986 1989	ercentage imes 32 errors, 2,81 Score 12-2 18-0 4-3 7-0 23-6 7-3 7-5 6-3 7-5 6-3 7-4 11-3 4-1 6-5 7-6 10-3 6-5 14-11 6-3	1946 15 chances) Winning First Oppor Columbus Texas-Arling Ohio State Eastern Ken North Caroli Maine Seton Hall Tennessee Auburn South Alaba Erskine Furman Ohio Georgia North Caroli Auburn Old Dominic	Complete Gar Pitching Shut ERA: Strikeout-to-V Saves: • - ACC record Streaks nent ton tucky na-Charlotte ma	nes: outs: Valk Ratio: Valk Ratio: Score 1-2 2-4 7-11 9-10 2-9 4-7 4-5 4-8 4-6 0-3 5-7 2-4 1-2 2-3 14-15 6-13 3-4	27 1976 *11 1977 2.16 1967 (78 ER, 335 IP) 3.16:1 1996 (663 K, 210 BB *26 2002 Ended By South Carolina South Carolina South Carolina South Carolina Maryland % Brigham Young Duke Maryland !Creighton South Alabama N.C. State N.C. State N.C. State Virginia Tech South Carolina \$ Eastern Michigan Georgia Georgia Georgia North Carolina
Both Teams Season: Game: Season: Game: Both Teams Season: Inning: Game: Both Teams Season: Game: Season:	:: *52 *622 .522 .341 56 :: *94 *1,462 *19 *41 *1,462 *19 *41 *54 *698 #10 +32 +385	vs. N.C. State, Apr. 6, 1979 vs. South Carolina, Apr. 23, 1997 (South Carolina 36, Clemson 16) 1991 atting Average vs. Georgia Southern, Mar. 12, 2002 (23 H, 44 AB) 1991 (874 H, 2562 AB) Total Bases vs. South Carolina, May 8, 1962 (12 1B, 6 2B, 8 HR) vs. South Carolina, May 8, 1962 (22 1B,11 2B, 2 3B,11 HR) 1991 Runs Scored vs. Maryland, Mar. 21, 1998 (3rd) vs. N.C. State, Apr. 6, 1979 vs. South Carolina, 38, Clemson 16) 1991 phest Run Margin vs. N.C. State, Apr. 6, 1979 (41-9 score) 1991 (698 Clemson runs - 313 oppo- nent runs)	Both Te Seasor Game: Seasor Rk 1. 2. 3. 4. 5. 7. 8. 11.	eams: n: Gms 26 25 21 17 15 14 13 13 13 13 12 12 12 12 12 12 12 12 12 12	18 135 Fiel 1.000 .971	vs. Ge 1985 ding P many t 2002 (f 2002 (f 2002 (f 2002 (f 1995 1988 1995 1988 1996 1989 1991 2002 2002 2002 1951 1967 1970 1976 1979 1986 1989 1984	ercentage imes 32 errors, 2,81 Score 12-2 18-0 4-3 7-0 23-6 7-3 7-5 6-3 7-5 6-3 7-4 11-3 4-1 4-1 6-5 7-6 10-3 6-5 14-11 6-3 13-8	1946 15 chances) Winning First Oppor Columbus Texas-Arling Ohio State Eastern Ken North Caroli Maine Seton Hall Tennessee Auburn South Alaba Erskine Furman Ohio Georgia North Caroli Auburn Ohio Georgia North Caroli Auburn Ohio	Complete Gar Pitching Shut ERA: Strikeout-to-V Saves: • - ACC record Streaks nent ton tucky na-Charlotte ma	nes: outs: Valk Ratio: Valk Ratio: Score 1-2 2-4 7-11 9-10 2-9 4-7 4-5 4-8 4-6 0-3 5-7 2-4 1-2 2-3 14-15 6-13 3-4 4-7	27 1976 *11 1977 2.16 1967 (78 ER, 335 IP) 3.16:1 1996 (663 K, 210 BB *26 2002
Both Teams Season: Game: Season: Game: Both Teams Season: Inning: Game: Both Teams Season: Game:	:: *52 *622 .522 .341 56 :: *94 *1,462 *19 *41 *1,462 *19 *41 *54 *698 #10 +32 +385	vs. N.C. State, Apr. 6, 1979 vs. South Carolina, Apr. 23, 1997 (South Carolina 36, Clemson 16) 1991 atting Average vs. Georgia Southern, Mar. 12, 2002 (23 H, 44 AB) 1991 (874 H, 2562 AB) Total Bases vs. South Carolina, May 8, 1962 (12 1B, 6 2B, 8 HR) vs. South Carolina, May 8, 1962 (22 1B,11 2B, 2 3B,11 HR) 1991 Runs Scored vs. Maryland, Mar. 21, 1998 (3rd) vs. N.C. State, Apr. 6, 1979 vs. South Carolina, Apr. 23, 1997 (South Carolina 38, Clemson 16) 1991 yhest Run Margin vs. N.C. State, Apr. 6, 1979 (41-9 score) 1991 (698 Clemson runs - 313 oppo-	Both Te Seasor Game: Seasor Rk 1. 2. 3. 4. 5. 7. 8.	eams: n: Gms 26 25 21 17 15 15 14 13 13 13 12 12 12 12 12 12 12 12 12 12	18 135 Fiel 1.000 .971	vs. Ge 1985 ding P many t 2002 (f Year 1977 1995 1988 1995 1988 1999 1991 2002 2002 2002 2002 2002 2002	ercentage imes 32 errors, 2,81 Score 12-2 18-0 4-3 7-0 23-6 7-3 7-5 6-3 7-5 6-3 7-5 6-3 7-4 11-3 6-5 7-6 10-3 6-5 14-11 6-5 14-11 6-5 14-11 6-3 13-8 4-1	1946 15 chances) Winning First Oppor Columbus Texas-Arling Ohio State Eastern Ken North Caroli Maine Seton Hall Tennessee Auburn South Alaba Erskine Furman Ohio Georgia North Caroli Auburn Ohio Georgia North Caroli Auburn Ohio Georgia North Caroli Auburn Ohio Georgia North Caroli Auburn Ohio State Furman Ohio State North Caroli North Caroli	Complete Gar Pitching Shut ERA: Strikeout-to-V Saves: - ACC record Streaks nent toon tucky na-Charlotte	nes: outs: Valk Ratio: Score 1-2 2-4 7-11 9-10 2-9 4-7 4-5 4-8 4-6 0-3 5-7 2-4 1-2 2-3 14-15 6-13 3-4 4-7 1-10	27 1976 *11 1977 2.16 1967 (78 ER, 335 IP) 3.16:1 1996 (663 K, 210 BB *26 2002 Ended By South Carolina South Carolina South Carolina South Carolina Maryland % Brigham Young Duke Maryland ! Creighton South Alabama N.C. State N.C. State N.C. State N.C. State N.C. State Virginia Tech South Carolina \$Eastern Michigan Georgia Georgia North Carolina South Carolina South Carolina South Carolina Duke
Both Teams Season: Game: Season: Game: Both Teams Season: Inning: Game: Both Teams Season: Game: Season:	:: *52 *622 .522 .341 56 :: *94 *1,462 *19 *41 *41 *54 *698 Hig +32 +385 +5.5	vs. N.C. State, Apr. 6, 1979 vs. South Carolina, Apr. 23, 1997 (South Carolina 36, Clemson 16) 1991 atting Average vs. Georgia Southern, Mar. 12, 2002 (23 H, 44 AB) 1991 (874 H, 2562 AB) Total Bases vs. South Carolina, May 8, 1962 (12 1B, 6 2B, 8 HR) vs. South Carolina, May 8, 1962 (22 1B,11 2B, 2 3B,11 HR) 1991 Runs Scored vs. Maryland, Mar. 21, 1998 (3rd) vs. N.C. State, Apr. 6, 1979 vs. South Carolina, 38, Clemson 16) 1991 phest Run Margin vs. N.C. State, Apr. 6, 1979 (41-9 score) 1991 (698 Clemson runs - 313 oppo- nent runs)	Both Te Seasor Game: Seasor Rk 1. 2. 3. 4. 5. 7. 8. 11.	eams: n: Gms 26 25 21 17 15 14 13 13 13 12 12 12 12 12 12 12 12 12 12	18 135 Fiel 1.000 .971	vs. Ge 1985 ding P many t 2002 (f 2002 (f 2002 (f 2002 (f 1995 1988 1995 1988 1996 1989 1991 2002 2002 2002 1951 1967 1970 1976 1979 1986 1989 1984	ercentage imes 32 errors, 2,81 Score 12-2 18-0 4-3 7-0 23-6 7-3 7-5 6-3 7-5 6-3 7-4 11-3 4-1 4-1 6-5 7-6 10-3 6-5 14-11 6-3 13-8	1946 15 chances) Winning First Oppor Columbus Texas-Arling Ohio State Eastern Ken North Caroli Maine Seton Hall Tennessee Auburn South Alaba Erskine Furman Ohio Georgia North Caroli Auburn Ohio Georgia North Caroli Auburn Ohio	Complete Gar Pitching Shut ERA: Strikeout-to-V Saves: - ACC record Streaks nent toon tucky na-Charlotte	nes: outs: Valk Ratio: Valk Ratio: Score 1-2 2-4 7-11 9-10 2-9 4-7 4-5 4-8 4-6 0-3 5-7 2-4 1-2 2-3 14-15 6-13 3-4 4-7	27 1976 *11 1977 2.16 1967 (78 ER, 335 IP) 3.16:1 1996 (663 K, 210 BB *26 2002
Both Teams Season: Game: Season: Game: Both Teams Season: Inning: Game: Both Teams Season: Game: Season:	:: *52 *622 .522 .341 56 :: *94 *1,462 *19 *41 :: *54 *698 Hig +32 +385 +5.5 LO	vs. N.C. State, Apr. 6, 1979 vs. South Carolina, Apr. 23, 1997 (South Carolina 36, Clemson 16) 1991 atting Average vs. Georgia Southern, Mar. 12, 2002 (23 H, 44 AB) 1991 (874 H, 2562 AB) Total Bases vs. South Carolina, May 8, 1962 (12 1B, 6 2B, 8 HR) vs. South Carolina, May 8, 1962 (12 1B, 12B, 2 3B, 11 HR) 1991 Runs Scored vs. Maryland, Mar. 21, 1998 (3rd) vs. N.C. State, Apr. 6, 1979 vs. South Carolina, Apr. 23, 1997 (South Carolina 38, Clemson 16) 1991 phest Run Margin vs. N.C. State, Apr. 6, 1979 (41-9 score) 1991 (698 Clemson runs - 313 oppo- nent runs) 1991	Both Te Seasor Game: Seasor Rk 1. 2. 3. 4. 5. 7. 8. 11.	eams: n: Gms 26 25 21 17 15 15 15 14 4 13 13 13 13 12 12 12 12 12 12 12 12 12 12	18 135 Fiel 1.000 .971	vs. Ge 1985 ding P many t 2002 (i Year 1995 1988 1995 1988 1992 1988 1999 1989 1989 1991 2002 2002 1951 1967 1970 1976 1977 1976 1979 1986 1978 1989 1994	ercentage imes 32 errors, 2,81 Score 12-2 18-0 4-3 7-0 23-6 7-3 7-5 6-3 7-4 11-3 4-1 1-3 4-1 1-5 5 7-6 10-3 6-5 14-11 6-3 13-8 4-1 5-2 5-2 16-6	1946 15 chances) Winning First Oppor Columbus Texas-Arling Ohio State Eastern Ken North Caroli Maine Seton Hall Tennessee Auburn South Alabaa Erskine Furman Ohio Georgia North Caroli Auburn Old Dominic Fresno Statt Fresno Statt Rewerry Georgia Sou Campbell N.C. State	Complete Gar Pitching Shut ERA: Strikeout-to-V Saves: - ACC record Streaks nent toon tucky na-Charlotte	nes: outs: Valk Ratio: Score 1-2 2-4 7-11 9-10 2-9 4-7 4-5 4-8 4-6 0-3 5-7 2-4 4-5 4-8 4-6 0-3 5-7 2-4 1-2 2-3 14-15 6-13 3-4 4-7 1-10 3-4 4-5 6-11	27 1976 *11 1977 2.16 1967 (78 ER, 335 IP) 3.16:1 1996 (663 K, 210 BB *26 2002 Ended By South Carolina South Carolina South Carolina South Carolina Maryland % Brigham Young Duke Maryland % Brigham Young Duke Maryland ! Creighton South Alabama N.C. State N.C. State N.C. State N.C. State N.C. State Virginia Tech South Carolina \$Eastern Michigan Georgia Georgia Georgia North Carolina South Carolina Duke East Carolina North Carolina South Carolina South Carolina
Both Teams Season: Game: Season: Game: Both Teams Season: Inning: Game: Season: Game: Season: Per Game:	:: *52 *622 .522 .341 56 :: *94 *1,462 *19 *41 *41 *698 #41 *698 #42 +32 +385 +5.5 LO -23	vs. N.C. State, Apr. 6, 1979 vs. South Carolina, Apr. 23, 1997 (South Carolina 36, Clemson 16) 1991 atting Average vs. Georgia Southern, Mar. 12, 2002 (23 H, 44 AB) 1991 (874 H, 2562 AB) Total Bases vs. South Carolina, May 8, 1962 (12 1B, 6 2B, 8 HR) vs. South Carolina, May 8, 1962 (22 1B,11 2B, 2 3B,11 HR) 1991 Runs Scored vs. Maryland, Mar. 21, 1998 (3rd) vs. N.C. State, Apr. 6, 1979 vs. South Carolina, Apr. 23, 1997 (South Carolina 38, Clemson 16) 1991 yhest Run Margin vs. N.C. State, Apr. 6, 1979 (41-9 score) 1991 (698 Clemson runs - 313 oppo- nent runs) 1991 west Run Margin vs. Georgia, Apr. 4, 1939 (27-4 score) 1956 (172 opponent runs - 102	Both Te Seasor Game: Seasor Rk 1. 2. 3. 4. 5. 7. 8. 11.	eams: n: Gms 26 25 21 17 15 15 15 14 13 13 13 13 12 12 12 12 12 12 12 12 12 12	18 135 Fiel 1.000 .971	vs. Ge 1985 ding P 2002 (f 2002 (f 2002 (f 2002 (f 1995 1988 1995 1988 1996 1989 1991 2002 2002 1951 1967 1970 1976 1979 1986 1989 1994 1975 1988 1989 1994 1976	ercentage imes 32 errors, 2,81 Score 12-2 18-0 4-3 7-0 23-6 7-3 7-5 6-3 7-4 11-3 4-1 6-5 7-6 10-3 14-11 6-5 14-11 6-3 13-8 4-1 5-2 (6-2 16-6 11-1	1946 15 chances) Winning First Oppor Columbus Texas-Arling Ohio State Eastern Ken North Caroli Maine Seton Hall Tennessee Auburn South Alabaa Erskine Furman Ohio Georgia North Caroli Auburn Ohio Georgia North Caroli Auburn Ohio Georgia North Caroli Auburn Old Dominic Fresno State Newberry Georgia Sou Campbell N.C. State Columbus	Complete Gar Pitching Shut ERA: Strikeout-to-V Saves: - ACC record Streaks nent ton tucky na-Charlotte ma na na	nes: outs: Valk Ratio: Score 1-2 2-4 7-11 9-10 2-9 4-7 4-5 4-8 4-6 0-3 5-7 2-4 1-2 2-3 14-15 6-13 3-4 4-7 1-10 3-4 4-7 1-10 3-4 4-5 6-11 6-7	27 1976 *11 1977 2.16 1967 (78 ER, 335 IP) 3.16:1 1996 (663 K, 210 BB *26 2002
Both Teams Season: Game: Season: Game: Both Teams Season: Inning: Game: Both Teams Season: Game: Season: Per Game: Season:	:: *52 *622 .522 .341 56 :: *94 *1,462 *19 *41 *1,462 *19 *41 *1,462 *19 *41 *1,462 *19 *41 *1,462 *19 *41 *41 *54 *698 Hig +32 +385 +5.5 LO -23 -70	vs. N.C. State, Apr. 6, 1979 vs. South Carolina, Apr. 23, 1997 (South Carolina 36, Clemson 16) 1991 atting Average vs. Georgia Southern, Mar. 12, 2002 (23 H, 44 AB) 1991 (874 H, 2562 AB) Total Bases vs. South Carolina, May 8, 1962 (12 1B, 6 2B, 8 HR) vs. South Carolina, May 8, 1962 (12 1B, 11 2B, 2 3B, 11 HR) 1991 Runs Scored vs. Maryland, Mar. 21, 1998 (3rd) vs. N.C. State, Apr. 6, 1979 vs. South Carolina 38, Clemson 16) 1991 ghest Run Margin vs. N.C. State, Apr. 6, 1979 (41-9 score) 1991 (698 Clemson runs - 313 oppo- nent runs) 1991 vs. Georgia, Apr. 4, 1939 (27-4 score) 1956 (172 opponent runs - 102 Clemson runs)	Both Te Seasor Game: Seasor Rk 1. 2. 3. 4. 5. 7. 8. 11.	eams: n: Gms 26 25 21 17 15 14 13 13 13 12 12 12 12 12 12 12 12 12 12	18 135 Fiel 1.000 .971	vs. Ge 1985 ding P many t 2002 (f Year 1977 1995 1988 1995 1988 1996 1989 1991 2002 2002 1951 1967 1970 1976 1979 1986 1989 1989 1989 1989 1989	ercentage imes 32 errors, 2,81 Score 12-2 18-0 4-3 7-0 23-6 7-3 7-5 6-3 7-5 6-3 7-4 11-3 4-1 16-5 7-6 10-3 6-5 14-11 6-3 13-8 4-1 5-2 6-2 16-6 10-3 13-8 4-1 5-2 6-2 16-6 11-1 9-3	1946 15 chances) Winning First Oppor Columbus Texas-Arling Ohio State Eastern Ken North Caroli Maine Seton Hall Tennessee Auburn South Alaba Erskine Furman Ohio Georgia North Caroli Auburn Ohio Georgia North Caroli Auburn Ohio Georgia North Caroli Auburn Ohio Georgia North Caroli Auburn Ohio Georgia North Caroli Auburn Old Dominic Fresno State Newberry Georgia Sou Campbell N.C. State Columbus South Caroli	Complete Gar Pitching Shut ERA: Strikeout-to-V Saves: - ACC record Streaks nent ton tucky na-Charlotte ma na na	nes: outs: Valk Ratio: Score 1-2 2-4 7-11 9-10 2-9 4-7 4-5 4-8 4-6 0-3 5-7 2-4 1-2 2-3 14-15 6-13 3-4 4-7 1-10 3-4 4-5 6-11 6-7 2-4	27 1976 *11 1977 2.16 1967 (78 ER, 335 IP) 3.16:1 1996 (663 K, 210 BB *26 2002
Both Teams Season: Game: Season: Game: Both Teams Season: Inning: Game: Both Teams Season: Game: Season: Per Game:	:: *52 *622 .522 .341 56 :: *94 *1,462 *19 *41 *1,462 *19 *41 *1,462 *19 *41 *1,462 *19 *41 *1,462 *19 *41 *41 *54 *698 Hig +32 +385 +5.5 LO -23 -70	vs. N.C. State, Apr. 6, 1979 vs. South Carolina, Apr. 23, 1997 (South Carolina 36, Clemson 16) 1991 atting Average vs. Georgia Southern, Mar. 12, 2002 (23 H, 44 AB) 1991 (874 H, 2562 AB) Total Bases vs. South Carolina, May 8, 1962 (12 1B, 6 2B, 8 HR) vs. South Carolina, May 8, 1962 (22 1B,11 2B, 2 3B,11 HR) 1991 Runs Scored vs. Maryland, Mar. 21, 1998 (3rd) vs. N.C. State, Apr. 6, 1979 vs. South Carolina, Apr. 23, 1997 (South Carolina 38, Clemson 16) 1991 yhest Run Margin vs. N.C. State, Apr. 6, 1979 (41-9 score) 1991 (698 Clemson runs - 313 oppo- nent runs) 1991 west Run Margin vs. Georgia, Apr. 4, 1939 (27-4 score) 1956 (172 opponent runs - 102	Both Te Seasor Game: Seasor Rk 1. 2. 3. 4. 5. 7. 8. 11.	eams: n: Gms 26 25 21 17 15 15 15 14 13 13 13 13 12 12 12 12 12 12 12 12 12 12	18 135 Fiel 1.000 .971	vs. Ge 1985 ding P 2002 (f 2002 (f 2002 (f 2002 (f 1995 1988 1995 1988 1996 1989 1991 2002 2002 1951 1967 1970 1976 1979 1986 1989 1994 1975 1988 1989 1994 1976	ercentage imes 32 errors, 2,81 Score 12-2 18-0 4-3 7-0 23-6 7-3 7-5 6-3 7-4 11-3 4-1 6-5 7-6 10-3 14-11 6-5 14-11 6-3 13-8 4-1 5-2 (6-2 16-6 11-1	1946 15 chances) Winning First Oppor Columbus Texas-Arling Ohio State Eastern Ken North Caroli Maine Seton Hall Tennessee Auburn South Alabaa Erskine Furman Ohio Georgia North Caroli Auburn Ohio Georgia North Caroli Auburn Ohio Georgia North Caroli Auburn Old Dominic Fresno State Newberry Georgia Sou Campbell N.C. State Columbus	Complete Gar Pitching Shut ERA: Strikeout-to-V Saves: - ACC record Streaks nent ton tucky na-Charlotte ma na na	nes: outs: Valk Ratio: Score 1-2 2-4 7-11 9-10 2-9 4-7 4-5 4-8 4-6 0-3 5-7 2-4 1-2 2-3 14-15 6-13 3-4 4-7 1-10 3-4 4-7 1-10 3-4 4-5 6-11 6-7	27 1976 *11 1977 2.16 1967 (78 ER, 335 IP) 3.16:1 1996 (663 K, 210 BB *26 2002

and an and shares

Stolen Bases

Ą

C 40 1

1.01

 Game:
 12
 vs. The Citadel, Apr. 21, 1950

 Season:
 *188
 1988

17 Consecutive 40–Win Seasons

98

5-4

16-4

% - Fresno, CA; \$ - NCAA Tournament; ! - College World Series

Virginia

East Carolina

1995

1998

10

10

www.clemsontigers.com

Florida State

Florida Atlantic

2-5

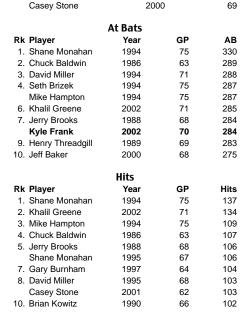
5-6




Season Bests

Batting

		Games	
Rk	Player	Ye	ar
1.	Seth Brizek	19	94
	Mike Hampton	19	94
	Shane Monahan	19	94
4.	David Miller	19	94
	Andy Monin	19	94
	Khalil Greene	20	02
	Michael Johnson	20	02
8.	Kyle Frank	20	02
9.	Steve Baucom	19	87
	Mike Couture	19	89
	Henry Threadgill	19	89
	Eric Macrina	19	91
	Khalil Greene	19	99
	Jason Harris	19	99
	Henrí Stanley	19	99
	Patrick Boyd	20	00
	Khalil Greene	20	00
	Casev Stone	20	00





Bill Spiers, a Tiger from 1985–87, had a record 11 triples in 1987. He went on to play 13 seasons in the Major Leagues and total 35 triples with the Milwaukee Brewers, New York Mets, and Houston Astros.



Michael Johnson, Khalil Greene, and Jeff Baker, the most prolific trio in Clemson history, each hit over 20 homers in 2002 to rank atop the single-season home run list.

Mult	iple-Hit Gan	nes	
Rk Player	Year	GP	MHG
1. Shane Monahan	1994	75	46
2. Khalil Greene	2002	71	42
3. Chuck Baldwin	1986	63	37
4. Mike Hampton	1994	75	34
David Miller	1995	68	34
6. Shane Monahan	1995	68	33
7. Khalil Greene	1999	69	31
8. Jerry Brooks	1988	68	30
Mike Milchin	1988	68	30
Brian Kowitz	1990	66	30
Gary Burnham	1997	64	30
Patrick Boyd	1999	62	30
Casey Stone	2001	60	30
	Singles		
Rk Player	Year	GP	1B
1. Shane Monahan	1994	75	94
2. Casey Stone	2000	69	82
Casey Stone	2001	60	82
4. Mike Hampton	1994	75	73
Khalil Greene	2002	71	73
6. David Miller	1994	71	72
Eric DeMoura	1997	63	72
8. Brian Kowitz	1990	66	71
9. David Miller	1995	68	70
Kyle Frank	2002	70	70
	Doubles		
Rk Player	Year	GP	2B
1. Khalil Greene	2002	71	33
2. Kurt Bultmann	1997	60	31
3. Gary Burnham	1995	66	27
4. Billy McMillon	1991	65	26
5. Gary Burnham	1996	68	24
Khalil Greene	2000	69	24
7. Chuck Baldwin	1986	63	23
Kevin Northrup	1992	64	23
Shane Monahan	1994	75	23
Gary Burnham	1997	64	23
Kurt Bultmann	1999	68	23
	Triples		
Rk Player	Year	GP	3B
1. Bill Spiers	1987	64	11
2. David Miller	1995	68	10
3. Kevin Northrup	1991	67	9
Shane Monahan	1994	75	9
5. Don Russell	1969	46	8
Dave Caldwell	1976	50	8
Shawn Satterfield	1992	55	8
8. Rusty Adkins	1967	38	7
Shane Monahan	1993	65	7
Ryan Riley	2000	55	7

	н	ome Rur	ıs		
Rk	Player	Year		GP	HR
	Khalil Greene	2002		71	27
	Jeff Baker	2002		68	25
	Michael Johnson	2002		71	25
4	Eric Macrina	1991		69	24
	Matthew LeCroy	1997		64	24
	Jeff Baker	2001		60	23
	Jim McCollom	1985		64	21
	Keith Williams	1993		65	19
	Eric Macrina	1990		53	18
5.	Michael Johnson	2001		62	18
	Evt	ra Base l	Hitc		
DL	Player	Year	ints	GP	EBH
	Khalil Greene	2002		71	בםח 61
	Kurt Bultmann	1997		60	48
	Michael Johnson	1997 2002		60 71	48 45
-	Jim McCollom	1985		64	45 44
		1965		68	44 44
	Jerry Brooks				44 43
0.	Eric Macrina	1991		69 75	
	Shane Monahan	1994		75	43
-	Keith Williams	1993		65	41
9.	Chuck Baldwin	1986		63	40
	Billy McMillon	1991		65	40
	Gary Burnham	1997		64	40
	Patrick Boyd	1999		62	40
		RBIs			
	Player	Year		GP	RBI
	Khalil Greene	2002		71	91
	Jeff Baker	2002		68	87
	Eric Macrina	1991		69	84
	Gary Burnham	1997		64	82
	Michael Johnson	2002		71	81
	Jerry Brooks	1988		68	80
	Keith Williams	1993		65	79
	Matthew LeCroy	1997		64	79
	David Miller	1995		68	78
10.	Jim Crowley	1991		68	77
		ing Aver			
	•	n. 50 at ba	ats)		
	Player	Year	AB	Hits	Avg.
1.	Dude Buchanan	1941	68	33	.485
	Khalil Greene	2002	285	134	.470
3.	Homer Coker	1942	52	24	.462
	Homer Coker	1943	52	24	.462
	Rusty Adkins	1965	126	56	.444
6.	Johnny Jones	1962	82	36	.439
	Hank Sullivan	1943	63	27	.429
8.	Wyman Morris	1953	64	27	.422
9.	Denny Walling	1975	140	59	.421
10.	Shane Monahan	1994	330	137	.415

Season Bests



Slugging Percentage (min. 50 at bats)						
Rk Player	Year	AB	тв	Pct.		
1. Khalil Greene	2002	285	250	.877		
2. Dude Buchanan	1941	68	55	.809		
3. Denny Walling	1975	140	113	.807		
4. Joey Taylor	1962	64	49	.766		
5. Homer Coker	1943	52	39	.750		
6. Michael Johnson	2002	263	197	.749		
7. Jim McCollom	1985	251	188	.749		
8. Doug Kingsmore	1954	89	66	.742		
9. Jeff Baker	2001	202	156	.738		
10. Matthew LeCroy	1997	237	171	.722		
Te	otal Base	es				
Rk Player	Year		GP	тв		
1. Khalil Greene	2002		71	250		
2. Shane Monahan	1994		75	211		
3. Michael Johnson	2002		71	197		
Jim McCollom	1985		64	188		
Chuck Baldwin	1986		63	180		
Jerry Brooks	1988		68	179		
Eric Macrina	1991		69	179		
Jeff Baker	2002		68	177		
Keith Williams	1993		65	176		
Gary Burnham	1997		64	176		
Ru	ins Score	ed				
Rk Player	Year		GP	Runs		
1. Shane Monahan	1994		75	97		
Bert Heffernan	1988		68	93		
Khalil Greene	2002		71	93		
Brian Kowitz	1990		66	87		
Henrí Stanley	1999		69	85		
Mike Hampton	1994		75	84		
7. Gary Burnham	1997		64	83		
8. Shane Monahan	1995		67	82		
9. Jim Crowley	1991		68	79		
David Miller	1995		68	79		
	olen Bas	es				
Rk Player	Year		GP	SB		
1. Henry Threadgill	1989		69	47		
Kevin Northrup	1992		64	47		
3. Mike Hampton	1994		75	39		
4. Bill Spiers	1986		62	35		
5. Randy Mazey	1988		66	34		
Mike Couture	1989		69	34		
Brian Kowitz	1990		66	34		
Mike Couture	1988		62	32		



Rusty Adkins went the entire 1965 season (126 at bats) without striking out.

Billy Weems	1980	59	30
Brooks Shumake	1983	50	30
6		4.	
	rifice Bun		~
Rk Player	Year 2000	GP	Sac. 14
 Casey Stone Steve Pyzik 	2000 2001	69 52	14
3. Doug Livingston	1995	52 68	9
Ryan Riley	2001	62	9
5. Joe Taylor	1992	54	8
Kurt Bultmann	1996	63	8
Doug Roper	1998	58	8
8. Neil Simons	1978	52	7
Jason Embler	1996	63	7
Bradley LeCroy	1999	64	7
6 -	anifian Fila		
Sdo Rk Player	crifice Flie Year	S GP	SF
1. Keith Williams	1993	65	эг 11
2. Jim McCollom	1995	64	9
Matthew LeCroy	1996	67	9
4. Chuck Baldwin	1986	63	8
Mike Milchin	1988	66	8
Jim Crowley	1991	68	8
Keith Williams	1992	62	8
	t-by-Pitcl		
Rk Player	Year	GP	HBP
 Khalil Greene Mike Hampton 	2001 1994	63 75	21 17
Gary Burnham	1995	66	17
4. Khalil Greene	2000	69	15
5. Mike Couture	1988	62	14
6. Mike Couture	1989	69	12
Seth Brizek	1994	75	12
Doug Livingston	1996	58	12
9. Jeff Baker	2001	58	11
Ryan Riley	2001	62	11
Jeff Baker	2002	68	11
Khalil Greene	2002	71	11
	Walks		
Rk Plaver	Walks	GP	BB
Rk Player 1. Jason Harris	Year	GP 69	BB 64
Rk Player 1. Jason Harris Henrí Stanley			
1. Jason Harris	Year 1999	69	64
1. Jason Harris Henrí Stanley	Year 1999 1999	69 69	64 64
 Jason Harris Henrí Stanley Bert Heffernan Gary Burnham Bert Heffernan 	Year 1999 1999 1988 1996 1986	69 69 68	64 64 62
 Jason Harris Henri Stanley Bert Heffernan Gary Burnham Bert Heffernan Mike Couture 	Year 1999 1999 1988 1996 1986 1989	69 69 68 68 61 69	64 64 62 61 55 55
 Jason Harris Henrí Stanley Bert Heffernan Gary Burnham Bert Heffernan Mike Couture Matthew LeCroy 	Year 1999 1999 1988 1996 1986 1989 1997	69 69 68 68 61 69 64	64 64 62 61 55 55 55 53
 Jason Harris Henri Stanley Bert Heffernan Gary Burnham Bert Heffernan Mike Couture Matthew LeCroy Kevin Northrup 	Year 1999 1988 1996 1986 1986 1989 1997 1992	69 68 68 61 69 64 64	64 64 61 55 55 53 51
 Jason Harris Henri Stanley Bert Heffernan Gary Burnham Bert Heffernan Mike Couture Matthew LeCroy Kevin Northrup Kurt Seibert 	Year 1999 1999 1988 1996 1986 1989 1997 1992 1976	69 69 68 68 61 69 64 64 44	64 64 61 55 55 53 51 50
 Jason Harris Henri Stanley Bert Heffernan Gary Burnham Bert Heffernan Mike Couture Matthew LeCroy Kevin Northrup Kurt Seibert Brian Ellis 	Year 1999 1999 1988 1996 1986 1986 1987 1997 1992 1976 1999	69 69 68 61 69 64 64 44 61	64 64 61 55 55 53 51 50 50
 Jason Harris Henri Stanley Bert Heffernan Gary Burnham Bert Heffernan Mike Couture Matthew LeCroy Kevin Northrup Kurt Seibert 	Year 1999 1999 1988 1996 1986 1989 1997 1992 1976	69 69 68 68 61 69 64 64 44	64 64 61 55 55 53 51 50
 Jason Harris Henri Stanley Bert Heffernan Gary Burnham Bert Heffernan Mike Couture Matthew LeCroy Kevin Northrup Kurt Seibert Brian Ellis 	Year 1999 1999 1988 1996 1986 1989 1997 1992 1976 1999 2002	69 69 68 61 69 64 64 44 61 71	64 64 61 55 55 53 51 50 50
 Jason Harris Henri Stanley Bert Heffernan Gary Burnham Bert Heffernan Mike Couture Matthew LeCroy Kevin Northrup Kurt Seibert Brian Ellis Michael Johnson 	Year 1999 1999 1988 1996 1986 1989 1997 1992 1976 1999 2002	69 69 68 61 69 64 64 44 61 71	64 64 61 55 55 53 51 50 50
 Jason Harris Henri Stanley Bert Heffernan Gary Burnham Bert Heffernan Mike Couture Matthew LeCroy Kevin Northrup Kurt Seibert Brian Ellis Michael Johnson Fewest Str	Year 1999 1988 1986 1986 1989 1997 1992 1976 1999 2002 rikeouts P	69 69 68 61 69 64 64 44 41 71 71	64 62 61 55 53 51 50 50 50 50
 Jason Harris Henri Stanley Bert Heffernan Gary Burnham Bert Heffernan Mike Couture Matthew LeCroy Kevin Northrup Kurt Seibert Brian Ellis Michael Johnson Fewest Str Rk Player Rusty Adkins Neil Simons 	Year 1999 1998 1988 1996 1986 1989 1997 1992 1976 1999 2002 rikeouts P Year	69 69 68 61 69 64 64 44 41 71 71 er At Bat AB/K	64 64 65 55 53 51 50 50 50 Ratio
 Jason Harris Henri Stanley Bert Heffernan Gary Burnham Bert Heffernan Mike Couture Matthew LeCroy Kevin Northrup Kurt Seibert Brian Ellis Michael Johnson Fewest Str Rk Player Rusty Adkins Neil Simons Randy Bray 	Year 1999 1999 1988 1996 1986 1986 1987 1997 1992 1976 1999 2002 rikeouts P Year 1965 1980 1969	69 69 68 68 61 69 64 64 44 61 71 Cer At Bat AB/K 126/0 274/10 167/6	64 64 62 61 55 53 53 51 50 50 50 50 0/126.0 1/28.0 1/27.8
 Jason Harris Henri Stanley Bert Heffernan Gary Burnham Bert Heffernan Mike Couture Matthew LeCroy Kevin Northrup Kurt Seibert Brian Ellis Michael Johnson Fewest Str Rk Player Rusty Adkins Neil Simons Randy Bray Casey Stone 	Year 1999 1999 1988 1996 1988 1989 1997 1992 1997 1992 2002 Fikeouts P Year 1965 1980 1969 2001	69 69 68 68 61 69 64 64 44 61 71 er At Bat AB/K 126/0 274/10 167/6 263/9	64 62 61 55 53 51 50 50 50 50 8atio 0/126.0 1/28.0 1/27.8
 Jason Harris Henri Stanley Bert Heffernan Gary Burnham Bert Heffernan Mike Couture Matthew LeCroy Kevin Northrup Kurt Seibert Brian Ellis Michael Johnson Fewest Sti Rk Player Rusty Adkins Neil Simons Randy Bray Casey Stone Ellis Dantzler 	Year 1999 1999 1988 1996 1986 1989 1997 1992 1997 1992 2002 rikeouts P Year 1965 1980 1969 2001 1966	69 69 68 68 61 69 64 64 44 44 71 71 ********************************	64 64 62 61 55 55 53 50 50 0/126.0 1/27.8 1/27.4 1/27.4
 Jason Harris Henri Stanley Bert Heffernan Gary Burnham Bert Heffernan Mike Couture Matthew LeCroy Kevin Northrup Kurt Seibert Brian Ellis Michael Johnson Fewest Stri Rk Player Rusty Adkins Neil Simons Randy Bray Casey Stone Ellis Dantzler Jimmy Key 	Year 1999 1988 1996 1986 1989 1997 1992 1976 1999 2002 rikeouts P Year 1965 1980 1965 1980 1969 2001 1966 1980	69 69 68 68 61 69 64 64 44 44 71 71 ter At Bat AB/K 126/0 274/10 167/6 263/9 108/4 103/4	64 64 62 61 55 55 53 50 50 50 0/126.0 1/28.0 1/27.8 1/27.4 1/27.0 1/25.8
 Jason Harris Henri Stanley Bert Heffernan Gary Burnham Bert Heffernan Mike Couture Matthew LeCroy Kevin Northrup Kurt Seibert Brian Ellis Michael Johnson Fewest Str Rk Player Rusty Adkins Neil Simons Randy Bray Casey Stone Ellis Dantzler Jimmy Key Pete Ayoub 	Year 1999 1988 1996 1986 1986 1989 1997 1992 1976 1999 2002 rikeouts P Year 1965 1980 1969 2001 1966 1980 1963	69 69 68 68 61 69 64 64 44 44 61 71 71 71 71 71 71 71 71 71 71 71 71 71	64 64 62 65 55 53 51 50 50 50 0/126.0 1/28.0 1/27.8 1/27.4 1/27.0 1/25.8
 Jason Harris Henri Stanley Bert Heffernan Gary Burnham Bert Heffernan Mike Couture Matthew LeCroy Kevin Northrup Kurt Seibert Brian Ellis Michael Johnson Fewest Str Rk Player Rusty Adkins Neil Simons Randy Bray Casey Stone Ellis Dantzler Jimmy Key Pete Ayoub Billy Weems 	Year 1999 1998 1996 1988 1996 1986 1889 1997 1992 1976 1999 2002 rikeouts P Year 1965 1980 1969 2001 1966 1980 1963 1980	69 69 68 68 61 69 64 64 44 44 61 71 er At Bat AB/K 126/0 274/10 167/6 263/9 108/4 103/4 102/4 229/10	64 64 62 61 55 53 51 50 50 50 60 1/28.0 1/27.8 1/27.4 1/27.4 1/27.5 1/22.9
 Jason Harris Henri Stanley Bert Heffernan Gary Burnham Bert Heffernan Mike Couture Mathew LeCroy Kevin Northrup Kurt Seibert Brian Ellis Michael Johnson Fewest Str Rk Player Rusty Adkins Neil Simons Randy Bray Casey Stone Ellis Dantzler Jimmy Key Pete Ayoub Billy Weems Greg Guin 	Year 1999 1999 1988 1996 1988 1989 1997 1992 1976 1999 2002 Pikeouts P Year 1965 1980 1969 2001 1966 1980 1980 1980 1980 1980 1980 1980 1980 1980	69 69 68 68 61 69 64 64 44 41 71 ter At Bat AB/K 126/0 274/10 167/6 263/9 108/4 103/4 103/4 102/4 229/10 204/9	64 64 62 61 55 53 50 50 50 50 0/126.0 1/28.0 1/27.8 1/27.4 1/27.0 1/25.8 1/22.5 1/22.9 1/22.7
 Jason Harris Henri Stanley Bert Heffernan Gary Burnham Bert Heffernan Mike Couture Matthew LeCroy Kevin Northrup Kurt Seibert Brian Ellis Michael Johnson Fewest Str Rk Player Rusty Adkins Neil Simons Randy Bray Casey Stone Ellis Dantzler Jimmy Key Pete Ayoub Billy Weems 	Year 1999 1998 1996 1988 1996 1986 1889 1997 1992 1976 1999 2002 rikeouts P Year 1965 1980 1969 2001 1966 1980 1963 1980	69 69 68 68 61 69 64 64 44 44 61 71 er At Bat AB/K 126/0 274/10 167/6 263/9 108/4 103/4 102/4 229/10	64 64 62 61 55 53 51 50 50 50 60 1/28.0 1/27.8 1/27.4 1/27.4 1/27.5 1/22.9
 Jason Harris Henri Stanley Bert Heffernan Gary Burnham Bert Heffernan Mike Couture Matthew LeCroy Kevin Northrup Kurt Seibert Brian Ellis Michael Johnson Fewest Stir Rk Player Rusty Adkins Neil Simons Randy Bray Casey Stone Ellis Dantzler Jimmy Key Pete Ayoub Billy Weems Greg Guin Elmo Lam 	Year 1999 1999 1988 1996 1988 1989 1997 1992 1976 1999 2002 Pikeouts P Year 1965 1980 1969 2001 1966 1980 1980 1980 1980 1980 1980 1980 1980 1980	69 69 68 68 61 69 64 64 64 44 44 71 71 Ter At Bat AB/K 126/0 274/10 167/6 263/9 108/4 103/4 102/4 229/10 204/9 103/5	64 64 62 61 55 53 50 50 50 50 0/126.0 1/28.0 1/27.8 1/27.4 1/27.0 1/25.8 1/22.5 1/22.9 1/22.7
 Jason Harris Henri Stanley Bert Heffernan Gary Burnham Bert Heffernan Mike Couture Matthew LeCroy Kevin Northrup Kurt Seibert Brian Ellis Michael Johnson Fewest Str Rk Player Rusty Adkins Neil Simons Randy Bray Casey Stone Ellis Dantzler Jimmy Key Pete Ayoub Billy Weems Greg Guin Elmo Lam Most W Rk Player	Year 1999 1998 1996 1986 1996 1989 1997 1992 1976 1999 2002 rikeouts P Year 1965 1980 1969 2001 1966 1980 1963 1980 1963 1980 1963 1980 1963	69 69 68 68 61 69 64 64 44 44 61 71 71 Per At Bat AB/K 126/0 274/10 167/6 263/9 108/4 103/4 102/4 229/10 204/9 103/5 Xt Bat AB/BB	64 64 62 61 55 53 50 50 50 50 0/126.0 1/28.0 1/27.8 1/27.4 1/27.0 1/25.8 1/22.5 1/22.9 1/22.7
 Jason Harris Henri Stanley Bert Heffernan Gary Burnham Bert Heffernan Mike Couture Matthew LeCroy Kevin Northrup Kurt Seibert Brian Ellis Michael Johnson Fewest Str Rk Player Rusty Adkins Neil Simons Randy Bray Casey Stone Ellis Dantzler Jimmy Key Pete Ayoub Billy Weems Greg Guin Elmo Lam Most V Rk Player Brian Ellis 	Year 1999 1998 1996 1986 1986 1987 1992 1977 1992 1976 1999 2002 rikeouts P Year 1965 1980 1969 2001 1966 1980 1963 1980 1963 1980 1981 1963 1980 1981 1963 1980 1983 1980 1981 1963	69 69 68 68 61 69 64 64 44 44 61 71 71 71 71 71 71 71 71 71 71 71 71 71	64 64 62 61 55 55 53 50 50 0/126.0 1/28.0 1/27.8 1/27.4 1/27.4 1/27.5 1/22.9 1/22.7 1/20.6 Ratio 1/2.8.9
 Jason Harris Henri Stanley Bert Heffernan Gary Burnham Bert Heffernan Mike Couture Matthew LeCroy Kevin Northrup Kurt Seibert Brian Ellis Michael Johnson Fewest Str Rk Player Randy Bray Casey Stone Ellis Dantzler Jimmy Key Pete Ayoub Billy Weems Greg Guin Elmo Lam Most W Rk Player Brian Ellis Most W 	Year 1999 1998 1996 1988 1996 1989 1997 1992 1997 1992 2002 rikeouts P Year 1965 1980 1969 2001 1966 1980 1963 1980 1981 1963 1980 1981 1963 1980 1981 1963 1980 1981 1963 1980 1981 1963 1980 1987 1980 1980 1980 1980 1989 2001 1989 2002 rikeouts P Year 1980 1980 1989 2001 1989 2001 1980 1989 2002 rikeouts P Year 1980 1998 1998 1998 1998 1998 1998 1998 1998 1998 1998 1998 1998 1998 1998 1959	69 69 68 68 61 69 64 64 44 44 61 71 er At Bat AB/K 126/0 274/10 167/6 263/9 108/4 103/4 102/4 229/10 204/9 103/5 At Bat AB/BB 123/42 105/33	64 64 62 61 55 53 50 50 50 70 1/28.0 1/27.8 1/27.4 1/27.4 1/25.5 1/22.9 1/22.7 1/20.6 Ratio 1/2.8
 Jason Harris Henri Stanley Bert Heffernan Gary Burnham Bert Heffernan Mike Couture Matthew LeCroy Kevin Northrup Kurt Seibert Brian Ellis Michael Johnson Fewest Str Rk Player Rusty Adkins Neil Simons Randy Bray Casey Stone Ellis Dantzler Jimmy Key Pete Ayoub Billy Weems Greg Guin Elmo Lam Most W Rk Player Brian Ellis Doug Hoffman Kurt Seibert 	Year 1999 1998 1996 1988 1996 1989 1997 1992 1997 2002 Fikeouts P Year 1965 1980 1969 2001 1966 1980 1963 1980 1963 1980 1983 1980 1983 1980 1983 1980 1983 1980 1983 1980 1983 1980 1985 1980 1987 1985 1980 1985 1985 1985 1985 1959 1976	69 69 68 68 61 69 64 64 44 41 71 er At Bat AB/K 126/0 274/10 167/6 263/9 108/4 103/4 102/4 229/10 204/9 103/5 At Bat AB/BB 123/42 105/33 160/50	64 64 62 61 55 53 50 50 0/126.0 1/28.0 1/27.4 1/27.4 1/27.0 1/25.5 1/22.9 1/22.7 1/20.6 Ratio 1/2.3 1/2.3 1/2.3 1/2.3 1/2.3 1/2.3 1/2.3 1/3.18 1/3.20
 Jason Harris Henri Stanley Bert Heffernan Gary Burnham Bert Heffernan Mike Couture Matthew LeCroy Kevin Northrup Kurt Seibert Brian Ellis Michael Johnson Fewest Str Rk Player Rusty Adkins Randy Bray Casey Stone Ellis Dantzler Jimmy Key Pete Ayoub Billy Weems Greg Guin Elmo Lam Most W Rk Player Brian Ellis Doug Hoffman Kurt Seibert Steve Nilsson 	Year 1999 1998 1988 1996 1986 1989 1997 1992 1976 1999 2002 rikeouts P Year 1965 1980 1969 2001 1966 1980 1963 1980 1980 1980 1983 1980 1983 1980 1983 1980 1976 1978	69 69 68 68 61 69 64 64 44 44 71 71 Ter At Bat AB/K 126/0 274/10 167/6 263/9 108/4 103/4 102/4 204/9 103/5 At Bat AB/BB 123/42 105/33 160/50 160/47	64 64 62 61 55 55 50 50 0/126.0 1/27.8 1/27.4 1/27.4 1/27.8 1/27.7 1/20.6 1/2.93 1/3.18 1/3.20 1/3.40
 Jason Harris Henri Stanley Bert Heffernan Gary Burnham Bert Heffernan Mike Couture Matthew LeCroy Kevin Northrup Kurt Seibert Brian Ellis Michael Johnson Fewest Stri Rk Player Rusty Adkins Neil Simons Randy Bray Casey Stone Ellis Dantzler Jimmy Key Pete Ayoub Billy Weems Greg Guin Elmo Lam Most W Rk Player Brian Ellis Doug Hoffman Kurt Seibert Steive Nilsson Johnny Severs 	Year 1999 1998 1996 1986 1986 1987 1997 1992 1976 1999 2002 rikeouts P Year 1965 1980 1963 2001 1966 1980 1963 1980 1963 1981 1963 Year 1983 1981 1963 Year 1998 1976 1978 1976	69 69 68 68 61 69 64 64 64 44 44 71 71 er At Bat AB/K 126/0 274/10 167/6 263/9 108/4 103/4 102/4 229/10 204/9 103/5 At Bat AB/BB 123/42 105/33 160/50 160/47 153/44	64 64 62 61 55 55 50 50 0/126.0 1/28.0 1/28.0 1/27.8 1/27.4 1/27.0 1/25.8 1/27.4 1/20.6 1/2.93 1/2.18 1/3.20 1/3.18 1/3.20
 Jason Harris Henri Stanley Bert Heffernan Gary Burnham Bert Heffernan Mike Couture Matthew LeCroy Kevin Northrup Kurt Seibert Brian Ellis Michael Johnson Fewest Stri Rk Player Rusty Adkins Neil Simons Randy Bray Casey Stone Ellis Dantzler Jimmy Key Pete Ayoub Billy Weems Greg Guin Elmo Lam Most W Rk Player Brian Ellis Doug Hoffman Kurt Seibert Steve Nilsson Johnny Severs Gary Burnham 	Year 1999 1988 1996 1986 1989 1997 1992 1976 1999 2002 rikeouts P Year 1965 1980 1965 1980 1963 2001 1966 1980 1963 1980 1963 Year 1983 1980 1963 Year 1985 1980 1963 1976 1978 1976 1978 1977 1998	69 69 68 68 61 69 64 64 44 44 71 71 Per At Bat AB/K 126/0 274/10 167/6 263/9 108/4 103/4 102/4 229/10 204/9 103/5 At Bat AB/BB 123/42 105/33 160/50 160/47 153/44 223/61	64 64 62 61 55 55 53 50 50 0/126.0 1/28.0 1/27.0 1/25.8 1/27.4 1/27.0 1/25.8 1/25.5 1/22.9 1/22.7 1/20.6 Ratio 1/2.8.0 1/3.18 1/3.8.00 1/3.480 1/3.480
1. Jason Harris Henri Stanley 3. Bert Heffernan 4. Gary Burnham 5. Bert Heffernan Mike Couture 7. Matthew LeCroy 8. Kevin Northrup 9. Kurt Seibert Brian Ellis Michael Johnson Fewest Str Rk Player 1. Rusty Adkins 2. Neil Simons 3. Randy Bray 4. Casey Stone 5. Ellis Dantzler 6. Jimmy Key 7. Pete Ayoub 8. Billy Weems 9. Greg Guin 10. Elmo Lam Most W Rk Player 1. Brian Ellis 2. Doug Hoffman 3. Kurt Seibert 4. Steve Nilsson 5. Johnny Severs 6. Gary Burnham 7. Mark Biegert	Year 1999 1998 1996 1988 1996 1989 1997 1992 1976 1976 1976 1979 2002 rikeouts P Year 1965 1980 1965 1980 1965 1980 1963 1980 1963 1980 1963 1980 1963 1980 1983 1980 1987 1980 1987 1988 1978 1978 1978 1977 1998 1978 1977 1998	69 69 68 68 61 64 64 64 44 44 61 71 71 71 71 71 71 71 71 71 71 71 71 71	64 64 62 61 55 55 53 50 50 0/126.0 1/28.0 1/27.8 1/27.4 1/27.0 1/25.8 1/25.5 1/22.9 1/22.7 1/20.6 Ratio 1/2.8.0 1/3.18 1/3.48 1/3.466 1/3.466 1/3.466 1/3.466
 Jason Harris Henri Stanley Bert Heffernan Gary Burnham Bert Heffernan Mike Couture Matthew LeCroy Kevin Northrup Kurt Seibert Brian Ellis Michael Johnson Fewest Str Rk Player Rusty Adkins Neil Simons Randy Bray Casey Stone Ellis Dantzler Jimmy Key Pete Ayoub Billy Weems Greg Guin Elmo Lam Most W Rk Player Steve Nilsson Steve Nilsson Steve Nilsson Steve Nilsson Johnny Severs Gary Burnham Mark Biegert 	Year 1999 1998 1996 1988 1996 1989 1997 1992 2002 rikeouts P Year 1965 1980 1969 2001 1966 1980 1963 1980 1963 1980 1981 1963 1980 1981 1963 1980 1987 1978 1978 1978 1977 1998	69 69 68 68 61 69 64 64 64 44 41 71 er At Bat AB/K 126/0 274/10 167/6 263/9 108/4 103/4 102/4 229/10 204/9 103/5 At Bat AB/BB 123/42 105/33 160/50 160/47 153/44 223/61 132/36 103/28	64 64 62 61 55 53 50 50 50 50 70 70 728.0 1/28.0 1/28.8 1/27.4 1/27.8 1/27.4 1/27.8 1/27.7 1/20.6 Ratio 1/28.0 1/3.00 1/3.00 1/3.00 1/3.00 1/3.00 1/3.00 1/3.00 1/3.00 1/3.00 1/3.00 1/3.00 1/3.00 1/3.00 1/3.00 1/3.00 1/3.00 1/3.00 1/3.00
1. Jason Harris Henri Stanley 3. Bert Heffernan 4. Gary Burnham 5. Bert Heffernan Mike Couture 7. Matthew LeCroy 8. Kevin Northrup 9. Kurt Seibert Brian Ellis Michael Johnson Fewest Str Rk Player 1. Rusty Adkins 2. Neil Simons 3. Randy Bray 4. Casey Stone 5. Ellis Dantzler 6. Jimmy Key 7. Pete Ayoub 8. Billy Weems 9. Greg Guin 10. Elmo Lam Most W Rk Player 1. Brian Ellis 2. Doug Hoffman 3. Kurt Seibert 4. Steve Nilsson 5. Johnny Severs 6. Gary Burnham 7. Mark Biegert	Year 1999 1998 1996 1988 1996 1989 1997 1992 1976 1976 1976 1979 2002 rikeouts P Year 1965 1980 1965 1980 1965 1980 1963 1980 1963 1980 1963 1980 1963 1980 1983 1980 1987 1980 1987 1988 1978 1978 1978 1977 1998 1978 1977 1998	69 69 68 68 61 64 64 64 44 44 61 71 71 71 71 71 71 71 71 71 71 71 71 71	64 64 62 61 55 55 53 50 50 0/126.0 1/28.0 1/27.8 1/27.4 1/27.0 1/25.8 1/25.5 1/22.9 1/22.7 1/20.6 Ratio 1/2.8.0 1/3.18 1/3.48 1/3.466 1/3.466 1/3.466 1/3.466

and an analysis of the second

Hitting for the Cycle

Clemson

Fred Knoebel at South Carolina on May 5, 1950. Walk in 1st, triple in 2nd, single in 4th, home run in 5th, double in 7th, hit-by-pitch in 8th. Clemson won, 14-5. Steve Tucker at Georgia Tech on Apr. 22, 1975. Double in 1st, on by error in 2nd, triple in 4th, home run in 6th, single in 7th, single in 9th. Clemson won, 18-3. Keith Williams at Furman on Apr. 20, 1993. Home run in 1st, double in 3rd, single in 6th, triple in 9th. Clemson won, 17-2. Shane Monahan at Hawaii-Hilo on Mar. 19, 1994. Triple in 1st, single in 2nd, home run in 6th, double in 8th, single in 9th. Clemson won, 13-5. Gary Burnham at Texas-Arlington on Feb. 18, 1995. Double in 1st, triple in 3rd, walk in 5th, strikeout in 6th, homer in 7th, single in 9th. Clemson won, 18-0. **Opponents** Dick Steed of Georgia Tech in Atlanta, GA on Apr. 13, 1971. Triple in 1st, double in 2nd, struck out in 4th, home run in 6th, single in 8th. Georgia Tech won, 8-Chris Pittaro of North Carolina in Chapel Hill, NC on Mar. 21, 1981. Double in 1st, single in 2nd, home run

in 3rd, triple in 6th, ground out to second base in 7th. North Carolina won, 10-7.

Pitching

	Ар	pearances	
Rk	Player	Year	App.
1.	Scott Winchester	1995	33
	Nick Glaser	2000	33
3.	Aaron Jersild	1992	32
4.	Andy Taulbee	1993	30
5.	Josh Cram	2001	28
	Billy Trapp	1980	28
	Scott Winchester	1994	28
8.	Len Bradley	1980	27
	Jerome Santivasci	1989	27
	Jason Dawsey	1993	27
	Michael Holtz	1994	27
	David Shepard	1996	27
	Tyler Lumsden	2002	27
	Relief	Appearances	
Rk	Player	Year	RA
1.	Scott Winchester	1995	33
	Nick Glaser	2000	33
3.	Aaron Jersild	1992	32
4.	Josh Cram	2001	28
	Billy Trapp	1980	28
	Scott Winchester	1994	28
7.	Jerome Santivasci	1989	27
	David Shepard	1996	27
9.	Scott Winchester	1993	26
	Matt Additon	2000	26
	Thomas Boozer	2002	26
		Starts	
Rk	Player	Year	GS
1.	Brian Barnes	1988	19
	Brian Barnes	1989	19
	Jason Dawsey	1995	19
	Kris Benson	1996	19
	Ryan Mottl	2000	19
	Steve Reba	2002	19
7.	Andy Taulbee	1994	18
	Matt Henrie	2002	18
9.	George Stone	1985	17
	Brian Barnes	1987	17
	Tim Parker	1990	17
	Jason Angel	1992	17
	Ryan Mottl	1999	17
	Scott Berney	2000	17
	Steve Reba	2001	17

17 Consecutive 40–Win Seasons

Henry Threadgill



Season Bests

12

12

12

Pct. 1.000 1.000 1.000 1.000 1.000 1.000 1.000 1.000 1.000 1.000 1.000 .917 .900 .889 .875 .875

IP 156.0 146.0 137.2 129.1 127.1 126.2

120.2

119.0

Comr	olete Game	S
Rk Player	Yea	
1. Chuck Porter	1970	
 Billy O'Dell George Stone 	1954 198	-
Brian Barnes	198	
5. Harold Stowe	1958	3
Rusty Gerhardt	1970	
Ron Musselman 8. Dave Van Volkenburg	1971 a 1969	
Steve Cline	J 190: 1974	
Jeff Gilbert	198	
Jimmy Key	198	_
Kris Benson	1990	õ
	hutouts	
Rk Player 1. Ron Musselman	Yea 1970	
Kris Benson	1970	
3. Billy O'Dell	1954	
Lindsay Graham	1972	
Chuck Porter	1970	
Tommy Qualters Tim Parker	197 199	
		-
Rk Player	Wins Yea	r
1. Brian Barnes	1989	
2. Harold Stowe	1958	В
Jason Angel	199	
Kris Benson 5. Brian Barnes	1990 1981	
5. Brian Barries Matt Henrie	200	
Steve Reba	2002	
8. Ron Musselman	197	7
Chuck Porter	197	
Brian Barnes Chad Phillips	198 199	
Andy Taulbee	1994	
Steve Reba	200	1
14. Rusty Gerhardt	197	
Scott Miller Jason Dawsey	1992 1995	
17. Mike Sullivan	199	
Andy Taulbee	1993	
Billy Koch	199	
Ken Vining Ryan Mottl	1990 1997	
Ryan Mottl	200	
Minute		
	g Percenta 5 decisions)	-
Rk Player	Year	W-L
1. Chuck Porter	1976	12-0
Mike Kimbrell Mike Sullivan	1991 1979	11-0 10-0
Jarrod Schmidt	2000	9-0
Aaron Jersild	1991	8-0
Michael Holtz	1992	8-0
Len Bradley Tommy Qualters	1979 1977	7-0 6-0
Phillip Lowery	1987	5-0
Doug Marchal	1987	5-0
Jeff Sauve	1995	5-0
 Scott Miller Bill Parmer 	1992 1967	11-1 9-1
14. Scott Parrish	1981	8-1
15. Kris Benson	1996	14-2
Scott Clackum	1998	7-1
Innii	ngs Pitched	I
Rk Player	Yea	
 Kris Benson Brian Barnes 	1990 1989	
3. Brian Barnes	198	
4. Jason Dawsey	199	
5. George Stone	198	
 6. Harold Stowe 7. Brian Barnes 	1958	

9. Ron Musselman		1977		117.1
10. Jimmy Key		1982		116.0
	ERA			
	min. 40	IP)		
Rk Player	Year	IP	ER	ERA
1. Scott Winchester	1995	45.2	3	0.59
2. Billy O'Dell 3. Joe Landrum	1954 1946	91.1 104.0	8 12	0.79 1.04
4. Scott Clackum	1998	40.2	5	1.04
5. Jay Bevis	1970	40.1	5	1.12
6. Bill Parmer	1967	71.0	9	1.14
7. Brian Snyder	1977	60.1	8	1.19
 8. Michael Holtz 9. Jerome Santivasci 	1992 1989	57.1 66.0	8 10	1.26 1.36
10. Billy O'Dell	1969	72.1	10	1.30
	trikeo			
Rk Player		Year		K
1. Brian Barnes 2. Kris Benson		1989 1996		208 204
3. Billy Koch		1996		152
4. Brian Barnes		1988		140
5. Ken Vining		1996		135
6. Jason Dawsey		1995		133
7. Harold Stowe		1958		126
8. Harold Stowe 9. Brian Barnes		1959 1987		117 112
10. Billy O'Dell		1954		111
Rusty Gerhardt		1970		111
Rusty Gerhardt		1971		111
Billy Koch		1995		111
Strikeout	s Per N	line Inni	inas	
	min. 40		ings	
Rk Player	Year	΄ κ	IP	K/9 IP
1. Billy O'Dell	1953	108	72.1	13.44
2. Billy O'Dell	1952	81	56.0	13.02
 Brian Barnes Billy Koch 	1989 1996	208 152	146.0 111.2	12.82 12.25
5. Kris Benson	1996	204	156.0	12.23
6. Billy Koch	1995	111	87.0	11.48
7. Mike Milchin	1989	54	42.2	11.39
8. Billy O'Dell	1954	111	91.1	10.94
9. Harold Stowe	1959	117 100	97.1	10.82
9. Harold Stowe 10. Tommy Chapman	1959 1965	117 100		
	1965	100	97.1 85.0	10.82
10. Tommy Chapman Strikeou	1965 I t-to-\ min. 40	100 Valk Rat IP)	97.1 85.0 t io	10.82 10.59
10. Tommy Chapman Strikeou (Rk Player	1965 I t-to-\ min. 40 Year	100 Walk Rat IP) K	97.1 85.0 tio BB	10.82 10.59 K/BB
10. Tommy Chapman Strikeou (Rk Player 1. Kris Benson	1965 I t-to-\ min. 40 Year 1996	100 Walk Rat IP) K 204	97.1 85.0 tio BB 27	10.82 10.59 K/BB 7.56
10. Tommy Chapman Strikeou (Rk Player	1965 I t-to-\ min. 40 Year	100 Walk Rat IP) K	97.1 85.0 tio BB	10.82 10.59 K/BB
10. Tommy Chapman Strikeou (Rk Player 1. Kris Benson 2. Joe Landrum	1965 It-to-V min. 40 Year 1996 1947	100 Walk Rat IP) K 204 98	97.1 85.0 tio BB 27 18	10.82 10.59 K/BB 7.56 5.44
10. Tommy Chapman Strikeou (Rk Player 1. Kris Benson 2. Joe Landrum 3. Phillip Lowery 4. Billy O'Dell 5. Joe Landrum	1965 It-to-V min. 40 Year 1996 1947 1987 1952 1946	100 Walk Rat IP) 204 98 37 81 97	97.1 85.0 tio BB 27 18 7 16 22	10.82 10.59 K/BB 7.56 5.44 5.29 5.06 4.41
10. Tommy Chapman Strikeou (Rk Player 1. Kris Benson 2. Joe Landrum 3. Phillip Lowery 4. Billy O'Dell 5. Joe Landrum 6. Jerome Santivasci	1965 It-to-V min. 40 Year 1996 1947 1987 1952 1946 1989	100 Walk Rat IP) & K 204 98 37 81 97 55	97.1 85.0 tio BB 27 18 7 16 22 14	10.82 10.59 K/BB 7.56 5.44 5.29 5.06 4.41 3.93
10. Tommy Chapman Strikeou (Rk Player 1. Kris Benson 2. Joe Landrum 3. Phillip Lowery 4. Billy O'Dell 5. Joe Landrum 6. Jerome Santivasci 7. Scott Clackum	1965 It-to-V min. 40 Year 1996 1947 1987 1952 1946 1989 1998	100 Walk Rat IP) 204 98 37 81 97 55 42	97.1 85.0 tio BB 27 18 7 16 22 14 11	10.82 10.59 K/BB 7.56 5.44 5.29 5.06 4.41 3.93 3.82
10. Tommy Chapman Strikeou (Rk Player 1. Kris Benson 2. Joe Landrum 3. Phillip Lowery 4. Billy O'Dell 5. Joe Landrum 6. Jerome Santivasci 7. Scott Clackum 8. Rusty Gerhardt	1965 It-to-V min. 40 Year 1996 1947 1987 1952 1946 1989	100 Walk Rat IP) & K 204 98 37 81 97 55	97.1 85.0 tio BB 27 18 7 16 22 14	10.82 10.59 K/BB 7.56 5.44 5.29 5.06 4.41 3.93
10. Tommy Chapman Strikeou (Rk Player 1. Kris Benson 2. Joe Landrum 3. Phillip Lowery 4. Billy O'Dell 5. Joe Landrum 6. Jerome Santivasci 7. Scott Clackum	1965 It-to-V min. 40 Year 1996 1947 1987 1952 1946 1989 1998 1971	100 Valk Rat IP) X 204 98 37 81 97 55 42 111	97.1 85.0 tio BB 27 18 7 16 22 14 11 30	10.82 10.59 K/BB 7.56 5.44 5.29 5.06 4.41 3.93 3.82 3.70
10. Tommy Chapman Strikeou (Rk Player 1. Kris Benson 2. Joe Landrum 3. Phillip Lowery 4. Billy O'Dell 5. Joe Landrum 6. Jerome Santivasci 7. Scott Clackum 8. Rusty Gerhardt 9. Andy Taulbee 10. Thomas Boozer	1965 it-to-V min. 40 Year 1996 1947 1987 1952 1946 1998 1998 1971 1994 2002	100 Walk Rat IP) K 204 98 37 81 97 55 42 111 103 32	97.1 85.0 BB 27 18 7 16 22 14 11 30 28 9	10.82 10.59 K/BB 7.56 5.44 5.29 5.06 4.41 3.93 3.82 3.70 3.68
10. Tommy Chapman Strikeou (Rk Player 1. Kris Benson 2. Joe Landrum 3. Phillip Lowery 4. Billy O'Dell 5. Joe Landrum 6. Jerome Santivasci 7. Scott Clackum 8. Rusty Gerhardt 9. Andy Taulbee 10. Thomas Boozer Fewest Hill	1965 It-to-V min. 40 Year 1996 1947 1952 1946 1989 1998 1971 1994 2002 ts Per N	100 Walk Rat IP) K 204 98 37 81 97 55 42 111 103 32 Vine Inn	97.1 85.0 BB 27 18 7 16 22 14 11 30 28 9	10.82 10.59 K/BB 7.56 5.44 5.29 5.06 4.41 3.93 3.82 3.70 3.68
10. Tommy Chapman Strikeou (Rk Player 1. Kris Benson 2. Joe Landrum 3. Phillip Lowery 4. Billy O'Dell 5. Joe Landrum 6. Jerome Santivasci 7. Scott Clackum 8. Rusty Gerhardt 9. Andy Taulbee 10. Thomas Boozer Fewest Hill	1965 It-to-V min. 40 Year 1996 1947 1987 1952 1946 1998 1998 1971 1994 2002	100 Valk Rat IP) K 204 98 37 81 97 55 42 111 103 32 Vine Inn	97.1 85.0 BB 27 18 7 16 22 14 11 30 28 9	10.82 10.59 K/BB 7.56 5.44 5.29 5.06 4.41 3.93 3.82 3.70 3.68
10. Tommy Chapman Strikeou (Rk Player 1. Kris Benson 2. Joe Landrum 3. Phillip Lowery 4. Billy O'Dell 5. Joe Landrum 6. Jerome Santivasci 7. Scott Clackum 8. Rusty Gerhardt 9. Andy Taulbee 10. Thomas Boozer Fewest Hit	1965 it-to-\ min. 40 Year 1996 1947 1952 1946 1989 1998 1971 1994 2002 is Per N min. 40	100 Valk Rat IP) K 204 98 37 81 97 55 42 111 103 32 Vine Inn IP)	97.1 85.0 tio BB 27 16 22 14 11 30 28 9 ings	10.82 10.59 K/BB 7.56 5.44 5.29 5.06 4.41 3.93 3.82 3.70 3.68 3.56
10. Tommy Chapman Strikeou (Rk Player 1. Kris Benson 2. Joe Landrum 3. Phillip Lowery 4. Billy O'Dell 5. Joe Landrum 6. Jerome Santivasci 7. Scott Clackum 8. Rusty Gerhardt 9. Andy Taulbee 10. Thomas Boozer Fewest Hit (Rk Player 1. Billy O'Dell 2. Jay Bevis	1965 it-to-V min. 40 Year 1996 1947 1952 1946 1988 1971 1998 1971 1994 2002 is Per N min. 40 Year	100 Walk Rat IP) K 204 98 37 81 97 55 42 111 103 32 Vine Inn IP) Hits 25 17	97.1 85.0 tio BB 27 18 7 16 22 14 11 30 28 9 ings IP 72.1 40.1	10.82 10.59 K/BB 7.56 5.44 5.29 5.06 4.41 3.93 3.82 3.70 3.68 3.56 H/9 IP 3.11 3.79
10. Tommy Chapman Strikeou (Rk Player 1. Kris Benson 2. Joe Landrum 3. Phillip Lowery 4. Billy O'Dell 5. Joe Landrum 6. Jerome Santivasci 7. Scott Clackum 8. Rusty Gerhardt 9. Andy Taulbee 10. Thomas Boozer Fewest Hill (Rk Player 1. Billy O'Dell 2. Jay Bevis 3. Rusty Gerhardt	1965 it-to-\ min. 40 Year 1996 1947 1952 1946 1989 1971 1994 2002 is Per N min. 40 Year 1953 1970 1970	100 Walk Rat IP) K 204 98 37 81 97 55 42 111 103 32 Vine Inn IP) Hits 25 17 47	97.1 85.0 tio BB 27 18 7 16 22 14 11 30 28 9 ings IP 72.1 40.1 100.1	10.82 10.59 K/BB 7.56 5.44 5.29 5.06 4.41 3.93 3.82 3.70 3.68 3.56 H/9 IP 3.11 3.79 4.22
10. Tommy Chapman Strikeou (Rk Player 1. Kris Benson 2. Joe Landrum 3. Phillip Lowery 4. Billy O'Dell 5. Joe Landrum 6. Jerome Santivasci 7. Scott Clackum 8. Rusty Gerhardt 9. Andy Taulbee 10. Thomas Boozer Fewest Hit (Rk Player 1. Billy O'Dell 2. Jay Bevis 3. Rusty Gerhardt 4. Scott Winchester	1965 tt-to-\ min. 40 Year 1996 1947 1952 1946 1989 1971 1994 2002 ts Per N min. 40 Year 1953 1970 1970 1970 1995	100 Walk Rat P) X 204 98 37 81 97 55 42 111 103 32 Vine Inn IP) Hits 25 17 47 23	97.1 85.0 tio BB 27 18 7 16 22 14 11 30 28 9 ings ings IP 72.1 40.1 100.1 45.2	10.82 10.59 K/BB 7.56 5.44 5.29 5.06 4.41 3.93 3.82 3.70 3.68 3.56 H/9 IP 3.11 3.79 4.22 4.53
10. Tommy Chapman Strikeou (Rk Player 1. Kris Benson 2. Joe Landrum 3. Phillip Lowery 4. Billy O'Dell 5. Joe Landrum 6. Jerome Santivasci 7. Scott Clackum 8. Rusty Gerhardt 9. Andy Taulbee 10. Thomas Boozer Fewest Hild (Rk Player 1. Billy O'Dell 2. Jay Bevis 3. Rusty Gerhardt 4. Scott Winchester 5. Scott Clackum	1965 it-to-V min. 40 Year 1996 1947 1952 1947 1952 1948 1971 1994 2002 is Per N min. 40 Year 1953 1970 1970 1995 1998	100 Walk Rat IP) K 204 98 37 81 97 55 42 111 103 32 Vine Inn IP) Hits 25 17 47 7 23 21	97.1 85.0 tio BB 27 18 7 16 22 14 11 30 28 9 ings ings iP 72.1 40.1 100.1 45.2 40.2	10.82 10.59 K/BB 7.56 5.44 5.29 5.06 4.41 3.93 3.82 3.70 3.68 3.56 H/9 IP 3.11 3.79 4.23 4.53 4.65
10. Tommy Chapman Strikeou (Rk Player 1. Kris Benson 2. Joe Landrum 3. Phillip Lowery 4. Billy O'Dell 5. Joe Landrum 6. Jerome Santivasci 7. Scott Clackum 8. Rusty Gerhardt 9. Andy Taulbee 10. Thomas Boozer Fewest Hit (Rk Player 1. Billy O'Dell 2. Jay Bevis 3. Rusty Gerhardt 4. Scott Winchester	1965 tt-to-\ min. 40 Year 1996 1947 1952 1946 1989 1971 1994 2002 ts Per N min. 40 Year 1953 1970 1970 1970 1995	100 Walk Rat P) X 204 98 37 81 97 55 42 111 103 32 Vine Inn IP) Hits 25 17 47 23	97.1 85.0 tio BB 27 18 7 16 22 14 11 30 28 9 ings ings IP 72.1 40.1 100.1 45.2	10.82 10.59 K/BB 7.56 5.44 5.29 5.06 4.41 3.93 3.82 3.70 3.68 3.56 H/9 IP 3.11 3.79 4.22 4.53
10. Tommy Chapman Strikeou (Rk Player 1. Kris Benson 2. Joe Landrum 3. Phillip Lowery 4. Billy O'Dell 5. Joe Landrum 6. Jerome Santivasci 7. Scott Clackum 8. Rusty Gerhardt 9. Andy Taulbee 10. Thomas Boozer Fewest Hilt (Rk Player 1. Billy O'Dell 2. Jay Bevis 3. Rusty Gerhardt 4. Scott Winchester 5. Scott Clackum 6. Steve Cline 7. Brian Snyder 8. Brian Barnes	1965 it-to-V min. 40 Year 1996 1947 1952 1946 1989 1971 1994 2002 is Per N min. 40 Year 1953 1970 1970 1995 1998 1973	100 Walk Rat IP) K 204 98 37 81 97 55 42 111 103 32 111 103 32 111 103 32 111 103 32 111 103 32 111 103 32 111 103 32 17 47 23 21 35	97.1 85.0 tio BB 27 18 7 16 22 14 11 30 28 9 ings ings iP 72.1 40.1 100.1 100.1 100.1 28,9 9 28,9 9 20,1 20,1 20,1 20,1 20,1 20,1 20,1 20,1	10.82 10.59 K/BB 7.56 5.44 5.29 5.06 4.41 3.93 3.82 3.70 3.68 3.56 H/9 IP 3.11 3.79 4.22 4.53 4.65 5.31
10. Tommy Chapman Strikeou (Rk Player 1. Kris Benson 2. Joe Landrum 3. Phillip Lowery 4. Billy O'Dell 5. Joe Landrum 6. Jerome Santivasci 7. Scott Clackum 8. Rusty Gerhardt 9. Andy Taulbee 10. Thomas Boozer Fewest Hilt (Rk Player 1. Billy O'Dell 2. Jay Bevis 3. Rusty Gerhardt 4. Scott Winchester 5. Scott Clackum 6. Steve Cline 7. Brian Snyder	1965 it-to-V min. 40 Year 1996 1947 1952 1946 1988 1971 1994 2002 is Per N min. 40 Year 1953 1970 1970 1995 1998 1973 1977	100 Walk Rat IP) K 204 98 37 81 97 55 42 2111 103 32 Nine Inn IP) Hits 25 17 47 23 21 47 23 21 35 36	97.1 85.0 BB 27 18 7 16 22 14 11 30 28 9 ings iP 72.1 40.1 100.1 45.2 40.2 59.1 60.1	10.82 10.59 K/BB 7.56 5.44 5.29 5.06 4.41 3.82 3.70 3.68 3.56 H/9 IP 3.11 3.79 4.22 4.53 4.65 5.31 5.37
10. Tommy Chapman Strikeou (Rk Player 1. Kris Benson 2. Joe Landrum 3. Phillip Lowery 4. Billy O'Dell 5. Joe Landrum 6. Jerome Santivasci 7. Scott Clackum 8. Rusty Gerhardt 9. Andy Taulbee 10. Thomas Boozer Fewest Hild (Rk Player 1. Billy O'Dell 2. Jay Bevis 3. Rusty Gerhardt 4. Scott Winchester 5. Scott Clackum 6. Steve Cline 7. Brian Snyder 8. Brian Barnes 9. Billy O'Dell	1965 it-to-V min. 40 Year 1996 1947 1952 1948 1971 1994 2002 is Per N min. 40 Year 1953 1970 1955 1998 1973 1977 1989 1954	100 Walk Rat IP) K 204 98 37 81 97 55 42 111 103 32 111 103 32 Vine Inn IP) Hits 25 17 47 23 21 35 36 89 56	97.1 85.0 BB 27 18 7 16 22 14 11 30 28 9 ings iP 72.1 40.1 100.1 100.1 45.2 40.2 59.1 60.1 146.0 91.1	10.82 10.59 K/BB 7.56 5.44 5.29 5.06 4.41 3.82 3.70 3.68 3.56 H/9 IP 3.11 3.79 4.22 4.53 4.65 5.31 5.37 5.49
10. Tommy Chapman Strikeou (Rk Player 1. Kris Benson 2. Joe Landrum 3. Phillip Lowery 4. Billy O'Dell 5. Joe Landrum 6. Jerome Santivasci 7. Scott Clackum 8. Rusty Gerhardt 9. Andy Taulbee 10. Thomas Boozer Fewest Hild (Rk Player 1. Billy O'Dell 2. Jay Bevis 3. Rusty Gerhardt 4. Scott Winchester 5. Scott Clackum 6. Steve Cline 7. Brian Snyder 8. Brian Barnes 9. Billy O'Dell Fewest Wal	1965 it-to-V min. 40 Year 1996 1947 1952 1948 1971 1994 2002 is Per N min. 40 Year 1953 1970 1955 1998 1973 1977 1989 1954	100 Walk Rat IP) K 204 98 37 81 97 55 42 111 103 32 Nine Inn IP) Hits 25 17 47 23 321 35 36 89 56 Nine In	97.1 85.0 BB 27 18 7 16 22 14 11 30 28 9 ings iP 72.1 40.1 100.1 100.1 45.2 40.2 59.1 60.1 146.0 91.1	10.82 10.59 K/BB 7.56 5.44 5.29 5.06 4.41 3.82 3.70 3.68 3.56 H/9 IP 3.11 3.79 4.22 4.53 4.65 5.31 5.37 5.49
10. Tommy Chapman Strikeou (Rk Player 1. Kris Benson 2. Joe Landrum 3. Phillip Lowery 4. Billy O'Dell 5. Joe Landrum 6. Jerome Santivasci 7. Scott Clackum 8. Rusty Gerhardt 9. Andy Taulbee 10. Thomas Boozer Fewest Hilt (Rk Player 1. Billy O'Dell 2. Jay Bevis 3. Rusty Gerhardt 4. Scott Winchester 5. Scott Clackum 6. Steve Cline 7. Brian Snyder 8. Brian Barnes 9. Billy O'Dell Fewest Wal (Rk Player	1965 it-to-V min. 40 Year 1996 1947 1952 1946 1989 1971 1994 2002 is Per N min. 40 Year 1953 1970 1995 1998 1973 1977 1989 1954 Isone Per N Isone P	100 Walk Rat IP) K 204 98 37 81 97 55 42 111 103 32 Nine Inn IP) Hits 25 17 47 23 321 35 36 89 56 Nine In	97.1 85.0 BB 27 18 7 16 22 14 11 30 28 9 ings iP 72.1 40.1 100.1 100.1 45.2 40.2 59.1 60.1 146.0 91.1	10.82 10.59 K/BB 7.56 5.44 5.29 5.06 4.41 3.82 3.70 3.68 3.56 H/9 IP 3.11 3.79 4.22 4.53 4.65 5.31 5.37 5.49
10. Tommy Chapman Strikeou (Rk Player 1. Kris Benson 2. Joe Landrum 3. Phillip Lowery 4. Billy O'Dell 5. Joe Landrum 6. Jerome Santivasci 7. Scott Clackum 8. Rusty Gerhardt 9. Andy Taulbee 10. Thomas Boozer Fewest Hilt (Rk Player 1. Billy O'Dell 2. Jay Bevis 3. Rusty Gerhardt 4. Scott Winchester 5. Scott Clackum 6. Steve Cline 7. Brian Snyder 8. Brian Barnes 9. Billy O'Dell Fewest Wall (Rk Player 1. Phillip Lowery	1965 tt-to\ min. 40 Year 1996 1947 1952 1946 1989 1971 1994 2002 ts Per N min. 40 Year 1975 1995 1970 1970 1970 1995 1995 1978 1977 1989 1954 lks Per min. 40 Year	100 Valk Rat IP) K 204 98 37 81 97 55 42 111 103 32 Vine Inn IP) Hits 25 17 47 23 21 15 36 89 56 Nine In IP) BB 7	97.1 85.0 tio BB 27 18 7 16 22 14 11 30 28 9 ings ings IP 72.1 40.1 100.1 40.2 40.2 59.1 60.1 146.0 91.1 146.0 91.1 146.0 91.1	10.82 10.59 K/BB 7.56 5.44 5.29 5.06 4.41 3.82 3.70 3.68 3.56 H/9 IP 3.11 3.79 4.22 4.53 4.65 5.51 5.31 5.37 5.49 5.52 BB/9 IP 1.17
10. Tommy Chapman Strikeou (Rk Player 1. Kris Benson 2. Joe Landrum 3. Phillip Lowery 4. Billy O'Dell 5. Joe Landrum 6. Jerome Santivasci 7. Scott Clackum 8. Rusty Gerhardt 9. Andy Taulbee 10. Thomas Boozer Fewest Hilt (Rk Player 1. Billy O'Dell 2. Jay Bevis 3. Rusty Gerhardt 4. Scott Winchester 5. Scott Clackum 6. Steve Cline 7. Brian Snyder 8. Brian Barnes 9. Billy O'Dell Fewest Wal (Rk Player	1965 it-to-V min. 40 Year 1996 1947 1952 1946 1987 1998 1971 1994 2002 is Per N min. 40 Year 1970 1970 1970 1970 1970 1978 1973 1977 1989 1954 iks Per min. 40 Year	100 Valk Rat IP) K 204 98 37 81 97 52 42 111 103 32 Nine Inn IP) Hits 25 17 47 23 211 35 36 89 56 Nine In IP) BB	97.1 85.0 tio BB 27 18 7 16 22 14 11 30 28 9 ings ings ings ings ings ings ings ings	10.82 10.59 K/BB 7.56 5.44 5.29 5.06 4.41 3.82 3.70 3.68 3.56 H/9 IP 3.11 3.79 4.22 4.53 4.65 5.31 5.37 5.49 5.52 BB/9 IP



Brian Barnes holds or shares the singleseason record for starts, wins, and strikeouts. The lefthander also holds two of the top three spots in innings pitched.

2002	11	54.2	1.81
2002	9	44.0	1.84
1959	10	47.1	1.90
1989	14	66.0	1.91
1994	21	97.1	1.94
2002	25	112.2	2.00
1973	14	60.2	2.08
	2002 1959 1989 1994 2002	2002 9 1959 10 1989 14 1994 21 2002 25	2002 9 44.0 1959 10 47.1 1989 14 66.0 1994 21 97.1 2002 25 112.2

S	aves	
Rk Player	Year	Saves
 Nick Glaser 	2000	15
Scott Winchester	1995	14
Scott Winchester	1993	10
Scott Winchester	1994	10
Scott Clackum	1998	9
6. Mike Milchin	1988	8
Paul Harrelson	2002	8
8. Len Bradley	1980	7
Aaron Jersild	1992	7
10. Jay Bevis	1969	6
Tommy Qualters	1975	6
Dave Woessner	1978	6
Jerome Santivasci	1989	6
Josh Cram	2001	6
Batte	ers Faced	
Rk Player	Year	BF
1. Kris Benson	1996	606
2. Brian Barnes	1989	602
3. Brian Barnes	1988	598
4. George Stone	1984	569
5. Jason Dawsey	1995	529
6. Brian Barnes	1987	523
Andy Taulbee	1994	489
8. Jimmy Key	1982	485
9. Ron Musselman	1977	483
10. Bill Steele	1986	481

1987

1976

7. Brian Barnes

8. Chuck Porter



Career Leaders



Runs

1994-97

Year(s)

1985-88

1999-02

1993-95

Runs Scored

	Batting
Rk Player 1. Khalil Greene 2. Bert Heffernan 3. Kurt Bultmann 4. Jim Crowley 5. Henri Stanley 6. Chuck Baldwin 7. Jim McCollom 8. Casey Stone 9. Kevin Northrup 10. Jeff Miller	Games Year(s) 1999-02 1985-88 1996-99 1988-91 1997-00 1984-87 1982-85 1998-01 1989-92 1990-93
	At Bats
Rk Player 1 Khalil Greene 2 Bert Heffernan 3 Kurt Bultmann 4 Chuck Baldwin 5 Shane Monahan 6 Jim McCollom 7 Jim Crowley 8 Robert Bonnette 9 Neil Simons 10 Gary Burnham	Year(s) 1999-02 1985-88 1996-99 1984-87 1993-95 1982-85 1988-91 1976-79 1977-80 1994-97
to Cary Bannan	Hits
Rk Player 1. Khalil Greene 2. Shane Monahan 3. Bert Heffernan 4. Chuck Baldwin 5. Kurt Bultmann 6. Jim McCollom 7. Jim Crowley 8. Neil Simons Gary Burnham 10. Patrick Boyd	Year(s) 1999-02 1993-95 1985-88 1984-87 1996-99 1982-85 1988-91 1977-80 1994-97 1998-00
	Doubles
Rk Player 1. Khalil Greene 2. Kurt Bultmann 3. Gary Burnham 4. Bert Heffeman 5. Chuck Baldwin 6. Shane Monahan 7. Jim Crowley Patrick Boyd 9. Jim McCollom 10. Kevin Northrup Billy McMillon	Year(s) 1999-02 1996-99 1994-97 1985-88 1984-87 1993-95 1988-91 1998-00 1982-85 1989-92 1991-93
	Triples
 Rk Player 1. Shane Monahan 2. Don Russell 3. Rusty Adkins Bill Spiers 5. Jeff Miller David Miller 7. Ray Mathews Fred Knoebel Johnny Severs Neil Simons Bert Heffernan 	Year(s) 1993-95 1968-70 1965-67 1985-87 1990-93 1993-95 1946,49-51 1950-52 1969-71 1977-80 1985-88
	lome Runs
Rk Player 1. Jeff Baker 2. Matthew LeCroy 3. Jim McCollom Khalil Greene 5. Eric Macrina 6. Michael Johnson 7. Jim Crowley Kurt Bultmann 9. Joe DeBerry	Year(s) 2000-02 1995-97 1982-85 1999-02 1988-91 2000-02 1988-91 1996-99 1988-91

9. Joe DeBerry

17 Consecutive 40–Win Seasons 1989-91

Keith Williams	199	1-93		35	10.	Gary Burnham
	RBIs					R
Rk Player	Yea	ar(s)		RBI	Rk	Player
1. Khalil Greene	199	9-02		276	1.	Bert Heffernan
2. Jeff Baker		0-02		226		Khalil Greene
3. Jim McCollom		2-85		218		Shane Monahan
4. Kurt Bultmann		2 00 6-99		210		Kurt Bultmann
		0-99 4-97		209		
5. Gary Burnham						Gary Burnham
6. Matthew LeCroy		5-97		208		Jim McCollom
7. Jim Crowley		8-91		197		Jim Crowley
8. Bert Heffernan		5-88		195		Patrick Boyd
Eric Macrina	198	8-91		192	9.	Neil Simons
10. Chuck Baldwin	198	4-87		184		Brian Kowitz
Batt	ing Aver	age				Si
	n. 100 at ba				Rk	Player
Rk Player	Year(s		its-AB	Avg.		Henry Threadgill
1. Denny Walling	197		59-140	.421	· · ·	Mike Couture
2. Dude Buchanan	1939-4		74-184	.402		Kevin Northrup
3. Shane Monahan	1993-9		37-856	.394		Brian Kowitz
Billy McMillon	1991-9		01-527	.381		Brooks Shumake
5. Herb Jessen	1942,4	3 :	38-100	.380	6.	Ray Williams
Rusty Adkins	1965-6	7 1	50-396	.379	7.	Billy Weems
Khalil Greene	1999-0	2 40	3-1069	.377	8.	Randy Mazey
8. Ted Corbin	199	2 .	74-199	.372	9.	Shane Monahan
9. Tim Teufel	1979.8	0 1:	34-365	.367	10.	Bill Spiers
10. Johnny Jones	1961-6		80-225	.356		
	1001 0	0	00 220	.000		
Sluaai	ng Perce	ntage			Rk	Player
	n. 100 at ba					Bert Heffernan
Rk Player	Year(s)	AB	тв	Pct.		Neil Simons
1. Denny Walling	1975	140	113	.807		Gary Burnham
	1958-60	140	113	.693		Henrí Stanley
2. Dave Lynn						
3. Tim Teufel	1979,80	365	244	.668	-	Khalil Greene
4. Dude Buchanan	1939-41	184	121	.658		Frank Russ
5. Michael Johnson	2000-02	602	395	.656		Brian Ellis
Jim McCollom	1982-85	830	521	.628	8.	Patrick Boyd
Jeff Baker	2000-02	773	484	.626	9.	Kurt Bultmann
8. Shane Monahan	1993-95	856	535	.625	10.	Todd Stefan
9. Khalil Greene	1999-02	1,069	668	.625		
10. Eric Macrina	1988-91	647	404	.624		Fewest St
						(mi
T	otal Base	s			Rk	Player
Rk Player	Yea	ar(s)		тв	1.	Rusty Adkins
1. Khalil Greene		9-02		668		Neil Simons
2. Shane Monahan		3-95		535		Billy Weems
3. Kurt Bultmann		6-99		525		Randy Bray
4. Jim McCollom		2-85		525		
						Casey Stone
5. Bert Heffernan		5-88		507		Joe Taylor
Jeff Baker		0-02		484		Mike Mahoney 1
Chuck Baldwin		4-87		476		Steve Tucker
8. Jim Crowley	198	8-91		459	9.	Steve Pyzik
9. Matthew LeCroy	199	5-97		456	10.	Dave Buffamoyer
61i	62	B	ŋ	ł.	ŝ	
The local states in the second						

The second states in the

GP

0	5. Share wohana	133	5-55	243				
4	4. Kurt Bultmann	1990	6-99	233				
)9	5. Gary Burnham	1994	4-97	215				
)8	6. Jim McCollom	1983	2-85	203				
97	7. Jim Crowley	198	1988-91					
95	8. Patrick Boyd	1998	1998-00					
92	9. Neil Simons	197	7-80	195				
34	Brian Kowitz	198	8-90	195				
		Stolen Base	es					
	Rk Player	Yea	ar(s)	SB				
g.	 Henry Threadg 		6-89	85				
21	Mike Couture		7-90	85				
)2	Kevin Northrup	198	9-92	83				
94	Brian Kowitz	198	8-90	76				
31	Brooks Shuma	ke 1982	2-84	71				
30	Ray Williams	1984	4-87	69				
79	Billy Weems	197	7-80	68				
7	8. Randy Mazey	198	5-88	65				
2	9. Shane Monaha	in 1993	3-95	61				
67	10. Bill Spiers	198	5-87	60				
56								
		Walks						
	Rk Player	Yea	ar(s)	BB				
	1. Bert Heffernan	198	5-88	207				
:t.	Neil Simons	197	7-80	180				
)7	3. Gary Burnham	1994	4-97	157				
93	 Henrí Stanley 	199	7-00	144				
8	Khalil Greene	1999	9-02	143				
58	Frank Russ	1980	0-83	139				
56	Brian Ellis	199	7-00	138				
28	Patrick Boyd	1998	8-00	135				
26	9. Kurt Bultmann	1990	6-99	133				
25	10. Todd Stefan	198	8-91	132				
25								
24	Fewes	t Strikeouts I						
		(min. 100 at ba						
	Rk Player	Year(s)	AB/K	Ratio				
в	1. Rusty Adkins	1965-67	396/16	1/24.75				
68	2. Neil Simons	1977-80	805/43	1/18.72				
35	Billy Weems	1977-80	674/39	1/17.28				
25	Randy Bray	1968-70	457/27	1/16.93				
21	5. Casey Stone		736/46	1/16.00				
)7	Joe Taylor	1992,93	394/27	1/14.54				
34	7. Mike Mahoney		323/23	1/14.04				
76	8. Steve Tucker	1973-76	502/37	1/13.57				
59	9. Steve Pyzik	2000-02	294/25	1/11.76				

1978,79

287/25

1/11.48



Khalil Greene set six career records in his 2002 National Player-of-the-Year season.



Career Leaders

App.

71

GS

RA

CG

sho

Walks Per At Bat										
(mi	n. 100 at ba	its)								
Rk Player	Year(s)	AB/BB	Ratio							
 Kurt Seibert 	1974-76	408/106	1/3.85							
Don Russell	1968-70	415/107	1/3.88							
Brian Ellis	1997-00	583/138	1/4.22							
Johnny Severs	1969-71	373/86	1/4.34							
5. Dave Buffamoyer	1978,79	287/66	1/4.35							
6. Neil Simons	1977-80	805/180	1/4.47							
Steve Nilsson	1976-78	507/112	1/4.53							
8. Jason Harris	1998,99	475/104	1/4.57							
Henrí Stanley	1997-00	666/144	1/4.63							
10. Todd Stefan	1988-91	624/132	1/4.73							
Pitching										
Ap	pearance	es								

Ahhe	
Rk Player	Year(s)
1. Matt Additon	1997-00
Thomas Boozer	1999-02
Scott Winchester	1993-95
4. Brian Barnes	1986-89
Steve Reba	1999-02
Aaron Jersild	1988-91
7. Jeff Sauve	1992-95
Mike Holtz	1991-94
Ryan Mottl	1997-00
10. Tim Peele	1988-91
	1900-91
S	itarts
Rk Player	Year(s)
 Ryan Mottl 	1997-00
2. Brian Barnes	1986-89
3. Rusty Gerhardt	
	1969-72
Kris Benson	1994-96
5. Jimmy Key	1980-82
6. Oliver Whitaker	1984-87
Steve Reba	1999-02
8. Billy Koch	1994-96
9. Alan Botkin	1986-89
10. Jason Dawsey	1993-95
,	
DollofA	
	ppearances
Rk Player	Year(s)
1. Matt Additon	1997-00
Scott Winchester	1993-95
Thomas Boozer	1999-02
4. Jerome Santivasci	1985,87-89
5. Jay Bevis	1969-72
Tim Peele	1988-91
Tim Peele	1988-91 1990-92
7. Eric Bradford	1990-92
 7. Eric Bradford 8. Jamie Eggleston 	1990-92 1992-95
 7. Eric Bradford 8. Jamie Eggleston 9. Jeff Sauve 	1990-92 1992-95 1992-95
 7. Eric Bradford 8. Jamie Eggleston 	1990-92 1992-95
 7. Eric Bradford 8. Jamie Eggleston 9. Jeff Sauve 	1990-92 1992-95 1992-95
 7. Eric Bradford 8. Jamie Eggleston 9. Jeff Sauve 10. Aaron Jersild 	1990-92 1992-95 1992-95 1988,90-92
 7. Eric Bradford 8. Jamie Eggleston 9. Jeff Sauve 10. Aaron Jersild 	1990-92 1992-95 1992-95 1988,90-92 ete Games
 Fric Bradford Jamie Eggleston Jeff Sauve Aaron Jersild Compl Rk Player 	1990-92 1992-95 1992-95 1988,90-92 ete Games Year(s)
 7. Eric Bradford 8. Jamie Eggleston 9. Jeff Sauve 10. Aaron Jersild 	1990-92 1992-95 1992-95 1988,90-92 ete Games
 Fric Bradford Jamie Eggleston Jeff Sauve Aaron Jersild Compl Rk Player Rusty Gerhardt 	1990-92 1992-95 1992-95 1988,90-92 ete Games Year(s) 1969-72
 Fric Bradford Jamie Eggleston Jeff Sauve Aaron Jersild Compl Rk Player Rusty Gerhardt Brian Barnes 	1990-92 1992-95 1992-95 1988,90-92 ete Games Year(s) 1969-72 1986-89
 Fric Bradford Jamie Eggleston Jeff Sauve Aaron Jersild Compl Rk Player Rusty Gerhardt Brian Barnes Billy O'Dell 	1990-92 1992-95 1992-95 1988,90-92 ete Games Year(s) 1969-72 1986-89 1952-54
 Fric Bradford Jamie Eggleston Jeff Sauve Aaron Jersild Compl Rk Player Rusty Gerhardt Brian Barnes 	1990-92 1992-95 1992-95 1988,90-92 ete Games Year(s) 1969-72 1986-89
 Fric Bradford Jamie Eggleston Jeff Sauve Aaron Jersild Compl Rk Player Rusty Gerhardt Brian Barnes Billy O'Dell Harold Stowe 	1990-92 1992-95 1992-95 1988,90-92 ete Games Year(s) 1969-72 1986-89 1952-54 1957-59
 Fric Bradford Jamie Eggleston Jeff Sauve Aaron Jersild Compl Rk Player Rusty Gerhardt Brian Barnes Billy O'Dell Harold Stowe Dave Van Volkenburg 	1990-92 1992-95 1992-95 1988,90-92 ete Games Year(s) 1969-72 1986-89 1952-54 1957-59 1969-72
 Fric Bradford Jamie Eggleston Jeff Sauve Aaron Jersild Rk Player Rusty Gerhardt Brian Barnes Billy O'Dell Harold Stowe Dave Van Volkenburg Chuck Porter 	1990-92 1992-95 1992-95 1988,90-92 ete Games Year(s) 1969-72 1986-89 1952-54 1957-59 1969-72 1969-72 1974-76
 Fric Bradford Jamie Eggleston Jeff Sauve Aaron Jersild Compl Rk Player Rusty Gerhardt Brian Barnes Billy O'Dell Harold Stowe Dave Van Volkenburg 	1990-92 1992-95 1992-95 1988,90-92 ete Games Year(s) 1969-72 1986-89 1952-54 1957-59 1969-72
 Fric Bradford Jamie Eggleston Jeff Sauve Aaron Jersild Rk Player Rusty Gerhardt Brian Barnes Billy O'Dell Harold Stowe Dave Van Volkenburg Chuck Porter Ron Musselman 	1990-92 1992-95 1992-95 1988,90-92 ete Games Year(s) 1969-72 1986-89 1952-54 1957-59 1969-72 1974-76 1976,77
 Fric Bradford Jamie Eggleston Jeff Sauve Aaron Jersild Rk Player Rusty Gerhardt Brian Barnes Billy O'Dell Harold Stowe Dave Van Volkenburg Chuck Porter Ron Musselman Mike Brown 	1990-92 1992-95 1992-95 1988,90-92 ete Games Year(s) 1969-72 1986-89 1952-54 1957-59 1969-72 1974-76 1976,77 1978-80
 Fric Bradford Jamie Eggleston Jeff Sauve Aaron Jersild Compl Rk Player Rusty Gerhardt Brian Barnes Billy O'Dell Harold Stowe Dave Van Volkenburg Chuck Porter Ron Musselman Mike Brown Jimmy Key 	1990-92 1992-95 1992-95 1988,90-92 ete Games Year(s) 1969-72 1986-89 1952-54 1957-59 1969-72 1974-76 1976.77 1978-80 1980-82
 Fric Bradford Jamie Eggleston Jeff Sauve Aaron Jersild Rk Player Rusty Gerhardt Brian Barnes Billy O'Dell Harold Stowe Dave Van Volkenburg Chuck Porter Ron Musselman Mike Brown 	1990-92 1992-95 1992-95 1988,90-92 ete Games Year(s) 1969-72 1986-89 1952-54 1957-59 1969-72 1974-76 1976,77 1978-80
 Fric Bradford Jamie Eggleston Jeff Sauve Aaron Jersild Rk Player Rusty Gerhardt Brian Barnes Billy O'Dell Harold Stowe Dave Van Volkenburg Chuck Porter Ron Musselman Mike Brown Jimmy Key 	1990-92 1992-95 1992-95 1988,90-92 ete Games Year(s) 1969-72 1986-89 1952-54 1957-59 1969-72 1974-76 1976,77 1978-80 1980-82 1963-65
 Fric Bradford Jamie Eggleston Jeff Sauve Aaron Jersild Compl Rk Player Rusty Gerhardt Brian Barnes Billy O'Dell Harold Stowe Dave Van Volkenburg Chuck Porter Ron Musselman Mike Brown Jimmy Key 	1990-92 1992-95 1992-95 1988,90-92 ete Games Year(s) 1969-72 1986-89 1952-54 1957-59 1969-72 1974-76 1976.77 1978-80 1980-82
 Fric Bradford Jamie Eggleston Jeff Sauve Aaron Jersild Rk Player Rusty Gerhardt Brian Barnes Billy O'Dell Harold Stowe Dave Van Volkenburg Chuck Porter Ron Musselman Mike Brown jimmy Key Tommy Chapman jeff Gilbert 	1990-92 1992-95 1992-95 1988,90-92 ete Games Year(s) 1969-72 1986-89 1952-54 1957-59 1969-72 1974-76 1976-77 1978-80 1980-82 1963-65 1981-83
 Fric Bradford Jamie Eggleston Jeff Sauve Aaron Jersild Rk Player Rusty Gerhardt Brian Barnes Billy O'Dell Harold Stowe Dave Van Volkenburg Chuck Porter Ron Musselman Mike Brown jimmy Key Tommy Chapman jeff Gilbert 	1990-92 1992-95 1992-95 1988,90-92 ete Games Year(s) 1969-72 1986-89 1952-54 1957-59 1969-72 1974-76 1976,77 1978-80 1980-82 1963-65
 Fric Bradford Jamie Eggleston Jeff Sauve Aaron Jersild Rk Player Rusty Gerhardt Brian Barnes Billy O'Dell Harold Stowe Dave Van Volkenburg Chuck Porter Ron Musselman Mike Brown Jimmy Key Tommy Chapman Jeff Gilbert 	1990-92 1992-95 1992-95 1988,90-92 ete Games Year(s) 1969-72 1986-89 1952-54 1957-59 1969-72 1974-76 1974-76 1976,77 1978-80 1980-82 1980-82 1963-65 1981-83 utouts
 Fric Bradford Jamie Eggleston Jeff Sauve Aaron Jersild Compl Rk Player Rusty Gerhardt Brian Barnes Billy O'Dell Harold Stowe Dave Van Volkenburg Chuck Porter Ron Musselman Mike Brown Jimmy Key Tommy Chapman Jeff Gilbert Sh Rk Player 	1990-92 1992-95 1988,90-92 ete Games Year(s) 1969-72 1986-89 1952-54 1957-59 1969-72 1974-76 1976,77 1978-80 1980-82 1963-65 1981-83 utouts Year(s)
 Fric Bradford Jamie Eggleston Jeff Sauve Aaron Jersild Compl Rk Player Rusty Gerhardt Brian Barnes Billy O'Dell Harold Stowe Dave Van Volkenburg Chuck Porter Ron Musselman Mike Brown Jimmy Key Tommy Chapman Jeff Gilbert Sh Rk Player Ron Musselman 	1990-92 1992-95 1988,90-92 ete Games Year(s) 1969-72 1986-89 1952-54 1957-59 1969-72 1974-76 1976,77 1978-80 1980-82 1963-65 1981-83 utouts Year(s) 1976,77
 Fric Bradford Jamie Eggleston Jeff Sauve Aaron Jersild Compl Rk Player Rusty Gerhardt Brian Barnes Billy O'Dell Harold Stowe Dave Van Volkenburg Chuck Porter Ron Musselman Mike Brown Jimmy Key Tommy Chapman Jeff Gilbert Sh Rk Player 	1990-92 1992-95 1988,90-92 ete Games Year(s) 1969-72 1986-89 1952-54 1957-59 1969-72 1974-76 1976,77 1978-80 1980-82 1963-65 1981-83 utouts Year(s)
 Fric Bradford Jamie Eggleston Jeff Sauve Aaron Jersild Compl Rk Player Rusty Gerhardt Brian Barnes Billy O'Dell Harold Stowe Dave Van Volkenburg Chuck Porter Ron Musselman Mike Brown Jimmy Key Tommy Chapman Jeff Gilbert Sh Rk Player Ron Musselman Billy O'Dell 	1990-92 1992-95 1988,90-92 ete Games Year(s) 1969-72 1986-89 1952-54 1957-59 1969-72 1974-76 1976,77 1978-80 1980-82 1963-65 1981-83 utouts Year(s) 1976,77
 Fric Bradford Jamie Eggleston Jeff Sauve Aaron Jersild Rk Player Rusty Gerhardt Brian Barnes Billy O'Dell Harold Stowe Dave Van Volkenburg Chuck Porter Ron Musselman Mike Brown Jimmy Key Tommy Chapman Jeff Gilbert Sh Rk Player Ron Musselman Billy O'Dell Rusty Gerhardt 	1990-92 1992-95 1988,90-92 ete Games Year(s) 1969-72 1986-89 1952-54 1969-72 1974-76 1974-76 1976-77 1978-80 1980-82 1963-65 1981-83 utouts Year(s) 1976,77 1952-54 1969-72
 Fric Bradford Jamie Eggleston Jeff Sauve Aaron Jersild Rk Player Rusty Gerhardt Brian Barnes Billy O'Dell Harold Stowe Dave Van Volkenburg Chuck Porter Ron Musselman Mike Brown Jimmy Key Tommy Chapman Jeff Gilbert Rk Player Ron Musselman Billy O'Dell Rusty Gerhardt Lindsay Graham 	1990-92 1992-95 1992-95 1988,90-92 ete Games Year(s) 1969-72 1986-89 1952-54 1952-54 1957-59 1969-72 1974-76 1976,77 1978-80 1980-82 1963-65 1981-83 utouts Year(s) 1976,77 1952-54 1969-72 1969-72 1969-72 1969-72 1969-72 1969-72 1969-72 1969-72 1969-72
 Fric Bradford Jamie Eggleston Jeff Sauve Aaron Jersild Rk Player Rusty Gerhardt Brian Barnes Billy O'Dell Harold Stowe Dave Van Volkenburg Chuck Porter Ron Musselman Mike Brown Jimmy Key Tommy Chapman Jeff Gilbert Sh Rk Player Ron Musselman Billy O'Dell Rusty Gerhardt 	1990-92 1992-95 1988,90-92 ete Games Year(s) 1969-72 1986-89 1952-54 1969-72 1974-76 1974-76 1976-77 1978-80 1980-82 1963-65 1981-83 utouts Year(s) 1976,77 1952-54 1969-72
 Fric Bradford Jamie Eggleston Jeff Sauve Aaron Jersild Compl Rk Player Rusty Gerhardt Brian Barnes Billy O'Dell Harold Stowe Dave Van Volkenburg Chuck Porter Ron Musselman Mike Brown Jimmy Key Tommy Chapman Jeff Gilbert Sh Rk Player Ron Musselman Billy O'Dell Rusty Gerhardt Lindsay Graham Mike Brown 	1990-92 1992-95 1988,90-92 ete Games Year(s) 1969-72 1986-89 1952-54 1957-59 1969-72 1974-76 1976-77 1978-80 1980-82 1963-65 1981-83 utouts Year(s) 1976,77 1975-54 1969-72 1970-73 1970-73 1978-80
 7. Eric Bradford 8. Jamie Eggleston 9. Jeff Sauve 10. Aaron Jersild Compl Rk Player 1. Rusty Gerhardt 2. Brian Barnes 3. Billy O'Dell 4. Harold Stowe Dave Van Volkenburg Chuck Porter 7. Ron Musselman Mike Brown Jimmy Key 10. Tommy Chapman Jeff Gilbert Sh Rk Player 1. Ron Musselman 2. Billy O'Dell Rusty Gerhardt Lindsay Graham Mike Brown 6. Chuck Porter 	1990-92 1992-95 1988,90-92 ete Games Year(s) 1969-72 1986-89 1952-54 1957-59 1969-72 1974-76 1976,77 1978-80 1980-82 1963-65 1981-83 utouts Year(s) 1976,77 1952-54 1969-72 1970-73 1978-80 1974-76
 7. Eric Bradford 8. Jamie Eggleston 9. Jeff Sauve 10. Aaron Jersild Compl Rk Player 1. Rusty Gerhardt 2. Brian Barnes 3. Billy O'Dell 4. Harold Stowe Dave Van Volkenburg Chuck Porter 7. Ron Musselman Mike Brown Jimmy Key 10. Tommy Chapman Jeff Gilbert Sh Rk Player 1. Ron Musselman 2. Billy O'Dell Rusty Gerhardt Lindsay Graham Mike Brown 6. Chuck Porter Mike Sullivan 	1990-92 1992-95 1988,90-92 ete Games Year(s) 1969-72 1986-89 1952-54 1957-59 1969-72 1974-76 1976,77 1978-80 1980-82 1963-65 1981-83 utouts Year(s) 1976,77 1952-54 1976,77 1952-54 1976,77 1952-72 1970-73 1978-80 1974-76 1974-76 1977-79
 7. Eric Bradford 8. Jamie Eggleston 9. Jeff Sauve 10. Aaron Jersild Compl Rk Player 1. Rusty Gerhardt 2. Brian Barnes 3. Billy O'Dell 4. Harold Stowe Dave Van Volkenburg Chuck Porter 7. Ron Musselman Mike Brown Jimmy Key 10. Tommy Chapman Jeff Gilbert Sh Rk Player 1. Ron Musselman 2. Billy O'Dell Rusty Gerhardt Lindsay Graham Mike Brown 6. Chuck Porter 	1990-92 1992-95 1988,90-92 ete Games Year(s) 1969-72 1986-89 1952-54 1957-59 1969-72 1974-76 1976,77 1978-80 1980-82 1963-65 1981-83 utouts Year(s) 1976,77 1952-54 1969-72 1970-73 1978-80 1974-76

0		ura 1969-	70	2
9.	Dave Van Volkenb Tommy Qualters	urg 1969- 1975-		3 3
	Brian Snyder	1973-		3
	Jeff Gilbert	1981-		3
	John Pawlowski	1983-		3
	Alan Botkin	1986-	-89	3
	Tim Parker	1987-	-89	3
		Wins		
Rk	Player	Year	(s)	Wins
	Brian Barnes	1986-		44
2.	Rusty Gerhardt	1969-	72	34
3.	Ryan Mottl	1997-		33
_	Steve Reba	1999-		33
	Kris Benson	1994-		29 27
	Andy Taulbee Jason Angel	1992- 1990-		27
	Harold Stowe	1957-		23
0.	Chuck Porter	1974-		24
10.	Oliver Whitaker	1984-		23
	Alan Botkin	1986-	-89	23
	Winn	ing Percent	tage	
	(mi	n. 15 decision	ns)	
	Player	Year(s)	W-L	Pct.
	Mike Kimbrell	1988-91	17-1	.944
	Scott Parrish Mike Sullivan	1981-84	21-3	.875
	Bill Parmer	1977-79 1965-67	20-3 18-3	.870 .857
	Jarrod Schmidt	2000-02	18-3	.857
6.	Chad Phillips	1990-93	17-3	.850
	Ken Vining	1994-96	17-3	.850
8.	Scott Miller	1990-92	19-4	.826
	Brian Barnes	1986-89	44-10	.815
10.	Jeff Gilbert	1981-83	21-5	.808
	Ini	nings Pitche	ed	
Rk	Player	Year		IP
1.	Brian Barnes	1986-		475.1
	Ryan Mottl	1997-		414.1
	Rusty Gerhardt	1969-		384.1
	Kris Benson	1994-		319.2
	Steve Reba Jimmy Key	1999- 1980-		319.1 318.2
	Jason Dawsey	1993-		304.1
	Oliver Whitaker	1984-		299.1
9.	Harold Stowe	1957-	-59	279.1
	Andy Taulbee	1992-	94	279.1
		ERA		
		(min. 100 IP)		
	Player	Year		ERA
	Billy O'Dell	1952-		1.51
	Scott Winchester Steve Cline	1993- 1973,		1.70 1.94
	Jay Bevis	1973,		2.13
	Harold Stowe	1957-		2.32
6.	Rusty Gerhardt	1969-		2.39
	Chuck Porter	1974-	76	2.43
	Bill Parmer	1965-		2.56
	Nelson Gibson	1966-		2.64
10.	Mike Sullivan	1977-	-79	2.65
	:	Strikeouts		
	Player	Year		к
	Brian Barnes	1986-		513
	Rusty Gerhardt	1969- 1997-		382 360
	Ryan Mottl Kris Benson	1997- 1994-		360 356
	Billy Koch	1994-		338
	Billy O'Dell	1952-		300
	Harold Stowe	1957-		279
	Jason Dawsey	1993-		276
	Steve Reba	1999-		263
10.	Ken Vining	1994-	96	258

A # 84730-171

Strikeouts Per Nine Innings (min. 100 IP)									
Rk Player	Year(s)	K/9 IP							
1. Billy O'Dell	1952-54	12.29							
2. Billy Koch	1994-96	11.00							
3. Ken Vining	1994-96	10.35							
4. Kris Benson	1994-96	10.02							
5. Brian Barnes	1986-89	9.71							
Mike Holtz	1991-94	9.22							
Damon Vincent	1961-63	9.00							
Charlie Watson	1965-67	9.00							
Strikoou	ıt–to–Walk Ratio								
	min. 100 IP)								
Rk Player	Year(s)	K/BB							
 Kris Benson 	1994-96	4.51							
2. Billy O'Dell	1952-54	3.61							
Andy Taulbee	1992-94	3.22							
4. Phillip Lowery	1986-88	3.19							
5. Ken Vining	1994-96	3.19							
Jason Dawsey	1993-95	3.17							
Jimmy Roller	1959-61	3.00							
8. Larry Meekins	1974,75	2.96							
9. Harold Stowe	1957-59	2.71							
	ts Per Nine Inning min. 100 IP)	gs							
Rk Player	Year(s)	H/9 IP							
1. Billy O'Dell	1952-54	5.29							
2. Rusty Gerhardt	1969-72	5.95							
3. Scott Winchester	1993-95	6.03							
4. Jay Bevis	1969-72	6.22							
5. Steve Cline	1973,74	6.41							
6. Charlie Watson	1965-67	6.58							
Chuck Porter	1974-76	6.80							
8. Bill Parmer	1965-67	6.82							
9. Billy Koch	1994-96	6.99							
10. Tim Parker	1987-89	7.03							
	Iks Per Nine Innir	ngs							
Rk Player	min. 100 IP) Year(s)	BB/9 IP							
1. Phillip Lowery	1986-88	1.71							
2. Scott Berney	2000	2.12							
3. Jimmy Roller	1959-61	2.13							
4. Kris Benson	1994-96	2.22							
5. George Stone	1984,85	2.31							
6. Andy Taulbee	1992-94	2.35							
7. Jason Dawsey	1993-95	2.57							
8. Tommy Qualters	1975-78	2.62							
9. Matt Henrie	1999,01,02	2.70							
10. Lindsay Graham	1970-73	2.87							
	Saves								
Rk Player	Year(s)	Saves							
1. Scott Winchester	1993-95	34							
2. Jay Bevis	1969-72	20							
3. Nick Glaser	2000,01	16 14							
 Dave Woessner Mike Milchin 	1977-79	14							
Scott Clackum	1987-89	13							
7. Len Bradley	1997,98 1979,80	13							
8. Tommy Qualters	1975-78	9							
Jerome Santivasci		9							
10. Aaron Jersild	1988-91	8							
Matt Additon	1997-00	8							
Paul Harrelson	2000-02	8							
Pa	ttone Facad								
Rk Player	tters Faced Year(s)	BF							
1. Brian Barnes	1986-89	2,052							
2. Ryan Mottl	1997-00	1,851							
3. Rusty Gerhardt	1969-72	1,473							
4. Steve Reba	1999-02	1,395							
		1,000							
Oliver Whitaker		1.371							
 Oliver Whitaker Jimmy Key 	1984-87	1,371 1.349							
 Oliver Whitaker Jimmy Key Kris Benson 	1984-87 1980-82	1,349							
 6. Jimmy Key 7. Kris Benson 	1984-87 1980-82 1994-96	1,349 1,317							
6. Jimmy Key 7. Kris Benson 8. Jason Dawsey	1984-87 1980-82 1994-96 1993-95	1,349 1,317 1,281							
 6. Jimmy Key 7. Kris Benson 	1984-87 1980-82 1994-96	1,349 1,317							

Highest Scoring Innings

9

8


8

2. 4-13-45

4-9-60



	Clemso	on's Highest–Scoring I	nnings	
Rk	Date	Opponent	Inning	Runs
1.	3-21-98	Maryland	3rd	19
2.	4-7-79	at N.C. State	9th	18
3.	4-23-99	Georgia Tech	4th	16
4.	3-14-98	Maine (Game 2)	6th	14
5.	4-30-54	Washington & Lee	3rd	13
6.	4-2-52	Davidson	4th	12
	3-31-74	Duke	4th	12
	3-20-78	Duke	5th	12
	3-10-87	Marshall	1st	12
	2-28-98	North Carolina-Wilmington	3rd	12
	3-14-98	Maine (Game 1)	5th	12
	3-26-02	Coastal Carolina	5th	12
	6-02-02	East Carolina	6th	12
C	Clemson'	s Highest–Scoring Firs	st Innin	qs
Rk	Date	Opponent		Runs
1.	3-10-87	Marshall		12
2.	3-27-86	Maryland		11
3.	4-18-61	South Carolina		10
	4-8-70	at Belmont Abbey		10
	3-30-02	Maryland		10
		lighest-Scoring Seco	na inni	-
Rk		Opponent		Runs
1.	5-22-80	East Tennessee State		10
2.	4-7-70	Georgia Tech		9
	3-8-97	Coastal Carolina		9
	Clemson	Highest–Scoring Thir	d Innin	-
Rk	Date	Opponent		Runs
1.	3-21-98	Maryland		19
2.	4-30-54	Washington & Lee		13
3.	2-28-98	North Carolina-Wilmington	I	12
4.	4-7-99	Western Carolina		11
5.		at Presbyterian		9
	4-28-41	Presbyterian		9
	4-14-43	Davidson		9
	4-1-85	Alabama		9
	4-7-99	Furman		9
CI	emson's	Highest–Scoring Fou	rth Inni	ngs
Rk	Date	Opponent		Runs
1.	4-23-99	Georgia Tech		16




12

10

Patrick Boyd scored three runs in Clemson's 19-run third inning against Maryland on March 21, 1998.

•	Clemson'	s Highest–Scoring Fifth	Innings
Rk	Date	Opponent	Runs
1.	3-20-78	at Duke	12
	3-14-98	Maine (Game 1)	12
	3-26-02	Coastal Carolina	12
4.	3-6-98	Stetson	11
5.	3-28-69	Buffalo	10
•	4-20-84	Maryland*	10
	4-10-89	Western Carolina	10
	3-24-96	Maryland	10
		Coastal Carolina	
	3-18-97		10
	2-26-00	James Madison	10
" - L	Ourham, NC		
	lomcon?	s Highest–Scoring Sixth	Innings
			-
Rk		Opponent	Runs
1.	3-14-98	Maine (Game 2)	14
2.	6-2-02	East Carolina	12
3.	3-2-91	at Nevada-Las Vegas	11
4.	4-17-71	Florida State	10
	4-14-90	N.C. State	10
~			
		lighest–Scoring Seven	-
Rk	Date	Opponent	Runs
1.	4-17-51	Furman	11
	4-2-58	The Citadel	11
	4-18-00	Elon	11
4.	3-19-74	at Florida	10
	5-13-82	at Georgia Southern	10
C	lemson's	Highest–Scoring Eight	h Innings
Rk	Date	Opponent	Runs
1.	4-1-50	at Presbyterian	11
	3-3-75	West Virginia	11
3.	2-27-80	Georgia	10
	4-23-02	Furman	10
C	lemson's	Highest–Scoring Nintl	1 Inninas
Rk		Opponent	Runs
1.	4-7-79	at N.C. State	18
2.	4-14-95	at N.C. State	10
3.	5-10-47	at Davidson	9
_	3-31-49	Duke	9
5.	3-22-97	at Maryland	0
			8
			8
	Onnon	ont Highost-Scoring In	
		ent Highest–Scoring In	nings
Rk	Date	Opponent Ir	nings nning Runs
1.	Date 4-28-30	Opponent In at South Carolina	nings nning Runs 7th 13
	Date 4-28-30 4-10-93	Opponent In at South Carolina at N.C. State	nning Runs 7th 13 1st 12
1.	Date 4-28-30 4-10-93 4-23-97	Opponent In at South Carolina at N.C. State at South Carolina	nning Runs 7th 13 1st 12 5th 12
1.	Date 4-28-30 4-10-93	Opponent In at South Carolina at N.C. State	nning Runs 7th 13 1st 12
1. 2.	Date 4-28-30 4-10-93 4-23-97	Opponent In at South Carolina at N.C. State at South Carolina	nning Runs 7th 13 1st 12 5th 12
1. 2. 4.	Date 4-28-30 4-10-93 4-23-97 4-5-97	Opponent In at South Carolina at N.C. State at South Carolina at South Carolina at Florida State at State	nings ning Runs 7th 13 1st 12 5th 12 6th 11
1. 2. 4.	Date 4-28-30 4-10-93 4-23-97 4-5-97 4-11-29	Opponent In at South Carolina at N.C. State at South Carolina at Florida State Michigan At State	nings Runs 7th 13 1st 12 5th 12 6th 11 5th 10
1. 2. 4.	Date 4-28-30 4-10-93 4-23-97 4-5-97 4-11-29 3-31-49	Opponent In at South Carolina at N.C. State at South Carolina at Florida State Michigan Duke	nings 7th 13 1st 12 5th 12 6th 11 5th 10 5th 10
1. 2. 4.	Date 4-28-30 4-10-93 4-23-97 4-5-97 4-11-29 3-31-49 3-20-76	OpponentInat South Carolinaat N.C. Stateat South Carolinaat Florida StateMichiganDukeat Georgia Southernat Georgia	nings Tth 13 1st 12 5th 12 6th 11 5th 10 5th 10 8th 10
1. 2. 4.	Date 4-28-30 4-10-93 4-23-97 4-5-97 4-11-29 3-31-49 3-20-76 4-8-81	Opponent In at South Carolina at N.C. State at South Carolina at Florida State Michigan Duke at Georgia Southern Image: Southern	nings Runs 7th 13 1st 12 5th 12 6th 11 5th 10 5th 10 5th 10 5th 10 5th 10
1. 2. 4. 5.	Date 4-28-30 4-10-93 4-23-97 4-5-97 4-11-29 3-31-49 3-20-76 4-8-81 5-14-94	OpponentInat South Carolinaat N.C. Stateat South Carolinaat Florida StateMichiganDukeat Georgia Southernat Georgiaat Georgiaat Georgia	nings 7th 13 1st 12 5th 12 6th 11 5th 10
1. 2. 4. 5.	Date 4-28-30 4-10-93 4-23-97 4-5-97 4-11-29 3-31-49 3-20-76 4-8-81 5-14-94	Opponent In at South Carolina at N.C. State at South Carolina at South Carolina at Florida State Michigan Duke at Georgia Southern at Georgia Tech thighest-Scoring First	nings 7th 13 1st 12 5th 12 6th 11 5th 10
1. 2. 4. 5.	Date 4-28-30 4-10-93 4-23-97 4-5-97 4-11-29 3-31-49 3-20-76 4-8-81 5-14-94 Opponen Date	Opponent In at South Carolina at Nuch Carolina at Nuch Carolina at Florida State Michigan Duke at Georgia Southern at Georgia at Georgia Tech tHighest-Scoring First Opponent Opponent	nnings 7th 13 1st 12 5th 12 6th 11 5th 10 5th 10 5th 10 5th 10 5th 10 5th 10 5th 10 5th 10
1. 2. 4. 5. Rk 1.	Date 4-28-30 4-10-93 4-23-97 4-5-97 4-11-29 3-31-49 3-20-76 4-8-81 5-14-94 Dpponen Date 4-10-93	Opponent In at South Carolina at N.C. State at South Carolina at South Carolina at Florida State Michigan Duke at Georgia Southern at Georgia Tech thighest-Scoring First Opponent at N.C. State	Runs Tth 13 7th 12 5th 12 6th 11 5th 10
1. 2. 4. 5.	Date 4-28-30 4-10-93 4-23-97 4-5-97 4-11-29 3-31-49 3-20-76 4-8-81 5-14-94 Opponen Date 4-10-93 3-24-50	Opponent In at South Carolina at N.C. State at South Carolina at South Carolina at Florida State Michigan Duke Duke at Georgia Southern at Georgia at Georgia Tech thighest-Scoring First Opponent at N.C. State Michigan State Michigan State	Runs Tth 13 7th 13 1st 12 5th 12 6th 11 5th 10
1. 2. 4. 5. Rk 1. 2.	Date 4-28-30 4-10-93 4-23-97 4-5-97 4-11-29 3-31-49 3-20-76 4-8-81 5-14-94 Opponen Date 4-10-93 3-24-50 4-17-85	Opponent In at South Carolina at N.C. State at South Carolina at South Carolina at Florida State Michigan Duke Duke at Georgia Southern at Georgia at Georgia Tech thighest-Scoring First Opponent at N.C. State Michigan State Michigan State	nnings 7th 13 1st 12 5th 12 6th 11 5th 10 5th 10 5th 10 5th 10 5th 10 5th 10 5th 10 5th 10 5th 20 8th 20
1. 2. 4. 5. Rk 1. 2. 4.	Date 4-28-30 4-10-93 4-23-97 4-5-97 4-11-29 3-31-49 3-20-76 4-8-81 5-14-94 Opponen Date 4-10-93 3-24-50 4-17-85 3-27-90	Opponent In at South Carolina at N.C. State at South Carolina at South Carolina at Florida State Michigan Duke Duke at Georgia Southern at Georgia at Georgia Tech thighest-Scoring First Opponent at N.C. State Michigan State Michigan State	Runs Tth 13 7th 13 1st 12 5th 12 6th 11 5th 10
1. 2. 4. 5. Rk 1. 2. 4.	Date 4-28-30 4-10-93 4-23-97 4-5-97 4-11-29 3-31-49 3-20-76 4-8-81 5-14-94 Opponen Date 4-10-93 3-24-50 4-17-85	Opponent In at South Carolina at N.C. State at South Carolina at South Carolina at Florida State Michigan Duke Duke at Georgia Southern at Georgia at Georgia Tech thighest-Scoring First Opponent at N.C. State Michigan State Michigan State	nnings 7th 13 1st 12 5th 12 6th 11 5th 10 5th 10 5th 10 5th 10 5th 10 5th 10 5th 10 5th 10 5th 20 8th 20
1. 2. 4. 5. (Rk 1. 2. 4. * - A	Date 4-28-30 4-10-93 4-23-97 4-5-97 4-11-29 3-31-49 3-20-76 4-8-81 5-14-94 Opponen Date 4-10-93 3-24-50 4-17-85 3-27-90 ttlanta, GA	Opponent In at South Carolina at N.C. State at South Carolina at Florida State Michigan Duke at Georgia Southern at Georgia at Georgia Tech thighest-Scoring First Opponent at N.C. State Michigan State Michigan State Michigan State Maryland*	nnings 7th 13 1st 12 5th 12 6th 11 5th 10 5th 10 5th 10 5th 10 5th 10 5th 10 5th 10 5th 2 6th 11 5th 10 5th 10 5th 10 5th 10 5th 2 8 8 8 8 7
1. 2. 4. 5. Rk 1. 2. 4. * - A Oj	Date 4-28-30 4-10-93 4-23-97 4-5-97 4-11-29 3-31-49 3-20-76 4-8-81 5-14-94 Opponen Date 4-10-93 3-24-50 4-17-85 3-27-90 ttlanta, GA	Opponent In at South Carolina at N.C. State at South Carolina at Florida State Michigan Duke at Georgia Southern at Georgia at Georgia Tech thighest-Scoring First Opponent at N.C. State Michigan State Maryland* Coastal Carolina Second	nnings 7th 13 1st 12 5th 12 6th 11 5th 10 5th 10 5th 10 5th 10 5th 10 5th 10 5th 10 5th 10 5th 2 6th 11 5th 2 8 8 8 7 7
1. 2. 4. 5. Rk 1. 2. 4. * - A O J Rk	Date 4-28-30 4-10-93 4-23-97 4-5-97 4-11-29 3-31-49 3-20-76 4-8-81 5-14-94 Opponen Date 4-10-93 3-24-50 4-17-85 3-27-90 4-17-85 3-27-90 Attanta, GA	Opponent In at South Carolina at N.C. State at South Carolina at South Carolina at Florida State Michigan Duke Duke at Georgia Southern at Georgia at Georgia Tech thighest-Scoring First Opponent at N.C. State Michigan State Maryland* Coastal Carolina Coastal Carolina	nings Runs 7th 13 1st 12 5th 12 6th 11 5th 10 5th 12 8 8 7 12 6d Innings 12
1. 2. 4. 5. 5. Rk 1. 2. 4. * - A Op Rk 1.	Date 4-28-30 4-10-93 4-23-97 4-5-97 4-11-29 3-31-49 3-20-76 4-8-81 5-14-94 Opponen Date 4-10-93 3-24-50 4-17-85 3-27-90 ttlanta, GA Date 4-7-37	Opponent In at South Carolina at N.C. State at South Carolina at N.C. State at South Carolina at Florida State Michigan Duke Duke at Georgia Southern at Georgia Tech thighest-Scoring First Opponent at N.C. State Michigan State Maryland* Coastal Carolina Copponent at Rest-Scoring Second Opponent at Erskine Distance	Runs 7th 13 1st 12 6th 11 5th 10 5t
1. 2. 4. 5. Rk 1. 2. 4. * - A O J Rk	Date 4-28-30 4-10-93 4-23-97 4-5-97 4-11-29 3-31-49 3-20-76 4-8-81 5-14-94 Opponen Date 4-10-93 3-24-50 4-17-85 3-27-90 tilanta, GA Date 4-7-37 5-13-50	Opponent In at South Carolina at N.C. State at South Carolina at N.C. State at Florida State Michigan Duke at Georgia Southern at Georgia Tech thighest-Scoring First Opponent at N.C. State Michigan State Maryland* Coastal Carolina at Reserver Highest-Scoring Second Opponent at Erskine The Citadel	nning Runs 7th 13 1st 12 5th 12 6th 11 5th 10 5th 10 5th 10 5th 10 5th 10 5th 10 5th 10 5th 20 5th 20 5th 20 5th 30 5th 3
1. 2. 4. 5. 5. Rk 1. 2. 4. * - A Op Rk 1.	Date 4-28-30 4-10-93 4-23-97 4-5-97 4-11-29 3-31-49 3-20-76 4-8-81 5-14-94 Opponen Date 4-10-93 3-24-50 4-17-85 3-27-90 ttlanta, GA oponent Date 4-7-37 5-13-50 6-15-58	Opponent In at South Carolina at N.C. State at South Carolina at South Carolina at Florida State Michigan Duke at Georgia Southern at Georgia Tech thighest-Scoring First Opponent at N.C. State Michigan State Maryland* Coastal Carolina terskine The Citadel Holy Cross*	nnings 7th 13 1st 12 5th 12 6th 11 5th 10 5th 10 5th 10 5th 10 5th 10 5th 10 5th 10 5th 10 5th 30 5th 30 7 7 5th 30 5th 30 7 7 7 7 7 7 7 7 7 7 7 8 8 8 8 8 8 8 8 8 8 8 8 8
1. 2. 4. 5. Rk 1. 2. 4. * - A 0[Rk 1. 2.	Date 4-28-30 4-10-93 4-23-97 4-5-97 4-11-29 3-31-49 3-20-76 4-8-81 5-14-94 Opponen Date 4-10-93 3-24-50 4-17-85 3-27-90 tlanta, GA Doment Date 4-7-37 5-13-50 6-15-58 3-12-72	Opponent In at South Carolina at N.C. State at South Carolina at N.C. State at Florida State Michigan Duke at Georgia Southern at Georgia Tech thighest-Scoring First Opponent at N.C. State Michigan State Maryland* Coastal Carolina at Reserver Highest-Scoring Second Opponent at Erskine The Citadel	nning Runs 7th 13 1st 12 5th 12 6th 11 5th 10 5th 10 5th 10 5th 10 5th 10 5th 10 5th 10 5th 20 5th 20 5th 20 5th 30 5th 3
1. 2. 4. 5. Rk 1. 2. 4. * - A 0[Rk 1. 2.	Date 4-28-30 4-10-93 4-23-97 4-5-97 4-11-29 3-31-49 3-20-76 4-8-81 5-14-94 Opponen Date 4-10-93 3-24-50 4-17-85 3-27-90 ttlanta, GA oponent Date 4-7-37 5-13-50 6-15-58	Opponent In at South Carolina at N.C. State at South Carolina at South Carolina at Florida State Michigan Duke at Georgia Southern at Georgia Tech thighest-Scoring First Opponent at N.C. State Michigan State Maryland* Coastal Carolina terskine The Citadel Holy Cross*	nnings 7th 13 1st 12 5th 12 6th 11 5th 10 5th 10 5th 10 5th 10 5th 10 5th 10 5th 10 5th 10 5th 30 5th 30 7 7 5th 30 5th 30 7 7 7 7 7 7 7 7 7 7 7 8 8 8 8 8 8 8 8 8 8 8 8 8
1. 2. 4. 5. 5. Rk 1. 2. A . * - A OJ Rk 1. 2. * - C	Date 4-28-30 4-10-93 4-23-97 4-5-97 4-11-29 3-31-49 3-20-76 4-8-81 5-14-94 Opponen Date 4-10-93 3-24-50 4-17-85 3-27-90 4-17-85 3-27-90 tilanta, GA Oponent Date 4-7-37 5-13-50 6-15-58 3-12-72 Omaha, NE	Opponent In at South Carolina at N.C. State at South Carolina at N.C. State at Florida State Michigan Duke Duke at Georgia Southern at Georgia at Georgia Tech thighest-Scoring First Opponent at N.C. State Michigan State Maryland* Coastal Carolina Highest-Scoring Secondition Highest-Scoring Secondition The Citadel Holy Cross* at Florida State	nnings 7th 13 1st 12 5th 12 6th 11 5th 10 5th 10 5th 10 5th 10 5th 10 5th 10 5th 20 5th 20 6th 10 5th 20 7 8 8 8 7 12 8 8 8 7 12 10 10 10 10 10 10 10 10 10 10
1. 2. 4. 5. Rk 1. 2. 4. * - A 0j Rk 1. 2. * - C	Date 4-28-30 4-10-93 4-23-97 4-5-97 4-11-29 3-31-49 3-20-76 4-8-81 5-14-94 Opponen Date 4-10-93 3-24-50 4-17-85 3-27-90 4-17-85 3-27-90 ttlanta, GA Doponent Date 4-7-37 5-13-50 6-15-58 3-12-72 Dmaha, NE	Opponent In at South Carolina at N.C. State at South Carolina at N.C. State at Florida State Michigan Duke Duke at Georgia Southern at Georgia at Georgia Tech thighest-Scoring First Opponent at N.C. State Michigan State Maryland* Coastal Carolina terskine The Citadel Holy Cross* Highest-Scoring There terskine	nnings 7th 13 1st 12 5th 12 6th 11 5th 10 5th 10 5th 10 5th 10 5th 10 5th 10 5th 20 5th 20 6th 10 5th 20 5th 20 7 10 10 10 10 10 10 10 10 10 10
1. 2. 4. 5. 5. Rk 1. 2. A . * - A OJ Rk 1. 2. * - C	Date 4-28-30 4-10-93 4-23-97 4-5-97 4-11-29 3-31-49 3-20-76 4-8-81 5-14-94 Opponen Date 4-10-93 3-24-50 4-17-85 3-27-90 4-17-85 3-27-90 tilanta, GA Oponent Date 4-7-37 5-13-50 6-15-58 3-12-72 Omaha, NE	Opponent In at South Carolina at N.C. State at South Carolina at N.C. State at Florida State Michigan Duke Duke at Georgia Southern at Georgia at Georgia Tech thighest-Scoring First Opponent at N.C. State Michigan State Maryland* Coastal Carolina terskine The Citadel Holy Cross* at Florida State Holy Cross*	nnings 7th 13 1st 12 5th 12 6th 11 5th 10 5th 10 5th 10 5th 10 5th 10 5th 10 5th 20 5th 20 6th 10 5th 20 5th 20 7 12 8 8 7 12 10 10 10 10 10 10 10 10 10 10



Neil Simons scored three runs in Clemson's 18-run ninth inning at N.C. State on April 7, 1979. Simons also hit his third homer of the game in the inning, as Clemson went on to a 41-9 victory.

Rk		Highest-Scoring Ninth Innii Opponent	1gs Runs
_			
	3-5-99	Liberty	8
	4-9-69 3-25-97	at Western Carolina	о 8
4.	5-23-66 4-9-69	at Georgia	о 8
4.	5-8-95 5-23-66	at Florida State	9 8
۷.	4-4-49 5-8-95	at Georgia Southern	9
1. 2.	3-20-76 4-4-49	at Georgia Southern Georgia	10 9
кк 1.		Opponent	Runs 10
Rk	Date	Highest-Scoring Eighth Inni	ngs Runs
^	nnonort	Highost_Scoring Eighth Inni	nac
	6-2-01	at Miami (FL)	8
	4-24-85	at Georgia	8
	4-29-83	at Western Carolina	8
	3-19-76	at Jacksonville	8
	3-28-66	Ohio	8
2.	4-12-55	Maryland	8
1.	4-28-30	at South Carolina	13
Rk	Date	Opponent	Runs
	ponent H	lighest–Scoring Seventh Inr	ings
		0	
4.		at Virginia	8
	4-7-52	Wake Forest	9
2.		Michigan	10
1.		at Florida State	11
Rk		Opponent	Runs
C)pponent	t Highest–Scoring Sixth Innir	nas
* - F	ayetteville,	AR	
	5-28-99	Southwest Missouri State*	10
	5-14-94	at Georgia Tech	10
	4-8-81	at Georgia	10
2.	3-31-49	at Duke	10
1.	4-23-97	at South Carolina	12
Rk		Opponent	Runs
(Opponen	t Highest–Scoring Fifth Innir	•
* - V	Vinter Park,		
	2-2-86	at Georgia Southern	8
2.	3-27-54	Ohio State*	8
1.	5-7-69	at Davidson	9
Rk	Date	Opponent	Runs
0	pponent	Highest–Scoring Fourth Inni	nas
	4-19-97	at N.C. State	8
	4-12-90	at South Carolina	8

17 Consecutive 40-Win Seasons

104

3-31-74

4. 5-3-41

Duke

Newberry

2003 Clemson Baseball

Wake Forest

at Wake Forest

Maryland

4-24-77

5-4-62

3. 4-12-55

7 7

at Presbyterian

Maryland



Clemson in the Polls

18

21

21

14

14

11

12

19

24

17

17

17

BA

24

19

19

17

15

16

10

7

4

9

7

9

7

8

6

7

9

7

3

7

2000

1999 BA

18

23

23

СВ

20

22

20

20

23

23

14 NP

19

sw

16

NP

13

14

22

	198	37	I		199	91		I	199	95		5-18
Date	BA	СВ		Date	BA	СВ		Date	BA	СВ	sw	5-25
Pre				Pre		22		Pre	5	4	5	Final
2-16	14			2-12		22		2-13	5	4	5	
2-23 3-2	13 13			2-19 2-26		22 22		2-20 2-27	9 8	8 8	7 7	Date
3-9	13	20		3-5	18	22		3-6	6	6	4	Pre
3-16	10	8		3-12	16	23		3-13	4	5	4	2-8
3-23	10	7		3-19	15	14		3-20	2	2	2	2-15
3-30	8	8		3-26	14	16		3-27	1	1	1	2-22 3-1
4-6 4-13	8 9	10 6		4-2 4-9	13 11	13 10		4-3 4-10	3 2	3 2	4 3	3-8
4-20	9	7		4-16	11	11		4-17	2	2	2	3-15
4-27	11	12		4-23	6	8		4-24	5	4	6	3-22
5-4	9	11		4-30	5	6		5-1	3	4	3	3-29
5-11	9	9		5-6	5	5		5-8	3	4	3	4-5 4-12
5-18 5-26	10 10	13 10		5-13 5-20	4 4	5 4		5-15 5-22	5 4	7 5	5 6	4-12 4-19
Final	10	10		5-27	4	3		5-29	4	4	5	4-26
	1.00			Final	4	8		Final	8	8	8	5-3
Date	198 ВА	CB			199	92			199	96		5-10 5-17
Pre				Date	BA	СВ		Date	BA	СВ	sw	5-24
2-21				Pre	18	24		Pre	7	21	8	5-31
3-1				2-17	18	24		2-13	7	21	NP	6-7
3-8	23	17		2-24	16	22		2-20	11	22	19	Final
3-15 3-22	19 20	9 17		3-2 3-9	14 10	18 9		2-27 3-5	10 5	18 9	15 8	
3-29	20	20		3-16	10	6		3-12	5	5	6	Date
4-5	16	17		3-23	8	7		3-19	6	10	9	Pre
4-12	12	13		3-30	5	4		3-26	7	9	7	2-7
4-19	12	10		4-7	4	3		4-2	9	9	8	2-14
4-26 5-3	11 11	7 6		4-14 4-21	3 3	2 2		4-9 4-16	9 4	9 8	7 4	2-21 2-28
5-3 5-10	10	7		4-21	4	2		4-10	7	12	8	3-6
5-17	14	13		5-5	4	4		4-30	11	16	9	3-13
5-24	14	8		5-12	4	3		5-7	6	10	8	3-20
Final	15	21		5-19	5	6		5-14	5	8	5	3-27
	1.00			5-26	7	10		5-21	8	10	9	4-3 4-10
	198	59		Final	7	10		5-27	5	7	NP	4-10
Date	R۸	CB			-							4-17
Date Pre	BA 13	СВ 15			199			Final	5	4	4	4-17 4-24
				Date			sw			4		
Pre 2-13 2-20	13 14 13	15 16 16		Date Pre	199 BA 19	93 CB 21	20	Final Date	5 199 BA	4 97 СВ	4 SW	4-24 5-1 5-8
Pre 2-13 2-20 2-27	13 14 13 15	15 16 16 21		Date Pre 2-8	199 BA 19 20	93 CB 21 21	20 20	Final Date Pre	5 199 BA 22	4 97 CB 17	4 SW 18	4-24 5-1 5-8 5-15
Pre 2-13 2-20 2-27 3-6	13 14 13 15 13	15 16 16 21 19		Date Pre 2-8 2-22	199 BA 19 20 22	3 CB 21 21 	20 20 22	Final Date Pre 2-10	5 199 BA 22 22	4 97 CB 17 17	4 SW 18 NP	4-24 5-1 5-8 5-15 5-22
Pre 2-13 2-20 2-27	13 14 13 15	15 16 16 21		Date Pre 2-8	199 BA 19 20	93 CB 21 21	20 20	Final Date Pre	5 199 BA 22	4 97 CB 17	4 SW 18	4-24 5-1 5-8 5-15
Pre 2-13 2-20 2-27 3-6 3-13	13 14 13 15 13 14	15 16 16 21 19 14		Date Pre 2-8 2-22 3-1	199 BA 19 20 22 20	CB 21 21 25	20 20 22 22	Final Date Pre 2-10 2-17	5 199 BA 22 22 22 22	4 7 7 17 17 17	4 SW 18 NP 13	4-24 5-1 5-8 5-15 5-22 5-29
Pre 2-13 2-20 2-27 3-6 3-13 3-20 3-27 4-3	13 14 13 15 13 14 13 14 11	15 16 21 19 14 14 11 10		Date Pre 2-8 2-22 3-1 3-8 3-15 3-22	199 BA 19 20 22 20 24	CB 21 21 25 	20 20 22 22 18 16 19	Final Date Pre 2-10 2-17 2-24 3-3 3-10	5 199 BA 22 22 22 19 21 13	4 77 78 17 17 17 10 12 12	4 SW 18 NP 13 11 13 12	4-24 5-1 5-8 5-15 5-22 5-29 6-5
Pre 2-13 2-20 2-27 3-6 3-13 3-20 3-27 4-3 4-10	13 14 13 15 13 14 13 14 11 8	15 16 21 19 14 14 11 10 7		Date Pre 2-8 2-22 3-1 3-8 3-15 3-22 3-29	199 BA 19 20 22 20 24 24 24	CB 21 21 25 	20 20 22 22 18 16 19 22	Final Pre 2-10 2-17 2-24 3-3 3-10 3-17	5 199 BA 22 22 22 19 21 13 11	4 77 78 17 17 17 17 10 12 12 10	4 SW 18 NP 13 11 13 12 10	4-24 5-1 5-8 5-15 5-22 5-29 6-5
Pre 2-13 2-20 2-27 3-6 3-13 3-20 3-27 4-3 4-10 4-17	13 14 13 15 13 14 13 14 11 8 12	15 16 21 19 14 11 10 7 9		Date Pre 2-8 2-22 3-1 3-8 3-15 3-22 3-29 4-5	199 BA 19 20 22 20 24 24 24 	D3 CB 21 21 21 25 	20 20 22 18 16 19 22 18	Final Date Pre 2-10 2-17 2-24 3-3 3-10 3-17 3-24	5 199 BA 22 22 29 21 13 11 16	4 7 7 7 7 7 17 17 10 12 12 10 15	4 SW 18 NP 13 11 13 12 10 13	4-24 5-1 5-8 5-15 5-22 5-29 6-5
Pre 2-13 2-20 2-27 3-6 3-13 3-20 3-27 4-3 4-10 4-17 4-24	13 14 13 15 13 14 13 14 11 8 12 16	15 16 21 19 14 11 10 7 9 15		Date Pre 2-8 2-22 3-1 3-8 3-15 3-22 3-29 4-5 4-12	199 BA 19 20 22 20 24 24 24 	D3 CB 21 21 25 	20 20 22 22 18 16 19 22 18 16	Final Date Pre 2-10 2-17 2-24 3-3 3-10 3-17 3-24 3-31	5 199 BA 22 22 19 21 13 11 16 17	4 7 7 7 7 7 17 17 10 12 12 10 15 18	4 SW 18 NP 13 11 13 12 10 13 13	4-24 5-1 5-8 5-15 5-22 5-29 6-5
Pre 2-13 2-20 2-27 3-6 3-13 3-20 3-27 4-3 4-10 4-17	13 14 13 15 13 14 13 14 11 8 12	15 16 21 19 14 11 10 7 9		Date Pre 2-8 2-22 3-1 3-8 3-15 3-22 3-29 4-5	199 BA 19 20 22 20 24 24 24 	D3 CB 21 21 21 25 	20 20 22 18 16 19 22 18	Final Date Pre 2-10 2-17 2-24 3-3 3-10 3-17 3-24	5 199 BA 22 22 29 21 13 11 16	4 7 7 7 7 7 17 17 10 12 12 10 15	4 SW 18 NP 13 11 13 12 10 13	4-24 5-1 5-8 5-15 5-22 5-29 6-5 Final
Pre 2-13 2-20 2-27 3-6 3-13 3-20 3-27 4-3 4-10 4-17 4-24 5-1	13 14 13 15 13 14 13 14 11 8 12 16 18	15 16 21 19 14 14 11 10 7 9 15 		Date Pre 2-8 2-22 3-1 3-8 3-15 3-22 3-29 4-5 4-12 4-19	199 BA 19 20 22 20 24 24 	P3 CB 21 21 25 	20 20 22 22 18 16 19 22 18 16 17	Final Date Pre 2-10 2-17 2-24 3-3 3-10 3-17 3-24 3-31 4-7 4-14 4-21	5 BA 22 22 19 21 13 11 16 17 	4 7 7 7 7 17 17 17 10 12 12 10 15 18 25	4 SW 18 NP 13 11 13 12 10 13 13 15	4-24 5-1 5-8 5-15 5-22 5-29 6-5 Final
Pre 2-13 2-20 2-27 3-6 3-13 3-20 3-27 4-3 4-10 4-17 4-24 5-1 5-8 5-15 5-22	13 14 13 15 13 14 13 14 11 8 12 16 18 18 25 19	15 16 21 19 14 14 11 10 7 9 15 24 16		Date Pre 2-8 2-22 3-1 3-8 3-15 3-22 3-29 4-5 4-12 4-19 4-26 5-3 5-10	199 BA 19 20 22 20 24 24 22	P3 CB 21 21 25 	20 20 22 18 16 19 22 18 16 17 22 19 15	Final Date Pre 2-10 2-17 2-24 3-3 3-10 3-17 3-24 3-31 4-7 4-14 4-21 4-28	5 199 BA 22 22 19 21 13 11 16 17 	4 77 7 17 17 17 10 12 12 10 15 18 25 	4 SW 18 NP 13 11 13 12 10 13 15 17 22 23	4-24 5-1 5-8 5-15 5-22 5-29 6-5 Final Rk 1.
Pre 2-13 2-20 2-27 3-6 3-13 3-20 3-27 4-3 4-10 4-17 4-24 5-1 5-8 5-15	13 14 13 15 13 14 13 14 11 8 12 16 18 18 25	15 16 21 19 14 14 11 10 7 9 15 24 		Date Pre 2-8 2-22 3-1 3-8 3-15 3-22 3-29 4-5 4-12 4-19 4-26 5-3 5-10 5-17	199 BA 19 20 22 20 24 24 22 22	P3 CB 21 21 25 25	20 20 22 18 16 19 22 18 16 17 22 19 15 12	Final Date Pre 2-10 2-17 2-24 3-3 3-10 3-17 3-24 3-31 4-7 4-14 4-21 4-28 5-5	5 199 BA 22 22 19 21 13 11 16 17 	4 77 77 17 17 10 12 12 10 15 18 25 	4 SW 18 NP 13 11 13 12 10 13 15 17 22 23 21	4-24 5-1 5-8 5-22 5-29 6-5 Final Rk I 1. 1 2. 1
Pre 2-13 2-20 2-27 3-6 3-13 3-20 3-27 4-3 4-10 4-17 4-24 5-1 5-8 5-15 5-22	13 14 13 15 13 14 13 14 11 8 12 16 18 18 25 19	15 16 21 19 14 14 11 10 7 9 15 24 16 14		Date Pre 2-8 2-22 3-1 3-8 3-15 3-22 3-29 4-5 4-12 4-19 4-26 5-3 5-10	199 BA 19 20 22 20 24 24 24 22 22 22 16	P3 CB 21 21 25 25 22	20 20 22 18 16 19 22 18 16 17 22 19 15	Final Date Pre 2-10 2-17 2-24 3-3 3-10 3-17 3-24 3-31 4-7 4-14 4-28 5-5 5-12	5 199 BA 22 22 19 21 13 11 16 17 	4 77 7 17 17 17 10 12 12 10 15 18 25 	4 SW 18 NP 13 11 13 12 10 13 15 17 22 23	4-24 5-1 5-8 5-15 5-22 5-29 6-5 Final Rk 1.
Pre 2-13 2-20 2-27 3-6 3-13 3-20 3-27 4-3 4-10 4-17 4-24 5-1 5-8 5-15 5-22	13 14 13 15 13 14 13 14 13 14 11 8 12 16 18 18 25 19 14	15 16 21 19 14 14 11 10 7 9 15 24 16 14		Date Pre 2-8 2-22 3-1 3-8 3-25 4-12 4-19 4-26 5-3 5-10 5-17 5-24	199 BA 19 20 22 20 24 24 24 22 22 22 16 17	P3 CB 21 21 25 	20 20 22 18 16 19 22 18 16 17 22 19 15 12 11	Final Date Pre 2-10 2-17 2-24 3-3 3-10 3-17 3-24 3-31 4-7 4-14 4-21 4-28 5-5	5 BA 22 22 22 19 21 13 11 16 17 	4 77 77 17 17 10 12 12 10 15 18 25 	4 SW 18 NP 13 11 13 12 10 13 15 17 22 23 21 20	4-24 5-1 5-8 5-15 5-22 5-29 6-5 Final Rk 1. 2. 3.
Pre 2-13 2-20 2-27 3-6 3-13 3-20 3-27 4-3 4-10 4-17 4-24 5-1 5-8 5-15 5-22 Final Date Pre	13 14 13 15 13 14 13 14 11 8 12 16 18 18 25 19 14 199 BA 20	15 16 21 19 14 14 11 10 7 9 15 24 16 14 20 20		Date Pre 2-8 2-22 3-1 3-8 3-25 4-12 4-19 4-26 5-3 5-10 5-17 5-24	199 BA 19 20 24 24 24 22 22 22 16 17	33 CB 21 21 25 25 22 17 24	20 20 22 18 16 19 22 18 16 17 22 19 15 12 11 16	Final Date Pre 2-10 2-17 2-24 3-3 3-10 3-17 3-24 3-31 4-7 4-14 4-21 4-28 5-5 5-12 5-19	5 1995 BA 22 22 19 21 13 11 16 17 	4 77 77 17 17 17 10 12 12 10 15 18 25 25	4 SW 18 NP 13 11 13 12 10 13 15 17 22 23 21 20 22	4-24 5-1 5-8 5-15 5-22 5-29 6-5 Final Rk 1 2. 3. 4.0
Pre 2-13 2-20 2-27 3-6 3-13 3-20 3-27 4-3 4-10 4-17 4-24 5-1 5-8 5-15 5-22 Final Date Pre 2-13	13 14 13 15 13 14 13 14 11 8 12 16 18 18 25 19 14 199 BA 20 20	15 16 21 19 14 14 11 10 7 9 15 24 16 14 20 8 20 18		Date Pre 2-8 2-22 3-1 3-8 3-15 3-22 3-29 4-5 4-12 4-12 4-12 4-12 4-12 5-3 5-10 5-17 5-24 Final Date	199 BA 19 20 22 20 24 24 24 22 22 22 16 17 99 BA	33 CB 21 21 25 25 22 17 94 CB	20 20 22 18 16 19 22 18 16 17 22 19 15 12 11 16 SW	Final Date Pre 2-10 2-17 2-24 3-3 3-10 3-17 3-24 3-31 4-7 4-14 4-21 4-28 5-5 5-12 5-19 5-26	5 199 BA 22 22 22 19 21 13 11 16 17 	4 77 CB 17 17 17 17 10 12 12 10 15 18 8 25 25 25 	4 SW 18 NP 13 11 13 12 10 13 15 17 22 23 21 20 22 NP	4-24 5-1 5-8 5-15 5-22 5-29 6-5 Final Rk 1 2. 3. 4.0
Pre 2-13 2-20 2-27 3-6 3-13 3-20 3-27 4-3 4-10 4-17 4-24 5-1 5-8 5-15 5-22 Final Date Pre 2-13 2-20	13 14 13 15 13 14 13 14 11 8 12 16 18 18 18 25 19 14 199 BA 20 20 20	15 16 16 21 19 14 14 11 10 7 9 15 24 16 14 20 18 18		Date Pre 2-8 2-22 3-1 3-8 3-15 3-22 4-5 4-12 4-19 4-26 5-3 5-10 5-17 5-24 Final Date 2-14	199 BA 19 20 22 20 24 24 24 22 22 22 16 17 199 BA 	33 CB 21 25	20 20 22 18 16 19 22 18 16 17 22 19 15 12 11 16 SW NP	Final Date Pre 2-10 2-17 2-24 3-3 3-10 3-17 3-24 3-31 4-7 4-14 4-21 4-28 5-5 5-12 5-19 5-26 Final	5 199 BA 22 22 19 21 13 11 16 17 199	4 77 CB 17 17 17 17 17 10 12 12 10 15 18 25 15 18 25 25 25 25 25 25 25 8 8	4 SW 18 NP 13 11 13 12 10 13 15 17 22 23 21 20 22 NP 24	4-24 5-1 5-8 5-15 5-22 5-29 6-5 Final Rk 1 2. 3. 4.0
Pre 2-13 2-20 2-27 3-6 3-13 3-20 3-27 4-3 4-10 4-17 4-24 5-1 5-8 5-15 5-22 Final Date Pre 2-13 2-20 2-27	13 14 13 15 13 14 13 14 13 14 13 14 18 12 16 18 18 25 19 14 199 BA 20 20 20 18	15 16 21 19 14 14 11 10 7 9 15 24 16 14 20 18 18 16		Date Pre 2-8 2-22 3-1 3-8 3-15 3-22 4-15 4-12 4-19 4-26 5-3 5-10 5-24 Final Date 2-14 2-21	199 BA 19 20 22 20 24 24 24 22 22 22 16 17 199 BA 	33 CB 21 21 25 25 22 17 24 CB 25 	20 20 22 18 16 19 22 18 16 17 22 19 15 12 11 16 SW NP	Final Date Pre 2-10 2-17 2-24 3-3 3-10 3-17 3-24 3-31 4-7 4-14 4-28 5-5 5-12 5-19 5-266 Final Date	5 199 BA 22 22 19 21 13 11 16 17 	4 77 CB 17 17 17 17 10 12 12 12 12 10 15 18 25 25 25 25 8 CB	4 SW 18 NP 13 11 13 12 10 13 15 17 22 23 21 20 22 NP 24 SW	4-24 5-1 5-8 5-15 5-22 5-29 6-5 Final Rk 1. 2. 3. 4. 4. 5.
Pre 2-13 2-20 2-27 3-6 3-13 3-20 3-27 4-3 4-10 4-17 4-24 5-1 5-8 5-15 5-22 Final Date Pre 2-13 2-20 2-27 3-6	13 14 13 15 13 14 13 14 11 8 12 16 18 18 25 19 14 199 BA 20 20 20 18 18	15 16 16 21 19 14 14 11 10 7 9 15 24 16 14 20 18 18 16 16 16 16 16 19 14 14 11 10 14 14 11 10 15 16 16 16 16 16 16 16 16 16 16		Date Pre 2-8 2-22 3-1 3-8 3-15 3-22 4-5 4-12 4-19 4-26 5-3 5-10 5-17 5-24 Final Date 2-14	199 BA 19 20 22 20 24 24 24 22 22 22 16 17 199 BA 	33 CB 21 25	20 20 22 18 16 19 22 18 16 17 22 19 15 12 11 16 SW NP	Final Date Pre 2-10 2-17 2-24 3-3 3-10 3-17 3-24 3-31 4-7 4-14 4-21 5-5 5-12 5-19 5-26 Final Date Pre	5 199 BA 22 22 19 21 13 11 16 17 	4 77 CB 17 17 17 17 17 10 12 12 10 15 18 25 15 18 25 25 25 25 25 25 25 8 8	4 SW 18 NP 13 11 13 12 10 13 15 17 22 23 21 20 22 NP 24	4-24 5-1 5-8 5-15 5-22 5-29 6-5 Final Rk 1 2. 3. 4.0
Pre 2-13 2-20 2-27 3-6 3-13 3-20 3-27 4-3 4-10 4-17 4-24 5-1 5-8 5-15 5-22 Final Date Pre 2-13 2-20 2-27	13 14 13 15 13 14 13 14 13 14 13 14 18 12 16 18 18 25 19 14 199 BA 20 20 20 18	15 16 21 19 14 14 11 10 7 9 15 24 16 14 20 18 18 16		Date Pre 2-8 2-222 3-1 3-8 3-15 3-22 4-5 4-12 4-5 4-12 4-26 5-3 5-10 5-24 Final Date 2-21 2-28	199 BA 19 20 22 20 24 24 24 22 22 22 16 17 199 BA 	33 CB 21 21 25 25 22 17 24 CB 25 	20 20 22 18 16 19 22 18 16 17 22 19 15 12 11 16 SW NP NP	Final Date Pre 2-10 2-17 2-24 3-3 3-10 3-17 3-24 3-31 4-7 4-14 4-28 5-5 5-12 5-19 5-266 Final Date	5 199 BA 22 22 19 21 13 11 16 17 	4 77 CB 17 17 17 17 17 10 12 12 10 15 18 25 25 25 25 25 88 CB 16	4 SW 18 NP 13 11 13 12 10 13 15 17 22 23 21 20 22 NP 24 SW 22	4-24 5-1 5-8 5-15 5-22 5-29 6-5 Final Rk 1. 2. 1. 2. 3. 4. (5. 5. 5-22 5-29 6-5 Final
Pre 2-13 2-20 2-27 3-6 3-13 3-20 3-27 4-3 4-10 4-17 4-24 5-1 5-8 5-15 5-22 Final Date Pre 2-13 2-20 2-27 3-6 3-13 3-20 3-27	13 14 13 15 13 14 11 8 12 16 18 18 25 19 14 199 BA 20 20 20 20 20 20 20 18 18 18 18 25 20 20 20 20 20 20 20 20 20 20 20 20 20	15 16 21 19 14 11 10 7 9 15 16 14 20 18 18 16 14 12 19 15 16 14 14 11 10 7 9 15 16 16 14 14 14 11 10 7 9 15 16 16 16 16 16 16 16 16 16 16		Date Pre 2-8 2-22 3-1 3-8 3-15 3-22 3-29 4-5 4-12 4-12 4-12 4-26 5-3 5-10 5-17 5-24 Final Date 2-14 2-21 2-28 3-7 3-14 3-21	199 BA 19 20 22 20 24 24 24 22 22 22 16 17 199 BA 22 22 	23 CB 21 21 25 25 22 17 24 CB 25 17 225 17 225 17 225 17 225 17 25 27 17 25 27 17 25 27 27 27 27 27 27 27 27 27 27	20 20 22 18 16 19 22 18 16 17 22 19 15 12 11 16 SW NP NP NP NP NP	Final Date Pre 2-10 2-17 2-24 3-3 3-10 3-17 3-24 3-31 4-7 4-14 4-21 4-28 5-5 5-12 5-19 5-26 Final Date Pre 2-9 2-16 2-23	5 199 BA 22 22 22 19 21 13 11 16 17 199 BA 23 23 21	4 77 CB 17 17 17 17 10 12 12 10 15 18 25 25 25 25 25 25 17 0 17 17 17 17 17 17 17 17 17 17 17 17 17	4 SW 18 NP 13 11 13 12 10 13 15 17 22 23 21 20 22 NP 24 SW 22 NP 16 13	4-24 5-1 5-8 5-15 5-22 5-29 6-5 Final Rk 1. 2. 3. 4. (0 5. 5. 10
Pre 2-13 2-20 2-27 3-6 3-13 3-20 3-27 4-3 4-10 4-17 4-24 5-1 5-8 5-15 5-22 Final Date Pre 2-13 2-20 2-27 3-6 3-13 3-20 2-27 4-3	13 14 13 15 13 14 13 14 11 8 12 16 18 18 25 19 14 195 BA 20 20 20 18 18 18 18 25 20 20 20 18 18 18 17 25 	15 16 21 19 14 11 10 7 9 15 24 16 14 20 18 16 16 16 14 12 19 16 14 15 24 16 16 19 15 24 16 16 17 24 16 16 16 16 17 19 14 14 11 10 7 9 15 24 16 16 16 16 16 17 16 16 16 16 16 16 16 16 16 16		Date Pre 2-8 2-22 3-1 3-8 3-15 3-22 4-5 4-12 4-19 4-26 5-3 5-10 5-17 5-24 Final Date 2-14 2-21 2-28 2-22 3-7 3-14 3-21 3-28	199 BA 19 20 22 20 24 24 24 22 22 22 16 17 199 BA 15	33 CB 21 25 25 22 17 7 14	20 20 22 18 16 19 22 18 16 17 22 19 15 12 11 16 SW NP NP NP NP NP NP 7	Final Date Pre 2-10 2-17 2-24 3-3 3-10 3-17 3-24 3-31 4-7 4-14 4-21 4-28 5-5 5-12 5-19 5-266 Final Date Pre 2-9 2-16 2-23 3-2	5 199 BA 22 22 19 21 13 11 16 17 199 BA 23 23 21 16	4 77 CB 17 17 17 17 17 10 12 12 12 10 15 18 25 25 25 25 25 8 CB 16 16 16 16 16 16 16 11 17	4 SW 18 NP 13 11 13 12 10 13 15 17 22 23 21 20 22 NP 24 SW 22 NP 16 13 10 13 10 13 15 17 20 22 NP 16 17 10 13 10 13 10 13 15 17 20 20 20 20 20 20 20 20 20 20	4-24 5-1 5-8 5-15 5-22 5-29 6-5 Final Rk 1. 2. 1. 2. 3. 4. (5. 5. 5-22 5-29 6-5 Final
Pre 2-13 2-20 2-27 3-6 3-13 3-20 3-27 4-3 4-10 4-17 4-24 5-1 5-25 Final Date Pre 2-13 2-20 2-27 3-6 3-13 3-20 2-27 3-6 3-13 3-20 2-27 3-6 3-13 4-10	13 14 13 15 13 14 13 14 13 14 13 14 13 14 13 14 18 18 20 20 20 20 18 18 18 18 17 25 	15 16 21 19 14 14 11 10 7 9 15 24 16 14 20 18 18 16 16 14 19 24 16 14 19 15 16 10 10 10 10 10 10 10 10 10 10 10 10		Date Pre 2-8 2-222 3-1 3-8 3-15 3-22 4-15 4-12 4-19 4-26 5-3 5-10 5-24 Final Date 2-14 2-21 2-28 3-7 3-14 2-21 2-28 2-14 2-21 2-28 2-14 2-22 2-28 2-3 2-3 2-3 2-3 2-3 2-3 2-3 2-3 2-3 2-3	199 BA 19 20 22 20 24 24 24 22 22 22 16 17 199 BA 15 13	23 CB 21 21 25 25 22 17 24 CB 25 17 25 17 25 17 25 17 25 17 25 17 14 12 14 14 14 14 14 14 14 14 14 14	20 20 22 18 16 19 22 18 16 17 22 19 15 12 11 16 SW NP NP NP NP NP NP NP NP NP 7 7	Final Date Pre 2-10 2-17 2-24 3-3 3-10 3-17 3-24 3-31 4-7 4-14 4-21 5-5 5-12 5-19 5-26 Final Date Pre 2-9 2-16 2-23 3-2 3-9	5 1995 BA 22 22 19 21 13 11 16 17 1995 BA 23 23 21 16 12	4 77 CB 17 17 17 17 10 12 12 12 10 15 18 25 25 25 25 25 8 CB 16 16 16 16 16 16 16 16 16 16 17 17 17 17 17 17 17 17 17 17 17 17 17	4 SW 18 NP 13 11 13 12 10 13 15 17 22 23 21 20 22 NP 24 SW 22 NP 16 13 10 7 20 22 NP 24 20 22 NP 24 20 22 NP 24 20 22 NP 24 20 22 NP 24 20 22 NP 24 20 22 NP 24 20 22 NP 24 20 22 NP 24 20 22 NP 24 20 22 NP 24 20 22 NP 24 20 22 NP 24 20 22 NP 24 20 22 NP 24 20 22 NP 24 20 22 NP 24 20 22 NP 26 27 20 27 27 20 27 27 27 27 27 27 27 27 27 27	4-24 5-1 5-8 5-15 5-22 5-29 6-5 Final Rk 1. 2. 3. 4. 4. 5. 5. 10. 11. 14.
Pre 2-13 2-20 2-27 3-6 3-13 3-20 3-27 4-3 4-10 4-17 4-24 5-1 5-22 Final Date Pre 2-13 2-20 2-27 3-6 3-13 3-20 3-27 4-3 4-10 4-17	13 14 13 15 13 14 13 14 13 14 13 14 13 14 11 8 25 19 14 199 BA 20 20 20 18 18 18 18 17 25 	15 16 21 19 14 14 11 10 7 9 15 24 16 14 20 18 18 16 14 14 19 24 16 14 16 10 24 16 20 17 14 14 11 10 7 9 15 24 16 20 16 20 17 16 16 20 17 16 16 20 18 20 18 20 18 20 18 20 18 20 18 20 20 20 20 20 20 20 20 20 20		Date Pre 2-8 2-22 3-1 3-8 3-15 3-22 4-15 4-12 4-26 5-3 5-17 5-24 Final Date 2-21 2-28 3-7 3-14 3-21 2-28 3-7 3-14 4-24 2-21 2-28 2-22 2-28 2-22 2-22 2-22 2-22	199 BA 19 20 24 24 24 24 22 22 16 17 199 BA 15 13 8	33 CB 21 21 25 25 22 17 25 25 22 17 7 7 7 7 14 12 7 7 14 12 7 14 12 14 14 14 14 14 14 14 14 14 14	20 20 22 18 16 19 22 18 16 17 22 19 15 12 11 16 SW NP NP NP NP NP NP NP NP 7 5	Final Date Pre 2-10 2-17 2-24 3-3 3-10 3-17 3-24 3-31 4-7 4-14 4-21 4-28 5-5 5-12 5-19 5-26 Final Date Pre 2-9 2-16 2-23 3-2 3-9 3-16	5 1995 BA 22 22 19 21 13 11 16 17 1995 BA 23 23 21 16 12 10	4 77 CB 17 17 17 10 12 12 10 15 18 25 25 25 	4 SW 18 NP 13 11 13 12 10 13 15 17 22 23 21 20 22 NP 24 SW 22 NP 16 13 10 7 6	4-24 5-1 5-8 5-15 5-22 5-29 6-5 Final Rk 1. 2. 3. 4. (0 5. 5. 10
Pre 2-13 2-20 2-27 3-6 3-13 3-20 3-27 4-3 4-10 4-17 4-24 5-1 5-25 Final Date Pre 2-13 2-20 2-27 3-6 3-13 3-20 2-27 3-6 3-13 3-20 2-27 3-6 3-13 4-10	13 14 13 15 13 14 13 14 13 14 13 14 13 14 13 14 18 18 20 20 20 20 18 18 18 18 17 25 	15 16 21 19 14 14 11 10 7 9 15 24 16 14 20 18 18 16 16 14 19 24 16 14 19 15 16 10 10 10 10 10 10 10 10 10 10 10 10		Date Pre 2-8 2-222 3-1 3-8 3-15 3-22 4-15 4-12 4-19 4-26 5-3 5-10 5-24 Final Date 2-14 2-21 2-28 3-7 3-14 2-21 2-28 2-14 2-21 2-28 2-14 2-22 2-28 2-3 2-3 2-3 2-3 2-3 2-3 2-3 2-3 2-3 2-3	199 BA 19 20 22 20 24 24 24 22 22 22 16 17 199 BA 15 13	23 CB 21 21 25 25 22 17 24 CB 25 17 25 17 25 17 25 17 25 17 25 17 14 12 14 14 14 14 14 14 14 14 14 14	20 20 22 18 16 19 22 18 16 17 22 19 15 12 11 16 SW NP NP NP NP NP NP NP NP NP 7 7	Final Date Pre 2-10 2-17 2-24 3-3 3-10 3-17 3-24 3-31 4-7 4-14 4-21 5-5 5-12 5-19 5-26 Final Date Pre 2-9 2-16 2-23 3-2 3-9	5 1995 BA 22 22 19 21 13 11 16 17 1995 BA 23 23 21 16 12	4 77 CB 17 17 17 17 10 12 12 12 10 15 18 25 25 25 25 25 8 CB 16 16 16 16 16 16 16 16 16 16 17 17 17 17 17 17 17 17 17 17 17 17 17	4 SW 18 NP 13 11 13 12 10 13 15 17 22 23 21 20 22 NP 24 SW 22 NP 16 13 10 7 20 22 NP 24 20 22 NP 24 20 22 NP 24 20 22 NP 24 20 22 NP 24 20 22 NP 24 20 22 NP 24 20 22 NP 24 20 22 NP 24 20 22 NP 24 20 22 NP 24 20 22 NP 24 20 22 NP 24 20 22 NP 24 20 22 NP 24 20 22 NP 24 20 22 NP 24 20 22 NP 26 27 20 27 27 20 27 27 27 27 27 27 27 27 27 27	4-24 5-1 5-8 5-15 5-22 5-29 6-5 Final Rk 1. 2. 3. 4. 4. 5. 5. 10. 11. 14.
Pre 2-13 2-20 2-27 3-6 3-13 3-20 3-27 4-3 4-10 4-17 4-24 5-1 5-8 5-15 5-22 Final Date Pre 2-13 2-20 2-27 3-6 3-13 3-20 3-27 4-3 4-10 4-17 4-24 5-1 5-8	13 14 13 15 13 14 16 18 25 19 14 17 16 18 20 20 20 20 20 18 18 18 20 20 20 20 20 20 20 20 20 20 20 20 20	15 16 16 21 19 14 11 10 7 9 15 16 14 16 20 18 16 16 14 19 16 16 21 16 19 16 10 16 10 16 10 16 10 16 10 16 10 16 10 16 16 16 16 16 16 16 16 16 16 16 16 16 16 16 16 16 16 16 16 16 16 16 16 16 16 16		Date Pre 2-8 2-22 3-1 3-8 3-12 3-23 4-5 4-12 4-12 4-12 4-12 4-12 5-3 5-10 5-17 5-24 Final Date 2-14 2-21 2-28 2-3-1 3-21 3-22 3-7 3-24 4-41 2-21 2-3 3-7 3-24 2-3 2-3 5-3 5-17 5-24 Final 2-24 2-22 2-3-1 3-22 2-3-1 2-22 2-3-1 2-22 2-3-1 2-22 2-3-1 2-22 2-3-1 2-22 2-3-1 2-22 2-3-1 2-22 2-3-1 2-22 2-3-1 2-22 2-3-1 2-22 2-3-1 2-22 2-3-1 2-22 2-3-1 2-22 2-3-1 2-24 2-24 2-24 2-24 2-24 2-24 2-24 2-	199 BA 19 20 24 24 24 22 22 16 17 199 BA 15 13 8 8 9 6	33 CB 21 25 255 22 17 24 CB 255 7 7 14 12 7 6 4 1	20 20 22 18 16 19 22 18 16 17 22 19 15 12 11 16 SW NP NP NP NP NP NP NP 7 7 5 4 5 2	Final Date Pre 2-10 2-17 2-24 3-3 3-10 3-17 3-24 3-31 4-7 4-14 4-21 4-28 5-5 5-12 5-19 5-26 Final Date Pre 2-9 2-16 2-23 3-2 3-9 3-16 3-23 3-30 4-6	5 199 BA 22 22 19 21 13 11 16 17 199 BA 23 21 16 12 10 8 7 7	4 77 CB 17 17 17 17 10 12 12 10 15 18 25 25 25 25 25 25 25 25 CB 16 16 15 15 15 15 15 15 15 15 15 15	4 SW 18 NP 13 11 13 12 10 13 15 17 22 23 21 20 22 NP 24 SW 22 NP 16 13 10 7 6 4 3 3 10 7 6 4 3 3 10 7 13 13 15 17 20 21 20 22 12 23 21 20 22 23 21 20 22 23 21 20 22 23 21 20 22 23 21 20 22 23 21 20 22 23 21 20 22 23 21 20 22 23 21 20 22 22 23 21 20 22 22 23 21 20 22 22	4-24 5-1 5-8 5-22 5-29 6-5 Final Rk 1.1 2.1 3.1 4.0 5.1 10 11 14.1 16. 16. 16. 16. 16. 16. 17. 10. 11 10. 10. 10. 10. 10. 1
Pre 2-13 2-20 2-27 3-6 3-13 3-20 3-27 4-3 4-10 4-17 4-24 5-1 5-8 5-15 5-22 Final Date Pre 2-13 2-20 2-27 3-6 3-13 3-20 2-27 3-6 3-13 3-20 2-27 3-6 3-13 3-20 2-27 3-6 3-13 5-15	13 14 13 15 13 14 13 14 13 14 13 14 13 14 13 14 18 12 16 18 18 25 19 14 19 BA 20 20 18 18 18 17 25 22 	15 16 21 19 14 14 11 10 7 9 15 24 16 14 20 18 16 14 12 19 16 14 14 16 14 14 20 15 16 16 21 19 14 14 11 10 7 9 15 24 16 14 20 15 16 14 20 15 16 16 20 16 16 20 17 16 16 20 16 16 20 16 16 20 16 16 20 16 16 20 16 16 20 16 20 16 20 16 20 16 20 16 20 16 20 16 20 16 20 16 20 16 20 16 20 16 20 18 20 18 20 18 20 20 20 20 20 20 20 20 20 20		Date Pre 2-8 2-22 3-1 3-8 3-15 3-22 4-5 4-12 4-19 4-26 5-3 5-10 5-17 5-24 Final Date 2-14 2-21 2-28 2-22 3-7 3-21 3-28 4-4 4-11 2-21 3-22 2-3 3-7 3-24 2-22 2-3 5-10 5-17 5-24 5-3 5-10 5-17 5-24 5-3 5-10 5-17 5-24 5-3 5-10 5-17 5-24 5-3 5-17 5-24 5-3 5-17 5-24 5-3 5-17 5-24 5-3 5-17 5-24 5-3 5-17 5-24 5-3 5-17 5-24 5-3 5-17 5-24 5-3 5-17 5-24 5-3 5-17 5-24 5-3 5-17 5-24 5-3 5-17 5-24 5-3 5-17 5-24 5-3 5-17 5-24 5-3 5-17 5-24 5-3 5-17 5-24 5-3 5-17 5-24 5-3 5-17 5-24 5-3 5-7 5-10 5-17 5-24 5-3 5-7 5-14 5-25 5-10 5-17 5-24 5-10 5-17 5-24 5-10 5-17 5-25 5-10 5-17 5-27 5-27 5-14 2-22 2-22 2-22 2-24 2-22 2-25 5-17 5-25 5-10 5-17 5-25 5-10 5-25 5-10 5-25 5-10 5-25 5-25 5-25 5-10 5-25 5-25 5-25 5-25 5-25 5-25 5-25 5-2	199 BA 19 20 24 24 24 22 22 16 17 199 BA 15 13 8 8 9 6 3	33 CB 21 25 25 22 17 24 CB 25 17 22 15 7 14 12 12 7 6 4 1 1	20 20 22 18 16 19 22 18 16 17 22 18 16 17 22 19 15 12 11 16 SW NP NP NP NP NP NP NP NP NP NP NP 7 7 5 4 5 2 1	Final Date Pre 2-10 2-17 2-24 3-3 3-10 3-17 3-24 3-31 4-7 4-14 4-21 5-5 5-12 5-19 5-26 Final Date Pre 2-9 2-16 2-23 3-2 3-9 3-16 3-32 3-30 4-6 4-13	5 199 BA 22 22 19 21 13 11 16 17 	4 77 CB 17 17 17 17 10 12 12 10 15 18 25 25 25 25 25 25 25 25 25 25 8 CB 17 17 17 15 15 18 25 25 5 8 25 25 5 8 25 	4 SW 18 NP 13 11 13 12 10 13 15 17 22 23 21 20 22 NP 24 SW 22 NP 16 13 10 7 6 4 4 3 7	4-24 5-1 5-8 5-15 5-22 5-29 6-5 Final Rk 1. 2. 3. 4. 4. 5. 5. 10. 11. 14.
Pre 2-13 2-20 2-27 3-6 3-13 3-20 3-27 4-3 4-10 4-17 4-24 5-1 5-22 Final Pre 2-13 2-20 2-27 3-6 3-13 3-20 2-27 3-6 3-13 3-20 2-27 3-6 3-13 2-20 2-27 3-6 3-13 5-15 5-15 5-22	13 14 13 15 13 14 13 14 13 14 13 14 13 14 13 14 18 12 16 18 18 20 20 20 20 18 18 18 17 25 22 22 -	15 16 21 19 14 14 11 10 7 9 15 24 16 14 20 18 18 16 16 14 19 16 14 16 14 16 20 16 20 16 20 16 20 24 16 20 16 20 24 16 20 24 16 20 18 24 16 20 18 24 16 20 18 23 18 23 23 18 23 23 18 23 23 18 23 23 18 23 23 23 23 23 23 23 23 23 23 23 23 23 23 		Date Pre 2-8 2-22 3-1 3-8 3-15 3-22 4-12 4-19 4-26 5-3 5-10 5-24 Final Date 2-14 2-21 2-28 3-7 3-14 2-21 2-28 3-7 3-14 2-21 2-28 2-3 2-3 2-3 2-3 2-3 2-3 2-3 2-3 2-3 2-3	199 BA 19 20 22 20 24 24 24 22 22 22 16 17 199 BA 15 13 8 8 9 6 3 1	33 CB 21 25	20 20 22 18 16 19 22 18 16 17 22 18 16 17 22 19 15 12 11 16 SW NP NP NP NP NP NP NP NP NP NP NP NP NP	Final Date Pre 2-10 2-17 2-24 3-3 3-10 3-17 3-24 3-31 4-7 4-14 4-21 4-28 5-5 5-12 5-19 5-26 Final Date Pre 2-9 2-16 2-23 3-2 3-9 3-16 3-23 3-20 4-6 4-13 4-20	5 1995 BA 22 22 19 21 13 11 16 17 	4 77 CB 17 17 17 10 12 12 10 15 18 25 25 25 	4 SW 18 NP 13 11 13 12 10 13 15 17 22 23 21 20 22 NP 24 SW 22 NP 16 13 10 7 6 4 3 7 4	4-24 5-1 5-8 5-22 5-29 6-5 Final Rk 1.1 2.1 3.1 4.0 5.1 10 11 14.1 16. 16. 16. 16. 16. 16. 17. 10. 11 10. 10. 10. 10. 10. 1
Pre 2-13 2-20 2-27 3-6 3-13 3-20 3-27 4-3 4-10 4-17 4-24 5-1 5-22 Final Date Pre 2-13 2-20 2-27 3-6 3-13 3-20 3-27 4-3 4-10 4-17 4-24 5-1 5-22 5-29	13 14 13 15 13 14 13 14 13 14 13 14 13 14 13 14 18 12 16 18 18 25 19 14 19 BA 20 20 18 18 18 17 25 22 	15 16 21 19 14 14 11 10 7 9 15 24 16 14 20 18 16 14 12 19 16 14 14 16 14 14 20 15 16 16 21 19 14 14 11 10 7 9 15 24 16 14 20 15 16 14 20 15 16 16 20 16 16 20 17 16 16 20 16 16 20 16 16 20 16 16 20 16 16 20 16 16 20 16 20 16 20 16 20 16 20 16 20 16 20 16 20 16 20 16 20 16 20 16 20 16 20 18 20 18 20 18 20 20 20 20 20 20 20 20 20 20		Date Pre 2-8 2-222 3-1 3-8 3-15 3-22 4-15 4-12 4-26 5-3 5-17 5-24 Final Date 2-21 2-28 3-7 3-14 2-21 2-28 3-7 3-14 4-25 5-16 5-25 5-16 5-23	199 BA 19 20 24 24 24 22 22 16 17 199 BA 15 13 8 8 9 6 3 1 1	33 CB 21 25	20 20 22 22 18 16 19 22 18 16 17 22 19 15 12 11 16 SW NP NP NP NP NP NP NP NP NP NP NP NP 7 7 5 4 5 2 1 1 1 1 1 1 1 1 1 2 2 1 1 1 1 1 2 2 1 1 1 1 2 2 1 1 1 1 2 2 1 1 1 1 2 2 1 1 1 1 2 2 1 1 1 1 1 2 2 1 1 1 1 2 2 1 1 1 1 1 2 2 1	Final Date Pre 2-10 2-17 2-24 3-3 3-10 3-17 3-24 3-31 4-7 4-14 4-21 5-5 5-12 5-19 5-26 Final Date Pre 2-9 2-16 3-23 3-30 4-61 4-20 4-21	5 1995 BA 22 22 19 21 13 11 16 17 1995 BA 23 23 21 16 12 10 8 7 9 8 7 9 8 7	4 77 CB 17 17 17 10 12 12 10 15 18 25 25 25 	4 SW 18 NP 13 11 13 12 10 13 15 17 22 23 21 20 22 NP 24 SW 22 NP 16 13 10 7 6 4 3 7 4 3	4-24 5-1 5-8 5-22 5-29 6-5 Final Rk 1.1 2.1 3.1 4.0 5.1 10 11 14.1 16. 16. 16. 16. 16. 16. 17. 10. 11 10. 10. 10. 10. 10. 1
Pre 2-13 2-20 2-27 3-6 3-13 3-20 3-27 4-3 4-10 4-17 4-24 5-1 5-22 Final Pre 2-13 2-20 2-27 3-6 3-13 3-20 2-27 3-6 3-13 3-20 2-27 3-6 3-13 2-20 2-27 3-6 3-13 5-15 5-15 5-22	13 14 13 15 13 14 13 14 13 14 13 14 13 14 13 14 18 12 16 18 18 20 20 20 20 18 18 18 17 25 22 22 -	15 16 21 19 14 14 11 10 7 9 15 24 16 14 20 18 18 16 16 14 19 16 14 16 14 16 20 16 20 16 20 16 20 24 16 20 16 20 24 16 20 24 16 20 18 24 16 20 18 24 16 20 18 23 18 23 23 18 23 23 18 23 23 18 23 23 18 23 23 23 23 23 23 23 23 23 23 23 23 23 23 		Date Pre 2-8 2-22 3-1 3-8 3-15 3-22 4-12 4-19 4-26 5-3 5-10 5-24 Final Date 2-14 2-21 2-28 3-7 3-14 2-21 2-28 3-7 3-14 2-21 2-28 2-3 2-3 2-3 2-3 2-3 2-3 2-3 2-3 2-3 2-3	199 BA 19 20 22 20 24 24 24 22 22 22 16 17 199 BA 15 13 8 8 9 6 3 1	33 CB 21 25	20 20 22 18 16 19 22 18 16 17 22 18 16 17 22 19 15 12 11 16 SW NP NP NP NP NP NP NP NP NP NP NP NP NP	Final Date Pre 2-10 2-17 2-24 3-3 3-10 3-17 3-24 3-31 4-7 4-14 4-21 4-28 5-5 5-12 5-19 5-26 Final Date Pre 2-9 2-16 2-23 3-2 3-9 3-16 3-23 3-20 4-6 4-13 4-20	5 1995 BA 22 22 19 21 13 11 16 17 	4 77 CB 17 17 17 10 12 12 10 15 18 25 25 25 	4 SW 18 NP 13 11 13 12 10 13 15 17 22 23 21 20 22 NP 24 SW 22 NP 16 13 10 7 6 4 3 7 4	4-24 5-1 5-8 5-22 5-29 6-5 Final Rk 1.1 2.1 3.1 4.0 5.1 10 11 14.1 16. 16. 16. 16. 16. 16. 17. 10. 11 10. 10. 10. 10. 10. 1



Under the tutelage of Pitching Coach Kevin O'Sullivan and Head Coach Jack Leggett, Clemson has finished each of the last four years ranked in the top 13 in the nation according to Collegiate Baseball.

25									
19									
19			200	D1		2-25	2	3	3
16		Date	BA	СВ	SW	3-4	2	3	3
12	NP	Pre	10	5	5	3-11	2	2	2
13	NP	2-5	10	5	NP	3-18	2	2	2
13	14	2-12	13	5	8	3-25	2	1	1
		2-19	14	10	10	4-1	1	1	1
0		2-26	14	13	13	4-8	1	1	1
СВ	SW	3-5	14	13	15	4-15	1	1	1
11	15	3-12	14	10	14	4-22	1	1	1
NP	NP	3-19	14	10	11	4-29	1	1	1
11	18	3-26	13	14	12	5-6	1	1	1
9	13	4-2	11	8	12	5-13	1	1	1
8	12	4-9	17	17	18	5-20	6	6	5
8	10	4-16	12	13	18	5-27	5	7	4
4	7	4-23	12	12	15	6-3	5	5	NP
1	5	4-30	17	14	16	6-10	4	4	NP
1	4	5-7	17	13	16	Final	3	3	3
8	7	5-14	15	13	17				
6	6	5-21	19	14	20	BA - Ba	seball A	merica	a; CB
7	6	5-28	17	12	NP	- Colleg	iate Bas	seball;	SW -
7	5	6-4	17	13	NP	Sports V	Veekly;	NP - n	o poll
9	8	Final	17	13	14				
8	6								
6	7		200)2					
8	8	Date	BA	СВ	SW				
5	NP	Pre	2	6	5				
3	NP	2-11	2	4	4				
6	5	2-18	3	4	4				

and the second	a free free	ď	litti	ng	Str	ea	aks	×1		Je portug
Rk	Player	G	Avg	AB	R	н	RBI	Dates	of S	Streak
1.	Rusty Adkins	41	.438	169	49	74	28	4-10-1965	to	5-17-1966
2.	Brian Kowitz	37	.430	142	45	61	43	5-27-1989	to	4-10-1990
3.	Khalil Greene	34	.519	135	48	70	48	4-16-2002	to	6-14-2002
4.	Chuck Baldwin	24	.436	101	31	44	30	4-17-1987	to	5-21-1987
5.	Mike Milchin	22	.371	89	14	33	19	4-17-1988	to	5-26-1988
	Tim Rigsby	22	.380	97	26	37	27	4-11-1990	to	5-19-1990
	Shane Monahan	22	.534	88	35	47	31	5-28-1994	to	3-19-1995
	Jerome Robinson	22	.425	80	17	34	23	3-8-1996	to	4-7-1996
	Matthew LeCroy	22	.420	81	19	34	26	5-25-1996	to	3-8-1997
10.	Jeff Miller	21	.353	85	21	30	19	5-9-1991	to	2-29-1992
11.	Jerry Brooks	20	.341	82	22	28	20	3-24-1988	to	5-19-1988
	Khalil Greene	20	.458	83	20	38	25	4-21-2000	to	5-26-2000
	Michael Johnson	20	.436	78	23	34	34	3-1-2002	to	3-30-2002
14.	Billy McMillon	19	.394	71	18	28	9	3-6-1993	to	4-11-1993
	David Miller	19	.447	76	26	34	23	2-17-1995	to	3-17-1995
16.	Tommy Thompson	18	.397	73	14	29	18	3-12-1985	to	4-2-1985
	Jim Crowley	18	.423	71	24	30	23	4-10-1991	to	5-8-1991
	Kevin Northrup	18	.500	72	21	36	22	4-4-1992	to	5-2-1992
	Gary Burnham	18	.481	77	26	37	28	4-13-1997	to	5-14-1997
20.	Craig White	17	.456	68	21	31	22	3-28-1973	to	4-21-1973
	Joe DeBerry	17	.524	63	20	33	33	3-2-1990	to	3-24-1990
	Kevin Northrup	17	.382	55	15	21	15	3-3-1991	to	3-26-1991
	Shane Monahan	17	.465	73	24	34	14	4-29-1994	to	5-26-1994
	Jason Embler	17	.380	77	26	37	28	4-1-1997	to	4-25-1997

16 Consecutive NCAA Tournament Appearances



Yearly Leaders





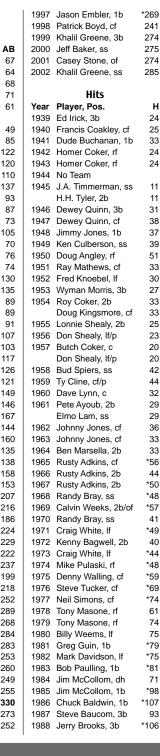
Shane Monahan

Batting

At Bats Year Player, Pos. 1939 Ed Irick, 3b 1940 Francis Coakley, cf 1941 Dude Buchanan, 1b 1942 Herb Jessen, 1b 1943 Frank Gillespie, 1b 1944 No Team 1945 Bull Cagle, If 1946 Dewey Quinn, 3b 1947 Homer Coker, rf 122 1948 Ken Culberson, ss 120 1949 Ken Culberson, ss 110 1950 Ken Culberson, ss 137 1951 Dick Hendley, c 1952 Roy Coker, 2b 1953 Rov Coker, 2b 1954 Roy Coker, 2b 1955 Lonnie Shealy, 2b 1956 Bill Barnett, cf 1957 Butch Coker c 1958 Bud Spiers, ss 130 1959 Ty Cline, cf/p 1960 Ty Cline, cf Dave Lynn, c 1961 Elmo Lam, ss 1962 Elmo Lam, ss 107 1963 Elmo Lam, ss 103 1964 Ben Marsella, 2b 117 1965 Rusty Adkins, cf *126 1966 Rusty Adkins, 2b 121 1967 Rusty Adkins, 2b *149 1968 Randy Bray, ss *146 1969 Randy Bray, ss *167 1970 Randy Bray, ss 144 1971 Calvin Weeks, ss *160 1972 Kenny Bagwell, 2b 135 1973 Richard Haynes, 2b *138 1974 Mike Pulaski, rf *158 1975 Kurt Seibert, ss *153 1976 Robert Bonnette 3b *207 1977 Robert Bonnette, ss *216 1978 Tony Masone, rf 186 1979 Tony Masone, rf *224 1980 Billy Weems, If 229 1981 Mike Mahoney, If *222 1982 Frank Russ, 2b *237 1983 Bob Paulling, 1b 199 1984 Brooks Shumake, of 218 1985 Chuck Baldwin, ss *252 1986 Chuck Baldwin, 1b *289 1987 Steve Baucom, 3b *268 1988 Jerry Brooks, 3b *284 1989 Henry Threadgill, 2b *283 1990 Brian Kowitz, cf 253 1991 Eric Macrina, dh 260 1992 Kevin Northrup, of 249 1993 Keith Williams, of 255 1994 Shane Monahan, of *330 1995 Shane Monahan of *273 1996 Paul Galloway, 3b 252



Ray Mathews





in in announce of

Smiley Sanders

*93

*102

*98

*95

*94

*137

*106

85

104

88

98

98

103

*134

2B

6

4

5

4

4

4

4

3

6

7

7

7

8

9

8

8

9

5

6

5

5

*8

*8

*7

7

6

7

8

7

10

10

12

10

*8

9

9

7

9

*11

*10

11

*11

*16

*14

*14

1989

1989 Henry Threadgill, 2b

Jim Crowley, 2b

1990 Brian Kowitz, cf

1992 Kevin Northrup, of

1993 Shane Monahan, 1b

1994 Shane Monahan, of

1995 Shane Monahan, of

1996 Jason Embler, 1b

1997 Gary Burnham, If

1998 Matt Padgett, rf

1999 Khalil Greene, 3b

2000 Khalil Greene, 3b

2001 Casey Stone, of

2002 Khalil Greene, ss

1940 Francis Coakley, cf

1941 Dude Buchanan, 1b

Homer Coker, rf

Jay Good, 3b

Year Player, Pos.

1939 Ed Irick, 3b

1942 Bob Berry, ss

1944 No Team

1945 Bull Cagle, If

1946 Dewey Quinn, cf

1948 Jimmy Jones, 1b

1950 Doug Angley, rf

1952 Jim Evans, ss

1954 Roy Coker, 2b

1956 Bill Barnett, cf

1957 Don Shealy, lf/p

1958 Larry Bagwell, 3b

Ty Cline, cf/p

1960 Toby Bradshaw, 2b

1962 Gene Harbeson, c

1961 Elmo Lam, ss

1963 Pete Ayoub, 2b

1964 Buddy Nixon, 1b

1965 Rusty Adkins, cf

1966 Jack McCall, ss

1967 Ron Zupa, 1b

1968 Randy Bray, ss

1969 Randy Bray, ss

1970 Calvin Weeks, ss

1972 Kenny Bagwell, 2b

1974 Smiley Sanders, cf

1975 Steve Tucker, cf

1976 Steve Tucker, cf

Bill Foley, c

1977

1971 Craig White, If

1973 Craig White, If

Craig White, If

Tony Jackson, 2b

Fred DeBerry, 1b

1955 Roger Gaines, rf

1953 Wyman Morris, 3b

1951

1959

1949 Luke Deanhardt, 1b

1947 Frank Gillespie, 1b

Dewey Quinn, cf

Gene Aughtry, 2b

1943 Homer Coker rf

Doubles

1991



Khalil Greene

1978 Tony Masone, rf

1980 Tim Teufel 2b

1982 Jimmy Key, p/of

1983 Jim McCollom, c

1985 Jim McCollom, 1b

1986 Chuck Baldwin, 1b

1987 Steve Baucom, 3b

Randy Mazey, cf

Mike Milchin, 1b

1988 Jerry Brooks, 3b

1990 Brian Kowitz, cf

1991 Billy McMillon, If

1992 Kevin Northrup, of

1994 Shane Monahan, of

1993 Billy McMillon, of

1995 Gary Burnham, If

1996 Gary Burnham, If

1997 Kurt Bultmann, ss

1998 Jason Harris 1b

1999 Kurt Bultmann, 2b

2000 Khalil Greene, 3b

2001 Khalil Greene, ss

2002 Khalil Greene, ss

Year Player, Pos.

1940 Joe Blalock, If

1942 Don Belk, cf

1944 No Team

1945 Bull Cagle, If

1943 Leo Fisher. 2b

1939 Frank Horton, 2b

1941 Dude Buchanan, 1b

J.C. Herring, cf

H.N. Lindsay, c/rf

Frank Gillespie, 1b

Dewey Quinn, cf

1948 Luke Deanhardt, 1b

1949 Gene Aughtry, 2b

1950 Doug Angley, rf

1951 Dick Hendley, c

1952 Rov Coker, 2b

1953 Roy Coker, 2b

1954 Roy Coker, 2b

1955 Bill Barnett, cf

Gene Moore, c

Tom Castles, If

Gene Moore, c

Fred Knoebel, If

Roger Gaines, rf

Fred Knoebel, If

Wyman Morris, 3b

Joe Murray, 1b

Billy O'Dell, p

H.S. Jovce, p

H.H. Tyler, 2b

1946 Dewey Quinn, 3b

1947 Homer Coker, rf

Triples

Dude Buchanan, 1b

1979 Robert Bonnette, 3b

Tim Teufel, 2b

1981 Craig Roberson, 3b

1984 Brooks Shumake, of

David Miller

*18	1956	Bill Barnett, cf	3
14	1957	Carol Brown, rf	1
14		Butch Coker, c	1
16		Doug Hoffman, cf	1
*20		Don Shealy, If/p	1
*21		Larry Wilson, 1b	1
15	1958	Bud Spiers, ss	3
14			*5
	1959	Doug Hoffman, cf	
*19	1960	Ty Cline, cf	*5
*23	1961	Elmo Lam, ss	3
21	1962	Johnny Jones, cf	2
21		Buddy Nixon, 1b	2
21	1963	Dave Ellisor, 3b	*4
19	1964	Buddy Nixon, 1b	*4
*22	1965	Rusty Adkins, cf	4
26		George Sutton, If	4
23	1966	Rusty Adkins, 2b	*6
*21	1967	Rusty Adkins, 2b	*7
23	1968	Don Russell, 3b	*5
*27		Keith Waters, cf	*5
24	1969	Don Russell, 3b	*8
*31	1970	Eddie Dixon, 1b	*5
20		Don Russell, 3b	*5
23		Johnny Severs, cf	*5
23		Craig White, If	*5
24 18	1971	Johnny Severs, cf	*6
	1971		
*33	1070	Dave Van Volkenburg, 1b/p	
	1972	Dave Van Volkenburg, 1b/	
	1973	Craig White, If	*3
3B	1974	Lin Hamilton, c	*4
3	1975	Dave Caldwell, rf	*4
3	1976	Dave Caldwell, If	*8
3	1977	Neil Simons, cf	*6
4	1978	Tony Masone, rf	4
3		Billy Weems, If	4
2	1979	Dave Buffamoyer, c	4
2	1980	Neil Simons, cf	4
		Billy Weems, If	4
1	1981	Scott Powers, ss	4
1	1982	Ricky Hester, cf	*5
1	1983	Dave Lemaster, cf	4
5		Jim McCollom, c	4
2	1984	Scott Powers, ss	4
2	1985	Jim McCollom, 1b	4
2	1905	Steve Williams, c	4
3	1986	Steve Baucom, 3b	6
3	1980	Bill Spiers, ss	*11
2	1988	Bert Heffernan, c	6
2	1989	Henry Threadgill, 2b	*6
2	1990	Brian Kowitz, cf	*6
2		Jeff Miller, inf	*6
4	1991	Kevin Northrup, of	*9
3	1992	Shawn Satterfield, of	*8
3	1993	Shane Monahan, 1b	7
1	1994	Shane Monahan, of	9
1	1995	David Miller, 1b	*10
1	1996	Jerome Robinson, of	6
1	1997	Nathan Broome, cf	2
1		Gary Burnham, If	2
2		Brian Holstad, 2b	2
2		Henrí Stanley, of	2
4	1998	Jason Harris, 1b	2
3		Peter Nystrom, If	2
-	l		
_			_

Robert Bonnette, ss



Yearly Leaders



Doug Kingsmore

1999 2000 2001 2002	Doug Roper, ss Justin Singleton, 3b Kurt Bultmann, 2b Henrí Stanley, of Ryan Riley, 2b Jeff Baker Chad Coder Casey Stone L.J. DeMaino	2 2 2 *7 2 2 2 5
	Home Runs	
Year	Player, Pos.	HR
1939	George Brodie, If	4
1940	Dude Buchanan, 1b	3
1941	Joe Blalock, If	3
	Dude Buchanan, 1b	3
	Pop Locklair, cf	3
	Ace Parker, c	3
1942	Don Belk, cf	3
1943	Hank Sullivan, c	4
1944	No Team	
1945	Bull Cagle, If	2
1946	Charlie Mimms, 3b/of	2
1947	Lynwood McMakin, 2b	3
	Dewey Quinn, cf	3
	Hale Sherard, 3b	3
1948	Frank Gillespie, 3b	5
1949	Frank Gillespie, 3b	9
1950	Ken Culberson, ss	6
	Fred Knoebel, If	6
	Ray Mathews, cf	6
1951	Ray Mathews, cf	5
1952	Fred Knoebel, cf	7
1953	Bill Barnett, cf	4
1954	Doug Kingsmore, cf	*10
1955	Bill Barnett, cf	2
	Charlie Blackston, ss	2
	Jim O'Quinn, of	2
	Dick Swetenburg, 1b	2
1956	Bill Barnett, cf	4
1957	Bud Spiers, ss	3
1958	Bud Spiers, ss	4
1959	Doug Hoffman, cf	*4
1960	Dave Lynn, c	*8
1961	Dave Lynn, c	*6
1962	Nicky Lomax, If	6
	Buddy Nixon, 1b	6
1963	Johnny Jones, cf	6
1964	Ben Marsella, 2b	6
	George Sutton, cf	6
1965	Jack McCall, ss	.8
1966	George Sutton, cf	*11
1967	Rusty Adkins, 2b	*6
1968	Randy Bray, ss	4
	Don Russell, 3b	4
	Ron Zupa, 1b	4
1969	Craig White, If	*8
1970	Craig White, If	7
1971	Craig White, If	4
1972	Smiley Sanders, cf	6
1973	Craig White, If	*8
1974	Smiley Sanders, cf	*8
1975	Denny Walling, cf	*13



Dave Lynn





Tim Teufel

1962 Buddy Nixon, 1b

1963 Johnny Jones, cf

1964 Ben Marsella, 2b

1965 Rusty Adkins, cf

1966 George Sutton, cf

1967 Rusty Adkins, 2b

1968 Randy Bray, ss

1969 Craig White, If

1970 Craig White, If

1971 Craig White, If

1973 Craig White, If

1972 Smiley Sanders, cf

1974 Smiley Sanders, cf

1975 Denny Walling, cf

1976 Dave Caldwell, If

1977 Robert Bonnette, ss

Bill Foley, c

1978 Tony Masone, rf

1979 Tony Masone, rf

1981 Craig Roberson, 3b

1982 Mark Davidson, If

1983 Bob Paulling, 1b

1984 Jim McCollom, dh

1985 Jim McCollom, 1b

1986 Chuck Baldwin, 1b

1987 Steve Baucom, 3b

1988 Jerry Brooks, 3b

1989 Jim Crowley, 3b

1990 Joe DeBerry, 1b

1991 Eric Macrina, dh

1992 Keith Williams, of

1993 Keith Williams, of

1994 Mike Hampton, 3b

1995 David Miller, 1b

1996 Jason Embler, 1b

1997 Gary Burnham, If

1999 Kurt Bultmann, 2b

2002 Khalil Greene, ss

1940 Francis Coakley, cf

1941 Dude Buchanan, 1b

1942 Homer Coker, rf

1943 Homer Coker, rf

1945 H.H. Tyler, 2b

1946 Dewey Quinn, 3b

1947 Lynwood McMakin, 2b

1948 Frank Gillespie, 3b

1949 Ken Culberson, ss

1950 Doug Angley, rf

1951 Ray Mathews, cf

1952 Fred Knoebel If

1953 Wyman Morris, 3b

1944 No Team

2000 Jeff Baker, ss

2001 Jeff Baker, 3b

Year Player, Pos.

1939 Ed Irick, 3b

1998 Patrick Boyd, cf

Matthew LeCroy, c

Jason Harris, 1b


Khalil Greene 3h

Batting Average

1980 Tim Teufel, 2b



Billy McMillon



Joey Taylor

.597

.591

.720

703

.742

.581

.579

.422

.500

.552

.708

.639

.766

.570

.576

.670

.632

.597

.466

.571

.538

.574

505

.641

.541

.807

.607

.611

.597

.650

.690

.581

.582

.611

.596

.749

.623

.565

.647

.500

.693

.708

602

.690

.639

.637

563

.722

.624

.695

.532

.738

*.877

ΤВ

37

38

55

38

39

39

30	1954	Doug Kingsmore, cf
	1955	Lonnie Shealy, 2b
22		
29	1956	Don Shealy, lf/p
25	1957	Don Shealy, lf/p
*39	1958	Bailey Hendley, rf/p
*24	1959	Ty Cline, cf/p
23	1960	Bailey Hendley, rf/p
*40	1961	Pete Ayoub, 2b
28	1962	Johnny Jones, cf
28	1963	Mike Bohonak, rf
21	1964	Stan Ayers, c
*31	1965	
		Rusty Adkins, cf
*30	1966	Ellis Dantzler, 1b
*60	1967	Garry Helms, ss
*49	1968	Randy Bray, ss
*51	1969	Calvin Weeks, 2b/of
*51	1970	Randy Bray, ss
*49	1971	Craig White, If
*61	1972	Lin Hamilton, c
*66	1973	Craig White, If
57	1974	Lin Hamilton, c
50	1975	Denny Walling, cf
55	1976	Steve Tucker, cf
54	1977	Neil Simons, cf
76	1978	Billy Weems, If
73	1979	Neil Simons, cf
69	1980	Tim Teufel, 2b
80	1981	Greg Guin, 1b
60	1982	Jimmy Key, p/of
70	1983	Bob Paulling, 1b
84	1984	Chuck Baldwin, 2b
68	1985	Jim McCollom, 1b
79	1986	Chuck Baldwin, 1b
70	1987	Mark Biegert, of
78	1988	Jerry Brooks, 3b
57	1989	Henry Threadgill, 2b
57	1990	Brian Kowitz, cf
82	1991	Billy McMillon, If
59	1992	Kevin Northrup, of
59	1993	Billy McMillon, of
72	1994	Shane Monahan, of
64	1995	Shane Monahan, of
64	1996	Jason Embler, 1b
75	1997	Gary Burnham, If
91	1998	Matt Padgett, rf
	1999	Patrick Boyd, cf
	2000	Khalil Greene, 3b
BA	2001	Casey Stone, of
.358	2002	Khalil Greene, ss
.391	2002	
.485	SI	ugging Percentag
.462		
		Player, Pos. S
.462	1939	George Brodie, If
	1940	Dude Buchanan, 1b
.282	1941	Dude Buchanan, Ib
.365	1942	Don Belk, cf
.348	1943	Homer Coker, rf
.338	1944	No Team
.355	1945	Bull Cagle, If
.381	1946	Dewey Quinn, 3b
.375	1947	Dewey Quinn, cf
.366	1948	Frank Gillespie, 3b
.422	1949	Frank Gillespie, 3b

.371	1950	Doug Angley, rf
.357	1951	Ray Mathews, cf
.333	1952	Fred Knoebel, If
.313	1953	Wyman Morris, 3b
.333 .326	1954 1955	Doug Kingsmore, cf Bill Barnett, cf
.364	1955	Bill Barnett, cf
.349	1957	Don Shealy, If/p
.439	1958	Bud Spiers, ss
.349	1959	Doug Hoffman, cf
.316	1960	Dave Lynn, c
*.444	1961	Dave Lynn, c
.380	1962	Joey Taylor, rf
.372	1963 1964	Johnny Jones, cf
.329 .354	1964	George Sutton, cf Jack McCall, ss
.285	1966	George Sutton, cf
.380	1967	Rusty Adkins, 2b
.318	1968	Randy Bray, ss
.336	1969	Craig White, If
.346	1970	Craig White, If
*.421	1971	Craig White, If
.350	1972	Richard Haynes, 2b
.376	1973	Craig White, If
.333 .355	1974 1975	Steve Tucker, cf Denny Walling, cf
.387	1976	Dave Caldwell, If
.387	1977	Bill Foley, c
.359	1978	Tony Masone, rf
.407	1979	Tim Teufel, 2b
.356	1980	Tim Teufel, 2b
.390	1981	Craig Roberson, 3b
.370	1982	Dave Lemaster, c/of
.356	1983	Jim McCollom, c
.373 .329	1984 1985	Jim McCollom, dh Jim McCollom, 1b
.403	1986	Chuck Baldwin, 1b
*.391	1987	Chuck Baldwin, 1b
.382	1988	Mike Couture, rf
.377	1989	Jim Crowley, 3b
.415	1990	Eric Macrina, dh
.388	1991	Billy McMillon, of
.357	1992	Billy McMillon, 1b
.391 .376	1993	Keith Williams, of Shane Monahan, of
.390	1994 1995	Shane Monahan, of
.364	1996	Jason Embler, 1b
.376	1997	Matthew LeCroy, c
*.470	1998	Matt Padgett, rf
	1999	Patrick Boyd, cf
ge	2000	Khalil Greene, 3b
SIg. %	2001	Jeff Baker, 3b
.615	2002	Khalil Greene, ss
.691 .809		Total Bases
.594	Year	Player, Pos.
.750	1939	Ed Irick, 3b
	1940	Dude Buchanan, 1b
.429	1941	Dude Buchanan, 1b
.588	1942	Don Belk, cf
.512	1943	Homer Coker, rf
.648		Hank Sullivan, c

www.clemsontigers.com

1944 No Team

.641

Yearly Leaders



23

32



Matthew LeCroy

1945 Bull Cagle, If 1946 Dewey Quinn, 3b 1947 Dewey Quinn, cf 1948 Gene Moore, c 1949 Frank Gillespie, 3b 1950 Doug Angley, rf 1951 Ray Mathews, cf 1952 Fred Knoebel, If 59 1953 Wyman Morris, 3b 1954 Doug Kingsmore, cf 66 1955 Bill Barnett, cf 1956 Bill Barnett, cf 1957 Don Shealy, If/p Bud Spiers, ss 1958 Bud Spiers, ss 65 1959 Ty Cline, cf/p 60 1960 Dave Lynn, c 63 1961 Dave Lynn, c 1962 Johnny Jones, cf 60 1963 Johnny Jones, cf 57 1964 Ben Marsella, 2b 1965 Rusty Adkins, cf 83 1966 Rusty Adkins, 2b 67 George Sutton, cf 1967 Rusty Adkins, 2b 1968 Randy Bray, ss 68 1969 Don Russell, 3b Craig White, If 90 1970 Craig White, If 1971 Craig White, If 1972 Richard Haynes, 2b 55 1973 Craig White, If 1974 Smiley Sanders, cf 78 1975 Denny Walling, cf 113 1976 Dave Caldwell, If 119 1977 Bill Foley, c 124 1978 Tony Masone, rf 111 1979 Tony Masone, rf 129 1980 Billy Weems, If 117 1981 Craig Roberson, 3b 126 1982 Mark Davidson, If 119 1983 Bob Paulling, 1b 121 1984 Jim McCollom. dh 121 1985 Jim McCollom, 1b *188 1986 Chuck Baldwin, 1b 180 1987 Steve Baucom, 3b 142 1988 Jerry Brooks, 3b 179 1989 Henry Threadgill, 2b 135 1990 Brian Kowitz, cf 145 1991 Eric Macrina, dh *179 1992 Kevin Northrup, of 149 1993 Keith Williams, of 176 1994 Shane Monahan, of 211 1995 Shane Monahan, of *174 1996 Matthew LeCroy, c 137 1997 Gary Burnham, If 176 1998 Matt Padgett, rf 146 1999 Patrick Boyd, cf 171 2000 Khalil Greene, 3b 143 2001 Jeff Baker, 3b 172 *250 2002 Khalil Greene, ss



Don Russell

21	1	Runs Scored	
50	Year	Player, Pos.	R
58	1939	Teddy Boselli, ss	15
48	1940	Dude Buchanan, 1b	21
66	1941	Dude Buchanan, 1b	27
77	1942	Don Belk, cf	16
52		Bob Berry, ss	16
59	1943	Homer Coker, rf	25
46	1944	No Team	
66	1945	H.H. Tyler, 2b	16
36	1946	June Pruitt, 1b	20
44	1947	Lynwood McMakin, 2b	39
27 27	1948 1949	Ray Mathews, cf Ken Culberson, ss	23 33
65	1949	Fred Knoebel, If	33 45
60	1951	Roby Crouch, 1b	29
63	1952	Roy Coker, 2b	26
46	1953	Roy Coker, 2b	17
60	1954	Doug Kingsmore, cf	*25
57	1955	Lonnie Shealy, 2b	13
62	1956	Bill Barnett, cf	16
83		Don Shealy, If/p	16
67	1957	Doug Hoffman, cf	11
67	1958	Larry Bagwell, 3b	*34
89	1959	Ty Cline, cf/p	*34
68	1960	Ty Cline, cf	26
90	1961	Elmo Lam, ss	27
90	1962	Johnny Jones, cf	28
77	1963	Johnny Jones, cf	22
74		Nicky Lomax, If	22
55	1964	Buddy Nixon, 1b	23
84	1965	Rusty Adkins, cf	*30
78		Jack McCall, ss	*30
113	1966	Rusty Adkins, 2b	*39
119	1967	Rusty Adkins, 2b	*40
124 111	1968 1969	Don Russell, 3b Don Russell, 3b	26 *43
129	1909	Don Russell, 3b	43 33
117	1971	Johnny Severs, cf	*37
126	1972	Kenny Bagwell, 2b	24
119	1973	Richard Haynes, 2b	*29
121		Craig White, If	*29
121	1974	Smiley Sanders, cf	*41
188	1975	Kurt Seibert, ss	*48
180	1976	Kurt Seibert, ss	*43
142	1977	Neil Simons, cf	50
179	1978	Steve Nilsson, 1b	*49
135	1979	Dave Buffamoyer, c	*66
145	1980	Billy Weems, If	58
179	1981	Mike Mahoney, If	54
149	1982	Mark Davidson, If	*58
176	1983	Jim McCollom, c	50
211	1984	Brooks Shumake, of	60
174	1985	Bert Heffernan, c	60
137	1986	Bill Spiers, ss	*73
176	1987	Bert Heffernan, c	68 *02
146	1988	Bert Heffernan, c	*93
171	1989	Brian Kowitz, cf	61 *07
143 172	1990	Brian Kowitz, cf	*87
250	1991 1992	Jim Crowley, 2b Kevin Northrup, of	79 67
	1992	Billy McMillon, of	64
	1994	Shane Monahan, of	*97
			5.



Johnny Severs

Doug Livingston, 2b

Stolen Bases

*82

62

62

83

66

85

65

66

93

SB

4

4

7

10

8

8

6

4

4

6

6

10

10

5

26

14

3

6

10

2

2

2

4

2

2

4

4

11

12

3

9

9

3

12

9

*17

12

10

9

9

17

7

3

3

3

4

4

4

4

*22

1995 Shane Monahan, of

1996 Gary Burnham, If

1997 Garv Burnham, If

1998 Patrick Boyd, cf

1999 Henrí Stanley, of

2000 Casey Stone, of

2002 Khalil Greene, ss

1939 Teddy Boselli, ss

2001 Jeff Baker. 3b

Year Player, Pos.

1940 Ace Parker, c

1941 Joe Blalock, If

1942 Joe Blalock, If

1944 No Team

1948

1959

1945 H.H.Tyler, 2b

1946 J.M. Looper, cf

1943 Homer Coker, c

Hank Sullivan, c

Sanford Quinn, If

1947 Lynwood McMakin 2b

Dan Stroud, cf

Ray Mathews, cf

J.R. Brown, rf

1949 Frank Gillespie, 3b

1950 Fred Knoebel, If

1951 Roby Crouch, 1b

1954 Wyman Morris, 3b

Charlie Blackston, ss

Jim Coleman, If

Don Shealy, If/p

Doug Hoffman, cf

Doug Hoffman, cf

1952 Billy O'Dell, p

1953 Bill Barnett, cf

1955 Bill Barnett, cf

1956 Bill Barnett, cf

1957 Doug Hoffman, cf

1958 Larry Bagwell, 3b

1961 Harry Pavilack, 3b

1962 Dave Ellisor, 3b

1963 Dave Ellisor, 3b

1964 Jack McCall, ss

1965 Rusty Adkins, cf

1966 Rusty Adkins, 2b

1967 Rusty Adkins, 2b

1969 Johnny Severs, cf

1971 Johnny Severs, cf

1972 Charlie Ing, cf

1973 John Adeimy, ss

1974 Lin Hamilton, c

1975 Billy Wingo, 2b

Johnny Severs, cf

Richard Haynes, 2b

Craig White, If

Charlie Ing, cf

Mike Mahoney, rf

Kurt Seibert, ss

1970 Don Russell, 3b

1968 Keith Waters, cf

1960 Ty Cline, cf



Henry Threadgill



Bert Heffernan

1985 Ray Williams, of 16 1982 Craig Roberson, 3b 1986 Bill Spiers, ss 35 1983 Frank Russ, 2b 1987 Ray Williams, of 24 1984 Brooks Shumake, of 1988 Randy Mazey, of 34 1985 Bert Heffernan, c 1989 Henry Threadgill, 2b *47 1986 Bert Heffernan, c 1990 Brian Kowitz, of *34 1987 Bert Heffernan, c 1991 Kevin Northrup, of *47 1988 Bert Heffernan, c 1992 Kevin Northrup, of *47 1988 Bert Heffernan, c 1993 Shane Monahan, 1b 17 1990 Brian Kowitz, of 1994 Mike Hampton, 3b 1991 Todd Stefan, ss 1995 David Miller, 1b 27 1993 Billy McMillon, of 1997 Brian Holstad, 2b 11 1994 Mike Hampton, 3b 1998 Brian Holstad, 3b 15 1995 Gary Burnham, If 1999 Henri Stanley, of 27 1997 Matthew LeCroy, c 2000 Casey Stone, of<					
1978 Billy Weems, If *26 1975 Kurt Seibert, ss 1980 Billy Weems, If *30 1977 Steve Nilsson, 1b 1981 Mike Mahoney, If 12 1978 Steve Nilsson, 1b 1982 Brooks Shumake, of/3b 1 1979 Neil Simons, cf 1983 Brooks Shumake, of/3b 1 1978 Steve Nilsson, 1b 1984 Brooks Shumake, of/3b 1881 Glenn Gallagher, cf 1985 Ray Williams, of 16 1982 Craig Roberson, 3b 1986 Randy Mazey, of 34 1985 Bert Heffernan, c 1989 Henry Threadgill, 2b 47 1986 Bert Heffernan, c 1990 Brian Kowitz, of *34 1987 Bert Heffernan, c 1991 Kevin Northrup, of 47 1980 Billy McMillon, of 1992 Kevin Northrup, of 1991 1992 Kevin Northrup, of 1993 Billy McMillon, of 1993 Billy McMillon, of 1993 Billy McMillon, of 1995 David Miller, 1b 27 1993 Bailly McMillon, of <t< td=""><td>1976</td><td>Kurt Seibert, ss</td><td>*13</td><td>1973</td><td>Smiley Sanders, cf</td></t<>	1976	Kurt Seibert, ss	*13	1973	Smiley Sanders, cf
1979 Dave Bulfamoyer, c 21 1980 Billy Weerns, If 30 1981 Mike Mahoney, If 12 1982 Brooks Shumake, of/30 21 1983 Brooks Shumake, of/30 11 1984 Brooks Shumake, of/30 11980 Neil Simons, of 1985 Ray Williams, of 14 1980 Neil Simons, of 1986 Bill Spiers, ss 35 1983 Frank Russ, 2b 1988 Randy Mazey, of 34 1985 Bert Heffernan, c 1989 Henry Threadgill, 2b *47 1986 Bill Spiers, ss 1990 Brian Kowitz, of *34 1987 Bert Heffernan, c 1991 Kevin Northrup, of *47 1989 Mike Couture, c 1993 Shane Monahan, 1b 17 1994 Mike Hampton, 3b 1991 10dd Stefan, ss 1995 David Miller, 1b 27 1997 Mathew LeCory, c 1998 1994 Mike Hampton, 3b 1995 Gary Burnham, If 1996 Gary Burnham, If 1997 Brian Holstad, 3b <t< td=""><td>1977</td><td>Steve Nilsson, 1b</td><td>*15</td><td>1974</td><td>Lin Hamilton, c</td></t<>	1977	Steve Nilsson, 1b	*15	1974	Lin Hamilton, c
1980 Billy Weems, If *30 1977 Steve Nilsson, 1b 1981 Mike Mahoney, If 12 1978 Steve Nilsson, 1b 1982 Brooks Shumake, of/3b 21 1979 Neil Simons, cf 1984 Brooks Shumake, of 30 1981 Glenn Gallagher, cf 1985 Ray Williams, of 16 1982 Craig Roberson, 3b 1986 Bill Spiers, ss 35 1983 Frank Russ, 2b 1988 Randy Mazey, of 34 1985 Bert Hefferman, c 1989 Brian Kowitz, of *34 1987 Bert Hefferman, c 1990 Brian Kowitz, of *34 1987 Bert Hefferman, c 1993 Shane Monahan, 1b 17 1990 Brian Kowitz, of 1992 Kevin Northrup, of 1994 Mike Hampton, 3b 59 1992 Kevin Northrup, of 1993 1994 Mike Hampton, 3b 1995 1994 Mike Hampton, 3b 1995 Sara Burb Hefferman, c 1998 Brian Hoistad, 2b 11 1994 Mike Hampton, 3b 1992 Kevin Northrup, of 1994	1978	Billy Weems, If	*26	1975	Kurt Seibert, ss
1981 Mike Mahoney, If 12 1978 Steve Nilsson, 1b 1982 Brooks Shumake, of/3b 1979 Neil Simons, cf 1984 Brooks Shumake, of 1981 Glenn Gallagher, cf 1985 Ray Williams, of 16 1982 Craig Roberson, 3b 1986 Broks Shumake, of 34 1984 Brooks Shumake, of 1986 Randy Mazey, of 34 1985 Bert Heffernan, c 1989 Henry Threadgill, 2b *47 1986 Bert Heffernan, c 1990 Brian Kowitz, of *34 1987 Bert Heffernan, c 1991 Kevin Northrup, of *47 1980 Bike Couture, c 1993 Shane Monahan, 1b 17 1990 Brian Kowitz, of 1991 Todd Stefan, ss 1995 David Miller, 1b 27 1993 Billy McMillon, of 1995 Gary Burnham, If 1996 Doug Livingston, 2b 24 1995 Gary Burnham, If 1996 1999 Henri Stanley, of 277 1997 Mathew LeCroy, c 1999 2000 Casey Stone, of	1979	Dave Buffamoyer, c	21	1976	Kurt Seibert, ss
1982 Brooks Shumake, of 30 1979 Neil Simons, cf 1984 Brooks Shumake, of 30 1980 Neil Simons, cf 1985 Ray Williams, of 24 1981 Glenn Gallagher, cf 1986 Bill Spiers, ss 35 1983 Frank Russ, 2b 1988 Rany Williams, of 24 1985 Bert Heffernan, c 1989 Henry Threadgill, 2b *47 1986 Bert Heffernan, c 1990 Brian Kowitz, of *47 1988 Bert Heffernan, c 1991 Kevin Northrup, of *47 1989 Bilke Couture, c 1 1992 Kevin Northrup, of *47 1989 Bilke Couture, c 1 1993 Shane Monahan, 1b 17 1990 Brian Kowitz, of 1993 1991 Todd Stefan, ss 1994 Mike Hampton, 3b 1993 Billy McMillon, of 1 1994 Mike Hampton, 3b 1999 Henri Stanley, of 27 1993 Billy McMillon, of 1 1999 Henri Stanley, of 27 1997 Matthew LeCroy, c 2001 Michael Johnson, 1	1980	Billy Weems, If	*30	1977	Steve Nilsson, 1b
1983 Brooks Shumake, ss 20 1980 Neil Simons, cf 1984 Brooks Shumake, of 30 1981 Glenn Gallagher, cf 1986 Bill Spiers, ss 35 1983 Frank Russ, 2b 1988 Randy Mazey, of 34 1985 Bert Heffernan, c 1989 Henry Threadgill, 2b *47 1986 Bert Heffernan, c 1990 Brian Kowitz, of *34 1987 Bert Heffernan, c 1993 Shane Monahan, 1b 17 1990 Brian Kowitz, of 1991 Fodd Stefan, ss 1994 Mike Hampton, 3b 39 1991 Todd Stefan, ss 1992 1995 David Miller, 1b 27 1992 Kevin Northrup, of 1993 1995 David Miller, 1b 27 1993 Billy McMillon, of 1997 Brian Holstad, 2b 11 1994 Mike Hampton, 3b 1999 Henri Stanley, of 27 1992 Jason Harris, 1b 1999 Henri Stanley, of 200 Patrick Boyd, of 2001 2001 Casey Stone, of 25 199	1981	Mike Mahoney, If	12	1978	Steve Nilsson, 1b
1984 Brooks Shumake, of 30 1981 Glenn Gallagher, of 1985 Ray Williams, of 16 1982 Craig Roberson, 35 1988 Ray Williams, of 24 1983 Frank Russ, 2b 1988 Ray Williams, of 24 1984 Brooks Shumake, of 1988 Randy Mazey, of 34 1985 Bert Heffernan, c 1990 Brian Kowitz, of 34 1988 Bert Heffernan, c 1991 Fooks Shumake, of 30 1988 Bert Heffernan, c 1992 Kevin Northrup, of 247 1988 Bert Heffernan, c 1993 Shane Monahan, 1b 17 1990 Brian Kowitz, of 1991 Todd Stefan, ss 1995 David Miller, 1b 27 1992 Kevin Northrup, of 1993 Billy McMillon, of 1997 Brian Holstad, 2b 11 1994 Mike Hampton, 3b 1999 Jace Nos. 1998 Brian Holstad, 2b 17 1997 Matthew LeCroy, c 2000 2001 Casey Stone, of 25 1999 Jasen Harits, 1b 2000 Ratrick Boy	1982	Brooks Shumake, of/3b	21	1979	Neil Simons, cf
1985 Ray Williams, of 16 1982 Craig Roberson, 3b 1986 Bill Spiers, ss 35 1983 Frank Russ, 2b 1987 Ray Williams, of 24 1984 Brooks Shumake, of 1988 Randy Mazey, of 34 1985 Bert Heffernan, c 1990 Brian Kowitz, of *34 1985 Bert Heffernan, c 1991 Kevin Northrup, of *47 1986 Bert Heffernan, c 1992 Kevin Northrup, of *47 1989 Bill Spiers, s 1993 Shane Monahan, 1b 17 1990 Brian Kowitz, of 1991 Todd Stefan, ss 1995 David Miller, 1b 27 1993 Billy McMillon, of 1994 1998 Brian Holstad, 2b 11 1994 Mike Hampton, 3b 1995 Gary Burnham, If 1999 Henri Stanley, of 27 1997 Matthew LeCroy, c 1998 Patrick Boyd, of 2000 Casey Stone, of 25 1998 Patrick Boyd, of 2001 Michael Johnson, 1 2021 Laser, 2b 14 1995 <t< td=""><td>1983</td><td>Brooks Shumake, ss</td><td>20</td><td>1980</td><td>Neil Simons, cf</td></t<>	1983	Brooks Shumake, ss	20	1980	Neil Simons, cf
1986 Bill Spiers, ss 35 1983 Frank Russ, 2b 1987 Ray Williams, of 24 1984 Brooks Shumake, of 1988 Randy Mazey, of 34 1985 Bert Heffernan, c 1998 Henry Threadgill, 2b 47 1986 Bert Heffernan, c 1991 Kevin Northrup, of 21 1988 Bert Heffernan, c 1992 Kevin Northrup, of 21 1988 Bert Heffernan, c 1993 Shane Monahan, 1b 17 1990 Brian Kowitz, of 1994 Mike Hampton, 3b 39 1991 Todd Stefan, ss 1995 David Miller, 1b 27 1992 Kevin Northrup, of 1998 Brian Holstad, 2b 11 1994 Mike Hampton, 3b 1995 1999 Henri Stanley, of 27 1997 Matthew LeCroy, c 2000 2001 Casey Stone, of 25 1998 Patrick Boyd, of 200 1942 Winston Holliday, p 12 1943 1043 1043 1045 1944 No Team 1945 Junavailable <td>1984</td> <td>Brooks Shumake, of</td> <td>30</td> <td>1981</td> <td>Glenn Gallagher, cf</td>	1984	Brooks Shumake, of	30	1981	Glenn Gallagher, cf
1987 Ray Williams, of 24 1984 Brooks Shumake, of 1988 Randy Mazey, of 34 1985 Bert Heffernan, c 1990 Brian Kowitz, of *47 1986 Bert Heffernan, c 1991 Kevin Northrup, of 21 1988 Bert Heffernan, c 1992 Kevin Northrup, of *47 1988 Bert Heffernan, c 1993 Shane Monahan, 1b 17 1990 Brian Kowitz, of 1994 Mike Hampton, 3b *39 1991 Todd Stefan, ss 1995 David Miller, 1b 27 1992 Kevin Northrup, of 1998 Brian Holstad, 2b 11 1994 Mike Hampton, 3b 1999 Berin Holstad, 2b 11 1995 Gary Burnham, If 1999 Henri Stanley, of 270 1998 Patrick Boyd, of 2000 Casey Stone, of 25 1998 Jason Harris, 1b 1942 Winston Holliday, p 12 1994 Jason Harris, 1b 1942 Varaerable 12 1955 Elonard Humphries 1944 No Tea	1985	Ray Williams, of	16	1982	Craig Roberson, 3b
1988 Randy Mazey, of 34 1985 Bert Heffernan, c 1990 Brian Kowitz, of *34 1986 Bert Heffernan, c 1991 Kevin Northrup, of 21 1988 Bert Heffernan, c 1992 Kevin Northrup, of *47 1988 Bert Heffernan, c 1993 Shane Monahan, 1b 17 1990 Brian Kowitz, of 1994 Mike Hampton, 3b *39 1991 Todd Stefan, ss 1995 David Miller, 1b 27 1992 Kevin Northrup, of 1996 Doug Livingston, 2b 24 1993 Billy McMillon, of 1997 Brian Holstad, 2b 11 1994 Mike Hampton, 3b 1998 Brian Holstad, 2b 11 1994 Mike Hampton, 3b 1999 Henri Stanley, of 27 1998 Patrick Boyd, of 2000 Casey Stone, of 25 1998 Patrick Boyd, of 2001 Casey Stone, of 25 1998 Patrick Boyd, of 2002 Jeff Baker, 3b 17 2000 Patrick Boyd, of 2010 Lavav	1986	Bill Spiers, ss	35	1983	Frank Russ, 2b
1989 Henry Threadgill, 2b *47 1986 Bert Heffernan, c 1990 Brian Kowitz, of *34 1987 Bert Heffernan, c 1991 Kevin Northrup, of *47 1988 Bert Heffernan, c 1992 Kevin Northrup, of *47 1988 Bert Heffernan, c 1992 Kevin Northrup, of *47 1988 Bert Heffernan, c 1993 Shane Monahan, 1b 17 1990 Brian Kowitz, of 1994 Mike Hampton, 3b *39 1991 Todd Stefan, ss 1995 David Miller, 1b 27 1993 Billy McMillon, of 1997 Brian Holstad, 3b 15 1995 Gary Burnham, If 1999 Henri Stanley, of 27 1997 Mathew LeCroy, c 2000 Casey Stone, of 25 1998 Patrick Boyd, of 2011 Casey Stone, of 25 1998 Jason Hartis, 1b 2020 Jeff Baker, 3b 17 Henri Stanley, of 2001 1943 Unavailable 12 1943 Unavailable 120 1944	1987	Ray Williams, of	24	1984	Brooks Shumake, o
1990 Brian Kowitz, of *34 1987 Bert Heffernan, c 1991 Kevin Northrup, of *47 1988 Bert Heffernan, c 1992 Kevin Northrup, of *47 1989 Mike Couture, c 1993 Shane Monahan, 1b 17 1990 Brian Kowitz, of 1994 Mike Hampton, 3b *39 1991 Todd Stefan, ss 1995 David Miller, 1b 27 1992 Kevin Northrup, of 1995 David Miller, 1b 27 1992 Kevin Northrup, of 1998 Brian Holstad, 2b 11 1994 Mike Hampton, 3b 1998 Brian Holstad, 2b 11 1994 Mike Hampton, 3b 1999 Henri Stanley, of 277 1997 Matthew LeCroy, c 2000 Casey Stone, of 25 1998 Jason Harris, 1b 2001 Casey Stone, of 25 1999 Jason Harris, 1b 2002 Jeff Baker, 3b 17 Khalil Greene, ss 17 1943 Unavailable 122 1949 Junavailable 2000 1944	1988	Randy Mazey, of	34	1985	Bert Heffernan, c
1991 Kevin Northrup, of *17 1988 Bert Heffernan, c 1992 Kevin Northrup, of *47 1989 Mike Couture, c 1993 Shane Monahan, 1b 17 1990 Brian Kowitz, of 1994 Mike Hampton, 3b *39 1991 Todd Stefan, ss 1995 David Miller, 1b 27 1992 Kevin Northrup, of 1996 Doug Livingston, 2b 24 1993 Billy McMillon, of 1997 Brian Holstad, 2b 11 1994 Mike Hampton, 3b 1998 Brian Holstad, 3b 15 1995 Gary Burnham, If 1999 Henri Stanley, of 25 1998 Patrick Boyd, of 2001 Casey Stone, of 25 1999 Jason Harris, 1b 2002 Jeff Baker, 3b 17 Khalil Greene, ss 17 2000 Patrick Boyd, of 21943 Unavailable 12 1943 Unavailable 2002 Michael Johnson, 1 1944 No Team 212 1943 Unavailable 125 Billy O'Dell (L) 1944 No Team		• •			
1992 Kevin Northrup, of 1993 *47 1993 1989 Mike Couture, c 1990 1994 Mike Hampton, 3b *39 1995 1991 Todd Stefan, ss 1992 1995 David Miller, 1b 27 1993 1992 Kevin Northrup, of 1996 1995 David Miller, 1b 27 1993 1993 Billy McMillon, of 1993 1998 Brian Holstad, 2b 11 1994 Mike Hampton, 3b 1999 Henri Stanley, of 2000 Casey Stone, of 25 2001 25 2002 1999 Patrick Boyd, of 2001 2002 Jeff Baker, 3b 17 Khalil Greene, ss 17 2000 Patrick Boyd, of 2001 2002 Jeff Baker, 3b 17 2000 Patrick Boyd, of 2001 2002 1943 Unavailable 12 14 1943 2002 Michael Johnson, 1 1944 No Team 1925 Billy O'Dell (L) 1951 1944 No Team 1952 Billy O'Dell (L) 1944 No Team 1955 Leonard Humphries 1945 Unavailable 1955 1956<					
1993 Shane Monahan, 1b 17 1990 Brian Kowitz, of 1994 Mike Hampton, 3b *39 1991 Todd Stefan, ss 1995 David Miller, 1b 27 1992 Kevin Northrup, of 1997 Brian Holstad, 2b 11 1994 Mike Hampton, 3b 1998 Brian Holstad, 2b 11 1994 Mike Hampton, 3b 1999 Brian Holstad, 2b 11 1994 Mike Hampton, 3b 1999 Brian Holstad, 3b 15 1996 Gary Burnham, If 1999 Henri Stanley, of 27 1997 Matthew LeCroy, c 2000 Casey Stone, of 25 1998 Patrick Boyd, of 2001 Casey Stone, of 25 1999 Jason Harris, 1b 2002 Jeff Baker, 3b 17 Khalil Greene, ss 17 Year Player, Pos. BB 942 Winston Holliday, p 12 1944 No Team 1957 Silly O'Dell (L) 1953 1944 No Team 1955 Leonard Humphries 1955 1944 Lor raviable </td <td></td> <td></td> <td></td> <td></td> <td>,</td>					,
1994 Mike Hampton, 3b *39 1991 Todd Stefan, ss 1995 David Miller, 1b 27 1992 Kevin Northrup, of 1996 Doug Livingston, 2b 24 1993 Billy McMillon, of 1997 Brian Holstad, 2b 11 1994 Mike Hampton, 3b 1998 Brian Holstad, 2b 11 1994 Mike Hampton, 3b 1999 Henri Stanley, of 27 1997 Matthew LeCroy, c 2000 Casey Stone, of 25 1998 Patrick Boyd, of 2001 Casey Stone, of 25 1999 Jason Harris, 1b 2002 Jeff Baker, 3b 17 Khalil Greene, ss 17 Khalil Greene, ss 17 2000 Patrick Boyd, of 2001 1943 Unavailable 120 Michael Johnson, 1 2002 Michael Johnson, 1 1944 No Team 1945 Len Friching 1952 Billy O'Dell (L) 1944 Jone Pruitt, 1b 27 1952 Billy O'Dell (L) 1955 Leonard Humphries 1944 Unavailable 1955 Leo		• ·			
1995 David Miller, 1b 27 1992 Kevin Northrup, of 1996 Doug Livingston, 2b 24 1993 Billy McMillon, of 1997 Brian Holstad, 2b 11 1994 Mike Hampton, 3b 1998 Brian Holstad, 2b 11 1994 Mike Hampton, 3b 1999 Henri Stanley, of 27 1997 Matthew LeCroy, c 2000 Casey Stone, of 25 1998 Patrick Boyd, of 2011 Casey Stone, of 25 1998 Patrick Boyd, of 2002 Jeff Baker, 3b 17 Khalil Greene, ss 17 2000 Patrick Boyd, of 2014 Uavailable 1200 Michael Johnson, 1 2002 Michael Johnson, 1 2024 Winston Holliday, p 12 2000 Michael Johnson, 1 2044 No Team 2002 Michael Johnson, 1 2044 June Pruitt, 1b 27 Year Player (Throws) 1945 H.H. Tyler, 2b 14 1953 Billy O'Dell (L) 1944 Unavailable 1955 Leonard Humphries <					
1996 Doug Livingston, 2b 24 1993 Billy McMillon, of 1997 Brian Holstad, 2b 11 1994 Mike Hampton, 3b 1998 Brian Holstad, 3b 15 1995 Gary Burnham, If 1999 Henri Stanley, of 25 1998 Patrick Boyd, of 2000 Casey Stone, of 25 1998 Patrick Boyd, of 2001 Casey Stone, of 25 1999 Jason Harris, 1b 2002 Jeff Baker, 3b 17 Khalil Greene, ss 17 2000 Patrick Boyd, of 2014 Unavailable 2000 Patrick Boyd, of 2001 Michael Johnson, 1 2044 No Team 2002 Michael Johnson, 1 2002 Michael Johnson, 1 2044 No Team 12 2003 Michael Johnson, 1 2004 1945 H.H. Tyler, 2b 14 1955 Billy O'Dell (L) 1954 1944 Unavailable 1955 Leonard Humphries 1955 1945 Norawilable 1955 Leonard Humphries 1955 1954 Dok Kingsmore, cf <td></td> <td>•</td> <td></td> <td></td> <td></td>		•			
1997 Brian Holstad, 2b 11 1994 Mike Hampton, 3b 1998 Brian Holstad, 3b 15 1995 Gary Burnham, If 1999 Henri Stanley, of 27 1997 Matthew LeCroy, c 2000 Casey Stone, of 25 1998 Patrick Boyd, of 2001 Casey Stone, of 25 1999 Patrick Boyd, of 2002 Jeff Baker, 3b 17 Henri Stanley, of Khalil Greene, ss 17 2000 Patrick Boyd, of 1942 Winston Holliday, p 12 14 14 1944 No Team 2002 14 1952 Billy O'Dell (L) 1944 No Team 202 14 1953 Billy O'Dell (L) 1944 No Team 1952 Billy O'Dell (L) 1952 Billy O'Dell (L) 1945 H.H. Tyler, 2b 14 1953 1955 Leonard Humphries 1947 Lynwood McMakin, 2b 30 1955 Leonard Humphries 1950 Unavailable 1955 Leonard Humphries 1955 1950 Jok S					
1998 Brian Holstad, 3b 15 1995 Gary Burnham, If 1999 Henri Stanley, of 27 1997 Matthew LeCroy, c 2000 Casey Stone, of 25 1998 Patrick Boyd, of 2001 Casey Stone, of 25 1999 Jason Harris, 1b 2002 Jeff Baker, 3b 17 Henri Stanley, of 2003 Casey Stone, of 25 1999 Jason Harris, 1b 2004 Gary Burnham, If 1999 Jason Harris, 1b Henri Stanley, of 2005 Jeff Baker, 3b 17 Henri Stanley, of 2000 Patrick Boyd, of 2007 Mitson Holliday, p 12 2000 Michael Johnson, 1 2002 1943 Unavailable 14 1953 Billy O'Dell (L) 1951 1944 No Team 1952 Billy O'Dell (L) 1953 1952 Leonard Humphries 1944 Unavailable 1955 Leonard Humphries 1955 Leonard Humphries 1955 1955 Joe Murray, 1b 17 1957 Harold Stowe (L) 1955 1956 19					•
Doug Roper, ss 15 1996 Gary Burnham, If 1999 Henri Stanley, of 27 1997 Matthew LeCroy, c 2000 Casey Stone, of 25 1998 Patrick Boyd, of 2001 Casey Stone, of 25 1998 Patrick Boyd, of 2002 Jeff Baker, 3b 17 Khalil Greene, ss 17 Khalil Greene, ss 17 2000 Patrick Boyd, of 1942 Winston Holliday, p 12 1943 Unavailable 1202 Michael Johnson, 1 1944 No Team 1925 Billy O'Dell (L) 1945 J.H. Tyler, 2b 14 1953 Billy O'Dell (L) 1944 No Team 1952 Billy O'Dell (L) 1953 1947 Lynwood McMakin, 2b 30 1952 Billy O'Dell (L) 1948 Leo Fisher, 2b 14 1953 Billy O'Dell (L) 1949 Unavailable 1955 Leonard Humphries 1951 Roby Crouch, 1b 20 1956 <					
1999 Henri Stanley, of 27 1997 Matthew LeCroy, c 2000 Casey Stone, of 25 1998 Patrick Boyd, of 2001 Casey Stone, of 25 1999 Jason Harris, 1b 2002 Jeff Baker, 3b 17 Khalil Greene, ss 17 Khalil Greene, ss 17 2000 Patrick Boyd, of 1943 Winston Holliday, p 12 1202 Michael Johnson, 1 1942 Winston Holliday, p 12 14 2000 Michael Johnson, 1 1944 No Team 2001 Michael Johnson, 1 2002 Michael Johnson, 1 1945 J.H. Tyler, 2b 14 1953 Billy O'Dell (L) 1954 1944 Loo Fasher, 2b 14 1953 Billy O'Dell (L) 1954 1944 Lon available 1955 Leonard Humphries 1955 1952 Joe Murray, 1b 17 1956 Leonard Humphries 1953 Doug Kingsmore, cf 10 1958 Harold Stowe (L) 1955 Joe Murray, 1b 17 1957 Harold Stowe (L)	1998				
2000 Casey Stone, of 25 2001 Casey Stone, of 25 2002 Jeff Baker, 3b 17 Khalil Greene, ss 17 Walks 2000 Year Player, Pos. 943 Unavailable 1944 Winston Holliday, p 12 1945 H.H. Tyler, 2b 14 1944 No Team 1945 H.H. Tyler, 2b 14 1944 Lone Pruitt, 1b 27 1945 Lone Pruitt, 1b 27 1946 June Vinavailable 1952 1947 Lynwood McMakin, 2b 30 1958 Roby Crouch, 1b 20 1951 Roby Crouch, 1b 20 1952 Joe Murray, 1b 17 1953 Doug Kingsmore, cf 10 1954 Dick Swetenburg, 1b 22 1955 Jim O'Quinn, c 9 1956 Leonard Humphries 1957 Doug Hoffman, cf 17					
2001 Casey Stone, of 2002 25 Jeff Baker, 3b Khalil Greene, ss 17 Khalil Greene, ss 199 Jason Harris, 1b Henrí Stanley, of Year Player, Pos. BB 2000 Patrick Boyd, of 1942 Winston Holliday, p 12 2001 Michael Johnson, 1 1943 Unavailable 2002 Michael Johnson, 1 1944 No Team 2002 Billy O'Dell (L) 1945 H.H. Tyler, 2b 14 1953 Billy O'Dell (L) 1944 Leo Fisher, 2b 14 1953 Billy O'Dell (L) 1944 Leo Fisher, 2b 14 1953 1952 Billy O'Dell (L) 1947 Lynwood McMakin, 2b 1955 Leonard Humphries 1955 1950 Unavailable 1955 Leonard Humphries 1955 1951 Roby Crouch, 1b 20 1956 Leonard Humphries 1955 Jone Wiring, cf 1957 Harold Stowe (L) 1955 Jong Hoffman, cf 1963 Tormy Lyon (L) 1956 Geene Harbeson (R) </td <td></td> <td></td> <td></td> <td></td> <td></td>					
2002Jeff Baker, 3b17Henrí Stanley, ofKhalil Greene, ss172000Patrick Boyd, ofWalks2001Michael Johnson, 1YearPlayer, Pos.BB1942Winston Holliday, p121943Unavailable121944No Team20011945H.H. Tyler, 2b141946June Pruitt, 1b271947Lynwood McMakin, 2b301948Leo Fisher, 2b141949Unavailable19521941Lonavailable19521942Unavailable19531951Roby Crouch, 1b201952Joe Murray, 1b171953Doug Kingsmore, cf101954Dick Swetenburg, 1b221955Jim O'Quinn, c91956Inavailable19611957Doug Hoffman, cf171958Bailey Hendley, rf/p181961Dave Lynn, c221963Johnny Jones, cf19671964Jack McCall, ss201965Johnny Jones, cf19671966Jack McCall, ss201966Jack McCall, ss271967Rusty Adkins, 2b271968Don Russell, 3b301970Jap Bevis (R)1969Don Russell, 3b301971Johnny Severs, cf441975Jamy Baker (R)1971Johnny Severs, cf44 <t< td=""><td></td><td></td><td></td><td></td><td></td></t<>					
Khalil Greene, ss 17 2000 Patrick Boyd, of Walks 2001 Michael Johnson, 1 Year Player, Pos. BB 1942 Winston Holliday, p 12 1943 Unavailable 12 1944 No Team Player, Pos. BB 1944 No Team 12 1945 H.H. Tyler, 2b 14 Appearances 1945 H.H. Tyler, 2b 14 1953 1944 Loe Fisher, 2b 14 1953 1949 Unavailable 1955 Billy O'Dell (L) 1950 Unavailable 1955 Leonard Humphries 1951 Roby Crouch, 1b 20 1956 Leonard Humphries 1952 Joe Murray, 1b 17 1957 Harold Stowe (L) 1953 Doug Kingsmore, cf 10 1958 Harold Stowe (L) 1955 Jim O'Quinn, c 2 1959 Harold Stowe (L) 1955 Doug Hoffman, cf 17 1962 Tommy Ly		•		1999	
Walks 2001 Michael Johnson, 1 Year Player, Pos. BB 1942 Winston Holliday, p 12 1943 Unavailable 12 1944 No Team 14 1945 H.H. Tyler, 2b 14 1946 June Pruitt, 1b 27 1947 Lynwood McMakin, 2b 30 1948 Leo Fisher, 2b 14 1949 Unavailable 1952 1950 Unavailable 1955 1951 Roby Crouch, 1b 20 1952 Joe Murray, 1b 17 1953 Doug Kingsmore, cf 10 1954 Dick Swetenburg, 1b 22 1955 Jom Quinn, c 9 1956 Unavailable 1961 1957 Doug Hoffman, cf 17 1958 Bailey Hendley, rf/p 24 1960 Bailey Hendley, rf/p 1963 1960 Bailey Hendley, rf/p 1965 1966 Johnny Jones,	2002			2000	
Walks2002Michael Johnson, 1YearPlayer, Pos.BB1942Winston Holliday, p121943Unavailable121944No Team121945H.H. Tyler, 2b141946June Pruitt, 1b271947Lynwood McMakin, 2b301948Leo Fisher, 2b141949Unavailable19531947Lynwood McMakin, 2b301950Unavailable19551950Unavailable19551951Roby Crouch, 1b201953Doug Kingsmore, cf101954Dick Swetenburg, 1b221955Jim O'Quinn, c91956Unavailable19611957Doug Hoffman, cf171958Bailey Hendley, rf/p181960Bailey Hendley, rf/p19631961Dave Lynn, c221963Johnny Jones, cf19651964Jack McCall, ss201965Johnny Jones, cf19671966Jack McCall, ss201966Jack McCall, ss271966Jack McCall, ss271967Rusty Adkins, 2b271968Don Russell, 3b301971Johnny Severs, cf441975Jammy Baker (R)		Nilalli Greene, 35	17		
YearPlayer, Pos.BB1942Winston Holliday, p121943Unavailable121944No Team71945H.H. Tyler, 2b141944Lone Pruitt, 1b271947Lynwood McMakin, 2b301948Leo Fisher, 2b141949Unavailable19521947Lynwood McMakin, 2b301958Leo Fisher, 2b141959Unavailable19551951Roby Crouch, 1b201952Joe Murray, 1b171953Doug Kingsmore, cf101954Dick Swetenburg, 1b221955Jim O'Quinn, c91956Unavailable19601957Doug Hoffman, cf171958Bailey Hendley, rf/p141960Bailey Hendley, rf/p181961Dave Lynn, c221963Johnny Jones, cf19671964Jack McCall, ss201965George Sutton, If221966Jack McCall, ss201967Rusty Adkins, 2b271968Don Russell, 3b301970Don Russell, 3b421971Johnny Severs, cf441975Larry Meekins (R)		Walks			
1943 Unavailable Pitching 1944 No Team	Year	Player, Pos.	BB		,
1944 No Team Appearances 1945 H.H. Tyler, 2b 14 Appearances 1945 June Pruitt, 1b 27 Year Player (Throws) 1947 Lynwood McMakin, 2b 30 1952 Billy O'Dell (L) 1948 Leo Fisher, 2b 14 1953 Billy O'Dell (L) 1949 Unavailable 1954 Billy O'Dell (L) 1950 Unavailable 1955 Leonard Humphries 1951 Roby Crouch, 1b 20 1956 Leonard Humphries 1952 Joe Murray, 1b 17 1957 Harold Stowe (L) 1953 Doug Kingsmore, cf 10 1958 Harold Stowe (L) 1955 Jim O'Quinn, c 9 1960 Jimmy Roller (R) 1956 Unavailable 1961 Gene Harbeson (R) 1957 Doug Hoffman, cf 17 1962 Tormy Lyon (L) 1958 Bailey Hendley, rf/p 18 1965 Charlie Watson (R) 1960 Bailey Hendley, rf/p 18 1965 Charlie Watson (R) 1961 Dave Lynn, c	1942	Winston Holliday, p	12		
1945 H.H. Tyler, 2b 14 Appearances 1946 June Pruitt, 1b 27 Year Player (Throws) 1947 Lynwood McMakin, 2b 30 1952 Billy O'Dell (L) 1948 Leo Fisher, 2b 14 1953 Billy O'Dell (L) 1949 Unavailable 1955 Leonard Humphries 1950 Unavailable 1955 Leonard Humphries 1951 Roby Crouch, 1b 20 1956 Leonard Humphries 1952 Joe Murray, 1b 17 1957 Harold Stowe (L) 1954 Dick Swetenburg, 1b 22 1959 Harold Stowe (L) 1955 Jim O'Quinn, c 9 1960 Jimmy Roller (R) 1955 Doug Hoffman, cf 17 1962 Tommy Lyon (L) 1958 Bailey Hendley, rf/p 24 1963 Tommy Lyon (L) 1955 Doug Hoffman, cf 17 1962 Tommy Lyon (R) 1960 Bailey Hendley, rf/p 18 1965 Charlie Watson (R) <t< td=""><td>1943</td><td>Unavailable</td><td></td><td></td><td>Pitching</td></t<>	1943	Unavailable			Pitching
1946 June Pruitt, 1b 27 Year Player (Throws) 1947 Lynwood McMakin, 2b 30 1952 Billy O'Dell (L) 1948 Leo Fisher, 2b 14 1953 Billy O'Dell (L) 1949 Unavailable 1954 Billy O'Dell (L) 1950 Unavailable 1955 Leonard Humphries 1951 Roby Crouch, 1b 20 1956 Leonard Humphries 1953 Doug Kingsmore, cf 10 1958 Harold Stowe (L) 1955 Jim O'Quinn, c 9 1960 Jimmy Roller (R) 1955 Joug Hoffman, cf 17 1962 Tommy Lyon (L) 1958 Bailey Hendley, rf/p 24 1963 Tommy Lyon (L) 1959 Doug Hoffman, cf 17 1962 Tommy Lyon (L) 1959 Doug Hoffman, cf 17 1962 Tommy Lyon (L) 1959 Doug Hoffman, cf 13 1964 Tommy Lyon (R) 1960 Bailey Hendley, rf/p 18 1965 Charlie Watson					
1947 Lynwood McMakin, 2b 30 1952 Billy O'Dell (L) 1948 Leo Fisher, 2b 14 1953 Billy O'Dell (L) 1949 Unavailable 1954 Billy O'Dell (L) 1953 1950 Unavailable 1955 Leonard Humphries 1951 Roby Crouch, 1b 20 1956 Leonard Humphries 1952 Joe Murray, 1b 17 1957 Harold Stowe (L) 1954 Dick Swetenburg, 1b 22 1959 Harold Stowe (L) 1955 Jim O'Quinn, c 9 1960 Jimmy Roller (R) 1955 Doug Hoffman, cf 17 1963 Tormy Lyon (L) 1959 Doug Hoffman, cf 33 1964 Tormy Lyon (L) 1959 Doug Hoffman, cf 33 1964 Tormy Lyon (L) 1959 Doug Hoffman, cf 33 1964 Tormy Lyon (R) 1960 Bailey Hendley, rf/p 18 1965 Charlie Watson (R) 1961 Dave Lynn, c 22 1966	1944	No Team			
1948 Leo Fisher, 2b 14 1953 Billy O'Dell (L) 1949 Unavailable 1954 Billy O'Dell (L) 1950 Unavailable 1955 Leonard Humphries 1951 Roby Crouch, 1b 20 1956 Leonard Humphries 1952 Joe Murray, 1b 17 1957 Harold Stowe (L) 1954 Dick Swetenburg, 1b 22 1959 Harold Stowe (L) 1955 Jim O'Quinn, c 9 1960 Jimmy Roller (R) 1955 Doug Hoffman, cf 17 1963 Tommy Lyon (L) 1958 Bailey Hendley, rf/p 18 1963 Tommy Lyon (L) 1950 Dave Lynn, c 22 1966 Charlie Watson (R) 1961 Dave Lynn, c 22 1966 Charlie Watson (R) 1962 Johnny Jones, cf 19 1968 Tommy Lyon (L) 1963 Johnny Jones, cf 19 1968 Tommy Lyon (R) 1964 Jack McCall, ss 20 1969 Jay Bevis (R) <			14		Appearances
1949 Unavailable 1954 Billy O'Dell (L) 1950 Unavailable 1955 Leonard Humphries 1951 Roby Crouch, 1b 20 1955 Leonard Humphries 1952 Joe Murray, 1b 17 1957 Harold Stowe (L) 1954 Dick Swetenburg, 1b 22 1959 Harold Stowe (L) 1955 Jim O'Quinn, c 9 1960 Jimmy Roller (R) 1955 Dia O'Quinn, c 9 1960 Jimmy Roller (R) 1955 Doug Hoffman, cf 17 1962 Tommy Lyon (L) 1958 Bailey Hendley, rf/p 18 1963 Tommy Lyon (L) 1950 Dave Lynn, c 22 1966 Charlie Watson (R) 1961 Dave Lynn, c 22 1966 Charlie Watson (R) 1962 Johnny Jones, cf 19 1968 Tomm Lydgins (R) 1963 Johnny Jones, cf 19 1968 Tom Hudgins (R) 1964 Jack McCall, ss 20 1969 Jay Bevis (R)	1945	H.H. Tyler, 2b		Year	
1950 Unavailable 1955 Leonard Humphries 1951 Roby Crouch, 1b 20 1956 Leonard Humphries 1952 Joe Murray, 1b 17 1957 Harold Stowe (L) 1953 Doug Kingsmore, cf 10 1958 Harold Stowe (L) 1954 Dick Swetenburg, 1b 22 1959 Harold Stowe (L) 1955 Jim O'Quinn, c 9 1960 Jimmy Roller (R) 1957 Doug Hoffman, cf 17 1962 Tormy Lyon (L) 1958 Bailey Hendley, rf/p 24 1963 Tormy Lyon (L) 1959 Doug Hoffman, cf 33 1964 Tormy Chapman (I) 1960 Bailey Hendley, rf/p 18 1965 Charlie Watson (R) 1961 Dave Lynn, c 22 1966 Charlie Watson (R) 1961 Johnny Jones, cf 19 1967 Pete Myers (R) 1963 Johnny Jones, cf 19 1968 Torm Hudgins (R) 1964 Jack McCall, ss 20 1969 </td <td>1945 1946</td> <td>H.H. Tyler, 2b June Pruitt, 1b</td> <td>27</td> <td></td> <td>Player (Throws)</td>	1945 1946	H.H. Tyler, 2b June Pruitt, 1b	27		Player (Throws)
1951 Roby Crouch, 1b 20 1956 Leonard Humphries 1952 Joe Murray, 1b 17 1957 Harold Stowe (L) 1953 Doug Kingsmore, cf 10 1958 Harold Stowe (L) 1954 Dick Swetenburg, 1b 22 1959 Harold Stowe (L) 1955 Jim O'Quinn, c 9 1960 Jimmy Roller (R) 1955 Joug Hoffman, cf 17 1962 Tormy Lyon (L) 1958 Bailey Hendley, rf/p 24 1963 Tormy Lyon (L) 1959 Doug Hoffman, cf 33 1964 Tormy Lyon (L) 1959 Doug Hoffman, cf 33 1964 Tormy Lyon (L) 1959 Doug Hoffman, cf 33 1964 Tormy Chapman (I) 1960 Bailey Hendley, rf/p 18 1965 Charlie Watson (R) 1961 Dave Lynn, c 22 1966 Charlie Watson (R) 1964 Jack McCall, ss 20 1967 Pete Myers (R) 1965 George Sutton, If 22 <td>1945 1946 1947</td> <td>H.H. Tyler, 2b June Pruitt, 1b Lynwood McMakin, 2b</td> <td>27 30</td> <td>1952</td> <td>Player (Throws) Billy O'Dell (L)</td>	1945 1946 1947	H.H. Tyler, 2b June Pruitt, 1b Lynwood McMakin, 2b	27 30	1952	Player (Throws) Billy O'Dell (L)
1952 Joe Murray, 1b 17 1957 Harold Stowe (L) 1953 Doug Kingsmore, cf 10 1958 Harold Stowe (L) 1954 Dick Swetenburg, 1b 22 1959 Harold Stowe (L) 1955 Jim O'Quinn, c 9 1960 Jimmy Roller (R) 1955 Unavailable 1961 Gene Harbeson (R) 1957 Doug Hoffman, cf 17 1962 Tommy Lyon (L) 1958 Bailey Hendley, rf/p 24 1963 Tommy Lyon (L) 1959 Doug Hoffman, cf 33 1964 Tommy Lyon (L) 1959 Doug Hoffman, cf 33 1964 Tommy Lyon (L) 1959 Doug Hoffman, cf 33 1964 Tommy Lyon (R) 1960 Bailey Hendley, rf/p 18 1965 Charlie Watson (R) 1961 Dave Lynn, c 22 1966 Charlie Watson (R) 1962 Johnny Jones, cf 19 1968 Tom Hudgins (R) 1964 Jack McCall, ss 20 1969	1945 1946 1947 1948	H.H. Tyler, 2b June Pruitt, 1b Lynwood McMakin, 2b Leo Fisher, 2b	27 30	1952 1953	Player (Throws) Billy O'Dell (L) Billy O'Dell (L)
1953 Doug Kingsmore, cf 10 1958 Harold Stowe (L) 1954 Dick Swetenburg, 1b 22 1959 Harold Stowe (L) 1955 Jim O'Quinn, c 9 1960 Jimmy Roller (R) 1955 Unavailable 1961 Gene Harbeson (R) 1957 Doug Hoffman, cf 17 1962 Tommy Lyon (L) 1958 Bailey Hendley, rf/p 24 1963 Tommy Lyon (L) 1959 Doug Hoffman, cf 33 1964 Tommy Lyon (L) 1950 Bailey Hendley, rf/p 18 1965 Charlie Watson (R) 1961 Dave Lynn, c 22 1966 Charlie Watson (R) 1963 Johnny Jones, cf 19 1968 Tom Hudgins (R) 1964 Jack McCall, ss 20 1969 Jay Bevis (R) 1965 George Sutton, If 22 1970 Jay Bevis (R) 1966 Jack McCall, ss 27 Rusty Adkins, 2b 27 Rusty Gerhardt (L) 1968 Don Russell, 3b <td< td=""><td>1945 1946 1947 1948 1949</td><td>H.H. Tyler, 2b June Pruitt, 1b Lynwood McMakin, 2b Leo Fisher, 2b Unavailable Unavailable</td><td>27 30</td><td>1952 1953 1954</td><td>Player (Throws) Billy O'Dell (L) Billy O'Dell (L)</td></td<>	1945 1946 1947 1948 1949	H.H. Tyler, 2b June Pruitt, 1b Lynwood McMakin, 2b Leo Fisher, 2b Unavailable Unavailable	27 30	1952 1953 1954	Player (Throws) Billy O'Dell (L) Billy O'Dell (L)
1954 Dick Swetenburg, 1b 22 1959 Harold Stowe (L) 1955 Jim O'Quinn, c 9 1960 Jimmy Roller (R) 1955 Unavailable 1961 Gene Harbeson (R) 1957 Doug Hoffman, cf 17 1962 Tommy Lyon (L) 1958 Bailey Hendley, rf/p 18 1963 Tommy Lyon (L) 1959 Doug Hoffman, cf 33 1964 Tommy Lyon (L) 1959 Doug Hoffman, cf 33 1964 Tommy Chapman (I) 1960 Bailey Hendley, rf/p 18 1965 Charlie Watson (R) 1961 Dave Lynn, c 22 1966 Charlie Watson (R) 1962 Johnny Jones, cf 19 1968 Tom Hudgins (R) 1964 Jack McCall, ss 20 1969 Jay Bevis (R) 1965 George Sutton, If 22 1970 Jay Bevis (R) 1966 Jack McCall, ss 27 Rusty Adkins, 2b 27 1968 Don Russell, 3b 30 1972	1945 1946 1947 1948 1949 1950	H.H. Tyler, 2b June Pruitt, 1b Lynwood McMakin, 2b Leo Fisher, 2b Unavailable Unavailable Roby Crouch, 1b	27 30 14	1952 1953 1954 1955 1956	Player (Throws) Billy O'Dell (L) Billy O'Dell (L) Billy O'Dell (L)
1955 Jim O'Quinn, c 9 1960 Jimmy Roller (R) 1956 Unavailable 1961 Gene Harbeson (R) 1957 Doug Hoffman, cf 17 1962 Tommy Lyon (L) 1958 Bailey Hendley, rf/p 24 1963 Tommy Lyon (L) 1959 Doug Hoffman, cf 33 1964 Tommy Lyon (L) 1959 Doug Hoffman, cf 33 1964 Tommy Lyon (L) 1950 Bailey Hendley, rf/p 18 1965 Charlie Watson (R) 1961 Dave Lynn, c 22 1966 Charlie Watson (R) 1962 Johnny Jones, cf 19 1968 Tom Hudgins (R) 1964 Jack McCall, ss 20 1969 Jay Bevis (R) 1965 George Sutton, If 22 1970 Jay Bevis (R) 1965 George Sutton, If 22 1970 Jay Bevis (R) 1966 Jack McCall, ss 27 Rusty Gerhardt (L) 1968 Don Russell, 3b 30 1972 Jay Bevis (R)	1945 1946 1947 1948 1949 1950 1951 1952	H.H. Tyler, 2b June Pruitt, 1b Lynwood McMakin, 2b Leo Fisher, 2b Unavailable Unavailable Roby Crouch, 1b Joe Murray, 1b	27 30 14 20 17	1952 1953 1954 1955 1956 1957	Player (Throws) Billy O'Dell (L) Billy O'Dell (L) Billy O'Dell (L) Leonard Humphries Leonard Humphries (Harold Stowe (L)
1956 Unavailable 1961 Gene Harbeson (R) 1957 Doug Hoffman, cf 17 1962 Tommy Lyon (L) 1958 Bailey Hendley, rf/p 24 1963 Tommy Lyon (L) 1959 Doug Hoffman, cf 33 1964 Tommy Chapman (I) 1959 Doug Hoffman, cf 33 1964 Tommy Chapman (I) 1960 Bailey Hendley, rf/p 18 1965 Charlie Watson (R) 1961 Dave Lynn, c 22 1966 Charlie Watson (R) 1962 Johnny Jones, cf 19 1968 Tom Hudgins (R) 1964 Jack McCall, ss 20 1969 Jay Bevis (R) 1965 George Sutton, If 22 1970 Jay Bevis (R) 1966 Jack McCall, ss 27 Rusty Adkins, 2b 27 1968 Don Russell, 3b 30 1972 Jay Bevis (R) 1968 Don Russell, 3b 30 1972 Jay Bevis (R) 1969 Don Russell, 3b 35 1974 <td< td=""><td>1945 1946 1947 1948 1949 1950 1951 1952 1953</td><td>H.H. Tyler, 2b June Pruitt, 1b Lynwood McMakin, 2b Leo Fisher, 2b Unavailable Roby Crouch, 1b Joe Murray, 1b Doug Kingsmore, cf</td><td>27 30 14 20 17 10</td><td>1952 1953 1954 1955 1956 1957 1958</td><td>Player (Throws) Billy O'Dell (L) Billy O'Dell (L) Billy O'Dell (L) Leonard Humphries Leonard Humphries (Harold Stowe (L)</td></td<>	1945 1946 1947 1948 1949 1950 1951 1952 1953	H.H. Tyler, 2b June Pruitt, 1b Lynwood McMakin, 2b Leo Fisher, 2b Unavailable Roby Crouch, 1b Joe Murray, 1b Doug Kingsmore, cf	27 30 14 20 17 10	1952 1953 1954 1955 1956 1957 1958	Player (Throws) Billy O'Dell (L) Billy O'Dell (L) Billy O'Dell (L) Leonard Humphries Leonard Humphries (Harold Stowe (L)
1957 Doug Hoffman, cf 17 1962 Tommy Lyon (L) 1958 Bailey Hendley, rf/p 24 1963 Tommy Lyon (L) 1959 Doug Hoffman, cf 33 1964 Tommy Chapman (I) 1959 Daug Hoffman, cf 33 1964 Tommy Chapman (I) 1960 Bailey Hendley, rf/p 18 1965 Charlie Watson (R) 1961 Dave Lynn, c 22 1966 Charlie Watson (R) 1962 Johnny Jones, cf 19 1967 Pete Myers (R) 1963 Johnny Jones, cf 19 1968 Tom Hudgins (R) 1964 Jack McCall, ss 20 1969 Jay Bevis (R) 1965 George Sutton, If 22 1970 Jay Bevis (R) 1966 Jack McCall, ss 27 Rusty Gerhardt (L) 1968 Don Russell, 3b 30 1972 Jay Bevis (R) 1968 Don Russell, 3b 30 1972 Jay Bevis (R) 1969 Don Russell, 3b 35 1974	1945 1946 1947 1948 1949 1950 1951 1952 1953 1954	H.H. Tyler, 2b June Pruitt, 1b Lynwood McMakin, 2b Leo Fisher, 2b Unavailable Roby Crouch, 1b Joe Murray, 1b Doug Kingsmore, cf Dick Swetenburg, 1b	27 30 14 20 17 10 22	1952 1953 1954 1955 1956 1957 1958 1959	Player (Throws) Billy O'Dell (L) Billy O'Dell (L) Billy O'Dell (L) Leonard Humphries Leonard Humphries (Harold Stowe (L) Harold Stowe (L)
1958 Bailey Hendley, rf/p 24 1963 Tommy Lyon (L) 1959 Doug Hoffman, cf 33 1964 Tommy Chapman (I) 1960 Bailey Hendley, rf/p 18 1965 Charlie Watson (R) 1961 Dave Lynn, c 22 1966 Charlie Watson (R) 1962 Johnny Jones, cf 21 1967 Pete Myers (R) 1963 Johnny Jones, cf 19 1968 Tom Hudgins (R) 1964 Jack McCall, ss 20 1969 Jay Bevis (R) 1965 George Sutton, If 22 1970 Jay Bevis (R) 1966 Jack McCall, ss 27 Rusty Gerhardt (L) 1968 Don Russell, 3b 30 1972 Jay Bevis (R) 1969 Don Russell, 3b 30 1972 Jay Bevis (R) 1969 Don Russell, 3b 30 1972 Jay Bevis (R) 1970 Don Russell, 3b 35 1974 Larry Meekins (R) 1971 Johnny Severs, cf 44 1975	1945 1946 1947 1948 1949 1950 1951 1952 1953 1954 1955	H.H. Tyler, 2b June Pruitt, 1b Lynwood McMakin, 2b Leo Fisher, 2b Unavailable Roby Crouch, 1b Joe Murray, 1b Doug Kingsmore, cf Dick Swetenburg, 1b Jim O'Quinn, c	27 30 14 20 17 10 22	1952 1953 1954 1955 1956 1957 1958 1959 1960	Player (Throws) Billy O'Dell (L) Billy O'Dell (L) Billy O'Dell (L) Leonard Humphries Leonard Humphries (Harold Stowe (L) Harold Stowe (L) Jimmy Roller (R)
1959 Doug Hoffman, cf 33 1964 Tormny Chapman (I 1960 Bailey Hendley, rf/p 18 1965 Charlie Watson (R) 1961 Dave Lynn, c 22 1966 Charlie Watson (R) 1962 Johnny Jones, cf 21 1967 Pete Myers (R) 1963 Johnny Jones, cf 19 1968 Tom Hudgins (R) 1964 Jack McCall, ss 20 1969 Jay Bevis (R) 1965 George Sutton, lf 22 1970 Jay Bevis (R) 1966 Jack McCall, ss 27 Tom Hudgins (R) 1967 1967 Rusty Adkins, 2b 27 Rusty Gerhardt (L) 1968 Don Russell, 3b 30 1972 Jay Bevis (R) 1969 Don Russell, 3b 42 1973 Jimmy Baker (R) 1970 Johnny Severs, cf 44 1975 Larry Meekins (R)	1945 1946 1947 1948 1950 1951 1952 1953 1954 1955 1956	H.H. Tyler, 2b June Pruitt, 1b Lynwood McMakin, 2b Leo Fisher, 2b Unavailable Roby Crouch, 1b Joe Murray, 1b Doug Kingsmore, cf Dick Swetenburg, 1b Jim O'Quinn, c Unavailable	27 30 14 20 17 10 22 9	1952 1953 1954 1955 1956 1957 1958 1959 1960 1961	Player (Throws) Billy O'Dell (L) Billy O'Dell (L) Billy O'Dell (L) Leonard Humphries Leonard Humphries (Harold Stowe (L) Harold Stowe (L) Jimmy Roller (R) Gene Harbeson (R)
1960 Bailey Hendley, rf/p 18 1965 Charlie Watson (R) 1961 Dave Lynn, c 22 1966 Charlie Watson (R) 1962 Johnny Jones, cf 21 1967 Pete Myers (R) 1963 Johnny Jones, cf 19 1968 Tom Hudgins (R) 1964 Jack McCall, ss 20 1969 Jay Bevis (R) 1965 George Sutton, lf 22 1970 Jay Bevis (R) 1966 Jack McCall, ss 27 1971 Jay Bevis (R) 1968 Don Russell, 3b 30 1972 Jay Bevis (R) 1969 Don Russell, 3b 30 1972 Jay Bevis (R) 1969 Don Russell, 3b 42 1973 Jimmy Baker (R) 1970 Don Russell, 3b 35 1974 Larry Meekins (R) 1971 Johnny Severs, cf 44 1975 Larry Meekins (R)	1945 1946 1947 1948 1950 1951 1952 1953 1954 1955 1956 1957	H.H. Tyler, 2b June Pruitt, 1b Lynwood McMakin, 2b Leo Fisher, 2b Unavailable Unavailable Roby Crouch, 1b Joe Murray, 1b Doug Kingsmore, cf Dick Swetenburg, 1b Jim O'Quinn, c Unavailable Doug Hoffman, cf	27 30 14 20 17 10 22 9 17	1952 1953 1954 1955 1956 1957 1958 1959 1960 1961 1962	Player (Throws) Billy O'Dell (L) Billy O'Dell (L) Billy O'Dell (L) Leonard Humphries Leonard Humphries (Harold Stowe (L) Harold Stowe (L) Jimmy Roller (R) Gene Harbeson (R) Tommy Lyon (L)
1961 Dave Lynn, c 22 1966 Charlie Watson (R) 1962 Johnny Jones, cf 21 1967 Pete Myers (R) 1963 Johnny Jones, cf 19 1968 Tom Hudgins (R) 1964 Jack McCall, ss 20 1969 Jay Bevis (R) 1965 George Sutton, lf 22 1970 Jay Bevis (R) 1966 Jack McCall, ss 27 1971 Jay Bevis (R) 1967 Rusty Adkins, 2b 27 Rusty Genhardt (L) 1968 Don Russell, 3b 30 1972 Jay Bevis (R) 1969 Don Russell, 3b 35 1974 Larry Meekins (R) 1970 Don Russell, 3b 35 1974 Larry Meekins (R) 1971 Johnny Severs, cf 44 1975 Larry Meekins (R)	1945 1946 1947 1948 1950 1951 1952 1953 1954 1955 1956 1957 1958	H.H. Tyler, 2b June Pruitt, 1b Lynwood McMakin, 2b Leo Fisher, 2b Unavailable Unavailable Roby Crouch, 1b Joe Murray, 1b Doug Kingsmore, cf Dick Swetenburg, 1b Jim O'Quinn, c Unavailable Doug Hoffman, cf Bailey Hendley, rf/p	27 30 14 20 17 10 22 9 17 24	1952 1953 1954 1955 1956 1957 1958 1959 1960 1961 1962 1963	Player (Throws) Billy O'Dell (L) Billy O'Dell (L) Billy O'Dell (L) Leonard Humphries Leonard Humphries (Harold Stowe (L) Harold Stowe (L) Jimmy Roller (R) Gene Harbeson (R) Tommy Lyon (L)
1962 Johnny Jones, cf 21 1967 Pete Myers (R) 1963 Johnny Jones, cf 19 1968 Tom Hudgins (R) 1964 Jack McCall, ss 20 1969 Jay Bevis (R) 1965 George Sutton, lf 22 1970 Jay Bevis (R) 1966 Jack McCall, ss 27 1971 Jay Bevis (R) 1967 Rusty Adkins, 2b 27 Rusty Gerhardt (L) 1968 Don Russell, 3b 30 1972 Jay Bevis (R) 1969 Don Russell, 3b 35 1974 Larry Meekins (R) 1970 Don Russell, 3b 35 1974 Larry Meekins (R) 1971 Johnny Severs, cf 44 1975 Larry Meekins (R)	1945 1946 1947 1948 1950 1951 1952 1953 1954 1955 1956 1957 1958 1959	H.H. Tyler, 2b June Pruitt, 1b Lynwood McMakin, 2b Leo Fisher, 2b Unavailable Roby Crouch, 1b Joe Murray, 1b Doug Kingsmore, cf Dick Swetenburg, 1b Jim O'Quinn, c Unavailable Doug Hoffman, cf Bailey Hendley, rf/p Doug Hoffman, cf	27 30 14 20 17 10 22 9 17 24 33	1952 1953 1954 1955 1956 1957 1958 1959 1960 1961 1962 1963 1964	Player (Throws) Billy O'Dell (L) Billy O'Dell (L) Billy O'Dell (L) Leonard Humphries Leonard Humphries (Harold Stowe (L) Harold Stowe (L) Harold Stowe (L) Jimmy Roller (R) Gene Harbeson (R) Tommy Lyon (L) Tommy Lyon (L)
1963 Johnny Jones, cf 19 1968 Tom Hudgins (R) 1964 Jack McCall, ss 20 1969 Jay Bevis (R) 1965 George Sutton, lf 22 1970 Jay Bevis (R) 1966 Jack McCall, ss 27 1971 Jay Bevis (R) 1967 Rusty Adkins, 2b 27 Rusty Gerhardt (L) 1968 Don Russell, 3b 30 1972 Jay Bevis (R) 1969 Don Russell, 3b 35 1974 Larry Meekins (R) 1971 Johnny Severs, cf 44 1975 Larry Meekins (R)	1945 1946 1947 1948 1950 1951 1952 1953 1954 1955 1956 1957 1958 1959 1960	H.H. Tyler, 2b June Pruitt, 1b Lynwood McMakin, 2b Leo Fisher, 2b Unavailable Roby Crouch, 1b Joe Murray, 1b Doug Kingsmore, cf Dick Swetenburg, 1b Jim O'Quinn, c Unavailable Doug Hoffman, cf Bailey Hendley, rf/p Doug Hoffman, cf	27 30 14 20 17 10 22 9 17 24 33 18	1952 1953 1954 1955 1956 1957 1958 1959 1960 1961 1962 1963 1964 1965	Player (Throws) Billy O'Dell (L) Billy O'Dell (L) Billy O'Dell (L) Leonard Humphries Leonard Humphries (Harold Stowe (L) Harold Stowe (L) Harold Stowe (L) Jimmy Roller (R) Gene Harbeson (R) Tommy Lyon (L) Tommy Chapman (I) Charlie Watson (R)
1964 Jack McCall, ss 20 1969 Jay Bevis (R) 1965 George Sutton, lf 22 1970 Jay Bevis (R) 1966 Jack McCall, ss 27 1971 Jay Bevis (R) 1967 Rusty Adkins, 2b 27 Rusty Gerhardt (L) 1968 Don Russell, 3b 30 1972 Jay Bevis (R) 1969 Don Russell, 3b 30 1972 Jay Bevis (R) 1969 Don Russell, 3b 35 1973 Jimmy Baker (R) 1971 Johnny Severs, cf 44 1975 Larry Meekins (R)	1945 1946 1947 1948 1950 1951 1952 1953 1954 1955 1956 1957 1958 1959 1960 1961	H.H. Tyler, 2b June Pruitt, 1b Lynwood McMakin, 2b Leo Fisher, 2b Unavailable Roby Crouch, 1b Joe Murray, 1b Doug Kingsmore, cf Dick Swetenburg, 1b Jim O'Quinn, c Unavailable Doug Hoffman, cf Bailey Hendley, rf/p Doug Hoffman, cf	27 30 14 20 17 10 22 9 17 24 33 18 22	1952 1953 1954 1955 1956 1957 1958 1959 1960 1961 1962 1963 1964 1965 1966	Player (Throws) Billy O'Dell (L) Billy O'Dell (L) Billy O'Dell (L) Leonard Humphries Leonard Humphries (Harold Stowe (L) Harold Stowe (L) Harold Stowe (L) Jimmy Roller (R) Gene Harbeson (R) Tommy Lyon (L) Tommy Chapman (I) Tommy Chapman (R) Charlie Watson (R)
1965 George Sutton, If 22 1970 Jay Bevis (R) 1966 Jack McCall, ss 27 1971 Jay Bevis (R) 1967 Rusty Adkins, 2b 27 Rusty Gerhardt (L) 1968 Don Russell, 3b 30 1972 Jay Bevis (R) 1969 Don Russell, 3b 42 1973 Jimmy Baker (R) 1970 Johnny Severs, cf 44 1975 Larry Meekins (R)	1945 1946 1947 1948 1950 1951 1952 1953 1954 1955 1956 1957 1958 1959 1960 1961 1962	H.H. Tyler, 2b June Pruitt, 1b Lynwood McMakin, 2b Leo Fisher, 2b Unavailable Roby Crouch, 1b Joe Murray, 1b Doug Kingsmore, cf Dick Swetenburg, 1b Jim O'Quinn, c Unavailable Doug Hoffman, cf Bailey Hendley, rf/p Doug Hoffman, cf Bailey Hendley, rf/p Dave Lynn, c Johnny Jones, cf	27 30 14 20 17 10 22 9 17 24 33 18 22 21	1952 1953 1954 1955 1956 1957 1958 1959 1960 1961 1962 1963 1964 1965 1966 1967	Player (Throws) Billy O'Dell (L) Billy O'Dell (L) Billy O'Dell (L) Leonard Humphries Leonard Humphries Harold Stowe (L) Harold Stowe (L) Harold Stowe (L) Jimmy Roller (R) Gene Harbeson (R) Tommy Lyon (L) Tommy Lyon (L) Tommy Chapman (I Charlie Watson (R) Pete Myers (R)
1966 Jack McCall, ss 27 1971 Jay Bevis (R) 1967 Rusty Adkins, 2b 27 Rusty Gerhardt (L) 1968 Don Russell, 3b 30 1972 Jay Bevis (R) 1969 Don Russell, 3b 42 1973 Jimmy Baker (R) 1970 Don Russell, 3b 35 1974 Larry Meekins (R) 1971 Johnny Severs, cf 44 1975 Larry Meekins (R)	1945 1946 1947 1948 1950 1951 1952 1953 1954 1955 1955 1955 1955 1958 1959 1960 1961 1962 1963	H.H. Tyler, 2b June Pruitt, 1b Lynwood McMakin, 2b Leo Fisher, 2b Unavailable Roby Crouch, 1b Joe Murray, 1b Doug Kingsmore, cf Dick Swetenburg, 1b Jim O'Quinn, c Unavailable Doug Hoffman, cf Bailey Hendley, rf/p Doug Hoffman, cf Bailey Hendley, rf/p Dave Lynn, c Johnny Jones, cf	27 30 14 20 17 10 22 9 17 24 33 18 22 21 19	1952 1953 1954 1955 1956 1957 1958 1959 1960 1961 1962 1963 1964 1965 1966 1967 1968	Player (Throws) Billy O'Dell (L) Billy O'Dell (L) Billy O'Dell (L) Leonard Humphries Leonard Humphries (Harold Stowe (L) Harold Stowe (L) Jimmy Roller (R) Gene Harbeson (R) Tommy Lyon (L) Tommy Lyon (L) Tommy Chapman (I) Charlie Watson (R) Pete Myers (R) Tom Hudgins (R)
1967 Rusty Adkins, 2b 27 Rusty Gerhardt (L) 1968 Don Russell, 3b 30 1972 Jay Bevis (R) 1969 Don Russell, 3b 42 1973 Jimmy Baker (R) 1970 Don Russell, 3b 35 1974 Larry Meekins (R) 1971 Johnny Severs, cf 44 1975 Larry Meekins (R)	1945 1946 1947 1948 1949 1950 1951 1952 1953 1954 1955 1955 1955 1955 1959 1959 1960 1961 1962 1963 1964	H.H. Tyler, 2b June Pruitt, 1b Lynwood McMakin, 2b Leo Fisher, 2b Unavailable Roby Crouch, 1b Joe Murray, 1b Doug Kingsmore, cf Dick Swetenburg, 1b Jim O'Quinn, c Unavailable Doug Hoffman, cf Bailey Hendley, rf/p Doug Hoffman, cf Bailey Hendley, rf/p Dave Lynn, c Johnny Jones, cf Johny Jones, cf Jack McCall, ss	27 30 14 20 17 10 22 9 17 24 33 18 22 21 19 20	1952 1953 1954 1955 1956 1957 1958 1960 1961 1962 1963 1964 1965 1966 1967 1968 1969	Player (Throws) Billy O'Dell (L) Billy O'Dell (L) Billy O'Dell (L) Leonard Humphries (Harold Stowe (L) Harold Stowe (L) Harold Stowe (L) Jimmy Roller (R) Gene Harbeson (R) Tommy Lyon (L) Tommy Lyon (L) Tommy Chapman (I) Charlie Watson (R) Pete Myers (R) Tom Hudgins (R) Jay Bevis (R)
1968 Don Russell, 3b 30 1972 Jay Bevis (R) 1969 Don Russell, 3b 42 1973 Jimmy Baker (R) 1970 Don Russell, 3b 35 1974 Larry Meekins (R) 1971 Johnny Severs, cf 44 1975 Larry Meekins (R)	1945 1946 1947 1948 1949 1950 1951 1952 1953 1954 1955 1956 1957 1958 1959 1960 1961 1962 1963 1964	H.H. Tyler, 2b June Pruitt, 1b Lynwood McMakin, 2b Leo Fisher, 2b Unavailable Roby Crouch, 1b Joe Murray, 1b Doug Kingsmore, cf Dick Swetenburg, 1b Jim O'Quinn, c Unavailable Doug Hoffman, cf Bailey Hendley, rf/p Doug Hoffman, cf Bailey Hendley, rf/p Dave Lynn, c Johnny Jones, cf Johnny Jones, cf Johnny Jones, cf Johnny Jones, cf	27 30 14 20 17 10 22 9 17 24 33 18 22 21 19 20 22	1952 1953 1954 1955 1956 1957 1958 1959 1960 1961 1962 1963 1964 1965 1966 1967 1968 1969 1970	Player (Throws) Billy O'Dell (L) Billy O'Dell (L) Billy O'Dell (L) Leonard Humphries Leonard Humphries (Harold Stowe (L) Harold Stowe (L) Harold Stowe (L) Jimmy Roller (R) Gene Harbeson (R) Gene Harbeson (R) Tommy Lyon (L) Tommy Lyon (L) Tommy Chapman (I) Charlie Watson (R) Pete Myers (R) Tom Hudgins (R) Jay Bevis (R)
1969 Don Russell, 3b 42 1973 Jimmy Baker (R) 1970 Don Russell, 3b 35 1974 Larry Meekins (R) 1971 Johnny Severs, cf 44 1975 Larry Meekins (R)	1945 1946 1947 1948 1949 1950 1951 1953 1954 1955 1956 1957 1958 1959 1960 1961 1962 1963 1964 1965	H.H. Tyler, 2b June Pruitt, 1b Lynwood McMakin, 2b Leo Fisher, 2b Unavailable Roby Crouch, 1b Joe Murray, 1b Doug Kingsmore, cf Dick Swetenburg, 1b Jim O'Quinn, c Unavailable Doug Hoffman, cf Bailey Hendley, rf/p Doug Hoffman, cf Bailey Hendley, rf/p Dave Lynn, c Johnny Jones, cf Johnny Jones, cf Johnny Jones, cf Johnny Jones, cf Jack McCall, ss	27 30 14 20 17 10 22 9 17 24 33 18 22 21 19 20 22 27	1952 1953 1954 1955 1956 1957 1958 1959 1960 1961 1962 1963 1964 1965 1966 1967 1968 1969 1970	Player (Throws) Billy O'Dell (L) Billy O'Dell (L) Billy O'Dell (L) Leonard Humphries Leonard Humphries (Harold Stowe (L) Harold Stowe (L) Harold Stowe (L) Jimmy Roller (R) Gene Harbeson (R) Tommy Lyon (L) Tommy Chapman (I) Tommy Chapman (I) Charlie Watson (R) Charlie Watson (R) Pete Myers (R) Jay Bevis (R) Jay Bevis (R)
1970 Don Russell, 3b 35 1974 Larry Meekins (R) 1971 Johnny Severs, cf 44 1975 Larry Meekins (R)	1945 1946 1947 1948 1949 1951 1952 1953 1954 1955 1956 1957 1958 1959 1960 1961 1962 1963 1965 1966 1965	H.H. Tyler, 2b June Pruitt, 1b Lynwood McMakin, 2b Leo Fisher, 2b Unavailable Roby Crouch, 1b Joe Murray, 1b Doug Kingsmore, cf Dick Swetenburg, 1b Jim O'Quinn, c Unavailable Doug Hoffman, cf Bailey Hendley, rf/p Doug Hoffman, cf Bailey Hendley, rf/p Dave Lynn, c Johnny Jones, cf Jach McCall, ss Rusty Adkins, 2b	27 30 14 20 17 10 22 9 17 24 33 18 22 21 19 20 22 27 27	1952 1953 1954 1955 1956 1957 1958 1959 1960 1961 1962 1963 1964 1965 1966 1967 1968 1969 1970	Player (Throws) Billy O'Dell (L) Billy O'Dell (L) Billy O'Dell (L) Leonard Humphries Leonard Humphries Leonard Humphries (Harold Stowe (L) Harold Stowe (L) Harold Stowe (L) Jimmy Roller (R) Gene Harbeson (R) Tommy Lyon (L) Tommy Lyon (L) Tommy Chapman (L) Tommy Chapman (R) Charlie Watson (R) Pete Myers (R) Jay Bevis (R) Jay Bevis (R) Rusty Gerhardt (L)
1971 Johnny Severs, cf 44 1975 Larry Meekins (R)	1945 1946 1947 1948 1949 1950 1951 1951 1955 1956 1957 1958 1959 1960 1961 1962 1963 1964 1965 1966 1967	H.H. Tyler, 2b June Pruitt, 1b Lynwood McMakin, 2b Leo Fisher, 2b Unavailable Roby Crouch, 1b Joe Murray, 1b Doug Kingsmore, cf Dick Swetenburg, 1b Jim O'Quinn, c Unavailable Doug Hoffman, cf Bailey Hendley, rf/p Doug Hoffman, cf Bailey Hendley, rf/p Dave Lynn, c Johnny Jones, cf Jack McCall, ss George Sutton, If Jack McCall, ss Rusty Adkins, 2b Don Russell, 3b	27 30 14 20 17 10 22 9 17 24 33 18 22 21 19 20 22 27 27 30	1952 1953 1954 1955 1956 1957 1958 1959 1960 1961 1962 1963 1964 1965 1966 1967 1968 1969 1970 1971	Player (Throws) Billy O'Dell (L) Billy O'Dell (L) Billy O'Dell (L) Leonard Humphries Leonard Humphries Leonard Humphries (Harold Stowe (L) Harold Stowe (L) Harold Stowe (L) Jimmy Roller (R) Gene Harbeson (R) Tommy Lyon (L) Tommy Lyon (L) Tommy Chapman (L) Tommy Chapman (R) Charlie Watson (R) Pete Myers (R) Tom Hudgins (R) Jay Bevis (R) Rusty Gerhardt (L) Jay Bevis (R)
	1945 1946 1947 1948 1949 1950 1951 1952 1953 1954 1955 1956 1955 1956 1960 1961 1962 1963 1964 1965 1966 1967 1968	H.H. Tyler, 2b June Pruitt, 1b Lynwood McMakin, 2b Leo Fisher, 2b Unavailable Roby Crouch, 1b Joe Murray, 1b Doug Kingsmore, cf Dick Swetenburg, 1b Jim O'Quinn, c Unavailable Doug Hoffman, cf Bailey Hendley, rf/p Doug Hoffman, cf Bailey Hendley, rf/p Dave Lynn, c Johnny Jones, cf Johnny Jones, cf Jack McCall, ss George Sutton, lf Jack McCall, ss Rusty Adkins, 2b Don Russell, 3b	27 30 14 20 17 10 22 9 17 24 33 18 22 21 19 20 22 27 27 27 30 42	1952 1953 1954 1955 1956 1957 1958 1959 1960 1961 1962 1963 1964 1965 1966 1967 1968 1969 1970 1971	Player (Throws) Billy O'Dell (L) Billy O'Dell (L) Billy O'Dell (L) Leonard Humphries (Harold Stowe (L) Harold Stowe (L) Harold Stowe (L) Jimmy Roller (R) Gene Harbeson (R) Tommy Lyon (L) Tommy Lyon (L) Tommy Chapman (I Charlie Watson (R) Charlie Watson (R) Dete Myers (R) Jay Bevis (R)
	1945 1946 1947 1948 1949 1950 1951 1952 1953 1954 1955 1956 1955 1956 1957 1958 1960 1961 1962 1963 1964 1965 1964 1965 1967 1968 1969 1970	H.H. Tyler, 2b June Pruitt, 1b Lynwood McMakin, 2b Leo Fisher, 2b Unavailable Roby Crouch, 1b Joe Murray, 1b Doug Kingsmore, cf Dick Swetenburg, 1b Jim O'Quinn, c Unavailable Doug Hoffman, cf Bailey Hendley, rf/p Doug Hoffman, cf Bailey Hendley, rf/p Dave Lynn, c Johnny Jones, cf Jack McCall, ss George Sutton, lf Jack McCall, ss Rusty Adkins, 2b Don Russell, 3b Don Russell, 3b	27 30 14 20 17 10 22 9 17 24 33 18 22 21 19 20 22 27 27 30 42 35	1952 1953 1954 1955 1956 1957 1958 1959 1960 1961 1962 1963 1964 1965 1966 1967 1968 1969 1970 1971 1972 1973 1974	Player (Throws) Billy O'Dell (L) Billy O'Dell (L) Billy O'Dell (L) Leonard Humphries Leonard Humphries (Harold Stowe (L) Harold Stowe (L) Harold Stowe (L) Jimmy Roller (R) Gene Harbeson (R) Gene Harbeson (R) Tommy Lyon (L) Tommy Lyon (L) Tommy Chapman (I) Charlie Watson (R) Pete Myers (R) Jay Bevis (R) Jay Bevis (R) Jay Bevis (R) Rusty Gerhardt (L) Jay Bevis (R) Larry Meekins (R)
	1945 1946 1947 1948 1949 1950 1951 1952 1953 1954 1955 1956 1957 1958 1960 1961 1962 1963 1964 1963 1964 1965 1966 1967 1968 1969 1970	H.H. Tyler, 2b June Pruitt, 1b Lynwood McMakin, 2b Leo Fisher, 2b Unavailable Roby Crouch, 1b Joe Murray, 1b Doug Kingsmore, cf Dick Swetenburg, 1b Jim O'Quinn, c Unavailable Doug Hoffman, cf Bailey Hendley, rf/p Doug Hoffman, cf Bailey Hendley, rf/p Doug Hoffman, cf Bailey Hendley, rf/p Dave Lynn, c Johnny Jones, cf Johnny Jones, cf Johnny Jones, cf Johnny Jones, cf Johnny Jones, cf Johnny Jones, cf Johnny Jones, cf Johns Jones, scf Back McCall, ss Rusty Adkins, 2b Don Russell, 3b Don Russell, 3b Johnny Severs, cf	27 30 14 20 17 10 22 9 17 24 33 18 22 11 20 22 27 27 30 42 35 44	1952 1953 1954 1955 1956 1957 1958 1959 1960 1961 1962 1963 1964 1965 1966 1967 1968 1969 1970 1971 1972 1973 1974	Player (Throws) Billy O'Dell (L) Billy O'Dell (L) Billy O'Dell (L) Leonard Humphries Leonard Humphries (Harold Stowe (L) Harold Stowe (L) Harold Stowe (L) Harold Stowe (L) Gene Harbeson (R) Gene Harbeson (R) Tommy Lyon (L) Tommy Lyon (L) Tommy Chapman (I) Charlie Watson (R) Pete Myers (R) Tom Hudgins (R) Jay Bevis (R) Jimmy Baker (R) Larry Meekins (R)
	1945 1946 1947 1948 1949 1950 1951 1952 1953 1954 1955 1956 1957 1958 1960 1961 1962 1963 1964 1963 1964 1965 1966 1967 1968 1969 1970	H.H. Tyler, 2b June Pruitt, 1b Lynwood McMakin, 2b Leo Fisher, 2b Unavailable Roby Crouch, 1b Joe Murray, 1b Doug Kingsmore, cf Dick Swetenburg, 1b Jim O'Quinn, c Unavailable Doug Hoffman, cf Bailey Hendley, rf/p Doug Hoffman, cf Bailey Hendley, rf/p Doug Hoffman, cf Bailey Hendley, rf/p Dave Lynn, c Johnny Jones, cf Johnny Jones, cf Johnny Jones, cf Johnny Jones, cf Johnny Jones, cf Johnny Jones, cf Johnny Jones, cf Johns Jones, scf Back McCall, ss Rusty Adkins, 2b Don Russell, 3b Don Russell, 3b Johnny Severs, cf	27 30 14 20 17 10 22 9 17 24 33 18 22 11 20 22 27 27 30 42 35 44	1952 1953 1954 1955 1956 1957 1958 1959 1960 1961 1962 1963 1964 1965 1966 1967 1968 1969 1970 1971 1972 1973 1974	Player (Throws) Billy O'Dell (L) Billy O'Dell (L) Billy O'Dell (L) Leonard Humphries Leonard Humphries (Harold Stowe (L) Harold Stowe (L) Harold Stowe (L) Harold Stowe (L) Gene Harbeson (R) Gene Harbeson (R) Tommy Lyon (L) Tommy Lyon (L) Tommy Chapman (I) Charlie Watson (R) Pete Myers (R) Tom Hudgins (R) Jay Bevis (R) Jimmy Baker (R) Larry Meekins (R)

ar	Appearances Player (Throws)	App.
	Pitching	
12	Michael Johnson, 1b	50
)1)2	Michael Johnson, 1b	43
00	Patrick Boyd, of	44
~	Henrí Stanley, of	64
9	Jason Harris, 1b	64
8	Patrick Boyd, of	44
97	Matthew LeCroy, c	53
96	Gary Burnham, If	61
95	Gary Burnham, If	46
94	Mike Hampton, 3b	47
93	Billy McMillon, of	47
92	Kevin Northrup, of	51
91	Todd Stefan, ss	45
90	Brian Kowitz, of	44
39	Mike Couture, c	55
88	Bert Heffernan, c	*62
37	Bert Heffernan, c	45
86	Bert Heffernan, c	55
35	Bert Heffernan, c	45
34	Brooks Shumake, of	42
33	Frank Russ, 2b	36
32	Craig Roberson, 3b	48
31	Glenn Gallagher, cf	34
80	Neil Simons, cf	51
'9	Neil Simons, cf	49
8'	Steve Nilsson, 1b	47
7	Steve Nilsson, 1b	45
6	Kurt Seibert, ss	50
'5	Kurt Seibert, ss	39

Appearances				
Year	Player (Throws) A	pp.		
1952	Billy O'Dell (L)	10		
1953	Billy O'Dell (L)	11		
1954	Billy O'Dell (L)	14		
1955	Leonard Humphries (R)	7		
1956	Leonard Humphries (R)	10		
1957	Harold Stowe (L)	9		
1958	Harold Stowe (L)	21		
1959	Harold Stowe (L)	19		
1960	Jimmy Roller (R)	14		
1961	Gene Harbeson (R)	12		
1962	Tommy Lyon (L)	13		
1963	Tommy Lyon (L)	14		
1964	Tommy Chapman (L)	12		
1965	Charlie Watson (R)	14		
1966	Charlie Watson (R)	15		
1967	Pete Myers (R)	16		
1968	Tom Hudgins (R)	13		
1969	Jay Bevis (R)	16		
1970	Jay Bevis (R)	20		
1971	Jay Bevis (R)	16		
	Rusty Gerhardt (L)	16		
1972	Jay Bevis (R)	17		
1973	Jimmy Baker (R)	18		
1974	Larry Meekins (R)	18		
1975	Larry Meekins (R)	14		
	Chuck Porter (R)	14		





Yearly Leaders



Nick Glaser

1976 Chuck Porter (R) Randy Quintrell (L) 15 Ron Musselman (R) 17 1977 1978 Dave Woessner (R) 20 1979 Mike Sullivan (R) 17 1980 Billy Trapp (R) 28 1981 Jimmy Key (L) 18 1982 Lee Wiles (R) 22 1983 Lynn Martin (R) 24 1984 John Pawlowski (R) 22 *22 1985 John Burnett (L) 1986 Mike Huggins (R) 22 1987 Phillip Lowery (R) 23 22 1988 Brian Barnes (L) Mike Milchin (L) 22 Jerome Santivasci (R) 22 1989 Jerome Santivasci (R) 27 1990 Ron Frazier (R) 24 1991 Eric Bradford (R) 25 1992 Aaron Jersild (L) 32 1993 Andy Taulbee (R) 30 1994 Scott Winchester (R) 28 1995 Scott Winchester (R) 33 1996 David Shepard (R) 27 Matt Additon (R) 24 1997 Scott Clackum (R) 24 1998 23 Scott Clackum (R) 1999 Matt Additon (R) 26 2000 Nick Glaser (R) 33 2001 Josh Cram(R) 28 2002 Tyler Lumsden (L) 27 Starts Year Player (Throws) GS 1952 Billy O'Dell (L) 7 1953 Billy O'Dell (L) 8 1954 Billy O'Dell (L) 11 1955 Leonard Humphries (R) 5 1956 Leonard Humphries (R) 7 1957 Harold Stowe (L) 1958 Harold Stowe (L) 15 1959 Harold Stowe (L) 9 1960 Dave Sprouse (R) 7 1961 Damon Vincent (R) 10 1962 Tommy Lyon (L) Dave Olson (R) 1963 Damon Vincent (R) 6 1964 Tommy Chapman (L) 11 1965 Tommy Chapman (L) 11 1966 Bill Parmer (R) 9 1967 Bill Parmer (R) 10 Tom Hudgins (R) 10 1968 1969 Rusty Gerhardt (L) 15 1970 Rusty Gerhardt (L) 14 1971 Rusty Gerhardt (L) 14 1972 Rusty Gerhardt (L) 12 1973 Steve Cline (R) 1974 Steve Cline (R) 13 1975 Chuck Porter (R) 13 Ron Musselman (R) 14 1976 Chuck Porter (R) 14 1977 Ron Musselman (R) 15



Jimmy Key





Matt Additon

1981 Glenn Martin (R)

1982 Lee Wiles (R)

1983 Lynn Martin (R)

1985 John Burnett (L)

1986 Mike Huggins (R)

1987 Phillip Lowery (R)

Jerome Santivasci (R)

Jerome Santivasci (R)

Scott Winchester (R)

1988 Mike Milchin (L)

1990 Eric Bradford (R)

1991 Eric Bradford (R)

1992 Aaron Jersild (L)

1994 Scott Winchester (R)

1995 Scott Winchester (R)

Matt Additon (R)

Scott Clackum (R)

1996 David Shepard (R)

1998 Scott Clackum (R)

2002 Thomas Boozer (L)

Year Player (Throws) 1952 Billy O'Dell (L)

1953 Billy O'Dell (L)

1954 Billy O'Dell (L)

1955 George Compton (R)

Harold Stowe (L)

Jimmy Roller (R)

Gene Harbeson (R)

Damon Vincent (R)

Tommy Chapman (L)

Tommy Chapman (L)

Greg Casey (R)

1965 Tommy Chapman (L)

Laval Johnson (L)

Pete Myers (R)

Bill Parmer (R)

1968 Bill James (R)

Charlie Watson (R)

1969 Dave Van Volkenburg (L)

1970 Rusty Gerhardt (L)

1971 Rusty Gerhardt (L)

1972 Rusty Gerhardt (L)

Steve Cline (R)

Steve Cline (R)

1975 Randy Quintrell (L)

1976 Chuck Porter (R)

1978 Mike Brown (R)

1979 Mike Sullivan (R)

1980 Mike Brown (R)

Lindsay Graham (R)

Ron Musselman (R)

1966 Charlie Watson (R)

1956 Johnny Drake (R)

1958 Harold Stowe (L)

1959 Harold Stowe (L)

1962 Tommy Lyon (L)

1960 Bailey Hendley (R)

Complete Games

1999 Matt Additon (R)

2000 Nick Glaser (R)

2001 Josh Cram (R)

1989

1993

1997

1957

1961

1963

1964

1967

1973

1974

1977

1984 John Pawlowski (R)



Kris Benson

7

*7

2

5

8

2

5

5

6

*9

5

3

2

2

1

4

7

2

2

1

1

1

2

2

1

1

1

1

1

2

1

2

1

1

1

1

1

2

SHO

1981 Jeff Gilbert (R)

1982 Jimmy Key (L)

1983 Jeff Gilbert (R)

1986 Bill Steele (R)

1987 Brian Barnes (L)

1988 Brian Barnes (L)

1989 Brian Barnes (L)

1990 Tim Parker (R)

1991 Jason Angel (R)

1992 Scott Miller (R)

1994 many

1993 Jason Dawsey (L)

1995 Jason Dawsey (L)

Matt White (L)

Matt White (L)

Shutouts

1996 Kris Benson (R)

1997 Ryan Mottl (R)

1998 Ryan Mottl (R)

1999 Ryan Mottl (R)

2000 Ryan Mottl (R)

2001 Steve Reba (R)

2002 Steve Reba (R)

Year Player (Throws)

1947 Joe Hazle (R)

1948 Nig Griffith (R)

1949 Bob Gaddis (R)

1953 Billy O'Dell (L)

1954 Billy O'Dell (L)

1957 Don Shealy (R)

Bob Hughes (L)

1951 No Individual Shutouts

1952 No Individual Shutouts

1955 No Individual Shutouts

1956 No Individual Shutouts

1958 No Individual Shutouts

Harold Stowe (L)

Jimmy Roller (R)

1961 No Individual Shutouts

1963 No Individual Shutouts

1965 Tommy Chapman (L)

Pete Myers (R)

Bill Parmer (R)

Alan Demarest (R)

Nelson Gibson (R)

Tom Hudgins (R)

Tom Hudgins (R)

Rusty Gerhardt (L)

1971 Dave Van Volkenburg (L)

Dave Van Volkenburg (L)

Bill James (R)

1969 Rusty Gerhardt (L)

1966 Charles Watson (R)

1967 Laval Johnson (L)

1968 John Curtis (L)

1962 Damon Vincent (R)

1964 Greg Casey (R)

1959 Bailey Hendley (R)

1950 Bill Ford (R)

Alan Botkin (L)

1984 Scott Parrish (R)

1985 George Stone (R)

15

22

24

18

*22

22

21

22

22

27

17

25

32

26

28

33

27

24

24

23

21

33

28

26

CG

4

6

9

3

3

4

8

4

2

2

4

4

5

2

2

6

5

3

2

2

2

2

4

7

*8

*6

6

3

3

*7

5

*11

*8


6

5

5

1970

1960



Mike Sullivan

1972	Lindsay Graham (R)	*3
1973	Lindsay Graham (R)	2
1974	Ty Cline (L)	2
1975	Randy Quintrell (L)	2
1976	Ron Musselman (R)	*4
1977	Tommy Qualters (R)	*3
1978	Mike Brown (R)	*2
	Mike Sullivan (R)	*2
1979	Mike Sullivan (R)	*2
1980	Mike Brown (R)	*2
	Bill Duke (R)	*2
1981	Jeff Gilbert (R)	1
	Jimmy Key (L)	1
1000	Scott Parrish (R)	1
1982	Jeff Gilbert (R)	2 *1
1983	Scott Parrish (R)	-
1984	Scott Parrish (R) John Pawlowski (R)	*2 2
1985 1986	No Individual Shutouts	2
1987	Alan Botkin (L)	2
1307	Oliver Whitaker (L)	2
1988	Alan Botkin (L)	1
1000	David Tripp (R)	1
1989	Brian Barnes (L)	1
	Ron Frazier (R)	1
1990	Tim Parker (R)	3
1991	Jason Angel (R)	*2
	Scott Miller (R)	*2
1992	No Individual Shutouts	
1993	No Individual Shutouts	
1994	No Individual Shutouts	
1995	Jason Dawsey (L)	2
1996	Kris Benson (R)	*4
1997	No Individual Shutouts	
1998	No Individual Shutouts	
1999	No Individual Shutouts	
2000	Ryan Mottl (R)	1
2001	Steve Reba (R)	1
2002	No Individual Shutouts	
	Wins	
Year	Player (Throws)	w
1952	Billy O'Dell (L)	5
1953	Billy O'Dell (L)	6
1954	Billy O'Dell (L)	*8
1955	Leonard Humphries (R)	3
1956	Johnny Drake (R)	4
1957	Harold Stowe (L)	3
1958	Harold Stowe (L) *	14
1959	Harold Stowe (L)	7
1960	Jimmy Roller (R)	5
1961	Damon Vincent (R)	5
1962	Tommy Lyon (L)	*7
1963	Greg Casey (R)	4
1964	Tommy Chapman (L)	6
1965	Bill Parmer (R)	5
	Charlie Watson (R)	5
1966	Charlie Watson (R)	6
1967	Bill Parmer (R)	*9
1968	Nelson Gibson (R)	7
1969	Dave Van Volkenburg (L)	9
1970	Rusty Gerhardt (L)	*9
1971	Rusty Gerhardt (L)	11

1978 Mike Sullivan (R)

Yearly Leaders





Andy Taulbee

7

9

9

8

8

*9

6

6

7

7

7

9

9

9

8

9

6

6

6

6

1972 Rusty Gerhardt (L) 1973 Steve Cline (R) *7 1974 Steve Cline (R) *9 1975 Chuck Porter (R) *8 1976 Chuck Porter (R) *12 1977 Ron Musselman (R) *12 1978 Mike Brown (R) 1979 Mike Sullivan (R) *10 1980 Mike Brown (R) 1981 Jeff Gilbert (R) Scott Parrish (R) 1982 Jeff Gilbert (R) Jimmy Key (L) *9 1983 Scott Parrish (R) Tim Rice (L) 1984 Scott Parrish (R) John Pawlowski (R) George Stone (R) 1985 John Pawlowski (R) George Stone (R) 1986 Bill Steele (R) 1987 Brian Barnes (L) *12 1988 Brian Barnes (L) *13 1989 Brian Barnes (L) *16 1990 Dave Tripp (R) 1991 Jason Angel (R) *14 1992 Scott Miller (R) 11 1993 Chad Phillips (L) 12 1994 Andy Taulbee (R) 12 1995 Jason Dawsey (L) 11 1996 Kris Benson (R) 14 1997 Ryan Mottl (R) 10 1998 Ryan Mottl (R) 1999 Matt Additon (R) Thomas Boozer (L) Chris Heck (L) Mike Paradis (R) 2000 Ryan Mottl (R) 10 2001 Steve Reba (R) 12 2002 Matt Henrie (R) 13 Steve Reba (R) 13

Innings Pitched

Year Player (Throws) IP 1952 Billy O'Dell (L) 56.0 1953 Billy O'Dell (L) 72.1 1954 Billy O'Dell (L) 91.1 1955 L. Humphries (R) 42.0 1956 Johnny Drake (R) 46.1 1957 Harold Stowe (L) 55.1 1958 Harold Stowe (L) 126.2 1959 Harold Stowe (L) 97.1 1960 Jimmy Roller (R) 71.2 1961 Damon Vincent (R) 61.1 1962 Tommy Lyon (L) 82.0 1963 Damon Vincent (R) 44.1 1964 Tommy Chapman (L) 89.1 1965 Tommy Chapman (L) 85.0 1966 Charlie Watson (R) 62.2 1967 Bill Parmer (R) 71.0 1968 Nelson Gibson (R) 62.0 1969 Dave Van Volkenburg (L) 92.1 1970 Rusty Gerhardt (L) *100.1



Ryan Mottl

1971 Rusty Gerhardt (L) *108.0 1972 Rusty Gerhardt (L) *85.0 1973 Lindsay Graham (R) 60.2 1974 Steve Cline (R) 102 2 1975 Chuck Porter (R) *81.1 1976 Chuck Porter (R) *119.0 1977 Ron Musselman (R) *117.1 1978 Mike Brown (R) 83.1 1979 Mike Sullivan (R) *91.0 1980 Jimmy Key (L) *111.1 1981 Jeff Gilbert (R) 102.1 1982 Jimmy Key (L) *116.0 1983 Scott Parrish (R) 62.2 1984 George Stone (R) 80.2 1985 George Stone (R) 127.1 1986 Bill Steele (R) 109.1 1987 Brian Barnes (L) 120.2 1988 Brian Barnes (L) *137.2 1989 Brian Barnes (L) *146.0 1990 Tim Parker (R) 97.0 1991 Jason Angel (R) 108.0 1992 Jason Angel (R) 105.1 1993 Andy Taulbee (R) 97 1 1994 Andy Taulbee (R) 114.2 Jason Dawsey (L) 1995 129.1 1996 Kris Benson (R) *156.0 1997 Rvan Mottl (R) 106.2 1998 Ryan Mottl (R) 101.0 1999 Ryan Mottl (R) 99.2 2000 Ryan Mottl (R) 107.0 2001 Steve Reba (R) 108.0 2002 Matt Henrie (R) 112.2 Steve Reba (R) 112.2 ERA Year Player (Throws) ERA 1953 Billy O'Dell (L) 1.36 1954 Billy O'Dell (L) 0.79 1955 Unavailable 1956 Johnny Drake (R) 2.56 1957 Harold Stowe (L) 3.58 1958 Harold Stowe (L) 2.35 1959 Harold Stowe (L) 1 58 1960 Jimmy Roller (R) 2.76 1961 Gene Harbeson (R) 3.31 1962 Tommy Lyon (L) 3.62 1963 Greg Casey (R) 2.66 1964 Bob Lowell (R) 2.41 1.80 1965 Tommy Chapman (L) 1966 Charlie Watson (R) 3.43 1967 Bill Parmer (R) 1.14 1968 John Curtis (L) 1.80 1969 Jay Bevis (R) *1.58 1970 Jay Bevis (R) 1.12 1971 Rusty Gerhardt (L) 2.17 1972 Rusty Gerhardt (L) 2.22 1973 Steve Cline (R) 2.12 1974 Steve Cline (R) 1.84 1975 Randy Quintrell (L) 1.50 1976 Ron Musselman (R) 2.11 1977 Brian Snyder (L) *1.19 1978 Tommy Qualters (L) *0.79 1979 Mike Sullivan (R) *1.98



and an international and

Harold Stowe

*2.24

3.25

2.79

2 25

2.20

3.89

3.12

2 54

1.98

1.36

2.97

*2.33

1.26

2.61

1.66

0.59

*2.02

4.72

1.11

2.23

2.45

2.58

3 12

κ

81

108

*111

42

50

36

*126

*117

39

62

52

48

*83

100

72

71

45

*99

*111

*111

61

68

*69

67

78

107

63

79

77

58

94

42

57

93

53

*112

*140

1980 Bill Duke (R)

1981 Jeff Gilbert (R)

1982 Jimmy Key (L)

1983 Jeff Gilbert (R)

1987 Alan Botkin (L)

1990 Tim Parker (R)

1991 Jason Angel (R)

1992 Michael Holtz (L)

1994 Mike Holtz (L)

1997 Ryan Mottl (R)

1999 Chris Heck (L)

2000 Nick Glaser (R)

2001 Steve Reba (R)

2002 Matt Henrie (R)

Year Player (Throws)

1952 Billy O'Dell (L)

1953 Billy O'Dell (L)

1954 Billy O'Dell (L)

1956 Johnny Drake (R)

1957 Harold Stowe (L)

1959 Harold Stowe (L)

1960 Bailey Hendley (R)

1961 Damon Vincent (R)

1963 Damon Vincent (R)

1964 Tommy Chapman (L)

1965 Tommy Chapman (L)

1967 Charlie Watson (R)

1969 Rusty Gerhardt (L)

1970 Rusty Gerhardt (L)

1972 Rusty Gerhardt (L)

1973 Steve Cline (R)

1974 Steve Cline (R)

1975 Chuck Porter (R)

1978 Mike Sullivan (R)

1979 Mike Sullivan (R)

1980 Mike Brown (R)

1981 Jeff Gilbert (R)

1982 Jimmy Key (L)

1984 George Stone (R)

1985 George Stone (R)

1986 Brian Barnes (L)

1987 Brian Barnes (L)

1988 Brian Barnes (L)

1983 Tim Rice (L)

1976 Ron Musselman (R)

1977 Ron Musselman (R)

Rusty Gerhardt (L)

1968 Bill James (R)

Charlie Watson (R)

1962 Tommy Lyon (L)

1958

1966

1971

1955 Leonard Humphries (R)

Harold Stowe (L)

Strikeouts

1998 Scott Clackum (R)

1996

1993 Scott Winchester (R)

1995 Scott Winchester (R)

Kris Benson (R)

1984 Scott Parrish (R)

1985 George Stone (R)

1986 Oliver Whitaker (L)

1988 Jerome Santivasci (R)

1989 Jerome Santivasci (R)



Scott Winchester


Brian Snyder

1989	Brian Barnes (L)	*208	l
1990	Tim Parker (R)	90	۱
1991	Mike Kimbrell (R)	74	1
1992	Scott Miller (R)	85	1
1993	Andy Taulbee (R)	85	1
1994	Andy Taulbee (R)	103	1
1995	• • •	*133	1
1996	Kris Benson (R)	*204	1
1997	Ryan Mottl (R)	99	1
1998	Ryan Mottl (R)	96	1
1999	Mike Paradis (R)	87	1
2000	Ryan Mottl (R)	81	1
2001	Steve Reba (R)	103	1
2002	Steve Reba (R)	82	1
	Course		1
V	Saves	C	1
Year	Player (Throws)	Svs	1
1969	Jay Bevis (R)	6	1
1970	Jay Bevis (R)	5	1
1971	Jay Bevis (R)	4	1
1972	Jay Bevis (R)	5	1
1973	Jimmy Baker (R)	3	1
	Lindsay Graham (R)	3	1
1974	Larry Meekins (R)	6	1
1975	Larry Meekins (R)	3	1
	Tommy Qualters (R)	3	1
1976	Houston Matthews (R)		1
	Tommy Qualters (R)	2	1
	Randy Quintrell (L)	2	1
1977	Dave Woessner (R)	5	1
1978	Dave Woessner (R)	6	1
1979	Len Bradley (R)	5	1
1980	Len Bradley (R)	7	1
1981	Lynn Martin (R)	2	1
4000	Tim Rice (L)	2	1
1982	Roger Hackett (L)	2	1
	David Hess (R)	2	1
4000	Lee Wiles (R)	2	1
1983	Lynn Martin (R)	4	1
1984	John Pawlowski (R)	4 *4	1
1985	John Burnett (L) Chuck Baldwin (R)		1
1986		5	
1987 1988	Doug Marchal (R)	5 8	
1989	Mike Milchin (L) Jerome Santivasci (R)		
1989	Ron Frazier (R)	4	4
1990	Eric Bradford (R)	4	*
1991	Mike Holtz (L)	2	l r
	Scott Miller (R)	2	
	Chad Phillips (L)	2	S
1992	Aaron Jersild (L)	2	
1992	Scott Winchester (R)	10	
1993	Scott Winchester (R)	10	
1994 1995	Scott Winchester (R)	*14	
1995	David Shepard (R)	5	
1990	Matt Additon (R)	5	
1997	Scott Clackum (R)	*9	
1999	Chris Heck (L)	5	
2000	Nick Glaser (R)	*15	
2000	Josh Cram (R)	6	
	Paul Harrelson (R)	8	
		-	
			1

80	×	Batters Faced	
90	Year	Player (Throws)	BF
74	1960	Jimmy Roller (R)	289
85	1961	Damon Vincent (R)	286
85	1962	Tommy Lyon (L)	346
03	1963	Tommy Lyon (L)	198
33	1964	Tommy Chapman (L)	394
04	1965	Tommy Chapman (L)	364
99	1966	Charlie Watson (R)	276
96	1967	Bill Parmer (R)	290
87	1968	Nelson Gibson (R)	257
81	1969	Dave Van Volkenburg (L)	407
03	1970	Rusty Gerhardt (L)	410
82	1971	Rusty Gerhardt (L)	424
	1972	Lindsay Graham (R)	276
	1973	Steve Cline (R)	257
vs	1974	Steve Cline (R)	417
6	1975	Chuck Porter (R)	361
5	1976	Chuck Porter (R)	474
4	1977	Ron Musselman (R)	483
5	1978	Brian Snyder (L)	370
3	1979	Brian Snyder (L)	397
3	1980	Jimmy Key (L)	454
6	1981	Jeff Gilbert (R)	429
3	1982	Jimmy Key (L)	485
3	1983	Scott Parrish (R)	273
2	1984	George Stone (R)	327
2	1985	George Stone (R)	569
2	1986	Bill Steele (R)	481
5	1987	Brian Barnes (L)	523
6	1988	Brian Barnes (L)	598
5	1989	Brian Barnes (L)	*602
7	1990	Tim Parker (R)	417
2	1991	Jason Angel (R)	443
2	1992	Jason Angel (R)	454
2	1993	Andy Taulbee (R)	419
2	1994	Andy Taulbee (R)	489
2	1995	Jason Dawsey (L)	529
4	1996	Kris Benson (R)	*606
4	1997	Ryan Mottl (R)	479
*4	1998	Ryan Mottl (R)	441
5	1999	Ryan Mottl (R)	480
5	2000	Ryan Mottl (R)	451
8	2001	Steve Reba (R)	434
6	2002	Steve Reba (R)	437
4			
2	* - co	nference leader for sea	ason;
2	Note:	Bold denotes Cler	nson
2	single	-season record.	



NCAA Stat Rankings



Harold Stowe led the nation in appearances, innings pitched, strikeouts, and wins in the 1958 season.

Year 1958	Player/Team Harold Stowe Harold Stowe Harold Stowe Harold Stowe	Category Appearances Innings Pitched Strikeouts Wins	Figure 21 127 126 14	Rk 1 1 1
1959	Clemson	ERA	2.47	9
	Harold Stowe	Appearances	19	2
	Harold Stowe	Strikeouts/9 IP	10.9	12
1960	Clemson	Batting Average	.290	24
	Dave Lynn	HRs/Game	0.36	5
	Dave Lynn	Slugging %	.708	15
1962	Clemson	HRs/Game	1.6	1
	Clemson	Slugging %	.508	3
	Clemson	Batting Average	.313	4
	Clemson	Fielding %	.957	9
	Johnny Jones	Slugging %	.732 .439	8 10
1963	Johnny Jones Clemson	Batting Average Batting Average	.439	25
1963	Clemson	Fielding %	.262	20
1965	Clemson	Batting Average	.290	14
	Rusty Adkins	Batting Average	.444	5
	Jack McCall	HRs/Game	0.28	8
	Jack McCall	Slugging %	.670	16
	Rusty Adkins	Slugging %	.659	21
1966	Clemson	HRs/Game	1.28	1
	Clemson	Runs/Game	9.1	1
	Clemson	Slugging %	.502	1
	Clemson	Batting Average	.321	2
	Clemson	Fielding %	.958	16
	George Sutton	HRs/Game	0.38	3
	Jack McCall George Sutton	Doubles/Game RBIs/Game	0.41 1.34	4 6
	Lawton Cowart	HRs/Game	0.28	10
	Rusty Adkins	Triples/Game	0.20	10
	Lawton Cowart	RBIs/Game	1.10	13
1967	Clemson	Fielding %	.962	8
	Clemson	ERA	2.16	22
	Bill Parmer	ERA	1.14	13
	Bill Parmer	Wins	9	18
1971	Rusty Gerhardt	Wins	11	12
1975	Clemson	ERA	2.47	14
	Clemson	Fielding %	.961	17
	Denny Walling	RBIs/Game	1.58	1
	Denny Walling	Slugging %	.807	2
	Denny Walling	HRs/Game	0.34	4
4070	Denny Walling	Batting Average	.421	10
1976	Clemson	Fielding %	.967	8

	David Caldwell	Triples/Game	0.16
1977	Clemson	Fielding %	.967
	Clemson	Runs/Game	7.8
	Brian Snyder	ERA	1.20
	Ron Musselman	Wins	12
	Bill Foley	HRs/Game	0.27
1979	Clemson	Runs/Game	8.3
1980	Tim Teufel	RBIs/Game	1.43
1981	Greg Guin	Doubles/Game	0.37
1982	Clemson	Doubles/Game	2.19
1983	Clemson	ERA	3.48
1984	Clemson	ERA	2.99
1985	Clemson	Doubles/Game	1.96
1986	Clemson	Double Plays/Game	1.11
1987	Clemson	ERA	3.79
	Bill Spiers	Triples/Game	0.17
1988	Clemson	Doubles/Game	2.35
	Clemson	Steals/Game	2.76
1989	Clemson	ERA	3.23
	Brian Barnes	Strikeouts	208
	Brian Barnes	Strikeouts/9 IP	12.8
	Brian Barnes	Wins	16
	John Pawlowski	ERA	1.96
1990	Clemson	Runs/Game	7.94
	Brian Kowitz	Runs/Game	1.32
	Eric Macrina	RBIs/Game	1.30
	Eric Macrina	HRs/Game	0.34
	Joe DeBerry	RBIs/Game	1.17
1991	Clemson	Runs/Game	9.97
	Clemson	Winning %	.857
	Clemson	Wins	60
	Clemson	Doubles/Game	2.70
	Clemson	HRs/Game	1.59
	Clemson	Slugging %	.571
	Clemson	Batting Average	.341
	Clemson	Triples/Game	0.47
	Jason Angel	Wins	14
	Eric Macrina	HRs/Game	0.35
	Billy McMillon	Doubles/Game	0.40
	Jason Angel	ERA	2.33
	Eric Macrina	RBIs/Game	1.22
1992	Clemson	ERA	2.86
	Clemson	Winning %	.781
	Clemson	Steals/Game	2.05
	Paxton Briley	ERA	1.69
	Kevin Northrup	Steals/Game	0.73
	Andy Taulbee	ERA	2.27
1993	Clemson	Doubles/Game	2.20
	Clemson	Triples/Game	0.45
	Chad Phillips	Wins	12
	Scott Winchester	Saves	10
	Keith Williams	RBIs/Game	1.22



Jeff Baker ranked in the top 15 in the nation in home runs per game in both 2001 and 2002.

1994		Wins	57	1
	Clemson	Winning %	.760	5
	Clemson	ERA	3.46	21
	Shane Monahan	Hits	137	1
	Shane Monahan		97	1
	Andy Taulbee	Wins	12	14
	Shane Monahan	Runs/Game	1.29	15
4005	Shane Monahan	Batting Average	.415	21
1995	Clemson	Wins	54	2
	Clemson Clemson	Winning % ERA	.794 3.14	3 6
	Clemson	Double Plays/Game		6 7
	Clemson	Runs/Game	8.38	10
	Clemson	Slugging %	.495	17
	Clemson	Triples/Game	0.46	24
	Billy Koch	Strikeouts/9 IP	11.5	5
	Scott Winchester	Saves	14	6
	David Miller	Triples/Game	0.15	10
	Gary Burnham	Doubles/Game	0.41	23
1996	Clemson	ERA	3.03	1
	Clemson	Wins	51	4
	Clemson	Winning %	.750	11
	Clemson	Fielding %	.965	27
	Billy Koch	Strikeouts/9 IP	12.3	3
	Kris Benson	Wins	14	T-4
	Kris Benson	ERA	2.02	5
	Kris Benson	Strikeouts/9 IP	11.8	5
	Ken Vining	Strikeouts/9 IP	10.6	21
1997	Clemson	HRs/Game	1.48	25
	Clemson	Runs/Game	8.83	29
	Kurt Bultmann	Doubles/Game	0.52	4
	Matthew LeCroy	HRs/Game	0.38	25
1998	Clemson	Winning %	.729	13
	Clemson	Fielding %	.965	20
	Clemson	ERA	4.27	21
	Clemson	Runs/Game	8.97	32
	Scott Clackum	Saves	9	T-14
1999	Clemson	Doubles/Game	2.45	15
	Clemson	Runs/Game	8.87	17
	Clemson	Double Plays/Game		23
	Jason Harris	Walks/Game	0.93	T-24
	Henrí Stanley	Walks/Game	0.93	T-24
2000	Clemson	Winning %	.739	9
	Clemson	Fielding %	.969	13
	Clemson	ERA	3.99	19
	Clemson Nick Glaser	Triples/Game	0.41	21 T.C
		Saves Triples/Game	15	T-6 T-11
	Ryan Riley Casey Stone	Strikeouts/At Bats	0.13 1/18.1	1-11
2001	Clemson	HRs/Game	1.35	16
2001	Clemson	Fielding %	.968	19
	Clemson	Runs/Game	7.71	32
1	Jeff Baker	HRs/Game	0.38	T-7
	Steve Reba	Winning %	.800	19
	Jeff Baker	RBIs/Game	1.25	T-25
	Steve Reba	ERA	2.58	38
	Casey Stone	Strikeouts/At Bats	1/27.4	2
2002	Clemson	Winning %	.761	9
	Clemson	Fielding %	.971	9
	Clemson	HRs/Game	1.58	11
	Clemson	Slugging %	.533	12
	Clemson	Batting Average	.324	21
	Clemson	Runs/Game	8.2	22
	Clemson	Double Plays/Game	1.10	24
	Khalil Greene	Slugging %	.877	2
	Khalil Greene	Batting Average	.470	3
	Matt Henrie	Wins	13	T-4
	Steve Reba	Wins	13	T-4
	Khalil Greene	Doubles/Game	0.46	7
	Khalil Greene	Runs/Game	1.31	9
	Khalil Greene	HRs/Game	0.38	11
	Jeff Baker	HRs/Game	0.37	15
	Michael Johnson	HRs/Game	0.35	20
	Khalil Greene	RBIs/Game	1.28	22
	Jeff Baker Michael Johnson	RBIs/Game	1.28	23 24
	WICHAEL JUHINSON	Slugging %	.749	24

Note: Bold denotes led the nation.

Wins

Chuck Porter



All-America Tiger Stats



1991 20 15 3 2 0 1080 75 35 28 2.33 66 36 14-2 875 1975 36 125 21 35 7 4 2 23 1992 18 17 1 0 0 155 97 76 30 156 90 25-6 806 1976 50 1966 39 63 13 8 9 49 Jeff Baker, 3B Ist Team Baseball America, 2001; 1st Team Collegiate Baseball, 2001; 2nd Team ToeBsporting News, 2001; 2nd Team Baseball ABCA, 2001; Year G PS AB R H 2B BH TB RB 8B SO Avg. 1997 24 0 0 0 14 30 12 18 1997 2000 68-67 275 54 86 16 0 11 135 64 44 26 54 313 366 38 366 365 365 13 8 198 378.0 55 18	
Year G AB R H 22 12 13 14 18 15 30 6 7 15 30 6 16 9 1965 20 121 39 44 5 6 2 17 9 20 7 36 1995 66668 21 16 18 27 4 8 142 16 18 12 7 16 16 9 15 57 7 16 2 17 17 16 8 16 10 16 9 17 16 10 16 9 17 16 10 16 9 17 16 18 18 18 10 16 19 16 10 12 18 17 16 18 18 18 18 18 18 18 18 18 18 18 18 18 18 18 18	ty Adkins, OF/2B Gary Burnham, OF
1965 30 126 30 166 10 4 3 25 12 12 0 4.4 17 9 20 7 44 6 7 7 6 124 17 9 20 7 36 166 24 17 17 6 24 17 27 9 33 16 6 16 22 17 16 6 30 166 6 83 16 17 16 24 17 17 6 24 17 17 6 30 16 30 16 30 16 30 16 30 16 30 16 30 16 30 16 30 17 18 16 18 18 18 18 16 16 17 18 18 18 18 16 16 17 14 12 18 16 18 18 18 16 16 18 18 18 16 16 18 16 16 16 16	BCA, 1966; 1st Team ABCA, 1967 3rd Team NCBWA, 1995
1967 29 121 39 44 5 6 2 17 9 20 7 364 16 18 27 4 6 14 20 7 364 16 87 24 4 16 83 27 17 16 83 59 16 379 16 686 24 16 83 27 2 15 17 10 2 2 15 17 16 68 16 17 16 8 16 18 12 17 17 16 2 2 15 17 16 16 16 16 16 18 16 18 18 16 17 16 16 18	
1967 38 149 40 50 7 6 24 17 27 9 336 1986 68-88 241 62 72 24 4 6 100 65 85 109 56 85 109 68-88 241 62 77 10 29 44 4 6 100 10 10 20 12 14 14 20 215 77 10 29 444 20 20 10 </th <th></th>	
Totals 97 396 109 1097 6-4-64 226 83 104 23 24 15 16 24 44 20 24 44 20 45 47 41 20 45 45 47 41 20 45 47 41 20 44 20 44 20 44 20 44 20 44 20 44 20 44 20 44 20 44 20 44 44 20 44 20 44 20 44 20 44 20 44 46 46 43 46 43 44 46 46 46 46<	
Jason Angel, P Date massed America, 1991 Year G	
2nd Taum Basebail America, 1991 Pire G SO SO <th>Totals 213-213 795 215 270 77 10 29 454 209 10-22 157 105 .340</th>	Totals 213-213 795 215 270 77 10 29 454 209 10-22 157 105 .340
Year G G SC B VI P H R E R No B 481 49 21 657 36 128 137 7 4 28 38 HR R H 28 38 481 49 21 657 36 126 31 13 57 4 2 22 137 31 137 35 7 4 2 <th2< th=""> 3 3 3<!--</th--><th>•</th></th2<>	•
1990 10 1 0 0 142 14 8 8 491 14 9 241 667 56 25 21 35 147 31 0 1050 75 32 23 66 142 37 157 50 156 90 256 400 342 76 30 156 90 256 400 157 157 50 156 90 31 80 9 49 16 157 156 50 156 50 156 50 156 50 156 50 156 50 156 50 157 14 152 43 43 143 100 17 14 152 156 131 150 156 202 156 131 150 156 130 156 50 137 14 13 150 156 130 150 156 130 150 156 160 130 150 150 150 150 150 150 150 150 <	
1991 20 15 3 2 0 1080 15 35 7 4 2 23 64 03 42 64 93 76 3.00 156 90 256 .006 1976 50 156 39 63 162 21 35 7 4 2 23 66 36 64 93 266 506 507 1676 50 166 33 64 10 0 7 34 13 8 9 49 11 Team Baseball America, 2001; strit Team Collegiate Baseball, 1998; strit Team ABCA, 2001; 17 17 17 11 162 63 113 8 198 18 103 114 13 8 13 150 100 0 0 0 0 13 78.0 55 18 15 111 150 116 150 150 150 150 150 150 150 150 150 150 150 150 150 150 150 150 150 150 <th></th>	
Totals 48 33 4 2 0 228.0 195 97 76 3.00 156 90 25-6 .806 Jeff Baker, 3B Jeff Baker, 3B Jeff Baker, 3B Jeff Baker, 3B 103 141 30 12 18 160 101 147 141 162 43 46 10 0 7 34 Tat Eam Baseball America, 2001; 1st Team Chelgiate Baseball, 2001; 2nd Team Saeball ABCA, 2001; 177 141 162 63 103 144 13 166 Year G-S AB R H 28 181 R 180 80 AV 103 144 13 150 2001 60-60 233 66 13 2 2 177 141 162 44 73 13 150 2001 60-60 233 66 13 2 2 80 13 14 30 14 30 15 1.11 101 14 16 14 169 12 2 84 <th></th>	
Jeff Baker, 38 Tate mane Seckall America, 2001: 1at Team Collegiate Baseball, 2001: 2ard Team Nessbeall America, 2002; 1at Team Baseball America, 2002; 1at Team ACD, 1989; 3at Team ACD, 1998; 1at Team ACD, 1999; 1at Tea	
Jeff Baker, 3B Ist Team Baseball America, 2001; 3nd Team Sports Weekly, 2001; 2nd Team The Sporting News, 2001; 2nd Team Saeball ABCA, 2001; 2nd Team Collegiate Baseball, 2001; 2nd Team Collegiate Baseball, 2002 Sporting News, 2001; 2nd Team Step All ABCA, 2001; 178 Baseball, 2002 1798; 3d Team The Sporting Year G +S AB R H B BB S0 BB S0 AU 4 1398; 3d Team The Sporting Year G +S AB R H 2B BB S0 AVG. 1397 2d 0 0 0 13 78.0 55 11 Year G +S AB R H 2B 24 64 13 22.3 Totals 196 22 23 14 23 34 13 356 Totals 22 20 13 16 13 35 26 371 36 13 356 Totals 22.22 93 14	
1 st Team Baseball America, 2001; st Team Collegiate Baseball, 2001; 2nd Team Baseball America, 2002; ist Team NCBWA, 2002; sr d Team Collegiate Baseball, 4862, 489; sr d Team NCBWA, 2002; sr d Team Collegiate Baseball, 4987, 473 N = N = Sporting Year G P-S AB R H 28 N = N = Sporting N = Sporting N = Sporting Year G P-S AB R H 28 3B HR TB SB BB SO Arg. Year G P-S AB R H 28 3B HR TB SB BB SO Arg. Year G P-S AB R H 28 3B HR TB SB BB SO Arg. Year G P-S AB R H 28 SB HB SD Arg. SD S	
1 straam Baseball America, 2002; 1st Team NCBWA, 2002; 3rd Team Collegiate Baseball, 4merica, 2002; 1st Team NCBWA, 2002; 3rd Team Collegiate Baseball, 4merica, 1986; 1st Team Baseball America, 1996; 1st Team Baseball America, 1997; 1st Team NCCM, 1995 Visit Team Baseball America, 1996; 1st Team Baseball America, 1997; 1st Team NCBWA, 1999 Year G SC S H SV IP H R E R R SO BB NL PcL 1 10 1 1 1 1 1 1 1 1 1 1 1 1 1 1 1	
Baseball 2002 Year GPS AB H 2B BH T BR BS SO Avg. 1997 24 0 0 0 4 37.1 34 13 8 133 2000 66-67 275 56 86 13 2.2 21 17.7 75 54 86 13 2.2 21 17.7 75 54 83 369 0.0 0 </th <th></th>	
Year G.P.S A.B R H ZB BB RI BB BS DS D 0	
2000 68-67 275 54 86 16 0 11 135 64 44 26 54 313 76 0 0 0 0 0 13 76.0 55 18 13 150 2001 60-67 265 71 86 12 2 23 177 76 17.2.4 40 59 334 44 7 3 1 22 25 177 87 17.2.4 40 59 334 44 7 3 1 22 285 15 5 0 13 12 22 285 285 15 1 14 14 3 366 13 21 265 31 5 5 0 14 1984 51 194 31 69 15 1 9 45 33 17 26 345 1 36 377 188 78 18 78 14 139 54 14 139 54 141 139 54	
2020 68-67 265 71 86 12 2 2 17 87 17.24 40 59 334 Totais 1964 73 191 258 41 4 59 484 226 26-37 334 44 7 3 1 22 Chuck Baldwin, 1B/P 201 335 14 7 3 1 22 80 15 33 44 7 3 1 22 28 34 44 7 3 1 22 28 34 44 7 3 1 22 28 34 44 7 3 1 22 81 18 12 28 14 17 160 10 10 17 13 162 2 34 46 13 12 28 18 18 18 166 337 1985 52 20 43 66 15 1 9 45 33 16 63 337 17 13 33 14 <th>5</th>	5
Totals 196-194 773 191 258 41 4 59 484 22 62-37 98 151	13 2 23 172 75 5-9 38 38 .369
Chuick Baldwin, B/P Year G AB R H 2B 3B HR RBI SB BB SO Avg. 1984 51 144 31 69 12 3 44 7 3 1 22 1984 51 194 31 69 12 3 4 33 36 13 366 1985 62 22 39 66 12 3 4 33 36 13 366 Totals 228 935 177 311 62 8 29 184 16-23 61 86 337 Totals 228 935 177 311 62 8 29 184 16-23 61 86 337 Totals 239 935 177 311 62 8 9 10 17 10 17 17 17 17 Totals 239 95 11 10 17 15 10 10 17	
Chuck Baidwin, 1B/P 2nd Team Base/La (1986; 2nd Team Base/La (1987; 11 for 12 for 13 for 14 for 13 for 13 for 13 for 13 for 14 for 13 for 1	
2nd Team ABCA, 1986; znd Team Baseball America, 1986 14 Year G AB R H 2B 3B HR RI SB BB SO Aug 1984 51 194 31 69 12 3 0 33 46 13 13 356 1986 62 252 29 66 12 3 4 33 366 13 21 252 20 61 16 75 22 20 43 69 16 10 21 8 79 18 72 20 22 8 1 36 18 20 37 16 73 66 33 46 13 17 26 337 17 26 337 17 26 347 18 8 12 18 18 18 12 30 17 17 17 17 17 17 17 17 17 17 17 17 17 17 17 17 17 17 17	
1984 51 194 31 60 12 3 0 33 34 6 13 13 5.5 1985 62 252 39 66 12 3 4 33 3.6 13 21 266 245 34 8 15 1 9 45 3.3 17 26 345 73 16 16 2 34 16 26 345 17 21 22 4 0 23 6 13 13 21 26 345 17 26 345 17 21 16 1 17 17 14 16 23 17 21 17 17 17 17 139 53 56 33 17 24 33 34 61 35 61 35 130 141 139 54 130 17 17 17 17 17 17 17 17 17 17 17 17 17 17 17 17 17 133	
1985 62 222 39 66 12 3 4 33 3.6 13 21 2.62 1986 63 289 64 107 23 1 16 73 6.8 18 26 3.73 15 16 17 16 10 17 10 10 17 10 10 17 10 <th></th>	
1986 63 289 64 107 23 1 16 73 6-8 18 26 .370 1987 52 200 43 69 15 1 9 45 3-3 17 26 .345 Totals 202 935 177 311 62 8 29 45 3-33 17 26 .345 Totals 23 17 71 62 8 29 45 13-3 16 8 .345 Totals 247 1 16 1 0 12 2 6 13-1 14 10-1 10 17 10 17 13 54 16-23 61 8 .370 13-3 14 6 .370 143 35 197 13 15 12 14 3 17 13 14 13 13 14 6 13-2 600 13-2 600 13-2 600 13-2 16 13-2 16 13-2 17 13	
1987 52 200 43 69 15 1 9 45 3-3 17 26 .345 Totals 228 935 177 311 62 8 29 184 16-23 61 86 .337 Brian Barnes, P 2nd Team Baseball America, 1988; 1st Team ABCA, 1989; 1st Team Baseball America, 1989; 315 18 75 1 0 1 71.0 57 1 43 459 197 Year G GS CG S CG SH SV IP H R ER ERA SO BB W-L Pct. 1986 46 10 17.0 57 1 43 459 197 Year G GS CG S S I SV IP H R ER ERA SO BB W-L Pct. 1987 18 17 5 1 313 10.0 12.10 13.33 10.0 12.21 17.7 2.17 2.17 2.13 2.00 1 7.7.2 8.4 4.0	
Totals 228 935 177 311 62 8 29 184 16-23 61 86 .337 Brian Barnes, P 2nd Team Baseball America, 1988; 1st Team ABCA, 1989; 1st Team Baseball America, 1988; 1st Team ABCA, 1989; 1st Team Baseball America, 1988; 1st Team ABCA, 1989; 1st Team Baseball America, 1988; 1st Team ABCA, 1989; 1st Team Baseball America, 1988; 1st Team ABCA, 1989; 1st Team Baseball America, 1988; 1st Team ABCA, 1989; 1st Team Baseball America, 1988; 1st Team Baseball America, 1988; 1st Team Sov Dawsey, P/OF 1987 G GS CG SH SV IP H R<	
Brian Barnes, P 2nd Team Baseball America, 1988; 1st Team ABCA, 1989; 1st Team ABCA, 1989; 1st Team Baseball America, 1988; 1st Team ABCA, 1989; 1st Team Baseball America, 1988; 1st Team ABCA, 1989; 1st Team ABCA, 1980; 1st Team ABCA, 1986; 1st Team ABCA, 1986; 1st Team ABCA, 1996; 1st Team ABCA,	•
2nd Team Baseball America, 1988; 1st Team ABCA, 1989; 1st Team Baseball America, 1988; 1st Team ABCA, 1989; 1st Team Baseball America, 1986; 1st Team ABCA, 1989; 1st Team ABCA, 1989; 1st Team ABCA, 1989; 1st Team ABCA, 1996; 1st Team ABCA, 1996; 1st Team Baseball, 1996; 1st Team The Sporting News, 1999; 1st Team CBWA, 1996 191 68.68 256 79 98 22 0 17 17 77 1986 15 10 1 0 1 71.0 57 44 29 3.68 53 61 3-2 600 1987 18 17 5 1 0 10 12.2 17 51 3.31 140 62 12.3 800 17 78 78 78 78 78 78 78 78 78 77 77 77 77 77 77 77 79 2.9 73 707 78 62 2.0 1 77.2 85 4.0 2.12.1 10.1 2.9 10.1 2.9 10.2 2.8 10.2 2.8 10.2 2.8 10.3 2.7 8 2.0 17 17.1 17.7 17.7 17.7 17	
1989 Year G	
Year G G S G S IP H R ER SO BB W-L Pct. 1986 15 10 1 0 1 71.0 57 44 29 3.68 61 3.22 600 1987 18 17 5 1 0.10 112 61 12.3 800 1988 22 19 6 0 1 137.2 124 71 51 3.33 140 62 12.3 867 1983 27 8 2 0 1 77.2 85 43 35 4.06 2 1983 27 8 2 0 0 97.1 108 54 4.16 1995 151 199.0 97.1 108 54 4.16 199.5 151 199.0 97.1 101 53 40 2.78 199.5 151 199.0 191 9 1 1 10 1 85.0 84 40 2.90 2.10 2.03 35.1	
1987 18 17 5 1 0 120.2 109 50 41 3.06 112 61 12-3 .800 1988 22 19 6 0 1 137.2 124 71 51 3.33 140 62 12-3 .800 1988 22 19 6 0 1 137.2 124 71 51 3.33 140 62 12-3 .800 1989 23 19 9 1 1 146.0 87 52 36 66 16-3 .842 1993 78 2 0 17.7 78 4.0 2 129.1 101 53 40 2.78 Kris Benson, P Test Team Baseball ABCA, 1996; 1st Team NCBWA, 1996; 1st Team NCBWA, 1996; 1st Team NCBWA, 1996; 1st Team NCBWA, 1995; 1st Team NCBWA, 1995; 1st Team NCBWA, 1995; 1st Team NCBWA, 1995 Ptais Ptais <th></th>	
1988 22 19 6 0 1 137.2 124 71 51 3.33 140 62 13.2 .867 1989 23 19 9 1 1 14.60 87 52 36 2.22 208 66 16-3 .842 Totals 78 65 21 2 3 475.1 377 217 157 2.97 513 250 44-10 .815 Kris Benson, P ts team Baseball ABECA, 1996; 1st Team Baseball ABECA, 1996; 1st Team Baseball ABECA, 1996; 1st Team CBWA, 1996; 1st Team OCBWA, 1996 Year G GS CG S CG S H V P H R ER ERA S0 BB W-L Pct. 1994 17 14 1 0 165.0 109 47 35 2.02 204 27 14.2 .875 1996 19 19 7 4 0 165.0 109 47 35 2.02 2.04 2.7 17.4 2.8	
1989 23 19 9 1 1 146.0 87 52 36 2.22 208 66 16-3 .842 Totals 78 65 21 2 3 475.1 377 217 157 2.97 513 250 44-10 .815 Kris Benson, P Totals 78 65 21 1 14 14 0 0 97.1 108 51 45 4.16 Kris Benson, P Totals 66 CG SH V IP H R ER EXA SO BB W-L Pct. 1994 17 14 1 V IP H R ER EXA SO BB W-L Pct. 1995 14 14 V V 176.2 29 7.3 7.00 3 304.1 294 14 1319.2 268 139 103 2.90 356 79 29.8 .784 <	• • • • • • • • • • • • • • • • • • • •
Totals 78 65 21 2 3 475.1 377 217 157 2.97 513 250 44-10 .815 1 0 0 97.1 108 51 45 4.16 Kris Benson, P 1st Team Baseball ABCA, 1996; 1st Team Baseball America, 1996; 1st Team NCBWA, 1996; Year G GS CG SH SV IP H R ER ERA SO BB W-L Pct. 1996 19 17 14 1 0 1 85.0 109 23 3.77 277 3.50 1996 19 17 14 0 0 78.2 75 44 20 202 204 27 14-2 .875 Totals 50 47 8 4 1 319.2 268 139 103 2.90 356 79 29-8 .784 Patrick Boyd, OF 2nd Team Baseball America, 1999; 3rd Team NCBWA, 1999 Year 69-22 1 17	
Kris Berson, P Totals 62 42 7 0 3 304.1 294 147 120 3.55 Totals 62 42 7 0 3 304.1 294 147 120 3.55 Totals 62 42 7 0 3 304.1 294 147 120 3.55 Totals 62 42 7 0 3 304.1 294 147 120 3.55 Totals 62 42 7 0 3 304.1 294 147 120 3.55 Totals 62 42 7 0 3 304.1 294 147 120 3.55 Totals 62 42 7 0 3 304.1 294 147 120 3.55 Totals 62 42 7 0 3 304.1 294 147 120 3.55 Totals 62 42 7 0 3 304.1 294 147 120 3.55 Totals 62 42 7 0 3 304.1 294 147 120 3.55 Totals 62 42 7 0 3 304.1 294 147 120 3.55 Totals 62 42 7 0 3 3 04.1 294 147 120 3.55 Totals 62 42 7 0 0 3 304.1 294 147 120 3.55 Totals 62 42 7 0 0 3 304.1 294 147 120 3.55 Totals 10 0 1 850 84 88 40 4.24 73 29 73 70 23 8-3 .707 Totals 50 47 8 4 1 319.2 268 139 103 2.90 356 79 29-8 .784 Patrick Boych, OF Totals 190-189 757 194 258 36 HR TB RBI SB BE SO Avg. 1996 59-59 241 66 83 13 1 1 8 122 59 11.14 44 46 .344 Totals 190-189 757 194 258 56 6 28 410 178 49-63 133 148 .341 VEW/X.1999 Year GPS AB R H 28 3B HR TB RBI SB BE SO Avg.	
1st Team Baseball ABCA, 1996; 1st Team Baseball America, 1996; 1st Team NCBWA, 1996 Year G GS CG SH SV IP H R	1995 19 19 4 0 2 129.1 101 53 40 2.78 133 45 11-4 .733
Baseball, 1996; 1st Team The Sporting News, 1996; 1st Team NCBWA, 1996 Year G GS CG SH SV IP H R ER ERA SO BB W-L Pct. 1994 17 14 1 0 1 85.0 84 48 40 4.24 73 29 7.3 .700 1995 14 14 0 0 0 7.8.2 75 44 28 3.20 79 23 8-3 .727 1996 19 7 8 4 1 319.2 268 139 103 2.90 356 79 29-8 .754 Patrick Boyd, OF Znd Team Baseball America, 1999; 3rd Team NCBWA, 1999 Year GP-S AB R H 2B 3B HR TB RBI SB BB SO Avg. 1999 62-61 246 78 96 22 1 17 17 170 20-25 45 50 .390	•
Year G GS CG SH SV IP H R ER ERA SO BB W-L Pct. 1994 17 14 1 0 1 85.0 84 48 40 4.24 73 29 7-3 .700 1995 14 14 0 0 0 78.2 75 44 28 3.20 79 23 8-3 .727 1996 19 19 7 4 0 156.0 109 47 35 2.02 204 27 14-2 .875 Totals 50 47 8 4 1 319.2 268 139 103 2.90 356 79 29-8 .784 Patrick Boyd, OF 2nd Team Baseball America, 1999; 3rd Team NCBWA, 1999 Year GP-S AB R H 2B 3B HR TB RBI SB BS O Avg. 1998 59-59 241 66 83 13 1.8 122 59 11-14	
1995 14 14 0 0 0 78.2 75 44 28 3.20 79 23 8-3 .727 1996 19 19 7 4 0 156.0 109 47 35 2.02 204 27 14-2 .875 Totals 50 47 8 4 1 319.2 268 139 103 2.90 356 79 29-8 .784 Patrick Boyd, OF Chroad Baseball America, 1999; 3rd Team NCBWA, 1999 Year GP-S AB R H 2B 3B HR TB RBI SB BB SO Avg. 1998 59-59 241 66 83 13 1 8 122 59 11-14 44 46 .344 1999 62-61 246 78 96 22 1 17 170 20-25 45 50 .390 2000 69-69 270 50 79 21 4 3 <th></th>	
1996 19 19 7 4 0 156.0 109 47 35 2.02 204 27 14-2 .875 Totals 50 47 8 4 1 319.2 268 139 103 2.90 356 79 29-8 .784 Patrick Boyd, OF 2nd Team Baseball America, 1999; 3rd Team NCBWA, 1999 Year GP-S AB R H 2B 3B HR TB RBI SB BB SO Avg. 1998 59-59 241 66 83 13 1 8 122 59 11-14 44 46 .344 1999 62-61 246 78 96 22 1 17 170 20-25 45 50 .390 2000 69-69 270 50 79 21 4 3 117 49-63 133 148 .341 Lutream NCBWA, 1999 Year GP-S AB R H 2B <td< th=""><th></th></td<>	
Totals 50 47 8 4 1 319.2 268 139 103 2.90 356 79 29-8 .784 Patrick Boyd, OF 2nd Team Baseball America, 1999; 3rd Team NCBWA, 1999 Year GP-S AB R H 2B 3B HR TB RBI SB BB SO Avg. 1998 59-59 241 66 83 13 1 8 122 59 11.14 44 46 .344 1999 62-61 246 78 96 22 1 17 171 70 20-25 45 50 .390 2000 69-69 270 50 79 21 4 3 117 49 18-24 44 52 .293 Totals 190-189 757 194 258 56 6 28 410 178 49-63 133 148 .341 Lutream NCBWA, 1999 Year GP-S AB R<	
Patrick Boyd, UF 2nd Team Baseball America, 1999; 3rd Team NCBWA, 1999 Year GP-S AB R H 2B 3B HR TB RBI SB BB SO Avg. 1998 59-59 241 66 83 13 1 8 122 59 11-14 44 46 .344 1999 62-61 246 78 96 22 1 17 171 70 20-25 45 50 .390 2000 69-69 270 50 79 21 4 3 117 49 18-24 44 52 .293 Totals 190-189 757 194 258 56 6 28 410 178 49-63 133 148 .341 Lintram NCBWA, 1999 Year GP-S AB R H 2B 3B HR TB RBI SB BB SO Avg. 1996 63-55 194 34	
2nd Team Baseball America, 1999; 3rd Team NCBWA, 1999 Year GP-S AB R H 2B 3B HR TB RBI SB BB SO Avg. 1998 59-59 241 66 83 13 1 8 122 59 11-14 44 46 .344 1999 62-61 246 78 96 22 1 17 171 70 20-25 45 50 .390 2000 69-69 270 50 79 21 4 3 117 49 18-24 44 52 .293 Totals 190-189 757 194 258 56 6 28 410 178 49-63 133 148 .341 Lum NCBWA, 1999 Year GP-S AB R H 2B 3B HR TB RBI SB BB SO Avg. 1996 63-55 194 34 59 10 0 5 84	
Year GP-S AB R H 2B 3B HR TB RBI SB BB SO Avg. 1998 59-59 241 66 83 13 1 8 122 59 11-14 44 46 .344 1999 62-61 246 78 96 22 1 17 171 70 20-25 45 50 .390 2000 69-69 270 50 79 21 4 3 117 49 18-24 44 52 .293 Totals 190-189 757 194 258 56 6 28 410 178 49-63 133 148 .341 Extra bultmann, 2B/SS Zand Team NCBWA, 1999 Year GP-S AB R H 2B 3B HR TB RBI SB BB SO Avg. 1996 63-55 194 34 59 </th <th></th>	
1998 59-59 241 66 83 13 1 8 122 59 11-14 44 46 .344 1999 62-61 246 78 96 22 1 17 170 20-25 45 50 .390 2000 69-69 270 50 79 21 4 3 117 49 18-24 44 52 .293 Totals 190-189 757 194 258 56 6 28 410 178 49-63 133 148 .341 Kurt Bultmann, 2B/SS 2nd Team NCBWA, 1999 Year GP-S AB R H 2B 3B HR TB RB SB SO Avg. 1996 63-55 194 34 59 10 0 5 84 27 2-4 25 28 .304	
2000 69-69 270 50 79 21 4 3 117 49 18-24 44 52 .293 Totals 190-189 757 194 258 56 6 28 410 178 49-63 133 148 .341 Kurt Bultmann, 2B/SS 2nd Team NCBWA, 1999 Year GP-S AB R H 2B 3B HR TB RBI SB BB SO Avg. 1996 63-55 194 34 59 10 0 5 84 27 2-4 25 28 .304	13 1 8 122 59 11-14 44 46 .344
Totals 190-189 757 194 258 56 6 28 410 178 49-63 133 148 .341 Kurt Bultmann, 2B/SS 2nd Team NCBWA, 1999 Year GP-S AB R H 2B 3B HR TB RBI SB BB SO Avg. 1996 63-55 194 34 59 10 0 5 84 27 2-4 25 28 .304	
Kurt Bultmann, 2B/SS 2nd Team NCBWA, 1999 Year GP-S AB R H 2B 3B HR TB RBI SB BB SO Avg. 1996 63-55 194 34 59 10 0 5 84 27 2-4 25 28 .304	
2nd Team NCBWA, 1999 Year GP-S AB R H 2B 3B HR TB RBI SB BB SO Avg. 1996 63-55 194 34 59 10 0 5 84 27 2-4 25 28 .304	JU U 20 410 110 49-03 133 140 .341
Year GP-S AB R H 2B 3B HR TB RBI SB BB SO Avg. 1996 63-55 194 34 59 10 0 5 84 27 2-4 25 28 .304	Bultmann, 2B/SS
1996 63-55 194 34 59 10 0 5 84 27 2-4 25 28 .304	
1998 58-58 234 57 70 18 1 10 120 54 2-4 32 32 .299	
1999 68-68 272 73 89 23 2 12 152 72 6-7 46 40 .327	
Totals 249-241 953 233 306 82 4 43 525 214 13-20 133 142 .321	82 4 43 525 214 13-20 133 142 .321

Kurt Bultmann hit .327 with 12 homers and 72 RBIs in 1999, as he was an NCBWA Second-Team All-American. The 5'-8" middle infielder hit 43 career home runs and totaled 306 career hits.

17 Consecutive 40–Win Seasons

112

I

2003 Clemson Baseball

www.clemsontigers.com



3rd Team NCBWA 2000

Rusty Gerhardt, P

2nd Tea	2nd Team ABCA, 1971														
Year	G	GS	CG	IP	н	R	ER	ERA	SO	BB	W-L	Pct.			
1969	15	15	6	91.0	60	45	35	3.37	99	60	7-3	.700			
1970	16	14	8	100.1	47	27	20	1.79	111	51	9-4	.692			
1971	16	14	6	108.0	72	34	26	2.17	111	30	11-3	.786			
1972	12	12	6	85.0	75	26	21	2.22	61	22	7-4	.636			
Totals	59	55	26	384.1	254	132	102	2.39	382	163	34-14	.708			

Nick Glaser, P

JIU IEC		CDV	1 7, 2	000										
Year	G	GS	CG	SH	sv	IP	н	R	ER	ERA	SO	BB	W-L	Pct.
2000	33	0	0	0	15	40.1	38	16	11	2.45	40	29	0-2	.000
2001	18	3	0	0	1	41.1	45	20	18	3.92	44	10	4-3	.571
Totals	51	3	0	0	16	81.2	83	36	29	3.20	84	39	4-5	.444

Khalil Greene, SS

1st Team Baseball ABCA, 2002; 1st Team Baseball America, 2002; 1st Team Sports Weekly, 2002; 1st Team Collegiate Baseball, 2002; 1st Team NCBWA, 2002

Year	GP-S	AB	R	н	2B	3B	HR	ΤВ	RBI	SB	BB	so	Avg.
1999	69-68	274	58	98	20	1	8	144	69	9-12	31	58	.358
2000	69-69	269	59	98	24	3	5	143	64	12-16	42	39	.364
2001	63-63	241	55	73	18	2	12	131	52	17-21	24	41	.303
2002	71-71	285	93	134	33	1	27	250	91	17-18	46	22	.470
Totals	272-271	1069	265	403	95	7	52	668	276	55-67	143	160	.377

Mike Hampton, 3B

1st Team Collegiate Baseball, 1994; 1st Team NCBWA, 1994; 2nd Team Baseball America, 1994; 2nd Team ABCA, 1994

Year	GP-S	AB	R	н	2B	3B	HR	тв	RBI	SB	BB	SO	Avg.
1993	46-31	130	29	33	13	2	3	59	22	3-5	13	29	.254
1994	75-75	287	84	109	21	4	11	171	70	39-47	47	43	.380
Totals	121-106	417	113	142	34	6	14	230	92	42-52	60	72	.341

Bert Heffernan, C

1st Team ABCA, 1988													
Year	G	AB	R	н	2B	3B	HR	RBI	SB	BB	so	Avg.	
1985	65	245	60	85	13	2	9	49	9-13	45	38	.347	
1986	61	242	64	80	17	3	8	58	11-15	55	22	.331	
1987	65	242	68	81	15	3	4	41	13-19	45	32	.335	
1988	68	264	93	89	18	6	6	47	21-24	62	27	.337	
Totals	259	993	285	335	63	14	27	195	54-71	207	119	.337	

Matt Henrie, P

3rd Tea	3rd Team NCBWA, 2002														
Year	G	GS	CG	SH	sv	IP	н	R	ER	ERA	SO	BB	W-L	Pct.	
1999	5	0	0	0	0	3.1	6	5	5	13.50	1	6	0-0		
2001	18	10	0	0	2	67.2	59	32	23	3.06	54	24	6-3	.667	
2002	21	18	0	0	1	112.2	112	52	39	3.12	81	25	13-5	.722	
Totals	44	28	0	0	3	183.2	177	89	67	3.28	136	55	19-8	.704	


Doug Hoffman, OF

1st Tear	1st Team ABCA, 1959													
Year	AB	R	н	2B	3B	HR	RBI	SB	BB	SO	Avg.			
1957	60	11	9	3	1	2	6	2	14	17	.150			
1958	114	23	27	2	2	2	16	4	9	27	.237			
1959	105	31	33	3	5	4	25	11	33	22	.314			
Totals	279	65	69	8	8	8	47	17	56	66	.247			

	Michael Johnson, 1B														
2nd Te	2nd Team Baseball ABCA, 2002; 3rd Team Collegiate Baseball, 2002														
Year	Year GP-S AB R H 2B 3B HR TB RBI SB BB SO Avg.														
2000	44-32	121	27	37	9	2	3	59	27	2-4	13	34	.306		
2001	62-58	218	58	70	13	1	18	139	54	11-11	43	50	.321		
2002	71-71	263	62	101	19	1	25	197	81	11-14	50	46	.384		
Totals	177-161	602	147	208	41	4	46	395	162	24-29	106	130	.346		

Billy Koch, P

	,, .													
2nd Team NCBWA, 1996														
Year	G	GS	CG	SH	sv	IP	н	R	ER	ERA	SO	BB	W-L	Pct.
1994	16	14	1	0	1	78.0	72	57	40	4.62	75	34	4-2	.667
1995	16	14	0	0	0	87.0	70	45	36	3.72	111	37	7-2	.778
1996	19	16	2	0	1	111.2	73	46	39	3.14	152	60	10-5	.667
Totals	51	44	3	0	2	276.2	215	148	115	3.75	338	131	21-9	.700



Khalil Greene was the unanimous 2002 National Player-of-the-Year along with being named a first-team All-American by every publication.

	Brian Kowitz, OF													
2nd Team Baseball America, 1990														
Year G AB R H 2B 3B HR RBI SB BB SO Ave														
1988	60	179	30	49	16	1	2	21	16-19	20	21	.274		
1989	68	267	61	72	15	4	4	43	26-29	46	27	.270		
1990	66	253	87	102	22	6	3	60	34-42	44	20	.403		
Totals	194	699	178	223	53	11	9	124	76-90	110	68	.319		
1st Tea	Joe Landrum, P 1st Team ABCA, 1947													

Year	IP	н	R	ER	ERA	SO	BB	W-L	Pct.
1946	104.0	72	31	12	1.04	97	22	10-2	.833
1947	117.0	90	48	29	2.23	98	18	12-2	.857
Totals	221.0	162	79	41	2.18	195	40	22-4	.846

Matthew LeCroy, C

2nd Team Baseball ABCA, 1996; 2nd Team NCBWA, 1996; 1st Team Baseball America, 1997; 1st Team NCBWA, 1997; 2nd Team Baseball ABCA, 1997; 2nd Team Collegiate Baseball, 1997; 2nd Team The Sporting News, 1997

Year	GP-S	AB	R	н	2B	3B	HR	тв	RBI	SB	BB	SO	Avg.
1995	68-68	255	55	85	18	0	15	148	72	0-4	34	57	.333
1996	67-67	244	61	77	18	0	14	137	57	3-4	44	35	.316
1997	64-64	237	62	85	12	1	24	171	79	5-7	53	34	.359
Totals	199-199	736	178	247	48	1	53	456	208	8-15	131	126	.336

Dave Lynn, C

3rd Tea	3rd Team ABCA, 1960														
Year	G	AB	R	н	2B	3B	HR	RBI	SB	BB	so	Avg.			
1959	1	2	1	1	0	0	1	2	0	1	0	.500			
1960	22	89	21	32	3	2	8	31	1	8	10	.358			
1961	22	72	20	24	4	0	6	21	1	22	13	.333			
Totals	45	163	42	57	7	2	15	54	2	31	23	.350			

Eric Macrina, DH

2nd Te	2nd Team ABCA, 1991; 3rd Team Collegiate Baseball, 1991														
Year	GP-S	AB	R	н	2B	3B	HR	тв	RBI	SB	BB	SO	Avg.		
1988	25-11	46	8	8	3	0	3	20	6	1-1	8	10	.174		
1989	54-39	152	35	40	8	4	6	74	33	3-5	18	42	.263		
1990	53-50	189	38	64	11	1	18	131	69	1-2	24	44	.339		
1991	69-68	260	67	87	18	1	24	179	84	3-4	37	69	.335		
Totals	201-168	647	148	199	40	6	51	404	192	8-12	87	165	.308		
				Jiı	n M	cCo	llom	i, 1 B							

3rd Tea	3rd Team ABCA, 1985													
Year	G	AB	R	н	2B	3B	HR	RBI	SB	BB	SO	Avg.		
1982	56	186	41	50	9	2	11	37	1-2	26	30	.369		
1983	51	190	50	66	15	4	9	51	5-6	25	26	.347		
1984	55	203	53	71	13	2	11	54	7-7	32	25	.350		
1985	64	251	59	98	19	4	21	76	7-11	33	23	.390		
Totals	226	830	203	285	56	12	52	218	20-26	116	104	.343		



All-America Tiger Stats





Billy McMillon was an NCBWA First-Team All-American in 1993 when he hit .377. He went on to play in the Major Leagues.

Billy McMillon, OF/1B

	,,,,,,,														
1st Tea	1st Team NCBWA, 1993														
Year	GP-S	AB	R	н	2B	3B	HR	ΤВ	RBI	SB	BB	SO	Avg.		
1991	65-54	202	75	79	26	4	10	143	48	12-17	41	21	.391		
1992	32-31	113	34	42	8	3	4	68	27	6-11	21	22	.372		
1993	57-57	212	64	80	21	1	5	118	30	11-17	47	30	.377		
Totals	154-142	527	173	201	55	8	19	329	105	29-45	109	73	.381		

David Miller, 1B

2nd Team NCBWA, 1995; 2nd Team ABCA, 1995; 3rd Team Baseball America, 1995; 3rd Team Collegiate Baseball, 1995

Year	GP-GS	AB	R	́н	2B	3B	HR	тв	RBI	SB	BB	so	Avg.
1993	44-18	85	12	23	3	1	0	28	12	1-1	4	11	.271
1994	71-71	288	52	90	13	4	1	114	59	23-31	36	31	.313
1995	68-68	271	79	103	14	10	9	164	78	27-32	44	36	.380
Totals	183-157	644	143	216	30	15	10	306	149	51-64	84	78	.335

Shane Monahan, OF

1st Tea	am Baseb	all Am	erica,	1994	; 1st	Теа	m NC	BWA	, 1994	; 1st Te	am Al	BCA,	1994;
2nd Te	am Colleg	iate B	aseba	II, 199	94								
Year	GP-S	AB	R	н	2B	3B	HR	ΤВ	RBI	SB	BB	SO	Avg.
1993	65-65	253	64	94	15	7	9	150	64	17-21	20	49	.372
1994	75-75	330	97	137	23	9	11	211	53	23-31	36	33	.415
1995	67-67	273	82	106	22	5	12	174	52	21-28	44	37	.388
Totals	207-207	856	243	337	60	21	32	535	169	61-80	100	119	.394

Ryan Mottl, P

3rd Tea	m N	сви	VA, 1	998		,			,					
Year	G	GS	CG	SH	sv	IP	н	R	ER	ERA	SO	BB	W-L	Pct.
1997	16	16	2	0	0	106.2	113	63	56	4.72	99	33	10-3	.769
1998	16	16	1	0	0	101.0	101	62	54	4.81	96	31	9-4	.692
1999	19	17	1	0	0	99.2	120	82	68	6.14	84	53	4-8	.333
2000	21	19	2	1	0	107.0	103	52	44	3.70	81	28	10-4	.714
Totals	72	68	6	1	0	414.1	437	259	222	4.82	360	145	33-19	.635

				Ke	vin	Nor	thru	p, OF					
2nd Te	eam ABCA	A, 199	2; 2nc	l Tea	mВ	aseb	all A	meric	a, 199	2; 3rd	Team	Colle	egiate
Baseb	all, 1992												
Year	GP-S	AB	R	н	2B	3B	HR	ΤВ	RBI	SB	BB	SO	Avg.
1989	35-14	66	12	14	2	0	1	20	5	3-5	16	19	.212
1990	53-46	173	35	53	10	0	7	84	33	12-12	15	28	.306
1991	67-66	254	72	89	20	9	5	142	48	21-22	31	32	.350
1992	64-64	249	67	95	23	2	9	149	64	47-55	51	31	.382
Totals	219-190	742	186	251	55	11	22	395	150	83-94	113	110	.338
					Bill	v 0'	Dell	Р					

					вшу	0.0	en, P					
2nd Tea	ım AB	BCA, 1	954									
Year	G	GS	CG	IP	н	R	ER	ERA	BB	so	W-L	Pct.
1952	10	7	4	56.0	48	36	18	2.89	16	81	5-2	.714
1953	11	8	6	72.1	25	22	11	1.36	32	108	6-3	.667
1954	14	11	9	91.1	56	26	8	0.79	35	111	8-3	.727
Totals	35	26	19	219.2	129	84	37	1.51	83	300	19-8	.704

Chad Phillips, P/OF

						-	uu		ıрэ,	., 0.						
3rd Tea	m N	СВИ	VA, 1	993												
Year	G	GS	CG	SH	sv	I	P	н	R	ER	ERA	SO	BB	W-L	Pct.	
1990	15	0	0	0	0	25	.0	24	13	11	3.96	17	5	1-0	1.000	
1991	13	3	0	0	2	37	.2	40	23	16	3.82	25	16	1-0	1.000	
1992	13	1	0	0	3	34	.0	32	18	16	4.24	29	11	3-1	.750	
1993	16	15	1	0	0	90	.2	93	35	30	2.98	69	24	12-2	.857	
Totals	57	19	1	0	5	187	.1	189	89	73	3.51	140	56	17-3	.850	
Year	G	P-S	Α	в	R	н	2B	3B	HR	ΤВ	RBI	SE	3 BI	B SO	Avg.	
1990	;	38-9	4	4	6	13	5	0	0	18	4	1-1	1	8 4	.295	
1991	4	5-12	6	3	15	25	3	0	1	31	14	3-4	4 1	1 3	.397	
1992	43	3-40	15	2	25	44	8	3	2	64	24	6-	7	8 25	.288	
1993	4	0-20	4	2	5	12	3	0	1	18	5	0-0	0	15	.286	
Totals	16	6-81	30	1	51	94	19	3	4	131	47	10-12	22	8 37	.312	

Steve Reba, P

3rd Team Collegiate Baseball, 2001; 3rd Team ABCA, 2001; 2nd Team NCBWA, 2002; 3rd Team Baseball ABCA, 2002; 3rd Team Collegiate Baseball, 2002

G GS CG SH SV IP H R ER ERA SO BB Pct. Year W-L 7 0 0 0 56.2 78 49 47 1999 .555 21 7 46 45 34 5-4 2000 19 2 0 0 2 42.0 33 16 13 2.79 33 15 3-0 1.000 2001 18 17 2 1 0 108.0 84 39 31 2.58 33 15 12-3 .800 20 19 1 0 0 112.2 121 67 55 4.39 2002 82 44 13-4 .765 Totals 78 45 3 1 2 319.1 316 171 146 4.11 263 124 33-11 .750

Kurt Seibert, SS

3rd Tea	m AB	CA, 197	76									
Year	G	AB	R	н	2B	3B	HR	RBI	SB	BB	SO	Avg.
1974	28	95	22	30	3	2	0	13	4	17	9	.316
1975	43	153	48	49	8	2	0	13	21	39	17	.320
1976	44	160	43	55	5	2	2	13	13	50	12	.344
Totals	115	408	113	134	16	6	2	39	38	106	38	.321

					Bill S	Spier	s, SS					
1st Tea	ım The	Sporti	ng Nev	vs, 198	57							
Year	G	AB	R	н	2B	3B	HR	RBI	SB	BB	SO	Avg.
1985	47	171	31	65	10	1	0	22	9	9	10	.380
1986	62	258	73	83	11	5	12	53	35	35	40	.322
1987	64	252	65	73	13	11	5	44	16	31	26	.290
Totals	173	681	169	221	34	17	17	119	60	75	76	.325

Casey Stone, OF 3rd Team NCBWA, 2001 GP-S AB Year R H 2B 3B HR TB RBI SB BB SO Avg. 1998 45-15 86 18 23 3 1 0 28 14 2-2 8 12 .267 1999 49-24 104 22 25 4 0 29 17 7-9 18 9 .240 0 117 .357 2000 69-69 272 65 97 11 51 25-30 23 15 3 1 2001 62-62 274 63 103 17 2 2 130 49 25-30 13 10 .376 Totals 225-170 736 168 248 35 6 3 304 131 59-71 46 62 .337

					Tim	Teufe	el, 2B					
1st Tea	m The	Sporti	ng Nev	vs, 198	0							
Year	G	AB	R	н	2B	3B	HR	RBI	SB	BB	SO	Avg.
1979	55	197	58	69	14	3	13	50	13	29	32	.350
1980	46	168	44	65	16	1	11	66	13	43	14	.387
Totals	101	365	102	134	30	4	24	116	26	72	46	.367
							_					
					Ken	Vini	na. P					

3rd Tea	mΒ	asek	oall A	mer	ica, 1	996; 3r	d Tear	n NC	BWA,	1996					
Year	G	GS	CG	SH	sv	IP	н	R	ER	ERA	SO	'BB	W-L	Pct.	
1994	20	1	0	0	0	40.1	39	22	18	4.02	45	18	3-0	1.000	
1995	22	9	0	0	2	69.0	53	29	26	3.39	78	25	4-0	1.000	
1996	19	16	3	2	0	115.0	92	43	38	2.97	135	38	10-3	.769	
Totals	61	26	3	2	2	224.1	184	94	82	3.29	258	81	17-3	.850	

Denny Walling, OF

1st Tea	m The	Sportin	ng New	s, 197	'5							
Year	G	AB	R	н	2B	3B	HR	RBI	SB	BB	SO	Avg.
1975	38	140	46	59	9	3	13	60	11	31	12	.421
				Sc	ott W	/inch	ester	. P				

1st Tea 1995	m AE	BCA,	199	5;1st	Tear	n Colleg			,		d Tean	n Base	eball An	ierica,
Year	G	GS	CG	SH	sv	IP	н	R	ER	ERA	SO	BB	W-L	Pct.
1993	26	0	0	0	10	48.1	36	22	14	2.61	42	16	4-1	.800
1994	28	0	0	0	10	38.2	30	10	8	1.86	38	15	5-2	.714
1995	33	0	0	0	14	45.2	23	5	3	0.59	42	16	4-2	.667
Totals	87	0	0	0	34	132.2	89	37	25	1.70	122	47	13-5	.722

ACC Academic Honor Roll



David Wrenn

1957	Carol Brown
	Sam Gambrell
	Harold Lingerfelt
1959	Clayton Lowder
1960	David Sprouse
1961	David Sprouse
1962	Damon Vincent
1963	Greg Casey
	Elmo Lam
	Damon Vincent David Wrenn
1965	David Wrenn David Wrenn
1965	John Dinneen
1900	Jack McCall
	Pete Myers
1967	Bill Bonekat
1007	John Dinneen
	Bob Lowell
	Pete Myers
	Bill Parmer
	Keith Waters
	Charlie Watson
1968	Bill Bonekat
	Nelson Gibson
1969	Bill Bonekat
	Dave Monjot
1971	Lindsay Graham
1972	Pat Fitzsimmons
1973	Pete Hendricks Pat Fitzsimmons
1975	Charlie Ing
	Randy Quintell
	Pete Sampson
1974	Terry Armstrong
	Charlie Ing
	Randy Quintrell
	Pete Sampson
1975	Chuck Porter
	Randy Quintrell
1976	David Beasley
	Steve Nilsson
	Chuck Porter
	Randy Quintrell
1977	Steve Nilsson
	Randy Quintrell
1070	Billy Trapp
1978	Alan Hoover Steve Nilsson
1979	Alan Armour
1513	Jody Burttram
	Doug Gray
	Billy Trapp



Jeff Gilbert

1980	Greg Guin Neil Simons
	Billy Trapp
1981	Alan Armour
1301	Jody Burttram
	Jeff Gilbert
	Mike Mahoney
1982	Jeff Gilbert
1302	Frank Russ
	Craig Roberson
1983	Jeff Gilbert
	Tom Mallon
	Craig Roberson
1984	Derek Spears
	George Stone
	Oliver Whitaker
1985	Burke Fairey
	Jeff Kerr
	Bill Spiers
	George Stone
1986	George Stone
	Jeff Frazier
	Doug Marchal
1987	Doug Marchal
	Randy Mazey
	Tim Parker
	Bill Spiers
	Oliver Whitaker
1988	Brian Kowitz
	Randy Mazey
	Tim Parker
	Jerome Santivasci
1989	Alan Botkin
	Jerome Santivasci
1990	Fred Daniels
	Brian Kowitz
	Tim Parker
	Michael Spiers
	David Tripp
1991	Jim Anderson
	Fred Daniels
	Jeff Miller
	Jeff Morris
4000	Michael Spiers
1992	Fred Daniels
	Jamie Eggleston Billy McMillon
	Scott Melzer
	Jeff Miller
	Jeff Morris
	Andy Taulbee



Paul Galloway

1993 Jason Dawsey Mike Evdenberg Paul Gallowav Jeff Keppen Scott Melzer Hoby Mork Jeff Morris Andy Taulbee 1994 Eric DeMoura Jamie Eggleston Mike Eydenberg Paul Galloway Jeff Keppen Andv Taulbee 1995 Eric DeMoura Jamie Eggleston Paul Galloway Scott Winchester 1996 Derek Borgert Eric DeMoura Paul Galloway Brian Holstad Bryan Schroeder Rodney Williams 1997 Brian Adams Darren Adams Derek Borgert Eric DeMoura Jeff Kane Matthew LeCroy Ryan Mottl Mike Paradis Bryan Schroeder Brian Werner 1998 Darren Adams Derek Borgert Mike Calitri Donovan Harrison Justin Singleton Derek Borgert 1999 Mike Calitri Jesse Douglass Brian Ellis Mike Paradis Grant Redding Doug Roper Justin Singleton Henrí Stanley Jeff Vessell



Khalil Greene

2000 Chad Bendinelli Khalil Greene Paul Harrelson Matthew Henrie Brian Holstad B.J. LaMura Spencer Lindsav Mike Proto Jarrod Schmidt Justin Singleton Henri Stanley Casey Stone Jeff Baker 2001 Chad Coder Nick Glaser Khalil Greene Ryan Hub Steven Jackson Michael Johnson Ryan Klosterman B.J. LaMura Mike Proto Jon Smith Casey Stone 2002 Jeff Baker Chad Coder Josh Cribb Jess Easterling Kyle Frank Zane Green Khalil Greene Paul Harrelson Rvan Hub Steven Jackson Michael Johnson Ryan Klosterman B.J. LaMura Gene Pierce **Daniel Pritchard** Jarrod Schmidt






Eric DeMoura

Four-Time Recipients Randy Quintrell ... 1974-77 Paul Galloway 1993-96 Eric DeMoura 1994-97 Derek Borgert 1996-99

Three-Time Recipients Bill Bonekat 1967-69 Billy Trapp 1977,79,80 Jeff Gilbert 1981-83 George Stone 1984-86 Tim Parker 1987,88,90 Fred Daniels 1990-92 Jeff Morris 1991-93 Andy Taulbee 1992-94 Justin Singleton ... 1998-00 Khalil Greene 2000-02 B.J. LaMura 2000-02

First-Team All-ACC on the field & chosen to the ACC Academic Honor Roll Elmo Lam 1963 Jack McCall 1966 Chuck Porter 1976 Neil Simons 1980 Mike Mahoney 1981 Jeff Gilbert 1982 Randy Mazey 1987 Bill Spiers 1987 Brian Kowitz 1990 Scott Winchester 1995 Matthew LeCroy 1997 Jeff Baker 2001 Khalil Greene 2001,02 Michael Johnson 2002





Randy Quintrell



Fred Daniels



Henrí Stanley



Kyle Frank



Brian Kowitz



Derek Borgert



Jeff Morris



B.J. LaMura



Elmo Lam





Michael Johnson

16 Consecutive NCAA Tournament Appearances

Honors & Awards

All-Americans

100	8 3		Una (US	8 3		1	3
	lemic All-Am			COLOR MARKED	aseball Amer		
Year		Pos.	*T	CONTRACTOR OF CONTRACTOR		os.	*T
1995	Paul Galloway	3B	1	1986	Chuck Baldwin	1B	2
				1988	Brian Barnes	Р	2
	ABCA			1989	Brian Barnes	Р	1
Year	Player I	Pos.	*Т	1990	Brian Kowitz	OF	2
1947	Joe Landrum	Р	1	1991	Jason Angel	Р	2
1954	Billy O'Dell	Р	2		Jim Crowley	2B	2
1959	Doug Hoffman	OF	1	A DEALER GROUP OF	Kevin Northrup	OF	2
1960	Ty Cline	OF	1	1010 (A.B. 100) (100) (A. 10)	Shane Monahan		1
	Dave Lynn	C	3		Mike Hampton	3B	2
1965	Rusty Adkins	OF	2	1995	Shane Monahan	OF	2
1966	Rusty Adkins	2B	3	1335	Scott Winchester	P	2
1967	Rusty Adkins	2B	1		David Miller	1B	2
1907	STARS OF STREET, WARDEN PROVIDED TO	P	2	1006		P	1
	Rusty Gerhardt	2012/07		17. The Discoversion	Kris Benson		
1975	Denny Walling	OF	1	CONTROL PORT ACCOUNTS	Ken Vining	P	3
1976	Kurt Seibert	SS	3	1.0.3725340534054575	Matthew LeCroy	С	1
1977	David Caldwell	OF	3	1999	Patrick Boyd	OF	2
1980	Tim Teufel	2B	1	1111010001439	Jeff Baker	3B	1
1985	Jim McCollom	1B	3	2002	Jeff Baker	3B	1
1986	Chuck Baldwin	1B	2	1306.20	Khalil Greene	SS	1
1988	Bert Heffernan	С	1	1.1.1.1.2.2.2			
1989	Brian Barnes	Ρ	1	Co	llegiate Base	ball	
1991	Jim Crowley	2B	1	Year	Player F	os.	*Т
	Eric Macrina	DH	2	1991	Eric Macrina	DH	3
1992	Kevin Northrup	OF	2	1992	Kevin Northrup	OF	3
1994	Shane Monahan	OF	1	1994	Mike Hampton	3B	1
	Mike Hampton	3B	2		Shane Monahan	OF	2
1995	Scott Wincheer	Ρ	1	1995	Shane Monahan	OF	1
	David Miller	1B	2		Scott Winchester	Р	1
	Shane Monahan	OF	2		Jason Dawsey	Р	2
	Jason Dawsey	Ρ	3		David Miller	1B	3
1996	Kris Benson	Р	1	1996	Kris Benson	Ρ	1
	Matthew LeCroy	С	2	1997	Matthew LeCroy	С	2
1997	Matthew LeCroy	С	2	1998	Scott Clackum	Ρ	2
2001	Jeff Baker	3B	2	2001	Jeff Baker	3B	1
	Steve Reba	Р	3		Steve Reba	Р	3
2002	Khalil Greene	SS	1	2002	Khalil Greene	SS	1
	Michael Johnson	1B	2		Jeff Baker	3B	3
	Steve Reba	Р	3	0.4555	Michael Johnson	1B	3
					Steve Reba	P	3
	NCBWA						
Year		Pos.	*Т		Sports Week		
1993	Billy McMillon	OF	1	Year	Player F	os.	*Т
	Chad Phillips	Ρ	3	2002	Khalil Greene	SS	1
1994	Mike Hampton	3B	1				
	Shane Monahan	OF	1	Th	e Sporting No	ews	
1995	Shane Monahan	OF	1	Year	Player F	os.	*Т
	David Miller	1B	2	1975	Denny Walling	OF	1
	Gary Burnham	OF	3	1980	Tim Teufel	2B	1
	Jason Dawsey	Ρ	3	1987	Bill Spiers	SS	1
1996	Kris Benson	Ρ	1	1997	Matthew LeCroy	С	2
	Billy Koch	Р	2	1998	Scott Clackum	Ρ	3
	Matthew LeCroy	С	2	Note:	No team selected	in 19	91-
	Ken Vining	Р	3	96, 19	99-02		
1997	Matthew LeCroy	С	1	16822			
1998	Ryan Mottl	Р	3	Frest	nman All-Am	eric	an
1999	Kurt Bultmann	2B	2	0.0790206386		os.	*Т
	Patrick Boyd	OF	3	CARD IN THE PROPERTY OF COM	Billy McMillon	OF	1
2000	Nick Glaser	P	3		Shane Monahan	1B	1
2001	Jeff Baker	3B	2	1.	Scott Winchester	P	1
	Casey Stone	OF	3	PTHE ROLE AND TANK	Matthew LeCroy	c	1
2002	Jeff Baker	3B	1	10.000	Ryan Mottl	P	1
	Khalil Greene	SS	1	ALC: 0.0018/01/02/01/02	Patrick Boyd	OF	1
	Steve Reba	P	2	5.13PR 0/52PK21162	Khalil Greene	3B	3
	Matt Henrie	P	3	1000007060200	Jeff Baker	SS	1
		12.24	N. C.A		Jarrod Schmidt	P	1
				* - tear		157.96	
				ui	CONTRACTS OF ADMIL OPPLICATION AND THE		

1954 -	All-District III
1954 -	Doug Kingsmore, OF
	Billy O'Dell, P
1958 -	Harold Stowe, P
	* Fred DeBerry, 1B
	* Bailey Hendley, OF
	* Bud Spiers, SS
1959 -	Doug Hoffman, OF
	Harold Stowe, P
1960 -	Ty Cline, OF
	Dave Lynn, C
1965 -	Rusty Adkins, OF
	Jack McCall, SS
1966 -	Rusty Adkins, 2B
1967 -	Rusty Adkins, 2B
	** Garry Helms, SS
1971 -	Rusty Gerhardt, P
	Craig White, OF
1973 -	Craig White, OF
	* Lin Hamilton, C
	* Richard Haynes, 2B
1974 -	Lin Hamilton, C
1374 -	* Smiley Sanders, OF
1075	Denny Walling, CF
1975 -	
1976 -	Chuck Porter, P
1077	Kurt Siebert, SS
1977 -	Dave Caldwell, OF
	Bill Foley, C
1978 -	Dave Buffamoyer, DH
	Tony Masone, OF
	Neil Simons, OF
	Mike Sullivan, P
	Billy Weems, OF
1979 -	Dave Buffamoyer, C
	Tony Masone, OF
	Neil Simons, OF
	Mike Sullivan, P
1980 -	Mike Brown, P
	Neil Simons, OF
	Tim Teufel, 2B
1983 -	Bob Paulling, 1B
1985 -	Jim McCollom, 1B
1986 -	Chuck Baldwin, 1B
1987 -	Bill Spiers, SS
1989 -	Brian Barnes, P
1990 -	Brian Kowitz, OF
1991 -	Jim Crowley, 2B
	Eric Macrina, DH
	Billy McMillon, OF
	* Joe DeBerry, DH
1000	* Eric Macrina, 1B
1992 -	Kevin Northrup, OF
1993 -	Jeff Morris, 2B
	Keith Williams, OF
	* Billy McMillon, OF
	* Shane Monahan, 1B
	Mike Hampton, 3B
1994 -	
1994 -	Shane Monahan, OF
1994 -	

	1995 - Jason Dawsey, P David Miller, 1B Shane Monahan, OF Scott Winchester, P * Gary Burnham, OF * Matthew LeCroy, C	1.000
	1996 - Kris Benson, P Matthew LeCroy, C	1
	1997 - Matthew LeCroy, C * Gary Burham, OF	
	1998 - Scott Clackum, P Matt Padgett, OF	
	1999 - Patrick Boyd, OF	100
	2000 - ** Jeff Baker, SS	
	2001 - Jeff Baker, 3B Steve Reba, P	
	2002 - Khalil Greene, SS	
	Michael Johnson, 1B	AC
	Steve Reba, P	199
	* Jeff Baker, 3B	
	* - second team; ** - third team	
	, , ,	195
	U.S. Olympians	196
	1988 - Mike Milchin, P	197
	1996 - Kris Benson, P	198
	Matthew LeCroy, C	198
	Billy Koch, P	
I	All-College World Series	199 199
	1959 - Harold Stowe, P	^-
	1959 - Bailey Hendley, P/OF 1959 - Doug Hoffman, OF	w
	1977 - Dave Caldwell, OF	197
	2002 - Michael Johnson, 1B	137
	National Player-of-the-Year	ا 199
	ABCA	
	2002 - Khalil Greene, SS	200
	Baseball America	200
	1996 - Kris Benson, P	
	2002 - Khalil Greene, SS	195
	Collegiate Baseball 1996 - Kris Benson, P	195
	2002 - Khalil Greene, SS	
		195
	Dick Howser Trophy	195
	1996 - Kris Benson, P	196
	2002 - Khalil Greene, SS	
	Golden Spikes Award	196
	2002 - Khalil Greene, SS	
	Rotary Smith Award	196
	1996 - Kris Benson, P	196
		196



Denny Walling

ACC Athlete-of-the-Year 1996 - Kris Benson, P

Pan American Games

59 -	Ty Cline, P/OF
67 -	John Curtis, P
79 -	Brian Snyder, P
80 -	Mike Brown, P
87 -	Bert Heffernan, C
	^Bill Spiers, SS
91 -	^Billy McMillon, OF
99 -	Matthew LeCroy, C
Invit	ed but did not participate

World University Games 1977 - Dave Caldwell, CF

Bill Foley, C


World Championships

WW U	i lu Championsnip
998 -	Patrick Boyd, OF
	Ryan Mottl, P
- 000	Jeff Baker, SS
	Patrick Boyd, OF
001 -	Jeff Baker, 3B

AII-ACC

1954 -	Roy Coker, UT
	Doug Kingsmore, OF
	Wyman Morris, 3B
	Billy O'Dell, P


- 1958 Harold Stowe, P
- 1959 Doug Hoffman, OF
- 1960 Ty Cline, OF Bailey Hendley, UT Dave Lynn, C
- 1962 Gene Harbeson, C Johnny Jones, OF Joey Taylor, OF
- 1963 Pete Ayoub, 2B Mike Bohonak, OF Dave Ellisor, OF Johnny Jones, OF



Khalil Greene accepted the 2002 Dick Howser Trophy during the College World Series. Greene also received the Rotary Smith Award and Golden Spikes Award in 2002 as the nation's top player.



Honors & Awards



Lin Hamilton

Elmo Lam, SS 1964 - Ben Marsella, 3B 1965 - Rusty Adkins, OF Tommy Chapman, P Lawton Cowart, 3B Jack McCall, SS 1966 - Rusty Adkins, 2B Lawton Cowart, 3B Jack McCall, SS George Sutton, OF 1967 - Rusty Adkins, 2B Garry Helms, SS 1970 - Rusty Gerhardt, P 1971 - Rusty Gerhardt, P Johnny Severs, OF Craig White, OF 1972 - Rusty Gerhardt, P Calvin Weeks, OF 1973 - Lindsay Graham, P Lin Hamilton, C Richard Haynes, 2B Smiley Sanders, OF Craig White, OF 1974 - Steve Cline, P Lin Hamilton, C Mike Pulaski, OF Smiley Sanders, OF 1975 - Kurt Seibert, SS Denny Walling, OF Bill Wingo, 2B 1976 - David Caldwell, OF Bill Foley, C Chuck Porter, P Kurt Seibert, SS Steve Tucker, OF Tim Teufel, 2B 1983 - Bob Paulling, 1B



Eric Macrina

1988 -	Brian Barnes, P	198
	Rusty Charpia, SS	198
	Bert Heffernan, C	
1989 -	Brian Barnes, P	
	Henry Threadgill, 2B	
	Brian Kowitz, OF	
1991 -	Jason Angel, P	199
	Jim Crowley, 2B	
	Eric Macrina, 1B	199
	Billy McMillon, OF	
1002	Todd Stefan, SS Kevin Northrup, OF	
	Billy McMillon, OF	
1993 -	Keith Williams, OF	199
1994 -	Mike Hampton, 3B	133
1004	Shane Monahan, OF	
1995 -	Jason Dawsey, P	199
	David Miller, 1B	
	Shane Monahan, OF	
	Scott Winchester, P	
1996 -	Kris Benson, P	199
	Matthew LeCroy, C	
1997 -	Matthew LeCroy, C	
	Ryan Mottl, P	199
1998 -	Kurt Bultmann, 2B	
	Scott Clackum, P	
	Matt Padgett, OF	199
	Patrick Boyd, OF	
2001 -	Jeff Baker, 3B	199
	Khalil Greene, SS	199
	Steve Reba, P	
	Jarrod Schmidt, P/DH	200
2002 -	Khalil Greene, SS	
	Michael Johnson, 1B	
	Steve Reba, P	
Note: I	First-team selections only.	200
ACC	Coach-of-the-Year	
	Bill Wilhelm	
1991 -	Bill Wilhelm	
1994 -	Jack Leggett	198
1995 -	Jack Leggett	199
		199
	Player-of-the-Year	199
	Craig White, OF	
	Steve Cline, P	Nat
	Denny Walling, OF	200
	Chuck Porter, P	
	Jim McCollom, 1B	
	Chuck Baldwin, 1B	
1989 -	Brian Barnes, P	AC
	Brian Kowitz, OF	198
	Shane Monahan, OF	100
	Kris Benson, P	199
2002 -	Khalil Greene, SS	199
	lookie-of-the-Year	199
	Matthew LeCroy, C	
1998 -	Patrick Boyd, OF	
		199
	-ACC Tournament	
1987 -	Chuck Baldwin, 2B	199
	Bert Heffernan, C	



Scott Clackum

1988 -	Brian Kowitz, DH
1989 -	Brian Barnes, P
	Rusty Charpia, SS
	Brian Kowitz, OF
	Mike Milchin, 1B
	Henry Threadgill, 2B
1990 -	Brian Kowitz, OF
	Tim Rigsby, SS
1991 -	Jason Angel, P
	Jim Crowley, 2B
	Eric Macrina, DH
	Scott Miller, P
	Michael Spiers, OF
1992 -	Aaron Jersild, P
	Kevin Northrup, OF
	Joe Taylor, 2B
1993 -	Billy McMillon, OF
	Jeff Morris, 2B
	Andy Taulbee, P
	Keith Williams, OF
1994 -	Mike Hampton, 3B
	Shane Monahan, OF
	Ken Vining, P
1995 -	Gary Burnham, OF
	Paul Galloway, 3B
	Ken Vining, P
1996 -	Jason Embler, 1B
	Doug Livingston, 2B
1997 -	Gary Burnham, OF
1999 -	Patrick Boyd, OF
	Khalil Greene, 3B
2000 -	Jeff Baker, UT/DH
	Patrick Boyd, OF
	Khalil Greene, 3B
	Ryan Mottl, P
2002 -	Khalil Greene, SS
	Michael Johnson, 1B
	Steve Reba, P
ACC	Tournament MVP
1989 -	Brian Barnes, P
	Michael Spiers, OF
	Jeff Morris, 2B
1994 -	Shane Monahan, OF
Nation	al Player–of–the–Week
2002 -	Khalil Greene, SS (3/18)
	Jeff Baker, 3B (4/8)
	Khalil Greene, SS (5/6)
ACC P	layer-of-the-Week
1989 -	Brian Barnes, P (5/8)
	Brian Barnes, P (5/22)
1990 -	
1991 -	Jason Angel, P (4/29)
	Mike Spiers, OF (5/13)
1992 -	Keith Williams, OF (3/16)
=	Kevin Northrup, OF (3/23)
	Joe Taylor, 2B (4/13)
1993 -	Billy McMillon, 1B (3/1)
	Jeff Morris, 2B (5/10)
1994 -	Andy Taulbee, P (2/14)
	Andy Taulbee, P (2/21)

Scott Winchester, P (4/4) Mike Holtz, P (4/11) David Miller, 1B (4/18) Scott Winchester, P (5/2) Mike Hampton, 3B (5/16) Shane Monahan, OF (5/23) Ken Vining, P (5/23) 1995 - David Miller, 1B (3/6) Jason Dawsey, P (3/13) Shane Monahan, OF (3/13) David Miller, 1B (4/4) Jason Dawsey, P (4/10) Jamie Eggleston, P (5/1) 1996 - Kris Benson, P (2/26) Kris Benson, P (3/11) Kris Benson, P (3/25) Kris Benson P (4/15) Kris Benson, P (4/29) Kris Benson, P (5/6) Billy Koch, P (5/6) 1997 - Matthew LeCroy, C (2/24) 1998 - Ryan Mottl, P (3/2) Patrick Boyd, OF (3/9) Matt Padgett, OF (4/6) Brian Ellis, C (4/20) Ryan Mottl, P (4/27) Jason Harris, 1B (4/12) 1999 -Chris Heck, P (4/26) 2000 - Scott Berney, P (2/28) Scott Berney, P (3/6) Ryan Mottl, P (4/10) Nick Glaser, P (4/17) Khalil Greene, 3B (5/8) 2001 - Ryan Riley, 2B (2/26) Matt Henrie, P (3/19) Steve Reba, P (4/23) Matt Henrie, P (5/7) Steve Reba, P (5/14) Khalil Greene, SS (5/14) 2002 - Jeff Baker, 3B (2/25) Michael Johnson, 1B (3/4) Khalil Greene, SS (3/18) Khalil Greene, SS (4/29) Khalil Greene, SS (5/6) **Rawlings ACC Tournament Batting Champion** 1989 - Henry Threadgill, 2B 1991 - Michael Spiers, OF 1992 - Ted Corbin, SS **Mitchell Award** (Most Valuable Player)

(10	lost valuable Player
1962 -	Buddy Nixon, 1B
1963 -	Dave Ellison, OF
1964 -	Ben Marsella, 3B
1965 -	Tommy Chapman, P
1966 -	Ellis Dantzler, 1B
1967 -	Rusty Adkins, 2B
1968 -	Nelson Gibson, P
1969 -	Craig White, OF
1970 -	Rusty Gerhardt, P
1971 -	Rusty Gerhardt, P
1972 -	Rusty Gerhardt, P
1973 -	Craig White, OF
1974 -	Steve Cline, P
1975 -	Denny Walling, OF
1976 -	Chuck Porter, P
1977 -	Bill Foley, C
1978 -	Tony Masone, OF
1979 -	David Buffamoyer, C
1980 -	Tim Teufel, 2B
1981 -	Greg Guin, 1B
1982 -	Jimmy Key, P/DH
1983 -	Bob Paulling, 1B
1984 -	Chuck Baldwin, 2B
1985 -	Jim McCollom, 1B
	Chuck Baldwin, 1B
	Steve Baucom, 3B
1988 -	Jerry Brooks, 3B

1990 -	Brian Kowitz, OF
1991 -	,
1992 -	Kevin Northrup, OF
1993 -	Keith Williams, OF
1994 -	Mike Hampton, 3B
1995 -	David Miller, 1B
1996 -	Kris Benson, P
	Doug Livingston, 2B
1997 -	Gary Burnham, OF
1998 -	Matt Padgett, OF
1999 -	Kurt Bultmann, 2B
2000 -	Khalil Greene, 3B
2001 -	Casey Stone, OF
2002 -	Khalil Greene, SS
	Stowe Award
(M	ost Valuable Pitcher)
1984 -	Scott Parrish
	George Stone
1985 -	
	Oliver Whitaker
1986 -	Oliver Whitaker
1986 - 1987 -	Oliver Whitaker Brian Barnes
1986 - 1987 - 1988 -	Oliver Whitaker
1986 - 1987 - 1988 - 1989 -	Oliver Whitaker Brian Barnes Brian Barnes
1986 - 1987 - 1988 - 1989 - 1990 -	Oliver Whitaker Brian Barnes Brian Barnes Brian Barnes
1986 - 1987 - 1988 - 1989 - 1990 - 1991 -	Oliver Whitaker Brian Barnes Brian Barnes Brian Barnes Tim Parker
1986 - 1987 - 1988 - 1989 - 1990 - 1991 -	Oliver Whitaker Brian Barnes Brian Barnes Brian Barnes Tim Parker Mike Kimbrell Paxton Briley
1986 - 1987 - 1988 - 1989 - 1990 - 1991 - 1992 -	Oliver Whitaker Brian Barnes Brian Barnes Brian Barnes Tim Parker Mike Kimbrell Paxton Briley
1986 - 1987 - 1988 - 1989 - 1990 - 1991 - 1992 - 1993 -	Oliver Whitaker Brian Barnes Brian Barnes Tim Parker Mike Kimbrell Paxton Briley Chad Phillips Andy Taulbee Jason Dawsey
1986 - 1987 - 1988 - 1989 - 1990 - 1991 - 1992 - 1993 - 1994 -	Oliver Whitaker Brian Barnes Brian Barnes Brian Barnes Tim Parker Mike Kimbrell Paxton Briley Chad Phillips Andy Taulbee
1986 - 1987 - 1988 - 1989 - 1990 - 1991 - 1992 - 1993 - 1994 - 1995 -	Oliver Whitaker Brian Barnes Brian Barnes Tim Parker Mike Kimbrell Paxton Briley Chad Phillips Andy Taulbee Jason Dawsey Kris Benson Ryan Mottl
1986 - 1987 - 1988 - 1989 - 1990 - 1991 - 1992 - 1993 - 1994 - 1995 - 1996 - 1997 - 1998 -	Oliver Whitaker Brian Barnes Brian Barnes Tim Parker Mike Kimbrell Paxton Briley Chad Phillips Andy Taulbee Jason Dawsey Kris Benson Ryan Mottl Scott Clackum
1986 - 1987 - 1988 - 1989 - 1990 - 1991 - 1992 - 1993 - 1994 - 1995 - 1996 - 1997 - 1998 - 1999 -	Oliver Whitaker Brian Barnes Brian Barnes Tim Parker Mike Kimbrell Paxton Briley Chad Phillips Andy Taulbee Jason Dawsey Kris Benson Ryan Mottl Scott Clackum Mike Paradis
1986 - 1987 - 1988 - 1989 - 1990 - 1991 - 1992 - 1993 - 1994 - 1995 - 1996 - 1997 - 1998 - 1999 - 2000 -	Oliver Whitaker Brian Barnes Brian Barnes Tim Parker Mike Kimbrell Paxton Briley Chad Phillips Andy Taulbee Jason Dawsey Kris Benson Ryan Mottl Scott Clackum Mike Paradis Ryan Mottl
1986 - 1987 - 1988 - 1989 - 1990 - 1991 - 1992 - 1993 - 1994 - 1995 - 1996 - 1997 - 1998 - 1999 - 2000 - 2001 -	Oliver Whitaker Brian Barnes Brian Barnes Brian Barnes Tim Parker Mike Kimbrell Paxton Briley Chad Phillips Andy Taulbee Jason Dawsey Kris Benson Ryan Mottl Scott Clackum Mike Paradis Ryan Mottl Steve Reba
1986 - 1987 - 1988 - 1989 - 1990 - 1991 - 1992 - 1993 - 1994 - 1995 - 1996 - 1997 - 1998 - 1999 - 2000 -	Oliver Whitaker Brian Barnes Brian Barnes Brian Barnes Tim Parker Mike Kimbrell Paxton Briley Chad Phillips Andy Taulbee Jason Dawsey Kris Benson Ryan Mottl Scott Clackum Mike Paradis Ryan Mottl Steve Reba

1989 - Henry Threadgill, 2B

Tiger Baseball Award (Leadership)

- Gary Burnham, LF Paul Galloway, 3B 1996 - Paul Galloway, 3B 1997 - Jason Embler, 1B 1998 - Derek Borgert, C 1999 - Derek Borgert, C
- 2000 Brian Holstad, INF/OF
- 2001 Casey Stone, OF
- 2002 Michael Johnson, 1B



Casey Stone received the Tiger Baseball Award for his outstanding leadership in 2001.

77 -	Robert Bonnette, SS
	Bill Foley, C
	Ron Musselman, P
	Neil Simons, OF
	Bill Wingo, 2B
78 -	Robert Bonnette, SS
	Neil Simons, OF
79 -	Robbie Allen, SS
	Tony Masone, OF
	Neil Simons, OF
	Mike Sullivan, P
80 -	Mike Brown, P
	Neil Simons, OF
	Tim Toufol 2B

19

19 19

19

- 1981 Mike Mahoney, OF
- 1982 Jeff Gilbert, P Jimmy Key, DH
- Jimmy Key, P
- 1984 Jim McCollom, DH
- Brooks Shumake, OF 1985 - Jim McCollom, 1B
- 1986 Chuck Baldwin, 1B
- Randy Mazey, OF 1987 - Steve Baucom, 3B Bert Heffernan, C

Bill Spiers, SS

Randy Mazey, OF






Hub, Ryan 2 2000,02

Α
Abbott, Gus 1 1958
Adams, Brian 3 1997-99
Adams, Darren 1 1998
Adams, Mark 2 1972,73
Additon, Matt 4 1997-00
Adeimy, John 1 1973
Adkins, Rusty 3 1965-67
Allen, Robbie 3 1978-80
Anderson, Jack 1 1969
Anderson, Jim 2 1990,91
Angel, Jason 3 1990-92
Angley, Doug 2 1949,50
Armstrong, Terry 4 1971-74
Asbill, Joe 1 1948
Aughtry, Gene 3 1949-51
Ayers, Stan 3 1962-64
Ayoub, Pete 3 1961-63
В
Bach, Woody 1 1968
Bagwell, Kenny 2 1970,72
Bagwell, Larry 3 1957-59

В		
Bach, Woody	1	1968
Bagwell, Kenny		1970.72
Bagwell, Larry		1957-59
Bailey, Bob		1937
Baker, Jeff		2000-02
Baker, Jimmy		1972-74
Baker, Roger		1950-52
Baldwin, Chuck		1984-87
Barbary, Eddie		1965-67
Barnes, Brian		1986-89
Barnett, Bill		1953-56
Bates, N.G		1953
Baucom, Steve		1984-87
Beasley, Rick		1971
Belk, Don		1941-43
Belk, Greg		1974-76
Bell, Tom	1	1938
Bendinelli, Chad		2000
Benson, Kris	3	1994-96
Berney, Scott	1	2000
Berry, Ed	2	1947,49
Berry, Bob	3	1941-43
Bevis, Jay	4	1969-72
Bickley, Charlie	2	1940,41
Biegert, Mark	4	1984-87
Bigwood, Dave	1	1973
Blackston, Charlie .	2	1954,55
Blakeney, Reid	2	1959,60
Blalock, Joe	3	1940-42
Bohonak, Mike	1	1963
Bonekat, Bill	3	
Bonnette, Robert		1976-79
Boozer, Thomas		1999-02
Borgert, Derek		1996-99
Bosdell, Francis		1946
Boselli, Teddy		936,38,39
Botkin, Alan		1986-89
Boyce, J.A.		1943
		1998-00
Boyd, Patrick		1998-00
Boyd, Roger		
Boyer, John		1989
Bradford, Eric		1990-92
Bradford, Jeff		1971-74
Bradley, Jimmy	2	1967,68



Chuck Baldwin

Bradley, Len	2 1979,80
Bray, Randy	
Bradshaw, Toby	
Brier, Coe	
Briley, Paxton	3 1990-92
Brizek, Seth	3 1993-95
Brodie, George	
Brodie, G.W	
Brooks, Jerry	3 1986-88
Broome, Nathan	2 1996,97
Brown, Carol	
Brown, C.M	
Brown, Joe	2 1953,54
Brown, J.R	1 1947
Brown, Mike	
Browning, Skip	
Bryan, C.A.	1 1928
Bryant, Tim	2 1959,60
Buchanan, Dude	
Buffamoyer, Dave .	
Bultmann, Kurt	4 1996-99
Burgess, W.A.	1 1932
Burnett, John	
Burnette, Bill	
Burnette, Zack	3 1958-60
Burnham, Gary	
Burnham, Cury	
~	
C	
Cagle, Mavis	
Caldwell, Dave	3 1975-77
Calitri, Mike	
Carpenter, D.D	
Carraway, Doug	2 1965,66
Carter, Chris	
Casey, Greg	
Castelli, Bill	2 1979,80
Castles, Tom	2 1947,49
Cathcart, Joe	
Chamblee, L.C	2 1929,30
Chapman, Tommy .	3 1963-65
Charpia, Rusty	3 1986,88,89
Charpia, Rusty	3 1986,88,89
Charpia, Rusty Chastain, Billy	. 3 1986,88,89 . 1 1988
Charpia, Rusty Chastain, Billy Chavous, C.C	3 1986,88,89 1 1988 3 1933-35
Charpia, Rusty Chastain, Billy Chavous, C.C Childs, Ryan	3 1986,88,89 1 1988 3 1933-35 3 2000-02
Charpia, Rusty Chastain, Billy Chavous, C.C	3 1986,88,89 1 1988 3 1933-35 3 2000-02
Charpia, Rusty Chastain, Billy Chavous, C.C Childs, Ryan Clackum, Scott	. 3 1986,88,89 . 1 1988 . 3 1933-35 . 3 2000-02 . 2 1997,98
Charpia, Rusty Chastain, Billy Chavous, C.C Childs, Ryan Clackum, Scott Clark, H.M	. 3 1986,88,89 . 1 1988 . 3 1933-35 . 3 2000-02 . 2 1997,98 . 2 1932,33
Charpia, Rusty Chastain, Billy Chavous, C.C Childs, Ryan Clackum, Scott Clark, H.M Cleveland, Tom	31986,88,89 1
Charpia, Rusty Chastain, Billy Chavous, C.C Childs, Ryan Clackum, Scott Clark, H.M Cleveland, Tom Cline, Steve	31986,88,89 11988 31933-35 32000-02 21997,98 21932,33 11947 21973,74
Charpia, Rusty Chastain, Billy Chavous, C.C Childs, Ryan Clackum, Scott Clark, H.M Cleveland, Tom Cline, Steve	31986,88,89 11988 31933-35 32000-02 21997,98 21932,33 11947 21973,74
Charpia, Rusty Chastain, Billy Chavous, C.C Childs, Ryan Clackum, Scott Clark, H.M. Cleveland, Tom Cline, Steve Cline, Ty	31986,88,89 11988 31933-35 32000-02 21997,98 21932,33 11947 21973,74 21959,60
Charpia, Rusty Chastain, Billy Chavous, C.C Childs, Ryan Clackum, Scott Clark, H.M Cleveland, Tom Cline, Steve Coakley, Francis Coakley, Francis	31986,88,89 11988 31933-35 32000-02 21997,98 21932,33 11947 21973,74 21959,60 31939-41
Charpia, Rusty Chastain, Billy Chavous, C.C Childs, Ryan Clackum, Scott Clark, H.M Cleveland, Tom Cline, Steve Cline, Ty Coakley, Francis Coakley, George	31986,88,89 11988 31933-35 32000-02 21997,98 21932,33 11947 21947 21973,74 21959,60 31939-41 31939-41
Charpia, Rusty Chastain, Billy Chavous, C.C Childs, Ryan Clackum, Scott Clark, H.M Cleveland, Tom Cline, Steve Coakley, Francis Coakley, Francis	31986,88,89 11988 31933-35 32000-02 21997,98 21932,33 11947 21947 21973,74 21959,60 31939-41 31939-41
Charpia, Rusty Chastain, Billy Chavous, C.C Childs, Ryan Clackum, Scott Clark, H.M Cleveland, Tom Cline, Steve Cline, Ty Coakley, Francis Coakley, George	$\begin{array}{c} 3 1986,88,89 \\ 1 1988 \\ 3 1933-35 \\ 3 2000-02 \\ 2 1997,98 \\ 2 1932,33 \\ 1 1947 \\ 2 1973,74 \\ 2 1959,60 \\ 3 1939-41 \\ 3 1939-41 \\ 2 1945,46 \end{array}$
Charpia, Rusty Chastain, Billy Chavous, C.C Childs, Ryan Clack, H.M Clark, H.M Cleveland, Tom Cleveland, Tom Cline, Steve Cline, Ty Coakley, Francis Coakley, Francis Coakley, George Cobb, Bill Cohen, Earl	31986,88,89 11988,88 31933-35 32000-02 21937,98 21937,98 21947 21947 21973,74 21959,60 31939-41 31945,46 11966
Charpia, Rusty Chastain, Billy Chavous, C.C Childs, Ryan Clack, H.M Clark, H.M Cleveland, Tom Cline, Steve Cline, Steve Cline, Ty Coakley, Francis Coakley, George Cobb, Bill Cohen, Earl Coder, Chad	31986,88,89 11988 31933-35 32000-02 21997,98 21932,33 11947 21973,74 21959,60 31939-41 31945,46 11966 11966
Charpia, Rusty Chastain, Billy Chavous, C.C Childs, Ryan Clack, H.M Clark, H.M Cleveland, Tom Cline, Steve Cline, Steve Coakley, Francis Coakley, George Cobb, Bill Cohen, Earl Coker, Butch	31986,88,89 11988 31933-35 32000-02 21997,98 21932,33 11947 21947 21959,60 31939-41 21945,46 11966 12001 31957-59
Charpia, Rusty Chastain, Billy Chavous, C.C Childs, Ryan Clackum, Scott Clark, H.M Cleveland, Tom Cleveland, Tom Cline, Steve Cline, Steve Cline, Ty Coakley, Francis Coakley, George Cobb, Bill Cocher, Barl Coder, Chad Coker, Butch Coker, Homer	$\begin{array}{c} 3 1986,88,89 \\ 1 1988 \\ 3 1933-35 \\ 3 2000-02 \\ 2 1997,98 \\ 2 1932,33 \\ 1 1947 \\ 2 1973,74 \\ 2 1959,60 \\ 3 1939-41 \\ 3 1939-41 \\ 2 1945,46 \\ 1 1966 \\ 1 2001 \\ 3 1957-59 \\ 3 1942,43,47 \end{array}$
Charpia, Rusty Chastain, Billy Chavous, C.C Childs, Ryan Clackum, Scott Clark, H.M Cleveland, Tom Cleveland, Tom Cline, Steve Cline, Steve Cline, Ty Coakley, Francis Coakley, George Cobb, Bill Cochen, Earl Coder, Chad Coker, Butch Coker, Homer	$\begin{array}{c} 3 1986,88,89 \\ 1 1988 \\ 3 1933-35 \\ 3 2000-02 \\ 2 1997,98 \\ 2 1932,33 \\ 1 1947 \\ 2 1973,74 \\ 2 1959,60 \\ 3 1939-41 \\ 3 1939-41 \\ 2 1945,46 \\ 1 1966 \\ 1 2001 \\ 3 1957-59 \\ 3 1942,43,47 \end{array}$
Charpia, Rusty Chastain, Billy Chavous, C.C Childs, Ryan Clackum, Scott Clark, H.M Cleveland, Tom Cleveland, Tom Cleveland, Tom Cleveland, Tom Cleveland, Tom Cleveland, Tom Cleveland, Tom Cleveland, Tom Cleveland, Tom Cokley, George Cobb, Bill Cohen, Earl Coker, Butch Coker, Homer Coker, Larry	$\begin{array}{c} 3 1986, 88, 89 \\ 1$
Charpia, Rusty Chastain, Billy Chavous, C.C Childs, Ryan Clackum, Scott Clark, H.M Cleveland, Tom Cleveland, Tom Cleveland, Tom Cleveland, Tom Cleveland, Tom Cleveland, Tom Cleveland, Tom Coakley, Francis Coakley, George Cobb, Bill Coakley, George Cobb, Bill Cohen, Earl Coker, Butch Coker, Homer Coker, Larry Coker, Ray	$\begin{array}{c} 3 1986, 88, 89 \\ 1 1988 \\ 3 1933 \\ 2000 \\ -02 \\ 2 1997, 98 \\ 2 1997, 98 \\ 2 1997, 98 \\ 2 1997, 98 \\ 2 1997, 74 \\ 2 1997, 74 \\ 2 1997, 74 \\ 2 1939 \\ 1939 \\ 41 \\ 3 1939 \\ 41 \\ 3 1939 \\ 41 \\ 2 1945, 46 \\ 1 2001 \\ 3 1957 \\ 59 \\ 3 1942, 43, 47 \\ 3 1940 \\ 42 \\ 3 1937 \\ 39 \end{array}$
Charpia, Rusty Chastain, Billy Chavous, C.C Childs, Ryan Clackum, Scott Clark, H.M Cleveland, Tom Cline, Steve Cline, Ty Coakley, Francis Coakley, Francis Coakley, George Cobb, Bill Cohen, Earl Coder, Chad Coker, Butch Coker, Homer Coker, Larry Coker, Ray Coker, Ray	$\begin{array}{c} 3 1986,88,89 \\ 1 1988 \\ 3 1933-35 \\ 3 2000-02 \\ 2 1997,98 \\ 2 1997,98 \\ 2 1997,98 \\ 2 1947 \\ 2 1973,74 \\ 2 1959,60 \\ 3 1939-41 \\ 3 1939-41 \\ 3 1945,46 \\ 1 1945,46 \\ 1 1945,46 \\ 1 1945,46 \\ 1 1945,46 \\ 3 1945,47 \\ 3 1942,43,47 \\ 3 1940-42 \\ 3 1937-39 \\ 3 1952-54 \end{array}$
Charpia, Rusty Chastain, Billy Chavous, C.C Childs, Ryan Clack, M.M Clack, H.M Cleveland, Tom Cline, Steve Cline, Ty Cline, Ty Coakley, Francis Coakley, Francis Coakley, George Cobb, Bill Cohen, Earl Coker, Butch Coker, Butch Coker, Homer Coker, Homer Coker, Ray Coker, Ray Coker, Roy Coker, R.A	$\begin{array}{c} 3 1986,88,89 \\ 1 1988 \\ 3 1933-35 \\ 3 2000-02 \\ 2 1997,98 \\ 2 1997,98 \\ 2 1937,374 \\ 2 1947 \\ 2 1947 \\ 2 1959,60 \\ 3 1939-41 \\ 3 1939-41 \\ 2 1945,46 \\ 1 1945,46 \\ 1 1966 \\ 1 2001 \\ 3 1945,46 \\ 1 1966 \\ 1 2001 \\ 3 1945,47 \\ 3 1942,43,47 \\ 3 1940-42 \\ 3 1937-39 \\ 3 1952-54 \\ 2 1933,34 \end{array}$
Charpia, Rusty Chastain, Billy Chavous, C.C Childs, Ryan Clack, M.M Clack, H.M Cleveland, Tom Cline, Steve Cline, Ty Cline, Ty Coakley, Francis Coakley, Francis Coakley, George Cobb, Bill Cohen, Earl Coker, Butch Coker, Butch Coker, Homer Coker, Homer Coker, Ray Coker, Ray Coker, Roy Coker, R.A	$\begin{array}{c} 3 1986,88,89 \\ 1 1988 \\ 3 1933-35 \\ 3 2000-02 \\ 2 1997,98 \\ 2 1997,98 \\ 2 1937,374 \\ 2 1947 \\ 2 1947 \\ 2 1959,60 \\ 3 1939-41 \\ 3 1939-41 \\ 2 1945,46 \\ 1 1945,46 \\ 1 1966 \\ 1 2001 \\ 3 1945,46 \\ 1 1966 \\ 1 2001 \\ 3 1945,47 \\ 3 1942,43,47 \\ 3 1940-42 \\ 3 1937-39 \\ 3 1952-54 \\ 2 1933,34 \end{array}$
Charpia, Rusty Chastain, Billy Chavous, C.C Childs, Ryan Clackum, Scott Clark, H.M Cleveland, Tom Cline, Steve Cline, Ty Coakley, Francis Coakley, Francis Coakley, Francis Coakley, George Cobb, Bill Cohen, Earl Coder, Chad Coker, Butch Coker, Homer Coker, Homer Coker, Ray Coker, Ray Coker, Ray Coleman, Jim	$\begin{array}{c} 3 1986, 88, 89 \\ 1 1988 \\ 3 1933-35 \\ 3 2000-02 \\ 2 1997, 98 \\ 2 1997, 98 \\ 2 1932, 33 \\ 1 1947 \\ 2 1973, 74 \\ 2 1959, 60 \\ 3 1939-41 \\ 3 1939-41 \\ 2 1945, 46 \\ 1 2001 \\ 3 1945, 46 \\ 1 1966 \\ 1 2001 \\ 3 1945, 45 \\ 3 1945, 45 \\ 3 1945, 45 \\ 3 1957-59 \\ 3 1942, 43, 47 \\ 3 1947-39 \\ 3 1952-54 \\ 2 1933, 34 \\ 1 1955 \\ \end{array}$
Charpia, Rusty Chastain, Billy Chastain, Billy Chavous, C.C Childs, Ryan Clack, H.M Clack, H.M Clark, H.M Coker, Chad Coker, Butch Coker, Ray Coker, Ray Coker, Ray Coker, Ray Coker, A.M. Coleman, Jim Collins, Pat	$\begin{array}{c} 3 1986, 88, 89 \\ 1 1988 \\ 3 1933 - 35 \\ 3 2000 - 02 \\ 2 1997, 98 \\ 2 1997, 98 \\ 2 1932, 33 \\ 1 1947 \\ 2 1973, 74 \\ 2 1973, 74 \\ 2 1959, 60 \\ 3 1939 - 41 \\ 3 1939 - 41 \\ 3 1939 - 41 \\ 2 1945, 46 \\ 1 1946 \\ 1 1946 \\ 1 1946 \\ 1 1957 - 59 \\ 3 1942, 43, 47 \\ 3 1957 - 59 \\ 3 1942, 43, 47 \\ 3 1940 - 42 \\ 3 1937 - 39 \\ 3 1952 - 54 \\ 2 1933, 34 \\ 1 1955 \\ 1 1997 \end{array}$
Charpia, Rusty Chastain, Billy Chavous, C.C Childs, Ryan Clackum, Scott Clark, H.M Cleveland, Tom Cleveland, Tom Cleveland, Tom Cleveland, Tom Cleveland, Tom Cleveland, Tom Cleveland, Tom Cokely, Francis Coakley, Francis Coakley, George Cobb, Bill Cohen, Earl Cohen, Earl Coker, Butch Coker, Butch Coker, Ray Coker, Ray Coker, Ray Cole, R.A. Coleman, Jim Collins, Pat Compton, George .	$\begin{array}{c} 3 1986, 88, 89 \\ 1 1988 \\ 3 1933 \\ 1933 \\ 1937 \\ 1997 \\ 1997 \\ 1997 \\ 1997 \\ 1997 \\ 1947 \\ 1947 \\ 1947 \\ 1947 \\ 1947 \\ 1947 \\ 1939 \\ 1939 \\ 1939 \\ 1939 \\ 1939 \\ 1939 \\ 1939 \\ 1940 \\ 490 \\ 1940$
Charpia, Rusty Chastain, Billy Chastain, Billy Chavous, C.C Childs, Ryan Clackum, Scott Clark, H.M Cleveland, Tom Cleveland, Tom Cleveland, Tom Cleveland, Tom Cleveland, Tom Cleveland, Tom Cleveland, Tom Cokelay, George Cobb, Bill Coker, Farancis Coker, Butch Coker, Butch Coker, Ray Coker, Ray Coker, Ray Coker, Ray Coker, Ray Coleman, Jim Collins, Pat Compton, George Cone, Mickey	$\begin{array}{c} 3 1986, 88, 89\\ 1 1988\\ 3 1933-35\\ 3 2000-02\\ 2 1997, 98\\ 2 1997, 98\\ 2 1997, 98\\ 2 1997, 98\\ 2 1997, 98\\ 2 1997, 74\\ 2 1997, 74\\ 2 1959, 60\\ 3 1939-41\\ 3 1939-41\\ 3 1939-41\\ 2 1945, 46\\ 1 1966\\ 1 2001\\ 3 1957-59\\ 3 1942, 43, 47\\ 3 1940-42\\ 3 1937-39\\ 3 1952-54\\ 2 1997\\ 1 1955\\ 1 1955\\ 1 1954\\ \end{array}$
Charpia, Rusty Chastain, Billy Chastain, Billy Chavous, C.C Childs, Ryan Clackum, Scott Clark, H.M Cleveland, Tom Cleveland, Tom Cleveland, Tom Cleveland, Tom Cleveland, Tom Cleveland, Tom Cleveland, Tom Cleveland, Tom Cookley, Francis Cookley, George Cobb, Bill Cohen, Earl Coker, Butch Coker, Butch Coker, Ray Coker, Ray Coker, Ray Coker, Ray Colenan, Jim Collins, Pat Compton, George Cone, Mickey	$\begin{array}{c} 3 1986, 88, 89\\ 1 1988\\ 3 1933-35\\ 3 2000-02\\ 2 1997, 98\\ 2 1997, 98\\ 2 1997, 98\\ 2 1997, 98\\ 2 1997, 98\\ 2 1997, 74\\ 2 1997, 74\\ 2 1959, 60\\ 3 1939-41\\ 3 1939-41\\ 3 1939-41\\ 2 1945, 46\\ 1 1966\\ 1 2001\\ 3 1957-59\\ 3 1942, 43, 47\\ 3 1940-42\\ 3 1937-39\\ 3 1952-54\\ 2 1997\\ 1 1955\\ 1 1955\\ 1 1954\\ \end{array}$
Charpia, Rusty Chastain, Billy Chastain, Billy Chavous, C.C Childs, Ryan Clackum, Scott Clark, H.M Cleveland, Tom Cleveland, Tom Cleveland, Tom Cleveland, Tom Cleveland, Tom Cleveland, Tom Cleveland, Tom Coakley, Francis Coakley, George . Cobb, Bill Cohen, Earl Coder, Chad Coker, Butch Coker, Ray Coker, Ray Coker, Ray Coker, Ray Cole, R.A. Coleman, Jim Collins, Pat Come, Mickey Cook, Brandt	$\begin{array}{c} 3 1986, 88, 89\\ 1 1988\\ 3 1933-35\\ 3 2000-02\\ 2 1997, 98\\ 2 1997, 98\\ 2 1997, 98\\ 2 1997, 98\\ 2 1997, 98\\ 2 1997, 98\\ 3 1997, 74\\ 2 1997, 74\\ 2 1939-41\\ 3 1939-41\\ 3 1939-41\\ 2 1939-41\\ 2 1945, 46\\ 1 1966\\ 1 1996\\ 3 1957-59\\ 3 1957-59\\ 3 1955\\ 1 1997\\ 1 1955\\ 1 1955\\ 1 1955\\ 1 1955\\ 1 1955\\ 1 1955\\ 1 1955\\ 1 1955\\ 1 1955\\ 1 1955\\ 1 1955\\ 1 1955\\ 1$
Charpia, Rusty Chastain, Billy Chastain, Billy Chavous, C.C Childs, Ryan Clackum, Scott Clark, H.M Cleveland, Tom Cleveland, Tom Cleveland, Tom Cleveland, Tom Cleveland, Tom Cleveland, Tom Cleveland, Tom Coakley, Francis Coakley, Francis Coakley, George Cobb, Bill Coker, Butch Coker, Butch Coker, Butch Coker, Ray Coker, Ray Cole, R.A. Coleman, Jim Collins, Pat Compton, George Cook, Brandt Cook, J.A	$\begin{array}{c} 3 1986, 88, 89\\ 1 1988\\ 3 1933-35\\ 3 2000-02\\ 2 1997, 98\\ 2 1997, 98\\ 2 1997, 98\\ 2 1997, 98\\ 2 1997, 98\\ 3 1947\\ 2 1947\\ 2 1947\\ 2 1947\\ 2 1947\\ 3 1939-41\\ 3 1939-41\\ 3 1945, 46\\ 1 1945, 46\\ 1 1945, 46\\ 1 1945, 46\\ 1 1946\\ 3 1957-59\\ 3 1957-59\\ 3 1955\\ 1 1955\\ 1 1955\\ 1 1955\\ 1 1955\\ 1 1954\\ 1 1999\\ 2 1929, 31\\ \end{array}$
Charpia, Rusty Chastain, Billy Chavous, C.C Childs, Ryan Clackum, Scott Clack, H.M. Cleveland, Tom Cleveland, Tom Cleveland, Tom Cline, Steve Cline, Ty Coakley, Francis Coakley, Francis Coakley, George . Cobb, Bill Cohen, Earl Cohen, Earl Coher, Chad Coher, Butch Coker, Butch Coker, Homer Coker, Ray Coker, Ray Cole, R.A. Coleman, Jim Collins, Pat Compton, George Cone, Mickey Cook, Brandt Cook, J.A. Corbin, Ted	$\begin{array}{cccccccccccccccccccccccccccccccccccc$
Charpia, Rusty Chastain, Billy Chastain, Billy Chavous, C.C Childs, Ryan Clackum, Scott Clark, H.M Cleveland, Tom Cleveland, Tom Cleveland, Tom Cleveland, Tom Cleveland, Tom Coakley, Francis Coakley, Francis Coakley, George Coakley, George Coker, Butch Coker, Butch Coker, Butch Coker, Ray Coker, Ray Coker, Ray Cole, R.A. Coleman, Jim Collins, Pat Compton, George Cook, Brandt Cook, J.A	$\begin{array}{cccccccccccccccccccccccccccccccccccc$
Charpia, Rusty Chastain, Billy Chavous, C.C Childs, Ryan Clackum, Scott Clark, H.M Cleveland, Tom Cleveland, Tom Cleveland, Tom Cleveland, Tom Cleveland, Tom Cleveland, Tom Cokelay, Francis Coakley, Francis Coakley, Francis Coakley, Francis Coakley, George Cobb, Bill Cohen, Earl Cohen, Earl Cohen, Earl Coker, Butch Coker, Ray Coker, Ray Coker, Ray Coker, Ray Coleman, Jim Collins, Pat Compton, George . Cone, Mickey Cook, J.A. Corbin, Ted Cordileone, Lou	$\begin{array}{c} 3 1986, 88, 89\\ 1$
Charpia, Rusty Chastain, Billy Chastain, Billy Chavous, C.C Childs, Ryan Clackum, Scott Clark, H.M Clark, H.M Clark, H.M Clark, Francis Coakley, Francis Coakley, Francis Coakley, George Cobb, Bill Coakley, George Cobb, Bill Cohen, Earl Cohen, Earl Cohen, Earl Cohen, Earl Cohen, Earl Coher, Butch Coker, Rutch Coker, Ray Coker, Ray Coker, Ray Coker, Ray Coker, Ray Coker, Ray Coleman, Jim Collins, Pat Con, Mickey Cook, J.A. Corbin, Ted Cordileone, Lou Cositore, Vince	$\begin{array}{c} 3 1986, 88, 89\\ 1$
Charpia, Rusty Chastain, Billy Chastain, Billy Chavous, C.C Childs, Ryan Clackum, Scott Clark, H.M Clark, H.M Clark, H.M Clark, Tancis Coakley, Francis Coakley, Francis Coakley, George Coakley, George Cobb, Bill Coakley, George Cobb, Bill Cohen, Earl Coder, Chad Coker, Butch Coker, Butch Coker, Ray Coker, Ray Coker, Ray Coker, Ray Coker, Ray Coker, Ray Cole, R.A. Coleman, Jim Collins, Pat Cook, J.A. Corbin, Ted Cordileone, Lou Courtney, M.I	$\begin{array}{cccccccccccccccccccccccccccccccccccc$
Charpia, Rusty Chastain, Billy Chastain, Billy Chavous, C.C Childs, Ryan Clackum, Scott Clark, H.M Cleveland, Tom Cleveland, Tom Cleveland, Tom Cleveland, Tom Cleveland, Tom Cleveland, Tom Coakley, Francis Coakley, Francis Coakley, George . Cobb, Bill Cohen, Earl Coder, Chad Coker, Butch Coker, Butch Coker, Butch Coker, Butch Coker, Ray Coker, Barant Com, Mickey Cook, J.A. Corbin, Ted Couttrey, M.I. Couttre, Mike	$\begin{array}{cccccccccccccccccccccccccccccccccccc$
Charpia, Rusty Chastain, Billy Chastain, Billy Chavous, C.C Childs, Ryan Clackum, Scott Clark, H.M Cleveland, Tom Cleveland, Tom Cleveland, Tom Cleveland, Tom Cleveland, Tom Cleveland, Tom Coakley, Francis Coakley, George Coakley, George Cobb, Bill Coakley, George Cobb, Bill Coker, Batch Coker, Butch Coker, Ray Coker, Ray Coker, Ray Coker, Ray Cole, R.A. Coleman, Jim Collins, Pat Cook, J.A. Corbin, Ted Cordileone, Lou Cositore, Vince Courtney, M.I	$\begin{array}{c} 3 1986, 88, 89\\ 1 1988\\ 3 1933-35\\ 3 2000-02\\ 2 1997, 98\\ 2 1997, 98\\ 2 1997, 98\\ 2 1997, 98\\ 2 1997, 98\\ 2 1997, 98\\ 3 1997, 98\\ 3 1997, 41\\ 3 1939-41\\ 3 1939-41\\ 3 1939-41\\ 2 1939-41\\ 3 1939-41\\ 3 1939-41\\ 3 1937-59\\ 3 1942, 43, 47\\ 3 1940-42\\ 3 1955\\ 1 1997\\ 1 1955\\ 1 1997\\ 1 1955\\ 1 1997\\ 1 1955\\ 1 1995\\ 1 1955\\ 1 1955\\ 1 1955\\ 1 1955\\ 1 1955\\ 1 1955\\ 1 1955\\ 1 1955\\ 1$
Charpia, Rusty Chastain, Billy Chastain, Billy Chavous, C.C Childs, Ryan Clackum, Scott Clark, H.M Cleveland, Tom Cleveland, Tom Cleveland, Tom Cleveland, Tom Cleveland, Tom Coakley, Francis Coakley, Francis Coakley, George . Cobb, Bill Coder, Chad Coder, Chad Coker, Butch Coker, Butch Coker, Butch Coker, Ray Coker, Ray Coker, Ray Cole, R.A. Coleman, Jim Collins, Pat Compton, George . Cone, Mickey Cook, J.A. Corbin, Ted Costore, Vince Courtney, M.I. Couture, Mike Cowart, Lawton	$\begin{array}{c} 3 1986, 88, 89\\ 1 1988\\ 3 1933-35\\ 3 2000-02\\ 2 1997, 98\\ 2 1997, 98\\ 2 1997, 98\\ 2 1997, 98\\ 2 1997, 98\\ 2 1997, 98\\ 3 1947\\ 2 1947\\ 2 1997, 98\\ 3 1939-41\\ 3 1939-41\\ 3 1939-41\\ 3 1945, 46\\ 1 1996\\ 1 2001\\ 3 1945, 46\\ 1 1945, 46\\ 1 1946, 42\\ 3 1957-59\\ 3 1955\\ 1 1955\\ 1 1955\\ 1 1955\\ 1 1955\\ 1 1955\\ 1 1955\\ 1 1955\\ 1 1955\\ 1 1955\\ 1 1955\\ 1 1955\\ 1 1955\\ 1 1955\\ 1 1955\\ 1 1955\\ 1$
Charpia, Rusty Chastain, Billy Chavous, C.C Childs, Ryan Clackum, Scott Clark, H.M. Cleveland, Tom Cleveland, Tom Cleveland, Tom Cline, Steve Cline, Ty Coakley, Francis Coakley, Francis Coakley, George . Cobb, Bill Cohen, Earl Cohen, Earl Cohen, Earl Coher, Chad Coker, Butch Coker, Butch Coker, Butch Coker, Ray Coker, Ray Cole, R.A. Coleman, Jim Collins, Pat Compton, George . Cone, Mickey Cook, Brandt Cook, J.A. Corbin, Ted Cordileone, Lou Costione, Vince Courtney, M.I. Couture, Mike Cowart, Lawton Cox, Carol	$\begin{array}{cccccccccccccccccccccccccccccccccccc$
Charpia, Rusty Chastain, Billy Chavous, C.C Childs, Ryan Clackum, Scott Clark, H.M Clark, H.M Clark, H.M Clark, H.M Clark, Bart Clark, H.M Clark, H.M Clark, Scott Clark, H.M Coleaday, Francis Coakley, Francis Coakley, Francis Coakley, Faracis Coakley, George Cobb, Bill Cohen, Earl Cober, Batt Cohen, Earl Cohen, Earl Cohen, Earl Cohen, Earl Coker, Ruy Coker, Ruy Coker, Ray Coker, Ray Coker, Ray Coker, Ray Coker, Ray Coker, Ray Coker, Ray Coker, Ray Coker, Ray Coker, Ray Collins, Pat Compton, George Cook, J.A Corbin, Ted Coox, J.A Cortine, Vince Courtney, M.I Coutre, Mike Cowart, Lawton Cox, Carol Cram, Josh	$\begin{array}{c} 3 1986, 88, 89\\ 1$
Charpia, Rusty Chastain, Billy Chastain, Billy Chavous, C.C Childs, Ryan Clackum, Scott Clark, H.M Clark, H.M Clark, H.M Clark, H.M Clark, H.M Clark, Francis Coakley, Francis Coakley, Francis Coakley, Francis Coakley, George Cobb, Bill Coakley, George Cobb, Bill Cohen, Earl Coder, Chad Coker, Butch Coker, Butch Coker, Ray Coker, Ray Coker, Ray Coker, Ray Coker, Ray Cole, R.A Coleman, Jim Collins, Pat Cook, J.A Corbin, Ted Cordileone, Lou Courtney, M.I Coutrue, Mike Cowart, Lawton Cox, Carol Cram, Josh Crocker, Barry	$\begin{array}{c} 3 1986, 88, 89\\ 1$
Charpia, Rusty Chastain, Billy Chavous, C.C Childs, Ryan Clackum, Scott Clark, H.M Clark, H.M Clark, H.M Clark, H.M Clark, Bart Clark, H.M Clark, H.M Clark, Scott Clark, H.M Coleaday, Francis Coakley, Francis Coakley, Francis Coakley, Faracis Coakley, George Cobb, Bill Cohen, Earl Cober, Batt Cohen, Earl Cohen, Earl Cohen, Earl Cohen, Earl Coker, Ruy Coker, Ruy Coker, Ray Coker, Ray Coker, Ray Coker, Ray Coker, Ray Coker, Ray Coker, Ray Coker, Ray Coker, Ray Coker, Ray Collins, Pat Compton, George Cook, J.A Corbin, Ted Coox, J.A Cortine, Vince Courtney, M.I Coutre, Mike Cowart, Lawton Cox, Carol Cram, Josh	$\begin{array}{c} 3 1986, 88, 89\\ 1$
Charpia, Rusty Chastain, Billy Chastain, Billy Chavous, C.C Childs, Ryan Clackum, Scott Clark, H.M Cleveland, Tom Cleveland, Tom Cleveland, Tom Cleveland, Tom Cleveland, Tom Coakley, Francis Coakley, Francis Coakley, George Coakley, George Coakley, George Cobb, Bill Cohen, Earl Coder, Chad Coker, Butch Coker, Butch Coker, Butch Coker, Ray Coker, Ray Coker, Ray Coker, Ray Coker, Ray Coleman, Jim Collins, Pat Compton, George Corbin, Ted Corbin, Ted Corbin, Ted Courtney, M.I. Couture, Mike Cowart, Lawton Cox, Carol Cram, Josh Crooke, E.J	$\begin{array}{c} 3 1986, 88, 89\\ 1$
Charpia, Rusty Chastain, Billy Chastain, Billy Chavous, C.C Childs, Ryan Clackum, Scott Clark, H.M Cleveland, Tom Cleveland, Tom Cleveland, Tom Cleveland, Tom Cleveland, Tom Coakley, Francis Coakley, George . Coakley, George . Coakley, George . Coder, Ball Coder, Chad Coker, Butch Coker, Butch Coker, Butch Coker, Butch Coker, Ray Coker, Barny Covart, Lawton Cox, Carol Cram, Josh Crosby, Ralph	$\begin{array}{cccccccccccccccccccccccccccccccccccc$
Charpia, Rusty Chastain, Billy Chastain, Billy Chavous, C.C Childs, Ryan Clackum, Scott Clark, H.M Cleveland, Tom Cleveland, Tom Cleveland, Tom Cleveland, Tom Cleveland, Tom Coakley, Francis Coakley, Francis Coakley, George . Cobb, Bill Coder, Chad Coder, Chad Coker, Butch Coker, Butch Coker, Butch Coker, Butch Coker, Ray Coker, Ray Coker, Ray Cole, R.A. Coleman, Jim Collins, Pat Compton, George . Cone, Mickey Cook, Brandt Cook, J.A. Corbin, Ted Corbin, Ted Courtney, M.I. Couture, Mike Cowart, Lawton Cox, Carol Cram, Josh Crosby, Ralph Crosby, Ralph	$\begin{array}{cccccccccccccccccccccccccccccccccccc$
Charpia, Rusty Chastain, Billy Chastain, Billy Chavous, C.C Childs, Ryan Clackum, Scott Clark, H.M Cleveland, Tom Cleveland, Tom Cleveland, Tom Cleveland, Tom Cleveland, Tom Coakley, Francis Coakley, George . Coakley, George . Coakley, George . Coder, Ball Coder, Chad Coker, Butch Coker, Butch Coker, Butch Coker, Butch Coker, Ray Coker, Barny Covart, Lawton Cox, Carol Cram, Josh Crosby, Ralph	$\begin{array}{c} 3 1986, 88, 89\\ 1$

Crowley, Jim 4 1988-91



and a support the second second

Fred DeBerry

Croxton, Billy 2 1934,	35
Culberson, Ken 4 1948-	
Currier, Steve 1 198	85
Curtis, John 1 190	
	00
D	
Daniels, Fred 3 1990-	92
Dantzler, Ellis 2 1965,	66
Davidson, Mark 1 198	
Davis, Billy 1 198	83
Davis, J.H 1 193	31
Davis, J.W 1 193	33
Dawsey, Jason 3 1993-	95
Deanhardt, Luke 3 1948-	50
DeBerry, Fred 3 1957-	59
DeBerry, Joe 3 1989-	91
Decker, J.B 1 193	31
Dellastatious, Andy 1 193	39
DeLoach, Arthur 1 193	37
DeMaino, L.J 1 200	02
Demarest, Alan 3 1968-	
DeMoura, Eric 4 1994-	97
Dempsey, A.G 1 19	51
Dempsey, Bob 1 19	
Dillon, Scott 2 1985,8	
Dinneen, John 2 1966,	
Dixon, Eddie 2 1969,	
Dobson, Clyde 2 1939,4	
Douglass, Jesse 1 199	
Drake, Johnny 1 19	
Duffie, Will 3 1994-	
Duke, Bill 3 1980-	
Dunlap, Floopy 1 192	
Dunlap, Gene 1 19	
Durham, W.S 2 1934,	35
-	
F	

Ε

_		
Eckerl, Tony	3	1973-75
Edwards, Jim	2	1937,38
Eggleston, Jamie .	4	1992-95
Ellis, Brian	4	1997-00
Ellisor, Dave	3	1961-63
Embler, Jason	4	1994-97
Eskew, Bud	1	1928
Eskew, Jerry	1	1968
Evans, Garrick	1	2002
Evans, Jim	2	1951,52
Eydenberg, Mike	2	1993,94

F
Fahrney, Gary 1 1976
Fairey, Burke 4 1985-88
Faw, Brian 2 1989,90
Fish, Barry 1 1963
Fisher, Jeff 1 1985
Fisher, Leo 3 1943,47,48
Fitzsimmons, Pat . 3 1973-75
Fleming, Ray 2 1946,47
Foley, Bill 3 1975-77
Folger, Al 3 1936-38
Ford, Bill 2 1950,51
Fordham, Red 2 1930,31

Foster, Chuck		
Fox, R.H	1	1938
Frank, Kyle	31	999,01,02
Frantz, Tim	1	1995
Frazier, Ron	3	. 1988-90
Freeman, Eddis	1	1945
Freeman, Todd	1	1978
Fulton, Jay	2	. 1983,84

G Gaddis, Bob 2 1948,49

Gaines, Roger 3 1952,53,55
Gallagher, Glenn 2 1980,81
Galloway, Paul 4 1993-96
Gambrell, Sam 1 1957
Garrison, Dave 1 1956
Gerhardt, Rusty 4 1969-72
Gibson, Nelson 3 1966-68
Gilbert, Jeff 3 1981-83
Gillespie, Frank 4 1943,47-49
Glaser, Nick 2 2000,01
Good, Jay 3 1941-43
Graham, Lindsay 4 1970-73
Green, Steve 1 1985
Green, Zane 2 2001,02
Greene, Khalil 4 1999-02
Griffith, Nig 4 1947-50
Grogan, R.L 1 1946
Guin, Greg 3 1979-81

н Hackett, Roger 1 1982 Hackle, Trent 2 1991,92 Hahn, Jeff 1 2002 Hair, Billy 1 1951 Hall, Charlie 1 1952 Hamilton, Hines 1 1948 Hamilton, Lin 4 1971-74 Hampton, Mike 2 1993,94 Harbeson, Gene ... 3 1961-63 Harrelson, Paul ... 3 2000-02 Harris, Jason 2 1998,99 Harrison, Donovan . 1 1998 Harrison, R.M. 1 1955 Hauser, Scott 3 1995-97 Hawkins, Ty 1 1987 Haynes, Richard .. 4 1971-74 Hazle, Jim 1 1947 Hazle, Joe 1 1947 Heap, Edward 3 .. 1934,36,37 Heck, Chris 1 1999 Heffernan, Bert 4 1985-88 Helms, Garry 1 1967 Hendley, Bailey 3 1958-60 Hendley, Dick 3 1949-51 Hendricks, Pete 2 1971,72 Hendrix, W.C. 1 1937 Henrie, Matt 3.. 1999,01,02 Herring, J.C. 2 1942,43 Hess, David 1 1982 Hester, Ricky 2 1982,83 Hewitt, Batson 2 1929,30 Heyward, R.C. 3 1936-38 Hicks, J.C. 2 1951,52 Hildebrand, Nolten . 2 1952,54 Hines, J.R. 1 1951 Hinson, Randy 3 1934-36 Hoffman, Doug 3 1957-59 Hoffman, G.C. 1 1930 Hoffman, J.L. 2 1931,32 Hogan, Patrick 2 2001,02 Holland, Eddie 3 1968-70 Holliday, Winston . 3 1940-42 Holstad, Brian 4 1997-00

Holtz, Mike 4 1991-94

Horton, Frank 2 1939,40

Hourigan, Jeff 1 2002

Hubbard, Bob 1 1957
Hudgins, Tom 3 1968-70
Huggins, Elmer 1 1960
Huggins, Mike 3 1986,87,89 Hughes, Bob 4 1945,49-51
Hughes, Bob 4 1945,49-51
Hughes, Jerald 1 1972
Humphries, Leonard 3 1954-56
Hussey, R.E 1 1953
1
•
Ing, Charlie 3 1972-74
Irick, Ed 3 1939-41
_
J
Jackson, Steven . 2 2001,02
Jackson, Tony 3 1963-65
James, Bill 3 1966-68
Jay, John 4 1984-87
Jersild, Aaron 4 1988,90-92
Jessen, Herb 3 1940,42,43
Johnson, Johnny 2 1968,70
Johnson, Laval 3 1967-69
Johnson, Michael . 3 2000-02
Jones, Jimmy 1 1948
Jones, Johnny 2 1962,63
Joyce, Hardin 2 1947,49
Joye, Charlie 2 1943,46
Joye, J.D 1 1931
Jordan, J.J 1 1942
Justus, Johnny 1 1929
к
Kaltenbach, Leo 1 1955
Kaltenbach, Leo 1 1955 Kane, Jeff 1 1999
Kaltenbach, Leo 1 1955 Kane, Jeff 1 1999
Kaltenbach, Leo 1 1955 Kane, Jeff 1 1999 Kearse, H.H 1 1932
Kaltenbach, Leo 1 1955 Kane, Jeff 1 1999 Kearse, H.H 1 1932 Kea, Hootie 3 1949-51
Kaltenbach, Leo 1 1955 Kane, Jeff 1 1999 Kearse, H.H 1 1932 Kea, Hootie 3 1949-51 Kendall, Chet 2 1990,91
Kaltenbach, Leo 1 1955 Kane, Jeff 1 1999 Kearse, H.H 1 1932 Kea, Hootie 3 1949-51 Kendall, Chet 2 1990,91 Kenyon, Bobby 3 1978-80
Kaltenbach, Leo 1 1955 Kane, Jeff 1 1999 Kearse, H.H 1 1932 Kea, Hootie 3 1949-51 Kendall, Chet 2 1990,91 Kenyon, Bobby 3 1978-80 Keppen, Jeff 2 1993,94
Kaltenbach, Leo 1 1955 Kane, Jeff 1 1999 Kearse, H.H 1 1932 Kea, Hootie 3 1949-51 Kendall, Chet 2 1990,91 Kenyon, Bobby 3 1978-80 Keppen, Jeff 2 1993,94 Key, Jimmy 3 1980-82
Kaltenbach, Leo 1 1955 Kane, Jeff 1
Kaltenbach, Leo 1 1955 Kane, Jeff 1 1999 Kearse, H.H 1 1932 Kea, Hootie 3 1949-51 Kendall, Chet 2 1990,91 Kenyon, Bobby 3 1978-80 Keppen, Jeff 2 1993,94 Key, Jimmy 3 1980-82
Kaltenbach, Leo 1 1955 Kane, Jeff 1 1999 Kearse, H.H 1 1932 Kea, Hootie 3 1949-51 Kendall, Chet 2 1990,91 Kenyon, Bobby 3 1978-80 Keppen, Jeff 2 1993,94 Key, Jimmy 3 1980-82 Khoury, Pete 2 1953
Kaltenbach, Leo 1 1955 Kane, Jeff 1 1999 Kearse, H.H 1 1932 Kea, Hootie 3 1949-51 Kendall, Chet 2 1990,91 Kenyon, Bobby 3 1978-80 Keppen, Jeff 2 1993,94 Key, Jimmy 3 1980-82 Khoury, Pete 2 1953
Kaltenbach, Leo 1 1955 Kane, Jeff 1 1999 Kearse, H.H 1 1932 Kea, Hootie 3 1949-51 Kendall, Chet 2 1990,91 Kenyon, Bobby 3 1978-80 Keppen, Jeff 2 1993,94 Key, Jimmy 3 1980-82 Khoury, Pete 2 1976,77 Kimbrell, Mike 4 1988-91 King, Don 1 1953 King, H.T 1
Kaltenbach, Leo 1 1955 Kane, Jeff
Kaltenbach, Leo 1 1955 Kane, Jeff 1
Kaltenbach, Leo 1 1955 Kane, Jeff 1
Kaltenbach, Leo 1 1955 Kane, Jeff 1
Kaltenbach, Leo 1 1955 Kane, Jeff 1 1999 Kearse, H.H. 1 1932 Kea, Hootie 3 1949-51 Kendall, Chet 2 1990,91 Kenyon, Bobby 3 1978-80 Keppen, Jeff 2 1993,94 Key, Jimmy 3 1980-82 Khoury, Pete 2 1976,77 King, Don 1 1983 King, Don 1 1953 King, H.T. 1 1943 Kingsmore, Doug 3 1952-54 Koncebel, Fred 3 1950-52 Koch, Billy 3 1949-66 Kowitz, Brian 3 1988-90
Kaltenbach, Leo 1 1955 Kane, Jeff 1
Kaltenbach, Leo 1 1955 Kane, Jeff 1
Kaltenbach, Leo 1 1955 Kane, Jeff
Kaltenbach, Leo 1 1955 Kane, Jeff 1 1999 Kearse, H.H 1 1932 Kea, Hootie 3 1949-51 Kendall, Chet 2 1990,91 Kenyon, Bobby 3 1978-80 Keppen, Jeff 2 1993,94 Key, Jimmy 3 1980-82 Khoury, Pete 2 1980-82 Khoury, Pete 2 1980-82 Khoury, Pete 2 1980-82 King, Don 1 1983 King, H.T 1 1943 Kingsmore, Doug . 3 1952-54 Klosterman, Ryan . 1 2001 Knoebel, Fred 3 1955-52 Koch, Billy 3 1988-90 Kuester, Steve 3 1988-90 Kuester, Steve 3 1968-70 L Lakey, Ed 1 1958
Kaltenbach, Leo 1 1955 Kane, Jeff 1 1999 Kearse, H.H 1 1932 Kea, Hootie 3 1949-51 Kendall, Chet 2 1990,91 Kenyon, Bobby 3 1978-80 Keppen, Jeff 2 1993,94 Key, Jimmy 3 1980-82 Khoury, Pete 2 1980-82 Khoury, Pete 2 1980-82 Khoury, Pete 2 1980-82 King, Don 1 1983 King, H.T 1 1943 Kingsmore, Doug . 3 1952-54 Klosterman, Ryan . 1 2001 Knoebel, Fred 3 1955-52 Koch, Billy 3 1988-90 Kuester, Steve 3 1988-90 Kuester, Steve 3 1968-70 L Lakey, Ed 1 1958
Kaltenbach, Leo 1 1955 Kane, Jeff 1 1999 Kearse, H.H 1 1932 Kea, Hootie 3 1949-51 Kendall, Chet 2 1990,91 Kenyon, Bobby 3 1978-80 Keppen, Jeff 2 1993,94 Key, Jimmy 3 1980-82 Khoury, Pete 2 1980-82 Khoury, Pete 2 1980-82 Khoury, Pete 2 1980-82 King, Don 1 1983 King, H.T 1 1943 Kingsmore, Doug . 3 1952-54 Klosterman, Ryan . 1 2001 Knoebel, Fred 3 1955-52 Koch, Billy 3 1988-90 Kuester, Steve 3 1988-90 Kuester, Steve 3 1968-70 L Lakey, Ed 1 1958
Kaltenbach, Leo 1 1955 Kane, Jeff 1 1999 Kearse, H.H 1 1932 Kea, Hootie 3 1949-51 Kendall, Chet 2 1990,91 Kenyon, Bobby 3 1978-80 Keppen, Jeff 2 1993,94 Key, Jimmy 3 1980-82 Khoury, Pete 2 1993,94 Key, Jimmy 3 1980-82 Khoury, Pete 2 1993,94 King, Don 1 1983 King, H.T 1 1943 Kingsmore, Doug . 3 1952-54 Klosterman, Ryan . 1 2001 Knoebel, Fred 3 1954-96 Kowitz, Brian 3 1988-90 Kuester, Steve 3 1988-90 Kuester, Steve 3 1968-70 L Lakey, Ed 1 1958 LaBella, Barney 1 1955 Lam, Elmo 3 1961-63
Kaltenbach, Leo 1 1955 Kane, Jeff 1
Kaltenbach, Leo 1 1955 Kane, Jeff 1
Kaltenbach, Leo 1 1955 Kane, Jeff 1
Kaltenbach, Leo 1 1955 Kane, Jeff 1 1999 Kearse, H.H. 1
Kaltenbach, Leo 1 1955 Kane, Jeff 1



LeCroy, Bradley ... 4 1997-00

LeCroy, Matthew .. 3 1995-97

Lee, Harry 1 1935

Bradley LeCroy





All-Time Lettermen

Quinn, Dewey 2 1946,47 Quinn, Winston 1 1946

Quintrell, Randy ... 4 1974-77

R

Ramey, E.L. 2 1930,31

Reames, Joe Don . 1 1999

Reba, Steve 4 1999-02

Reese, Gerald 1 1960

Rentz, Luther 3 .. 1942,43,47

Rigsby, Tim 2 1989,90

Riley, Ryan 1 2000 Riley, Stick 2 1945,46

Rivers, I.N. 2 1932,33

Roberson, Craig ... 4 1980-83

Robinson, Jerome . 2 1995,96

Roller, Jimmy 3 1959-61 Roper, Doug 3 .. 1996,98,99

Ross, Jack 1 1946 Rowland, Joey 2 1986,87

Russ, Frank 4 1980-83

Russell, Don 3 1968-70 Russell, J.M. 1 1945 Ryan, Lanny 2 1960,62 S

Sampson, Pete 1 1975 Sanders, H.L. 1 1946 Sanders, Smiley ... 2 1972,73 Santivasci, Jerome . 4 .. 1985,87-89

Sargent, Dick 1 1964 Satterfield, Shawn . 2 1992,93 Sauve, Jeff 4 1992-95

Saylors, Robby 2 1952,53 Schmidt, Jarrod 3 2000-02

Schmitt, Paul 3 1977-79

Schroeder, Bill 3 1977-79

Schroeder, Bryan . 3 .. 1994,95,97

Scott, Ray 2 1996,97

Seibert, Kurt 3 1974-76

Severs, John 3 1969-71 Sexton, Jay 2 1980,81 Sharman, Howard . 2 1964,67

Sheaffer, Danny ... 1 1980

Shealy, Don 3 1955-57 Shealy, Lonnie 2 1954,55

Shepard, David 1 1996

Sherard, Hale 1 1947

Sheriff, Glenn 1 1956 Sherman, Joe 3 1932-34

Shore, Henry 3 1934-36

Lee, Larry 2 1973,74
Lemaster, Dave 4 1980-83
Lindsay, H.N 1 1945
Livingston, Doug 2 1995,96
Lockhart, Mike 3 1989,91,92
Locklair, Pop 1 1941
Lodgek, Ed 1 1966
Looper, J.M 1 1946
Lomax, Nicky 3 1961-63
Lombardi, Justin 1 1999
Lowder, Clayton 2 1959,60
Lowell, Bob 3 1964,65,67
Lowery, Phillip 3 1986-88
Lumsden, Tyler 1 2002
Lynn, Dave 2 1960,61
Lynn, Kevin 2 2000,01
Lyon, Tommy 2 1962,63

М

м
Macrina, Eric 4 1988-91
Magill, Dick 3 1928-30
Mahaffey, C.R 2 1928,29
Mahoney, Collin 1 2002
Mahoney, Mike 2 1975,81
Mahony, Bob 2 1975,76
Malec, Mark 1 1975
Malkmus, David 1 1977
Mallon, Tom 2 1983,84
Marchal, Doug 2 1986,87
Marsella, Ben 2 1963,64
Marsh, Bill 1 1957
Martin, Glenn 2 1982,83
Martin, Lynn 1 1983
Martin, W.N 1 1928
Martin, W.R 3 1942,43,47
Masone, Tony 2 1978,79
Mathews, Ray 4 1948-51
Matthews, Houston 2 1976,77
Matz, Brian 3 1994-96
Mazey, Randy 4 1985-88
McCall, Jack 3 1964-66
McCall, Mike 1 1967
McCleon, Dexter 2 1993,94
McCollom, Jim 4 1982-85
McCray, Ontrell 2 1996,97
McDaniel, Mark 1 1976
McDonald, Leon 2 1957,58
McGee, J.W 1 1946
McKay, Ray 4 1948-51
McLaurin, Charles . 2 1951,52
McMakin, Lynwood 2 1946,47
McMillan, Raiford . 1 1929
McMillon, Billy 3 1991-93
Meekins, Larry 2 1974,75
Melzer, Scott 3 1991-93
Milchin, Mike 3 1987-89
Miller, Bob 1 1933
Miller, David 3 1993-95
Miller, Jeff 4 1990-93
Miller, Seth 2 2001,02
Miller, Scott 2 1991,92
Mimms, Charlie 3 1942,43,46
Monahan, Shane 3 1993-95
Monin, Andy 4 1991-94
Moore, Gene 4 1946-49
Moore, J.N 1 1928
Moore, Jim 1 1947
Moore, L.H 1 1946
Moore, Ronnie 2 1964,65
Mork, Hoby 1 1993
Morris, Bobby 2 1953,54
Morris, Jeff 4 1990-93
Morris, Wyman 3 1952-54
Morrow, Sam 1 1951
Mottl, Ryan 4 1997-00
Murr, Jack 1 1974
Murray, Joe 1 1952
Musselman, Ron 2 1976,77
Myers, Doby 1 1956
Myers, Pete 3 1965-67



John Pawlowski

N	1
Nilsson, Steve	3 1976-78
Nimmer, W.A	1 1930
Nivens, H.B	2 1929,30
Nixon, Buddy	
Norris, Bobby	1 1959
Northrup, Kevin .	
Nystrom, Peter	1 1998
C)
Oakley, Bill	1 1963
O'Dell, Billy	3 1952-54
Ogburn, Mac	1 1962
Olson, Dave	2 1961,62
O'Quinn, Jim	2 1955,56
Owen, Jim	2 1955,56
Owen, W.H	1 1945
Owens, Jimmy	1 1964
Owens, Randy	1 1973
F)
Pack, Tommy	2 1964,66
Padgett, Matt	
Pagliei, Joe	1 1953
Paradis, Mike	
Parker, Ace	
Parker, Tim	3 1987,88,90
Parkins, R.A	2 1931,32
Parmer, Bill	
Parrish, Scott	
Parsons, Jeff	
Pasqualini, Charlie	
Patterson, Choppy	
Paulling, Bob	
Pavilack, Harry	
Pawlowski, John	
Pawlowski, John A	
Pearman, Deas .	
Pearman, F.E	
Peele, Tim	
Peltz, Pete	
Pennington, Clyde	
Phillips, Chad	
Pickens, Bob	
Player, W.W	
Poe, Sam	,
Pomeranz, Mike	
Porter, Chuck	
Powers, Scott	
Priester, Buck	
Pritchett, Jesse .	
Proctor, Landrum Prophet, Bill	1. 3 1931-33
Proto, Mike	
Pruitt, June	
Pulaski, Mike Pumphrey, Ed	
Pyzik, Steve	5 2000-02
c)
L	¢

Qualters, Tommy ... 4 1975-78 Quinn, Andrew 1 1946

Frai	nk B	1166
гі аі	ік п	uss

C	
0 0	
0.0	P
	In
N	

Justin Singleton

Smith, Brodie 1 1994
Smith, Bryan 2 1981,82
Smith, Buster 3 1967-69
Smith, Dale 2 1964,65
Smith, Joe 1 1955
Smith, Jon 3 2000-02
Smith, Romaine 2 1930,31
Smith, Tad 2 1990,91
Smith, Tommy 1 1985
Snipes, G.L 2 1938,39
Snyder, Brian 3 1977-79
Spears, Derek 2 1984,85
Spiers, Bill 3 1985-87
Spiers, Bud 3 1957-59
Spiers, Michael 4 1988-91
Spires, Adam 1 1997
Sprouse, Dave 2 1959,60
Squires, Bob 1 1984
Stanley, Henrí 4 1997-00
Steele, Bill 3 1985-87
Stefan, Todd 4 1988-91
Stewart, Randy 1 1971
Stidham, Ryan 1 1991
Stone, Casey 4 1998-01
Stone, George 2 1984,85
Stowe, Harold 3 1957-59
Stroud, Dan 2 1947,49
Sturgeon, Chris 1 1993
Suggs, Dick 1 1959
Sullivan, Hank 1 1943
Sullivan, Mike 3 1977-79
Sutton, George 3 1964-66
Swails, A.C 2 1934,35
Swanner, Jamie 1 1983
Sweetenburg, Dick . 4 1953-56
т
Taulbee, Andy 3 1992-94
Taylor, Joe 2 1992,93
• · · · · · · · · · · · · · · · · · · ·

Taulbee, Andy 3 1992-94
Taylor, Joe 2 1992,93
Taylor, Joey 2 1961,62
Templeton, Jim 1 1957
Terrill, Brett 2 1974,75
Teufel, Tim 2 1979,80
Thompson, Tommy 2 1985,86
Threadgill, Henry 4 1986-89
Timmerman, J.A 1 1945
Toth, Bill 2 1955,56
Trapp, Billy 3 1978-80
Triplett, Russell 2 2001,02
Tripp, David 3 1988-90
Troutman, John 2 1934,35
Truluck, John 2 1939,40
Tucker, Steve 4 1973-76
Tyler, H.H 1 1945

U		
Ulmer, Reed	1	1948
Ulnick, Burton	1	1945
Underwood, J.F	1	1936
Urrico, Anthony	1	2001

Van Dyke, Steve	4	1980-83
Van Volkenburg, Dave	4	1969-72
Verner, A.C	1	1937

ν

Valiente, Roberto. 1 2002

Verner, A.C. 1 1937 Veronee, Jack 1 1961 Vessell, Jeff 1 1999 Vincent, Damon ... 2 1961,62 Vining, Ken 3 1994-96

w

W	
Waldrop, Kenny	1 1966
Walling, Denny	1 1975
Ward, Mike	2 1969,70
Ward, Ryan	
Waters, Keith	
Watkins, G.L	
Watson, Charlie	
Watson, Mark	
Watson, N.E	
Watson, Reed	
Weeks, Calvin	
Neems, Billy	
Welch, Scott	
Werner, Brian	
Whitaker, Oliver	
White, Craig	
White, Matt	
Whitfield, Larry	
Whitfield, Mike	
Wiles, Lee	
Williams, J.A	
Williams, Keith	
Williams, Ray	
Williams, Rodney .	
Williams, Steve	4 1984-87
Wilson, Larry	3 1956-58
Wilson, Mitch	
Wilson, Rick	
Winchester, Scott .	
Wingo, Billy	
Wisniewski, Gene .	
Noessner, Dave	
Noodruff, Foggy	
Wrenn, David	
Wright, Charlie	
Wyatt, Steve	3 1974-76

Y Young, Rick 2 1969,70 Youngman, Steve . 2 1978,79

Z Ziegler, M.G. 3 1928-30 Zupa, Ron 3 1966-68

Note: **Bolded** players denote 2003 players.



Ron Zupa

16 Consecutive NCAA Tournament Appearances



Year-By-Ye	ar Team	Records
------------	---------	---------



-				
Coach	Year	w	L	т
R.T.V. Bowman	1896	0	2	0
	1897	No	Team	
R.T.V. Bowman	1898	2	4	0
Unknown	1899	4	3	0
Unknown	1900	8	2	0
John Heisman	1901	10	2	1
John Heisman	1902	9	3	0
John Heisman	1903	9	1	0
John Heisman	1904	8	5	1
J.W. McMakin	1905	6	8	1
Phillip Sitton				
J.W. McMakin	1906	6	10	1
Frank Shaughnessy	1907	9	7	1
Robert Lynch	1908	6	11	0
Jesse Reynolds	1909	10	12	0
Joe Holland	1910	10	11	0
Frank Dobson	1911	13	10	0
Frank Dobson	1912	11	6	0
Frank Dobson	1913	13	5	0
Coach Robertson	1914	16	6	0
Vet Sitton	1915	13	7	0
Vet Sitton	1916	13	11	1
Country Morris	1917	13	13	0
Jiggs Donahue	1918	11	6	0
Jiggs Donahue	1919	6	15	1
Country Morris	1920	4	15	0
Larry Conover	1921	5	14	0
L. V. H. Durfee	1922	10	8	0
L. V. H. Durfee	1923	12	6	1
L. V. H. Durfee	1924	6	10	0
Thomas May	1925	11	14	0
Cul Richards	1926	8	11	0
Tink Gillam	1927	11	13	1
Joe Guyon	1928	12	9	2
Joe Guyon	1929	15	11	1
Joe Guyon	1930	9	14	0
Joe Guyon	1931	6	2	0
Jess Neely	1932	14	6	0
Jess Neely	1933	11	11	0
Jess Neely	1934	8	8	1
Jess Neely	1935	16	7	1
Jess Neely	1936	6	11	0
Jess Neely	1937	7	12	0
Jess Neely	1938	6	12	0



The second second

Pct. .000 .333 .571 .800 .808 .750 .900 .607 .433

.382 .559

.353 .455 .476 .565 .647 .722 .727 .650 .540 .500 .647 .295 .210 .263

.556 .658 .375 .440 .420 .460 .565 .574 .391 .750 .700 .500 .500 .688 .353 .368 John Heisman



Frank Howard



Jess Neely

Coaching Records

.333

Unknown (2) 1899,00 12 5 0 John Heisman (4) 1901-04 36 11 2 J.W. McMakin (2) 1905,06 12 18 2 Frank Shaughnessy (1) 1907 9 7 1 Robert Lynch (1) 1908 6 11 0 Jesse Reynolds (1) 1909 10 12 0 Joe Holland (1) 1910 10 11 0	Pct. .250 .706 .755 .406 .559
R.T.V. Bowman (2) 1896,98 2 6 0 Unknown (2) 1899,00 12 5 0 John Heisman (4) 1901-04 36 11 2 J.W. McMakin (2) 1905,06 12 18 2 Frank Shaughnessy (1) 1907 9 7 1 Robert Lynch (1) 1908 6 11 0 Jesse Reynolds (1) 1910 10 11 0	.250 .706 .755 .406
Unknown (2) 1899,00 12 5 0 John Heisman (4) 1901-04 36 11 2 J.W. McMakin (2) 1905,06 12 18 2 Frank Shaughnessy (1) 1907 9 7 1 Robert Lynch (1) 1908 6 11 0 Jesse Reynolds (1) 1909 10 12 0 Joe Holland (1) 1910 10 11 0	.706 .755 .406
John Heisman(4) 1901-0436112J.W. McMakin(2) 1905,0612182Frank Shaughnessy(1) 1907971Robert Lynch(1) 19086110Jesse Reynolds(1) 190910120Joe Holland(1) 191010110	.755 .406
J.W. McMakin (2) 1905,06 12 18 2 Frank Shaughnessy (1) 1907 9 7 1 Robert Lynch (1) 1908 6 11 0 Jesse Reynolds (1) 1909 10 12 0 Joe Holland (1) 1910 10 11 0	.406
Frank Shaughnessy (1) 1907 9 7 1 Robert Lynch (1) 1908 6 11 0 Jesse Reynolds (1) 1909 10 12 0 Joe Holland (1) 1910 10 11 0	
Robert Lynch (1) 1908 6 11 0 Jesse Reynolds (1) 1909 10 12 0 Joe Holland (1) 1910 10 11 0	550
Jesse Reynolds (1) 1909 10 12 0 Joe Holland (1) 1910 10 11 0	.555
Joe Holland (1) 1910 10 11 0	.353
	.455
Frank Dobson (3) 1911-13 37 21 0	.476
	.638
Coach Robertson (1) 1914 16 6 0	.727
Vet Sitton (2) 1915,16 26 18 1	.589
Country Morris (2) 1917,20 17 28 0	.378
Jiggs Donahue (2) 1918,19 17 21 1	.449
Larry Conover (1) 1921 5 14 0	.263
L.V.H. Durfee (3) 1922-24 28 24 1	.538
Thomas May (1) 1925 11 14 0	.440
Cul Richards (1) 1926 8 11 0	.421
Tink Gillam (1) 1927 11 13 1	.460
Joe Guyon (4) 1928-31 42 36 3	.537
Jess Neely (7) 1932-38 68 67 2	.504
Randy Hinson (4) 1939,40,46,47 58 19 2	.747
Tom Rogers (2) 1941,42 18 14 0	.563
Frank Howard (1) 1943 12 3 0	.800
Walter Cox (5) 1945,48-51 70 48 1	.592
Bob Smith (6) 1952-57 18 34 2 .352 52 65 2	.445
Bill Wilhelm (36) 1958-93 381 158 1 .706 1161 536 10	.683
Jack Leggett (9) 1994-02 147 66 0 .690 434 172 0	.716
Totals 105 seasons 546 258 3 .678 2188 1211 29	

Coach	Year	W	L	т	Pct.		1000	
Randy Hinson	1939	10	7	0	.588		-	
Randy Hinson	1940	12	2	2	.813		100	
Tom Rogers	1941	10	6	0	.625		The	100
Tom Rogers	1942	8	8	0	.500		200	1
Frank Howard	1943	12	3	0	.800		Sec.	X
	1944		lo Team	_			C.M	(T)
Walter Cox	1945	7	6	0	.538	1	1000	100
Randy Hinson	1946	12	5	0	.706	112	1	12
Randy Hinson	1947	24	5	0	.828	11/2	11	11
Walter Cox	1948	14	12	1	.537	10.0	10	and the second s
Walter Cox	1949	11	12	0	.478	1121	N A	
Walter Cox	1950	20	11	0	.625	В	ill Will	ıelm
Walter Cox	1951	18	7	0	.720			
Bob Smith	1952	10	12	0	.455			
Bob Smith	1953	11	6	0	.647			
Coach	Year	w	L	т	Pct.	ACC	Finish	BA-CB-SW
Bob Smith	*1954	14	10	0	.583	8-4	1 IIII 1st	DA-CD-SW
Bob Smith	1955	7	11	0	.389	5-9	7th	
Bob Smith	1956	4	14	2	.250	2-10-2	7th	
Bob Smith	1950	6	12	0	.230	3-11	8th	
Bill Wilhelm	*1958	22	8	0	.733	12-3	1st	
Bill Wilhelm	*1958	24	8	0	.750	12-3	1st	NP-7-NP
Bill Wilhelm		24 11	。 10	1		7-6		INP-7-INP
	1960				.523		4th	
Bill Wilhelm	1961	12	11	0	.522	6-8	5th	
Bill Wilhelm	1962	17	8	0	.680	8-6	T-3rd	
Bill Wilhelm	1963	15	11	0	.577	9-5	T-2nd	
Bill Wilhelm Bill Wilhelm	1964	13	13	0	.500	6-7	T-4th	
Bill Wilhelm	1965	18	10	2	.663	9-5	2nd	
	1966	20	7	2	.724	9-4	2nd	
Bill Wilhelm	*1967	29	9	0	.763	11-2	1st	NP-7-NP
Bill Wilhelm	1968	27	14	0	.659	11-7	4th	
Bill Wilhelm	1969	27	17	2	.609	12-8-1	3rd	
Bill Wilhelm	1970	32	16	0	.667	14-8	2nd	NP-18-NP
Bill Wilhelm	1971	27	14	0	.659	10-5	2nd	NP-22-NP
Bill Wilhelm	1972	19	15	0	.559	6-7	5th	
Bill Wilhelm	1973	24	16	0	.600	10-2	T-1st	
Bill Wilhelm	1974	23	15	0	.605	10-1	1st	
Bill Wilhelm	1975	33	10	0	.767	10-2	T-1st	NP-25-NP
Bill Wilhelm	*1976	36	15	0	.706	10-2	1st	NP-5-NP
Bill Wilhelm	1977	42	10	0	.808	9-1	1st	NP-5-NP
Bill Wilhelm	*1978	39	14	0	.736	10-2	1st	NP-25-NP
Bill Wilhelm Bill Wilhelm	*1979	40	15 21	0 0	.727 .644	10-1	1st 3rd	NP-9-NP
Bill Wilhelm	*1980	38			.644	6-5		NP-4-NP
	*1981	34	24	0		10-4	T-1st	
Bill Wilhelm	1982	37	22	0	.627 .598	10-2	1st	
Bill Wilhelm Bill Wilhelm	1983	30 38	20	1 0		6-5 12-2	3rd T-1st	
Bill Wilhelm	1984 1985	36	17 30	1	.691 .545	9-4	T-1st	
Bill Wilhelm	1985	30 42	30 21	0	.545	9-4 9-4	3rd	
Bill Wilhelm		42 54	14	1	.790		2nd	10 10 NP
Bill Wilhelm	1987					16-5		10-10-NP
Bill Wilhelm	1988	54 50	14 20	0	.794 .714	18-2 13-5	1st 2nd	15-21-NP 14-14-NP
Bill Wilhelm	*1989 1990	50 43	20	0	.651	13-5	2nd 2nd	14-14-INP
			23	0				
Bill Wilhelm	*1991	60	10	0	.857	18-3 19-5	1st	4-8-NP
Bill Wilhelm Bill Wilhelm	1992	50 45	14	0	.781 .692	19-5	1st	7-10-NP 17-17-16
Jack Leggett	*1993 *1994	45 57	20 18	0 0	.692	20-4	5th 1st	4-9-9
		54	14	0	.700	20-4 20-4	1st	4-9-9 8-8-8
Jack Leggett Jack Leggett	1995 1996	54 51						
			17	0	.750	17-7	2nd	5-4-4
Jack Leggett	1997	41 43	23 16	0	.641 720	13-10 14-9	4th T-2nd	NR-NR-24
Jack Leggett	1998		16 27	0	.729	14-9 13-10	T-2nd	21-23-19 17-13-14
Jack Leggett	1999	42 51	27 18	0	.609 730		3rd 2nd	
Jack Leggett	2000	51 41	18	0	.739 .650	17-7		7-6-5
Jack Leggett	2001		22 17	0		17-7 16-8	2nd	17-13-14
Jack Leggett	2002	54	17 1211	0	.761	16-8	4th	3-3-3
Totals 105	seasons	2188	1211	29	.643	546-258-3		

* - ACC Champions; Note: No Baseball America poll prior to 1981 and no Sports Weekly poll prior to 1993.

120



Bill Wilhelm

In his 36 years as a head coach, all at Clemson, Bill Wilhelm posted a record of 1,161-536-10, making him the fifth-winningest coach in the history of college baseball at the time of his retirement. Wilhelm has indeed earned his place among the legends of the college game.

Serving as head baseball coach at one school for your entire career is quite an accomplishment. Having 36 seasons under your belt is an even greater accomplishment. But spending your entire 36-year career at one school and never having a losing season is incredible. That is one of just many accomplishments for the former Tiger coach.

Wilhelm coached his first game at Clemson, a 7-5 win against Michigan State on March 22, 1958, and the victories never stopped during his 36 years and 1,707 games coached.

Wilhelm had five different teams record at least 50 wins in his career, but his 1993 and last edition may have been his most overachieving squad. The ACC Tournament proved to be pure magic, as the Tigers went through the five-day tournament with a 5-1 record, including a come-from-behind 11-7 win over N.C. State in the championship game.

Clemson received a #2 seed in the NCAA Mideast Regional in Knoxville, TN, the sixthconsecutive year the Tigers were a #1 or #2 seed heading into NCAA postseason action. During play

Win

#100

#200

#300

#400

#500

#600

#700

#800

#900

#1000

#1100

#1

in Knoxville, the 1993 Tigers set the Clemson record for wins against top-25 teams in a season with 13, so the 45 wins were accomplished against a standout schedule. Thirty-two of the 65 games were against teams that played in the NCAA Tournament.

Although Wilhelm enjoyed many rewarding seasons at

Clemson, 1991 was his most successful in terms of victories. The Tigers ran up a 60-10 record that season, the best record in the nation, captured the ACC regular-season title, swept the ACC Tournament and the NCAA Northeast Regional, and earned a trip to the College World Series. That

number of victories set an ACC record for wins in a season, breaking the old record of 54 set by the 1987 and 1988 teams

Wilhelm's 1991 Tigers ranked #4 in **Baseball America's** final poll. The trip to Omaha marked the sixth of his coaching career, and the Tigers' ACC Championship was his 10th as head coach. He was named the District III Diamond Baseball Coach-of-the-Year and the ACC Coach-of-the-Year after the 1991 season.

In his last seven years at Clemson,

Score

11-10

7-5

6-5

2-1

6-0

6-1

9-5

8-1

7-6

7-4

17-10

10-9

158-1, a 70.6-percent winning percentage.

against the league, Wilhelm and the Tigers were 381-

more than any other conference team, and Wilhelm

was the mentor for 11 of them. Clemson has either

won or tied for the regular-season title 22 times, and

The Tigers have won 13 ACC titles outright,

Wilhelm took the Tigers to the NCAA Tournament seven times and his teams posted a 356-115-1 record during that period, an average of nearly 51 wins a year. He took a team to the NCAA tournament 17 times in his career, tops for an ACC baseball

coach.

All-Time Winningest Division I Coaches

Rk	Coach, Current/Last School	Seasons	w	L	т	Pct.
1.	Cliff Gustafson, Texas	29	1,427	373	2	.792
2.	* Augie Garrido, Texas	34	1,380	666	8	.674
3.	* Gene Stephenson, Wichita State	25	1,357	422	3	.762
4.	* Chuck Hartman, Virginia Tech	43	1,338	705	8	.654
5.	Rod Dedeaux, Southern California	45	1,332	571	11	.699
6.	* Larry Hays, Texas Tech	32	1,320	706	2	.651
7.	Bob Bennett, Fresno State	34	1,300	757	8	.631
8.	Ron Fraser, Miami (FL)	30	1,271	438	9	.742
9.	Jack Stallings, Georgia Southern	39	1,258	796	5	.612
10.	* Larry Cochell, Oklahoma	36	1,246	739	3	.628
11.	* Mike Martin, Florida State	23	1,239	416	3	.748
12.	Jim Dietz, San Diego State	31	1,230	751	12	.620
13.	Al Ogletree, Texas-Pan American	41	1,217	713	1	.631
14.	Chuck Brayton, Washington State	33	1,162	523	8	.689
15.	Bill Wilhelm, Clemson	36	1,161	536	10	.683
	Norm DeBriyn, Arkansas	33	1,161	650	6	.641
17.	* Richard Jones, Illinois	36	1,160	670	5	.634
18.	* Ron Polk, Mississippi State	29	1,157	558	1	.675
19.	* Gary Adams, UCLA	33	1,109	832	12	.571
20.	Jim Brock, Arizona State	23	1,100	440	0	.714
* - a	ctive; Note: Records are through the 2	2002 seaso	on.			

Wilhelm's 1,161

wins rank as one of the

most victory totals in any

sport by an ACC head

coach. He posted a

record of 450-188-1

against ACC teams, a

70.5 percentage. That

figure includes the ACC

regular-season games

that did not count in the

ACC standings. In

regular-season play

and

Tournament

Wilhelm was the head coach on 19 of those occasions. Wilhelm had 10 consecutive seasons (1973-82) where the Tigers either won the ACC regular-season or tournament title.

Wilhelm, a native of China Grove, NC, played at N.C. State for two seasons before signing with the Saint Louis Cardinals in June of 1950. After one year of pro baseball, he entered military service, where he spent two years. He played service ball and spent two more years in the professional ranks before returning to college. He entered Catawba College (Salisbury, NC) and received his undergraduate degree in January of 1957.

Upon graduation, Wilhelm began work on his master's degree at North Carolina. At the same time, he served as an assistant coach for the Tar Heels under Walter Rabb and played catcher for Greensboro in the Carolina League. In August of 1958, Wilhelm received his graduate degree from North Carolina while he was coaching at Clemson. He coached Clemson to the College World Series each of his first two seasons with the Tiger program.

In the spring of 1957 when North Carolina played at Clemson, Tiger Athletic Director Frank Howard asked Rabb to recommend a new baseball coach for Clemson so that Clemson's head coach (Bob Smith) could become a full-time football coach. Howard took Rabb's advice and hired Wilhelm.

Wilhelm's Milestone Wins

Opponent

Georgia

Maryland

Newberry

Winthrop

Marshall

Michigan State

South Carolina

South Carolina

Georgia Tech

Georgia Tech

South Carolina

Georgia Southern

Date

3-22-1958

4-2-1960

4-16-1968

4-17-1972

3-11-1976

4-12-1978

3-14-1981

3-12-1984

5-5-1986

4-21-1988

4-29-1990

4-21-1992

Bill Wilhelm totaled 1,161 career victories and six trips to the College World Series in 36 seasons as head coach at Clemson, while never suffering a losing season.

Wilhelm's Accomplishments

- · Posted a record of 1,161-536-10 in 36 seasons at Clemson (1958-93)
- · Made six trips to the College World Series
- Had 5 seasons of at least 50 wins
- 36 consecutive years without a losing season
- 6 NCAA District Championships
- 11 Atlantic Coast Conference Championships
- 7 ACC Tournament titles (tournament started in 1973)
- 19 ACC Regular Season Championships (including
- ties) 16 top-25 seasons
- 17 NCAA Regional appearances
- 20 All-Americans
- 34 players chosen to the NCAA All-District Team • 88 players chosen to the All-ACC first team
- 100 players signed to professional baseball contracts



ACC Tournament History



Florida State

Florida State

Duke

			_	
Year	Site		Score	Opponent
1973	Chapel Hill, NC	W	10-6	Wake Forest
	Chapel Hill, NC	W	3-1	Virginia
	Chapel Hill, NC	L	2-3	N.C. State
	Chapel Hill, NC	L	4-8	N.C. State
1974	Raleigh, NC	W	6-4	North Carolina
	Raleigh, NC	L	2-3	Virginia
	Raleigh, NC	W	9-6	Virginia
	Raleigh, NC	W	12-5	N.C. State
	Raleigh, NC	L	6-8	N.C. State
1975	Chapel Hill, NC	L	2-7	North Carolina
	Chapel Hill, NC	W	15-1	Wake Forest
	Chapel Hill, NC	W	7-6	North Carolina
	Chapel Hill, NC	L	2-3	N.C. State
1976	Clemson, SC	W	2-0	Wake Forest
	Clemson, SC	W	2-1	Maryland
	Clemson, SC	W	3-2	Maryland
1977	Clemson, SC	W	10-3	N.C. State
	Clemson, SC	L	4-5	Wake Forest
	Clemson, SC	W	14-6	N.C. State
	Clemson, SC	L	9-22	Wake Forest
1978	Clemson, SC	W	12-1	N.C. State
	Clemson, SC	W	13-0	Duke
	Clemson, SC	w	7-2	Wake Forest
1980	Raleigh, NC	W	4-0	Wake Forest
	Raleigh, NC	W	9-4	Maryland
	Raleigh, NC	W	5-4	N.C. State
	Raleigh, NC	w	12-3	North Carolina
1981	Chapel Hill, NC	W	7-6	Georgia Tech
	Chapel Hill, NC	L	0-1	Duke
	Chapel Hill, NC	W	6-5	Wake Forest
	Chapel Hill, NC	W	7-4	North Carolina
	Chapel Hill, NC	W	9-2	Duke
	Chapel Hill, NC	w	7-5	North Carolina
1982	Chapel Hill, NC	W	10-9	Duke
	Chapel Hill, NC	W	16-2	Georgia Tech
	Chapel Hill, NC	L	4-6	Virginia
	Chapel Hill, NC	L	0-3	North Carolina
1983	Chapel Hill, NC	W	12-5	Virginia
	Chapel Hill, NC	W	8-1	N.C. State
	Chapel Hill, NC	L	5-6	North Carolina
	Chapel Hill, NC	W	14-7	Duke
	Chapel Hill, NC	W	5-2	North Carolina
	Chapel Hill, NC	L	1-10	North Carolina



Clemson has more ACC Tourney wins (87) and titles (8) than any school.

1984 Durham, NC Durham, NC Durham, NC Durham, NC 1985 Atlanta, GA Atlanta, GA Atlanta, GA Atlanta, GA Atlanta, GA 1986 Durham, NC Durham, NC Durham, NC Durham, NC 1987 Greenville, SC Greenville, SC Greenville, SC Greenville, SC Greenville, SC 1988 Greenville, SC Greenville, SC Greenville, SC Greenville, SC Greenville, SC Greenville, SC 1989 Greenville, SC Greenville, SC Greenville, SC Greenville, SC


8	and a	Recor	ds b	y Si	te & C	pp	onent	t J. Marine
	Site	Ye	ars	W-L	Titles	C	emson's	Record vs.
	Atlanta,	GA	1	3-2	0	Du	ke	
	Clemso	n, SC	3	8-2	2	Flo	orida State	
	Chapel	Hill, NC	5	17-9	1	Ge	orgia Tech	11-7
	Durham	, NC	5	7-10	0	Ma	aryland	
	Fort Mil	I, SC	2	4-4	0	No	rth Carolin	a 14-9
	Greenvi	ille, SC	9	35-12	4	N.0	C. State	
	Raleigh	, NC	2	7-2	1	Vir	ginia	
	Saint Pe	etersburg, FL	2	6-4	0	Wa	ake Forest	11-4
	Totals		29	87-45	8	То	tal	
L	5-8	Duke	1990	Gree	nville, SC	W	/ 13-3	Duke
W	7-6	Virginia		Gree	nville, SC	N	/ 7-3	Virginia
W	12-1	Maryland		Gree	nville, SC	L	1-3	North Carolina
L	6-7	North Carolina		Gree	nville, SC	L	5-6	N.C. State
W	17-12	Maryland	1991	Gree	nville, SC	N		Maryland
W	3-2	North Carolina		Gree	nville, SC	N		Wake Forest
L	9-12	Georgia Tech			nville, SC	N		Georgia Tech
W	10-8	Virginia			nville, SC	N		Virginia
L	5-7	Georgia Tech			nville, SC	N		Georgia Tech
W	6-5	Wake Forest	1992		nville, SC	N		Virginia
L	5-16	Georgia Tech			nville, SC	N		Florida State
W	7-2	Maryland			nville, SC	L		N.C. State
L	4-6	N.C. State			nville, SC	W		Georgia Tech
W	11-4	Wake Forest			nville, SC	N		Florida State
W	9-4	North Carolina			nville, SC	L		N.C. State
w	8-0	N.C. State	1993		nville, SC	W		Duke
L	1-7	Georgia Tech			nville, SC	N		Florida State
L W	7-11 9-1	N.C. State Duke			nville, SC	N N		Georgia Tech North Carolina
L	9-1 0-1	North Carolina			nville, SC nville, SC	L		Florida State
Ŵ	9-0	Maryland			nville, SC	Ň		N.C. State
W	9-0 5-4	North Carolina	1994		,	N N		
L	5-4 6-7	North Carolina	1994		nville, SC nville, SC	N N		Maryland N.C. State
Ŵ	8-0	Maryland			nville, SC	N N		Georgia Tech
Ŵ	9-3	Georgia Tech			nville, SC	L		Florida State
W	9-3 5-4	North Carolina			nville, SC	Ň		Florida State
Ŵ	9-2	N.C. State	1995		nville, SC	N N		Maryland
w	9-2 12-4	North Carolina	1995		nville, SC	Ň		North Carolina
••	12-4				nville, SC	Ň		Florida State
					nville, SC	Ŵ		N.C. State
				0.00				


Greenville, SC

Greenville, SC

Chapel Hill, NC

1996





Jimmy Key, a 15-year Major Leaguer, led Clemson to back-to-back ACC Tournament titles in 1980 and 1981 as both a designated hitter and pitcher.

Note:	Championship-clin	ching w	ins in b e	old.
Totals	8	7-45 (.6	659)	29 tournaments
	Saint Petersburg, Fl		1-4	Florida State
	Saint Petersburg, Fl		8-6	Wake Forest
	Saint Petersburg, Fl		5-3	N.C. State
2002	Saint Petersburg, Fl		4-9	Florida State
2002	Saint Petersburg, Fl		10-0	Georgia Tech
	Fort Mill, SC	Ľ	4-5	Florida State
200.	Fort Mill, SC	w	7-6	North Carolina
2001	Fort Mill, SC	Ľ	3-7	Virginia
	Fort Mill, SC	Ľ	4-8	Georgia Tech
	Fort Mill, SC	Ŵ	12-5	Virginia
	Fort Mill, SC	L	8-9	Georgia Tech
2000	Fort Mill, SC	Ŵ	8-4	Florida State
2000	Fort Mill, SC	Ŵ	9-5	Virginia
	Durham, NC	L	5-9	Wake Forest
	Durham, NC	Ŵ	8-7	Florida State
	Durham, NC	Ŵ	3-0 7-6	Maryland
1999	Durham, NC	L	3-6	Wake Forest
1999	Durham, NC	Ŵ	7-6	N.C. State
1998	Durham, NC Durham, NC	L	6-10	Georgia Tech
4000	Saint Petersburg, Fl		0-10 1-4	Florida State North Carolina
	Saint Petersburg, Fl		11-6	N.C. State
	Saint Petersburg, Fl		4-8	Florida State
	Saint Petersburg, Fl		7-4	Georgia Tech
1997	Saint Petersburg, Fl		8-6	Wake Forest
	Durham, NC	L	1-2	Florida State
	Durham, NC	L	2-4	Virginia
	Chapel Hill, NC	W	6-1	Georgia Tech
1550	Onaper rini, NO	**	01	Duke

L

L

w

2-12

2-8

6-1



17 Consecutive 40–Win Seasons



		Team Batting	0
		At Bats	Game:
Game: Tourney:	51 217	vs. Wake Forest, May 14, 1986	
		Runs Scored	
Game:	24	vs. Georgia Tech, May 14, 1991	
Tourney:	57	1991	Tourney: Career:
		Hits	Career:
Game:		vs. Georgia Tech, May 14, 1991	
Tourney:	71 71	1991 1993	Game:
	11	1995	
_		Batting Average	Tourney:
Game:	.458	vs. Georgia Tech (22-for-48), May 14, 1991	Career:
Tourney:	.367	1991	
		DRIG	Tourney:
Game:	22	RBIs vs. Georgia Tech, May 14, 1991	Career:
Tourney:	52		
		Doubles	
Game:	6	vs. N.C. State, May 19, 1999	Game:
Tourney:	18		
		Triples	Tourney:
Game:	2	vs. Wake Forest, April 23, 1977	rounicy.
	2		Career:
	2 2	vs. Georgia Tech, May 19, 1985 vs. Georgia Tech, May 14, 1991	
Tourney:	4	1980	Game:
	4	1985	-
	4	1993	Tourney:
		Home Runs	
Game:	4	vs. Georgia Tech, May 14, 1991	
Tourney:	12	1991	Career:
		Walks	
Game:	11 11	vs. N.C. State, April 22, 1977 vs. N.C. State, May 19, 1994	Game:
Tourney:	31	1995	ounio.
		Stolon Pasas	Tourney:
Game:	7	Stolen Bases vs. Maryland, May 16, 1986	Career:
Tourney:	14		
			Game:
		Team Pitching	
		Innings Ditchod	
Game:	14.0	vs. Wake Forest, May 14, 1986	
Tourney:	56.0	1981	
		ERA	
Tourney:	1.00	1976	
		Strike outs	Tourney:
Game:	15	Strikeouts vs. N.C. State, May 19, 1993	Career:
Tourney:	48	1992	
			Game:
	- h	ndividual Batting	Tourney:
		_	Career:
Tourney:	6	Games Played by many	
Career:	20	Bert Heffernan (1985-88)	Game:
		At Bats	Tourney:
Game:	7	At Bats Chuck Baldwin vs. Wake Forest, May 14,	Career:
		1986	
	7	Jim Crowley vs. Georgia Tech, May 14, 1991	

		1991
Tourney:	27	Shane Monahan, 1995
Career:	82	Bert Heffernan (1985-88)

Career:	82	Bert Heffernan	(1985-88

ame:	4 4	Runs Scored Ricky Hester vs. Virginia, April 20, 1983 Rusty Charpia vs. N.C. State, May 16,	
	4 4	1989 Brian Kowitz vs. Duke, May 12, 1990 Jim Crowley vs. Georgia Tech, May 14, 1991	C
ourney: areer:	4 11 19	Andy Monin vs. N.C. State, May 19, 1994 Michael Spiers, 1991 Khalil Greene (1999-02)	т с
		Hits	Т
ame:	5	Dave Lemaster vs. Virginia, April 20, 1983	Ċ
	5	Khalil Greene vs. Virginia, May 20, 2000	Ģ
ourney: areer:	13 29	Bert Heffernan, 1985 Bert Heffernan (1985-88)	T
		Batting Average	C
ourney:	.600	Michael Johnson (12-for-20 in 2002)	
areer:	.418	(min. 15 at-bats) Khalil Greene (1999-02) (28-for-67 from	Т
		1999-02) (min. 50 at-bats)	c
		RBIs	
ame:	5	Billy McMillon vs. Georgia Tech, May 14, 1991	т
	5	Jeff Baker vs. Virginia, May 20, 2000	c
ourney:	10 10	Keith Williams, 1993 David Miller, 1995	
areer:	20	David Miller (1993-95)	
		Doubles	т
ame:	3	Pat Fitzsimmons vs. Wake Forest, April 26, 1975	C
ourney:	4	Steve Tucker, 1974 Billy McMillon, 1991	
	4	Patrick Boyd, 1999	G
	4	Khalil Greene, 1999 Jason Harris, 1999	Т
areer:	10	Khalil Greene (1999-02)	c
		Triples	
ame:	2	Steve Williams vs. Georgia Tech, May 14, 1991	Т
ourney: areer:	3 4	Billy Weems, 1980 Billy Weems (1977-80)	C
areer.	Ī	1 H U N N	
ame:	2	Home Runs Smiley Sanders vs. Virginia, April 27,	
	2	1974 Steve Baucom vs. Georgia Tech, May 15,	т
	2	1988 Bill Spiers vs. Maryland, May 16, 1986	
	2	Eric Macrina vs. Georgia Tech, May 14, 1991	1
	2	Gary Burnham vs. N.C. State, May 17, 1997	
	2	Jeff Baker vs. Virginia, May 20, 2000	•
ourney: areer:	4 6	Smiley Sanders, 1974 Eric Macrina (1988-91)	
		Walks	
ame:	4	Joe Taylor vs. Georgia Tech, May 12, 1992	
ourney: areer:	9 11	Doug Livingston, 1995 Neil Simons (1977-80)	
		Stolon Basos	

Stolen Bases

- 3 Scott Dillon vs. Maryland, May 16, 1986
- 5 Bill Spiers, 1986
 - 9 Bill Spiers (1985-87)

Billy Weems hit a Clemson record three triples in the 1980 ACC Tournament. He also holds the Tiger record for career triples (4) in ACC Tourney competition.

Individual Pitching

	Ir	idividual Pitching
Tourney:	4	Appearances Andy Taulbee, 1993
Career:	4	
Tournou	2	Starts
Tourney: Career:	6	by many Brian Barnes (1986-89)
_		Relief Appearances
Tourney: Career:		Andy Taulbee, 1993 Eric Bradford (1990-92)
_		Innings Pitched
Game:	9.0	
Tourney: Career:		Paxton Briley, 1992 Brian Barnes (1986-89)
Calcel.	30.0	
Tournow	2	Wins Brian Barnage 1080
Tourney:	2	Brian Barnes, 1989 Jason Angel, 1991
	2	Aaron Jersild, 1992
Career:		Brian Barnes (1986-89)
		Complete Games
Tourney:	1	by many
Career:	2	,
	2 2	Ron Musselman (1976-77) Ryan Mottl (1997-00)
	2	
		ERA
Tourney:	0.00	by many (min. 5.0 IP)
Career:	0.50	Ron Musselman (18.0 IP in 1976,77)
		(min. 15.0 IP)
		Strikeouts
Game:	14	Ron Musselman vs. N.C. State, April 22, 1977
Tourney:	22	Brian Barnes, 1989
Career:	37	Brian Barnes (1986-89)
		Eaver
Tourney:	2	Saves Andy Taulbee, 1993
rounicy.	2	
Career:	3	
Other	Note	eworthy Accomplishments
Mo	st Wi	ns in a Single Tournament
Tourney:	5	1981
	5	1989
	5	1991
	5	1993
•		ne Shutouts in the Tournament
		n vs. Wake Forest, April 23, 1976 (2-0) s. Duke, April 23, 1978 (13-0)
		N.C. State, May 15, 1978 (13-0)
		vs. Maryland, May 17, 1995 (10-0)



NCAA Tournament History

Rk Team 1. Miami (FL)

2. Florida State

3. Oklahoma State



Years

1973-02

1978-02

1981-99

Year	Site		Score	Opponent
1947	Charlotte, NC	L	2-8	Alabama
	Charlotte, NC	W	8-3	Auburn
	Charlotte, NC Charlotte, NC	W	1-0 4-1	Alabama
	New Haven, CT	vv L	4-1 3-7	Alabama Yale
1950	Kannapolis, NC	L	3-7 1-6	Alabama
1950	Kannapolis, NC	L	2-4	Kentucky
1054	^Clemson, SC	L	2-4 10-11	Virginia Tech
1904	^Blacksburg, VA	L	1-7	Virginia Tech
1958	Gastonia, NC	L	6-8	Florida
1900	Gastonia, NC	Ŵ	4-2	George Washington
	Gastonia, NC	Ŵ	4-2 8-5	Florida State
	Gastonia, NC	Ŵ	15-14	Florida
	Gastonia, NC	ŵ	3-1	Florida
	* Omaha, NE	w	3-1 3-1	Arizona
	* Omaha, NE	L	4-17	Holy Cross
	* Omaha, NE	L	3-5	Western Michigan
1959	Gastonia, NC	Ŵ	9-6	Georgia Tech
1000	Gastonia, NC	Ŵ	24-2	Florida State
	Gastonia, NC	w	5-0	Florida State
	* Omaha, NE	Ľ	2-3	Arizona
	* Omaha, NE	Ŵ	7-1	Colorado State
	* Omaha, NE	L	0-7	Penn State
1967	Gastonia, NC	Ľ	3-5	Florida State
	Gastonia, NC	w	5-0	West Virginia
	Gastonia, NC	w	6-4	Florida State
	Gastonia, NC	w	3-2	Auburn
	Gastonia, NC	L	5-6	Auburn
1975	Ypsilanti, MI	L	3-5	Eastern Michigan
	Ypsilanti, MI	L	4-5	Penn State
1976	Columbia, SC	W	13-2	Furman
	Columbia, SC	W	10-4	South Carolina
	Columbia, SC	w	6-2	Furman
	* Omaha, NE	W	9-4	Auburn
	* Omaha, NE	L	2-3	Eastern Michigan
	* Omaha, NE	L	6-10	Arizona
1977	Miami, FL	W	8-7	Mississippi
	Miami, FL	W	7-2	Miami (FL)
	Miami, FL	L	3-10	Miami (FL)
	Miami, FL	w	10-9	Miami (FL)
	* Omaha, NE	L	7-10	Arizona State
	* Omaha, NE	W	13-4	Temple
	* Omaha, NE	L	0-1	UCLA
1978	Miami, FL	W	8-5	Miami (FL)
	Miami, FL	L	3-9	Marshall
	Miami, FL	L	5-7	Miami (FL)
1979	Miami, FL	W	8-4	Georgia Southern
	Miami, FL	L	1-2	Miami (FL)
	Miami, FL	w	2-0	Georgia Southern
	Miami, FL	L	1-4	Miami (FL)
1980	Clemson, SC	W	22-4	East Tennessee State
	Clemson, SC	W	6-2	South Carolina
	Clemson, SC	w	17-12	South Carolina
	* Omaha, NE	L	5-13	Miami (FL)
	* Omaha, NE	L	4-6	California

Rk	Team	App.
1.	Texas	46
2.	Florida State	40
3.	Southern California	35
4.	Oklahoma State	32
5.	Miami (FL)	31
6.	Clemson	28
7.	Saint John's	27
	Fresno State	27
9.	Oklahoma	26
10.	Arizona	25



1981	Clemson, SC	L	2-7	Wichita State
	Clemson, SC	L	1-2	East Tennessee State
1987	Huntsville, AL	W	8-0	West Virginia
	Huntsville, AL	W	6-3	Seton Hall
	Huntsville, AL	L	5-6	Arkansas
	Huntsville, AL	W	6-3	Auburn
	Huntsville, AL	L	2-4	Arkansas
1988	New Brittain, CT	W	3-2	Fordham
	New Brittain, CT	L	1-6	Rutgers
	New Brittain, CT	W	11-1	Saint John's
	New Brittain, CT	L	7-8	Kentucky
1989	Tallahassee, FL	W	6-2	Stetson
	Tallahassee, FL	L	7-14	Auburn
	Tallahassee, FL	W	13-5	Stetson
	Tallahassee, FL	W	11-1	Auburn
	Tallahassee, FL	L	1-8	Florida State
1990	Austin, TX	L	6-9	Creighton
	Austin, TX	W	8-5	Texas-Arlington
	Austin, TX	L	3-4	Creighton
1991	Orono, ME	W	13-5	Princeton
	Orono, ME	W	8-3	Villanova
	Orono, ME	W	10-9	Mississippi State
	Orono, ME	w	13-5	Maine
	* Omaha, NE	L	4-8	Creighton
	* Omaha, NE	L	11-12	Long Beach State
1992	Starkville, MS	W	8-4	Yale
	Starkville, MS	L	5-6	UCLA
	Starkville, MS	L	6-7	Oklahoma
1993	Knoxville, TN	W	7-3	Rutgers
	Knoxville, TN	W	10-3	Fresno State
	Knoxville, TN	L	4-11	Fresno State
	Knoxville, TN	L	1-9	Kansas



All-Time Regional Streaks

App. 30

25

19

4.	Texas		18	1979-96
5.	Clemson		16	1987-02
	Northern Colorad	lo	15	1952-66
7.	Georgia Tech		14	1985-98
	Wichita State		14	1987-00
9.	Texas		12	1965-76
Note	e: Bold denotes a	ctive	streak.	
1004	Claman CC	14/	5 4	The Ottedal
1994	Clemson, SC	W	5-1	The Citadel
	Clemson, SC Clemson, SC	L W	1-8	Notre Dame
	,	L	6-1	Old Dominion
1005	Clemson, SC Clemson, SC	W	5-11 8-4	Auburn Navy
1995	Clemson, SC	W	0-4 11-5	Jacksonville
	Clemson, SC	W	9-5	Winthrop
	Clemson, SC	w	9-5 7-4	Alabama
	* Omaha, NE	L	1-3	Tennessee
	*Omaha, NE	L	3-8	Stanford
1996	Clemson, SC	Ŵ	9-1	Charleston Southern
1990	Clemson, SC	Ŵ	5-1 5-1	Old Dominion
	Clemson, SC	Ŵ	6-3	West Virginia
	Clemson, SC	ŵ	12-5	Tennessee
	* Omaha, NE	L	3-7	Miami (FL)
	* Omaha, NE	Ŵ	8-5	Oklahoma State
	*Omaha, NE	Ŵ	14-13	Alabama
	*Omaha, NE	L	5-14	Miami (FL)
1997	Lubbock, TX	Ŵ	13-9	Nevada
1557	Lubbock, TX	L	6-10	Rice
	Lubbock, TX	L	7-12	Southwest Texas State
1998	Clemson, SC	Ŵ	12-3	The Citadel
1550	Clemson, SC	L	1-2	South Alabama
	Clemson, SC	Ľ	5-8	Southern California
1999	Fayetteville, AR	L	5-23	Southwest Missouri State
	Fayetteville, AR	w	17-3	Delaware
	Fayetteville, AR	w	12-4	Arkansas
	Fayetteville, AR	w	8-7	Southwest Missouri State
	Fayetteville, AR	w	7-5	Southwest Missouri State
	College Station, TX	L	3-20	Texas A&M
	College Station, TX	W	10-3	Texas A&M
	College Station, TX	L	4-5	Texas A&M
2000	Clemson, SC	W	4-0	Middle Tennessee
	Clemson, SC	W	9-3	Illinois
	Clemson, SC	w	21-3	Middle Tennessee
	Clemson, SC	W	11-4	Mississippi State
	Clemson, SC	w	9-4	Mississippi State
	* Omaha, NE	W	10-6	San Jose State
	* Omaha, NE	L	4-10	Stanford
	* Omaha, NE	L	4-5	Louisiana-Lafayette
2001	Clemson, SC	W	4-1	William & Mary
	Clemson, SC	W	24-4	Seton Hall
	Clemson, SC	w	8-2	Seton Hall
	Coral Gables, FL	L	8-10	Miami (FL)
	Coral Gables, FL	L	6-14	Miami (FL)
2002	Clemson, SC	W	15-1	Georgia Southern
	Clemson, SC	W	4-2	East Carolina
	Clemson, SC	w	21-1	East Carolina
	Clemson, SC	L	6-9	Arkansas
	Clemson, SC	W	8-7	Arkansas
	Clemson, SC	w	7-4	Arkansas
	* Omaha, NE	W	11-10	Nebraska
	* Omaha, NE	W	9-7	Georgia Tech
	* Omaha, NE	L	4-12	South Carolina
	* Omaha, NE	L	2-10	South Carolina
Total		60 (.5		28 tournaments
* - Col				nes (do not count as

* - College World Series; ^ - play-in games (do not count as NCAA Tourney games); Note: Championship-clinching wins in **bold**.

Matt Henrie had three wins, a save, and a 2.57 ERA in the 2002 NCAA Tourney in leading Clemson to the College World Series.

17 Consecutive 40-Win Seasons

NCAA Tournament Records

Team Batting

Game: Tourney:	73 369	
Inning:	12	Runs Scored vs. East Carolina, June 2, 2002 (6th inning)
Game:	24 24	vs. Florida State, June 5, 1959 vs. Seton Hall, May 26, 2001
Tourney:	87	2002
Game: Tourney:	24 118	
Game:	.479	Batting Average vs. Florida State, June 5, 1959 (23-for- 48)
Tourney:	.364	1991
		RBIs
Game:	22	vs. Florida State, June 5, 1959
Game.	22	
Tourney:	81	2002
		Doubles
Game:	6	vs. Princeton, May 23, 1991
	6	vs. Maine, May 26, 1991
T	6	vs. Seton Hall, May 26, 2001
Tourney:	26	2002
		Triples
Game:	3	vs. Miami (FL), May 21, 1977
Tourney:	6	1977
		Home Runs
Game:	6	vs. Georgia Southern, May 31, 2002
Tourney:	22	2002
		Walks
Game:	12	Walks vs. Florida State, June 5, 1959
Game.	12	
Tourney:	53	
		Chalan Basas
Game:	10	Stolen Bases vs. Saint John's, May 29, 1988
Tourney:	16	2000
		Team Pitching
		Innings Pitched
Game:	19.0	vs. Fordham, May 26, 1998
Tourney:	89.0	2002
		ED A
Tourney:	3.27	ERA 1998
0	40	Strikeouts
Game: Tourney:	19 90	vs. Miami (FL), May 31, 1996 1996
····,		
	l	ndividual Batting
		Games Played
Tourney:	10	by many
Career:	31	Khalil Greene (1999-02)
		At Bats
Game:	9	Bert Heffernan vs. Fordham, May 26,
_		1988 (19 innings)
Tourney:	43	Jeff Baker (10 games in 2002)
	43	Khalil Greene (10 games in 2002)



Joe DeBerry, son of Air Force Head Football Coach Fisher DeBerry, had a Tiger record-tying six RBIs in a 1991 NCAA Tourney game against Mississippi State.

		Runs Scored	Tourne
Game:	5	Neil Simons vs. East Tennessee State, May 22, 1980	Career:
Tourney:	14	Khalil Greene (10 games in 2002)	
Career:	33	Khalil Greene (1999-02)	
		Hits	Game:
Game:	5	Doug Kingsmore vs. Virginia Tech, May	_
	5	22, 1954	Tourne Career:
	5	Ty Cline vs. Florida State, June 5, 1959 Khalil Greene vs. Georgia Southern, May	Career.
	5	31, 2002	
Tourney:	19	Khalil Greene (10 games in 2002)	Tourne
Career:	49	Khalil Greene (1999-02)	
			Career:
		Batting Average	
Tourney:	.588	Jarrod Schmidt (10-for-17 in 2001) (min.	_
Caraar	.442	15 at-bats)	Tourne
Career:	.442	Fred DeBerry (1957-59) (23-for-52 in 1958,59) (min. 50 at-bats)	
		1990,99) (min. 90 at-bats)	
		RBIs	F
Game:	6	Joe DeBerry vs. Mississippi State, May	Career:
		25, 1991	
	6	Kurt Bultmann vs. Nevada, May 22, 1997	_
	6	Michael Johnson vs. Seton Hall, May	Tourne
Tournou	16	26, 2001	Career:
Tourney: Career:	34	Khalil Greene (10 games in 2002) Khalil Greene (1999-02)	
•	0.		
		Doubles	Game:
Game:	3	Dave Caldwell vs. Arizona State, June	Tourne
		10, 1977	Career:
	3	Khalil Greene vs. Arkansas, May 29,	
Tourney:	8	1999 Khalil Greene (10 games in 2002)	Tourne
Career:	22	Khalil Greene (1999-2002)	Career:
•		(1000 2002)	
		Triples	
Game:	2	Neil Simons vs. Miami (FL), May 21, 1977	
_	2	Will Duffie vs. Alabama, May 28, 1995	Oth
Tourney:	3	Neil Simons (6 games in 1977)	Oth
Career:	5	Neil Simons (1977-80)	
		Home Runs	Tourne
Game:	2	by many	
Tourney:	6	Zane Green (10 games in 2002)	Comp
Career:	9	Michael Johnson (2000-02)	• Joe H
		Malles	Harol
Como	4	Walks	 Laval Mike
Game:	4	Dick Suggs vs. Florida State, June 5, 1959	 Ivlike Brian
	4	Billy Wingo vs. Temple, June 11, 1977	Ryan
	4		.,

	3	Stolen Bases Henry Threadgill vs. Saint John's, May	
	Ū	29, 1988	ļ
	3	Kevin Northrup vs. Villanova, May 24, 1991	ľ
	3	Shane Monahan vs. The Citadel, May 26, 1994	
/:		Kevin Northrup (6 games in 1991)	
	9	Shane Monahan (1993-95)	
	Ir	idividual Pitching	
<i>ı</i> :	6	Appearances Harold Stowe, 1958	ľ
	12		l
		Starts	ļ
:	4	Harold Stowe, 1958	l
	7	Ryan Mottl (1997-00)	l
	7	Steve Reba (1999-02)	l
	F	lelief Appearances	ĺ
:	5	Patrick Hogan, 2002	ľ
	5	B.J. LaMura, 2002	I
	8 8		
	0	B.J. Lawura (2000-02)	
		Innings Pitched	
	12.0	Harold Stowe vs. Florida State, June 13, 1959	
:	35.0	Harold Stowe (6 appearances in 1958)	l
	58.1	Harold Stowe (1957-59)	
		Wins	l
:	3		l
	3	Matt Henrie, 2002	l
	5	Harold Stowe (1957-59)	l
		Complete Games	l
:	2	Joe Landrum, 1947	l
	2	Harold Stowe, 1958	l
	2	Harold Stowe, 1959	l
		Chuck Porter, 1976	l
	2	Brian Barnes, 1987	l
	4	Harold Stowe (1957-59)	l
		ERA	
/:		Ken Vining (9.2 IP in 1995) (min. 5.0 IP)	l
	2.26		
		15.0 IP)	l
		Strikeouts	
	17	Harold Stowe vs. Florida, June 9, 1958	
/:	45	Harold Stowe, 1958	l
	77	Harold Stowe (1957-59)	
		Saves	
/:	2	Dave Woessner, 1977	l
	2	Dave Woessner (1977-79)	l
	2	David Tripp (1988-90)	
	2	Jeff Sauve (1992-95)	
	Note	wonthy Accomplishments	
sı.	NULE	eworthy Accomplishments	
٨o	ost Wi	ns in a Single Tournament	
:	7	2002	

- Joe H
- Harolo
- Laval Johnson vs. West Virginia, June 3, 1967 (5-0)
- Mike Brown vs. Georgia Southern, May 20, 1979 (2-0)
- Brian Barnes vs. West Virginia, May 21, 1987 (8-0)
- Ryan Mottl vs. Middle Tennessee, May 26, 2000 (4-0)

Tourney Career:

Game:

Tourney: Career:	6 12	Appearances Harold Stowe, 1958 Steve Reba (1999-2002)
Tourney: Career:	4 7 7	Starts Harold Stowe, 1958 Ryan Mottl (1997-00) Steve Reba (1999-02)
_		Relief Appearances
Tourney:	5 5	Patrick Hogan, 2002 B.J. LaMura, 2002
Career:	8 8	
		Innings Pitched
Game:	12.0	Harold Stowe vs. Florida State, June 1 1959
Tourney: Career:	35.0 58.1	Harold Stowe (6 appearances in 1958 Harold Stowe (1957-59)
		Wins
Tourney:	3	Harold Stowe, 1958
rounicy.	3	
Career:	5	Harold Stowe (1957-59)
		Complete Games
Tourney:	2	Joe Landrum, 1947
	2	Harold Stowe, 1958
		Harold Stowe, 1959
	2	Chuck Porter, 1976 Brian Barnes, 1987
Career:		Harold Stowe (1957-59)
		ERA
Tourney:	0.93	Ken Vining (9.2 IP in 1995) (min. 5.0 II
Career:	2.26	Jimmy Key (16.1 IP in 1980-82) (mi 15.0 IP)
		Strikeouts
Game:	17	Harold Stowe vs. Florida, June 9, 195
Tourney: Career:	45 77	Harold Stowe, 1958 Harold Stowe (1957-59)
Career.		
Tourney:	2	Saves Dave Woessner, 1977
Career:	2	Dave Woessner (1977-79)
•	2	David Tripp (1988-90)
	2	Jeff Sauve (1992-95)
Other	Note	eworthy Accomplishments
Мо	st Wi	ns in a Single Tournament
Tourney:		2002
 Joe Hazle 	e vs. A	ne Shutouts in the Tournamen labama, June 13, 1947 (1-0) s. Florida State, June 6, 1959 (5-0) w. Wast Visriais, June 2, 1967 (5-0)

Career:

127 Khalil Greene (1999-02)

21 Khalil Greene (1999-2002)

10 Henrí Stanley (8 games in 1999)

1980

Tourney: Career:



April 24, 1896 - Clemson played its first baseball game, a 20-13 loss to Furman. The home games were played at Bowman Field in front of Tillman Hall. The Tigers' first head coach was **R.T.V. Bowman**.

May 12, 1899 - Clemson played rival South Carolina for the first time. The Tigers were victorious by a 21-8 score in eight innings in Columbia. The Gamecocks are the Tigers' most common opponent to date (247 meetings, Clemson leads 148-97-2 (.603)).

1900 - Legendary football coach **John Heisman**, who coached Clemson's gridders for four seasons, was named Clemson's baseball coach. **Heisman** compiled a 36-11-2 (.755) record in four seasons (1901-04), which still stands today as the best winning percentage in Tiger history given a minimum of two seasons.

1904 - The Tigers' first future Major Leaguer, **Vet Sitton**, played in his first season at Clemson. The Pendleton, SC native, a 5-11, 170-pound righthander, played one season for the Cleveland Indians in 1909, where he was 3-2 with a 2.88 ERA in 50.0 innings pitched. **Sitton** later was the Tigers' head coach from 1915-16 and compiled a 26-18-1 (.589) record.

April 12, 1913 - Doc Ezell pitched Clemson's first no-hitter in a 5-0 victory over Erskine.

March 27, 1916 - Clemson defeated West Virginia Wesleyan 4-2 in the first game played at Riggs Baseball Field. Clemson played on this field until the 1970 season.

April 29, 1916 - Elmer Long pitched a no-hitter in a 2-0 win over Virginia Military.

1921 - Clemson joined the Southern Conference and was a charter member.

1922 - Flint Rhem, one of Clemson's greatest players of the 20th century, played in his first season at Clemson. He played in the 1922-24 seasons and later went on to play 12 Major League seasons with the Saint Louis Cardinals, Philadelphia Phillies, and Boston Braves. He had a 105-97 career record with a 4.20 ERA and over 1,500 strikeouts. He was 20-7 with a 3.21 ERA with the Cardinals in 1926 in his best season. He once pitched a no-hitter (in 1924, one season before his rookie season in the Majors) while playing for the Fort Smith (AR) minor league team. He struck out 16 batters in the game and made it in "Ripley's Believe It or Not" by not allowing a ball to be hit out of the infield.

April 17, 1924 - Lefty Smith pitched a no-hitter in a 6-0 win over South Carolina.

1931 - Clemson's season was cut short due to an outbreak of meningitis on campus in April. Clemson finished the season 6-2.

1932 - Legendary football coach **Jess Neely**, who coached Clemson's gridders for nine seasons (1931-39), coached in his first season as Clemson's baseball coach. He compiled a 68-67-2 (.504) record in seven seasons (1932-38).

1941 - Dude Buchanan set the school record for batting average in a single season with a .485 mark (33-for-68).

1943 - Legendary coach **Frank Howard**, Clemson's career leader in football wins (165), coached the baseball team for one season, compiling a 12-3 record. His career record is still the best of any coach in Tiger history. There have only been five different baseball head coaches at Clemson since **Howard's** brief stint.

March 29, 1946 - Joe Landrum pitched a no-hitter in a 6-0 win over Erskine. **1947 - Joe Landrum** was Clemson's first All-American in baseball. He earned first-team honors from the Coaches Association after posting a 12-2 record and 2.23 ERA. **Landrum** went on to pitch with the Brooklyn Dodgers. Clemson won the Southern Conference Championship with a 13-2 record.

and shake with the

June 12–20, 1947 - Clemson participated in the NCAA Tournament for the first time ever. Clemson advanced to the NCAA Eastern Finals and lost to eventual NCAA Finalist Yale (and first-baseman **George Bush**) on June 20 at New Haven, CT.

May 5, 1950 - Fred Knoebel hit for the cycle (the first by a Tiger) at South Carolina. He walked in the first, tripled in second, singled in the fourth and hit a home run in the fifth. Knoebel also doubled in the seventh and was hit by a pitch in the eighth. Clemson won the game 14-5.

June 8,9, 1950 - Clemson participated in the NCAA Tournament. The Tigers lost to Alabama and Kentucky at Kannapolis, NC.

April 4, 1952 - Billy O'Dell struck out a Clemson-record 21 batters in a 5-2 win over South Carolina in Orangeburg, SC.

May 8, 1953 - Billy O'Dell pitched a no-hitter in a 2-0 win over South Carolina. That same day, Clemson officially joined the newly formed Atlantic Coast Conference.

1954 - Clemson won the ACC Championship with an 8-4 ACC regular-season record in the conference's inaugural season.

May 22–24, 1954 - Clemson participated in the NCAA Playoffs in a home-and-home series with Virginia Tech, but lost to the Gobblers twice in as many games. Clemson lost the first game 11-10 on May 22. It marked the first NCAA tournament event in any sport played at Clemson in history. The Tigers lost to Virginia Tech two days later 7-1 in Blacksburg.

Fall, 1957 - From the advice of North Carolina Head Coach Walter Rabb, Frank Howard hired a 27-year old assistant from China Grove, NC named Bill Wilhelm.

March 24, 1958 - Bill Wilhelm coached his first game and defeated Michigan State 7-5 in a seven-inning game at Clemson.

May 19, 1958 - Clemson defeated North Carolina 4-1 at Gastonia, NC in a playoff game to determine the ACC Championship. Both teams had 11-3 records after the regular season, forcing the one-game playoff.

June 5–9, 1958 - The Tigers won the NCAA District III Playoffs to advance to the College World Series. The Tigers lost their opening game of the NCAA Tournament to Florida 8-6. Therefore, the Tigers had to win five games in a row to advance to the College World Series in Omaha, NE, a destination never made before by Clemson at the time. So



Harold Stowe won 14 games in 1958, as Clemson made its first ever appearance in the College World Series under first-year Head Coach Bill Wilhelm.

Clemson promptly defeated George Washington and Florida State to stay alive. The only problem was that Clemson had to defeat Florida twice on June 9 to advance. In the first game, the Tigers won a thriller 15-14 when first-year second baseman **Bailey Hendley** singled home **Larry Wilson** in the bottom of the ninth. Later in the day, Clemson won 3-1 to advance to Omaha and the College World Series. **Harold Stowe**, who went on to pitch with the New York Yankees, pitched a four-hitter to earn his 13th victory of the season. The two wins in one day still stands today as the only time that Clemson won twice in one day to advance to the College World Series.

June 14–16, 1958 - Clemson participated in the College World Series for the first time ever. Clemson defeated Arizona 4-1 on June 14, but lost to Holy Cross 17-4 on June 15 and Western Michigan 5-3 on June 16.

1958 - Harold Stowe led the nation in appearances (21), innings pitched (127.0), strikeouts (126), and wins (14).

May 16 & 18, 1959 - After the 1959 regular season, Clemson, Wake Forest, and North Carolina were tied for first place, forcing a playoff among the three schools. Clemson defeated Wake Forest 4-2 at Thomasville, NC on May 16 and defeated North Carolina 9-7 in Gastonia, NC to claim the ACC crown.

June 4-6, 1959 - Clemson raced through the NCAA District III Playoffs in Gastonia, NC, defeating Georgia Tech 9-6, and Florida State twice, 24-2 and 5-0, to advance to the College World Series.

June 13–15, 1959 - The Tigers lost to Arizona 3-2 on June 13 in 12 innings in the their first game in Omaha. They bounced back and defeated Colorado State 7-1 the next day, but were eliminated by Penn State 7-0 on June 15.

1959 - Clemson was ranked #7 in the final **Collegiate Baseball** poll.

May 8, 1962 - Clemson hit an ACC-record five home runs in one inning (sixth) against South Carolina in a 27-17 win. Clemson also hit a Tiger-record eight homers in all in the game.

1962 - Clemson led the nation in home runs per game, averaging 1.6.

April 10, 1965 - May 17, 1966 - Rusty Adkins had a 41game hitting streak. Adkins hit .438 during the streak that still stands as the longest in ACC history.

1966 - Clemson led the nation in home runs per game (1.28), runs per game (9.1), and slugging percentage (.502).

May 6, 1967 - Nelson Gibson and Charlie Watson combined to pitch a no-hitter in a 3-0 win over Georgia Tech.

1967 - The Tigers won the ACC Championship with an 11-2 league record. Clemson was ranked #7 in the final Collegiate Baseball poll.

> June 2–5, 1967 - Clemson participated in the NCAA District III Playoffs in Gastonia, NC. After losing the first game against Florida State, Clemson rebounded with three straight wins. But Auburn ended Clemson's season by defeating the Tigers 6-5 in the championship game in 13 innings.

> June 6, 1968 - Lefthander John Curtis became Clemson's first first-round selection in the Major League Draft. Curtis was the 10th pick overall in the secondary phase by the Boston Red Sox.

> March 7, 1970 - Clemson played its first two games at Doug Kingsmore Stadium. The Tigers defeated Louisville 10-0 and 8-1 in two seven-inning games. The field featured a "Crosley-like" terrace around the outfield fence that gave the field a more closed-



in perspective and reduced maintenance for drainage purposes.

1970 - Clemson was ranked #18 in the final Collegiate Baseball poll.

April 17, 1971 - Dave Van Volkenburg pitched a no-hitter in an 11-0 win over Florida State in a seven-inning game.

1971 - Clemson was ranked #22 in the final Collegiate Baseball poll.

March 6, 1973 - Lindsay Graham pitched a no-hitter in a 3-0 win over Maryland in an eight-inning game.

1973 - Clemson won the ACC Regular-Season Championship with a 10-2 ACC record.

April 19, 1974 - Chuck Porter pitched a Clemson and ACCrecord 16.0 innings in earning the victory over Virginia 3-2 in the first game of a doubleheader at Clemson.

1974 - Clemson won the ACC Regular-Season Championship with a 10-1 ACC record.

April 22, 1975 - Steve Tucker hit for the cycle at Georgia Tech. He doubled in the first, tripled in the fourth, homered in the sixth, and singled in both the seventh and ninth innings. Clemson won the game 18-3.

May 23,24, 1975 - Clemson participated in the NCAA Mideast Regional in Ypsilanti, Ml. Eastern Michigan and Penn Sate defeated the Tigers 5-3 and 5-4, respectively.

1975 - Denny Walling led the nation with 1.58 RBIs per game. Clemson tied for the ACC Regular-Season Championship with a 10-2 ACC record and was ranked #25 in the final **Collegiate Baseball** poll.

March 28, 1976 - Clemson defeated North Carolina-Wilmington 10-2 at Doug Kingsmore Stadium for the 1,000th victory in school history.

April 17, 1976 - Ron Musselman pitched a no-hitter in a 9-0 win over Virginia. Clemson was ranked #5 in the final Collegiate Baseball poll.

1976 - Clemson won the ACC Regular-Season Championship with a 10-2 ACC record.

April 23–25, 1976 - Clemson won its first ACC Tournament Championship as the Tigers defeated Wake Forest 2-0, and Maryland in two games (2-1 and 3-2) at Clemson.

May 21–24, 1976 - The Tigers won the NCAA Atlantic Regional in Columbia, SC by downing Furman 13-2 in game one, defeating South Carolina 10-4 in the second game, and beating Furman 6-2 to advance to the College World Series.


June 11–14, 1976 - Clemson participated in the College World Series. The Tigers defeated Auburn 9-4 on June 11 and lost to Eastern Michigan 3-2 in 10 innings on June 13. Arizona eliminated the Tigers 10-6 on June 14.

February 26 – March 27, 1977 - Clemson opened the season with a 26-game winning streak, the longest streak in school history.

March 17, 1977 - Brian Snyder pitched a no-hitter in an 8-0 win over North Carolina-Wilmington.

1977 - Clemson captured the ACC Regular-Season Championship with a 9-1 ACC record. Clemson was ranked #5 in the final **Collegiate Baseball** poll.

 $\label{eq:magnetized} \begin{array}{l} \mbox{May 20-22, 1977 - Clemson defeated Mississippi and won two of three games from the host, Miami (FL), in winning the NCAA South Regional in Miami, FL to advance to the College World Series. \end{array}$



Mike Brown pitched the only perfect game in Clemson history on March 10, 1980 in a seven-inning game against North Carolina-Wilmington.

June 10–14, 1977 - In the College World Series, Clemson lost to Arizona State 10-7 on June 10, but beat Temple 13-4 the next day. UCLA eliminated Clemson 1-0 on June 14.

1978 - Clemson won the ACC Regular-Season Championship with a 10-2 ACC record. The Tigers also started the tradition of wearing the ankle-long, white pants for every game. Clemson was ranked #25 in the final **Collegiate Baseball** poll.

April 22–24, 1978 - Clemson captured the ACC Tournament Championship held at Clemson. The Tigers swept through the tournament with wins over N.C. State (12-1), Duke (13-0), and Wake Forest (7-2).

May 19–21, 1978 - In the NCAA Atlantic Regional in Miami, FL, the Tigers defeated Miami (FL) 8-5 in the first game, but were eliminated from the tournament with losses to Marshall (9-3) and Miami (FL) (7-5).

April 7, 1979 - Clemson's most productive game in terms of scoring runs came on this day at N.C. State. The score...41-9. Clemson led 18-6 after four innings and capped off the day with 18 runs in the ninth inning. Robert Bonnette had three hits in the ninth inning in which 22 Tigers batted. Neil Simons went 4-for-6 with three walks, six runs scored, three home runs, and a Clemson record-tying 10 RBIs. Dave Buffamoyer also set a Clemson record with seven runs scored, while Bonnette and Tony Masone had five hits apiece. Future Major Leaguers Tim Teufel and Bill Schroeder batted fifth and sixth, respectively, and combined for five hits, nine runs scored, and nine RBIs.

1979 - Clemson won the ACC Regular-Season Championship with a 10-1 ACC record. There was no ACC Tournament that season. Clemson was ranked #9 in the final **Collegiate Baseball** poll.

 $\label{eq:main_state} \begin{array}{l} \mbox{May 18-20, 1979-} \mbox{In the NCAA Atlantic Regional in Miami,} \\ \mbox{FL, the Tigers defeated Georgia Southern 8-4, but lost to} \\ \mbox{Miami (FL) 2-1 in the Tigers' next game.} \\ \mbox{The next two games} \\ \mbox{yielded the same results, as Clemson downed Georgia} \\ \mbox{Southern 2-0, but lost to Miami (FL) 4-1.} \end{array}$

March 10, 1980 - Mike Brown pitched a perfect game in a 2-0 win over North Carolina-Wilmington in a seven-inning game.

April 22-26, 1980 - Clemson won the ACC Tournament held at Raleigh, NC by winning four games in a row without a defeat. The Tigers defeated Wake Forest (4-0), Maryland (9-4), N.C. State (5-4), and North Carolina (12-3).

May 22–25, 1980 - In the NCAA Atlantic Regional held at Clemson, the Tigers defeated East Tennessee State (22-4) and South Carolina twice (6-2, 17-12) to advance to the College World Series.

May 31 – June 1, 1980 - In the College World Series, Clemson lost to Miami (FL) 13-5 and California 6-4.

1980 - Clemson was ranked #4 in the final **Collegiate Baseball** poll.

1981 - Clemson tied for the ACC Regular-Season Championship with a 10-4 ACC record.

April 22–26, 1981 - Clemson won the ACC Tournament held at Chapel Hill, NC. Clemson defeated North Carolina 7-5 in the championship game. The Tigers won four straight after losing their second game of the tournament.

May 22,23, 1981 - In the NCAA Atlantic Regional at Clemson, the Tigers lost to Wichita State (7-2) and East Tennessee State (2-1).

March 5, 1982 - Jeff Gilbert pitched a no-hitter in a 5-0 win over Western Carolina.

1982 - Clemson captured the ACC Regular-Season Championship with a 10-2 ACC record.

March 6, 1984 - Scott Parrish pitched a no-hitter in a 6-0 win over The Citadel in a seven-inning game. The no-hitter is the last by a Tiger to date.

1984 - Clemson tied for the ACC Regular-Season Championship with a 12-2 ACC record.

May 13, 1985 - The Tigers played host to the first night game ever at Clemson. The Tigers downed Furman 13-1.

1985 - Clemson tied for the ACC Regular-Season Championship with a 9-4 ACC record.

May 4, 1986 - Clemson's longest streak of not being shutout (232 games) ended with a 5-0 defeat at the hands of South Carolina in Columbia.

May 21-24, 1987 - The Tigers played in the NCAA South Regional at Huntsville, AL. The Tigers defeated West Virginia, Seton Hall, and Auburn, but lost to Arkansas twice and were eliminated from the tournament.

1987 - Clemson was ranked #10 in both the final **Baseball America** and **Collegiate Baseball** polls. The Tigers won 54 games, the first time Clemson went over the 50-win mark in a season.

May 26–30, 1988 - The Tigers participated in the NCAA Northeast Regional in New Britain, CT. Clemson defeated Fordham 3-2 in game one, in 19 innings. It still stands today as the longest game played in Clemson history. The Tigers also defeated Saint John's, but lost to Rutgers and Kentucky, and were eliminated from the tournament.

1988 - The Tigers won the ACC Regular-Season Championship with an 18-2 ACC record. Clemson was ranked #15 in the final **Baseball America** poll and #21 in the final **Colegiate Baseball** poll. Lefthander **Mike Milchin** was also a member of the United States Olympic team.

May 13–16, 1989 - Clemson defeated Maryland, Georgia Tech, N.C. State, and North Carolina (twice) in winning the ACC Tournament Championship at Chapel Hill, NC. Clemson defeated the Tar Heels 12-4 in the championship game.



May 25, 1989 - Brian Barnes won his 16th game in a 6-2 win over Stetson in the NCAA Atlantic Regional in Tallahassee, FL, setting the school record for most wins in a season. He also set the Clemson record and led the nation with 208 strikeouts in '89.

May 25–28, 1989 - The Tigers participated in the NCAA Atlantic Regional in Tallahassee, FL. Clemson defeated Stetson twice and Auburn once but losses to Florida State and Auburn eliminated the Tigers from the tournament.

May 27, 1989 – April 10, 1990 - Brian Kowitz had a 37game hitting streak, second longest in Clemson history. Kowitz, who later played with the Atlanta Braves, hit .430 with 43 RBIs during the streak.

1989 - Clemson was ranked #14 in both the final **Baseball America** and **Collegiate Baseball** polls. **Brian Barnes** had a Clemson-record 16 wins. **Barnes** ended his career with an ACC-record 44 wins in four seasons.

April 29, 1990 - Bill Wilhelm won his 1,000th career game in a 17-10 win over Georgia Tech in Atlanta, GA.

May 25–27, 1990 - Clemson participated in the NCAA Central Regional in Austin, TX. Clemson defeated Texas-Arlington but lost to Creighton twice and was eliminated from the tournament.

1991 - Clemson won the ACC Regular-Season Championship with an 18-3 ACC record. Clemson was ranked #4 in the final **Baseball America** poll and #8 in the final **Collegiate Baseball** poll. The Tigers ended the season with a school-record 60 wins. **Eric Macrina** hit a then school-record 24 home runs, and Clemson led the nation in runs per game (9.97), winning percentage (.857), and wins (60).

May 11–14, 1991 - The Tigers won the ACC Tournament held at Greenville, SC. The Tigers defeated Georgia Tech 24-8 in the championship game, winning for the fifth time in as many games.

May 23-26, 1991 - Clemson swept though the NCAA Northeast Regional in Orono, ME and advanced to the College World Series. Clemson downed Princeton, Villanova, Mississippi State, and Maine.

June 1–3, 1991 - In the College World Series, the Tigers lost to Creighton and Long Beach State.

1992 - Clemson won the ACC Regular-Season Championship with a 19-5 ACC record. Clemson was ranked #7 in the final **Baseball America** poll and 10th in the final **Collegiate Baseball** poll.

May 21–23, 1992 - The Tigers participated in the NCAA Mideast Regional held at Starkville, MS. Clemson defeated Yale, but then lost to UCLA and Oklahoma.

April 20, 1993 - Keith Williams hit for the cycle at Furman. He hit a home run in the first, doubled in the third, singled in the sixth, and tripled in the ninth. Clemson won the game 17-2.

May 15–19, 1993 - The Tigers won the ACC Tournament Championship at Greenville, SC. Clemson defeated N.C. State 11-7 in the championship game, a game that ended at 1:21 in the morning. Jeff Morris' grand-slam propelled the Tigers to victory. It was just the senior's second career homer. Ironically, both of his homers were grand slams off N.C. State pitcher David Allen. Both came in the eighth inning with one out and both gave Clemson the lead.

May 28–31, 1993 - Clemson participated in the NCAA Mideast Regional held at Knoxville, TN. The Tigers earned victories over Rutgers and Fresno State in their opening two games, but then lost to Fresno State and Kansas.

1993 - Clemson was ranked #17 in both the final **Baseball America** and **Collegiate Baseball** polls. July 2, 1993 - Bill Wilhelm announced his retirement after 36 seasons with the Tiger baseball program. His retirement press conference was fittingly held in the firstbase dugout at Doug Kingsmore Stadium. He compiled a 1,161-536-10 (.683) record and never had a losing season. He was the fifth winningest coach in college baseball history at the time of his retirement.

and a substitution

March 19, 1994 - Shane Monahan

hit for the cycle at Hawaii-Hilo. He tripled in the first, singled in the second, and homered in the sixth. He doubled in the eighth and singled in the ninth. Clemson won the game 13-5.

1994 - Clemson won the ACC Regular-Season Championship with a 20-4 ACC record in Jack Leggett's first season as the Tiger Head Coach. Leggett received ACC Coach-ofthe-Year honors as well. Shane

Monahan set the ACC record and led the nation with 137 hits. He also led the nation in runs scored with 97 and the Tigers led the nation as a team with 57 wins. Clemson was ranked #4 in the final **Baseball America** poll and ranked #9 in the final **Collegiate Baseball** poll.

May 18–22, 1994 - The Tigers won the ACC Tournament Championship at Greenville, SC. The Tigers defeated Florida State 4-1 in the championship game.

May 26–28, 1994 - Clemson participated in the NCAA East Regional held at Clemson. Clemson downed The Citadel and Old Dominion, but lost to Notre Dame and Auburn.

February 18, 1995 - Gary Burnham hit for the cycle at Texas-Arlington. He doubled in the first, tripled in the third, walked in the fifth, homered in the seventh, and singled in the ninth. Clemson won the game 18-0.

April 14, 1995 - The greatest comeback in Clemson history took place on this date, the first game of a three-game set at N.C. State. The Wolfpack had just scored three and six runs in the seventh and eighth innings, respectively, to take a 15-4 lead. The Tiger leadoff batter struck out to start the ninth inning. Clemson then got three straight hits and two walks. Seth Brizek hit into a fielder's choice for the second out, as David Miller scored on the play to cut the deficit to 15-7. The next six Tiger batters all reached safely on hits, highlighted by Shane Monahan's three-run homer that cut the Wolfpack lead to just two runs. After two more hits and a walk, Matthew LeCroy tied the game with a clutch double. The Tigers went on to win 17-15 in 10 innings. Clemson did so being down 11 runs on the road with no runners on base in the ninth inning and one out, and without the benefit of a Wolfpack error in the ninth.

1995 - Clemson captured the ACC Regular-Season title with a 20-4 ACC record. Jack Leggett received ACC Coach-ofthe-Year Honors as well. Paul Galloway became Clemson's first Academic All-American. Clemson was ranked #8 in both the final Baseball America and Collegiate Baseball polls.

May 25–28, 1995 - The Tigers won the NCAA East Regional Championship held at Clemson with wins over Navy, Jacksonville, Winthrop, and Alabama.

June 3–5, 1995 - In the College World Series, Clemson lost to Tennessee (3-1) and Stanford (8-3).

March 8, 1996 - Jack Leggett won his 500th career game as a head coach with a 8-4 win over Virginia Tech at Doug Kingsmore Stadium.



Kris Benson, Matthew LeCroy, and Billy Koch, all currently playing in the Major Leagues, led Clemson to College World Series appearances in 1995 and 1996.

April 21, 1996 - Clemson played in one of the longest nonstop days of baseball in collegiate history. The Tigers and Georgia Southern were slated to play two nine-inning games, but the two games lasted a total of 28 innings. The first was a 10-inning affair with Georgia Southern coming out on top 8-6. The latter game also saw Georgia Southern victorious, this time 9-7 in 18 innings. The games combined for eight hours and 44 minutes in length (not counting the 31 minutes in between games).

May 23–26, 1996 - The Tigers won the NCAA East Regional Championship at Clemson and advanced to the College World Series. Clemson recorded wins over Charleston Southern, Old Dominion, West Virginia, and Tennessee.

May 31 - June 5, 1996 - When Clemson made its eighth College World Series appearance, it had lost seven straight games in Omaha and had never won more than one game in the double elimination tournament. Miami (FL) defeated the Tigers to open the tournament, so Clemson had to win to stay alive. The Tigers responded with a 10-inning, 8-5 win over Oklahoma State and next faced Alabama, the #1 seed. The morning of the game, Kris Benson and Billy Koch learned they were the first and fourth overall picks, respectively, of the Major League Draft. The Tigers, though, sent out Ken Vining, who was 10-3, to face a potent Crimson Tide hitting attack. But it was the Tigers who jumped out to an early 5-0 lead. Alabama battled back to take a 12-10 lead after eight innings. Gary Burnham and Jerome Robinson led off the ninth with singles. Then, 5-8 second baseman Doug Livingston hit an opposite-field double to give Clemson the lead. But the Tigers, who led 14-12, had to contain the hot Alabama bats in the bottom of the ninth. Brett Taft who had hit two homers led off with a double Rusty Loflin flied out to Livingston and Drew Bounds singled. On came Koch, who was making a rare relief appearance. He struck out David Tidwell and seemed to throw a game-ending ground ball off the bat of Joe Caruso, but the ball went through the legs of shortstop Kurt Bultmann, plating Taft and putting runners on first and third. But Koch got Dax Norris to bounce out to first baseman Jason Embler, who made a spectacular grab ranging to his right and looking into the sun. Embler flipped to Koch to record the final out of the game, as the Tigers won 14-13 and advanced farther in the College World Series than it ever had before.

1996 - Clemson led the nation with a 3.03 ERA. Clemson was ranked #5 in the final **Baseball America** poll and #4 in the final **Collegiate Baseball** listing. Kris Benson was also named National Player-of-the-Year by **Baseball America** and **Collegiate Baseball**. One of the most decorated players in Tiger history also received the Dick Howser Trophy and the Smith Award. He won his first 14 decisions and had





a 2.02 ERA in 156.0 innings pitched. He allowed just 109 hits and 27 walks while striking out 204 batters, good for a 7.5-to-1 strikeout to walk ratio, easily a Clemson record. He had seven complete games and four shutouts as well. **Benson** was also the #1 overall pick in the 1996 Major League draft (Pittsburgh Pirates), becoming the first Tiger to be picked at that position. He donned the Red, White, and Blue for Team USA in the Centennial Olympics in Atlanta in 1996, earning a bronze medal. Tiger teammates **Billy Koch** and **Matthew LeCroy** joined **Benson** on the Olympic team.

May 22–24, 1997 - Clemson participated in the NCAA Central Regional held at Lubbock, TX. Clemson defeated Nevada in its opener, but lost to Rice and Southwest Texas State.

1997 - Matthew LeCroy hit 24 home runs, tying the school record. He also set the Clemson career record for with 53 home runs. **Kurt Bultmann** set a Tiger record with 31 doubles as well.

March 21, 1998 - Clemson scored 19 runs in one inning against Maryland. Ironically, Clemson did not score in any other inning of the game. The run total set an NCAA record for most runs in a third inning. In the inning, Clemson sent 23 batters to the plate, and had 12 hits and six walks. Like the 11-run comeback in the ninth inning at N.C. State in '95, the first Tiger to bat in the inning was retired. The next 17 batters reached base safely. **Patrick Boyd** and **Kurt Bultmann** both reached base in all three plate appearances and scored three runs in the inning.

April 24, 1998 - Rusty Adkins had his jersey retired and was inducted into the Clemson Baseball Ring of Honor, joining **Bill Wilhelm** in the elite company. Adkins is the only three-time All-American in Tiger baseball history.

May 21–23, 1998 - Clemson won its 2,000th game in school history as the Tigers defeated The Citadel 12-3 at Doug Kingsmore Stadium in the NCAA East Regional on May 21. Clemson lost to South Alabama in 16 innings and eventual National Champion Southern California.

1998 - Clemson was ranked #21 in the final **Baseball America** poll and #23 in the final **Collegiate Baseball** listing.

March 8, 1999 - Clemson's streak of 146 weeks being ranked in one of the major polls ended. The last time the Tigers were not ranked was at the end of the 1990 season. Clemson had a 407-138 (.747) record over that span.

May 28–30, 1999 - In the NCAA Fayetteville (AR) Regional, Clemson lost to Southwest Missouri State 23-5 in the first game and needed to win four games in two days to advance. The Tigers came through with wins on Saturday over Delaware and host Arkansas. Clemson had to beat Southwest Missouri State twice on Sunday and did just that by 8-7 and 7-5 scores.

June 4-6, 1999 - Texas A&M won two of the three games in the NCAA Super Regional at College Station TX. Despite coming up short, Clemson battled back after a 20-3 defeat in the opening game and had the lead entering the ninth inning in game three in a hostile environment.

1999 - Clemson was ranked #17 in the final **Baseball America** poll and #13 in the final **Collegiate Baseball** poll.

February 18, 2000 - Clemson played its first game in Doug Kingsmore Stadium, renamed from Tiger Field in the offseason. The Tigers beat Old Dominion 5-0.

March 20, 2000 - Clemson was ranked #1 in the country by Collegiate Baseball after opening the season 19-3. The Tigers spent two weeks as that poll's top team before three losses in four games against Georgia and North Carolina dropped the Tigers to eighth. March 26, 2000 - Clemson longest homestand in years, 23 games long, was completed with a 6-3 win over The Citadel. The Tigers went 21-2 in the 23 games.

May 26–28, 2000 - Clemson hosted Middle Tennessee, Illinois and Old Dominion in regional play and claimed wins over Middle Tennessee (4-0 and 21-3) and a win over Illinois (9-3) to earn the right at hosting the first-ever Super Regional at Clemson.

May 28, 2000 - Clemson set a school record for home wins in a season with a 21-3 win over Middle Tennessee that clinched the Clemson Regional. The Tigers finished 37-5 at Doug Kingsmore Stadium replacing the old record of 34 home wins set in 1996.

June 2,3, 2000 - Clemson beat Mississippi State 11-4 and 9-4 to earn the team's ninth trip to the College World Series.

June 9–14, 2000 - Clemson made its first appearance in the College World Series since 1996. The Tigers beat San Jose State 10-6 before losing to top-ranked Stanford 10-4 to fall into the losers bracket. Clemson was then eliminated by Louisiana-Lafayette 5-4 in the bottom of the ninth inning.

2000 - Clemson finished 51-18 and was ranked #7 in the final Baseball America poll, #6 in the final Collegiate Baseball poll and #5 in the final Sports Weekly poll.

May 25–27, 2001 - Clemson drew a #2 seed in the Clemson Regional and played host to South Alabama, William & Mary, and Seton Hall, claiming wins over William & Mary (4-1) and Seton Hall (24-4 and 8-2) to advance to the NCAA Super Regional round. The 24-4 win over Seton Hall was the 40th win, extending Clemson's streak of 40-win seasons to 16. The NCAA Tourney appearance was the 15th straight.

June 1,2, 2001 - Clemson met Miami (FL) in the Coral Gables Super Regional and was eliminated with a pair of losses (10-8 and 14-6). The Hurricanes went on to win the College World Series. The appearance by the Tigers in the Super Regional round was its third straight.

2001 - The Tigers finished 41-22 and ranked #17 in the final **Baseball America** poll, #13 in the final **Collegiate Baseball** poll, and #14 in the final **Sports Weekly** poll.

February 22 - March 15, 2002 - Clemson opened the season with 13 straight wins to vault to #2 in the polls. The Tigers defeated Auburn (3), South Carolina (2), and Purdue (3) during the stretch.

March 12, 2002 -Clemson set the school record for batting average in a single game in defeated Georgia Southern 20-8. The offense had 23 hits in only 44 at bats for a .522 batting average.

March 17 - April 5, 2002 - Clemson won 13 more games in a row to start 26-1. The winning streak helped the Tigers rank #1 in all three polls for seven straight weeks.

April 3, 2002 - Jeff Baker hit a walk-off homer against Winthrop to give Clemson a 6-4 win. It was his third homer of the game, as he became the first Tiger to hit three homers in a game since 1993 and the first to do it in the history of Doug Kingsmore Stadium. April 16 – June 14, 2002 - Khalil Greene had a 34-game hitting streak, third longest in Clemson history. Greene hit .519 with 48 RBIs during the 34-game streak.

May 12, 2002 - Khalil Greene set the ACC record for career hits with his 367th at Virginia. Greene went on to total 403 hits, second most all-time in NCAA history. In the series against Virginia, he also went eight straight at bats with a hit and 13 consecutive plate appearances reaching base safely. Head Coach Jack Leggett also won his 800th career game this day.

June 7–9, 2002 - After sweeping through the Clemson Regional the weekend before, Clemson fell to Arkansas in the first game of the Clemson Super Regional. But the resilient Tigers fought back to win the final two games and advance to the College World Series for the 10th time in school history. Khalil Greene homered in his last at bat Doug Kingsmore Stadium

June 14-21, 2002 - Clemson had its most successful run in the College World Series when it won the first two games over hometown favorite Nebraska and Georgia Tech. Against the Cornhuskers, Clemson overcame a 7-2 deficit before rallying to win 11-10. Khalil Greene's dramatic threerun homer in the seventh inning gave the Tigers the lead late in the game. Jeff Baker then broke a 10-10 tie with a walkoff double. Michael Johnson then went 3-for-3 with a home run in Clemson's eight-run second inning, as the Tigers won their second straight game by a 9-7 score. Clemson then ran into a buzzsaw in South Carolina, falling twice to the Gamecocks. Clemson had beated the Gamecocks three out of four times in the regular season. The final game saw Greene start his 269th consecutive game, believed to be an NCAA record. He also played in his 272th straight game, or every game he was a Tiger. He broke the NCAA record for career doubles with his 95th in the College World Series as well.

2002 - Clemson finished 54-18 and was ranked #3 in the final Baseball America poll, #3 in the final Collegiate Baseball poll and #3 in the final Sports Weekly poll. The Tigers set school records for homers (112), fielding percentage (.971), and saves (26) en route to their 10th World Series appearance. The trio of Jeff Baker, Khalil Greene, and Michael Johnson combined for 77 homers and 259 RBIs. They were three of eight Tigers selected in the Major League Draft, including Greene, who was a first-rounder, and Johnson, who was picked in the second round. Greene went on to earn National Player-of-the-Year honors from all six services that gave the award.



The 2002 Tiger team, led by unanimous National Player–of–the– Year Khalil Greene, was ranked #1 in the nation for eight– straight weeks and finished the season #3 in the country, Clemson's highest finish ever.



1896 (0-2) Date St W-L Score Opponent 4/24 H L 13-20 Furman 5/9 А L 11-14 Furman

1897 (NO TEAM)

				1898	(2-4)
Da	te	St	W-L	Score	Opponent
4/8	3	А	L	4-10	Erskine
4/9)	А	W	6-1	Erskine
4/1	6	А	L	2-5	Furman
4/2	23	н	w	14-3	Furman
5/7	,	А	L	4-13	Wofford
5/1	4	н	L	14-15	Furman

1899 (4-3)

Date	St	W-L	Score	Opponent
3/29	н	L	3-14	Cornell
4/1	Α	L	5-6	Wofford
4/8	N1	W	6-2	Erskine
4/28	Α	L	4-9	Erskine
5/11	Α	W	11-3	College of Charleston
5/12	Α	W	21-8	South Carolina (8)
5/20	н	w	11-3	College of Charleston
N1 - /	Ande	rson	SC	

1900 (8-2)

	1900(0-2)						
Date	St	W-L	Score	Opponent			
3/27	н	w	9-7	Cornell			
4/7	N1	W	6-2	Erskine			
4/14	Α	W	5-1	Furman			
4/20	N2	L	7-13	Erskine			
4/27	н	L	0-6	Wofford			
5/7	н	w	12-0	College of Charleston			
5/9	н	w	9-0	The Citadel			
5/11	Α	W	2-1	Newberry			
5/12	Α	W	5-4	South Carolina			
5/16	Α	W	13-3	Georgia			
N1 - /	Ande	erson,	SC; N	2 - Greenwood, SC			
		19	01 (10	0-2-1)			
Date	St	W-L	Score	Opponent			
3/29	н	w	8-0	Auburn			
3/30	н	w	11-4	Auburn			
4/6	N1	L	0-14	North Carolina			
4/12	Α	L	6-7	Mercer			
4/13	Α	W	6-3	Mercer			
4/23	н	w	25-2	Georgia			
4/26	н	w	7-5	Wofford			
4/30	н	w	14-1	Wake Forest			
5/3	Α	W	8-5	Wofford			
5/8	н	т	2-2	North Carolina (8)			
5/9	н	w	17-2	The Citadel			
5/10	Α	W	15-8	Erskine (8)			
5/11	Α	W	12-4	South Carolina			
N1 -	Chai	rlotte,	NC				
1902 (9-3)							

1902 (9-3)							
Date	St	W-L	Score	Opponent			
3/29	N1	L	5-16	North Carolina			
4/1	н	w	10-2	Hobart			
4/3	н	w	6-2	Cornell (8)			
4/5	N2	W	9-0	\$Virginia Tech (8)			
4/7	Α	W	4-2	The Citadel			
4/11	н	w	11-3	Mercer			
4/12	Α	L	4-12	Georgia Tech			
4/17	н	L	1-2	Georgia			
4/25	Α	W	1-0	Newberry			
4/26	Α	W	3-1	South Carolina			
5/9	Α	W	11-3	Furman			
5/13	н	w	6-3	Wofford			
\$ - game forfeited to Clemson in 7th inning							
with (Clem	ison I	eading	25-0; N1 - Charlotte,			
NC; N	N2 -	Charl	eston,	SC			
			1903	(9–1)			

Date St W-L Score Opponent H W 11-0 Davidson 4/4 4/10 A W 13-8 Georgia



and the second shall

John Heisman coached the Tiger baseball team to a 36–11–2 (.755) record from 1901–04. The winning percentage is the highest in Clemson history given a minimum of two seasons.

4/11	А	w	5-1	O a anala Ta ah					
4/11	A	W	5-1 3-0	Georgia Tech					
4/13	A	W	3-0 5-3	Auburn (5) Mercer					
4/14 4/18	Ĥ	L	2-3 2-5	Erskine					
4/21	н	w	18-3	Wake Forest					
4/21 5/1	A	w	10-3	Wofford					
5/6	A	Ŵ	6-5	Newberry					
5/0 5/11	Ĥ	w	11-1	Wofford					
5/11	п	**		Wollord					
1904 (8-5-1)									
Date	St	W-L	Score	Opponent					
3/28	н	т	2-2	Newberry (9)					
4/2	А	W	5-3	Erskine					
4/9	н	L	1-2	Furman					
4/12	н	L	3-5	Wofford					
4/18	N1	L	3-6	Davidson					
4/19	А	W	15-1	#Saint Mary's					
4/22	А	W	4-1	Georgia Tech					
4/23	А	L	3-6	Georgia (12)					
4/27	Α	L	2-4	Wofford (10)					
4/29	А	W	7-5	Mercer					
4/30	А	W	12-4	Mercer					
5/6	N2	W	11-1	Erskine					
5/7	N2	W	15-8	+ Trinity					
5/14	н	w	11-1	Georgia Tech					
# - S	aint I	Mary'	s becar	-					
# - Saint Mary's became Belmont Abbey in									
1913	;+-`	Trinity	/ becan	ne Duke in 1924; N1 -					
				ne Duke in 1924; N1 - nderson, SC					
		NC;	N2 - Ar	nderson, SC					
Char	lotte,	NC; 1	N2 - Ar 905 (6	nderson, SC 5-8-1)					
Charl	lotte, St	NC; 1 W-L	N2 - Ar 905 (6 Score	oderson, SC 5–8–1) Opponent					
Charl Date 4/1	lotte, St H	NC; 1 W-L L	N2 - Ar 905 (6 Score 2-3	oderson, SC 5–8–1) Opponent Georgia					
Charl Date 4/1 4/8	lotte, St H H	NC; 1 W-L L W	N2 - Ar 905 (6 Score 2-3 8-3	nderson, SC 5–8–1) Opponent Georgia Erskine (7)					
Char Date 4/1 4/8 4/12	St H H H	NC; 1 W-L W W	N2 - Ar 905 (6 Score 2-3 8-3 4-3	nderson, SC 5–8–1) Opponent Georgia Erskine (7) Trinity (11)					
Charl Date 4/1 4/8 4/12 4/14	St H H H A	NC; 1 W-L L W W L	N2 - Ar 905 (6 Score 2-3 8-3 4-3 0-2	nderson, SC 5–8–1) Opponent Georgia Erskine (7) Trinity (11) Mercer					
Charl Date 4/1 4/8 4/12 4/14 4/15	St H H H A A	NC; 1 W-L W W L W	N2 - Ar 905 (6 Score 2-3 8-3 4-3 0-2 6-1	nderson, SC 5-8-1) Opponent Georgia Erskine (7) Trinity (11) Mercer Mercer					
Charl Date 4/1 4/8 4/12 4/14 4/15 4/22	St H H A A A	NC; 1 W-L W U U U U	N2 - Ar 905 (6 Score 2-3 8-3 4-3 0-2 6-1 4-5	nderson, SC 5-8-1) Opponent Georgia Erskine (7) Trinity (11) Mercer Mercer Georgia Tech					
Date 4/1 4/8 4/12 4/14 4/15 4/22 4/22	St H H A A A A A	NC; 1 W-L W L W L W L W	N2 - Ar 905 (6 Score 2-3 8-3 4-3 0-2 6-1 4-5 5-3	derson, SC 5-8-1) Opponent Georgia Erskine (7) Trinity (11) Mercer Mercer Georgia Tech Georgia Tech					
Charl 4/1 4/8 4/12 4/14 4/15 4/22 4/22 5/1	St H H A A A A A A	NC; 1 W-L W U W L W L W L	N2 - Ar 905 (6 Score 2-3 8-3 4-3 0-2 6-1 4-5 5-3 1-3	b-8-1) Opponent Georgia Erskine (7) Trinity (11) Mercer Georgia Tech Georgia Tech Newberry					
Charl Date 4/1 4/8 4/12 4/14 4/15 4/22 4/22 5/1 5/3	St H H A A A A A A A	NC; 1 W-L W L W L W L W L W L W	N2 - Ar 905 (6 Score 2-3 8-3 4-3 0-2 6-1 4-5 5-3 1-3 10-4	hderson, SC 5-8-1) Opponent Georgia Erskine (7) Trinity (11) Mercer Mercer Georgia Tech Georgia Tech Newberry Wofford					
Charl Date 4/1 4/8 4/12 4/14 4/15 4/22 4/22 5/1 5/3 5/5	St H H H A A A A A A A A A	NC; 1 W-L W U U U U U U U U U U U U U	N2 - Ar 905 (6 2-3 8-3 0-2 6-1 4-5 5-3 1-3 10-4 1-8	hderson, SC 5-8-1) Opponent Georgia Erskine (7) Trinity (11) Mercer Mercer Georgia Tech Georgia Tech Newberry Wofford Furman					
Charl Date 4/1 4/8 4/12 4/14 4/15 4/22 4/22 5/1 5/3 5/5 5/6	St H H H A A A A A A A A A	NC; 1 W-L W U W W U W U W U W U W U W W U W W U W W W W	N2 - Ar 905 (6 Score 2-3 8-3 0-2 6-1 4-5 5-3 1-3 10-4 1-8 10-5	hderson, SC 5-8-1) Opponent Georgia Erskine (7) Trinity (11) Mercer Mercer Georgia Tech Georgia Tech Newberry Wofford Furman Erskine					
Charl Date 4/1 4/8 4/12 4/12 4/12 4/12 4/22 5/1 5/3 5/5 5/6 5/10	St H H H A A A A A A A A A H	NC; 1 W-L W U W L W L W L W L W L W L W L W L W L W L	N2 - Ar 905 (6 Score 2-3 8-3 4-3 0-2 6-1 4-5 5-3 1-3 10-4 1-8 10-5 1-2	nderson, SC 5-8-1) Opponent Georgia Erskine (7) Trinity (11) Mercer Mercer Georgia Tech Georgia Tech Newberry Wofford Furman Erskine Furman					
Charl Date 4/1 4/8 4/12 4/12 4/12 4/12 4/22 5/1 5/3 5/5 5/6 5/10 5/13	St H H H A A A A A A A A A A A A A A A A	NC;; 1 W-L W W L W L W L W L W L W L W L W L W L W L W L	N2 - Ar 905 (6 Score 2-3 8-3 4-3 0-2 6-1 4-5 5-3 1-3 10-4 1-8 10-5 1-2 2-5	nderson, SC 5-8-1) Opponent Georgia Erskine (7) Trinity (11) Mercer Mercer Georgia Tech Georgia Tech Newberry Wolford Furman Erskine Furman Georgia					
Charl Date 4/1 4/8 4/12 4/14 4/15 4/22 4/22 5/1 5/3 5/5 5/6 5/10 5/13 5/19	St H H H A A A A A A A A A A A A A A A A	NC;; 1 W-L W W L W L W L W L W L U W L L L	N2 - Ar 905 (6 Score 2-3 8-3 0-2 6-1 4-5 5-3 10-4 1-8 10-5 1-2 2-5 6-8	hderson, SC 5-8-1) Opponent Georgia Erskine (7) Trinity (11) Mercer Mercer Georgia Tech Georgia Tech Newberry Wofford Furman Erskine Furman Georgia Furman					
Charl Date 4/1 4/8 4/12 4/14 4/15 4/22 5/1 5/3 5/5 5/6 5/10 5/13 5/19 5/20	St H H H A A A A A A A A A A A A A A A A	NC;; 1 W-L W W L W L W L W L W L W L U L T	N2 - Ar 905 (6 Score 2-3 8-3 0-2 6-1 4-5 5-3 10-4 1-8 10-5 1-2 2-5 6-8 3-3	nderson, SC 5-8-1) Opponent Georgia Erskine (7) Trinity (11) Mercer Mercer Georgia Tech Georgia Tech Newberry Wolford Furman Erskine Furman Georgia					
Charl Date 4/1 4/8 4/12 4/14 4/15 4/22 5/1 5/3 5/5 5/6 5/10 5/13 5/19 5/20	St H H H A A A A A A A A A A A A A A A A	NC;; 1 W-L W W L W L W L W L W L U W L L L	N2 - Ar 905 (6 Score 2-3 8-3 0-2 6-1 4-5 5-3 10-4 1-8 10-5 1-2 2-5 6-8 3-3	hderson, SC 5-8-1) Opponent Georgia Erskine (7) Trinity (11) Mercer Mercer Georgia Tech Georgia Tech Newberry Wofford Furman Erskine Furman Georgia Furman					
Charl Date 4/1 4/8 4/12 4/14 4/15 4/22 5/1 5/3 5/5 5/6 5/10 5/13 5/19 5/20	St H H H A A A A A A A A A A A A A A A A	NC; 1 W-L W L W L W L W L W L W L L T T erson,	N2 - Ar 905 (6 Score 2-3 8-3 0-2 6-1 4-5 5-3 10-4 1-8 10-5 1-2 2-5 6-8 3-3 SC	hderson, SC 5-8-1) Opponent Georgia Erskine (7) Trinity (11) Mercer Mercer Georgia Tech Georgia Tech Newberry Wofford Furman Erskine Furman Georgia Furman					
Charl Date 4/1 4/8 4/12 4/14 4/15 4/22 5/1 5/3 5/5 5/6 5/10 5/13 5/19 5/20	St H H H A A A A A A A A A A A A A A A A	NC; 1 W-L W U W L W L W L W L U U U U T T 19	N2 - Ar 905 (ć Score 2-3 8-3 0-2 6-1 4-5 5-3 1-3 10-4 1-8 10-5 6-8 3-3 SC 9006 (ć	hderson, SC 5-8-1) Opponent Georgia Erskine (7) Trinity (11) Mercer Mercer Georgia Tech Georgia Tech Newberry Wofford Furman Erskine Furman Georgia Furman Wofford (9)					
Charl Date 4/1 4/8 4/12 4/14 4/15 4/22 5/1 5/3 5/5 5/6 5/13 5/13 5/13 5/13 5/13 5/13	St H H H A A A A A A A A A A A A A A A A	NC; 1 W-L W U W L W L W L W L U U U U T T 19	N2 - Ar 905 (6 Score 2-3 8-3 0-2 6-1 4-5 5-3 10-4 1-8 10-5 1-2 2-5 6-8 3-3 SC	hderson, SC 5-8-1) Opponent Georgia Erskine (7) Trinity (11) Mercer Mercer Georgia Tech Georgia Tech Newberry Wofford Furman Georgia Furman Georgia Furman Wofford (9)					

3/31	А	L	2-9	Georgia
3/31	Α	L	3-4	Georgia
4/7	н	L	6-7	Furman
4/12	н	w	13-4	Trinity
4/20	Α	L	0-4	Mercer
4/21	Α	Т	3-3	Mercer (13)
4/25	Α	W	9-2	Wofford
4/26	N1	W	8-0	Presbyterian
4/27	N1	W	11-5	Furman
4/28	Α	L	3-6	Newberry
4/30	н	L	0-6	Georgia Tech
5/4	N2	L	0-7	Trinity
5/5	Α	L	3-4	Furman
5/11	н	w	19-5	Wofford
5/12	N3	W	7-1	Wofford
5/19	н	L	2-4	Newberry
N1 -	Gree	enwo	od, SC;	N2 - Charlotte, NC;
N3 - /	Ande	rson	, SC	

1907 (9-7-1)							
Date	St	W-L	Score	Opponent			
3/23	Α	W	15-1	Presbyterian			
3/30	н	w	4-2	South Carolina			
4/5	Α	L	2-4	Georgia Tech			
4/6	Α	т	2-2	Georgia Tech			
4/12	н	w	8-0	Presbyterian			
4/13	Α	W	7-5	Georgia			
4/18	н	L	1-3	Erskine			
4/20	н	L	0-2	Georgia			
4/25	Α	W	10-1	Wofford			
4/26	N1	L	2-10	Furman			
4/27	Α	W	5-1	Newberry			
4/29	Α	L	2-6	South Carolina			
4/30	Α	L	2-5	Erskine			
5/3	N2	L	4-5	Trinity (13)			
5/4	N2	W	3-0	Trinity			
5/11	Α	W	11-8	Furman			
5/18	н	w	7-1	Newberry			
N1 - Greenwood, SC; N2 - Charlotte, NC							

1908 (6–11)						
Date	St	W-L	Score	Opponent		
3/28	н	w	7-2	Presbyterian		
4/3	Α	L	2-4	Georgia Tech		
4/4	Α	L	4-5	Georgia Tech (11)		
4/9	н	L	2-4	South Carolina		
4/11	н	w	11-1	Furman		
4/14	н	L	4-6	Wofford		
4/17	н	w	5-4	Erskine		
4/23	Α	L	7-8	Newberry		
4/24	N1	W	8-2	Furman		

4/30	Α	L	2-4	Wofford		
5/1	N2	L	3-5	Trinity		
5/2	N3	L	0-1	Trinity		
5/8	Α	L	0-8	Georgia		
5/9	Α	L	0-6	Georgia		
5/9	Α	L	0-7	Georgia		
5/13	н	w	4-3	Newberry		
5/16	Α	W	4-2	Newberry		
N1 - Greenwood, SC; N2 - Charlotte, NC;						
N3 -	Wins	ton-S	alem, N	IC		

1909 (10-12)

Date	St	W-L	Score	Opponent				
3/29	н	w	5-4	Riverside Military				
4/2	н	w	2-0	Georgia				
4/3	н	w	10-3	Georgia				
4/5	н	w	15-4	North Georgia				
4/6	н	L	2-6	North Georgia				
4/7	н	w	6-3	Erskine				
4/10	Α	W	7-6	Furman				
4/14	Α	L	2-4	Riverside Military				
4/15	Α	L	3-5	Gordon Military				
4/16	Α	W	7-4	Mercer				
4/17	Α	L	2-6	Mercer				
4/21	н	L	7-8	Trinity				
4/22	Α	L	2-3	Wofford				
4/24	N1	L	1-4	Trinity				
4/24	N1	L	0-1	Trinity				
4/29	Α	L	0-3	Newberry				
4/30	N2	L	5-6	Furman				
5/1	Α	L	0-3	Erskine				
5/4	н	w	6-2	Wofford				
5/7	Α	L	5-7	South Carolina				
5/8	Α	W	14-9	South Carolina				
5/11	н	w	8-2	Newberry				
N1 -	Ches	ster, S	SC; N2	- Greenwood, SC				
1910 (10–11)								

1910 (10–11)								
Date	St	W-L	Score	Opponent				
3/25	н	L	1-8	Erskine				
3/26	н	w	4-0	Erskine				
3/28	н	w	4-2	Riverside Military				
4/1	Α	W	1-0	Georgia				
4/2	Α	L	0-5	Georgia				
4/8	н	w	2-1	Trinity				
4/9	н	L	3-14	Trinity				
4/14	Α	W	8-1	Wofford				
4/14	Α	W	5-4	Wofford				
4/15	Α	L	4-8	Newberry				
4/16	Α	W	5-3	Newberry				
4/22	н	w	5-0	Furman				
4/23	н	w	3-2	Furman (11)				
4/29	N1	W	6-5	Erskine				
4/29	N1	L	2-3	Erskine (11)				
4/30	Α	L	6-8	Presbyterian				
5/13	Α	L	0-5	Georgia Tech				
5/14	Α	L	0-4	Georgia Tech (7)				
5/14	Α	L	3-11	Georgia Tech (7)				
5/16	Α	L	2-4	Mercer				
5/17	Α	L	1-9	Mercer				
N1 -	Gree	enwoo	d, SC					

1911 (13-10)							
Date	St	W-L	Score	Opponent			
3/27	н	L	2-5	Georgia			
3/28	н	L	0-3	Georgia			
3/31	Α	W	2-1	Erskine			
4/1	Α	W	8-3	Erskine			
4/3	н	w	6-3	College of Charleston			
4/7	Α	W	4-0	Furman			
4/14	н	w	2-1	Newberry			
4/15	н	w	3-2	Newberry			
4/21	н	w	6-0	Presbyterian			
4/22	н	w	6-2	Presbyterian			
4/26	Α	W	8-5	Wofford			
4/27	N1	L	0-7	Trinity			
4/27	N1	L	5-9	Trinity			
4/28	Α	W	6-1	College of Charleston			
4/29	Α	W	3-0	The Citadel			
5/1	А	W	6-4	Furman			



5/5	н	w	6-0	Wofford
5/6	н	L	2-3	Wofford
5/10	Α	L	0-6	Mercer (8)
5/10	Α	L	5-11	Mercer (11)
5/12	А	L	6-7	Auburn (12)
5/13	А	L	4-5	Auburn
5/13	А	L	2-3	Auburn (8)
N1 - S	Sum	ter, S	С	
Dette	~		912(1	-
Date 3/29	St A	L VV-L	Score 0-8	Opponent Georgia
3/29	A	L	0-0 1-5	Georgia
3/30 4/3	Ĥ	w	6-0	College of Charleston
4/5	н	w	6-3	Erskine
4/6	н	ŵ	4-3	Erskine
4/12	A	w	6-4	Georgia Tech
4/13	A	L	2-4	Georgia Tech
4/19	Ĥ	w	8-3	Furman
4/24	A	Ľ	2-3	Wofford (10)
4/25	A	w	4-2	Wofford
4/26	A	W	4-3	Newberry
4/27	А	L	1-4	Newberry
5/3	А	W	3-2	Presbyterian
5/4	Α	W	5-1	Presbyterian
5/6	н	w	2-1	Auburn
5/7	н	w	4-3	Auburn
5/8	н	L	0-4	Auburn
Dette	~		913 (1	
Date 3/28	St A	VV-L	Score 0-3	Opponent
3/28 3/29	A	L	0-3 1-3	Georgia Tech Georgia Tech
3/29 4/4	Ĥ	w	10-8	•
4/4 4/5	н	L	4-10	Georgia Georgia
4/8	A	w	9-3	Furman
4/12	Ā	Ŵ	3-2	Erskine
4/15	Ĥ	ŵ		\$Erskine
4/18	н	w	5-1	Presbyterian
4/25	н	L	1-6	Wake Forest
4/26	н	w	4-0	Furman
4/30	А	W	14-5	Wofford
5/1	А	W	9-0	Wofford
5/2	A	W	11-1	Presbyterian
5/3	A	W	10-3	Newberry
5/5	H A	w	6-5	Newberry
5/8 5/9	A	L W	3-9 18-4	Auburn Auburn
5/10	A	Ŵ	5-3	Auburn
			un game	
•	,			-
		1	914 (1	16-6)
Date	St		Score	Opponent
3/27	А	W	6-3	Georgia
3/28	Α	L	6-7	Georgia (11)
4/3	н	w	2-1	Erskine (11)
4/4 4/10	H A	W	8-0 7-3	Erskine (7)
4/10 4/11	A	L	7-3 5-7	Mercer (10) Mercer
4/15	Ĥ	w	6-5	Wofford
4/16	н	w	5-0	The Citadel
4/18	н	w	5-1	Furman
4/21	А	L	9-10	Furman
4/24	N1	W	9-1	Erskine
4/24	N1	W	6-0	Erskine
4/29	А	W	7-3	Presbyterian
4/30	А	W	6-2	Presbyterian
5/1	Α	W	7-4	Newberry
5/2	A	w	15-9	Newberry
5/6	A	L	6-7	Wofford
5/7	A	W	7-6	Wofford
5/9 5/4	A	W	5-1	Furman
5/14 5/15	н Н	L W	4-5 13-5	Auburn
5/15 5/16	н	L	2-6	Auburn Auburn
N1 - F				
-		,		
			915 (1	-
Date	St		Score	Opponent
3/26	N1	W	3-2	Furman

1
el
ian
ian
lan
ood, SC
Wesleyar
mesicyai
el
el
ech
ech
1)
7)
'
litary
litary ch
ch
olina
ch blina blina un game
olina
ch blina blina un game
ch blina blina un game
ch blina blina un game ggs Field
ch blina blina un game ggs Field
ch blina blina un game ggs Field Wesleyar
ch blina blina un game ggs Field
ch blina blina un game ggs Field Wesleyar
ch blina blina un game ggs Field Wesleyar
ch blina blina un game ggs Field Wesleyar
ch blina un game ggs Field Wesleyar Wesleyar blina
ch blina un game ggs Field Wesleyar Wesleyar
olina olina un game ggs Fielo Wesleyar Wesleyar olina
ch blina un game ggs Field Wesleyar Wesleyar blina
olina olina un game ggs Fielo Wesleyar Wesleyar olina
olina olina un game ggs Fielo Wesleyar Wesleyar olina
ch blina blina un game ggs Field Wesleyar Wesleyar blina blina blina
olina olina un game ggs Field Wesleyar Wesleyar olina olina olina ne an (13)
ch blina blina un game ggs Field Wesleyar Wesleyar blina blina blina dlina colina an (13) colina
olina olina un game ggs Field Wesleyar Wesleyar olina olina olina ne an (13)
ch blina blina un game ggs Field Wesleyar Wesleyar blina blina blina dlina colina an (13) colina
ch blina blina un game ggs Field Wesleyar Wesleyar blina blina blina dlina colina an (13) colina
ch blina blina un game ggs Field Wesleyar Wesleyar blina blina an (13) olina olina
olina olina un game ggs Field Wesleyar Wesleyar olina olina an (13) olina colina ech
ch blina blina un game ggs Field Wesleyar Wesleyar blina blina an (13) olina olina
olina olina un game ggs Field Wesleyar Wesleyar olina olina an (13) olina colina ech
olina olina un game ggs Field Wesleyar Wesleyar olina olina an (13) olina colina ech
ch blina blina in game ggs Field Wesleyar Wesleyar Wesleyar blina blina e an (13) rolina rolina ech ech
olina olina un game ggs Field Wesleyar Wesleyar olina olina an (13) olina colina ech
ch blina blina in game ggs Field Wesleyar Wesleyar Wesleyar blina blina e an (13) rolina rolina ech ech

N1 - Anderson, SC

I			1	91 8 (1	1-6)
	Date	St		Score	Opponent
	4/5	н	L	1-2	North Carolina
	4/10	н	w	4-3	Wofford (11)
	4/12	н	L W	2-3	Oglethorpe
	4/13 4/16	н Н	W	7-6 7-2	Oglethorpe Wake Forest
	4/20	A	w	8-3	Furman
	4/23	н	w	6-5	Georgia
	4/24	н	L	0-2	Georgia
	4/27	н	w	3-2	Erskine
	5/2 5/3	н Н	L	1-2 2-5	Guilford Guilford
	5/6	A	Ŵ	2-3 8-3	Oglethorpe
	5/7	А	W	7-3	Oglethorpe
	5/9	н	w	7-0	Furman (8)
	5/16	A	W	3-0	Wofford
	5/17 5/18	A A	W L	3-2 2-3	South Carolina South Carolina (12)
, SC	5/16	A			. ,
	Date	St		919 (6- Score	-15–1) Opponent
	3/25	н	Ľ	0-2	Furman
sleyan	4/5	А	L	0-5	Georgia Tech
	4/5	А	L	3-9	Georgia Tech (7)
	4/7	A	L	0-1	Georgia
	4/10 4/12	A H	L	0-9 4-6	Georgia Newberrv
	4/12	н	Ľ	4-0 2-8	Trinity
	4/15	н	L	1-3	Trinity (12)
ı	4/18	н	L	2-8	Alabama
	4/19	н	w	4-3	Alabama (11)
	4/23 4/24	н Н	L T	6-7 2-2	Georgia Georgia (11)
	4/24	н	Ľ	1-2	South Carolina
	4/26	н	w	8-2	South Carolina
	4/28	н	L	1-2	Presbyterian
	5/1	N1	L	1-6	Erskine
	5/6	н	L	7-10	Wofford
ry	5/9 5/14	H A	W L	8-3 0-3	The Citadel Erskine
	5/15	Ā	Ŵ	3-1	Newberry
	5/16	А	W	4-0	South Carolina
	5/17	А	W	1-0	South Carolina
	N1 - A	Ande	erson,	SC	
а		•		920 (4	-
a	Date 4/2	St		Score 2-6	Opponent Coorgio
jame; Field	4/2 4/3	н Н	L	2-6 0-3	Georgia Georgia
	4/5	н	Ľ	0-10	Auburn (7)
	4/6	н	L	2-15	Auburn
	4/10	А	L	4-5	Furman (12)
sleyan	4/15	A	L	0-1	Newberry
sleyan	4/16 4/17	A A	W W	14-9 14-5	South Carolina (8) South Carolina
	4/23	A	L	1-2	Georgia Tech
a	4/24	А	L	4-5	Georgia Tech (10)
a	4/27	н	w	6-2	Presbyterian
	4/29	н	L	3-6	Elon
	5/1 5/4	н Н	L	0-3 0-5	Erskine Wofford
(13)	5/8	A	L	5-7	Presbyterian
- /	5/11	н	w	5-3	South Carolina
na	5/12	н	L	5-8	South Carolina
na	5/14	A	L	1-5	Georgia
	5/15	A	L	0-8	Georgia
n				921 (5	-
n	Date	St		Score	Opponent
	3/25 3/26	н Н	L	1-2 2-10	Georgia Georgia
	3/20 4/1	н А	L	2-10 0-7	Georgia Georgia Tech
	4/2	A	L	0-10	Georgia Tech
	4/5	н	w	3-2	Erskine
	4/8	А	L	1-12	Auburn
	4/9	A	L	1-12	Auburn
	4/13 4/15	Н N1	L	1-4 2-8	Furman Newberry
		A	L	2-8 1-2	Furman

4/21	н	L	3-5	Wake Forest
4/26 4/27	н	L	4-6	Davidson
4/27 5/4	н Н	w	8-0 1-0	Presbyterian
5/4 5/5	н	w		N.C. State (12) South Carolina
	A	L	5-0	Wofford
5/6			4-7	
5/7	A	w	6-1	Presbyterian
5/11	A	L	3-5	Erskine
5/12	Α	L	0-5	Newberry
N1 - (iree	nwoo	od, SC	
			/	
		1	922 (10-8)
Date	St	W-L	Score	Opponent
3/24	А	L	4-9	Georgia Tech
3/25	Α	L	2-6	Georgia Tech
4/3	н	w	5-0	Presbyterian
4/6	Α	L	1-2	Georgia
4/7	Α	L	1-2	Georgia
4/8	н	w	11-3	The Citadel
4/12	N1	W	4-1	Wofford
4/14	н	w	6-0	Erskine
4/15	А	L	1-8	Furman
4/21	A	w	3-0	Presbyterian
4/22	A	w	8-3	Presbyterian
4/26	Ĥ	w	3-1	South Carolina
4/27	н	w	4-3	Davidson
5/2	н	w	4-3 7-1	Wofford
5/2 5/4				Erskine
	N1	w	5-1	
5/11	н	L	0-4	Furman
5/12	Α	L	8-9	Newberry
5/13	А	L	4-8	South Carolina
N1 - A	Ande	erson,	SC	
		19)23 (1)	2-6-1)
Date	St	W-L	Score	Opponent
3/30	н	w	8-0	Furman
3/31	Α	W	3-0	Furman
4/3	н	w	6-2	Maryland
4/5	н	w	2-0	Erskine
4/6	н	L	2-6	Georgia
4/7	н	w	2-1	Georgia
4/9	н	w	17-1	Presbyterian
4/12	н	Ľ	0-9	Trinity
4/14	A	Ŵ	6-1	Furman
4/19	A	L	4-6	Alabama
4/23	A	Ŵ	4-0	Erskine
4/25	Ĥ	Ľ	4-12	Virginia Tech
4/25	н	Ľ	2-3	Davidson
4/20	н	w	2-3 4-3	
4/27				Newberry
	н	Т	3-3	Furman (13)
5/3	н	w	5-3	The Citadel
5/4	Α	W	3-0	Newberry
5/7	н	L	0-1	Mississippi College
5/8	н	w	4-1	Mississippi College
_	_		924 (
Date	St		Score	Opponent
3/28	н	L	5-19	Georgia
3/29	н	L	4-11	Georgia
4/15	А	L	1-4	Furman
4/16	н	L	4-7	Presbyterian
4/17	н	w	6-0	\$South Carolina
4/19	Α	L	0-7	Wofford
4/22	N1	L	4-11	Furman
4/26	н	L	1-14	Oglethorpe
4/28	н	L	7-12	Wofford
5/3	н	L	3-7	Furman
5/5	н	w	4-1	Erskine
5/7	А	W	4-1	Erskine
5/8	N2	W	4-1	Presbyterian
5/9	A	L	2-7	Newberry
5/10	A	Ŵ	8-7	South Carolina
5/12		Ŵ	10-3	The Citadel
				I2 - Laurens, SC; \$ -
			game	
110 11	., 110		ganio	
		1	925 (1	1-14)
Date	St		Score	Opponent
3/20	A	L	0-4	Georgia Tech
3/20 3/21	A	L	0-4 0-6	Georgia Tech
5/21	А	L	0-0	Scorgia Teori

4/20 A L

1-2 Furman



3/30 A	L	1-7	Georgia	3
3/31 A		0-6	Georgia	
4/2 H	w	7-3	North Georgia	4
4/3 H		6-9	North Georgia	4
4/4 H		11-2	North Georgia	4
4/6 H		5-4	Wofford	4
4/7 H		4-2	Wofford	
4/11 H 4/13 H		3-7 0-5	Furman Michigan	
4/13 H		1-7	Michigan	
4/17 H		3-2	Presbyterian	
4/18 A		2-13	Wofford	
4/21 H		9-8	Tennessee (13)	4
4/22 A	L	4-7	Furman	4
4/24 H	I W	6-2	South Carolina	4
4/29 A	W	2-1	Erskine (12)	4
4/30 N1		2-9	Presbyterian	4
5/1 A		8-9	Newberry	1
5/2 A		7-8	South Carolina	1
5/4 N2		7-5	Auburn	
5/8 H 5/11 H		1-4 9-8	Virginia Tech Erskine (10)	
5/13 H		9-0 6-4	The Citadel	1
			- Anderson, SC	
		00,112		
	1	926 (8-11)	
Date St	t W-L	Score	Opponent	3
3/19 A		2-5	Georgia Tech	3
3/20 A		6-5	Georgia Tech	4
3/25 H		5-9	Furman	4
3/27 A		1-2	Furman	4
4/3 A 4/7 A		5-6	Wofford	
4/7 P 4/8 P		0-10 0-7	Auburn Auburn	
4/13 H		7-6	Presbyterian (10)	
4/15 A		8-2	Erskine (10)	4
4/16 A		0-4	Newberry	4
4/17 A	L	0-3	South Carolina	4
4/21 H	I W	11-5	N.C. State	4
4/22 H		9-0	Davidson	4
4/23 H		8-3	The Citadel	4
4/26 H		12-0	Wofford	4
4/28 N1		1-5	Presbyterian	4
5/3 H 5/4 H		0-2 2-3	Newberry	
5/4 H 5/7 H		2-3 10-3	Erskine Duke	
N1 - Lau			Duke	
	,			1
	19	27 (11	-13-1)	1
Date St	t W-L	Score	Opponent	1
3/18 A		5-11	Georgia Tech	1
3/19 A		1-10	Georgia Tech	1
3/25 H		3-2	Erskine (10)	1
3/28 H		7-10	Georgia	
3/29 H 4/1 A		8-10 3-6	Georgia Oglethorpe	.
4/1 A 4/2 A		3-6 1-5	Oglethorpe	
4/2 /- 4/8 H		4-3	South Carolina	
4/9 H		10-6	Davidson	
4/11 H	w	5-4	Newberry	
4/13 A		8-9	South Carolina (11)	4
4/14 A		16-4	Newberry	4
4/15 A		12-4	Presbyterian	4
4/16 A		11-3	Erskine	4
4/20 H		5-11	Auburn	4
4/22 A 4/23 A		4-8 0-9	Georgia #Georgia	
4/23 A 4/27 H		0-9 6-5	#Georgia Furman	
4/27 H		6-7	Presbyterian	
5/4 A		2-6	Auburn	
5/5 A		3-3	Auburn (6)	2
5/9 H		7-0	N.C. State	4
5/10 H		4-1	The Citadel	4
5/12 A		1-2	Furman (10)	4
5/13 H		7-4	Wofford	5
# - forfoi	ted ga	me		5
# - 101161	<u>j</u>			
# - 101161	-	179 /1·	2_0_2)	
	19		2-9-2)	1
Date S 3/23 A	19 t W-L	928 (12 Score 4-14	2–9–2) Opponent Georgia Tech	

Ą

/ (88)

3/24	А	L	5-7	Georgia Tech
4/2	A	Ľ	2-6	Auburn
4/3	Ā	Т	6-6	Auburn (8)
4/4	Ā	w	2-1	Florida
4/4	A	L	6-10	Florida
4/7	Ā	Ŵ	12-6	Mercer
4/12	Ĥ	L	2-4	Michigan (7)
4/12	н	Ľ		• • • •
			2-6	Michigan (7)
4/13	н	W	6-0	South Carolina
4/16	н	W	11-1	Presbyterian
4/17	Α	W	6-3	Newberry
4/18	А	Т	3-3	South Carolina (11)
4/21	Α	W	7-3	The Citadel
4/24	А	L	1-4	Erskine
4/26	н	w	6-0	Presbyterian
4/27	н	w	6-2	Newberry
4/30	А	W	8-6	Furman (10)
5/2	н	L	3-11	Auburn
5/3	н	L	6-9	Auburn
5/4	н	w	6-5	Auburn
5/9	н	w	7-2	Furman
5/11	н	w	4-3	Erskine
		19	29 (15	-11-1)
				impions)
Date	St		Score	Opponent
3/22	A	L	3-5	Georgia
3/23	Ā	L	2-4	Georgia
4/1	Ĥ	Ē	0-2	South Carolina (11)
4/3	A	Ē	1-2	Wofford
4/5	Ĥ	Ľ	3-4	Georgia
4/6	н	w	9-7	Georgia
4/10	н	L	3-10	Michigan
4/11	н	Ľ	4-16	Michigan
4/12	A	Ľ	2-5	-
4/12	A	Ŵ		Georgia Tech
			7-4	Georgia Tech
4/15	A	Т	6-6	Auburn (12)
4/16	A	W	4-3	Auburn
4/17	Α	L	2-9	Oglethorpe
4/18	Α	W	4-2	Oglethorpe
4/20	А	W	10-3	Furman
4/23	н	w	3-0	Newberry
4/24	н	w	6-5	Presbyterian (10)
4/26	н	w	3-0	Erskine
4/27	н	w	6-1	Furman
4/29	н	w	3-2	Wofford
4/30	н	L	4-5	Oglethorpe
5/3	А	W	1-0	Erskine (10)
5/7	А	W	7-1	Presbyterian
5/8	А	W	3-0	Newberry
5/9	А	L	6-8	South Carolina
5/11	А	W	4-0	The Citadel (7)
5/11	Α	W	6-5	The Citadel (7)
		1	930 (9-14)
Date	St		Score	Opponent
3/28	А	L	9-10	Georgia Tech
3/29	А	L	1-4	Georgia Tech
3/31	A	L	3-7	Oglethorpe
4/1	А	L	4-5	Oglethorpe
4/4	А	W	8-5	Wofford
4/5	н	L	4-7	Erskine
4/7	н	L	2-5	Florida
4/8	н	w	9-3	Florida
4/11	н	w	11-5	Wofford
4/15	A	W	4-3	Furman
4/17	н	Ľ	4-8	Newberry
4/19	н	w	4-1	South Carolina
4/19	н	Ľ	2-9	South Carolina
4/22	н	w	2-9 7-6	Furman
4/22 4/26	A	W	9-6	The Citadel
4/26 4/28	A	L	9-6 2-18	South Carolina
4/29	A A	L W	3-5	South Carolina (10)
4/30			15-0	Newberry
5/1	A	L	7-9	Presbyterian
5/2	A	L	4-5	Erskine (11)
5/5	н	L	3-4	Auburn (11)
5/6	Н	L	10-14	Auburn (10)
5/9	N1	W	12-6	The Citadel
N1 - A	Ande	erson	, SC	

			1931 (6-2)
Date	St	W-L	Score	Opponent
4/9	н	w	6-3	Newberry
4/30	н	w	14-4	Davidson
5/2 5/4	A A	L W	1-10 6-2	South Carolina The Citadel
5/4 5/11	H	w	6-2 6-1	The Citadel
5/12	н	w	3-2	The Citadel
5/13	н	w	5-4	South Carolina
5/14	н	L	1-5	South Carolina
				on was shortened due
	out	oreak	of mer	ingitis on campus in
April.				
		1	932 (1	4-6)
Date	St	W-L	Score	Opponent
3/24	н	L	3-4	Georgia
3/25	н	L	8-11	Georgia
4/4 4/5	H H	W L	9-3 2-3	Newberry Newberry
4/3 4/7	A	W	2-3 7-1	Presbyterian
4/15	A	Ľ	0-4	South Carolina
4/16	А	W	10-4	South Carolina
4/18	А	W	14-1	Erskine
4/19	А	W	2-1	Erskine (10)
4/21	н	W	14-5	Presbyterian
4/21 4/22	H H	w	14-1 12-11	Presbyterian (7) Presbyterian (10)
4/22	н	w	13-9	South Carolina
4/26	A	Ľ	2-5	South Carolina (7)
5/3	А	W	10-4	Newberry
5/4	А	L	2-4	Newberry
5/9	н	w	13-10	Erskine
5/10	н	w	3-0	Erskine
5/12 5/13	H H	w	10-9 6-5	South Carolina South Carolina
5/13	п	vv	0-5	South Carolina
		1	933 (1	1-11)
Date	St	W-L	Score	Opponent
3/24	н	L	11-14	Georgia
3/27	н	w	5-4	Furman (8)
3/28 3/30	H A	L	9-11 4-5	Furman (6) South Carolina
3/31	Â	Ľ	0-6	South Carolina
4/3	N1	w	11-4	Erskine
4/4	N1	L	4-5	Erskine
4/6	А	W	13-7	Presbyterian
4/7	Α	L	3-8	Presbyterian
4/10 4/11	H H	w	9-2 6-5	Newberry Newberry
4/13	A	L	4-6	Furman
4/14	н	w	4-1	Furman
4/17	н	L	3-4	South Carolina
4/20	А	L	0-3	#Erskine
4/21	н	w	6-3	Erskine
4/25	н	W	15-11	Presbyterian
4/25 4/27	H A	W L	3-0 8-9	Presbyterian (7) Newberry
4/28	Â	Ŵ	6-1	Newberry
5/1	A	W	9-8	Furman
5/2	н	L	1-4	Furman (7)
N1 - A	Ande	erson,	SC; # -	no-hit, no-run game
		1	934 (8	-8-1)
Date	St		Score	Opponent
3/30	н	L	6-7	Duke
3/31	н	w	10-5	Duke
4/4	н	L	9-11	Newberry
4/5	н	Ľ	7-8	Furman
4/7	H A	т W	7-7	N.C. State (11)
4/9 4/10	A	W	15-8 5-3	Presbyterian Erskine
4/10 4/12	Ĥ	L	1-8	South Carolina
4/21	A	L	7-8	Furman
4/24	н	W	3-2	Erskine (12)
4/26	н	w	8-2	Presbyterian
4/27	A	L	4-5	Newberry
5/1 5/2	H A	W L	5-0 4-6	Wofford South Carolina
5/2 5/3	A	W	4-6 9-6	Wofford
0,0		••	00	

5/7 N1 5/8 N1 N1 - Gair	W 5-2 L 3-4 nesville, GA	Georgia Georgia
	1935 (1	6-7-1)
	(State Ch	ampions)
Date St	W-L Score	Opponent
3/25 H 3/30 A	W 5-0 L 1-5	Michigan State N.C. State
4/1 A	L 8-12	Duke
4/1 A	W 3-0	Duke (7)
4/5 H	W 4-0	Georgia Tech
4/9 H 4/12 A	W 10-2	Presbyterian
4/12 A 4/13 A	W 4-3	Georgia Georgia
4/15 A	W 12-3	Wofford
4/16 H	W 5-4	South Carolina
4/19 H	W 7-2	Georgia
4/20 H 4/22 H	W 6-4 L 1-7	Georgia Newberry
4/24 A	T 4-4	Furman (10)
4/25 H	W 5-1	Wofford
4/26 A	W 10-2	Georgia Tech
4/27 A 4/27 A	L 0-6 L 1-2	Georgia Tech Georgia Tech (7)
4/30 H	W 5-0	Erskine
5/1 A	W 6-3	Presbyterian
5/2 A	W 4-2	Erskine
5/7 H 5/7 H	W 3-2 W 1-0	Furman Furman (7)
5/9 A	L 0-2	South Carolina
	1936 (-
Date St 3/30 H	W-L Score L 0-18	Opponent Michigan State
4/3 H	L 0-18	Michigan State Georgia (7)
4/3 H	L 3-8	Georgia
4/11 H	L 3-6	Erskine
4/13 A	L 0-6 L 4-9	Erskine
4/16 H 4/17 H	L 4-9 W 10-8	Cincinnati Presbyterian
4/20 H	W 7-1	The Citadel
4/21 H	W 6-1	The Citadel
4/24 A 4/28 A	W 7-1	^South Carolina
4/28 A 5/1 H	L 2-6 L 5-12	Presbyterian (7) N.C. State
5/5 H	L 5-6	South Carolina
5/8 A	L 2-6	Georgia
5/9 A	W 5-4	Georgia
5/11 H 5/13 A	W 2-0 L 0-3	Newberry Newberry
	on's first nig	
Date St	1937 (W-L Score	-
3/30 H	L 1-8	Opponent Ohio
4/2 H	L 1-13	Georgia
4/3 H	W 3-2	Georgia
4/7 A	L 3-23	Erskine
4/9 A 4/10 A	L 0-5 L 2-3	Newberry Wofford
4/12 A	L 7-10	The Citadel
4/13 A	L 0-3	The Citadel
4/15 A	W 5-4	Presbyterian
4/16 H 4/20 H	L 2-5 W 6-5	Furman Erskine
4/20 H	L 0-1	Newberry
4/24 H	W 9-4	Wofford
4/27 A	L 3-4	South Carolina
5/3 A 5/4 A	W 11-9 W 6-1	Georgia Georgia
5/6 A	L 5-6	Presbyterian
5/8 H	L 4-5	South Carolina
5/10 A	W 14-8	Furman
	1938 (6-12)
Date St	W-L Score	Opponent
3/31 A	W 9-5	Wofford
4/4 A	L 5-9	Newberry
4/6 H	W 7-6	Erskine



4/0	•			Connin
4/8	A N1	L	11-14	Georgia
4/11	H	w	3-4	Erskine
4/13		w	4-2	Presbyterian
4/15	н	L	10-8	Newberry
4/16 4/19	H H	L	5-6 5-7	Davidson (10)
		W		Georgia
4/22	A		15-5	Presbyterian
4/25	н	L	0-3	The Citadel
4/26	Н	L	2-10	The Citadel
4/28	A	L	7-14	Furman
5/2	A	L	2-7	Davidson
5/3	н	L	3-12	South Carolina
5/9	H	w	6-1	Wofford
5/10	A	L	0-3	South Carolina
5/11	н	L	4-6	Furman
N1 - A	Ande	rson	, SC	
			000 (0.7)
	•		939 (1	-
Date	St		Score	Opponent
4/3	A	L	0-6	Georgia
4/4	A	L	4-27	Georgia
4/8	н	W	12-7	Ohio
4/10	н	L	7-11	Georgia
4/14	н	W	4-1	Newberry
4/15	Α	L	0-2	Erskine
4/18	Α	W	2-0	Wofford
4/20	н	w	10-7	Wofford
4/22	н	w	10-7	Presbyterian
4/27	н	w	9-7	South Carolina
4/29	А	L	2-11	Newberry
5/1	А	W	7-5	South Carolina (10)
5/2	А	W	4-0	The Citadel
5/3	А	L	2-7	The Citadel
5/5	н	L	4-6	Erskine
5/12	А	W	9-7	Furman
5/13	н	w	8-4	Furman
		19	940 (12	2-2-2)
Date	St	W-L	Score	Opponent
3/23	н	w	15-2	Davidson
3/25	н	т	3-3	Michigan State (7)
4/1	н	w	13-7	Wofford
4/6	Α	W	6-5	Erskine (10)
4/11	А	W	7-6	South Carolina
4/15	н	w	11-5	Presbyterian
4/18	А	Т	13-13	Furman (9)
4/23	н	L	3-4	Erskine
4/26	н	w	7-1	South Carolina
4/27	Α	W	12-1	Presbyterian
4/29	Α	W	7-2	Wofford
5/1	н	w	16-9	Furman
5/8	N1	W	12-1	The Citadel
5/9	N1	W	18-12	The Citadel
5/11	н	L	4-10	North Carolina
5/15	А	W	8-5	Davidson
N1 - S	Sumt	er, S	С	
		1	941 (1	0-6)
Date	St	W-L	Score	Opponent
3/25	н	L	4-5	Michigan State
4/5	н	L	10-14	Presbyterian
4/8	н	L	7-12	Georgia
4/11	н	w	9-0	Furman
4/12	А	W	3-1	Erskine
4/15	А	L	2-3	Georgia
4/18	А	L	5-7	Furman
4/19	н	w	10-2	Erskine
4/22	н	w	10-1	Wofford
4/25	Н	w	3-1	South Carolina
4/26	A	w	24-8	Wofford
4/28	Ĥ	w	22-0	Presbyterian
5/3	н	w	11-7	Newberry
5/6	N1	w	8-6	Georgia
5/8	A	L	3-5	South Carolina
5/10	A	Ŵ	8-1	Newberry
N1 - E				,
-		,		
			1942 (8-8)
Dete	C 4			Opponent

0/0 111	00	ooorgiu					
5/8 A	L 3-5	South Carolina	1947	' (2 4	1-5 (Overal	l;13-2 SoCo
5/10 A	W 8-1	Newberry		NC	AA S	Southe	rn Champion
N1 - Elber	ton, GA				NC/	A Eas	tern Finals
			Date	St	W-L	Score	Opponent
	1942	(8-8)	3/25	н	w	10-9	* N.C. State
Date St	W-L Score	Opponent	3/28	н	w	10-9	* Duke
3/25 H	L 3-5	Duke	3/29	н	L	11-13	* Duke
			1				

3/26	н	L	3-14	Duke
3/28	н	w	14-3	Newberry
4/1	н	L	5-11	Michigan State
4/3	А	W	8-1	Erskine
4/7	А	L	6-13	Georgia
4/10	н	w	18-9	Erskine
4/14	н	w	9-8	Georgia (12)
4/20	А	L	11-12	Presbyterian (10)
4/22	А	L	3-4	Newberry (10)
4/24	н	w	6-5	South Carolina
4/27	А	L	11-12	Furman (10)
4/30	н	w	10-3	Wofford
5/2	А	W	13-5	Wofford
5/6	н	L	1-7	Furman
5/8	А	W	9-5	South Carolina
			1943 (12-3)
Date	St	W-L	Score	Opponent
3/31	А	W	12-4	Davidson
4/1	Α	W	21-0	Davidson
4/5	н	w	13-12	Newberry
4/8	А	W	21-4	Furman
4/10	А	L	6-8	Newberry
4/14	н	w	19-3	Davidson (7)
4/15	н	w	13-12	Furman
4/17	н	w	13-12	Presbyterian
4/20	А	W	8-1	Georgia
4/24	А	W	5-4	Georgia Tech
4/28	А	L	4-7	Presbyterian
4/29	н	w	8-2	Furman
5/1	н	w	20-8	Georgia
5/7	н	L	6-14	Georgia Tech
5/8	н	w	11-10	Georgia Tech (10)
				- · ·
		19	44 (NC) TEAM)
			1945 ((7-6)
Date	St	W-L	Score	Opponent
3/31	н	w		Wofford
4/4	А	W	15-14	Wofford
4/6	А	w	7-5	Newberry

0/01		•••		Wollora
4/4	А	W	15-14	Wofford
4/6	Α	W	7-5	Newberry
4/7	А	L	0-6	Newberry
4/13	А	L	7-8	Presbyterian
4/20	н	L	2-12	Presbyterian
4/21	н	L	6-12	Presbyterian
4/27	н	w	6-4	South Carolina
4/30	н	w	9-2	Wofford
5/4	А	L	7-11	South Carolina
5/5	А	L	0-4	South Carolina
5/9	А	W	4-2	Wofford
5/11	н	W	3-2	Newberry
		•	946 (12-5)
Date	St		Score	Opponent
3/29	н	w		#Erskine
4/3	A	L	1-2	South Carolina
4/5	н	w		
4/6	н	L	9-16	•
4/9	н	w	5-4	•
4/12	N1	L	8-9	Georgia (11)
4/13	А	W	10-6	Georgia
4/19	н	w	8-5	Presbyterian
4/20	А	L	5-7	Newberry
4/23	А	W	4-2	Furman
4/26	А	W	5-1	Erskine
4/30	А	W	9-2	Wofford
5/6	н	L	1-6	Newberry
5/7	н	w	8-0	Wofford
5/11	А	W	8-3	Davidson
5/13	н	w	2-1	Furman
5/18	н	w	12-2	South Carolina
N1 - 1	Thor	nson	, GA; # ·	- no-hit, no-run game
1947	(24	1-5 C)verall	;13–2 SoCon, 1st)
				n Champions
				ern Finals
Date	St	W-L	Score	Opponent

4/3	А	w	8-2	Presbyterian
4/7	Ĥ	w	4-3	Wofford
4/8	н	w	2-1	*Davidson
4/11	A	W	4-1	
4/12	A	W	17-8	
4/17	Н	w	7-2	Georgia
4/18	A	W	14-4	-
4/21	А	L	7-8	Georgia
4/24	н	w	9-4	
4/26	А	W	10-5	Newberry
4/30	н	w	8-5	* The Citadel (7)
5/2	А	W	5-4	Erskine
5/3	А	W	11-5	Wofford
5/5	н	w	19-7	* Furman
5/6	Α	L	4-7	* Furman
5/9	н	w	3-2	Erskine
5/10	Α	W	15-1	* Davidson
5/13	н	w	9-6	* Furman
5/14	Α	W	13-3	* Furman
5/23	н	w	17-3	* South Carolina
5/24	н	w	10-8	* South Carolina
6/12	N1	W	8-3	#Auburn
6/13	N1	W	1-0	#Alabama
6/14	N1	L	2-8	#Alabama
6/14	N1	W	4-1	#Alabama
6/20	N2	L		\$Yale
				nce game; N1 - Char-
				Haven, CT; # - NCAA NCAA Eastern Finals
1948	(14	-12-	-1 0ve	erall; 8–8–1 SoCon)
1 948 Date	(14 St		-1 Ove Score	erall; 8–8–1 SoCon) Opponent
Date	St	W-L	Score	Opponent * Virginia Tech (10) * Duke
Date 3/22	St H	W-L T	Score 8-8	Opponent * Virginia Tech (10) * Duke
Date 3/22 3/24	St H H	W-L T L	Score 8-8 3-5	Opponent * Virginia Tech (10) * Duke
Date 3/22 3/24 3/25	St H H H	W-L T L L	Score 8-8 3-5 2-3	Opponent * Virginia Tech (10) * Duke * Duke Ohio
Date 3/22 3/24 3/25 3/30	St H H H	W-L T L L L W	Score 8-8 3-5 2-3 4-5	Opponent * Virginia Tech (10) * Duke * Duke Ohio * Washington & Lee * Davidson
Date 3/22 3/24 3/25 3/30 4/1	St H H H H H H H H	W-L T L L L W L	Score 8-8 3-5 2-3 4-5 1-4	Opponent * Virginia Tech (10) * Duke * Duke Ohio * Washington & Lee * Davidson
Date 3/22 3/24 3/25 3/30 4/1 4/5 4/9 4/10	St H H H H H H A	W-L T L L L W L L	Score 8-8 3-5 2-3 4-5 1-4 5-0 1-13 6-7	Opponent * Virginia Tech (10) * Duke * Duke Ohio * Washington & Lee * Davidson * North Carolina * Davidson (10)
Date 3/22 3/24 3/25 3/30 4/1 4/5 4/9 4/10 4/12	St H H H H H H A A	W-L T L L L W L L	Score 8-8 3-5 2-3 4-5 1-4 5-0 1-13 6-7 2-5	Opponent * Virginia Tech (10) * Duke * Duke Ohio * Washington & Lee * Davidson * North Carolina * Davidson (10) Georgia
Date 3/22 3/24 3/25 3/30 4/1 4/5 4/9 4/10 4/12 4/16	St H H H H H H A A H	W-L T L L L W L L L	Score 8-8 3-5 2-3 4-5 1-4 5-0 1-13 6-7 2-5 4-7	Opponent * Virginia Tech (10) * Duke * Duke Ohio * Washington & Lee * Davidson * North Carolina * Davidson (10) Georgia * South Carolina
Date 3/22 3/24 3/25 3/30 4/1 4/5 4/9 4/10 4/12 4/16 4/17	STHHHHHAAHH	W-L L L L W L L L W	Score 8-8 3-5 2-3 4-5 1-4 5-0 1-13 6-7 2-5 4-7 11-2	Opponent * Virginia Tech (10) * Duke * Duke Ohio * Washington & Lee * Davidson * North Carolina * Davidson (10) Georgia * South Carolina * South Carolina
Date 3/22 3/24 3/25 3/30 4/1 4/5 4/10 4/12 4/16 4/17 4/19	STHHHHHHAAHHH	W-T L L L W L L L W W	Score 8-8 3-5 2-3 4-5 1-4 5-0 1-13 6-7 2-5 4-7 11-2 7-6	Opponent * Virginia Tech (10) * Duke * Duke Ohio * Washington & Lee * Davidson * North Carolina * Davidson (10) Georgia * South Carolina * South Carolina * South Carolina
Date 3/22 3/24 3/25 3/30 4/1 4/5 4/10 4/12 4/16 4/17 4/19 4/23	St H H H H H H A A H H H H	W-T L L L W L L L W W W	Score 8-8 3-5 2-3 4-5 1-4 5-0 1-13 6-7 2-5 4-7 11-2 7-6 9-2	Opponent * Virginia Tech (10) * Duke * Duke Ohio * Washington & Lee * Davidson * North Carolina * Davidson (10) Georgia * South Carolina * South Carolina * South Carolina * Furman Presbyterian
Date 3/22 3/24 3/25 3/30 4/1 4/5 4/9 4/10 4/12 4/16 4/17 4/19 4/23 4/24	St H H H H H H A A H H H H A	W-L T L L L W L L L W W L	Score 8-8 3-5 2-3 4-5 1-4 5-0 1-13 6-7 2-5 4-7 11-2 7-6 9-2 4-5	Opponent * Virginia Tech (10) * Duke * Duke Ohio * Washington & Lee * Davidson * North Carolina * Davidson (10) Georgia * South Carolina * South Carolina * South Carolina * South Carolina * Suth Carolina Newberry
Date 3/22 3/24 3/25 3/30 4/1 4/5 4/9 4/10 4/12 4/16 4/17 4/19 4/23 4/24 4/28	St H H H H H H H H H H H H A A H H H H H A A	W- T L L L W L L L W W W L L	Score 8-8 3-5 2-3 4-5 1-4 5-0 1-13 6-7 2-5 4-7 11-2 7-6 9-2 4-5 8-11	Opponent * Virginia Tech (10) * Duke * Duke Ohio * Washington & Lee * Davidson * North Carolina * Davidson (10) Georgia * South Carolina * South Carolina * South Carolina * Furman Presbyterian Newberry * Furman
Date 3/22 3/24 3/25 3/30 4/1 4/5 4/9 4/10 4/12 4/16 4/17 4/19 4/23 4/24 4/28 4/30	St H H H H H H H H H H H H A A H H H H H A A A	W-T L L L W L L L L W W V L L W	Score 8-8 3-5 2-3 4-5 1-4 5-0 1-13 6-7 2-5 4-7 11-2 7-6 9-2 4-5 8-11 8-1	Opponent * Virginia Tech (10) * Duke * Duke Duke Ohio * Washington & Lee * Davidson * North Carolina * Davidson (10) Georgia * South Carolina * South Carolina * Furman Presbyterian Newberry * Furman Wofford
Date 3/22 3/24 3/25 3/30 4/1 4/5 4/9 4/10 4/12 4/16 4/17 4/19 4/23 4/24 4/28 4/30 5/1	St H H H H H H H H A A H H H H A A A A	W-T L L L W L L L L W W L L W W	Score 8-8 3-5 2-3 4-5 1-4 5-0 1-13 6-7 2-5 4-7 11-2 7-6 9-2 4-5 8-11 8-1 3-1	Opponent * Virginia Tech (10) * Duke * Duke Ohio * Washington & Lee * Davidson * North Carolina * Davidson (10) Georgia * South Carolina * South Carolina
Date 3/22 3/24 3/25 3/30 4/1 4/5 4/9 4/10 4/12 4/16 4/17 4/19 4/23 4/24 4/28 4/24 4/28 5/1 5/3	S H H H H H H H H A A H H H H A A A H	W-L L L L W W L L W W L L W W L	Score 8-8 3-5 2-3 4-5 1-4 5-0 1-13 6-7 2-5 4-7 7-6 9-2 4-5 8-11 8-1 3-1 1-3	Opponent * Virginia Tech (10) * Duke Duke Ohio * Washington & Lee * Davidson * North Carolina * Davidson (10) Georgia * South Carolina * South Carolina * South Carolina * Furman Presbyterian Newberry * Furman Wofford Erskine * Furman
Date 3/22 3/24 3/25 3/30 4/1 4/5 4/10 4/12 4/10 4/12 4/14 4/19 4/23 4/24 4/28 4/30 5/1 5/3 5/5	S H H H H H H H H A A H H H H A A A H A	W-L L L L W W L L W W L L W W L W	Score 8-8 8-8 3-5 2-3 3-5 2-3 4-5 1-4 5-0 1-13 6-7 2-5 7-6 9-2 4-5 8-11 8-11 3-1 1-3 2-1	Opponent * Virginia Tech (10) * Duke Duke Ohio * Washington & Lee Davidson * North Carolina * Davidson (10) Georgia * South Carolina * South Carolina * South Carolina * Furman Presbyterian Newberry * Furman Wofford Erskine * Furman Presbyterian
Date 3/22 3/24 3/25 3/30 4/1 4/5 4/10 4/12 4/10 4/12 4/12 4/12 4/12 4/12 4/23 4/24 4/23 5/1 5/3 5/5 5/7	S H H H H H H H A A H H H H A A A H A H H H H A A H H H H A A A H	W^{-L} I L L W L L L L W W V L L W W L W W	Score 8-8 8-8 3-5 2-3 3-5 2-3 4-5 1-4 5-0 1-13 6-7 11-2 2-5 4-7 11-2 7-6 9-2 4-5 8-11 8-11 3-11 3-11 3-11 3-11 3-11 3-11	Opponent * Virginia Tech (10) * Duke Duke Ohio * Washington & Lee Davidson * North Carolina * Davidson (10) Georgia * South Carolina * South Carolina * South Carolina * South Carolina * Furman Presbyterian Newberry * Furman Wofford Erskine * Furman Presbyterian Mother and
Date 3/22 3/24 3/25 3/30 4/1 4/5 4/10 4/12 4/16 4/17 4/19 4/23 4/24 4/23 4/24 4/23 5/1 5/5 5/7 5/7 5/7	S H H H H H H H A A H H H H A A A H A H A	HLLLLLLLLZZLLZZZZZZZZZZZZZ	Score 8-8 8-8 3-5 2-3 4-5 5-0 1-13 6-7 7-6 6-7 7-6 8-17 8-11 3-1 1-2 3-1 1-3 1-3 1-3 1-3 1-3 1-3 1-3 1-3 1-3	Opponent * Virginia Tech (10) * Duke Duke Ohio * Washington & Lee * Davidson * North Carolina * Davidson (10) Georgia * South Carolina * South Carolina * South Carolina * South Carolina * Furman Presbyterian Newberry * Furman Wofford Erskine * Furman Presbyterian Wofford * Furman Presbyterian Wofford * Furman Presbyterian
Date 3/22 3/24 3/25 3/30 4/1 4/5 4/10 4/12 4/12 4/12 4/12 4/12 4/12 4/12 4/23 4/24 4/23 5/1 5/3 5/5 5/7	S H H H H H H H A A H H H H A A A H A H H H H A A H H H H A A A H	W^{-L} I L L W L L L L W W V L L W W L W W	Score 8-8 8-8 3-5 2-3 3-5 2-3 4-5 1-4 5-0 1-13 6-7 11-2 2-5 4-7 11-2 7-6 9-2 4-5 8-11 8-11 3-11 3-11 3-11 3-11 3-11 3-11	Opponent * Virginia Tech (10) * Duke Duke Ohio * Washington & Lee Davidson * North Carolina * Davidson (10) Georgia * South Carolina * South Carolina * South Carolina * South Carolina * Furman Presbyterian Newberry * Furman Wofford Erskine * Furman Presbyterian Methyle Systemian Methyle Systemian Presbyterian Vofford Erskine * Furman Presbyterian Wofford Wofford
Date 3/22 3/24 3/25 3/30 4/1 4/5 4/10 4/12 4/16 4/17 4/19 4/23 4/24 4/23 4/24 4/23 5/1 5/5 5/7 5/7 5/7	S H H H H H H H A A H H H H A A A H A H A	HLLLLLLLLZZLLZZZZZZZZZZZZZ	Score 8-8 8-8 3-5 2-3 4-5 5-0 1-13 6-7 7-6 6-7 7-6 8-17 8-11 8-1 3-1 1-2- 3-1 1-2 3-1 1-2 3-1 1-2 3-1 1-2 3-1 1-2 3-2 5-3 1-4 5-0 1-13 6-7 7-6 5-0 1-13 6-7 7-1 2-5 5-0 1-13 6-7 7-1 2-5 5-0 1-13 6-7 7-1 2-5 5-0 1-13 6-7 7-1 2-5 5-0 1-13 6-7 7-1 2-5 5-0 1-13 6-7 7-1 2-5 5-0 1-13 6-7 7-1 2-5 5-0 1-13 6-7 7-1 2-5 5-0 1-13 8-7 7-1 1-12 8-7 7-1 1-12 8-7 7-1 1-12 8-7 7-16 7-10 7-16 7-10 7-10 7-10 7-10 7-10 7-10 7-10 7-10	Opponent * Virginia Tech (10) * Duke Duke Ohio * Washington & Lee * Davidson * North Carolina * Davidson (10) Georgia * South Carolina * South Carolina * South Carolina * South Carolina * Furman Presbyterian Newberry * Furman Wofford Erskine * Furman Presbyterian Wofford * Furman Presbyterian Wofford * Furman Presbyterian
Date 3/22 3/24 3/25 3/30 4/1 4/5 4/10 4/12 4/16 4/17 4/19 4/23 4/24 4/23 4/24 4/23 5/1 5/5 5/7 5/7 5/7	S H H H H H H H A A H H H H A A A H A H A	HLLLLLLLLZZLLZZZZZZZZZZZZZ	Score 8-8 8-8 3-5 2-3 4-5 5-0 1-13 6-7 7-6 6-7 7-6 8-17 8-11 8-1 3-1 1-2- 3-1 1-2 3-1 1-2 3-1 1-2 3-1 1-2 3-1 1-2 3-2 5-3 1-4 5-0 1-13 6-7 7-6 5-0 1-13 6-7 7-1 2-5 5-0 1-13 6-7 7-1 2-5 5-0 1-13 6-7 7-1 2-5 5-0 1-13 6-7 7-1 2-5 5-0 1-13 6-7 7-1 2-5 5-0 1-13 6-7 7-1 2-5 5-0 1-13 6-7 7-1 2-5 5-0 1-13 6-7 7-1 2-5 5-0 1-13 8-7 7-1 1-12 8-7 7-1 1-12 8-7 7-1 1-12 8-7 7-16 7-10 7-16 7-10 7-10 7-10 7-10 7-10 7-10 7-10 7-10	Opponent * Virginia Tech (10) * Duke Duke Ohio * Washington & Lee * Davidson * North Carolina * Davidson (10) Georgia * South Carolina * South Carolina * South Carolina * South Carolina * Furman Presbyterian Newberry * Furman Wofford Erskine * Furman Presbyterian Wofford * Furman Presbyterian Wofford * Furman Presbyterian
Date 3/22 3/24 3/25 3/30 4/1 4/5 4/10 4/12 4/16 4/17 4/19 4/23 4/24 4/23 4/24 4/23 5/1 5/5 5/7 5/7 5/7	S H H H H H H H A A H H H H A A A H A H A	HLLLLLLLLZZLLZZZZZZZZZZZZZ	Score 8-8 8-8 3-5 2-3 4-5 5-0 1-13 6-7 7-6 6-7 7-6 8-17 8-11 8-1 3-1 1-2- 3-1 1-2 3-1 1-2 3-1 1-2 3-1 1-2 3-1 1-2 3-2 5-3 1-4 5-0 1-13 6-7 7-6 5-0 1-13 6-7 7-1 2-5 5-0 1-13 6-7 7-1 2-5 5-0 1-13 6-7 7-1 2-5 5-0 1-13 6-7 7-1 2-5 5-0 1-13 6-7 7-1 2-5 5-0 1-13 6-7 7-1 2-5 5-0 1-13 6-7 7-1 2-5 5-0 1-13 6-7 7-1 2-5 5-0 1-13 8-7 7-1 1-12 8-7 7-1 1-12 8-7 7-1 1-12 8-7 7-16 7-10 7-16 7-10 7-10 7-10 7-10 7-10 7-10 7-10 7-10	Opponent * Virginia Tech (10) * Duke Duke Ohio * Washington & Lee * Davidson * North Carolina * Davidson (10) Georgia * South Carolina * South Carolina * South Carolina * South Carolina * Furman Presbyterian Newberry * Furman Wofford Erskine * Furman Presbyterian Wofford * Furman Presbyterian Wofford * Furman Presbyterian



Dewey Quinn, a three-sport star at Clemson, led the team in hits in 1947. That team captured the Southern Conference title.

5/15	N1	L	2-8	Erskine
5/18	н	w		* The Citadel
5/21	А	W	7-2	* South Carolina
5/22	Α	W	6-5	* South Carolina
5/25	А	W	6-4	
		ern Co	onferen	ice game; N1 - Ander-
son, s	SC			
1040	n /1	1_1		rall; 10–5 SoCon)
Date				Opponent
3/26	н	w	8-1	*Davidson
3/30	н	w	13-3	*Duke
3/31	н	L		*Duke
4/1	А	W	4-3	Presbyterian
4/4	н	L	6-12	Georgia
4/9	н	L	5-19	Presbyterian
4/15	А	L	7-9	
4/16	A	L	13-14	()
4/18	н	L	18-20	
4/19	H A	w		* Furman
4/23 4/23		L W	0-2 5-0	()
4/23	A	L	9-10	()
4/27	A	Ŵ		*Furman
5/2	н	w	6-5	
5/4	А	L	1-3	
5/6	н	w	6-5	* South Carolina (11)
5/10	А	W	4-3	* Furman (12)
5/13	н	w		* The Citadel
5/14		w	16-4	
5/16		L		*N.C. State
5/20	A	L		* South Carolina
5/21	A	L		*South Carolina
				erence game; N1 -
louri	nhur	a N(
Lauri	nbur	g, N0	2	
				rall; 13–3 SoCon)
) (2	0-11 CAA	Distric	t III Playoffs
1 95 0 Date) (2 N St	0-11 CAA W-L	Distric Score	ct III Playoffs Opponent
1 95 0 Date 3/24	0 (2 N St H	0–11 CAA W-L W	Distric Score 14-12	ct III Playoffs Opponent Michigan State
1 95 0 Date 3/24 3/25) (2 N St H H	0–11 CAA W-L W L	Distric Score 14-12 5-18	ct III Playoffs Opponent Michigan State Michigan State
1 950 Date 3/24 3/25 3/29	D (2 N St H H	0–11 CAA W-L W L L	Distric Score 14-12 5-18 8-9	ct III Playoffs Opponent Michigan State Michigan State *Duke
1 950 Date 3/24 3/25 3/29 3/30) (2 N St H H H	0-11 CAA W-L W L L W	Distric Score 14-12 5-18 8-9 17-6	ct III Playoffs Opponent Michigan State Michigan State * Duke * Duke
1950 Date 3/24 3/25 3/29 3/30 4/1	D (2 N St H H H A	0-11 CAA W-L W L L W W	Distric Score 14-12 5-18 8-9 17-6 15-2	t III Playoffs Opponent Michigan State Michigan State * Duke Presbyterian
1 950 Date 3/24 3/25 3/29 3/30) (2 N St H H H	0-11 CAA W-L W L L W	l Over Distric Score 14-12 5-18 8-9 17-6 15-2 1-2	t III Playoffs Opponent Michigan State Michigan State * Duke * Duke Presbyterian # Bradley
1950 Date 3/24 3/25 3/29 3/30 4/1 4/6	D (2 N St H H H A N1	0-11 CAA W-L W L L W U	l Over Distric Score 14-12 5-18 8-9 17-6 15-2 1-2 0-6	t III Playoffs Opponent Michigan State Michigan State * Duke Presbyterian
1950 Date 3/24 3/25 3/29 3/30 4/1 4/6 4/6	D (2 N St H H H A N1 A1	0-11 CAA W-L W L L W L	l Over Distric Score 14-12 5-18 8-9 17-6 15-2 1-2 0-6 9-1	t III Playoffs Opponent Michigan State Michigan State * Duke * Duke Presbyterian # Bradley # Rollins
1950 Date 3/24 3/25 3/29 3/30 4/1 4/6 4/6 4/7	D (2) N St H H H A N1 A1 N1	0-11 CAA W-L W L W U L W W	l Over Distric Score 14-12 5-18 8-9 17-6 15-2 1-2 0-6 9-1	t III Playoffs Opponent Michigan State Michigan State * Duke * Duke Presbyterian # Bradley # Rollins # Bradley # Rollins
1950 Date 3/24 3/25 3/29 3/30 4/1 4/6 4/7 4/8 4/11 4/12) (2 N H H H H H H H H	0-11 CAA W-L W L L W W L L W W U L	l Ovel Distric Score 14-12 5-18 8-9 17-6 15-2 1-2 0-6 9-1 13-9 11-10 5-8	t III Playoffs Opponent Michigan State Michigan State * Duke * Duke Presbyterian # Bradley # Bradley # Rollins Presbyterian (10) Georgia
1950 Date 3/24 3/25 3/29 3/30 4/1 4/6 4/6 4/7 4/8 4/11 4/12 4/15) (2 N St H H H H H H H H	0-11 CAA W-L W L L W W L L W W U L W W	l Over District Score 14-12 5-18 8-9 17-6 15-2 1-2 0-6 9-1 13-9 11-10 5-8 13-11	t III Playoffs Opponent Michigan State Michigan State * Duke * Duke Presbyterian # Bradley # Rollins # Bradley # Rollins Presbyterian (10) Georgia * Davidson
1950 Date 3/24 3/25 3/29 3/30 4/1 4/6 4/6 4/7 4/8 4/11 4/12 4/15 4/17	O (2 N S H H H H A N1 A1 A1 H H H H H H H H H H	0-11 CAAA W-L W L L W W U L W W W W W W W W W W	l Over District Score 14-12 5-18 8-9 17-6 15-2 1-2 0-6 9-1 13-9 11-10 5-8 13-11 7-3	t III Playoffs Opponent Michigan State Michigan State * Duke * Duke Presbyterian # Bradley # Rollins # Bradley # Rollins Presbyterian (10) Georgia * Davidson Georgia
1950 Date 3/24 3/25 3/29 3/30 4/1 4/6 4/7 4/8 4/71 4/12 4/15 4/17 4/18	O (2 N S H H H H A N1 N1 A1 H H H H H H H H H H H H H H H	0-11 CAAA W-L W L L W W U L W W W U W W W W W W W W	l Over District Score 14-12 5-18 8-9 17-6 15-2 1-2 0-6 9-1 13-9 11-10 5-8 13-11 7-3 12-0	t III Playoffs Opponent Michigan State Michigan State * Duke * Duke Presbyterian # Bradley # Rollins # Bradley # Rollins Presbyterian (10) Georgia * Davidson Georgia * Furman
1950 Date 3/24 3/25 3/29 3/30 4/1 4/6 4/7 4/8 4/7 4/8 4/11 4/12 4/15 4/17 4/18 4/21	O (2 N St H H H H A N1 A1 H A H H H A	0-11 CAA W-L W L L W W U L W W W U U W W W W W W W	l Over District Score 14-12 5-18 8-9 17-6 15-2 1-2 0-6 9-1 13-9 11-10 5-8 13-11 7-3 12-0 16-4	t III Playoffs Opponent Michigan State Michigan State * Duke * Duke Presbyterian # Bradley # Rollins # Bradley # Rollins Presbyterian (10) Georgia * Davidson Georgia * Furman * The Citadel
1950 Date 3/24 3/25 3/29 3/30 4 /1 4/6 4/6 4/7 4/8 4/11 4/12 4/12 4/15 4/17 4/18 4/21 4/22	O (2' N St H H H H A N1 A 1 H A H H H A A	0-11 CAA W-L W L L W W U L W W W U U W W W W W W W	Over Distric Score 14-12 5-18 8-9 17-6 15-2 1-2 0-6 9-1 13-9 11-10 5-8 13-11 7-3 12-0 16-4 7-5	t III Playoffs Opponent Michigan State Michigan State * Duke * Duke Presbyterian # Bradley # Rollins Presbyterian (10) Georgia * Davidson Georgia * Furman * The Citadel * The Citadel (10)
1950 Jate 3/24 3/25 3/30 4/1 4/6 4/7 4/8 4/11 4/12 4/12 4/15 4/17 4/18 4/12 4/12 4/12 4/12 4/12	0 (2 N St H H H H A N1 A 1 H A H H H A A A	0-11 CAA W-L W L L W W L L W W U L W W W W W W W W	I Over District Score 14-12 5-18 8-9 17-6 15-2 1-2 0-6 9-1 13-9 11-10 5-8 13-11 5-8 13-11 7-3 7-3 7-3 12-0 16-4 7-5 10-3	t III Playoffs Opponent Michigan State Michigan State * Duke * Duke Presbyterian # Bradley # Rollins # Bradley # Rollins Presbyterian (10) Georgia * Davidson Georgia * Thurman * The Citadel * The Citadel (10) * Furman
1950 Date 3/24 3/25 3/29 3/30 4 /1 4/6 4/6 4/7 4/8 4/11 4/12 4/12 4/15 4/17 4/18 4/21 4/22	O (2' N St H H H H A N1 A 1 H A H H H A A	0-11 CAA W-L W L L W W U L W W W U U W W W W W W W	Over Distric Score 14-12 5-18 8-9 17-6 15-2 1-2 0-6 9-1 13-9 11-10 5-8 13-11 7-3 12-0 16-4 7-5	t III Playoffs Opponent Michigan State Michigan State * Duke * Duke Presbyterian # Bradley # Rollins Presbyterian (10) Georgia * Davidson Georgia * Furman * The Citadel * The Citadel (10)
1950 Date 3/24 3/25 3/29 3/30 4/1 4/6 4/7 4/12 4/12 4/14 4/12 4/15 4/17 4/14 4/21 4/21 4/22 4/26 4/29	С ² ⁸ 5 Н Н Н Н А N1 A1 Н А Н Н Н А А А А	0-11 CAA W-L W L L W W L L W W U L W W W U L W W W U L W W U L U W U L	l Over District Score 14-12 5-18 8-9 17-6 15-2 1-2 0-6 9-1 13-9 13-9 13-9 13-9 13-11 7-3 12-0 16-4 7-5 10-3 4-6	t III Playoffs Opponent Michigan State Michigan State * Duke * Duke Presbyterian # Bradley # Rollins # Bradley # Rollins Presbyterian (10) Georgia * Davidson Georgia * The Citadel * The Citadel (10) * Furman * Davidson
1950 Date 3/24 3/25 3/30 4/1 4/6 4/7 4/12 4/11 4/12 4/12 4/12 4/12 4/12 4/12 4/12 4/21 4/20 5/1	2 N S H H H H H H H H H H	0-11 CAA W-L W W L L W W U L W W W L U W W U U W W U U W W U L W W U L W W U L W W U L W W L U W U L W W L U W U L W U L W U U U U	l Ove Distrie Score 14-12 5-18 8-9 17-6 15-2 1-2 0-6 9-1 13-9 11-10 5-8 13-11 7-3 12-0 16-4 7-5 10-3 4-6 21-6 21-6 14-5 2-10	t III Playoffs Opponent Michigan State Michigan State * Duke * Duke Presbyterian # Bradley # Rollins # Bradley # Rollins Presbyterian (10) Georgia * Davidson Georgia * The Citadel * The Citadel (10) * Furman * Davidson * Furman * Davidson * Furman
1950 Date 3/24 3/25 3/29 3/30 4/1 4/6 4/7 4/8 4/11 4/12 4/15 4/17 4/15 4/17 4/12 4/20 4/21 4/22 4/26 5/5 5/5 5/6 5/9	2 N S H H H H H H H H H H	0-11 CAA W-L W W L L W W L U W W U U W W U U W W U U W W U U W U U W U U W U U W U U W U	l Over District Score 14-12 5-18 8-9 17-6 15-2 1-2 0-6 9-1 13-9 11-10 5-8 13-11 7-3 16-4 7-5 10-3 4-6 21-6 21-6 21-6 21-6 14-5 2-10 11-7	t III Playoffs Opponent Michigan State Michigan State * Duke * Duke Presbyterian # Bradley # Rollins # Bradley # Rollins Presbyterian (10) Georgia * Davidson Georgia * The Citadel * The Citadel * The Citadel (10) * Furman * Davidson * Furman * South Carolina * South Carolina * South Carolina * Furman
1950 Date 3/24 3/25 3/29 3/30 4/1 4/6 4/7 4/11 4/12 4/17 4/14 4/15 4/17 4/15 4/17 4/15 5/12 5/9 5/12	2 N S H H H H H A N A N A H H H H A A A H H A A A A H A A A A H A A A A H A A A A H A A A A H A A A A H A A A A A A A A A A	0-11 CAA W-L W W L W W L W W U L W W U L W W U L W W U L W W W L W W W L W W W L W W W L W W W L W W W L W W W L W	l Over District Score 14-12 5-18 8-9 17-6 15-2 1-2 0-6 9-1 13-9 11-10 5-8 13-11 7-3 12-0 16-4 7-5 10-3 4-6 14-5 2-10 214-5 2-10 11-7 19-10	t III Playoffs Opponent Michigan State Michigan State * Duke * Duke Presbyterian # Bradley # Rollins # Bradley # Rollins Presbyterian (10) Georgia * Davidson Georgia * The Citadel * The Citadel (10) * Furman * Davidson * Furman * South Carolina * South Carolina * South Carolina * South Carolina * South Carolina
1950 Date 3/24 3/25 3/29 3/30 4/1 4/6 4/7 4/15 4/17 4/14 4/12 4/24 4/24 4/24 4/29 5/1 5/5 5/6 5/9 5/12 5/13	2 8 8 8 8 8 8 8 8 8 8	0-11 CCAA W-L W W L W W L W W U L W W U L W W W U L W W W U L W W U L W W W U L W W W W	l Over District Score 14-12 5-18 8-9 17-6 15-2 1-2 0-6 9-1 13-9 13-9 13-9 13-9 13-9 13-9 10-3 4-6 21-6 14-5 2-10-3 11-7 19-10 12-11	t III Playoffs Opponent Michigan State Michigan State * Duke * Duke Presbyterian # Bradley # Rollins # Bradley # Rollins Presbyterian (10) Georgia * Davidson Georgia * The Citadel * The Citadel * South Carolina * South Carolina * South Carolina * South Carolina * Furman * South Carolina * South Carolina * South Carolina * South Carolina * South Carolina * South Carolina
1950 Date 3/24 3/25 3/29 3/30 4/1 4/6 4/7 4/8 4/17 4/18 4/17 4/18 4/21 4/22 4/26 5/1 5/5 5/6 5/9 5/12 5/13	2 S H H H H H H H H H H	0-11 CCAA W-L W W L L W W L W W U L W W W U L W W U L W W U L W W U L W W U L W W U L W W U L W W U L W W U L W W U U W U U W U U W U U W U U W U U W U U W U U W U U W U U W U U W U U W U U W U U U W U U U W U	l Ove Distrie Score 14-12 5-18 8-9 17-6 15-2 1-2 0-6 9-1 13-9 11-10 5-8 13-11 7-3 12-0 16-4 7-5 10-3 14-5 2-10 11-7 19-10 11-7 19-10 18-11 18-7 19-10 18-11 18-7 19-11 18-7 19-11 18-12 19-12 11 19-12 11 19-12 19	t III Playoffs Opponent Michigan State * Duke * Duke Presbyterian # Bradley # Rollins # Bradley # Rollins Presbyterian (10) Georgia * Davidson Georgia * Davidson * Furman * The Citadel * The Citadel (10) * Furman * South Carolina * South Carolina * South Carolina * Furman * The Citadel * The Citadel * The Citadel * The Citadel * The Citadel
1950 Date 3/24 3/25 3/29 3/30 4/1 4/6 4/7 4/18 4/11 4/12 4/14 4/12 4/14 4/12 4/14 4/22 5/1 5/5 5/6 5/9 5/15 5/15	2 S H H H H H H H H H H	0-11 CCAA WLLWWWLWWWL WWULWWWLWWW WWWWWWWWW WWWWWWWW	l Ove Distrie Score 14-12 5-18 8-9 17-6 15-2 0-6 15-2 0-6 9-1 13-9 11-10 5-8 13-11 7-3 12-0 16-4 7-5 10-3 4-6 14-5 2-10 11-7 19-10 12-11 8-7 7-8-9 19-10 12-11 12-11 12-11 12-12 11-7 12-12 12-1	t III Playoffs Opponent Michigan State * Duke * Duke Presbyterian # Bradley # Rollins # Bradley # Rollins Presbyterian (10) Georgia * Davidson Georgia * Davidson Georgia * The Citadel * The Citadel (10) * Furman * South Carolina * South Carolina * The Citadel * South Carolina (11) * South Carolina (11)
1950 Date 3/24 3/25 3/29 3/30 4/1 4/6 4/7 4/8 4/11 4/12 4/15 4/17 4/15 4/17 4/15 5/5 5/5 5/5 5/5 5/12 5/12 5/16 5/16 5/16	2 ² ³ ³ ¹ ¹ ¹	0-11 CCAA W-L W W L L W W U L W W U L W W U L W W U L W W W L W W U L W W W L W W U L W W U L W W U L W W U L W W U L W W U L W W U L W W U L W W U L U W U L U W U L U W U L U W U L U W U L U V U U U U U U U U U U U U U U U U	l Ove Distri Score 14-12 5-18 8-9 17-6 15-2 0-6 9-1 13-9 11-10 5-8 13-11 7-3 4-6 21-6 2-10 16-4 7-5 2-10 14-5 2-10 11-7 19-10 12-11 8-7 18-9 2-14	t III Playoffs Opponent Michigan State * Duke * Duke Presbyterian # Bradley # Rollins Presbyterian (10) Georgia * Davidson Georgia * Davidson Georgia * The Citadel * The Citadel (10) * Furman * Davidson * Furman * South Carolina * South Carolina * Furman * The Citadel * South Carolina (11) * South Carolina + Wake Forest
1950 Date 3/24 3/25 3/29 3/30 4/1 4/6 4/7 4/8 4/11 4/12 4/15 4/17 4/14 4/12 4/22 4/26 4/29 5/1 5/5 5/5 5/5 5/16 5/26 5/26	2 ² ³ ³ ¹ ¹ ¹	0-11 CCAA WLLWWWLWWWL WWULWWWLWWW WWWWWWWWW WWWWWWWW	l Ovee Distrie Score 14-12 5-18 8-9 17-6 15-2 1-2 0-6 9-1 13-9 11-10 5-8 13-11 7-3 4-6 21-0 16-4 7-5 2-10 11-7 19-10 12-11 8-7 7 19-10 12-11 8-7 14-5 2-10 11-7 2-14 1-2 12-2 11-2 5-8 13-9 11-10 5-8 13-9 11-0 5-8 13-9 11-0 5-8 13-9 11-0 5-8 13-9 11-0 5-8 13-9 11-0 5-8 13-9 11-0 5-8 13-9 11-0 5-8 13-9 11-0 5-8 13-9 11-0 5-8 13-9 11-0 5-8 13-9 11-0 5-8 13-9 11-0 5-8 13-9 11-0 5-8 13-9 11-0 10-5 18 1-2 2-10 10-5 18 1-2 12-2 1-2 12-2 1-2 12-2 10-5 18 1-2 12-2 1-2 12-2 10-5 18 1-2 12-2 1-2 12-2 10-5 18 1-10 10-5 18 1-2 12-2 10-5 10-5 18 1-10 10-5 18 1-2 10-5 18 1-2 11-0 10-5 18 1-2 12-0 10-3 14-2 10-5 11-0 11-0 11-0 11-7 11-0 11-7 11-0 11-0	t III Playoffs Opponent Michigan State Michigan State * Duke * Duke Presbyterian # Bradley # Rollins # Bradley # Rollins Presbyterian (10) Georgia * Davidson Georgia * The Citadel * The Citadel * The Citadel (10) * Furman * Davidson * Furman * South Carolina * South Carolina * South Carolina * The Citadel * The Citadel * The Citadel * South Carolina * South Carolina
1950 Date 3/24 3/25 3/29 3/30 4/1 4/6 4/7 4/8 4/11 4/12 4/15 4/17 4/15 4/17 4/15 5/5 5/5 5/5 5/5 5/12 5/12 5/16 5/16 5/16	2 ² ³ ³ ¹ ¹ ¹	0-1744-10 W L L W V L L V V V L W V V V V V V V V	l Over District Score 14-12 5-18 8-9 17-6 15-2 1-2 0-6 9-1 1-3-9 11-10 5-8 13-11 7-3 12-0 16-4 7-5 10-3 4-6 21-6 14-5 2-10 11-7 19-10 12-11 8-7 9 2-14 1-0 2-3	t III Playoffs Opponent Michigan State * Duke * Duke Presbyterian # Bradley # Rollins Presbyterian (10) Georgia * Davidson Georgia * Davidson Georgia * The Citadel * The Citadel (10) * Furman * The Citadel (10) * Furman * South Carolina * South Carolina * South Carolina * The Citadel * South Carolina (11) * South Carolina + Wake Forest
1950 Jate 3/24 3/25 3/29 3/30 4/1 4/6 4/7 4/8 4/11 4/12 4/12 4/14 4/12 4/15 4/17 4/15 5/16 5/26 5/27	2 ⁸ SHHHH A NANAHAHHHAAAAHHAAAAHHHH N222	0-11-0-0-0-0-0-0-0-0-0-0-0-0-0-0-0-0-0-	l Over District Score 14-12 5-18 8-9 17-6 15-2 1-2 0-6 9-1 13-9 11-10 5-8 13-11 7-3 12-0 16-4 7-5 2-10-3 4-6 21-6 14-5 2-10-3 4-6 14-5 2-10-3 4-6 21-6 14-7 2-14 11-7 19-10 12-11 8-7 18-9 2-14 11-7 11-7 11-7 11-7 11-7 11-7 11-7 1	t III Playoffs Opponent Michigan State Michigan State * Duke * Duke Presbyterian # Bradley # Rollins # Bradley # Rollins Presbyterian (10) Georgia * Davidson Georgia * The Citadel * The Citadel (10) * Furman * Davidson * Furman * South Carolina * South Carolina * South Carolina * South Carolina * South Carolina * The Citadel * The Citadel * South Carolina * Utadel * South Carolina * South Carolina * South Carolina * Wake Forest + Virginia Tech + Maryland

* - Southern Conference game; # - Rollins Invitational; + - Southern Conference Tournament; \$ - NCAA District III playoffs; N1,A1 - Winter Park, FL; N2 - Greensboro, NC; N3 - Kannapolis, NC

1951 (18-7 Overall; 16-2 SoCon) Date St W-L Score Opponent 3/23 A L 9-10 Rollins 3/24 A L 2-5 Rollins

	emsonti	
www.ci	emsonu	<u>gers.com</u>





3/26	н	L	7-8	Michigan State
3/20	н	L	6-16	Michigan State
4/4	A	w	4-1	Erskine
4/7	A	Ŵ	12-5	*Davidson
4/9	Ĥ	w	8-6	* South Carolina
4/10	н	w	11-1	* South Carolina
4/14	A	W	15-5	*The Citadel
4/14	A	W	3-1	* The Citadel (7)
4/17	Ĥ	w	26-13	* Furman
4/20	н	w	7-6	* The Citadel
4/21	н	w	12-3	* The Citadel
4/25	A	W	10-8	*Furman
4/26	A	Ŵ	4-3	
4/27	Â	Ŵ	4-3	*North Carolina
4/27	A	L	4-3 5-7	
4/20 4/30	Ĥ	w	5-7 6-1	*Furman
4/30 5/4	н	w	20-2	
		L		
5/5	H			* Wake Forest (10)
5/8	A	W	12-2	
5/11	N1	W		* South Carolina
5/12	A	W	16-5	()
5/18	N2	W		+West Virginia
5/19		L		+Duke
				nce game; + - South-
				Fournament; N1 -
Oran	gebu	ırg, S	5C; N2 ·	- Greensboro, NC
	-			all;10–10 SoCon)
Date			Score	Opponent
3/24	н	L	3-13	Michigan State
3/25	н	L	1-5	Michigan State (8)
3/28	н	L	8-14	* Duke
3/29	н	w	10-9	*Duke
4/2	н	w	21-5	* Davidson
4/4	N1	W	5-2	* South Carolina
4/5	А	L	4-6	* South Carolina
4/7	н	L	5-12	* Wake Forest
4/8	н	L	14-16	* Wake Forest
4/12	A	L	3-4	
4/14	A	L	2-6	*Duke
4/15	A	Ľ	7-11	*Wake Forest
4/18	Ĥ	L	5-8	*The Citadel
-, 10	н	w	14-4	
1/10		w	4-2	*Furman
4/19 4/23				
4/23	н			
4/23 4/25	H H	L	3-4	
4/23 4/25 4/29	Н Н А	L L	3-4 4-5	* Furman (15)
4/23 4/25 4/29 5/3	Н Н А	L L W	3-4 4-5 6-4	* Furman (15) * The Citadel (10)
4/23 4/25 4/29 5/3 5/3	Н А А А	L V W	3-4 4-5 6-4 6-4	* Furman (15) * The Citadel (10) * The Citadel (7)
4/23 4/25 4/29 5/3 5/3 5/3 5/5	Н А А А Н	L W W W	3-4 4-5 6-4 6-4 12-11	* Furman (15) * The Citadel (10) * The Citadel (7) * Furman (10)
4/23 4/25 4/29 5/3 5/3 5/3 5/5 5/5	H A A H H	L W W W W	3-4 4-5 6-4 6-4 12-11 5-4	* Furman (15) * The Citadel (10) * The Citadel (7) * Furman (10) * Furman (7)
4/23 4/25 4/29 5/3 5/3 5/3 5/5 5/5 5/5	H A A H H H	L W W W W W	3-4 4-5 6-4 12-11 5-4 3-1	* Furman (15) * The Citadel (10) * The Citadel (7) * Furman (10) * Furman (7) * South Carolina
4/23 4/25 4/29 5/3 5/3 5/5 5/5 5/5 5/9 * - S	H A A H H H Sout	L W W W W W W	3-4 4-5 6-4 12-11 5-4 3-1 Confe	* Furman (15) * The Citadel (10) * The Citadel (7) * Furman (10) * Furman (7)
4/23 4/25 4/29 5/3 5/3 5/3 5/5 5/5 5/5	H A A H H H Sout	L W W W W W W	3-4 4-5 6-4 12-11 5-4 3-1 Confe	* Furman (15) * The Citadel (10) * The Citadel (7) * Furman (10) * Furman (7) * South Carolina
4/23 4/25 4/29 5/3 5/3 5/5 5/5 5/9 * - S Orany	H A A A H H South gebu	L W W W W M nern Irg, S	3-4 4-5 6-4 6-4 12-11 5-4 3-1 Confe	*Furman (15) *The Citadel (10) *The Citadel (7) *Furman (10) *Furman (7) *South Carolina erence game; N1 -
4/23 4/25 4/29 5/3 5/5 5/5 5/5 5/9 * - S Oran	H A A H H South gebu	L W W W W nern Irg, S 1-6	3-4 4-5 6-4 6-4 12-11 5-4 3-1 Confe	*Furman (15) *The Citadel (10) *The Citadel (7) *Furman (10) *Furman (7) *South Carolina erence game; N1 - all; 11–6 SoCon)
4/23 4/25 4/29 5/3 5/5 5/5 5/5 5/9 * - S Oran 195 Date	H A A A H H Soutil gebu 3 (1 St	L W W W W nern urg, S 1-6 W-L	3-4 4-5 6-4 6-4 12-11 5-4 3-1 Confe SC	*Furman (15) *The Citadel (10) *The Citadel (7) *Furman (10) *Furman (7) *South Carolina erence game; N1 - all; 11–6 SoCon) Opponent
4/23 4/29 5/3 5/3 5/5 5/5 5/9 * - S Oran 195 Date 3/24	H A A H H Goutil gebu 3 (1 St H	L W W W W nern Irg, S 1-6 W-L W	3-4 4-5 6-4 12-11 5-4 3-1 Confe C Over Score 4-3	* Furman (15) * The Citadel (10) * The Citadel (7) * Furman (10) * Furman (7) * South Carolina erence game; N1 - all; 11-6 SoCon) Opponent * The Citadel (7)
4/23 4/29 5/3 5/3 5/5 5/5 5/9 * - S Oran 195 Date 3/24 3/24	H H A A H H Soutil gebu 3 (1 St H H	L W W W W Mern urg, S 1-6 W-L W W	3-4 4-5 6-4 12-11 5-4 3-1 Confe SC 9 Over Score 4-3 11-7	*Furman (15) *The Citadel (10) *The Citadel (7) *Furman (10) *Furman (7) *South Carolina erence game; N1 - all; 11-6 SoCon) Opponent *The Citadel (7) *The Citadel (8)
4/23 4/25 4/29 5/3 5/5 5/5 5/5 * - S Oran 195 Date 3/24 3/24 3/26	H H A A H H H Gouth Gouth Gebu S t H H H H	L W W W W W M M M H I -6 W-L W L	3-4 4-5 6-4 12-11 5-4 3-1 Confe SC Over Score 4-3 11-7 4-5	*Furman (15) *The Citadel (10) *The Citadel (7) *Furman (10) *Furman (7) *South Carolina prence game; N1 - all; 11-6 SoCon) Opponent *The Citadel (7) *The Citadel (8) *Duke
4/23 4/29 5/3 5/5 5/5 5/5 5/9 * - S Oran 195 Date 3/24 3/24 3/26 4/3	H H A A H H H Soutil Gebu St H H H A	L W W W W W M mern urg, S 1-6 W-L W U L	3-4 4-5 6-4 6-4 12-11 5-4 3-1 Confe C Over Score 4-3 11-7 4-5 4-5	*Furman (15) *The Citadel (10) *The Citadel (7) *Furman (10) *Furman (7) *South Carolina erence game; N1 - all; 11-6 SoCon) Opponent *The Citadel (7) *The Citadel (8) *Duke *North Carolina
4/23 4/29 5/3 5/5 5/5 5/9 * - S Oran 195 Date 3/24 3/24 3/26 4/3 4/4	H H A A H H Goutil gebu 3 (1 St H H H A A A	L W W W W W M M M M H C L W	3-4 4-5 6-4 12-11 5-4 3-1 Confe C Over Score 4-3 11-7 4-5 4-5 8-4	* Furman (15) * The Citadel (10) * The Citadel (7) * Furman (10) * Furman (7) * South Carolina erence game; N1 - all; 11-6 SoCon) Opponent * The Citadel (7) * The Citadel (8) * Duke * North Carolina * N.C. State
4/23 4/29 5/3 5/3 5/5 5/5 5/9 * - S Orang 195 Date 3/24 3/26 4/3 4/4	H H A A H H H Souttl gebu 3 (1 St H H H A A A A	L W W W W W M mern Irg, S 1–6 W-L W W L L W W W	3-4 4-5 6-4 12-11 5-4 3-1 Confe 3C Over Score 4-3 11-7 4-5 4-5 8-4 15-1	* Furman (15) * The Citadel (10) * The Citadel (7) * Furman (10) * Furman (7) * South Carolina erence game; N1 - all; 11-6 SoCon) Opponent * The Citadel (7) * The Citadel (8) * Duke * North Carolina * N.C. State * Furman
4/23 4/29 5/3 5/5 5/5 5/9 * - S Oran 195 Date 3/24 3/26 4/3 4/4 4/8 4/10	H H A A H H H Souttl gebu S t H H H A A A A H H H A A A H H H A A H H H A A A H H H H A A A H H H A A A A A H H H A	L W W W W W W M M M H C C W-L W W L W W W W W	3-4 4-5 6-4 12-11 5-4 3-1 Confe 5C 00ver 4-3 11-7 4-5 8-4 15-1 7-0	* Furman (15) * The Citadel (10) * The Citadel (7) * Furman (10) * Furman (7) * South Carolina erence game; N1 - all; 11-6 SoCon) Opponent * The Citadel (7) * The Citadel (8) * Duke * North Carolina * N.C. State * Furman * Davidson (7)
4/23 4/29 5/3 5/5 5/5 5/9 * - S Oran; 195 Date 3/24 3/26 4/3 4/4 4/8 4/10 4/10	H H A A H H H Soutil gebu 3 (1 St H H A A A A H H H A A A H H H H Soutil St H H H H H H H H H H H H H H H H H H	L W W W W W M M M M M M U W W L W W W W W W W W W W	3-4 4-5 6-4 12-11 5-4 3-1 Confe Score 4-3 11-7 4-5 8-4 15-1 7-0 6-4	* Furman (15) * The Citadel (10) * The Citadel (7) * Furman (10) * Furman (7) * South Carolina erence game; N1 - all; 11-6 SoCon) Opponent * The Citadel (7) * The Citadel (7) * The Citadel (8) * Duke * North Carolina * N.C. State * Furman * Davidson (7) * Davidson
4/23 4/29 5/3 5/5 5/5 5/5 5/9 * - S Orany 195 Date 3/24 3/24 3/24 3/24 4/3 4/4 4/3 4/4 4/10 4/10 4/13	H H A A H H H South S gebu 3 (1 S t H H A A A H H H A A A H H H H H S U H H H H H H H H H H H H H	L W W W W W W W W U L W W W W W W W W W	3-4 4-5 6-4 6-4 12-11 5-4 3-1 Confee C Over Score 4-3 11-7 4-5 8-4 15-1 7-0 6-4 13-4	* Furman (15) * The Citadel (10) * The Citadel (7) * Furman (10) * Furman (7) * South Carolina arence game; N1 - all; 11-6 SoCon) Opponent * The Citadel (7) * The Citadel (8) * Duke * North Carolina * N.C. State * Furman * Davidson (7) * Davidson * South Carolina
4/23 4/29 5/3 5/5 5/5 5/9 * - S Orany 195 Date 3/24 3/24 3/24 3/24 3/24 4/3 4/4 4/3 4/10 4/13 4/14	H H A A H H H G G E D U S C H H H A A A H H H A A A H H H A A A H H H H A A A H	L L W W W W W W W W W I L W W W W L L	3-4 4-5 6-4 12-11 5-4 3-1 Confe C C Over 5 C Over 4-3 11-7 4-5 8-4 15-1 7-0 6-4 13-4 7-9	* Furman (15) * The Citadel (10) * The Citadel (7) * Furman (10) * Furman (7) * South Carolina arence game; N1 - all; 11-6 SoCon) Opponent * The Citadel (7) * The Citadel (8) * Duke * North Carolina * N.C. State * Furman * Davidson (7) * Davidson * South Carolina * South Carolina
4/23 4/29 5/3 5/5 5/5 5/5 5/5 5/5 7/9 * - S Oran 3/24 3/26 3/24 3/24 3/24 3/24 3/24 3/24 3/24 3/24	H H A A H H H H Souttl Ggebu 3 (1) St H H H A A A H H H H A A A H H H H H H	L U W W W W W W W W W W W W W W W W W W	3-4 4-5 6-4 12-11 5-4 3-1 Confe C C Over 4-3 11-7 4-5 4-5 8-4 15-1 7-0 6-4 4-7 8-4 13-4 7-9 13-12	* Furman (15) * The Citadel (10) * The Citadel (7) * Furman (10) * Furman (7) * South Carolina erence game; N1 all; 11-6 SoCon) Opponent * The Citadel (7) * The Citadel (7) * The Citadel (8) * Duke * North Carolina * N.C. State * Furman * Davidson (7) * Davidson * South Carolina * South Carolina * South Carolina * South Carolina * South Carolina * South Carolina
4/23 4/29 5/3 5/5 5/5 5/9 * - S Orany 195 Date 3/24 3/24 3/24 3/24 3/24 4/3 4/4 4/3 4/10 4/13 4/14	H H A A H H H G G E D U S C H H H A A A H H H A A A H H H A A A H H H H A A A H	L U W W W W W W W W W W W W W W W W W W	3-4 4-5 6-4 12-11 5-4 3-1 Confec C Over 4-3 11-7 4-5 4-5 4-5 4-5 4-5 4-5 4-5 4-7-9 13-12 4-6	* Furman (15) * The Citadel (10) * The Citadel (7) * Furman (10) * Furman (7) * South Carolina erence game; N1 all; 11-6 SoCon) Opponent * The Citadel (7) * The Citadel (7) * The Citadel (8) * Duke * North Carolina * North Carolina * South Carolina * South Carolina * South Carolina * South Carolina * South Carolina * Furman (14) * Furman (7)
4/23 4/29 5/3 5/5 5/5 5/5 5/5 5/5 7/9 * - S Oran 3/24 3/26 3/24 3/24 3/24 3/24 3/24 3/24 3/24 3/24	H H A A H H H H Souttl Ggebu 3 (1) St H H H A A A H H H H A A A H H H H H H	L U W W W W W W W W W W W W W W W W W W	3-4 4-5 6-4 12-11 5-4 3-1 Confec C Over 4-3 11-7 4-5 4-5 4-5 4-5 4-5 4-5 4-5 4-7-9 13-12 4-6	* Furman (15) * The Citadel (10) * The Citadel (7) * Furman (10) * Furman (7) * South Carolina erence game; N1 all; 11-6 SoCon) Opponent * The Citadel (7) * The Citadel (7) * The Citadel (8) * Duke * North Carolina * N.C. State * Furman * Davidson (7) * Davidson * South Carolina * South Carolina * South Carolina * South Carolina * South Carolina * South Carolina
4/23 4/29 5/3 5/5 5/5 5/5 5/5 5/5 0ran: 195 Date 3/24 3/24 3/24 3/24 3/24 3/24 3/24 3/24	H H A A A H H H H A A A H H H H A A A A	L U W W W W W W W W W W W W W W W W W W	3-4 4-5 6-4 12-11 5-4 3-1 Confec C Over 4-3 11-7 4-5 4-5 4-5 4-5 4-5 4-5 4-5 4-7-9 13-12 4-6	* Furman (15) * The Citadel (10) * The Citadel (7) * Furman (10) * Furman (7) * South Carolina erence game; N1 - all; 11-6 SoCon) Opponent * The Citadel (7) * The Citadel (7) * The Citadel (8) * Duke * North Carolina * N.C. State * Furman * Davidson (7) * Davidson * South Carolina * South Carolina * South Carolina * South Carolina * Furman (14) * Furman (7)
4/23 4/29 5/3 5/5 5/5 5/5 5/9 * - S Oran 195 Date 3/24 3/26 4/3 4/4 4/8 4/10 4/13 4/14 4/22 5/1	H H A A A H H H H H A A A H H H H H A A A H H H H H A A A H H H H H A A A H H H H H A A N1	L L W W W W W M M mern, S 1 - 6 W - L L W W W W W W L L L W W W W W L W L	3-4 4-5 6-4 12-11 5-4 3-1 Confe C C Over 4-3 11-7 4-5 4-5 8-4 15-1 15-1 7-0 6-4 13-4 7-9 13-12 4-6 5-0 1-5	* Furman (15) * The Citadel (10) * The Citadel (7) * Furman (10) * Furman (7) * South Carolina erence game; N1 - all; 11-6 SoCon) Opponent * The Citadel (7) * The Citadel (7) * The Citadel (8) * Duke * North Carolina * N.C. State * Furman * Davidson (7) * Davidson * South Carolina * South Carolina * South Carolina * South Carolina * Furman (14) * Furman (7)
4/23 4/29 5/3 5/5 5/5 5/9 * - S Oran; 195 Date 3/24 3/26 4/3 4/4 4/8 4/10 4/10 4/13 4/14 4/25 5/1 5/2	H H A A A H H H H H GOUTI Ggebu (1) St H H H A A A H H H H H A A A H H H H H	LLWWWWWNnern,S 1-6LWWWLLWWWWWLWLWL	3-4 4-5 6-4 12-11 5-4 3-1 Confe C C OVCET Score 4-3 11-7 4-5 4-5 8-4 15-1 7-0 6-4 13-4 7-9 13-12 4-6 5-0 5-0 1-5 2-0; 2-0;	* Furman (15) * The Citadel (10) * The Citadel (7) * Furman (10) * South Carolina erence game; N1 - all; 11-6 SoCon) Opponent * The Citadel (7) * The Citadel (8) * Duke * North Carolina * N.C. State * Furman * Davidson (7) * Davidson * South Carolina * Furman (14) * Furman (7)
4/23 4/29 5/3 5/5 5/5 5/5 5/9 * - S Orany 195 Date 3/24 3/26 4/3 4/4 4/8 4/10 4/13 4/14 4/22 4/25 5/1 5/2 5/8	H H A A A H H H H H GOUDE (1) Signed (1) St H H H A A A H H H H H A A A	L L W W W W M nern S 1 - 6 W W W L L W W W W L W L W L W L W L W	3-4 4-5 6-4 12-11 5-4 3-1 Confe C C Over Score 4-3 11-7 4-5 4-5 8-4 15-1 7-0 6-4 13-4 7-9 13-12 4-6 5-00 1-5 2-07 4-13	* Furman (15) * The Citadel (10) * The Citadel (7) * Furman (10) * Furman (10) * South Carolina arence game; N1 - all; 11-6 SoCon) Opponent * The Citadel (7) * The Citadel (8) * Duke * North Carolina * North Carolina * North Carolina * South Carolina * South Carolina * South Carolina * South Carolina * South Carolina * Furman (14) * Furman (7) * The Citadel # South Carolina
4/23 4/29 5/3 5/5 5/5 5/5 5/5 7/9 * - S Orang 195 Date 3/24 3/24 3/24 3/24 3/24 3/24 3/24 3/24	H H A A A H H H H H H H H H H H H A A A H H H H H A A A A H H H H H A A A A H H H H H A	L L W W W W merr, 9 1-6 W W W L L W W W W L W L W L W L W L W L	3-4 4-5 6-4 12-11 5-4 3-1 Confector C Over 4-3 11-7 4-5 4-5 4-5 4-5 4-5 4-5 4-5 4-5 4-5 4-5	* Furman (15) * The Citadel (10) * The Citadel (7) * Furman (10) * Furman (7) * South Carolina arence game; N1 - all; 11-6 SoCon) Opponent * The Citadel (7) * The Citadel (8) * Duke * North Carolina * North Carolina * North Carolina * South Carolina * South Carolina * South Carolina * South Carolina * Furman (7) * The Citadel # South Carolina * South Carolina * Furman (7) * The Citadel # South Carolina * South Carolina
4/23 4/29 5/3 5/5 5/5 5/5 5/5 5/9 * - S Oran: 195 Date 3/24 3/26 4/3 4/4 4/8 4/10 4/10 4/13 4/14 4/22 4/25 5/1 5/2 5/1 5/2 5/9 5/11 * - So	H H A A A H H H H H Gold Color	LLWWWWmen,S 1-6 WWWLLWWWWWLWLWLWL WMWWWWLWLWLWC	3-4 4-5 6-4 6-4 12-11 5-4 3-1 Confec C 00ver 5-0 4-3 11-7 4-5 8-4 15-1 7-0 6-4 7-9 13-12 4-6 5-0 1-5 2-0% 4-13 3-1 2-5 5-0 1-5 5-0 1-5 5-0 5-0 5-0 5-0 5-0 5-0 5-0 5-0 5-0 5	* Furman (15) * The Citadel (10) * The Citadel (7) * Furman (10) * Furman (7) * South Carolina erence game; N1 - all; 11-6 SoCon) Opponent * The Citadel (7) * The Citadel (7) * The Citadel (8) * Duke * North Carolina * Noct State * Furman * Davidson (7) * Davidson * South Carolina * South Carolina * South Carolina * Furman (14) * Furman (7) * The Citadel # South Carolina * South Carolina * South Carolina * South Carolina * South Carolina * South Carolina * South Carolina
4/23 4/29 5/3 5/5 5/5 5/5 5/5 5/9 * - S Oran: 195 Date 3/24 3/26 4/3 4/4 4/8 4/10 4/10 4/13 4/14 4/22 4/25 5/1 5/2 5/1 5/2 5/9 5/11 * - So	H H A A A H H H H Utili Gge 3 St H H H A A A H H H H H A A A A 2000 n ga	L L W W W W Mern S 1-6 W-L W W W W L W L W L W L W L W L W L W	3-4 4-5 6-4 6-4 12-11 5-4 3-1 Confec C 00ver 5-0 4-3 11-7 4-5 8-4 15-1 7-0 6-4 7-9 13-12 4-6 5-0 1-5 2-0% 4-13 3-1 2-5 5-0 1-5 5-0 1-5 5-0 5-0 5-0 5-0 5-0 5-0 5-0 5-0 5-0 5	* Furman (15) * The Citadel (10) * The Citadel (7) * Furman (10) * Furman (7) * South Carolina arence game; N1 all; 11-6 SoCon) Opponent * The Citadel (7) * The Citadel (8) * Duke * North Carolina * N.C. State * Furman * Davidson (7) * Davidson * South Carolina * South Carolina * South Carolina * Furman (14) * Furman (7) * The Citadel # South Carolina * South Carolina

H

(100

1 95 4	i (1			all; 8–4 ACC, 1st)	4/6 4/9
Date	St		Score	•	4/12
3/22	A	w	3-2	Florida	4/13
3/23		L	9-10		4/17
3/26	N1	W	7-4		4/19
3/26		L	0-3	()	4/22
	N1	L	5-11		4/23
3/29		w	19-4		4/27
3/30	н	w			4/29
4/2	н	w	5-1	•	5/1
4/3	н	w	8-4		5/6
4/8	А	W	5-2		5/7
4/13	А	W	10-1		5/10
4/15	А	W	5-3		5/11
4/20	А	W	5-0	* Wake Forest	5/14
4/23	А	W	5-4	* Duke	* - A0
4/24	А	L	0-11		
4/30	н	w	4-3	* North Carolina (10)	195
5/1	н	L	8-10	• •	
5/4	н	w	2-0	* South Carolina	0
5/8	А	L	2-3	* Maryland	Date
5/8	А	L		* Maryland	3/24
5/12	н	L	9-13		3/27
5/15		w	11-0	Newberry	3/31
5/22		L	10-11		4/2
5/24	A	Ē		\$ Virginia Tech	4/3
				N2 - Joanna, SC; * -	4/4
				District III playoffs	4/5
	9	-, +			4/8
1955	5 (7	-11	Over	all; 5–9 ACC, 7th)	4/9
				Opponent	4/14
	N1	w	5-3	••	4/15
4/2	н	Ľ	2-3		4/16
4/7	н	w	3-2		4/17
4/8	н	w		•	4/21
4/12	н	Ľ		*Maryland	4/25
4/12	н	Ē	2-11		4/26
4/15	A	L	4-6		5/1
4/16	A	Ŵ	8-4	0	5/3
4/19	A	Ŵ	7-2	0	5/8
4/22	A	L		*Duke	5/9
4/23		Ŵ	4-3		5/12
4/25	A	L	4-11		5/19
4/26	A	Ŵ	12-10	*N.C. State	6/5
4/30	Ĥ	Ľ		* South Carolina	6/7
5/6	н	Ē	11-15		6/7
5/7	н	Ē	8-11		6/9
5/11	A	L	2-9		6/9
5/14	Ĥ	Ľ	7-8		6/14
				- ACC game	6/15
N 1 7	inde	13011	, 00,	Abb game	6/16
1956	(4-	14-2	Overa	ll; 2–10–2 ACC, 7th)	N1 -
Date	St		Score	Opponent	ACC
3/23	н	L	11-13	••	trict I
3/23	н	w			
3/24	н	т	11-11		195
3/30	A	Ľ	3-7	· · /	
3/30	A	L	6-9	*Virginia	6
4/2	A	Ŵ	6-4	•	R
4/9	A	L	4-5	Furman	Date
4/13	Ĥ	Ľ	7-10	*N.C. State	3/23
4/14	н	т		* Wake Forest (41/2)	3/26
4/18	н	Ĺ	6-21	Georgia Tech	3/27
4/20	A	Ľ	0-6	-	3/28
4/20	A	L	3-8	()	3/20
4/20	A	L		*North Carolina	3/30
4/25	A	L	1-2		4/1
4/25	A	Ŵ		* South Carolina	4/3
4/30	Ĥ	L	8-18		4/4
4/30 5/3	н	w	4-2		4/4
5/7	A	L		* Wake Forest (8)	4/0
5/8	A	L	1-5	. ,	4/14
5/6 5/11	Ĥ	L		*South Carolina	4/14
* - AC			0-12	Journ Ouronna	4/15
70	Jy	anc			4/24
1057	· (6	-12	Overa	ll; 3–11 ACC, 8th)	4/25
Date			Score		4/20
3/29	H	L	2-6	••	4/30 5/1
3/29	н	w	2-0 6-3	*Maryland	5/1
0,00	••				0/2

6	н	w	6-3	Furman	5/4	н
9	н	L	2-6	*Duke	5/5	н
12	н	L	5-6	*N.C. State	5/8	н
13	н	L	6-9	* Wake Forest	5/9	А
17	A	L	1-2	* North Carolina	5/12	H
19 22	A A	L	2-6 2-8	* Duke * N.C. State		N2 N3
23	Ā	L	1-6	*Wake Forest		N3
27	А	L	3-4	* South Carolina	6/5	N3
29	н	W	4-3	* North Carolina		N3
1	A	L	3-5	Furman		N4
6 7	A H	W W	5-0 7-6	Georgia Tech Georgia Tech (10)		N4 N4
. 10	A	L	2-4	*Maryland	N1 - C	
11	А	L	3-8	* Virginia	N3 - (Gast
14	Н	W	10-6	* South Carolina	ACC g	
AC	CC ga	ame			trict III	Pla
95	8 (2)	2-8	0vera	all; 12–3 ACC, 1st)	1960	(11
				ampions	Date	St
		-		eries Participant	3/21	A
ate 24	St H	W-L W	Score 7-5	Opponent Michigan State (7)	3/22 3/25	A H
24 27	A	W	9-1	Furman	3/25	н
31	A	w	5-4	The Citadel (11)	3/31	н
2	н	w	23-9		4/2	н
3	н	L	2-3	Michigan State	4/8	н
4	н	W	10-1	* Virginia	4/9	H
5 8	H A	W L	6-2 1-8	* Maryland Georgia Tech	4/15 4/16	A A
9	Ĥ	w	2-1	*North Carolina	4/10	A
14	A	w	10-4	* Virginia	4/23	Н
15	А	W	13-4	* Maryland	4/25	А
16	А	W	6-5	* N.C. State	5/2	н
17	н	W	12-8	* Wake Forest	5/2	н
21	H A	W L	5-3 1-2	* South Carolina * North Carolina	5/3 5/4	H H
25 26	A	L	4-5	*Wake Forest	5/4 5/5	A
1	A	Ŵ	8-1	*Duke	5/9	Ĥ
3	А	W	15-11	*N.C. State	5/10	н
8	н	W	11-6	Furman	5/13	н
9	Α	W	9-2	* South Carolina	5/14	А
12	A N1	L W	1-7 4-1	* Duke ^North Carolina	* - AC	C ga
5	N1	L		\$Florida	1961	(12
7	N1	Ŵ		\$ George Washington	Date	St
7	N1	W		\$ Florida State (10)	3/24	А
9	N1	W		\$ Florida	3/25	А
9 14	N1 N2	W		\$ Florida	4/1	н
	N2 N2	W L	4-1 4-17	! Arizona ! Holy Cross	4/1 4/4	H A
			3-5	!Western Michigan	4/7	Ĥ
				N2 - Omaha, NE; * -	4/8	н
СС	gam	e; ^ -	ACC pl	ayoffs; \$ - NCAA Dis-	4/11	н
ct I	II Pla	yoffs	;!-Co	llege World Series	4/14	н
05	0 (2	4 0	0	nll; 11–5 ACC, 1st)	4/18	H A
9.)	9 (2.			ampions	4/21 4/22	A
c	olle			eries Participant	4/25	A
Ra			-	llegiate Baseball	4/28	А
ate			Score	Opponent	4/29	A
23	н	W	8-6	The Citadel	4/29	A
26 27	H H	W W	6-1 13-1	Massachusetts * Virginia	5/2 5/5	A A
	N1	W		*Maryland	5/6	Ā
30	A	W	8-2	Georgia	5/11	н
31	н	w	16-8	Adelphi	5/12	н
1	н	W	4-3	* Wake Forest		N1
3	A	W	11-0	* South Carolina	5/15	A
4 6	A H	W L	6-4 3-6	Furman * North Carolina	N1 - E	
7	н	L	3-0 7-8	*N.C. State		
14	A	L	3-7	*Maryland	1962	(17
15	А	L	3-4	* Virginia	Date	St
24	A	W	2-1	* North Carolina	3/20	Α
25 28	A H	W W	6-5 2-1	* Wake Forest	3/23 3/24	H H
28 30	A	W	2-1 12-7	Georgia * Duke	3/24	н А
1	A	w	10-0	*Duke	4/3	H
2	A	L	2-9	*N.C. State	4/7	н
					1	

	5/4	н	w	5-2	Georgia Teachers
	5/5	н	L	1-2	
					.
	5/8	Н	W	10-1	
	5/9	A	W	6-2	- 5 1 -
	5/12	н	w	10-1	
	5/16		W	. –	^Wake Forest
		N3	W		^North Carolina
	6/4	N3	W		\$Georgia Tech
	6/5	N3	W		\$ Florida State
	6/6	N3	W	5-0	\$ Florida State
	6/13	N4	L	2-3	! Arizona (12)
	6/14	N4	W	7-1	! Colorado State
)	6/15	N4	L	0-7	Penn State
`			aebui		N2 - Thomasville, NC;
					N4 - Omaha, NE; * -
					ayoffs; \$ - NCAA Dis-
					llege World Series
	thet h	IFIC	iyons	, ! - 00	liege wond Series
、	1060	(11	_10	1 010	erall; 7–6 ACC, 4th)
)					
	Date			Score	••
	3/21	А	Т	7-7	Georgia Southern (9)
	3/22	Α	W	15-4	Georgia Southern (8)
)	3/25	н	L	5-8	The Citadel
	3/26	н	w	16-6	The Citadel
	3/31	н	w	10-0	Georgia Tech
	4/2	н	w	11-10	Georgia
	4/8	н	w	15-5	* Virginia
	4/9	н	Ľ	5-20	•
	4/9 4/15	A	W	5-20 4-0	* North Carolina
	4/16	A	L	0-5	*N.C. State
	4/19	A	W	6-2	* Virginia
	4/23	н	w	12-10	
	4/25	А	L	1-4	Georgia
	5/2	н	w	15-5	* Wake Forest
	5/2	н	L	2-3	* Wake Forest (7)
	5/3	н	w	6-1	* Duke
	5/4	н	w	4-2	* Duke
	5/5	А	L	1-2	* South Carolina
	5/9	н	Ē	3-6	
	5/10	н	Ē	7-8	
	5/13	н	Ľ	4-6	• •
	5/14	A	L	3-4	Furman (11)
	* - AC	C g	ame		
	1001	11	.	0	
					all; 6–8 ACC, 5th)
n	Date			Score	
	3/24	Α	L	4-6	The Citadel
	3/25	Α	W	6-4	The Citadel
	4/1	н	w	9-8	* Maryland
	4/1	н	w	23-9	* Virginia
	4/4		W		
		Α	v v	5-3	Georgia
	4/7				Georgia * Duke
_	4/7 4/8	н	L	5-8	*Duke
-	4/8	H H	L	5-8 0-5	* Duke * Wake Forest
-	4/8 4/11	H H H	L L W	5-8 0-5 14-9	* Duke * Wake Forest Furman
-	4/8 4/11 4/14	H H H H	L L W L	5-8 0-5 14-9 9-17	* Duke * Wake Forest Furman * North Carolina
	4/8 4/11 4/14 4/18	H H H H H	L W L W	5-8 0-5 14-9 9-17 21-5	* Duke * Wake Forest Furman * North Carolina * South Carolina
- -)	4/8 4/11 4/14 4/18 4/21	H H H H A	L W L W L	5-8 0-5 14-9 9-17 21-5 7-9	* Duke * Wake Forest Furman * North Carolina * South Carolina * Maryland
	4/8 4/11 4/14 4/18 4/21 4/22	H H H H A A	L W L W L W	5-8 0-5 14-9 9-17 21-5 7-9 10-6	* Duke * Wake Forest Furman * North Carolina * South Carolina * Maryland * Virginia
	4/8 4/11 4/14 4/18 4/21 4/22 4/25	H H H H A A A	L W L W U W W	5-8 0-5 14-9 9-17 21-5 7-9 10-6 3-1	* Duke * Wake Forest Furman * North Carolina * South Carolina * Maryland * Virginia * South Carolina
	4/8 4/11 4/14 4/18 4/21 4/22	H H H H A A A A	L W L W L W	5-8 0-5 14-9 9-17 21-5 7-9 10-6	* Duke * Wake Forest Furman * North Carolina * South Carolina * Maryland * Virginia * South Carolina * North Carolina
	4/8 4/11 4/14 4/18 4/21 4/22 4/25	H H H H A A A	L W L W L W L L	5-8 0-5 14-9 9-17 21-5 7-9 10-6 3-1	* Duke * Wake Forest Furman * North Carolina * South Carolina * Maryland * Virginia * South Carolina * North Carolina
	4/8 4/11 4/14 4/18 4/21 4/22 4/25 4/28	H H H H A A A A	L W L W L W L	5-8 0-5 14-9 9-17 21-5 7-9 10-6 3-1 2-9 1-2	* Duke * Wake Forest Furman * North Carolina * South Carolina * Maryland * Virginia * South Carolina * North Carolina
	4/8 4/11 4/14 4/18 4/21 4/22 4/25 4/28 4/29	H H H H A A A A A	L W L W L W L L	5-8 0-5 14-9 9-17 21-5 7-9 10-6 3-1 2-9 1-2	* Duke * Wake Forest Furman * North Carolina * South Carolina * Maryland * Virginia * South Carolina * North Carolina * N.C. State (7) * N.C. State
	4/8 4/11 4/14 4/18 4/21 4/22 4/25 4/25 4/28 4/29 4/29	H H H A A A A A A	L V V V V L W L V V L V V	5-8 0-5 14-9 9-17 21-5 7-9 10-6 3-1 2-9 1-2 11-6	* Duke * Wake Forest Furman * North Carolina * South Carolina * Maryland * Virginia * South Carolina * North Carolina * N.C. State (7) * N.C. State Georgia Tech
	4/8 4/11 4/14 4/18 4/21 4/22 4/25 4/28 4/29 4/29 5/2	H H H H A A A A A A A	L V L W L L W W	5-8 0-5 14-9 9-17 21-5 7-9 10-6 3-1 2-9 1-2 11-6 15-5 3-4	* Duke * Wake Forest Furman * North Carolina * South Carolina * Maryland * Virginia * South Carolina * North Carolina * N.C. State (7) * N.C. State Georgia Tech
	4/8 4/11 4/14 4/18 4/21 4/22 4/25 4/28 4/29 4/29 5/2 5/2 5/5 5/6	H H H H A A A A A A A A A A A A A A A A	. L L W L W L W W L L W W L L	5-8 0-5 14-9 9-17 21-5 7-9 10-6 3-1 2-9 1-2 11-6 15-5 3-4 1-3	* Duke * Wake Forest Furman * North Carolina * South Carolina * Maryland * Virginia * South Carolina * North Carolina * North Carolina * N.C. State (7) * N.C. State Georgia Tech * Wake Forest * Duke
	4/8 4/11 4/14 4/18 4/21 4/22 4/25 4/28 4/29 4/29 5/2 5/5 5/6 5/11	H H H H A A A A A A A A H	. L L W L W L W W L L W W L L W	5-8 0-5 14-9 9-17 21-5 7-9 10-6 3-1 2-9 1-2 11-6 15-5 3-4 1-3 20-2	* Duke * Wake Forest Furman * North Carolina * South Carolina * Maryland * Virginia * South Carolina * North Carolina * North Carolina * N.C. State (7) * N.C. State Georgia Tech * Wake Forest * Duke Rollins
	4/8 4/11 4/14 4/18 4/21 4/22 4/25 4/28 4/29 4/29 5/2 5/2 5/5 5/6 5/11 5/12	H H H H A A A A A A A A H H	. L L W L W L W W L L W W L L W L	5-8 0-5 14-9 9-17 21-5 7-9 10-6 3-1 2-9 1-2 11-6 15-5 3-4 1-3 20-2 2-4	* Duke * Wake Forest Furman * North Carolina * South Carolina * Maryland * Virginia * South Carolina * North Carolina * North Carolina * N.C. State (7) * N.C. State Georgia Tech * Wake Forest * Duke Rollins Rollins (6)
	4/8 4/11 4/14 4/18 4/21 4/22 4/25 4/28 4/29 4/29 5/2 5/5 5/6 5/11 5/12 5/13	HHHHAAAAAAAAHH _N	LLWLW LWWLL WLLW	5-8 0-5 14-9 9-17 21-5 7-9 10-6 3-1 2-9 1-2 11-6 15-5 3-4 1-3 20-2 2-4 7-4	* Duke * Wake Forest Furman * North Carolina * South Carolina * Maryland * Virginia * South Carolina * North Carolina * N.C. State (7) * N.C. State Georgia Tech * Wake Forest * Duke Rollins Rollins (6) % North Carolina
	4/8 4/11 4/14 4/18 4/21 4/22 4/25 4/28 4/29 4/29 5/2 5/5 5/6 5/11 5/12 5/13 5/15	H H H H A A A A A A A A H H N A	. L L W L W L W W L L W W L L W L W L	5-8 0-5 14-9 9-17 21-5 7-9 10-6 3-1 2-9 1-2 11-6 15-5 3-4 1-3 20-2 2-4 7-4 4-5	* Duke * Wake Forest Furman * North Carolina * South Carolina * Maryland * Virginia * South Carolina * North Carolina * N.C. State (7) * N.C. State (7) * N.C. State Georgia Tech * Wake Forest * Duke Rollins Rollins (6) % North Carolina Furman (6)
	4/8 4/11 4/14 4/21 4/22 4/25 4/28 4/29 4/29 5/2 5/5 5/6 5/11 5/12 5/13 5/15 N1 -	HHHHAAAAAAAA NAAAAAAAAAAAAAAAAAAAAAAAAA	L V L V L W L L W U L W V L L V U L M L N L N L N L N L N L N L N L N L N	5-8 0-5 14-9 9-17 21-5 7-9 10-6 3-1 2-9 1-2 11-6 15-5 3-4 1-3 20-2 2-4 7-4 4-5 NC; * -	* Duke * Wake Forest Furman * North Carolina * South Carolina * Maryland * Virginia * South Carolina * North Carolina * N.C. State Georgia Tech * Wake Forest * Duke Rollins Rollins (6) * ACC game; % - not
	4/8 4/11 4/14 4/21 4/22 4/25 4/28 4/29 4/29 5/2 5/5 5/6 5/11 5/12 5/13 5/15 N1 -	HHHHAAAAAAAA NAAAAAAAAAAAAAAAAAAAAAAAAA	L V L V L W L L W U L W V L L V U L M L N L N L N L N L N L N L N L N L N	5-8 0-5 14-9 9-17 21-5 7-9 10-6 3-1 2-9 1-2 11-6 15-5 3-4 1-3 20-2 2-4 7-4 4-5	* Duke * Wake Forest Furman * North Carolina * South Carolina * Maryland * Virginia * South Carolina * North Carolina * N.C. State Georgia Tech * Wake Forest * Duke Rollins Rollins (6) * ACC game; % - not
	4/8 4/11 4/14 4/18 4/21 4/25 4/25 4/29 4/29 5/2 5/5 5/6 5/11 5/12 5/13 5/15 N1 - 1 count	HHHHAAAAAAAA AAAAAA Belnied	L W W U W W U U W W U L W W L L W U L W U L M O N C	5-8 0-5 14-9 9-17 21-5 7-9 10-6 3-1 2-9 1-2 11-6 15-5 3-4 1-3 20-2 2-4 7-4 4-5 C stand	* Duke * Wake Forest Furman * North Carolina * South Carolina * Maryland * Virginia * South Carolina * North Carolina * N.C. State (7) * N.C. State Georgia Tech * Wake Forest * Duke Rollins Rollins Rollins (6) % North Carolina Furman (6) ACC game; % - not ings
	4/8 4/11 4/14 4/18 4/21 4/25 4/28 4/29 4/29 5/2 5/5 5/6 5/11 5/12 5/13 5/15 N1 - 1 count 1962	HHHHAAAAAAAAAAAAAAAAAAAAAAAAAAAAAAAAAA	L W W U W W U L W W L L W U L W U L W Z N O N C N C N C N C N C N C N C N C N C	5-8 0-5 14-9 9-17 21-5 7-9 10-6 3-1 2-9 1-2 11-6 15-5 3-4 1-3 20-2 2-4 7-4 4-5 NC; * - C stand	* Duke * Wake Forest Furman * North Carolina * South Carolina * Maryland * Virginia * South Carolina * North Carolina * North Carolina * N.C. State Georgia Tech * Wake Forest * Duke Rollins Rollins Rollins (6) % North Carolina Furman (6) ACC game; % - not ings
	4/8 4/11 4/14 4/18 4/21 4/25 4/28 4/29 4/29 5/2 5/5 5/6 5/11 5/12 5/13 5/15 N1 - 1 count 1962	HHHHAAAAAAAAAAAAAAAAAAAAAAAAAAAAAAAAAA	L W W U W W U L W W L L W U L W U L W Z N O N C N C N C N C N C N C N C N C N C	5-8 0-5 14-9 9-17 21-5 7-9 10-6 3-1 2-9 1-2 11-6 15-5 3-4 1-3 20-2 2-4 7-4 4-5 C stand	* Duke * Wake Forest Furman * North Carolina * South Carolina * Maryland * Virginia * South Carolina * North Carolina * North Carolina * N.C. State Georgia Tech * Wake Forest * Duke Rollins Rollins Rollins (6) % North Carolina Furman (6) ACC game; % - not ings
	4/8 4/11 4/14 4/18 4/21 4/25 4/28 4/29 4/29 5/2 5/5 5/6 5/11 5/12 5/13 5/15 N1 - 1 count 1962	HHHHAAAAAAAAAAAAAAAAAAAAAAAAAAAAAAAAAA	L W W U W W U L W W L L W U L W U L W Z N O N C N C N C N C N C N C N C N C N C	5-8 0-5 14-9 9-17 21-5 7-9 10-6 3-1 2-9 1-2 11-6 15-5 3-4 1-3 20-2 2-4 7-4 4-5 NC; * - C stand	* Duke * Wake Forest Furman * North Carolina * South Carolina * Maryland * Virginia * South Carolina * North Carolina * North Carolina * N.C. State (7) * N.C. State Georgia Tech * Wake Forest * Duke Rollins Rollins Rollins (6) % North Carolina Furman (6) ACC game; % - not ings I; 8–6 ACC, T–3rd) Opponent
	4/8 4/11 4/14 4/18 4/21 4/22 4/25 4/28 4/29 5/2 5/2 5/2 5/6 5/11 5/12 5/13 5/15 N1 - 1 count 1962 Date	HHHAAAAAAAAAAAAAAAAAAAAAAAAAAAAAAAAAAA	L W L W W L L W U L W L L L W L	5-8 0-5 14-9 9-17 21-5 7-9 10-6 3-1 2-9 1-2 11-6 15-5 3-4 1-3 20-2 2-4 7-4 4-5 NC; * - C stand Vveral Score 2-10 17-1	* Duke * Wake Forest Furman * North Carolina * South Carolina * Maryland * Virginia * South Carolina * North Carolina * North Carolina * N.C. State Georgia Tech * Wake Forest * Duke Rollins Rollins Rollins (6) * ACC game; % - not ings I; 8–6 ACC, T–3rd) Opponent Georgia The Citadel
	4/8 4/11 4/14 4/18 4/21 4/22 4/25 4/28 4/29 4/29 5/2 5/5 5/6 5/11 5/12 5/13 5/15 N1 - 1 count 1962 Date 3/20	HHHHAAAAAAAAAAAAAAAAAAAAAAAAAAAAAAAAAA	L W L W W U L W U L W U L W U L W U L W U L W U L W U L W U L W U L W U L W U U W U L W U U U W U	5-8 0-5 14-9 9-17 21-5 7-9 10-6 3-1 2-9 1-2 11-6 15-5 3-4 1-3 20-2 2-4 7-4 4-5 C stand NC; * - C stand Score 2-10	* Duke * Wake Forest Furman * North Carolina * South Carolina * Maryland * Virginia * South Carolina * North Carolina * North Carolina * N.C. State Georgia Tech * Wake Forest * Duke Rollins Rollins Rollins (6) * ACC game; % - not ings I; 8–6 ACC, T–3rd) Opponent Georgia The Citadel

134

6-3 Georgia

3-2 * Maryland

Florida State

L W W

8-14



4/10	н	L	3-4	* Duke
4/14	Α	W	3-2	* Maryland
4/16	Α	W	11-2	* Virginia (7)
4/16	Α	L	5-7	* Virginia
4/19	н	w	14-11	Florida State
4/20	н	w	6-4	* Wake Forest
4/21	Α	W	9-6	Georgia Tech
4/21	Α	W	18-4	Georgia Tech (7)
4/24	Α	W	5-4	* South Carolina
4/27	Α	L	5-11	* North Carolina
4/28	Α	W	9-2	* N.C. State
5/2	н	W	7-3	Furman
5/4	А	L	4-20	* Wake Forest
5/5	А	L	3-7	* Duke
5/8	н	W	27-17	* South Carolina
5/11	н	w	11-4	* North Carolina
5/12	н	L	0-1	* N.C. State
5/14	N1	W	6-0	% Wake Forest
5/15	А	W	11-1	Furman
N1 -	Belm	iont,	NC; * ·	- ACC game; % - not
count	ed ir	AC	C stand	lings

1963 (15–11 Overall; 9–5 ACC, T–2nd)

Date	St	W-L	Score	Opponent
3/21	Α	L	7-10	Florida State
3/22	Α	W	12-7	Florida State
3/23	Α	L	3-12	Florida State
3/23	N1	W	17-4	Navy
3/27	Α	W	6-4	Georgia Tech
3/29	Α	W	7-4	The Citadel
3/30	Α	L	3-7	#The Citadel
4/3	н	L	8-10	Georgia Tech
4/8	н	L	6-11	Georgia
4/10	Α	L	2-5	Georgia
4/12	Α	L	4-5	* Virginia
4/13	Α	W	10-4	* Virginia
4/15	Α	L	1-2	* Maryland
4/16	Α	W	7-3	* Maryland (13)
4/19	н	w	14-7	* N.C. State
4/20	н	w	8-2	* North Carolina
4/23	н	w	9-2	* South Carolina
4/26	Α	L	5-14	* Wake Forest
4/27	А	W	5-1	*Duke
5/3	н	w	5-4	*Duke
5/4	н	L	8-14	* Wake Forest
5/7	Α	W	6-5	
5/10	А	W	12-11	* N.C. State
5/11	А	L	4-6	* North Carolina
5/14	А	W	5-1	†* South Carolina
5/15	н	w	11-6	Furman
				.; * - ACC game; † ·
Wilhe	elm's	100t	h victo	ry; # - no-hit game

1964 (13-13 Overall; 6-7 ACC, T-4th)

Date	St	W-L	Score	Opponent
3/19	Α	L	5-8	Florida State
3/20	Α	W	8-5	Florida State
3/20	N1	L	3-6	Tennessee
3/21	Α	L	6-12	Florida State
3/23	н	w	9-3	Yale
3/24	н	w	10-5	Yale
3/27	н	w	9-1	* Virginia
3/28	н	L	9-11	* Virginia
3/30	н	L	3-6	* Maryland
3/31	н	w	11-8	* Maryland
4/1	н	w	11-4	Cornell
4/9	Α	W	11-9	Georgia
4/11	н	L	8-10	Georgia
4/14	н	w	22-4	Georgia Tech
4/17	Α	L	2-3	* N.C. State
4/18	Α	L	3-4	* North Carolina
4/24	Α	W	5-3	* Duke
4/25	Α	L	3-4	* Wake Forest (11)
4/28	Α	W	4-2	* South Carolina
5/1	н	L	0-3	* Wake Forest
5/6	Α	W	1-0	Furman
5/8	н	w	9-4	* N.C. State
5/9	н	L	5-12	* North Carolina
5/12	н	w	5-3	* South Carolina
5/13	н	L	9-10	Furman



Rusty Adkins and Jack McCall led Clemson to a 38–17–4 combined record in 1965 and 1966. Adkins also had an ACC record 41-game hitting stread during those two seasons.

5/14	А	L	3-4	Georgia Tech				
N1 - 1	Talla	hass	ee, FL;	* - ACC game				
1965				erall; 9–5 ACC, 2nd)				
Date	St		Score	Opponent				
3/20	Α	L	0-2	Georgia				
3/22	Α	W	4-2	The Citadel				
3/23	Α	W	6-2	The Citadel				
3/30	н	L	3-6	Ohio				
3/31	н	W	15-1	Miami (OH) (7)				
4/1	н	W W	14-0	Miami (OH)				
4/1	н	w	9-0	Miami (OH) (7)				
4/3 4/3	н н	T	4-2	Georgia Tech (7)				
4/3 4/6	н	w	6-6 11-9	Georgia Tech (7) Furman				
4/6 4/7	н А	W	8-0	*Duke				
4/7 4/9	Ĥ	w	6-0 6-5	*North Carolina				
4/9 4/10	н	L	5-8	*N.C. State				
4/12	н	Ľ	4-8	Georgia				
4/16	A	L	1-6	* Maryland				
4/17	A	Ľ	1-2	* Maryland				
4/20	A	Ŵ	5-2	*Virginia				
4/20	A	L	0-1	* Virginia				
4/23	Ĥ	w	10-2	*Duke				
4/24	н	w	9-5	* Wake Forest				
4/26	н	w	9-8	Florida State				
4/27	н	Ľ	11-13	Florida State				
4/27	н	Ē	3-16	Florida State (5)				
4/30	A	L	3-4	*North Carolina (13)				
5/1	А	W	6-4	*N.C. State				
5/4	н	w	18-1	* South Carolina				
5/8	А	W	2-0	* Wake Forest				
5/11	А	Т	4-4	Georgia Tech (9)				
5/13	А	W	9-3	* South Carolina				
5/15	А	W	4-3	Furman				
* - AC	C g	ame						
				rall; 9–4 ACC, 2nd)				
Date	St		Score	Opponent				
3/21	н	W	11-0	Virginia Tech				
3/22	н	W	9-6	Virginia Tech				
3/25	н	W	11-5	The Citadel				
3/26	н	w	27-2	The Citadel				
3/28	н	Т	12-12	Ohio (10)				
3/29	н	W	6-4	Ohio				
3/30	н	W	8-3	Ohio * Duko				
4/2 4/5	н Н	W W	11-0 7-3	* Duke * Wake Forest				
4/5 4/8	н	w						
4/8 4/9	н	w	11-2 12-7	* Maryland * Maryland				
4/9 4/11	н	w	12-7 8-4	* Maryland * Virginia				
4/11	н	w	8-4 18-3	* Virginia				
4/12 4/15	A	L	1-6	* North Carolina				
-, 15	Λ	-	10					

	4/16	А	L	6-7	* N.C. State
	4/18	н	w	14-9	Georgia Tech
	4/19	А	W	17-9	Georgia
	4/23	А	L	5-6	* Wake Forest
86	4/25	н	w	18-6	Furman
	4/26	н	w	11-6	* South Carolina
	4/30	н	L	3-5	*North Carolina (8)
1	5/12	н	T	3-3	
6	5/16	н	w	8-7	
27	5/17	A	w	6-3	Furman
	5/19	A	W	8-2	
1	5/20		L	0-2 1-4	
1			L		U U
23	5/23	A		5-11	
10	5/24	A	L	3-4	
	5/25	Α	W	4-3	Florida State
25	* - AC	CC ga	ame		
				_	
	196	7 (29			all;11–2 ACC, 1 st)
ī			A	CC Cha	ampions
	Ra	anke	d 7th	by Co	ollegiate Baseball
	Date	St	W-L	Score	Opponent
d	3/17	н	w	4-1	Kentucky
C	3/18	н	w	9-0	Kentucky
ak	3/20	н	L	5-6	
	3/21	н	w	6-2	Tennessee
	3/23	н	w	8-1	
	3/23	н	Ľ	4-6	
1	3/24	н	w	8-4	• • •
	3/25	н	w	6-1	
	3/27	н	Ľ	1-4	
d)	3/29	н	w	4-0	
u)	3/29	н	w	4-0 9-4	
		н	w	15-2	
	3/31				
	4/4	Н	W	10-1	•
	4/5	Α	W	7-3	
	4/7	н	W	6-1	*North Carolina
	4/8	н	w	9-6	*N.C. State
	4/10	н	L	1-4	•
	4/11	А	L	1-4	
)	4/14		W	8-2	
')	4/15	А	L	3-10	*Duke
	4/17	н	w	6-5	Furman
	4/18	н	w	8-1	* South Carolina
	5/3	Α	W	2-1	Georgia
	5/5	н	w	4-0	* Duke
	5/6	Α	W	3-0	#Georgia Tech
	5/8	Α	W	2-0	* North Carolina
	5/9	А	W	8-5	* N.C. State
	5/10	А	W	7-2	* Virginia
	5/11	А	W	2-0	* Virginia
	5/12	A	W	2-1	*Maryland
	5/13	A	w		*Maryland
	5/16	A	Ŵ	6-1	
	5/16	A	L	2-4	0 ()
、	6/2	N1	L		• • • •
3)			W		\$ Florida State
3)	6/3	N1 N1			\$West Virginia
	6/3		W		\$ Florida State
	6/5	N1	w		\$Auburn
	6/5	N1	L		\$Auburn (13)
					ACC game; \$ - NCAA
	Distri	ct III	playo	offs; # -	- no-hit, no-run game
	1000			•	
					all;11–7 ACC, 4th)
	Date	St		Score	Opponent
d)	3/13	А	W	6-3	Mississippi State (7)
	3/13	А	W	2-1	Mississippi State (7)
	3/14	Α	L	0-11	Mississippi
	3/15	Α	L	0-6	Mississippi (7)
	3/15	Α	W	5-3	
	3/19	н	L	5-9	
	3/19	н	w	7-5	Ohio (7)
	3/20	н	w	5-4	
	3/22	н	L	2-6	Virginia Tech (6)
	3/22	н	w	2-0	Virginia Tech
	3/25	н	w	20-4	-
	3/20	н	w	20-4 6-4	
	3/29 3/30	н	w		•
				8-1 2-2	
	4/2	н	w	3-2	
	4/6	Н	W W	11-0	• • •
	4/6	н	44	9-0	* Wake Forest (7)

4/8	н	w	8-4	()
4/8	н	L	3-6	• • •
4/9	H	w	3-2	
4/11 4/12	A H	W W	12-4 14-7	Furman * N.C. State
4/12	н	L	1-2	
4/13	н	w	4-0	()
4/15	н	w	6-3	• •
4/16	н	w		* South Carolina
4/20	н	w	3-1	* Maryland (7)
4/20	н	L	2-7	* Maryland (7)
5/2	А	W	2-1	()
5/3	A	L	2-4	()
5/3	A	L	1-6	*N.C. State (7)
5/4 5/6	A A	L W	0-7 3-2	Georgia Tech
5/6 5/7	A	W	3-2 1-0	Georgia (10) * South Carolina (7)
5/7	A	L	3-4	()
5/8	A	w	7-0	()
5/9	A	W	8-1	East Carolina
5/10	А	W	2-0	* Wake Forest (10)
5/11	А	W	5-3	* Duke (7)
5/11	А	L	0-7	* Duke (7)
5/13	А	L	2-3	George Washington (11)
5/14	Α	L	0-1	*Maryland
* - AC	C ga	ame;	† - Wil	helm's 200th victory
1969	(27-	17-	2 Over	all;12-8-1 ACC, 3rd)
Date	St		Score	
3/15	н	w	5-4	East Tennessee State
3/15	н	w	7-2	East Tennessee State (7)
3/19	н	L	3-17	Ohio
3/20	н	L	5-7	Ohio (11)
3/21	н	w	5-4	Virginia Tech
3/22	н	w	5-4	Virginia Tech (7)
3/22	н	w	18-1	Kent State
3/24	н	L	5-9	Kent State (7)
3/24 3/25	н Н	т W	6-6 16-10	Kent State (6) Massachusetts
3/25	н	w	13-9	Massachusetts
	•••	••		maooaomaootto
3/28	н	w	28-1	Buffalo (7)
3/28 3/29	н Н	W W	28-1 15-4	Buffalo (7) Buffalo (7)
				Buffalo (7)
3/29	н	w	15-4	Buffalo (7)
3/29 3/29 3/30 4/1	H H H	w w w w	15-4 18-4 10-1 12-5	Buffalo (7) Buffalo (7) Georgia Furman
3/29 3/29 3/30 4/1 4/4	H H H H	w w w w w	15-4 18-4 10-1 12-5 5-3	Buffalo (7) Buffalo (7) Georgia Furman * N.C. State (7)
3/29 3/29 3/30 4/1 4/4 4/4	H H H H H H	W W W W W	15-4 18-4 10-1 12-5 5-3 3-0	Buffalo (7) Buffalo (7) Georgia Furman * N.C. State (7) * N.C. State (7)
3/29 3/29 3/30 4/1 4/4 4/4 4/5	H H H H H H H	W W W W W L	15-4 18-4 10-1 12-5 5-3 3-0 5-10	Buffalo (7) Buffalo (7) Georgia Furman * N.C. State (7) * N.C. State (7) * North Carolina
3/29 3/29 3/30 4/1 4/4 4/4 4/5 4/7	H H H H H A	W W W W U L	15-4 18-4 10-1 12-5 5-3 3-0 5-10 6-13	Buffalo (7) Buffalo (7) Georgia Furman * N.C. State (7) * N.C. State (7) * North Carolina * Duke
3/29 3/29 3/30 4/1 4/4 4/4 4/5 4/7 4/8	H H H H H A A	W W W W W W W U W	15-4 18-4 10-1 12-5 5-3 3-0 5-10 6-13 4-3	Buffalo (7) Buffalo (7) Georgia Furman * N.C. State (7) * N.C. State (7) * North Carolina * Duke * Wake Forest (7)
3/29 3/20 3/30 4/1 4/4 4/4 4/5 4/7 4/8 4/8	H H H H H A A A	WWWWWLLWL	15-4 18-4 10-1 12-5 5-3 3-0 5-10 6-13 4-3 0-11	Buffalo (7) Buffalo (7) Georgia Furman * N.C. State (7) * N.C. State (7) * North Carolina * Duke * Wake Forest (7) * Wake Forest (7)
3/29 3/20 3/30 4/1 4/4 4/4 4/5 4/7 4/8 4/8 4/8 4/9	H H H H H A A A A	* * * * * * L L * L *	15-4 18-4 10-1 12-5 5-3 3-0 5-10 6-13 4-3 0-11 16-11	Buffalo (7) Buffalo (7) Georgia Furman * N.C. State (7) * North Carolina * Duke * Wake Forest (7) * Wake Forest (7) Georgia
3/29 3/20 3/30 4/1 4/4 4/4 4/5 4/7 4/8 4/8	H H H H H A A A	WWWWWLLWL	15-4 18-4 10-1 12-5 5-3 3-0 5-10 6-13 4-3 0-11	Buffalo (7) Buffalo (7) Georgia Furman * N.C. State (7) * N.C. State (7) * North Carolina * Duke * Wake Forest (7) * Wake Forest (7)
3/29 3/29 3/30 4/1 4/4 4/4 4/5 4/7 4/8 4/8 4/9 4/9 4/11	H H H H H H A A A A H	₩₩₩₩₩₩₩ ₩₩₩₩₩₩ ₩₩₩₩₩ ₩₩₩₩₩ ₩₩₩₩₩ ₩₩₩₩₩ ₩₩₩₩₩ ₩₩₩₩	15-4 18-4 10-1 12-5 5-3 3-0 5-10 6-13 4-3 0-11 16-11 12-5	Buffalo (7) Buffalo (7) Georgia Furman * N.C. State (7) * North Carolina * Duke * Wake Forest (7) * Wake Forest (7) Georgia * Virginia (7)
3/29 3/30 4/1 4/4 4/5 4/7 4/8 4/9 4/11 4/11 4/12 4/16	H H H H H A A A A H H H A	W W W W W V L L W L W W W W T	15-4 18-4 10-1 12-5 5-3 3-0 5-10 6-13 4-3 0-11 16-11 12-5 9-3 7-0 4-4	Buffalo (7) Buffalo (7) Georgia Furman * N.C. State (7) * N.C. State (7) * North Carolina * Duke * Wake Forest (7) * Wake Forest (7) Georgia * Virginia (7) * Virginia (7) * Maryland * South Carolina (13)
3/29 3/30 4/1 4/4 4/5 4/7 4/8 4/7 4/8 4/9 4/11 4/11 4/11 4/12 4/16 4/19	H H H H H H A A A A H H H A H	W W W W W U L W L W W W W T L	15-4 18-4 10-1 12-5 5-3 3-0 6-13 4-3 0-11 16-11 12-5 9-3 7-0 4-4 2-6	Buffalo (7) Buffalo (7) Georgia Furman * N.C. State (7) * N.C. State (7) * North Carolina * Duke * Wake Forest (7) * Wake Forest (7) Georgia * Virginia (7) * Virginia (7) * South Carolina (13) Florida State
3/29 3/30 4/1 4/4 4/5 4/7 4/8 4/7 4/8 4/9 4/11 4/12 4/11 4/12 4/16 4/19 4/19	H H H H H H A A A A H H H A H H	W W W W W L L W L W W W W T L L	15-4 18-4 10-1 12-5 5-3 3-0 6-13 4-3 0-11 16-11 12-5 9-3 7-0 4-4 2-6 1-3	Buffalo (7) Buffalo (7) Georgia Furman * N.C. State (7) * North Carolina * Duke * Wake Forest (7) * Wake Forest (7) Georgia * Virginia (7) * Virginia (7) * Maryland * South Carolina (13) Florida State Florida State
3/29 3/30 4/1 4/4 4/4 4/5 4/7 4/8 4/7 4/8 4/9 4/11 4/12 4/16 4/19 4/19 4/19 4/19	H H H H H H A A A A H H H A H H H	WWWWWLLWLWWWWTLLL	15-4 18-4 10-1 12-5 5-3 3-0 5-10 6-13 4-3 0-11 16-11 12-5 9-3 7-0 4-4 2-6 1-3 3-4	Buffalo (7) Buffalo (7) Georgia Furman * N.C. State (7) * North Carolina * Duke * Wake Forest (7) * Wake Forest (7) Georgia * Virginia (7) * Virginia (7) * Maryland * South Carolina (13) Florida State Florida State Georgia Tech
3/29 3/30 4/1 4/4 4/4 4/5 4/7 4/8 4/9 4/11 4/12 4/16 4/19 4/19 4/19 4/12 4/12	H H H H H H A A A A H H H A H H H H	W W W W W L L W L W W W W T L L L W	15-4 18-4 10-1 12-5 5-3 3-0 5-10 6-13 4-3 0-11 16-11 12-5 9-3 7-0 4-4 2-6 1-3 3-4 14-1	Buffalo (7) Buffalo (7) Georgia Furman * N.C. State (7) * North Carolina * Duke * Wake Forest (7) * Wake Forest (7) Georgia * Virginia (7) * Virginia (7) * Virginia (7) * South Carolina (13) Florida State Georgia Tech Jacksonville
3/29 3/20 3/30 4/1 4/4 4/4 4/5 4/7 4/8 4/8 4/9 4/11 4/12 4/16 4/19 4/19 4/19 4/21 4/23 4/26	H H H H H H A A A A H H H A H H H H H A	W W W W W W L L U V U W W W T L L U W W W T L L L W W W W U L U U W W W W U U U U U W W W W W U U U U U U U W W W W U U U U U W W W W U U U U W W W U U U U W W W W U U U U W W W W U U U U U U U U	15-4 18-4 10-1 12-5 5-3 3-0 6-13 4-3 0-11 16-11 12-5 9-3 7-0 4-4 2-6 1-3 3-4 14-1 10-3	Buffalo (7) Buffalo (7) Georgia Furman * N.C. State (7) * North Carolina * Duke * Wake Forest (7) * Wake Forest (7) Georgia * Virginia (7) * Virginia (7) * Virginia (7) * Maryland * South Carolina (13) Florida State Georgia Tech Jacksonville Furman
3/29 3/29 3/30 4/1 4/4 4/5 4/7 4/8 4/7 4/8 4/9 4/11 4/12 4/16 4/19 4/19 4/19 4/19 4/19 4/19 4/23 4/26 5/6	H H H H H H A A A A H H H A H H H H H A H	$\blacksquare \blacksquare $	15-4 18-4 10-1 12-5 5-3 3-0 6-13 4-3 0-11 16-11 12-5 9-3 7-0 4-4 2-6 1-3 3-4 14-1 10-3 1-2	Buffalo (7) Buffalo (7) Georgia Furman * N.C. State (7) * N.C. State (7) * North Carolina * Duke * Wake Forest (7) * Wake Forest (7) Georgia * Virginia (7) * Virginia (7) * Maryland * South Carolina (13) Florida State Georgia Tech Jacksonville Furman * South Carolina (7)
3/29 3/20 3/30 4/1 4/4 4/4 4/5 4/7 4/8 4/8 4/9 4/11 4/12 4/16 4/19 4/19 4/19 4/21 4/23 4/26	H H H H H H A A A A H H H A H H H H H A	W W W W W W L L U V U W W W T L L U W W W T L L L W W W W U L U U W W W W U U U U U W W W W W U U U U U U U W W W W U U U U U W W W W U U U U W W W U U U U W W W W U U U U W W W W U U U U U U U U	15-4 18-4 10-1 12-5 5-3 3-0 6-13 4-3 0-11 16-11 12-5 9-3 7-0 4-4 2-6 1-3 3-4 14-1 10-3	Buffalo (7) Buffalo (7) Georgia Furman * N.C. State (7) * North Carolina * Duke * Wake Forest (7) * Wake Forest (7) Georgia * Virginia (7) * Virginia (7) * Virginia (7) * Maryland * South Carolina (13) Florida State Georgia Tech Jacksonville Furman
3/29 3/30 4/1 4/4 4/4 4/5 4/7 4/8 4/9 4/11 4/11 4/12 4/12 4/12 4/12 4/12 4/12	H H H H H H A A A A H H H A H H H H A H H	$\blacksquare \blacksquare $	15-4 18-4 10-1 12-5 5-3 3-0 5-10 6-13 4-3 0-11 16-11 12-5 9-3 3-0 4-4 2-6 1-3 3-4 14-1 10-3 1-2 7-3	Buffalo (7) Buffalo (7) Georgia Furman * N.C. State (7) * N.C. State (7) * North Carolina * Duke * Wake Forest (7) * Wake Forest (7) Georgia * Virginia (7) * Virginia (7) * Virginia (7) * South Carolina (13) Florida State Georgia Tech Jacksonville Furman * South Carolina (7) * South Carolina (7)
3/29 3/30 4/1 4/4 4/4 4/5 4/7 4/8 4/7 4/8 4/9 4/11 4/11 4/12 4/12 4/12 4/12 4/12 4/12	H H H H H H A A A A H H H A H H H H A H H A H H A		15-4 18-4 10-1 12-5 5-3 0 5-10 6-13 4-3 0-11 16-11 16-11 16-11 16-11 16-11 16-14 1-2 5 7-0 4-4 4 2-6 1-3 3-4 10-1 10-1 10-1 10-1 10-1 10-1 10-1 10	Buffalo (7) Buffalo (7) Georgia Furman * N.C. State (7) * North Carolina * Duke * Wake Forest (7) * Wake Forest (7) Georgia * Virginia (7) * Virginia (7) * Maryland * South Carolina (13) Florida State Florida State Georgia Tech Jacksonville Furman * South Carolina (7) * South Carolina (7) Davidson
3/29 3/30 4/1 4/4 4/4 4/4 4/4 4/4 4/4 4/4 4/1 4/1	H H H H H H A A A A H H H A H H H H A H H A H H H	$\blacksquare \blacksquare $	15-4 18-4 10-1 12-5 5-3 3-0 5-10 6-13 4-3 0-11 16-11 16-11 12-5 9-3 7-0 4-4 4 2-66 1-3 3-4 14-1 10-3 1-2 7-3 8-9 7-6	Buffalo (7) Buffalo (7) Georgia Furman * N.C. State (7) * N.C. State (7) * North Carolina * Duke * Wake Forest (7) Georgia * Virginia (7) * Virginia (7) * Virginia (7) * Virginia (7) * Maryland * South Carolina (13) Florida State Georgia Tech Jacksonville Furman * South Carolina (7) * South Carolina (7) Davidson * Wake Forest * Duke (7)
3/29 3/30 4/1 4/4 4/4 4/5 4/7 4/8 4/7 4/8 4/9 4/11 4/11 4/11 4/11 4/11 4/12 4/16 4/19 4/19 4/19 4/23 5/6 5/6 5/7 5/9 5/10 5/10	H H H H H H A A A A H H H A H H H H A H H A H H A A A A A H H H A H H H A H H A H H A H H A H H A H H A H H A H	$\blacksquare \blacksquare $	15-4 18-4 10-1 12-5 5-3 3-0 5-10 6-13 4-3 0-11 16-13 1-2 5-9 3 3-4 4-4 2-6 1-3 3-4 4-4 2-6 1-3 3-4 4-4 10-3 3-4 14-1 10-3 1-2 7-3 8-9 7-6 8-5 7-2 1-7	Buffalo (7) Buffalo (7) Georgia Furman * N.C. State (7) * N.C. State (7) * North Carolina * Duke * Wake Forest (7) * Wake Forest (7) Georgia * Virginia (7) * Virginia (7) * Virginia (7) * Virginia (7) * Virginia (7) * Virginia (7) * South Carolina (13) Florida State Florida State Georgia Tech Jacksonville Furman * South Carolina (7) * South Carolina (7) Davidson * Wake Forest * Duke (7) * N.C. State
3/29 3/30 4/1 4/4 4/4 4/5 4/7 4/8 4/7 4/8 4/9 4/11 4/12 4/11 4/11 4/12 4/14 4/14 4/19 4/19 4/21 5/6 5/6 5/6 5/7 5/9 5/10 5/10 5/12 5/12	H H H H H H A A A A H H H H A H H H H A A H H H A A A	*************************************	15-4 18-4 10-1 12-5 5-3 3-0 5-10 6-13 4-3 0-11 16-11 16-11 16-15 9-3 7-0 4-4 4-4 2-6 1-3 3-4 4-4 14-1 10-3 1-2 7-3 8-9 7-6 8-5 7-2 7-2-5	Buffalo (7) Buffalo (7) Georgia Furman * N.C. State (7) * N.C. State (7) * North Carolina * Duke * Wake Forest (7) * Wake Forest (7) Georgia * Virginia (7) * Virginia (7) * Maryland * South Carolina (13) Florida State Georgia Tech Jacksonville Furman * South Carolina (7) * South Carolina (7) * South Carolina (7) avidson * Wake Forest * Duke (7) * N.C. State * North Carolina (7)
3/29 3/30 4/1 4/4 4/4 4/5 4/7 4/8 4/9 4/11 4/12 4/11 4/12 4/12 4/12 4/14 4/12 4/19 4/21 5/6 5/6 5/6 5/6 5/7 5/9 5/10 5/12 5/13 5/13	H H H H H H A A A A H H H H A H H H H A A H H H A A A	$\blacksquare \blacksquare $	15-4 18-4 10-1 12-5 5-3 0 5-10 6-13 4-3 0-11 16-11 16-11 16-11 16-11 16-13 4-4 2-6 1-3 3-4 14-2 10-3 1-2 7-3 8-9 7-6 8-5 7-2 7-7 2-5 7-4	Buffalo (7) Buffalo (7) Georgia Furman * N.C. State (7) * N.C. State (7) * North Carolina * Duke * Wake Forest (7) * Wake Forest (7) Georgia * Virginia (7) * Virginia (7) * Virginia (7) * Maryland * South Carolina (13) Florida State Georgia Tech Jacksonville Furman * South Carolina (7) * South Carolina (7) * Make Forest * Duke (7) * North Carolina (7) * North Carolina (7)
3/29 3/30 4/1 4/4 4/4 4/4 4/8 4/8 4/9 4/11 4/12 4/16 4/19 4/19 4/19 4/19 4/19 4/19 4/19 4/19	H H H H H H A A A A H H H A H H H H H A H H A H H A A A A	*************************************	15-4 18-4 10-1 12-5 5-3 3-0 5-10 6-13 4-3 0-11 16-11 10-11 10-11 10-11 10-11 10-11 10-3 1-2 7-3 3-4 14-1 10-3 1-2 7-3 8-9 7-6 8-5 7-2 1-7 7-7 4 2-5 2-7-4 2-3	Buffalo (7) Buffalo (7) Georgia Furman * N.C. State (7) * N.C. State (7) * North Carolina * Duke * Wake Forest (7) * Wake Forest (7) Georgia * Virginia (7) * Virginia (7) * Virginia (7) * South Carolina (13) Florida State Florida State Florida State Georgia Tech Jacksonville Furman * South Carolina (7) * South Carolina (7) * South Carolina (7) * Duke (7) * Duke (7) * North Carolina (7) * North Carolina (7) * North Carolina (7) * North Carolina (7)
3/29 3/30 4/1 4/4 4/4 4/4 4/8 4/7 4/8 4/9 4/11 4/12 4/11 4/12 4/11 4/12 4/14 4/14	H H H H H H A A A A H H H A A H H H H A H H A H H H A A A A A	********	15-4 18-4 10-1 12-5 5-3 3-0 5-10 6-13 4-3 0-11 16-13 12-5 9-3 7-0 4-4 2-6 1-3 3-4 10-3 3-4 10-3 3-4 10-3 3-4 10-3 3-4 10-3 1-2 7-3 8-9 7-6 8-5 7-2 1-7 2-5 5 7-4 2-3 3 1-7 2-5 5 7-4 2-3 3 1-7 2-5 7-4 2-3 3 1-7 2-5 7-4 2-3 3 1-7 2-5 7-4 2-3 3 1-7 2-5 7-4 2-5 7-4 2-5 7-4 2-5 7-4 2-5 7-4 2-5 7-4 2-5 7-4 2-5 7-4 2-5 7-4 2-5 7-4 2-5 7-4 7-4 2-5 7-4 7-4 2-5 7-5 7-4 7-6 7-7 7-7 7-7 7-7 7-7 7-7 7-7 7-7 7-7	Buffalo (7) Buffalo (7) Georgia Furman * N.C. State (7) * N.C. State (7) * North Carolina * Duke * Wake Forest (7) & Wake Forest (7) Georgia * Virginia (7) * Virginia (7) * Virginia (7) * South Carolina (13) Florida State Georgia Tech Jacksonville Furman * South Carolina (7) * Nuch Carolina (7) * Nuch Carolina (7) * Nuch Carolina (7) * Nuch Carolina (7) * North Carolina (7) * North Carolina (7) Virginia Tech Virginia Tech
3/29 3/30 4/1 4/4 4/4 4/4 4/8 4/9 4/11 4/12 4/14 4/11 4/12 4/14 4/14 4/14	H H H H H H A A A A H H H A H H H H H A H H A A A A A A A A A A	888881 1818887118888711818888818818818818818818	15-4 18-4 10-1 12-5 5-3 3-0 5-10 6-13 4-3 0-11 16-13 12-5 9-3 7-0 4-4 4 2-6 1-3 3-4 14-1 10-3 3-4 14-1 10-3 3-4 7-6 8-9 7-6 8-5 7-2 1-7 7-2-5 7-4 2-5 7-4 2-3 1-8 8-9 2-10 7-2-5 7-2 1-7 7-2-5 7-4 1-7 2-5 7-2 7-10 7-2 7-2 7-2 7-2 7-2 7-2 7-2 7-2 7-2 7-2	Buffalo (7) Buffalo (7) Georgia Furman * N.C. State (7) * N.C. State (7) * North Carolina * Duke * Wake Forest (7) Georgia * Virginia (7) * Virginia (7) * Virginia (7) * Virginia (7) * South Carolina (13) Florida State Georgia Tech Jacksonville Furman * South Carolina (7) * South Carolina (7) * South Carolina (7) = Wake Forest * Duke (7) * North Carolina (7) Virginia Tech Virginia Tech
3/29 3/30 4/1 4/4 4/4 4/5 4/7 4/8 4/7 4/10 4/11 4/12 4/11 4/11 4/12 4/14 4/13 4/14 4/13 4/14 4/13 4/12 5/6 5/6 5/10 5/10 5/13 5/13 5/13	H H H H H H A A A A H H H H A H H H H H A H H H H 	*****	15-4 18-4 10-1 12-5 5-3 3-0 5-10 6 -13 4-3 0-11 16-11 16-11 10-5 7-0 4-4 2-6 1-3 3-4 2-6 1-3 3-4 2-6 1-3 3-4 2-6 1-3 3-4 2-6 1-3 3-4 2-6 1-3 3-4 2-6 1-3 3-4 2-6 1-3 3-4 2-6 1-3 3-4 2-6 1-3 3-4 2-6 1-3 3-4 2-6 1-3 3-6 1-1 1 1 1 -11 1 1 1 -11 1 1 1 -12 5 9 3 3 -4 4 4 2 6 1 -3 3 3-4 1 1 -13 3 1 -2 7 7 3 8 -9 7 -2 7 -2 5 7 -4 2 -5 7 -2 2 -5 7 -4 2 -5 7 -2 2 -5 7 -2 2 -5 7 -4 1 -7 1 -7	Buffalo (7) Buffalo (7) Georgia Furman * N.C. State (7) * N.C. State (7) * North Carolina * Duke * Wake Forest (7) Georgia * Virginia (7) * Virginia (7) * Virginia (7) * Maryland * South Carolina (13) Florida State Florida State Georgia Tech Jacksonville Furman * South Carolina (7) * South Carolina (7) * South Carolina (7) * Wake Forest * Duke (7) * North Carolina (7) * North Carolina (7) Virginia Tech Virginia Tech
3/29 3/30 4/1 4/4 4/4 4/5 4/7 4/8 4/7 4/8 4/9 4/11 4/12 4/11 4/12 4/14 4/11 4/12 4/16 4/19 4/19 4/19 4/21 5/16 5/6 5/10 5/10 5/10 5/12 5/13 5/14 5/15 5/17 5/17	H H H H H H A A A A H H H H A H H H H H H H H H H 	*************************************	15-4 18-4 10-1 12-5 5-3 3-0 5-10 6 -13 4-3 0-11 16-11 16-11 10-5 7-0 4-4 2-6 1-3 3-4 2-6 1-3 3-4 2-6 1-3 3-4 2-6 1-3 3-4 2-6 1-3 3-4 2-6 1-3 3-4 2-6 1-3 3-4 2-6 1-3 3-4 2-6 1-3 3-4 2-6 1-3 3-4 2-6 1-3 3-4 2-6 1-3 3-6 1-1 1 1 1 -11 1 1 1 -11 1 1 1 -12 5 9 3 3 -4 4 4 2 6 1 -3 3 3-4 1 1 -13 3 1 -2 7 7 3 8 -9 7 -2 7 -2 5 7 -4 2 -5 7 -2 2 -5 7 -4 2 -5 7 -2 2 -5 7 -2 2 -5 7 -4 1 -7 1 -7	Buffalo (7) Buffalo (7) Georgia Furman * N.C. State (7) * N.C. State (7) * North Carolina * Duke * Wake Forest (7) Georgia * Virginia (7) * Virginia (7) * Virginia (7) * Virginia (7) * South Carolina (13) Florida State Georgia Tech Jacksonville Furman * South Carolina (7) * South Carolina (7) * South Carolina (7) = Wake Forest * Duke (7) * North Carolina (7) Virginia Tech Virginia Tech
3/29 3/30 4/1 4/4 4/4 4/5 4/7 4/8 4/7 4/10 4/11 4/12 4/11 4/11 4/12 4/14 4/13 4/14 4/13 4/14 4/13 4/12 5/6 5/6 5/10 5/10 5/13 5/13 5/13	H H H H H H A A A A H H H H A H H H H H H H H H H 	*************************************	15-4 18-4 10-1 12-5 5-3 3-0 5-10 6 -13 4-3 0-11 16-11 16-11 10-5 7-0 4-4 2-6 1-3 3-4 2-6 1-3 3-4 2-6 1-3 3-4 2-6 1-3 3-4 2-6 1-3 3-4 2-6 1-3 3-4 2-6 1-3 3-4 2-6 1-3 3-4 2-6 1-3 3-4 2-6 1-3 3-4 2-6 1-3 3-4 2-6 1-3 3-6 1-1 1 1 1 -11 1 1 1 -11 1 1 1 -12 5 9 3 3 -4 4 4 2 6 1 -3 3 3-4 1 1 -13 3 1 -2 7 7 3 8 -9 7 -2 7 -2 5 7 -4 2 -5 7 -2 2 -5 7 -4 2 -5 7 -2 2 -5 7 -2 2 -5 7 -4 1 -7 1 -7	Buffalo (7) Buffalo (7) Georgia Furman * N.C. State (7) * N.C. State (7) * North Carolina * Duke * Wake Forest (7) Georgia * Virginia (7) * Virginia (7) * Virginia (7) * Maryland * South Carolina (13) Florida State Florida State Georgia Tech Jacksonville Furman * South Carolina (7) * South Carolina (7) * South Carolina (7) * Wake Forest * Duke (7) * North Carolina (7) * North Carolina (7) Virginia Tech Virginia Tech



1970 (32-16 Overall; 14-8 ACC, 2nd) Ranked 18th by Collegiate Baseball Date St W-L Score Opponent W 10-0 °Louisville (7) 3/7 н 8-1 Louisville (7) 3/7 н w 3/12 A L 3-13 Florida 3/13 А L 4-5 Florida 3/14 A W 5-2 Florida (7) W Florida (7) 3/14 Α 6-3 3/16 А W 5-3 Jacksonville 3/17 А 0-4 Jacksonville L 3/18 N1 W 5-4 #Virginia Tech 3/18 A1 W 5-1 #Georgia Southern (7) 3/19 N1 W 6-3 #Virginia Tech (7) 3/19 A1 W 6-2 #Georgia Southern 3/23 н w 6-5 George Washington 3/25 н L 1-5 Ohio 3/26 н w 7-6 Ohio (10) 3/27 н w 14-2 Vermont 3/28 н w Rider (7) 8-2 3/28 н w Rider (8) 2-1 4/4 н w 2-1 * Wake Forest (7) 4/4 н w 5-0 * Wake Forest (7) 4/5 н w 3-1 * Duke Georgia Tech 4/7 нw 17-6 4/8 А W 16-4 Belmont Abbey 2-0 * N.C. State 4/10 н w 6-4 * North Carolina (7) 4/11 н w 4/11 н w 5-0 * North Carolina (8) 4/14 А L 1-2 * South Carolina (7) 4/14 W 2-1 * South Carolina (7) А 4/15 н w 4-1 Georgia 4/16 н w 8-6 Belmont Abbey 4/18 А L 1-5 * Maryland 5-3 * Virginia (7) 4/19 А W 1-5 * Virginia (7) А 4/19 L 4-0 * South Carolina 5/5 н w 5/6 А L 10-11 Georgia (12) 5/7 А L 1-7 Georgia Tech 5/9 нw 3-1 * Maryland (7) 5/9 н w 9-1 * Maryland (7) 5/10 н w 6-2 * Virginia 5/11 3-5 *North Carolina А L 7-2 * N.C. State (7) 5/12 A W 2-3 * N.C. State (7) 5/12 Α L 5/13 A L 5-14 Virginia Tech 5/14 А L 0-1 Virginia Tech 9-5 *Wake Forest 5/15 A W 1-2 * Duke (7) 5/16 A L 5/16 А 1-2 * Duke (7) L 5/22 N2 L 3-4 ^Maryland ^o - first game played on Doug Kingsmore Stadium; N1,A1 - Statesboro, GA; N2 - Raleigh, NC; # - Georgia Southern Tournament; - ACC game; ^ - ACC playoff game

				all; 10–5 ACC, 2nd)
				ollegiate Baseball
Date	St		Score	Opponent
3/6	н	W	4-0	Louisville (7)
3/6	н	W	9-2	Louisville (7)
3/11	н	L	1-2	East Tennessee State
3/12	н	w	4-3	East Tennessee State
3/15	Α	W	10-5	Mississippi
3/16	Α	L	4-12	Mississippi
3/17	А	L	1-8	Mississippi
3/18	Α	W	6-4	Mississippi State
3/20	Α	L	1-2	Mississippi State (7)
3/20	A	W	10-8	Mississippi State
3/22	н	L	2-6	Ohio (10)
3/23	н	L	3-7	Ohio
3/24	н	W	4-3	Ohio
3/28	N1	L	0-3	* N.C. State
3/30	н	L	3-8	Georgia Southern
3/31	н	W	3-0	Georgia Southern
4/3	н	W	2-1	* Wake Forest
4/4	н	W	5-4	*Duke
4/5	Α	W	4-1	Belmont Abbey (10)
4/7	Α	W	8-4	Georgia
4/10	N2	L	1-2	* North Carolina
4/10	N2	L	1-3	*North Carolina
4/11	Α	W	4-0	*N.C. State
4/13	А	L	4-8	Georgia Tech
4/14	н	w	10-3	Georgia
4/15	н	w	7-1	Belmont Abbey
4/16	н	W	8-3	Belmont Abbey
4/17	н	W		#Florida State (7)
4/17	н	W	12-7	Florida State
4/18	н	w	3-2	Florida State
4/21	н	L	1-4	Georgia Tech
4/25	н	W	8-2	* South Carolina
5/4	A	w	8-4	* South Carolina
5/6	н	L	5-16	* Virginia
5/7	н	W	5-2	* Virginia
5/8	н	w	3-2	* Maryland (10)
5/9	н	W W	4-1	* Maryland
5/12	A	W	5-2	*Duke
5/14			9-1	* Wake Forest
5/15	A	w	6-4	Virginia Tech (7)
5/16	N3	L	0-4	
				2 - Durham, NC; N3 -
				game; # - no-hit, no-
run g	ame	; ^ - <i>F</i>	ACC pia	ayoff game
1972				all; 6–7 ACC, 5th)
Date	St		Score	Opponent
3/4	н	w	10-0	Louisville
3/5	н	W	14-2	Louisville
3/6	н	W	1-0	West Virginia
3/7	н	w	9-1	West Virginia
3/10	А	L	7-11	Florida State

and share for the second



The 1971 Tigers had a 27–14 record and finished the year ranked #22 by Collegiate Baseball. In the first of two games on April 17, 1971, Dave Van Volkenburg (front row, fifth from the left) hurled a no-hitter in a seven-inning game against Florida State.

3/11	А	L	3-6	Florida State	nc
3/12	A	L	3-20		
3/17	N1	w		% Virginia Tech	19
3/17	A1	W		% Georgia Southern	Da
3/18	A1	L		% Georgia Southern	3/
3/18	N1	L		% Virginia Tech	3/3
3/20	н	w	2-1	Ohio	3/3
3/21	н	L	1-2	Ohio (10)	3/
4/1	А	W	8-0	* North Carolina (7)	3/
4/1	Α	L	1-3	* North Carolina (7)	3/
4/2	А	W	7-2	* N.C. State	3/
4/4	н	w	8-0	South Carolina	3/
4/5	Α	L	1-2	South Carolina	3/
4/8	н	w	2-0	* Wake Forest (7)	3/
4/8	н	w		• • •	3/
4/9	н	W	1-0	Georgia Tech (11)	3/
4/12	A	W	12-4	Georgia	3/
4/15 4/15	н Н	W L	7-0 2-3	* N.C. State (7)	3/2
4/15	н	w	2-3 5-4	* N.C. State (7) * North Carolina (12)	3/
4/18	A	W	12-3	Georgia	3/
4/21	N2	Ŵ	5-2	South Carolina	3/
5/2	H	w	4-0	Georgia	3/
5/5	A	L		*Wake Forest	4/2
5/6	A	L	3-4	* Virginia (7)	4/
5/6	A	L		*Virginia (7)	4/
5/7	A	L	2-5	*Virginia	4/
5/10	A	L		*Maryland	4/
5/10	A	L		#Maryland (7)	4/
				A; N2 - Sumter, SC; #	4/
				e; * - ACC game; † -	4/
				ry; ^ - not counted in	4/
				eorgia Southern Tour-	4/
name		5	,	5	4/
					4/
1973	(24	-16	Overal	ll;10-2 ACC, T-1st)	4/
Date	St	W-L	Score	Opponent	4/
3/9	н				
5/5		w	7-3	West Virginia	4/
3/13	н	w	7-3 5-0	West Virginia Appalachian State	4/2
				-	
3/13 3/15 3/16	H H H	W L W	5-0 4-8 3-0#	Appalachian State Central Michigan (10) * Maryland (8)	4/2 4/2 4/2
3/13 3/15 3/16 3/18	Н Н Н N1	W L W W	5-0 4-8 3-0 # 8-4	Appalachian State Central Michigan (10) # Maryland (8) Austin Peay State	4/2 4/2 4/2 4/2
3/13 3/15 3/16 3/18 3/19	Н Н Н N1 А	W L W L	5-0 4-8 3-0 8-4 1-2	Appalachian State Central Michigan (10) ** Maryland (8) Austin Peay State Mississippi State (7)	4/2 4/2 4/2 4/2 N
3/13 3/15 3/16 3/18 3/19 3/19	H H N1 A A	W L W L L	5-0 4-8 3-0 8-4 1-2 0-2	Appalachian State Central Michigan (10) #* Maryland (8) Austin Peay State Mississippi State (7) Mississippi State (7)	4/2 4/2 4/2 4/2
3/13 3/15 3/16 3/18 3/19 3/19 3/20	H H H A A A	W L W L L	5-0 4-8 3-0 8-4 1-2 0-2 3-6	Appalachian State Central Michigan (10) #* Maryland (8) Austin Peay State Mississippi State (7) Mississippi (7)	4/: 4/: 4/: 4/: N [*] To
3/13 3/15 3/16 3/18 3/19 3/19 3/20 3/20	H H H N 1 A A A A	W W W L L W	5-0 4-8 3-0 8-4 1-2 0-2 3-6 10-4	Appalachian State Central Michigan (10) #* Maryland (8) Austin Peay State Mississippi State (7) Mississippi (7) Mississippi (5)	4/2 4/2 4/2 4/2 N
3/13 3/15 3/16 3/18 3/19 3/19 3/20 3/20 3/21	H H H N 1 A A A A A A	W L W L L W L	5-0 4-8 3-0# 8-4 1-2 0-2 3-6 10-4 3-10	Appalachian State Central Michigan (10) # Maryland (8) Austin Peay State Mississippi State (7) Mississippi (7) Mississippi (5) Mississippi	4/: 4/: 4/: 4/: N ¹ To
3/13 3/15 3/16 3/18 3/19 3/19 3/20 3/20 3/21 3/22	H H H N A A A A A A A A A A	W L W W L L L W L L	5-0 4-8 3-0# 8-4 1-2 0-2 3-6 10-4 3-10 1-10	Appalachian State Central Michigan (10) ** Maryland (8) Austin Peay State Mississippi State (7) Mississippi (7) Mississippi (5) Mississippi South Alabama	4/2 4/2 4/2 4/2 N ² To 19
3/13 3/15 3/16 3/19 3/19 3/20 3/20 3/20 3/21 3/22 3/23	H H N1 A A A A A N2	W L W W L L L W L L W	5-0 4-8 3-0# 8-4 1-2 0-2 3-6 10-4 3-10 1-10 2-0	Appalachian State Central Michigan (10) Maryland (8) Austin Peay State Mississippi State (7) Mississispi State (7) Mississispi (5) Mississippi (5) Mississippi South Alabama Yale	4/2 4/2 4/2 1/2 To 19 Da 3/
3/13 3/15 3/16 3/18 3/19 3/19 3/20 3/20 3/21 3/22 3/23 3/23	H H H N A A A A A A N A A A A A A A A A A A	W L W W L L L W L L W L	5-0 4-8 3-0 # 8-4 1-2 0-2 3-6 10-4 3-10 1-10 2-0 1-11	Appalachian State Central Michigan (10) Maryland (8) Austin Peay State Mississippi State (7) Mississippi (7) Mississippi (5) Mississippi South Alabama Yale South Alabama	4/: 4/: 4/: 4/: 1/: To 19 Da 3/: 3/:
3/13 3/15 3/16 3/19 3/19 3/20 3/20 3/21 3/22 3/23 3/23 3/23 3/25	H H H N A A A A A A N A A A A A A A A A A A	V L V V L L V L V L V	5-0 4-8 3-0 # 8-4 1-2 0-2 3-6 10-4 3-10 1-10 2-0 1-11 15-8	Appalachian State Central Michigan (10) # Maryland (8) Austin Peay State Mississippi State (7) Mississippi State (7) Mississippi (5) Mississippi South Alabama Yale South Alabama Alabama	4/2 4/2 4/2 N ² To 19 Da 3/ 3/2
3/13 3/15 3/16 3/18 3/19 3/20 3/20 3/20 3/21 3/22 3/23 3/23 3/23 3/25 3/27	H H H N A A A A A A A A A A	V L V V L L V L V V V V V V V V V V V V	5-0 4-8 3-0 # 8-4 1-2 3-6 10-4 3-10 1-10 2-0 1-11 15-8 7-0	Appalachian State Central Michigan (10) Austin Peay State Mississippi State (7) Mississippi State (7) Mississippi (7) Mississippi (5) Mississippi South Alabama Yale South Alabama Alabama * Wake Forest	4/:/ 4/: 4/: 4/: To To 19 Da 3/: 3/: 3/: 3/: 3/:
3/13 3/15 3/18 3/19 3/20 3/20 3/20 3/21 3/22 3/23 3/23 3/23 3/25 3/27 3/28	H H H N A A A A A A A A A A A A A A A A A A	W L W W L L L W L W L W W L	5-0 4-8 3-0 # 8-4 1-2 3-6 10-4 3-10 1-10 2-0 1-11 15-8 7-0 2-8	Appalachian State Central Michigan (10) * Maryland (8) Austin Peay State Mississippi State (7) Mississippi (7) Mississispi (5) Mississispi (5) Mississispi South Alabama Yale South Alabama * Wake Forest Western Michigan (7)	4/: 4/: 4/: 4/: To To 19 Di 3/: 3/: 3/: 3/: 3/: 3/: 3/: 3/:
3/13 3/15 3/16 3/18 3/19 3/20 3/20 3/20 3/21 3/22 3/23 3/23 3/23 3/25 3/27	H H H N A A A A A A N A A A H H	W L W W L L L W L L W L W W L W	5-0 4-8 3-0 # 8-4 1-2 3-6 10-4 3-10 1-10 2-0 1-11 15-8 7-0	Appalachian State Central Michigan (10) * Maryland (8) Austin Peay State Mississippi State (7) Mississippi State (7) Mississippi (7) Mississippi (5) Mississippi South Alabama Yale South Alabama * Wake Forest Western Michigan (7) Western Michigan (7)	4/: 4/: 4/: 4/: 1/: To 1: 1: 1: 2: 3/: 3/: 3/: 3/: 3/: 3/: 3/: 3/: 3/: 3/
3/13 3/15 3/16 3/18 3/19 3/20 3/20 3/21 3/22 3/23 3/23 3/23 3/25 3/27 3/28 3/28	H H H N A A A A A A A A A A A A A A A A A A	W L W W L L L W L W L W W L	5-0 4-8 3-0# 8-4 1-2 0-2 3-6 10-4 3-10 1-10 2-0 1-11 15-8 7-0 2-8 10-8	Appalachian State Central Michigan (10) * Maryland (8) Austin Peay State Mississippi State (7) Mississippi State (7) Mississippi (5) Mississispi (5) Mississispi South Alabama Yale South Alabama Alabama * Wake Forest Western Michigan (7) * North Carolina (8)	4/: 4/: 4/: 4/: 7 0 1 9 0 2 3/: 3/: 3/: 3/: 3/: 3/: 3/: 3/: 3/: 3/:
3/13 3/15 3/16 3/18 3/19 3/20 3/20 3/21 3/22 3/23 3/23 3/23 3/25 3/27 3/28 3/28 3/28 4/3	H H H N A A A A A A 2 A A A H H H	W L W W L L L W L L W W L W W	5-0 4-8 3-0# 8-4 1-2 0-2 3-6 10-4 3-10 1-10 2-0 1-11 15-8 7-0 2-8 10-8 3-0	Appalachian State Central Michigan (10) * Maryland (8) Austin Peay State Mississippi State (7) Mississippi State (7) Mississippi (7) Mississippi (5) Mississippi South Alabama Yale South Alabama * Wake Forest Western Michigan (7) Western Michigan (7)	4/: 4/: 4/: 4/: 1/: To 1: 1: 1: 2: 3/: 3/: 3/: 3/: 3/: 3/: 3/: 3/: 3/: 3/
3/13 3/15 3/16 3/18 3/19 3/20 3/20 3/21 3/22 3/23 3/23 3/23 3/23 3/25 3/27 3/28 3/28 3/28 4/3 4/4	H H H N A A A A A A 2 A A H H H A	V L V V L L V L V V L V V V	5-0 4-8 3-0# 8-4 1-2 0-2 3-6 10-4 3-10 1-10 2-0 1-11 15-8 7-0 2-8 10-8 3-0 4-2 12-3	Appalachian State Central Michigan (10) # Maryland (8) Austin Peay State Mississippi State (7) Mississippi State (7) Mississispi (5) Mississippi South Alabama Yale South Alabama Alabama * Wake Forest Western Michigan (7) * North Carolina (8) South Carolina	4/:/ 4/:/ 4/:/ 4/:/ To To 19 3/: 3/: 3/: 3/: 3/: 3/: 3/: 3/: 3/: 3/:
3/13 3/15 3/16 3/18 3/19 3/20 3/20 3/20 3/21 3/22 3/23 3/23 3/25 3/27 3/28 3/28 3/28 4/3 4/4	$\begin{array}{c} \textbf{H} \hspace{0.1cm} \textbf{H} \hspace{0.1cm} \textbf{H} \hspace{0.1cm} \textbf{N} \\ \textbf{N} \end{array} \\ \begin{array}{c} \textbf{A} \hspace{0.1cm} \textbf{A} \end{array} \\ \begin{array}{c} \textbf{A} \hspace{0.1cm} $	W L W W L L L W L L W L W W L W W W W	5-0 4-8 3-0# 8-4 1-2 0-2 3-6 10-4 3-10 1-10 2-0 1-11 15-8 7-0 2-8 10-8 3-0 4-2 12-3	Appalachian State Central Michigan (10) # Maryland (8) Austin Peay State Mississippi State (7) Mississippi State (7) Mississippi (5) Mississippi South Alabama Yale South Alabama Alabama * Wake Forest Western Michigan (7) Western Michigan (7) * North Carolina (8) South Carolina Georgia	4/:/ 4/:/ 4/:/ 4/:/ To To 19 3/: 3/: 3/: 3/: 3/: 3/: 3/: 3/: 3/: 3/:
3/13 3/15 3/16 3/19 3/19 3/20 3/20 3/21 3/22 3/23 3/25 3/27 3/28 4/3 4/4 4/5 4/6	H H H N A A A A A A 2 A A A H H H A H H	W L W W L L L W L W V W L W W W W W L	5-0 4-8 3-0 # 8-4 1-2 3-6 10-4 3-10 1-10 2-0 1-11 15-8 7-0 2-8 3-0 4-2 4-2 12-3 4-6	Appalachian State Central Michigan (10) # Maryland (8) Austin Peay State Mississippi State (7) Mississippi State (7) Mississippi (7) Mississippi (5) Mississippi South Alabama Yale South Alabama * Wake Forest Western Michigan (7) Western Michigan (7) western Michigan (7) * North Carolina (8) South Carolina Georgia * Virginia (10)	4/:/ 4/:/ 4/:/ 4/:/ To To 19 3/: 3/: 3/: 3/: 3/: 3/: 3/: 3/: 3/: 3/:
3/13 3/15 3/16 3/18 3/19 3/20 3/20 3/21 3/22 3/23 3/25 3/27 3/28 3/28 4/3 4/4 4/5 4/6 4/9	H H H N A A A A A A 2 A A A H H H A H H H	W L W W L L L W L W V L W W V V V V V V V V V V V V V V V V V 	5-0 4-8 3-0# 8-4 1-2 0-2 3-6 10-4 3-10 1-10 2-0 1-11 15-8 7-0 2-8 10-8 3-0 4-2 4-6 5-3	Appalachian State Central Michigan (10) 4* Maryland (8) Austin Peay State Mississippi State (7) Mississippi State (7) Mississippi (7) Mississippi (5) Mississippi South Alabama Yale South Alabama * Wake Forest Western Michigan (7) western Michigan (7) western Michigan (7) woth Carolina Georgia * Virginia (10) * Wake Forest	4/:/ 4/:/ 4/:/ 4/:/ To To 1 9 3/: 3/: 3/: 3/: 3/: 3/: 3/: 3/: 3/: 3/:
3/13 3/15 3/16 3/18 3/19 3/20 3/21 3/22 3/23 3/23 3/23 3/25 3/27 3/28 3/28 3/28 4/3 4/4 4/5 4/6 4/9 4/10	H H H N A A A A A A N A A A A A A A A A A A	W L W W L L L W L L W L W W L W W V L V L V L V V L V V V V V V V V V V V V V V V 	5-0 4-8 3-0# 8-4 1-2 0-2-6 10-4 3-60 1-10 2-00 1-11 15-8 3-0 4-2 12-3 4 4-2 12-3 4 4-5-3 1-3	Appalachian State Central Michigan (10) 4* Maryland (8) Austin Peay State Mississippi State (7) Mississippi (7) Mississippi (5) Mississippi South Alabama Yale South Alabama * Wake Forest Western Michigan (7) Western Michigan (7) * North Carolina (8) South Carolina Georgia * Virginia (10) * Wake Forest South Carolina	4/:/ 4/:/ 4/:/ N ⁴ To D: 3// 3// 3// 3// 3// 3// 3// 3// 3// 3/
3/13 3/15 3/16 3/18 3/19 3/20 3/20 3/20 3/22 3/23 3/23 3/23 3/23	H H H N A A A A A A N N A A A H H H H H H H H H H H A A A A	W L W W L L L W L W L W W L W W V L W W L W W L W W L	5-0 4-8 3-0# 8-4 1-2 0-2 3-6 10-4 3-10 2-0 1-11 15-8 7-0 2-8 3-0 2-8 3-0 2-8 3-0 2-8 3-0 4-2 12-3 4-6 5-3 1-3 6-5-3 1-3 6-5-3 1-3 5-6 8-1 1-7	Appalachian State Central Michigan (10) # Maryland (8) Austin Peay State Mississippi State (7) Mississippi State (7) Mississippi (5) Mississippi South Alabama Yale South Alabama Alabama * Wake Forest Western Michigan (7) western Michigan (7) western Michigan (7) * North Carolina (8) South Carolina Georgia * Virginia (10) * Wake Forest South Carolina Georgia * N.C. State (7)	4/:/ 4/: 4/: 4/: 1.9 To To 1.9 D: 3/: 3/: 3/: 3/: 3/: 3/: 3/: 3/: 3/: 3/
3/13 3/15 3/16 3/18 3/19 3/20 3/20 3/20 3/22 3/23 3/23 3/23 3/23	HHH _N AAAAA2AA2AAA HHHAHHH AAAA	W L W W L L W L L W L W W L X W W L X W V W L W W V V W V V V V V V V V V V V V	5-0 4-8 3-0# 8-4 1-2 0-2 3-6 10-4 3-10 2-0 1-11 1-10 2-0 1-11 15-8 7-0 2-8 3-0 2-8 3-0 2-8 4-2 12-3 4-6 5-3 4-2 12-3 6-3 8-4 1-3 6-5 3-14 1-3 6-5 3-14 1-3 1-3 1-3 1-3 1-17 1-17 1-17 1-17 1-1	Appalachian State Central Michigan (10) # Maryland (8) Austin Peay State Mississippi State (7) Mississippi State (7) Mississippi State (7) Mississippi (5) Mississippi South Alabama Yale South Alabama Alabama * Wake Forest Western Michigan (7) Western Michigan (7) Western Michigan (7) Western Michigan (7) Western Michigan (7) Western Michigan (7) * North Carolina Georgia * Virginia (10) * Wake Forest South Carolina Georgia * N.C. State (7) * North Carolina	4/:/ 4/: 4/: 4/: 4/: 1 5 7 7 7 7 7 7 7 7 7 7 7 7 7 7 7 7 7 7
3/13 3/15 3/16 3/19 3/19 3/20 3/20 3/21 3/22 3/23 3/25 3/27 3/28 3/25 3/27 3/28 4/4 4/5 4/4 4/5 4/10 4/11 4/13 4/13	HHH _N AAAAA _N AAA HHHAHHHH AAAAA	W L W W L L U W L U W U W W L V W U V V W W V V V V V V V V V V V V V V V	5-0 4-8 3-0# 4-8 8-4 1-2 0-2 3-6 10-4 3-10 1-10 2-0 1-11 15-8 7-0 4-2 3-6 5-3 8-1 1-3 6-5 8-1 1-3 1-3 1-17 3-1 1-13	Appalachian State Central Michigan (10) # Maryland (8) Austin Peay State Mississippi State (7) Mississippi State (7) Mississippi (7) Mississippi (5) Mississippi South Alabama Yale South Alabama * Wake Forest Western Michigan (7) Western Michigan (7) Western Michigan (7) Western Michigan (7) * North Carolina Georgia * Virginia (10) * Wake Forest South Carolina Georgia * N.C. State (7) * N.C. State (7) * North Carolina * Virginia	4/:/ 4/: 4/: 4/: 1 1 1 2 3/: 3/: 3/: 3/: 3/: 3/: 3/: 3/: 3/: 3/:
3/13 3/15 3/16 3/19 3/19 3/20 3/20 3/21 3/22 3/23 3/25 3/27 3/28 3/25 3/27 3/28 4/4 4/5 4/4 4/5 4/4 4/11 4/13 4/13 4/14 4/15 4/16	HHH ₂ AAAAA ₂ AAA HHHAHHH AAAAAA	8 1 8 8 1 1 1 8 1 1 8 1 8 8 1 8 8 8 8 8 1 8 1	5-0 4-8 3-0# 4-4 1-2 0-2-6 10-4 3-10 1-10 2-00 1-11 5-8 3-0 4-2 12-3 6-5 8-1 1-3 6-5 8-1 1-3 1-17 3-1 11-3 10-0	Appalachian State Central Michigan (10) * Maryland (8) Austin Peay State Mississippi State (7) Mississippi State (7) Mississippi (7) Mississippi (5) Mississippi South Alabama * Wake Forest Western Michigan (7) * North Carolina Georgia * Virginia (10) * Wake Forest South Carolina Georgia * N.C. State (7) * North Carolina * Virginia * Virginia * Virginia * Nocth Carolina	4/:/ 4/:/ 4/:/ 19 19 19 19 19 37 37 37 37 37 37 37 37 37 37 37 37 37
3/13 3/15 3/16 3/19 3/19 3/20 3/20 3/21 3/22 3/23 3/25 3/27 3/28 3/25 3/27 3/28 4/4 4/5 4/6 4/9 4/10 4/11 4/13 4/14 4/15 4/16 4/17	HHH _Z AAAAA2AAAHHHAHHHAAAAAAAAAAA	8 1 8 2 1 1 2 1 8 1 8 2 1 8 8 2 8 5 1 8 1 8 8 8 8 8 8 8 8 8 8 8 8 8 8 8 8	5-0 4-8 3-0# 8-4 1-2 0-2-6 10-4 3-10 1-10 2-0 1-11 15-8 3-0 4-2 12-3 6-5 3-3 6-5 8-1 1-7 3-1 1-7 3-1 1-7 3-1 1-13 10-0 9-7	Appalachian State Central Michigan (10) # Maryland (8) Austin Peay State Mississippi State (7) Mississippi State (7) Mississippi State (7) Mississippi (5) Mississippi South Alabama Yale South Alabama Alabama * Wake Forest Western Michigan (7) Western Michigan (7) Western Michigan (7) Western Michigan (7) * North Carolina (8) South Carolina Georgia * Virginia (10) * Wake Forest South Carolina Georgia * N.C. State (7) * N.C. State (7) * North Carolina Yinginia * Virginia	4/:/ 4/:/ 4/:/ 19 19 19 19 19 3/: 3/: 3/: 3/: 3/: 3/: 3/: 3/: 3/: 3/:
3/13 3/15 3/16 3/18 3/19 3/20 3/20 3/21 3/23 3/23 3/23 3/23 3/23 3/23 3/23	HHH _Z AAAAA _Z AAAHHHAHHHHAAAAAAAAAAAAA	¥ L ¥ ¥ L L X L X X X L X X X X X X X X X X X X X X X X X X X	5-0 4-8 3-0# 8-4 1-2 0-2 3-6 10-4 3-10 1-10 1-10 2-0 2-8 10-8 3-0 4-2 12-3 4-6 5-3 8-1 1-7 3-1 11-3 10-0 5-7 3-1 11-3 10-9-7 4-3	Appalachian State Central Michigan (10) # Maryland (8) Austin Peay State Mississippi State (7) Mississippi State (7) Mississippi State (7) Mississippi (5) Mississippi South Alabama Yale South Alabama Alabama * Wake Forest Western Michigan (7) Western Michigan (7) Western Michigan (7) Western Michigan (7) * North Carolina (8) South Carolina Georgia * Virginia (10) * Wake Forest South Carolina Georgia * N.C. State (7) * N.C. State (7) * N.Ch Carolina * Virginia * Maryland * Duke (7)	4/:/ 4/:/ 4/:/ 1 1 1 1 1 1 1 1 1 1 1 1 1 1 1 1 1 1
3/13 3/15 3/16 3/18 3/19 3/20 3/20 3/21 3/22 3/23 3/23 3/23 3/23 3/23 3/23	HHH _Z AAAAA _Z AAAHHHAHHHHAAAAAAA _Z	8 1 8 1 1 1 1 1 1 1 1 1 1	5-0 4-8 3-0# 3-0 4 1-2 0-2 3-6 10-4 3-10 2-0 2-8 7-0 2-8 3-0 2-8 3-0 2-8 3-0 2-8 3-0 2-8 3-0 2-8 3-0 4-2 12-3 4-5 3-3 1-3 10-7 3-1 11-3 10-7 2-7 3-1 11-3 10-7 2-7 3-1 11-3 10-7 2-7 3-7 3-7 10-7 2-7 2-7 2-7 3-7 3-7 3-7 10-7 2-7 2-7 2-7 3-7 3-7 3-7 3-7 3-7 3-7 3-7 3-7 3-7 3	Appalachian State Central Michigan (10) # Maryland (8) Austin Peay State Mississippi State (7) Mississippi State (7) Mississippi State (7) Mississippi (5) Mississippi South Alabama Yale South Alabama Alabama * Wake Forest Western Michigan (7) Western Michigan (7) western Michigan (7) * North Carolina (8) South Carolina Georgia * Virginia (10) * Wake Forest South Carolina Georgia * N.C. State (7) * N.C. State (7) * North Carolina * Virginia * Maryland * Duke (7) * Wake Forest	4/:/ 4/:/ 4/:/ N' To Da 3/: 3/: 3/: 3/: 3/: 3/: 3/: 3/: 3/: 3/:
3/13 3/15 3/16 3/18 3/19 3/20 3/20 3/20 3/22 3/23 3/23 3/23 3/23	HHH _N AAAAAAAAAAAAAAAAAAAAAAAAAAAAAAAAAA	8 1 8 2 1 1 2 1 2 2 3 4 2 8 8 8 5 1 8 1 8 8 7 8 8 8 8 8 8 8 8 8 8 8 8 8 8 8 8	5-0 4-8 3-0 # 8-4 1-2 3-6 10-4 3-10 2-0 1-11 15-8 7-0 2-8 7-0 2-8 7-0 2-8 7-0 2-8 3-0 2-8 3-0 4-2 12-3 4-2 12-3 6-5 3 8-1 1-7 3-1 11-3 10-0 9-7 3-1 10-0 2-3 6 5-3 8-1 4-3 3-1 2-3 6 5-3 10-7 2-3 6 5-3 10-7 2-3 6 5-3 10-7 2-3 6 5-3 10-7 2-3 6 5-3 10-7 2-3 6 5-3 10-7 2-3 6 5-3 10-7 2-3 5-6 10-4 10-2 10-7 2-7 10-7 10-7 10-7 10-7 10-7 10-7 10-7 10	Appalachian State Central Michigan (10) Maryland (8) Austin Peay State Mississippi State (7) Mississippi State (7) Mississippi State (7) Mississippi State (7) Mississippi (5) Mississippi South Alabama Yale South Alabama Alabama * Wake Forest Western Michigan (7) Western Michigan (7) Wake Forest South Carolina Georgia * Virginia (10) * Wake Forest South Carolina Georgia * N.C. State (7) * North Carolina * Virginia * Maryland * Duke (7) + Wake Forest + Virginia	4/:/ 4/:/ 4/:/ 4/:/ 1 7 0 1 9 3/: 3/: 3/: 3/: 3/: 3/: 3/: 3/: 3/: 3/:
3/13 3/15 3/16 3/19 3/20 3/20 3/20 3/21 3/22 3/23 3/25 3/27 3/28 3/25 3/27 3/28 3/23 4/4 4/5 4/6 4/9 4/10 4/11 4/13 4/14 4/15 4/16 4/17 4/17 4/20	H H H N A A A A A N N A A H H H A H H H A A A A A A A X X X X X X X X X X X X	× 1 × × × 1 × 1 × 1 × × 1 × × 1 × 1 × 1 × × 1 × × × × × × × × ×	5-0 4-8 3-0# 4-8 3-0 4 3-0 2 0-2 3-6 10-4 3-10 1-10 2-0 1-11 15-8 7-0 2-8 10-8 3-0 4-2 2-8 10-8 3-0 4-2 3-6 10-8 3-0 4-2 12-3 6 6 10-8 3-0 10-1 15-8 7-0 2-8 10-8 3-0 10-1 15-8 7-0 2-8 10-8 3-0 10-1 11-10 15-8 7-0 2-8 10-8 3-0 10-1 11-10 11-10 11-10 11-10 11-10 11-10 11-11 11-5 10-8 3-0 10-8 3-0 10-8 3-0 10-8 3-0 10-8 3-0 10-8 3-0 10-8 3-0 10-1 11-11 11-10 12-13 11-10 12-13 11-10 12-10 11-11 11-11 11-11 11-12 11-11 11-13 10-6 10-7 11-11 11-13 11-13 11-13 11-13 11-13 11-13 11-13 11-13 11-13 11-13 11-13 11-13 11-13 11-13 11-13 11-13 11-13 11-13 11-13 11-13 11-13 11-13 11-13 11-13 11-13 11-13 11-13 11-13 11-13 11-13 11-13 11-13 11-13 11-13 11-13 11-13 11-13 11-13 11-13 11-13 11-13 11-13 11-13 11-13 11-13 11-13 11-13 11-13 11-13 11-13 11-13 11-13 11-13 11-13 11-13 11-13 11-13 11-13 11-13 11-13 11-13 11-13 11-13 11-13 11-13 11-13 11-13 11-13 11-13 11-13 11-13 11-13 11-13 11-13 11-13 11-13 11-13 11-13 11-13 11-13 11-13 11-13 11-13 11-13 11-13 11-13 11-13 11-13 11-13 11-13 11-13 11-13 11-13 11-13 11-13 11-13 11-13 11-13 11-13 11-13 11-13 11-13 11-13 11-13 11-13 11-13 11-13 11-13 11-13 11-13 11-13 11-13 11-13 11-13 11-13 11-13 11-13 11-13 11-13 11-13 11-14 11-15 11-15 11-15 11-15 11-15 11-15 11-15 11-15 11-15 11-15 11-15 11-15 11-15 11-15 11-15 11-15 11-15 11-15 11-15 11-15 11-15 11-15 11-15 11-15 11-15 11-15 11-15 11-15 11-15 11-15 11-15 11-15 11-15 11-15 11-15 11-15 11-15 11-15 11-15 11-15 11-15 11-15 11-15 11-15 11-15 11-15 11-15 11-15 11-15 11-15 11-15 11-15 11-15 11-15 11-15 11-15 11-15 11-15 11-15 11-15 11-15 11	Appalachian State Central Michigan (10) # Maryland (8) Austin Peay State Mississippi State (7) Mississippi State (7) Mississippi State (7) Mississippi (5) Mississippi South Alabama Yale South Alabama * Wake Forest Western Michigan (7) Western Michigan (7) * North Carolina Georgia * Virginia (10) * Wake Forest South Carolina Georgia * N.C. State (7) * North Carolina * Maryland * Duke (7) * Duke (7) * Uke Forest + Virginia + N.C. State (10)	4/:/ 4/:/ 4/:/ 4/:/ 19 7 0 19 3/: 3/: 3/: 3/: 3/: 3/: 3/: 3/: 3/: 3/:
3/13 3/15 3/16 3/19 3/19 3/20 3/21 3/22 3/23 3/25 3/27 3/28 3/25 3/27 3/28 4/4 4/5 4/4 4/5 4/4 4/11 4/13 4/14 4/15 4/16 4/17 4/21 4/21 4/22 4/22	H H H N A A A A A N A A H H H A H H H H A A A A A A Z Z Z Z Z Z Z Z Z Z Z Z Z	8 1 8 8 4 4 5 4 5 4 5 1 8 4 5 4 5 1 8 5 1 8 1 8 1 8 1 8 1 8 1 8 1 8 1 8	5-0 4-8 3-0# 4-8 4-4 1-2 0-2 0-3-6 10-4 3-10 1-10 2-0 1-11 15-8 3-0 4-2 12-3 6-5 8-1 1-3 6-5 8-1 1-3 10-3 11-3 10-0 9-7 4-3 10-0 9-7 4-3 10-0 9-7 4-3 10-0 9-7 4-3 10-0 9-7 4-3 10-0 9-7 4-3 10-0 9-7 4-3 10-0 9-7 4-3 10-0 10-0 10-1 10-1 10-1 10-1 10-1 10	Appalachian State Central Michigan (10) * Maryland (8) Austin Peay State Mississippi State (7) Mississippi State (7) Mississippi (5) Mississippi (5) Mississippi (5) Mississippi South Alabama * Wake Forest Western Michigan (7) * North Carolina Georgia * Virginia (10) * Wake Forest South Carolina Georgia * N.C. State (7) * N.C. State (7) * North Carolina * Virginia * Uriginia * Maryland * Duke (7) * Wake Forest + Virginia * Maryland * Duke (7) * Wake Forest + Virginia * N.C. State (10) + N.C. State (10) + N.C. State	4/: 4/: 4/: 4/: 1 1 9 3/: 3/: 3/: 3/: 3/: 3/: 3/: 3/: 3/: 3/:
3/13 3/15 3/16 3/18 3/19 3/20 3/20 3/21 3/23 3/23 3/23 3/23 3/23 3/23 3/23	$\textbf{H} \textbf{H} \textbf{H} \textbf{N}_{N} = \textbf{A} = $	8 1 8 8 1 1 8 1 8 1 8 1 8 8 1 8 8 8 1 8 1 8 8 8 8 8 8 1 8 8 8 8 8 8	5-0 4-8 3-0# 8-4 1-2 0-2 3-6 10-4 3-10 1-10 1-10 1-11 15-8 7-0 2-8 10-3 3-1 10-3 3-1 10-3 3-1 4-8 5-7 7-7	Appalachian State Central Michigan (10) # Maryland (8) Austin Peay State Mississippi State (7) Mississippi State (7) Mississippi State (7) Mississippi (5) Mississippi South Alabama Yale South Alabama Alabama * Wake Forest Western Michigan (7) * North Carolina (8) South Carolina Georgia * Virginia (10) * Wake Forest South Carolina Georgia * N.C. State (7) * N.C. State (7) * North Carolina * Virginia * Virginia * Virginia * Une (7) * Duke (7) * Duke (7) * Nack Eorest + Vicginia * N.C. State (10) + N.C. State (10) + N.C. State	4/:/ 4/:/ 4/:/ N: To To 2 3/: 3/: 3/: 3/: 3/: 3/: 3/: 3/: 3/: 3/:
3/13 3/15 3/16 3/19 3/19 3/20 3/21 3/22 3/23 3/25 3/27 3/28 3/25 3/27 3/28 4/4 4/5 4/4 4/5 4/4 4/11 4/13 4/14 4/15 4/16 4/17 4/21 4/21 4/22 4/22	H H H N A A A A A N A A H H H A H H H H A A A A A A Z Z Z Z Z Z Z Z Z Z Z Z Z	8 1 8 8 4 4 5 4 5 4 5 1 8 4 5 5 4 5 1 8 1 8 1 8 1 8 1 8 1 8 1 8 1 8 1 8 1	5-0 4-8 3-0# 4-8 4-4 1-2 0-2 0-3-6 10-4 3-10 1-10 2-0 1-11 15-8 3-0 4-2 12-3 6-5 8-1 1-3 6-5 8-1 1-3 10-3 11-3 10-0 9-7 4-3 10-0 9-7 4-3 10-0 9-7 4-3 10-0 9-7 4-3 10-0 9-7 4-3 10-0 9-7 4-3 10-0 9-7 4-3 10-0 9-7 4-3 10-0 10-0 10-1 10-1 10-1 10-1 10-1 10	Appalachian State Central Michigan (10) * Maryland (8) Austin Peay State Mississippi State (7) Mississippi State (7) Mississippi (5) Mississippi (5) Mississippi (5) Mississippi South Alabama * Wake Forest Western Michigan (7) * North Carolina Georgia * Virginia (10) * Wake Forest South Carolina Georgia * N.C. State (7) * N.C. State (7) * North Carolina * Virginia * Uriginia * Maryland * Duke (7) * Wake Forest + Virginia * Maryland * Duke (7) * Wake Forest + Virginia * N.C. State (10) + N.C. State (10) + N.C. State	4/: 4/: 4/: 4/: 1 1 9 3/: 3/: 3/: 3/: 3/: 3/: 3/: 3/: 3/: 3/:

4/28 N4 W 9-5 South Carolina N1 - Livingston, AL; N2 - Mobile, AL; N3 -Chapel Hill, NC; N4-Spartanburg, SC; * -ACC game; + - ACC Tournament; # - no-hit,

1-9 Florida State

no-run q	ame

	107	1 (23	-15	Ovor	all;10–1 ACC,1st)
	Date			Score	••
	3/1	Α	L	8-9	Georgia Southern
	3/2	А	L	2-5	Georgia Southern
	3/3	Α	L	3-6	Georgia Southern
	3/5	н	w	8-1	Mercer
	3/6	н	w	12-0	Mercer
	3/8	А	L	3-6	Florida State
	3/9	A	w	7-5	
	3/10	A	L	3-5	
		Ĥ			
	3/13		L	3-4	
	3/15	H	w		* Maryland
	3/17	Α	L	6-17	Florida
)	3/18	Α	L	3-10	Florida
	3/19	Α	W	24-2	Florida
	3/20	Α	L	5-6	Florida Southern
	3/21	Α	W	5-2	Florida Southern
)	3/26	н	w	5-0	East Tennessee State
·	3/28	н	L	0-3	South Carolina
	3/30		w	18-1	*North Carolina
	3/31	н	w	18-1	*Duke
	4/2	н	w	3-0	Georgia
	4/3	Α	L	7-11	
	4/6	Α	W	7-0	*Wake Forest
	4/7	А	W	2-1	* N.C. State
	4/9	н	w	12-3	Georgia Tech
	4/10	Α	L	4-5	Georgia
#	4/12	А	W	3-2	* North Carolina
-	4/14	А	W	8-5	* Maryland
n	4/16	н	w	6-3	
	4/17	н	w	10-8	
-	4/19				•
		н	w		* Virginia (16)
	4/19		L		* Virginia (7)
)	4/20		w	12-3	
	4/21	н	w	5-0	* N.C. State
	4/26	N1	L	2-3	+ Virginia
е	4/27	N1	W	6-4	+ North Carolina
))	4/27	N1	W	9-6	+ Virginia
<i>`</i>	4/28	N1	W		+N.C. State
	4/28		L		+N.C. State
n					ACC game; + - ACC
/	1.4.1	ivaic	ign, i		Abb game, T Abb
n I	Tourr	name	nt		
)	Tourr	name	nt		
')					II-10_2 ACC T_1ct)
)	1975	i (33	-10	Overa	ll; 10–2 ACC, T–1st)
)	1975 Ra	5 (33 inked	-10 1 25t	Overa h by C	ollegiate Baseball
")	1975 Ra Date	5 (33 inked St	–10 125t W-L	Overa h by C Score	ollegiate Baseball Opponent
")	1975 Ra	5 (33 inked	–10 125t W-L W	Overa h by C	ollegiate Baseball
.)	1975 Ra Date	5 (33 inked St	–10 125t W-L	Overa h by C Score	ollegiate Baseball Opponent
.)	1975 Ra Date 3/1	ö (33 inked St H	–10 125t W-L W	Overa h by C Score 9-6	ollegiate Baseball Opponent Gardner-Webb West Virginia
.)	1975 Ra Date 3/1 3/3	5 (33 inked St H H	-10 125t W-L W W	Overa h by C Score 9-6 26-6	ollegiate Baseball Opponent Gardner-Webb West Virginia West Virgina
)	1975 Ra Date 3/1 3/3 3/4	i (33 inked St H H H	-10 125t W-L W W W	Overa h by C Score 9-6 26-6 12-3	ollegiate Baseball Opponent Gardner-Webb West Virginia West Virgina
Ŋ	1975 Ra Date 3/1 3/3 3/4 3/7 3/8	5 (33 nked St H H H H	-10 9 25ti W-L W W W W	Overa h by Co Score 9-6 26-6 12-3 4-1	ollegiate Baseball Opponent Gardner-Webb West Virginia West Virgina Georgia Southern (8) Georgia Southern
n n	1975 Ra Date 3/1 3/3 3/4 3/7 3/8 3/9	5 (33 Inked St H H H H	-10 9 25t W-L W W W W W W	Overa h by C Score 9-6 26-6 12-3 4-1 13-3 9-2	ollegiate Baseball Opponent Gardner-Webb West Virginia West Virgina Georgia Southern (8) Georgia Southern Georgia Southern
Ŋ	1975 Ra Date 3/1 3/3 3/4 3/7 3/8 3/9 3/14	inked St H H H H H A	-10 9 25t W-L W W W W W W	Overa h by C Score 9-6 26-6 12-3 4-1 13-3 9-2 9-4	ollegiate Baseball Opponent Gardner-Webb West Virginia West Virgina Georgia Southern (8) Georgia Southern Georgia Southern Alabama (7)
n n	1975 Ra Date 3/1 3/3 3/4 3/7 3/8 3/9 3/14 3/14	inked St H H H H H A N1	-10 9 25t W-L W W W W W W W W	Overa h by C Score 26-6 12-3 4-1 13-3 9-2 9-4 4-1	ollegiate Baseball Opponent Gardner-Webb West Virginia West Virgina Georgia Southern (8) Georgia Southern Georgia Southern Alabama (7) Tennessee (7)
n n	1975 Ra Date 3/1 3/3 3/4 3/7 3/8 3/9 3/14 3/14 3/15	5 (33 nked St H H H H H A N1 N1	-10 9 25t W-L W W W W W W W U	0vera h by C Score 9-6 26-6 12-3 4-1 13-3 9-2 9-4 4-1 4-8	ollegiate Baseball Opponent Gardner-Webb West Virginia West Virgina Georgia Southern (8) Georgia Southern Georgia Southern Alabama (7) Tennessee (7) Tennessee (7)
n n	1975 Ra Date 3/1 3/3 3/4 3/7 3/8 3/9 3/14 3/14 3/15 3/15	5 (33 St H H H H H A N1 N1 A	-10 9 25ti W-L W W W W W W W W W	0vera h by C Score 9-6 12-3 4-1 13-3 9-2 9-4 4-1 4-8 7-3	ollegiate Baseball Opponent Gardner-Webb West Virginia West Virgina Georgia Southern (8) Georgia Southern Alabama (7) Tennessee (7) Alabama (7)
n n	1975 Ra J 3/3 3/4 3/7 3/8 3/9 3/14 3/14 3/15 3/15 3/17	5 (33 St H H H H H H H H	-10 125ti W-L W W W W W W W U U L	0vera h by C Score 9-6 26-6 12-3 4-1 13-3 9-2 9-4 4-1 4-8 7-3 1-2	ollegiate Baseball Opponent Gardner-Webb West Virginia West Virgina Georgia Southern (8) Georgia Southern Georgia Southern Alabama (7) Tennessee (7) Tennessee (7) Alabama (7) Birmingham-Southern
n n	1975 Ra Date 3/1 3/3 3/4 3/7 3/8 3/9 3/14 3/14 3/15 3/15 3/17 3/19	5 (33 St H H H H H H H H	-10 9 25ti W-L W W W W W W W U U U W L W	0vera h by C Score 9-6 26-6 12-3 4-1 13-3 9-2 9-4 4-1 4-8 7-3 1-2 5-4	ollegiate Baseball Opponent Gardner-Webb West Virgina Georgia Southern (8) Georgia Southern Alabama (7) Tennessee (7) Alabama (7) Birmingham-Southern Auburn
n n	1975 Ra Date 3/1 3/3 3/4 3/7 3/8 3/9 3/14 3/15 3/15 3/15 3/17 3/19 3/19	5 (33 St H H H H H H H H	-10 J 25ti W-L W W W W W W U U U U U W W W	0vera h by C Score 9-6 26-6 12-3 4-1 13-3 9-4 4-1 4-8 7-3 1-2 5-4 6-4	ollegiate Baseball Opponent Gardner-Webb West Virginia West Virgina Georgia Southern (8) Georgia Southern Alabama (7) Tennessee (7) Alabama (7) Birmingham-Southern Auburn Auburn
n n	1975 Ra Date 3/1 3/3 3/4 3/7 3/8 3/9 3/14 3/15 3/15 3/15 3/17 3/19 3/19 3/20	5 (33 nkec St H H H H H H H H	-10 325ti W-L W W W W W W U U W U W W W W W W W W W W W W W	0vera h by C Score 9-6 12-3 4-1 13-3 9-2 9-4 4-1 4-8 7-3 1-2 5-4 6-4 3-0	ollegiate Baseball Opponent Gardner-Webb West Virginia West Virgina Georgia Southern (8) Georgia Southern Alabama (7) Tennessee (7) Alabama (7) Tennessee (7) Alabama (7) Birmingham-Southern Auburn Auburn Mercer
n n	1975 Ra Date 3/1 3/3 3/4 3/7 3/8 3/9 3/14 3/15 3/15 3/15 3/17 3/19 3/19 3/19 3/20 3/21	5 (33) St H H H H H H H H	-10 9 25ti W-L W W W W W W W U U W W U U W W W W W W	0vera h by C Score 9-6 12-3 4-1 13-3 9-2 9-4 4-1 4-8 7-3 1-2 5-4 6-4 3-0 3-2	ollegiate Baseball Opponent Gardner-Webb West Virginia West Virgina Georgia Southern (8) Georgia Southern Alabama (7) Tennessee (7) Alabama (7) Tennessee (7) Alabama (7) Birmingham-Southern Auburn Mercer Mercer
n n	1975 Ra Date 3/1 3/3 3/4 3/7 3/8 3/9 3/14 3/15 3/15 3/15 3/17 3/19 3/19 3/20	5 (33 nkec St H H H H H H H H	-10 325ti W-L W W W W W W U U W U W W W W W W W W W W W W W	0vera h by C Score 9-6 12-3 4-1 13-3 9-2 9-4 4-1 4-8 7-3 1-2 5-4 6-4 3-0	ollegiate Baseball Opponent Gardner-Webb West Virginia West Virgina Georgia Southern (8) Georgia Southern Alabama (7) Tennessee (7) Alabama (7) Tennessee (7) Alabama (7) Birmingham-Southern Auburn Auburn Mercer
n n	1975 Ra Date 3/1 3/3 3/4 3/7 3/8 3/9 3/14 3/15 3/15 3/15 3/17 3/19 3/19 3/19 3/20 3/21	5 (33) St H H H H H H H H	-10 9 25ti W-L W W W W W W W U U W W U U W W W W W W	0vera h by C Score 9-6 12-3 4-1 13-3 9-2 9-4 4-1 4-8 7-3 1-2 5-4 6-4 3-0 3-2	ollegiate Baseball Opponent Gardner-Webb West Virginia West Virgina Georgia Southern (8) Georgia Southern Alabama (7) Tennessee (7) Alabama (7) Tennessee (7) Alabama (7) Birmingham-Southern Auburn Mercer Mercer
n n	1975 Ra Date 3/1 3/3 3/4 3/7 3/8 3/9 3/14 3/15 3/15 3/15 3/15 3/17 3/19 3/19 3/20 3/21 3/23	5 (33) St H H H H H H H H	-10 9 25ti W-L W W W W W W W W W W W W W W W W W W	Overa h by C Score 9-6 26-6 12-3 4-1 13-3 9-2 9-4 4-1 4-8 7-3 1-2 5-4 6-4 3-0 3-2 11-1	ollegiate Baseball Opponent Gardner-Webb West Virginia West Virgina Georgia Southern (8) Georgia Southern Alabama (7) Tennessee (7) Tennessee (7) Alabama (7) Birmingham-Southern Auburn Auburn Mercer Mercer Georgia
n n	1975 Ra Date 3/1 3/3 3/4 3/1 3/15 3/15 3/15 3/15 3/17 3/19 3/19 3/20 3/21 3/23 3/23	5 (33) 1 H H H H H H H H H H H H H H H H H H H	-10 J 25tl W W W W W W W W W W W W W W W W W W W	Overa h by C Score 9-6 12-3 4-1 13-3 9-2 9-4 4-1 4-1 4-8 7-3 1-2 5-4 6-4 3-0 3-2 5-4 11-1 10-7 1-4	ollegiate Baseball Opponent Gardner-Webb West Virgina Georgia Southern (8) Georgia Southern Alabama (7) Tennessee (7) Alabama (7) Birmingham-Southern Auburn Auburn Mercer Mercer Georgia Marshall Marshall (7)
n n	1975 Ra Jate 3/1 3/3 3/4 3/17 3/8 3/17 3/19 3/19 3/19 3/20 3/21 3/23 3/25 3/26 3/26	5 (33) St H H H H H H H H	-10 25ti W-L W W W W W W W W W W W W W W W W W W	0vera h by C Score 9-6 12-3 4-1 13-3 9-2 9-4 4-1 4-8 7-3 1-2 9-4 4-1 4-8 7-3 1-2 5-4 6-4 3-0 3-2 11-1 10-7 1-4 13-0	ollegiate Baseball Opponent Gardner-Webb West Virginia Georgia Southern (8) Georgia Southern Alabama (7) Tennessee (7) Alabama (7) Birmingham-Southern Auburn Auburn Mercer Georgia Marshall Marshall (7) Marshall (7)
n n	1975 Ra Date 3/1 3/3 3/4 3/7 3/8 3/4 3/14 3/15 3/17 3/19 3/19 3/19 3/20 3/21 3/23 3/26 3/28	5 (33) St H H H H H H H H	-10 25ti W-L W W W W W W W W W W W W W W W W W W	Overaa h by C. Score 9-6 12-3 4-1 13-3 9-2 9-4 4-1 4-8 7-3 1-2 5-4 4-4 3-0 3-2 11-1 10-7 1-4 13-0 3-6	ollegiate Baseball Opponent Gardner-Webb West Virginia West Virginia Georgia Southern (8) Georgia Southern Alabama (7) Tennessee (7) Alabama (7) Tennessee (7) Alabama (7) Birmingham-Southern Auburn Auburn Mercer Mercer Georgia Marshall Marshall (7) Marshall (7) * Maryland
n n	1975 Ra Date 3/1 3/3 3/3 3/4 3/7 3/8 3/14 3/14 3/14 3/14 3/15 3/15 3/15 3/17 3/19 3/19 3/19 3/19 3/20 3/21 3/23 3/25 3/26 3/28 3/28 3/28 3/28 3/28 3/28	5 (33) St H H H H H A N1 N A A A A A A H H H A H	-10 3 25ti W-L W W W W W W W W W W W W W	Overaa h by C. Score 9-6 26-6 12-3 4-1 13-3 9-2 9-4 4-1 4-8 7-3 1-2 5-4 4-4 3-0 3-2 11-1 10-7 1-4 13-0 3 -6 6 4-1 3 -0 3 -2 11-1 10-7 1-3 13-0 10 10 1 10 10 10 10 10	ollegiate Baseball Opponent Gardner-Webb West Virginia West Virginia Georgia Southern Georgia Southern Alabama (7) Tennessee (7) Alabama (7) Tennessee (7) Alabama (7) Birmingham-Southern Auburn Auburn Mercer Georgia Marshall Marshall (7) * Maryland Saint John's
n n	1975 Ra Jai 3/1 3/3 3/3 3/4 3/7 3/8 3/7 3/14 3/15 3/15 3/15 3/17 3/19 3/19 3/19 3/20 3/21 3/23 3/25 3/26 3/26 3/28 3/21 3/21 3/21 3/21 3/21 3/21 3/21 3/21	5 (33) St H H H H H H A NN A A A A A A H H H A H H	-10 3 25ti W-L W W W W W W W W W W W W W	Overa h by C Score 9-6 12-3 4-1 13-3 9-4 4-1 4-8 7-3 1-2 5-4 6-4 3-0 3-2 11-1 10-7 1-4 13-0 3-6 4-0 3-6 4-0 8-0 8-0 8-0	ollegiate Baseball Opponent Gardner-Webb West Virginia West Virgina Georgia Southern (8) Georgia Southern Alabama (7) Tennessee (7) Tennessee (7) Alabama (7) Birmingham-Southern Auburn Auburn Mercer Georgia Marshall Marshall (7) * Maryland Saint John's Western Carolina
n n	1975 Ra Jai 3/1 3/3 3/3 3/4 3/7 3/8 3/7 3/14 3/15 3/15 3/15 3/17 3/19 3/19 3/19 3/20 3/21 3/23 3/25 3/26 3/28 3/21 3/23 3/25 3/26 3/28 3/21 3/23 3/25 3/26 3/28 3/21 3/23 3/25 3/26 3/28 3/21 3/23 3/25 3/26 3/28 3/21 3/23 3/25 3/26 3/28 3/21 3/25 3/26 3/28 3/21 3/21 3/25 3/26 3/26 3/28 3/21 3/25 3/25 3/26 3/26 3/26 3/26 3/26 3/26 3/26 3/27 3/25 3/26 3/26 3/26 3/26 3/26 3/26 3/26 3/26	33 34 5 1 1 1 1 1 1 1 1 1 1	-10 3 25ti W-L W W W W W W W W W W W W W W W W W W	Overa h by C Score 9-6 12-3 4-1 13-3 9-2 9-4 4-8 7-3 1-2 5-4 6-4 3-0 3-2 11-1 10-7 1-4 13-0 3-6 4-0 3-2 11-1 10-7 1-4 13-0 3-6 6-4 4-0 9-4 4-2 1-4 1-4 1-4 1-4 1-4 1-4 1-4 1-4 1-4 1-4	ollegiate Baseball Opponent Gardner-Webb West Virginia Georgia Southern (8) Georgia Southern Alabama (7) Tennessee (7) Alabama (7) Birmingham-Southern Auburn Auburn Mercer Georgia Marshall Marshall (7) Marshall (7) * Maryland Saint John's Western Carolina * Virginia
n n	1975 Ra Jai 3/1 3/3 3/4 3/17 3/8 3/17 3/19 3/19 3/19 3/19 3/20 3/21 3/21 3/23 3/25 3/26 3/28 3/31 3/28 3/31 4/1 4/4 4/4	33 de St Н Н Н Н Н Н А Л Л А А А А А А Н Н Н Н А Н Н Н Н А Н Н Н Н Н Н Н Н Н Н Н Н Н Н Н Н Н Н 	-10 3 25ti W-L W W W W W W W W W W W W W W W W W W	0veraa h by C Score 9-6 12-3 4-1 13-3 9-2 9-4 4-1 4-8 7-3 1-2 9-4 4-1 4-8 7-3 1-2 9-4 4-1 4-8 7-3 1-5-4 6-4 3-0 3-2 11-1 10-7 1-4 13-0 3-6 6 4-0 8 8-0 8-0 9-2 9-2 4 4-1 1-3 3-2 10-7 10-7 10-7 10-7 10-7 10-7 10-7 10-7	ollegiate Baseball Opponent Gardner-Webb West Virginia Georgia Southern (8) Georgia Southern Alabama (7) Tennessee (7) Alabama (7) Birmingham-Southern Auburn Auburn Auburn Mercer Mercer Georgia Marshall Marshall Marshall (7) * Maryland Saint John's Western Carolina * Virginia
n n	1975 Ra Jate 3/1 3/3 3/4 3/7 3/8 3/7 3/8 3/7 3/1 3/15 3/15 3/15 3/17 3/19 3/20 3/21 3/25 3/26 3/26 3/28 3/31 4/1 4/4 4/5 4/6	33 34 36 37 37 37 37 37 37 37 37	-10 3 25ti W W W W W U U W L W U W W W U U W W W U U W U W	0veraa h by C. Score 9-6 12-3 4-1 13-3 9-2 9-4 4-1 4-8 7-3 1-2 5-4 6-4 3-0 3-2 11-1 10-7 1-4 13-0 3-6 4-0 8-0 4-2 5-4 1-1 1-1 3-6 6-5 1-3	ollegiate Baseball Opponent Gardner-Webb West Virginia Georgia Southern (8) Georgia Southern Georgia Southern Alabama (7) Tennessee (7) Alabama (7) Birmingham-Southern Auburn Auburn Auburn Mercer Georgia Marshall Marshall Marshall Marshall (7) * Maryland Saint John's Western Carolina * Virginia * N.C. State * N.C. State
n n	1975 Ra Date 3/1 3/3 3/3 3/4 3/7 3/8 3/14 3/15 3/15 3/15 3/14 3/14 3/15 3/17 3/19 3/20 3/21 3/23 3/25 3/26 3/28 3/21 4/1 4/4 4/5 4/6 4/8	33 34 5 1 1 1 1 1 1 1 1 1 1	-10 325ti WWWWWWWWWWWWWWWWWWWWWWWWWWWWWWWWWWWW	0veraa h by C. Score 9-6 12-3 4-1 13-3 9-2 9-4 4-1 4-8 7-3 1-2 5-4 4-3 1-2 5-4 4-3 -0 3-2 11-1 10-7 3-6 4-0 8-0 8-0 8-0 8-0 8-0 6-5 1-3 10-3	ollegiate Baseball Opponent Gardner-Webb West Virginia Georgia Southern (8) Georgia Southern Alabama (7) Tennessee (7) Alabama (7) Tennessee (7) Alabama (7) Birmingham-Southern Auburn Auburn Mercer Mercer Georgia Marshall Marshall (7) Marshall (7) * Maryland Saint John's Western Carolina * Virginia * N.C. State Forgia Tech
n n	1975 Ra Jate 3/1 3/3 3/4 3/7 3/8 3/7 3/8 3/7 3/1 3/15 3/15 3/15 3/17 3/19 3/20 3/21 3/25 3/26 3/26 3/28 3/31 4/1 4/4 4/5 4/6	33 34 36 37 37 37 37 37 37 37 37	-10 125t W W W W W W U L W L W W W W W L W L W W W W	0veraa h by C. Score 9-6 12-3 4-1 13-3 9-2 9-4 4-1 4-8 7-3 1-2 5-4 6-4 3-0 3-2 11-1 10-7 1-4 13-0 3-6 4-0 8-0 4-2 5-4 1-1 1-1 3-6 6-5 1-3	ollegiate Baseball Opponent Gardner-Webb West Virginia West Virginia Georgia Southern (8) Georgia Southern Alabama (7) Tennessee (7) Alabama (7) Birmingham-Southern Auburn Auburn Mercer Georgia Marshall Marshall (7) * Maryland Saint John's Western Carolina * Virginia * N.C. State Georgia Tech * North Carolina (7)
n n	1975 Ra Date 3/1 3/3 3/3 3/4 3/7 3/8 3/14 3/15 3/15 3/15 3/14 3/14 3/15 3/17 3/19 3/20 3/21 3/23 3/25 3/26 3/28 3/21 4/1 4/4 4/5 4/6 4/8	33 34 5 1 1 1 1 1 1 1 1 1 1	-10 325ti W-L W W W W W W W W W W W W W W W W W W	0veraa h by C. Score 9-6 12-3 4-1 13-3 9-2 9-4 4-1 4-8 7-3 1-2 5-4 4-3 1-2 5-4 4-3 -0 3-2 11-1 10-7 3-6 4-0 8-0 8-0 8-0 8-0 8-0 6-5 1-3 10-3	ollegiate Baseball Opponent Gardner-Webb West Virginia Georgia Southern (8) Georgia Southern Alabama (7) Tennessee (7) Alabama (7) Tennessee (7) Alabama (7) Birmingham-Southern Auburn Auburn Mercer Mercer Georgia Marshall Marshall (7) Marshall (7) * Maryland Saint John's Western Carolina * Virginia * N.C. State Forgia Tech
n n	1975 Ra Date 3/1 3/3 3/3 3/4 3/7 3/8 3/14 3/14 3/14 3/15 3/15 3/15 3/17 3/19 3/19 3/19 3/19 3/19 3/19 3/12 3/20 3/21 3/23 3/25 3/26 3/28 3/21 3/28 3/21 3/29 3/24 3/21 3/25 3/26 3/26 3/26 3/26 3/26 3/26 3/26 3/26	333 33 34 34 35 1 1 1 1 1 1 1 1 1 1	-10 125t W W W W W W U L W L W W W W W L W L W W W W	Overaa h by C. Score 9-6 12-3 4-1 13-3 9-4 4-1 4-8 7-3 1-2 5-4 4-7 3-0 3-2 11-1 10-7 1-4 13-0 3-6 4-0 8-0 8-0 8-0 8-0 8-0 10-3 10-3 10-3 6-2	ollegiate Baseball Opponent Gardner-Webb West Virginia West Virginia Georgia Southern (8) Georgia Southern Alabama (7) Tennessee (7) Alabama (7) Birmingham-Southern Auburn Auburn Mercer Georgia Marshall Marshall (7) * Maryland Saint John's Western Carolina * Virginia * N.C. State Georgia Tech * North Carolina (7)
n n	1975 Ra Jai 3/1 3/3 3/3 3/4 3/7 3/8 3/14 3/15 3/15 3/15 3/15 3/17 3/19 3/19 3/19 3/19 3/20 3/21 3/23 3/25 3/26 3/26 3/28 3/21 4/1 4/4 4/5 4/6 4/8 4/11 4/11	33 34 34 36 36 36 36 37 37 37 37 37 37 37 37	-10 325ti W-L W W W W W W W W W W W W W W W W W W	Overa h by C Score 9-6 12-3 4-1 13-3 9-4 4-1 4-8 7-3 1-2 5-4 4-7 3-0 3-2 11-1 10-7 1-4 13-0 3-6 4-0 3-6 4-0 3-6 5-5 2 5-2	ollegiate Baseball Opponent Gardner-Webb West Virginia West Virginia Georgia Southern (8) Georgia Southern Alabama (7) Tennessee (7) Tennessee (7) Alabama (7) Birmingham-Southern Auburn Auburn Mercer Georgia Marshall (7) Marshall (7) Marshall (7) Marshall (7) * Maryland Saint John's Western Carolina * Virginia * N.C. State Georgia Tech * North Carolina (7)
n n	1975 Ra Jai 3/1 3/3 3/3 3/4 3/7 3/8 3/1 3/15 3/15 3/15 3/15 3/15 3/17 3/19 3/19 3/19 3/19 3/20 3/21 3/23 3/25 3/26 3/28 3/31 3/25 3/26 3/28 3/31 3/21 3/23 3/25 3/26 3/28 3/21 3/21 3/23 3/25 3/26 3/28 3/21 3/21 3/23 3/25 3/26 3/28 3/21 3/29 3/21 3/21 3/21 3/21 3/21 3/21 3/21 3/21	33 33 34 36 36 36 36 37 36 37 37 37 37 37 37 37 37	-10:125:1 W-L W W W W W W L W L W W W W W L W L W	0veraa h by C Score 9-6 12-3 4-1 13-3 9-2 9-4 4-1 4-8 7-3 1-2 9-2 4-1 4-8 7-3 1-2 5-4 6-4 3-0 3-2 11-1 10-7 1-4 13-0 3-6 6-5 1-3 10-3 6-2 5-2 14-3 8-1 10-3 8-2 10-3 10-3 10-3 10-3 8-2 10-3 10-3 10-3 10-3 10-3 10-3 10-3 10-3	ollegiate Baseball Opponent Gardner-Webb West Virginia Georgia Southern (8) Georgia Southern Alabama (7) Tennessee (7) Alabama (7) Birmingham-Southern Auburn Auburn Auburn Mercer Georgia Marshall Marshall (7) Marshall (7) * Maryland Saint John's Western Carolina * Virginia * N.C. State * N.C. State * N.C. State * North Carolina (7) * North Carolina (7) * South Carolina (7)
	1975 Ra Date 3/1 3/3 3/4 3/7 3/8 3/14 3/15 3/15 3/15 3/15 3/15 3/15 3/17 3/19 3/20 3/21 3/23 3/25 3/26 3/28 3/21 4/1 4/4 4/5 4/8 4/11 4/12 4/12 4/13	33 33 34 36 36 36 36 37 37 37 37 37 37 37 37	-10:125ti W-L W W W W W W L W L W W W W W L W L W	0veraa h by C. 9-6 26-6 39-2 4-1 13-3 9-2 4-1 4-8 7-3 1-2 5-4 4-1 3-0 3-2 11-1 10-7 3-6 4-0 8-0 4-2 5-2 11-3 10-3 6-5 1-3 10-3 6-2 5-2 5-2 14-3 8-1 15-2	ollegiate Baseball Opponent Gardner-Webb West Virginia Georgia Southern (8) Georgia Southern Alabama (7) Tennessee (7) Tennessee (7) Alabama (7) Birmingham-Southern Auburn Auburn Auburn Mercer Georgia Marshall Marshall Marshall Marshall Marshall Marshall (7) * Maryland Saint John's Western Carolina * Virginia * N.C. State * N.C. State * N.C. State Georgia Tech * North Carolina (7) * North Carolina (7) * Duke * Duke
n n	1975 Ra J1 J2 J2 J2 J2 J2 J2 J2 J2 J2 J2 J2 J2 J2	33 33 34 36 36 36 36 37 36 37 37 37 37 37 37 37 37	-10:125:10 WWWWWWWWWWWWWWWWWWWWWWWWWWWWWWWWWWWW	0veraa h by C Score 9-6 12-3 4-1 13-3 9-2 9-4 4-1 4-8 7-3 1-2 9-2 4-1 4-8 7-3 1-2 5-4 6-4 3-0 3-2 11-1 10-7 1-4 13-0 3-6 6-5 1-3 10-3 6-2 5-2 14-3 8-1 10-3 8-2 10-3 10-3 10-3 10-3 8-2 10-3 10-3 10-3 10-3 10-3 10-3 10-3 10-3	ollegiate Baseball Opponent Gardner-Webb West Virginia Georgia Southern (8) Georgia Southern Alabama (7) Tennessee (7) Alabama (7) Birmingham-Southern Auburn Auburn Auburn Mercer Georgia Marshall Marshall (7) Marshall (7) * Maryland Saint John's Western Carolina * Virginia * N.C. State * N.C. State * N.C. State * North Carolina (7) * North Carolina (7) * South Carolina (7)




4/27 H L



4/16	Α	L	2-6	South Carolina
4/18	Α	W	6-3	* Virginia
4/19	А	W	7-2	0
4/20		Ŵ		*Wake Forest
	Α			
4/22	Α	W	18-3	Georgia Tech
4/25	A2	L	2-7	+ North Carolina
4/26	N2	W	15-1	+ Wake Forest
4/26	A2	W	7-6	+ North Carolina
4/27		L		+N.C. State
5/23	A3	L		\$Eastern Michigan
5/24		L		\$Penn State
N1 -	Tusc	aloo	sa, AL;	N2,A2 - Chapel Hill,
NC; N	N3,A	3 - Yp	silanti,	MI; * - ACC game; + -
				NCAA Mideast Re-
giona			- , •	
9.0.10				
1076	5 (36	-15	Over	all; 10–2 ACC, 1st)
19/0	JUJU			
				mpions
		-		eries Participant
Ra	anke	d 5th	ו by Co	llegiate Baseball
Date	St	W-L	Score	Opponent
3/1	н	w	3-0	High Point
3/2	н	w	4-3	High Point (11)
	н	w		Francis Marion
3/3			9-0	
3/5	н	w	6-2	Baptist
3/7	н	W	5-4	James Madison
3/8	Α	L	3-4	Georgia
3/10	Α	W	9-5	Erskine
3/11	н	w		* Maryland
3/13	A	w	6-5	Florida
3/14	A	L	4-5	Florida
3/15	А	L	3-7	Rollins
3/15	А	L	1-3	Stetson (10)
3/16	Α	W	7-6	Rollins
3/17	Α	W	11-3	Florida Southern
3/18	А	L	1-2	Florida Southern
3/19	А	L	2-16	Jacksonville
3/20	A	L	8-15	Georgia Southern
3/20	A	Ŵ	16-12	Georgia Southern
				•
3/22	н	L	1-3	Toledo (14)
3/23	н	L	1-4	Toledo
3/24	н	L	4-6	Toledo
3/25	Α	W	4-1	Newberry
3/27	н	w	10-6	North Carolina-Wilmington
3/28	н	w	10-2	North Carolina-Wilmington
3/31	N1	W	7-5	*Wake Forest
3/31	N1	w	4-2	* Wake Forest
4/2	A	w	10-6	South Carolina
4/3	Â	Ŵ	7-4	*N.C. State
4/4	A	W	8-0	*N.C. State
4/5	Α	W	12-3	Georgia Tech
4/6	н	w	5-2	Georgia
4/8	Α	W	20-7	*Duke
4/9	Α	L	1-10	*Duke
4/10	Α	L	2-3	* North Carolina (10)
4/11	А	W	3-2	* North Carolina (12)
4/12	А	W	12-10	. ,
4/13	н	Ľ	3-4	South Carolina
4/14	A	w	10-3	
				Georgia
4/16	н	w		* Virginia
4/17	н	w		* Virginia
4/18	н	w	8-6	* Maryland
4/04	Α	W	10-4	Wofford
4/21				+ Wake Forest
4/21 4/23	Ĥ	w	2-0	
4/23	н			
4/23 4/24	H H	w	2-1	+ Maryland
4/23 4/24 4/25	H H H	w w	2-1 3-2	+ Maryland + Maryland
4/23 4/24 4/25 5/21	Н Н Н N1	w w W	2-1 3-2 13-2	+ Maryland + Maryland \$ Furman
4/23 4/24 4/25 5/21 5/22	Н Н Н N1 А1	W W W	2-1 3-2 13-2 10-4	+ Maryland + Maryland \$ Furman \$ South Carolina
4/23 4/24 4/25 5/21 5/22 5/24	H H N1 A1 N1	W W W W	2-1 3-2 13-2 10-4 6-2	+ Maryland + Maryland \$ Furman \$ South Carolina \$ Furman
4/23 4/24 4/25 5/21 5/22	Н Н Н N1 А1	W W W	2-1 3-2 13-2 10-4 6-2	+ Maryland + Maryland \$ Furman \$ South Carolina
4/23 4/24 4/25 5/21 5/22 5/24	H H N1 A1 N1 N2	W W W W	2-1 3-2 13-2 10-4 6-2	+ Maryland + Maryland \$ Furman \$ South Carolina \$ Furman ! Auburn
4/23 4/24 4/25 5/21 5/22 5/24 6/11	H H N1 A1 N1 N2 N2	* * * * *	2-1 3-2 13-2 10-4 6-2 9-4	+ Maryland + Maryland \$ Furman \$ South Carolina \$ Furman ! Auburn ! Eastern Michigan (10)
4/23 4/24 4/25 5/21 5/22 5/24 6/11 6/13 6/14	H H N1 A1 N2 N2 N2	W W W W L L	2-1 3-2 13-2 10-4 6-2 9-4 2-3 6-10	+ Maryland + Maryland \$Furman \$South Carolina \$Furman ! Auburn ! Eastern Michigan (10) ! Arizona
4/23 4/24 4/25 5/21 5/22 5/24 6/11 6/13 6/14 N1,A	H H N1 A1 N2 N2 N2 1 - C	W W W W L L olum	2-1 3-2 13-2 10-4 6-2 9-4 2-3 6-10 bia, SC	+ Maryland + Maryland \$Furman \$South Carolina \$Furman ! Auburn ! Eastern Michigan (10) ! Arizona ; N2 - Omaha, NE; * -
4/23 4/24 4/25 5/21 5/22 5/24 6/11 6/13 6/14 N1,A ACC	H H N1 A1 N2 N2 N2 1 - C gam	W W W W L L olum e; + -	2-1 3-2 13-2 10-4 6-2 9-4 2-3 6-10 bia, SC ACC To	+ Maryland + Maryland \$ Furman \$ South Carolina \$ Furman ! Auburn ! Eastern Michigan (10) ! Arizona ; N2 - Omaha, NE; * - burnament; \$ - NCAA
4/23 4/24 4/25 5/21 5/22 5/24 6/11 6/13 6/14 N1,A ACC Atlan	H H N1 A1 N2 N2 N2 1 - C gam	W W W W U L L olum e; + -	2-1 3-2 13-2 10-4 6-2 9-4 2-3 6-10 bia, SC ACC Trinal; ! - C	+ Maryland + Maryland \$ Furman \$ South Carolina \$ Furman ! Auburn ! Eastern Michigan (10) ! Arizona ; N2 - Omaha, NE; * - burnament; \$ - NCAA College World Series;
4/23 4/24 4/25 5/21 5/22 5/24 6/11 6/13 6/14 N1,A ACC Atlan # - nc	H H N1 A1 N2 N2 N2 1 - C gam tic R o-hit,	W W W W U L L olum e; + -	2-1 3-2 13-2 10-4 6-2 9-4 2-3 6-10 bia, SC ACC Trinal; ! - C	+ Maryland + Maryland \$ Furman \$ South Carolina \$ Furman ! Auburn ! Eastern Michigan (10) ! Arizona ; N2 - Omaha, NE; * - burnament; \$ - NCAA
4/23 4/24 4/25 5/21 5/22 5/24 6/11 6/13 6/14 N1,A ACC Atlan	H H N1 A1 N2 N2 N2 1 - C gam tic R o-hit,	W W W W U L L olum e; + -	2-1 3-2 13-2 10-4 6-2 9-4 2-3 6-10 bia, SC ACC Trinal; ! - C	+ Maryland + Maryland \$ Furman \$ South Carolina \$ Furman ! Auburn ! Eastern Michigan (10) ! Arizona ; N2 - Omaha, NE; * - burnament; \$ - NCAA College World Series;
4/23 4/24 4/25 5/21 5/22 5/24 6/11 6/13 6/14 N1,A ACC Atlan # - nc	H H N1 A1 N2 N2 N2 1 - C gam tic R o-hit,	W W W W U L L olum e; + -	2-1 3-2 13-2 10-4 6-2 9-4 2-3 6-10 bia, SC ACC Trinal; ! - C	+ Maryland + Maryland \$ Furman \$ South Carolina \$ Furman ! Auburn ! Eastern Michigan (10) ! Arizona ; N2 - Omaha, NE; * - burnament; \$ - NCAA College World Series;

197	7 (4:	2-10) Ovei	rall;9–1 ACC, 1st)
				eries Participant
Ra			-	ollegiate Baseball
Date	St		Score	Opponent
2/26 2/26	A A	W W	12-2 13-5	Columbus (7) Columbus (7)
3/1	Ĥ	w	10-1	High Point
3/2	н	w	10-0	High Point
3/3	А	W	2-1	Georgia
3/5	н	W	6-0	*Duke
3/8 3/8	н	w	6-2 10-3	James Madison (7)
3/9	н Н	w	3-0	James Madison Mercer
3/10	н	w	8-6	Mercer
3/11	н	w	5-2	Marshall
3/12	А	W	5-2	The Citadel
3/14	A	W W	8-0	Baptist
3/15 3/16	A A	W	3-1 8-6	Baptist Francis Marion
3/17	A	Ŵ	8-0	# North Carolina-Wilmington
3/18	А	W	4-1	North Carolina-Wilmington
3/19	Α	W	11-6	* Wake Forest
3/20	A	W	13-12	* Wake Forest
3/22 3/23	н Н	w w	8-1	Toledo Toledo (7)
3/23	н	w	10-3 6-5	Toledo (7)
3/24	н	w	5-3	Toledo (11)
3/24	н	w	13-0	Toledo (5)
3/26	н	w	3-0	Lewis
3/27	н	w	9-8	Lewis
3/28 4/1	н Н	L L	1-2 3-6	South Carolina Newberry
4/2	н	w	7-3	*N.C. State
4/6	н	w	2-0	Georgia
4/7	н	w	13-0	Erskine
4/8	н	w	8-7	Georgia Tech
4/9	н	W	14-0	* North Carolina
4/10 4/12	H A	W L	9-3 6-7	* North Carolina South Carolina (7)
4/12	A	L	2-7	South Carolina (7)
4/14	A	L	9-12	*Maryland (10)
4/15	А	W	9-6	* Maryland
4/16	A	W	8-3	* Virginia
4/17 4/19	A A	W W	26-4 2-0	* Virginia Wofford (6)
4/19	Ĥ	w	10-3	+ N.C. State
4/23	н	L	4-5	+ Wake Forest
4/24	н	w	14-6	+ N.C. State
4/24	н	L		+ Wake Forest
5/20	N1	W	8-7	
5/21 5/22	A1 41	W L		\$Miami (FL) \$Miami (FL)
5/22		Ŵ		\$Miami (FL)
6/10		L		! Arizona State
6/11	N2	W		! Temple
6/14		. L		! California State-Los Angeles
				N2 - Omaha, NE; + -
				ACC game; \$ - NCAA ollege World Series; #
			game	
1978	3 (39			all; 10–2 ACC, 1st)
Ba	nkor			ampions ollegiate Baseball
Date			Score	
2/25	Α	W	10-4	
2/25	Α	W	9-4	
2/26	A	w	7-6	
2/26 3/4	A A	L L	1-4 2-4	()
3/4 3/5	A	L	2-4 1-3	•
3/5	A	Ŵ	5-2	Georgia Southern (7)
3/7	н	w	7-6	James Madison (7)
3/7	н	W	6-5	James Madison (5)
3/12	н	W	8-1	* Wake Forest
3/13 3/16	H H	w	11-3 14-4	* Wake Forest * Virginia
3/10	н	w	4-3	* Virginia
3/18	A	W	6-1	High Point
3/19	А	W	4-0	*N.C. State



Robert Bonnette had three hits in Clemson's 18-run ninth inning at N.C. State on April 7, 1979. Clemson won the game with an ACC record 41 runs.

3/20	А	W	25-6	* Duke
3/21	Α	W	15-10	* Duke (8)
3/22	Α	L	3-4	East Carolina
3/23	А	W	3-0	East Carolina
3/24	А	L	1-6	* North Carolina
3/28	н	w	3-2	Lewis (12)
3/29	н	w	5-0	Lewis (7)
3/29	н	w	1-0	Lewis (7)
3/30	н	w	10-2	Lewis
4/1	А	W	10-2	South Carolina
4/2	А	L	6-10	South Carolina
4/3	н	w	12-3	Western Carolina
4/4	А	L	2-4	Mercer (7)
4/4	А	L	4-7	Mercer (7)
4/5	А	W	11-6	Georgia (7)
4/5	А	L	5-6	Georgia (7)
4/6	н	w	3-2	Baptist (7)
4/6	н	w	10-3	Baptist (7)
4/7	А	W	13-9	Georgia Tech
4/8	н	w	5-1	Howard (7)
4/8	н	w	15-7	Howard (7)
4/9	н	w	7-6	Howard
4/10	н	L	1-3	Francis Marion
4/12	А	W	6-1	
4/13	н	L	1-2	Georiga Tech
4/15	н	w	17-8	* Maryland
4/16	н	w	8-7	* Maryland
4/17	А	L	9-10	
4/18	А	W	2-1	()
4/22	н	W	12-1	
4/23	н	W		+ Duke
4/24	н	W		+ Wake Forest
4/28	н	W	7-6	, . .
4/29	н	W	4-3	, . .
4/30	н	W	11-4	
5/19	A1	W		\$Miami (FL)
5/20	N1	L		\$Marshall
	A1	L		\$Miami (FL)
				ACC game; + - ACC
				A Atlantic Regional; †
- Wilh	elm'	s 50	0th vict	ory
1070				
1979	(40	1-15	ouver	all;10–1 ACC,1st)

ACC Champions								
Ra	Ranked 9th by Collegiate Baseball							
Date	St	W-L	Score	Opponent				
2/23	А	L	5-17	Florida				
2/26	Α	W	5-0	Valdosta State (7)				
2/26	Α	W	6-2	Valdosta State (7)				
2/28	н	w	12-2	Georgia				
3/3	н	w	2-1	High Point (7)				
3/3	н	w	6-2	High Point (7)				
3/6	н	w	2-1	East Carolina				
3/7	н	w	1-0	East Carolina				

3/8 H	w	8-3	Western Carolina
3/10 A	Ľ		Auburn
3/10 A	L	ر ۲ -۲ ۱-10 #/	
	L		
			Columbus (7)
	W		Columbus (7)
3/14 H			Duke
3/15 H	W		Duke
3/17 A	W		Francis Marion
3/18 A	W		North Carolina-Wilmington
3/19 A	W		North Carolina-Wilmington
3/20 A	W	10-3 -	The Citadel
3/21 A	W	6-1	The Citadel
3/22 A	W 1	7-10 I	Baptist
3/24 A	W	3-1	South Carolina
3/25 A	L	6-7	South Carolina
3/27 H	w	6-5 *	North Carolina
3/28 H	w		North Carolina
3/31 H	w		N.C. State
4/1 A	w		Western Carolina
4/5 H	w		Howard
4/7 A			N.C. State
4/7 A 4/8 A	W		Wake Forest (16)
4/9 A	W		Wake Forest
4/10 H			Erskine
4/11 A	W		Georgia Tech
4/14 H	W		South Carolina
4/15 H	w		South Carolina
4/16 A			Georgia
4/18 H			Georgia Tech
4/21 H		8-10 (Georgia Southern
4/22 H	w	1-0 (Georgia Southern (8)
4/22 H	L 1	0-12 (Georgia Southern (8)
4/25 A	W	10-4 *	Virginia
4/28 A	W	5-3 *I	Maryland (7)
4/28 A	L		Maryland (7)
5/5 A	w		Appalachian State
5/6 A			Appalachian State
5/7 A			Virginia Tech
5/8 A			James Madison
5/9 A			James Madison
5/10 A	L		James Madison
	Ŵ		
			East Tennessee State
• / · = · · ·			East Tennessee State
5/18 N1	W		Georgia Southern
5/19 A1	L		Miami (FL)
5/20 N1	w		Georgia Southern
5/20 A1	L _		Viami (FL)
			C game; \$ - NCAA
Atlantic R	egiona	l; # - no	-hit game
1980 (3			l; 6–5 ACC, 3rd)
		C Cham	
			es Participant
			egiate Baseball
Date St	W-L S		Opponent
2/21 H	w	8-0 I	Erskine
2/22 A	L		Valdosta State
2/23 A	L		Florida
2/25 A	L	0-6 I	Florida
2/27 H	w	22-7	Georgia
2/28 H	w	10-2	Western Carolina
3/1 A	W		Georgia
3/7 H	L		East Tennessee State
3/9 H	L		East Tennessee State (11)
3/9 H	w		East Tennessee State (7)
3/10 H	w		North Carolina-Wilmington (7)
3/10 H	Ľ		North Carolina-Wilmington (7)
3/10 H	w		North Carolina-Wilmington
3/14 H	w		Wake Forest (10)
3/14 п 3/15 А1	W	5-4 10-7 % \$	• •
3/15 A1 3/17 N1			Cincinnati
	W		
3/18 A1		3-2%	
3/19 N1	W		Cornell
3/20 N1	W		Cincinnati
3/21 A1	L	1-5%	
3/22 N1	L		Cornell (10)
3/25 H	w		Ohio State
3/26 H	w		Ohio State
3/27 H	W		Ohio State (7)
3/27 H	w	8-3 (Ohio State (7)







3/31	н	w	12-1	Howard
4/1	н	w	4-2	Howard
		w	18-1	
4/3	н			* Georgia Tech
4/5	н	L	3-14	* North Carolina
4/6	н	L	3-6	* N.C. State
4/7	н	w	3-2	Francis Marion
4/9	А	L	10-12	* Georgia Tech
4/10	Α	W	14-8	Western Carolina
4/11	Α	L	4-5	* Wake Forest
4/12	А	L	3-4	* North Carolina
4/15	н	w	9-3	South Carolina
4/16	н	w	4-3	South Carolina
4/17	н	w	3-1	* Virginia
4/18	н	w	6-5	* Virginia
		w		-
4/19	н		1-0	* Maryland
4/20	н	w		* Maryland
4/22	N2	W		+Wake Forest
4/24	N2	W		+ Maryland
4/25	A2	W	5-4	+N.C. State
4/26	N2	W	12-3	+ North Carolina
5/3	н	L	2-4	Virginia Tech
5/4	н	w	8-0	Virginia Tech
5/5	A	w	13-3	Georgia Southern
5/6	A	Ŵ	10-8	Georgia Southern (10)
	A	L		• • • •
5/7		_	5-14	Georgia Southern
5/8	A	L	7-13	Tennessee
5/9	А	W	11-3	Tennessee
5/10	А	L	1-6	South Carolina
5/11	Α	L	1-4	South Carolina
5/22	н	w	22-4	\$ East Tennessee State
5/24	н	w	6-2	\$ South Carolina
5/25	н	w		\$South Carolina
5/31	N3	L		! Miami (FL)
6/1	N3	L		!California
				FL; N2,A2 - Raleigh,
				; * - ACC game; % -
				ACC Tournament; \$ -
NCA/	A Atla	antic	Region	al; ! - College World
Serie	s; # ·	 perf 	ect, no-	-hit, no-run game
1981	(34	-24	0veral	ll; 10–4 ACC, T–1st)
1981	(34			ll;10-4 ACC, T-1st) Impions
1 981 Date	(34 St	A		
Date		A	CC Cha Score	opponent
Date 2/20	St A	AC W-L W	CC Cha Score 6-0	mpions Opponent The Citadel
Date 2/20 2/21	St A A	W-L W W	CC Cha Score 6-0 6-3	Opponent The Citadel The Citadel
Date 2/20 2/21 2/26	St A A A	W-L W W L	CC Cha Score 6-0 6-3 1-8	mpions Opponent The Citadel The Citadel Florida
Date 2/20 2/21 2/26 2/27	St A A A A	W-L W W L L	CC Cha Score 6-0 6-3 1-8 4-5	mpions Opponent The Citadel The Citadel Florida Florida
Date 2/20 2/21 2/26 2/27 2/28	St A A A A A	W-L W W L L L	CC Cha Score 6-0 6-3 1-8 4-5 8-9	mpions Opponent The Citadel The Citadel Florida Florida Florida State
Date 2/20 2/21 2/26 2/27 2/28 3/1	St A A A A A A	A (W-L W U L L L	CC Cha Score 6-0 6-3 1-8 4-5 8-9 7-11	mpions Opponent The Citadel The Citadel Florida Florida Florida State Florida State
Date 2/20 2/21 2/26 2/27 2/28 3/1 3/2	St A A A A A A A	A (W -L W U L L L L L	CC Cha Score 6-0 6-3 1-8 4-5 8-9 7-11 4-7	mpions Opponent The Citadel The Citadel Florida Florida Florida State Florida State Valdosta State
Date 2/20 2/21 2/26 2/27 2/28 3/1 3/2 3/3	St A A A A A A A A	A (W-L W U L L L	CC Cha Score 6-0 6-3 1-8 4-5 8-9 7-11 4-7 6-1	mpions Opponent The Citadel The Citadel Florida Florida Florida State Florida State
Date 2/20 2/21 2/26 2/27 2/28 3/1 3/2	St A A A A A A A	A (W -L W U L L L L L	CC Cha Score 6-0 6-3 1-8 4-5 8-9 7-11 4-7	mpions Opponent The Citadel The Citadel Florida Florida Florida State Florida State Valdosta State
Date 2/20 2/21 2/26 2/27 2/28 3/1 3/2 3/3	St A A A A A A A A	A (W -L W W L L L L W	CC Cha Score 6-0 6-3 1-8 4-5 8-9 7-11 4-7 6-1	mpions Opponent The Citadel The Citadel Florida Florida Florida State Valdosta State Valdosta State
Date 2/20 2/21 2/26 2/27 2/28 3/1 3/2 3/3 3/3	St A A A A A A A A A A A A A A A A A A A	AC W-L W W L L L L W W	CC Cha Score 6-0 6-3 1-8 4-5 8-9 7-11 4-7 6-1 19-16	mpions Opponent The Citadel The Citadel Florida Florida State Florida State Valdosta State Georgia
Date 2/20 2/21 2/26 2/27 2/28 3/1 3/2 3/3 3/5 3/6 3/7	St A A A A A A A A H	AC W-L W W L L L L W W W W	CC Cha Score 6-0 6-3 1-8 4-5 8-9 7-11 4-7 6-1 19-16 7-6 16-1	mpions Opponent The Citadel The Citadel Florida Florida State Florida State Valdosta State Valdosta State Georgia Western Carolina (10) Appalachian State
Date 2/20 2/21 2/26 2/27 2/28 3/1 3/2 3/3 3/5 3/6 3/7 3/8	St A A A A A A A A H H	A W - L W W L L L L U W W W W L	CC Cha Score 6-0 6-3 1-8 4-5 8-9 7-11 4-7 6-1 19-16 7-6 16-1 4-10	mpions Opponent The Citadel The Citadel Florida Florida Florida State Florida State Valdosta State Valdosta State Georgia Western Carolina (10) Appalachian State Appalachian State
Date 2/20 2/21 2/26 2/27 2/28 3/1 3/2 3/3 3/5 3/6 3/7 3/8 3/9	St A A A A A A A A H H H	A(w-L W W L L L U W W W W W W W W W W W W	CC Cha Score 6-0 6-3 1-8 4-5 8-9 7-11 4-7 6-1 19-16 7-6 16-1 4-10 18-3	mpions Opponent The Citadel The Citadel Florida Florida State Florida State Valdosta State Valdosta State Valdosta State Georgia Western Carolina (10) Appalachian State Appalachian State Marshall
Date 2/20 2/21 2/26 2/27 2/28 3/1 3/2 3/3 3/5 3/6 3/7 3/8 3/9 3/10	St A A A A A A A H H H H	A(W-L W W L L L L W W W M L W W W W W M M M W W W W W W W W W W W W W	CC Cha Score 6-0 6-3 1-8 4-5 8-9 7-11 4-7 6-1 19-16 7-6 16-1 4-10 18-3 2-0	mpions Opponent The Citadel The Citadel Florida Florida State Florida State Valdosta State Valdosta State Valdosta State Georgia Western Carolina (10) Appalachian State Appalachian State Marshall Howard
Date 2/20 2/21 2/26 2/27 2/28 3/1 3/2 3/3 3/5 3/6 3/7 3/8 3/9 3/10 3/11	St A A A A A A A A H H H H H	AC W-L W W L L L L W W W W W W W W W W W W W	CC Cha Score 6-0 6-3 1-8 4-5 8-9 7-11 4-7 6-1 19-16 7-6 16-1 4-10 18-3 2-0 15-1	Impions Opponent The Citadel The Citadel Florida Florida State Florida State Valdosta State Valdosta State Valdosta State Georgia Western Carolina (10) Appalachian State Appalachian State Marshall Howard Howard
Date 2/20 2/21 2/26 2/27 2/28 3/1 3/2 3/3 3/5 3/6 3/7 3/8 3/9 3/10 3/11 3/12	St A A A A A A A A H H H H H H H	AC W-L W W L L L L U W W W L V L L L U W W W W W W W W W W W W W W W W	CC Cha Score 6-0 6-3 1-8 4-5 8-9 7-11 4-7 6-1 19-16 7-6 16-1 4-10 18-3 2-0 15-1 7-4	mpions Opponent The Citadel The Citadel Florida Florida State Florida State Valdosta State Valdosta State Georgia Western Carolina (10) Appalachian State Marshall Howard * Duke
Date 2/20 2/21 2/26 2/27 2/28 3/1 3/2 3/3 3/5 3/6 3/7 3/8 3/9 3/10 3/11 3/12 3/13	St A A A A A A A H H H H H H H H H H	AC W-L W W L L L L W W W W L W W W W W W W W W W W W W W W W W W W	CC Cha Score 6-0 6-3 1-8 4-5 8-9 7-11 4-7 6-1 19-16 7-6 16-1 4-10 18-3 2-0 15-1 7-4 8-7	Impions Opponent The Citadel The Citadel Florida Florida State Florida State Valdosta State Valdosta State Valdosta State Georgia Western Carolina (10) Appalachian State Marshall Howard Howard * Duke * Duke
Date 2/20 2/21 2/26 2/27 2/28 3/1 3/2 3/3 3/5 3/6 3/7 3/8 3/9 3/10 3/11 3/12 3/13 3/14	St A A A A A A A H H H H H H H H A	A (W - L) W V L L L L V W W W L W W W W W W W W W W W W W W W W W W	CC Cha Score 6-0 6-3 1-8 4-5 8-9 7-11 4-7 6-1 19-16 7-6 16-1 4-10 18-3 2-0 15-1 7-4 8-7 9-5	Impions Opponent The Citadel The Citadel Florida Florida State Florida State Valdosta State Valdosta State Valdosta State Georgia Western Carolina (10) Appalachian State Marshall Howard Howard * Duke * Duke * Winthrop
Date 2/20 2/21 2/26 2/27 2/28 3/1 3/2 3/3 3/5 3/6 3/7 3/8 3/9 3/10 3/11 3/12 3/13 3/14 3/15	St A A A A A A A A H H H H H H H A A	A (w-L) W W U L L L L W W W W L W W W W W W W W W W W W W W W W W W W	CC Cha Score 6-0 6-3 1-8 4-5 8-9 7-11 4-7 6-1 19-16 7-6 16-1 4-10 18-3 2-0 15-1 7-4 8-7 9-5 10-2	Impions Opponent The Citadel The Citadel Florida Florida State Florida State Valdosta State Valdosta State Valdosta State Georgia Western Carolina (10) Appalachian State Marshall Howard Howard * Duke * Duke Winthrop Francis Marion
Date 2/20 2/21 2/26 3/1 3/2 3/3 3/5 3/6 3/7 3/8 3/9 3/10 3/11 3/12 3/13 3/14 3/15 3/16	St A A A A A A A A H H H H H H H H A A A	A (w-L) W W U L L L L V W W W L W W W W V L L L L V W W W L W W W W V L	CC Cha Score 6-0 6-3 1-8 4-5 8-9 7-11 4-7 6-1 19-16 7-6 16-1 18-3 2-0 15-1 7-4 8-7 9-5 10-2 8-9	Impions Opponent The Citadel The Citadel Florida Florida State Florida State Valdosta State Valdosta State Valdosta State Georgia Western Carolina (10) Appalachian State Appalachian State Marshall Howard + Duke * Duke Winthrop Francis Marion North Carolina-Wilmington
Date 2/20 2/21 2/26 2/27 2/28 3/1 3/2 3/3 3/5 3/6 3/7 3/8 3/9 3/10 3/11 3/12 3/13 3/14 3/15	St A A A A A A A A H H H H H H H A A	A (w-L) W W U L L L L W W W W L W W W W W W W W W W W W W W W W W W W	CC Cha Score 6-0 6-3 1-8 4-5 8-9 7-11 4-7 6-1 19-16 7-6 16-1 4-10 18-3 2-0 15-1 7-4 8-7 9-5 10-2	Impions Opponent The Citadel The Citadel Florida Florida State Florida State Valdosta State Valdosta State Valdosta State Georgia Western Carolina (10) Appalachian State Marshall Howard Howard * Duke * Duke Winthrop Francis Marion
Date 2/20 2/21 2/26 3/1 3/2 3/3 3/5 3/6 3/7 3/8 3/9 3/10 3/11 3/12 3/13 3/14 3/15 3/16	St A A A A A A A A H H H H H H H H A A A	A (w-L) W W U L L L L V W W W L W W W W V L L L L V W W W L W W W W V L	CC Cha Score 6-0 6-3 1-8 4-5 8-9 7-11 4-7 6-1 19-16 7-6 16-1 18-3 2-0 15-1 7-4 8-7 9-5 10-2 8-9	Impions Opponent The Citadel The Citadel Florida Florida State Florida State Valdosta State Valdosta State Valdosta State Georgia Western Carolina (10) Appalachian State Appalachian State Marshall Howard + Duke * Duke Winthrop Francis Marion North Carolina-Wilmington
Date 2/20 2/21 2/28 3/1 3/2 3/3 3/5 3/6 3/7 3/8 3/9 3/10 3/11 3/12 3/13 3/14 3/15 3/16 3/17	St A A A A A A A A H H H H H H H A A A A	A (w-L) W W L L L L W W W V L V V V V V V V V V L V V V V V V V	CC Cha Score 6-0 6-3 1-8 4-5 8-9 7-11 4-7 6-1 19-16 7-6 16-1 19-16 7-6 16-1 18-3 2-0 15-1 7-4 8-5 10-2 8-9 3-2	Impions Opponent The Citadel The Citadel Florida Florida State Florida State Valdosta State Valdosta State Valdosta State Georgia Western Carolina (10) Appalachian State Appalachian State Marshall Howard Howard * Duke * Duke * Duke * Duke * Duke * Mintrop Francis Marion North Carolina-Wilmington North Carolina-Wilmington (10)
Date 2/20 2/21 2/26 3/1 3/2 3/3 3/5 3/6 3/7 3/8 3/9 3/10 3/11 3/12 3/13 3/14 3/15 3/16 3/17 3/18	St A A A A A A A H H H H H H H H A A A A A	A (w-L) W W L L L L W W W V L V V W V V L L L V W W V V V V V V V V V V V V V V	CC Cha Score 6-0 6-3 1-8 4-5 8-9 7-11 4-7 6-1 6-16 16-1 7-6 16-1 4-10 18-3 2-0 15-1 7-4 8-7 9-5 10-2 8-9 3-2 14-4	Impions Opponent The Citadel The Citadel Florida Florida State Florida State Valdosta State Valdosta State Valdosta State Georgia Western Carolina (10) Appalachian State Marshall Howard Howard * Duke * Duke * Unke * Duke * Duke * Duke * Duke * Duke * Duke * Duke * Duke * Carolina-Wilmington North Carolina-Wilmington (10) East Carolina
Date 2/20 2/21 2/28 3/1 3/2 3/3 3/5 3/6 3/7 3/8 3/9 3/10 3/11 3/12 3/13 3/14 3/15 3/16 3/17 3/18 3/19	St A A A A A A A A H H H H H H H H A A A A A A	AC W - L W W L L L L V W V V L V V V V V V V V V L V V L V V L V V L	CC Cha Score 6-0 6-3 1-8 4-5 8-9 7-11 4-7 6-1 19-16 7-6 16-1 7-6 16-1 16-1 16-1 16-1 16-1 16-1 7-6 16-1 7-6 16-3 7-6 16-1 7-6 16-3 7-6 16-1 7-6 16-1 7-6 16-1 7-6 16-1 7-6 16-1 7-6 16-1 7-6 16-1 7-6 16-1 7-6 16-1 7-6 16-1 7-6 16-1 7-6 16-1 16-1 7-6 16-1 17-6 16-1 17-6 16-1 17-6 16-1 17-6 16-1 17-6 16-1 17-6 17-6 17-7 17-7 17-7 17-7 17-7 17-7 17-7 17-7 17-7 17-7 17-7 17-7 17-7 17-7 17-7 17-7 17-7 17-7 17-7 17-7 17-7 17-7 17-7 17-7 17-7 17-7 17-7 17-7 17-7 17-7 17-7 17-7 17-7 17-7 17-7 17-7 17-7 17-7 17-7 17-7 17-7 17-7 17-7 17-7 17-7 17-7 17-7 17-7 17-7 17-7 17-7 17-7 17-7 17-7 17-7 17-7 17-7 17-7 17-7 17-7 17-7 17-7 17-7 17-7 17-7 17-7 17-7 17-7 17-7 17-7 17-7 17-7 17-7 17-7 17-7 17-7 17-7 17-7 17-7 17-7 17-7 17-7 17-7 17-7 17-7 17-7 17-7 17-7 17-7 17-7 17-7 17-7 17-7 17-7 17-7 17-7 17-7 17-7 17-7 17-7 17-7 17-7 17-7 17-7 17-7 17-7 17-7 17-7 17-7 17-7 17-7 17-7 17-7 17-7 17-7 17-7 17-7 17-7 17-7 17-7 17-7 17-7 17-7 17-7 17-7 17-7 17-7 17-7 17-7 17-7 17-7 17-7 17-7 17-7 17-7 17-7 17-7 17-7 17-7 17-7 17-7 17-7 17-7 17-7 17-7 17-7 17-7 17-7 17-7 17-7 17-7 17-7 17-7 17-7 17-7 17-7 17-7 17-7 17-7 17-7 17-7 17-7 17-7 17-7 17-7 17-7 17-7 17-7 17-7 17-7 17-7 17-7 17-7 17-7 17-7 17-7 17-7 17-7 17-7 17-7 17-7 17-7 17-7 17-7 17-7 17-7 17-7 17-7 17-7 17-7 17-7 17-7 17-7 17-7 17-7 17-7 17-7 17-7 17-7 17-7 17-7 17-7 17-7 17-7 17-7 17-7 17-7 17-7 17-7 17-7 17-7 17-7 17-7 17-7 17-7 17-7 17-7 17-7 17-7 17-7 17-7 17-7 17-7 17-7 17-7 17-7 17-7 17-7 17-7 17-7 17-7 17	Impions Opponent The Citadel The Citadel Florida Florida Florida State Valdosta State Valdosta State Valdosta State Valdosta State Georgia Western Carolina (10) Appalachian State Marshall Howard Howard * Duke * Duke * Unithrop Francis Marion North Carolina-Wilmington North Carolina
Date 2/20 2/21 2/28 3/1 3/2 3/3 3/5 3/6 3/7 3/8 3/9 3/10 3/11 3/12 3/13 3/14 3/15 3/16 3/17 3/18 3/19 3/20 3/21	St A A A A A A A A H H H H H H H H A A A A A A A	AC W U U U U U U U U W W W U U U U U W W W U W W U U W W U U U W W U U U W W U U U W W U U U W W U U U W W U U U W W U U U U U U U U U U	CC Cha Score 6-0 6-3 1-8 4-5 8-9 7-11 4-7 6-1 19-16 7-6 16-1 4-10 18-3 2-0 15-1 7-4 8-7 9-5 10-2 8-9 3-2 14-4 1-4 6-7	Impions Opponent The Citadel The Citadel Florida Florida State Florida State Valdosta State Valdosta State Valdosta State Georgia Western Carolina (10) Appalachian State Appalachian State Marshall Howard Howard Howard Howard * Duke * Duke * Duke * Winthrop Francis Marion North Carolina-Wilmington North Carolina-Wilmington (10) East Carolina East Carolina
Date 2/20 2/21 2/28 3/1 3/2 3/3 3/5 3/6 3/7 3/8 3/9 3/10 3/11 3/12 3/13 3/14 3/15 3/16 3/17 3/18 3/19 3/20 3/21 3/23	S A A A A A A A A H H H H H H H H A A A A A A A H	AC W = V = V = V = V = V = V = V = V = V =	CC Cha Score 6-0 6-3 1-8 4-5 8-9 7-11 4-7 6-1 19-16 7-6 16-1 19-76 7-6 16-1 4-10 18-3 2-0 15-1 7-4 8-7 9-5 10-2 8-9 3-2 14-4 1-4 6-7 7-10 4-2	Impions Opponent The Citadel The Citadel Florida Florida State Florida State Valdosta State Valdosta State Valdosta State Georgia Western Carolina (10) Appalachian State Appalachian State Marshall Howard Howard * Duke * Duke * Uke * Uke * Uke * Marshall Howard Howard Howard * Duke * Nuthe State Carolina East Carolina * Wake Forest * North Carolina
Date 2/20 2/21 2/28 3/1 3/2 3/3 3/5 3/6 3/7 3/8 3/9 3/10 3/11 3/12 3/13 3/14 3/15 3/16 3/17 3/18 3/17 3/18 3/19 3/21 3/21 3/21 3/23 3/24	544444444444444444444444444444444444444	A (W) × × × × × × × × × × × × × × × × × × ×	CC Cha Score 6-0 6-3 1-8 4-5 8-9 7-11 4-7 19-16 16-1 7-6 16-1 7-6 16-1 4-10 18-3 7-6 16-1 7-6 16-1 7-6 8-7 9-5 10-2 8-9 3-2 14-4 1-4 6-7 7-10 7-2 8-9 7-11 4-7 7-7 7-7 7-7 7-7 7-7 7-7 7-7 7-7 7-7	mpions Opponent The Citadel The Citadel Florida Florida State Florida State Valdosta State Valdosta State Valdosta State Valdosta State Valdosta State Mestern Carolina (10) Appalachian State Appalachian State Marshall Howard * Duke * Duke * Duke * Duke * Duke * North Carolina Noth Carolina Wilmington Noth Carolina Wilmington Noth Carolina & Wake Forest * North Carolina Ohio State Ohio State (11)
Date 2/20 2/21 2/28 3/1 3/2 3/3 3/5 3/6 3/7 3/8 3/9 3/10 3/11 3/12 3/13 3/14 3/15 3/16 3/17 3/18 3/19 3/20 3/21 3/23 3/24 3/25	544444444444444444444444444444444444444	4 6 1 4 5 5 4 5 5 5 5 5 5 5 5 5 5	CC Cha Score 6-0 6-3 1-8 4-5 8-9 7-11 4-7 6-16 16-1 7-6 17-6 1	Impions Opponent The Citadel The Citadel Florida Florida State Florida State Valdosta State North Carolina-Wilmington North Carolina-Wilmington North Carolina-Wilmington North Carolina-Wilmington North Carolina-Wilmington North Carolina-Wilmington North Carolina-Wilmington North Carolina-Wilmington North Carolina-Wilmington North Carolina-Wilmington State Carolina Chio State Ohio State (11) Tennessee
Date 2/20 2/21 2/28 3/1 3/2 3/3 3/5 3/6 3/7 3/8 3/9 3/10 3/11 3/12 3/13 3/14 3/15 3/16 3/17 3/18 3/17 3/18 3/19 3/20 3/21 3/23 3/24 3/25 3/26	544444444444444444444444444444444444444	A (W) × × × × × × × × × × × × × × × × × × ×	CC Cha Score 6-0 6-3 1-8 4-5 8-9 7-11 4-7 6-1 19-16 7-6 16-1 4-10 18-3 2-0 15-1 7-4 8-7 9-5 10-2 8-9 3-2 14-4 1-4 6-7 7-10 4-2 7-10 4-2 7-10 4-2 7-10 4-5 7-10 4-7 7-10 4-7 7-10 4-7 7-10 4-7 7-10 4-7 7-10 4-7 7-10 4-7 7-10 7-10 7-10 7-10 7-10 7-10 7-10 7-10 7-10 7-10 7-10 7-10 7-10 7-10 7-10 7-10 7-10 7-10 7-10 7-10 7-10 7-10 7-10 7-10 7-10 7-10 7-10 7-10 7-10 7-10 7-10 7-10 7-10 7-10 7-10 7-10 7-10 7-10 7-10 7-10 7-10 7-10 7-10 7-10 7-10 7-10 7-10 7-10 7-10 7-10 7-10 7-10 7-10 7-10 7-10 7-10 7-10 7-10 7-10 7-10 7-10 7-10 7-10 7-10 7-10 7-10 7-10 7-10 7-10 7-10 7-10 7-10 7-10 7-10 7-10 7-10 7-10 7-10 7-10 7-10 7-10 7-10 7-10 7-10 7-10 7-10 7-10 7-10 7-10 7-10 7-10 7-10 7-10 7-10 7-10 7-10 7-10 7-10 7-10 7-10 7-10 7-10 7-10 7-10 7-10 7-10 7-10 7-10 7-10 7-10 7-10 7-10 7-10 7-10 7-10 7-10 7-10 7-10 7-10 7-10 7-10 7-10 7-10 7-10 7-10 7-10 7-10 7-10 7-10 7-10 7-10 7-10 7-10 7-10 7-10 7-10 7-10 7-10 7-10 7-10 7-10 7-10 7-10 7-10 7-10 7-10 7-10 7-10 7-10 7-10 7-10 7-10 7-10 7-10 7-10 7-10 7-10 7-10 7-10 7-10 7-10 7-10 7-10 7-10 7-10 7-10 7-10 7-10 7-10 7-10 7-10 7-10 7-10 7-10 7-10 7-10 7-10 7-10 7-10 7-10 7-10 7-10 7-10 7-10 7-10 7-10 7-10 7-10 7-10 7-10 7-10 7-10 7-10 7-10 7-10 7-10 7-10 7-10 7-10 7-10 7-10 7-10 7-10 7-10 7-10 7-10 7-10 7-10 7-10 7-10 7-10 7-10 7-10 7-10 7-10 7-10 7-10 7-10 7-10 7-10 7-10 7-10 7-10 7-10 7-10 7-10 7-10 7-10 7-10 7-10 7-10 7-10 7-10 7-10 7-10 7-10 7-10 7-10 7-10 7-10 7-10 7-10 7-10 7-10 7-10 7-10 7-10 7 7-10 7 7 7 7 7 7 7 7	Impions Opponent The Citadel The Citadel Florida Florida Florida State Valdosta State Valdosta State Valdosta State Valdosta State Valdosta State Valdosta State Appalachian State Appalachian State Marshall Howard + Duke * Duke * Duke * Duke * Winthrop Francis Marion North Carolina Wilmington North Carolina East Carolina East Carolina * Wake Forest * North Carolina Ohio State Ohio State Tennessee Tennessee
Date 2/20 2/21 2/28 3/1 3/2 3/3 3/5 3/6 3/7 3/8 3/9 3/10 3/11 3/12 3/13 3/14 3/15 3/16 3/16 3/17 3/18 3/14 3/15 3/16 3/16 3/11 3/12 3/13 3/24 3/25 3/26 3/27	5 ~ ~ ~ ~ ~ ~ ~ ~ ~ ~ ~ 	4 № № ↓ ↓ ↓ ↓ ↓ ♥ № № ↓ ♥ ♥ ♥ ♥ ♥ ♥ ♥ ♥ ↓ ↓ ↓ ↓ ♥ ↓ ♥ ↓ ♥ 	CC Cha Score 6-0 6-3 1-8 4-5 8-9 7-11 4-7 6-1 19-16 7-6 16-1 7-6 16-1 7-6 16-1 7-6 16-1 7-6 16-1 7-6 16-1 7-6 16-3 7-10 7-4 8-7 9-5 10-2 8-9 3-2 14-4 1-4 6-7 7-10 4-2 7-10 4-2 7-10 4-2 7-10 7-10 7-10 7-10 7-10 7-10 7-10 7-10 7-10 7-10 7-10 7-10 7-10 7-10 7-10 7-10 7-10 7-10 7-10 7-10 7-10 7-10 7-10 7-10 7-10 7-10 7-10 7-10 7-10 7-10 7-10 7-10 7-10 7-10 7-10 7-10 7-10 7-10 7-10 7-10 7-10 7-10 7-10 7-10 7-10 7-10 7-10 7-10 7-10 7-10 7-10 7-10 7-10 7-10 7-10 7-10 7-10 7-10 7-10 7-10 7-10 7-10 7-10 7-10 7-10 7-10 7-10 7-10 7-10 7-10 7-10 7-10 7-10 7-10 7-10 7-10 7-10 7-10 7-10 7-10 7-10 7-10 7-10 7-10 7-10 7-10 7-10 7-10 7-10 7-10 7-5 7-10 7-5 7-10 7-5 7-10 7-5 7-10 7-5 7-5 7-10 7-5 7-5 7-10 7-5 7-5 7-5 7-5 7-5 7-5 7-5 7-5 7-5 7-5 7-5 7-5 7-5 7-5 7-5 7-5 7-5 7-5 7-5 7-5 7-5 7-5 7-5 7-5 7-5 7-5 7-5 7-5 7-5 7-5 7-5 7-5 7-5 7-5 7-5 7-5 7-5 7-5 7-5 7-5 7-5 7-5 7-5 7-5 7-5 7-5 7-5 7-5 7-5 7-5 7-5 7-5 7-5 7-57-5 7-5 7-5 7-5 7-57-5 7-57-5 7-57-57-57-5 7-57-57-57-57-57-57-57-5	Impions Opponent The Citadel The Citadel Florida Florida State Florida State Valdosta State Valdosta State Valdosta State Valdosta State Georgia Western Carolina (10) Appalachian State Appalachian State Marshall Howard Howard * Duke * Duke * Duke * Duke * Duke * Duke * North Carolina-Wilmington North Carolina-Wilmington Minorese Georgia Southern (11)
Date 2/20 2/21 2/28 3/1 3/2 3/3 3/5 3/6 3/7 3/8 3/9 3/10 3/11 3/12 3/13 3/14 3/15 3/16 3/17 3/18 3/14 3/15 3/16 3/17 3/18 3/19 3/20 3/21 3/23 3/24 3/25 3/26 3/27 3/28	5 ~ ~ ~ ~ ~ ~ ~ ~ ~ ~ ~ . ~	4 4 8 4 4 4 4 4 4 4 4 4 4	CC Cha Score 6-0 6-3 1-8 4-5 8-9 7-11 4-7 6-1 19-16 7-6 16-1 4-10 18-3 2-0 15-1 7-4 8-7 9-5 10-2 8-9 3-2 14-4 6-7 7-10 4-2 7-8 3 4-10 6-7 7-10 4-2 7-8 3 4-10 6-7 7-10 6-7 7-10 7-10 7-10 7-10 7-10 7-10 7-10 7-	Impions Opponent The Citadel The Citadel Florida Florida State Florida State Valdosta State Valdosta State Valdosta State Valdosta State Georgia Western Carolina (10) Appalachian State Appalachian State Marshall Howard Howard * Duke * Duke * Duke * Duke * Duke * Duke * Minthrop Francis Marion Noth Carolina-Wilmigton Noth Carolina-Wilmigton Noth Carolina-Wilmigton Noth Carolina-Wilmigton Noth Carolina-Wilmigton Noth Carolina-Wilmigton Noth Carolina-Wilmigton Noth Carolina East Carolina * Wake Forest * North Carolina Ohio State Ohio State Georgia Southern (11) Georgia Southern
Date 2/20 2/21 2/28 3/1 3/2 3/3 3/5 3/6 3/7 3/8 3/9 3/10 3/11 3/12 3/13 3/14 3/15 3/16 3/17 3/18 3/19 3/20 3/21 3/23 3/24 3/25 3/26 3/27 3/28 3/29	5 ~ ~ ~ ~ ~ ~ ~ ~ ~ ~ ~ . ~	4 4 4 3 4 4 4 4 4 4 4 4 4 4	CC Cha Score 6-0 6-3 1-8 4-5 8-9 7-11 4-7 6-1 19-16 7-6 16-1 4-10 18-3 2-0 15-1 7-4 8-7 9-5 10-2 8-9 3-2 14-4 16-7 7-10 4-2 7-8 5-3 4-10 6-7 7-8 5-3 4-10 6-7 7-8	Impions Opponent The Citadel The Citadel Florida Florida State Florida State Valdosta State Valdosta State Valdosta State Valdosta State Georgia Western Carolina (10) Appalachian State Appalachian State Marshall Howard + Duke * Duke * Duke * Duke * Duke * Duke * Minthrop Francis Marion North Carolina-Wilmington North Carolina-Wilmington North Carolina-Wilmington North Carolina-Wilmington North Carolina-Wilmington North Carolina-Wilmington North Carolina * Wake Forest * North Carolina Ohio State Ohio State Georgia Southern (11) Georgia Southern
Date 2/20 2/21 2/28 3/1 3/2 3/3 3/5 3/6 3/7 3/8 3/9 3/10 3/11 3/12 3/13 3/14 3/15 3/16 3/17 3/18 3/17 3/18 3/19 3/20 3/21 3/23 3/24 3/25 3/26 3/27 3/28 3/29 3/21	5 ~ ~ ~ ~ ~ ~ ~ ~ ~ ~ ~ . ~	X W № № L L L L L W W W W L W W W W W W W L L L L W W W W L W W W W W W L W W L L L W L W L L W L L W L L W L L W L L W W L L L W W W L L L W W W W L W W L L L W W W L L L W W W L W W L L L W W W L W W L L L W W W L L L W W W W L W W L L L W	CC Cha Score 6-0 6-3 1-8 4-5 8-9 7-11 4-7 6-1 19-16 7-6 16-1 4-10 18-3 2-0 15-1 7-4 8-7 9-5 10-2 8-9 3-2 14-4 6-7 7-10 4-2 7-8 3 4-10 6-7 7-10 4-2 7-8 3 4-10 6-7 7-10 6-7 7-10 7-10 7-10 7-10 7-10 7-10 7-10 7-	Impions Opponent The Citadel The Citadel Florida Florida State Florida State Valdosta State Valdosta State Valdosta State Valdosta State Georgia Western Carolina (10) Appalachian State Marshall Howard * Duke * Duke * Duke * Duke * Duke * Duke * Duke * Duke * North Carolina-Wilmington North Carolina-Wilmington North Carolina-Wilmington North Carolina-Wilmington North Carolina-Wilmington North Carolina-Wilmington North Carolina-Wilmington North Carolina-Wilmington State Carolina * Wake Forest * North Carolina Ohio State Ohio State Georgia Southern Georgia Southern Georgia Southern
Date 2/20 2/21 2/28 3/1 3/2 3/3 3/5 3/6 3/7 3/8 3/9 3/10 3/11 3/12 3/13 3/14 3/15 3/16 3/17 3/18 3/19 3/20 3/21 3/23 3/24 3/25 3/26 3/27 3/28 3/29	5 ~ ~ ~ ~ ~ ~ ~ ~ ~ ~ ~ . ~	4 4 4 3 4 4 4 4 4 4 4 4 4 4	CC Cha Score 6-0 6-3 1-8 4-5 8-9 7-11 4-7 6-1 19-16 7-6 16-1 4-10 18-3 2-0 15-1 7-4 8-7 9-5 10-2 8-9 3-2 14-4 16-7 7-10 4-2 7-8 5-3 4-10 6-7 7-8 5-3 4-10 6-7 7-8	Impions Opponent The Citadel The Citadel Florida Florida State Florida State Valdosta State Valdosta State Valdosta State Valdosta State Georgia Western Carolina (10) Appalachian State Appalachian State Marshall Howard + Duke * Duke * Duke * Duke * Duke * Duke * Minthrop Francis Marion North Carolina-Wilmington North Carolina-Wilmington North Carolina-Wilmington North Carolina-Wilmington North Carolina-Wilmington North Carolina-Wilmington North Carolina * Wake Forest * North Carolina Ohio State Ohio State Georgia Southern (11) Georgia Southern
Date 2/20 2/21 2/28 3/1 3/2 3/3 3/5 3/6 3/7 3/8 3/9 3/10 3/11 3/12 3/13 3/14 3/15 3/16 3/17 3/18 3/17 3/18 3/19 3/20 3/21 3/23 3/24 3/25 3/26 3/27 3/28 3/29 3/21	5 ~ ~ ~ ~ ~ ~ ~ ~ ~ ~ ~ . 	X W № № L L L L L W W W W L W W W W W W W L L L L W W W W L W W W W W W L W W L L L W L W L L W L L W L L W L L W L L W W L L L W W W L L L W W W W L W W L L L W W W L L L W W W L W W L L L W W W L W W L L L W W W L L L W W W W L W W L L L W	CC Cha Score 6-0 6-3 1-8 4-5 8-9 7-11 4-7 19-16 16-1 7-6 16-1 7-6 16-1 7-6 16-1 7-6 16-1 7-6 16-1 7-6 16-1 7-6 16-1 7-6 18-3 2-0 15-1 7-4 8-7 9-5 2 8-9 3-2 14-4 1-4 6-7 7-10 7-8 5-6 6-0 7-8 2-3	Impions Opponent The Citadel The Citadel Florida Florida State Florida State Valdosta State Valdosta State Valdosta State Valdosta State Georgia Western Carolina (10) Appalachian State Marshall Howard * Duke * Duke * Duke * Duke * Duke * Duke * Duke * Duke * North Carolina-Wilmington North Carolina-Wilmington North Carolina-Wilmington North Carolina-Wilmington North Carolina-Wilmington North Carolina-Wilmington North Carolina-Wilmington North Carolina-Wilmington State Carolina * Wake Forest * North Carolina Ohio State Ohio State Georgia Southern Georgia Southern Georgia Southern
Date 2/20 2/21 2/26 3/1 3/2 3/3 3/5 3/6 3/7 3/8 3/9 3/10 3/11 3/12 3/13 3/14 3/15 3/16 3/17 3/18 3/19 3/20 3/21 3/21 3/23 3/24 3/25 3/26 3/27 3/28 3/29 3/21 2/27 2/28 3/29 3/21 2/27 2/28 3/21 2/27 2/28 3/2 3/2 3/2 3/2 3/2 3/2 3/2 3/2 3/2 3/2	5 ~ ~ ~ ~ ~ ~ ~ ~ ~ ~ ~ . ~ . ~ ~ ~ ~ ~ ~ ~ ~	4 № 8 № 1 № 1 № 8 № 8 № 8 № 8 № 8 № 1 № 1 № 1 № 1 № 1 № 1 № 1 № 1 № 1 № 1 № 	CC Cha Score 6-0 6-3 1-8 4-5 8-9 7-11 4-7 6-16 16-1 7-6 16-1 7-6 16-1 7-6 16-1 7-6 16-1 7-6 16-1 7-6 16-1 7-6 16-1 7-6 16-1 7-6 7-6 8-7 9-5 10-2 8-9 3-2 14-4 1-4 6-7 7-10 2-8 5-3 4-10 5-6 6-0 6-8 7-8 7-10 7-10 7-8 7-10 7-10 7-8 7-8 7-10 7-10 7-10 7-10 7-10 7-6 7-10 7-6 7-10 7-6 7-7 7-10 7-6 7-7 7-7 7-7 7-7 7-7 7-7 7-7 7-7 7-7	Impions Opponent The Citadel The Citadel Florida Florida State Florida State Valdosta State Valdosta State Valdosta State Valdosta State Georgia Western Carolina (10) Appalachian State Appalachian State Marshall Howard + Duke * Duke * Duke * Duke * Duke * Duke * Minthrop Francis Marion North Carolina-Wilmington North Carolina East Carolina East Carolina * Wake Forest * North Carolina Ohio State Ohio State Georgia Southern Georgia Southern Georgia Southern Georgia Southern Georgia Southern
Date 2/20 2/21 2/28 3/1 3/2 3/3 3/5 3/6 3/7 3/8 3/9 3/10 3/11 3/12 3/13 3/14 3/15 3/16 3/17 3/18 3/14 3/15 3/16 3/17 3/20 3/21 3/23 3/24 3/25 3/26 3/27 3/28 3/29 3/21 2/27 2/28 3/21 2/27 2/28 3/21 2/27 2/28 3/2 3/2 3/2 3/2 3/2 3/2 3/2 3/2 3/2 3/2	5 ~ ~ ~ ~ ~ ~ ~ ~ ~ ~ ~ . ~ . ~ ~ ~ ~ ~ ~ ~ ~ ~	4 4 8 4 4 4 4 4 4 4 4 4 4	CC Cha Score 6-0 6-3 1-8 4-5 8-9 7-11 4-7 6-1 19-16 7-6 16-1 7-6 16-1 7-6 16-1 7-6 16-1 7-6 16-1 7-6 16-1 7-6 16-1 7-6 16-1 7-6 16-1 7-6 16-1 7-6 16-1 7-6 16-1 7-6 16-1 7-6 16-1 7-7 7-10 7-10 7-10 4-7 7-10 4-7 7-10 4-7 7-10 4-7 7-10 4-7 7-10 4-7 7-10 4-7 7-10 4-7 7-10 4-7 7-10 4-7 7-10 4-7 7-10 4-7 7-10 4-7 7-10 4-7 7-10 4-7 7-10 4-7 7-10 4-7 7-10 4-7 7-10 4-7 7-10 4-7 7-10 4-7 7-10 4-7 7-10 4-7 6-10 7-6 16-7 4-7 4-7 4-7 6-1 16-1 17-4 8-7 7-10 15-1 1-4 1-7 4-10 15-1 1-7-4 5-5 10-2 7-10 4-2 7-10 4-2 7-10 4-2 7-10 4-2 7-10 4-2 7-10 4-2 7-10 4-2 5-3 4-10 4-10 4-2 5-6 6-0 7-8 3-6 6-0 7-8 3-6 6-0 7-8 3-6 6-0 7-8 3-6 6-0 7-8 3-6 6-4 6-4 6-4 6-4	Impions Opponent The Citadel The Citadel Florida Florida State Florida State Valdosta State Valdosta State Valdosta State Valdosta State Valdosta State Appalachian State Marshall Howard * Duke * Duke * Duke * Duke * Duke * Winthrop Francis Marion North Carolina-Wilmington North Carolina-Wilmington North Carolina-Wilmington North Carolina-Wilmington North Carolina-Wilmington North Carolina-Wilmington North Carolina-Wilmington North Carolina-Wilmington North Carolina East Carolina East Carolina * Wake Forest * North Carolina Ohio State Ohio State Georgia Southern Georgia Southern Georgia Southern Georgia Tech Winthrop



The 1980 squad won the ACC Tournament title and earned Clemson its fifth College World Series appearance. The players on the team include future Major Leaguers Danny Sheaffer (front row, far right), Tim Teufel (second row, far left), Mike Brown (back row, sixth from the left), and Jimmy Key (back row, third from the right).

4/5	н	W	6-5	* Wake Forest						
4/6	Α	W	13-1	Erskine						
4/7	А	W	10-5	* Georgia Tech						
4/8	А	L	20-22	Georgia						
4/11	н	w	6-1	* N.C. State (7)						
4/11	н	w	2-0	* N.C. State (7)						
4/12	н	w	6-2							
4/13	н	w	5-4							
4/14	н	L	2-12							
4/16	Α	L	11-21	* Maryland						
4/17	А	L	6-10	* Maryland						
4/18	Α	W	11-7	* Virginia						
4/19	Α	W	11-5	* Virginia						
4/22	N1	W	7-6	+ Georgia Tech (10)						
4/23	N1	L	0-1	+Duke						
4/24	N1	W	6-5	+Wake Forest (10)						
4/25	A1	W	7-4	+ North Carolina						
4/25	N1	W	9-2	+Duke						
4/26	A1	W	7-5	+ North Carolina						
5/22	н	L	2-7	\$Wichita State						
5/23	н	L	1-2	\$ East Tennessee State						
N1,A	1 - C	hape	el Hill, N	NC; * - ACC game; + -						
				- NCAA Atlantic Re-						
5	, ,			gional; † - Wilhelm's 600th victory						
1982 (37–22 Overall; 10–2 ACC, 1st)										
1982	2 (37									
1982 Date	-		Over Score							
	-									
Date	St	W-L	Score	Opponent						
Date 2/24	St A	W-L W	Score 7-0	Opponent Florida						
Date 2/24 2/25	St A A	W-L W W	Score 7-0 14-5	Opponent Florida Florida						
Date 2/24 2/25 2/26	St A A A	W-L W W W	Score 7-0 14-5 12-7	Opponent Florida Florida Florida Valdosta State (7)						
Date 2/24 2/25 2/26 2/27	St A A A A	W-L W W W	Score 7-0 14-5 12-7 10-5	Opponent Florida Florida Florida Valdosta State (7) Valdosta State (7)						
Date 2/24 2/25 2/26 2/27 2/27	St A A A A A	W-L W W W W	Score 7-0 14-5 12-7 10-5 1-0	Opponent Florida Florida Florida Valdosta State (7) Valdosta State (7) Valdosta State (7)						
Date 2/24 2/25 2/26 2/27 2/27 2/28	St A A A A A A	W-L W W W W W	Score 7-0 14-5 12-7 10-5 1-0 8-3	Opponent Florida Florida Florida Valdosta State (7) Valdosta State (7) Valdosta State (7)						
Date 2/24 2/25 2/26 2/27 2/27 2/27 2/28 2/28	St A A A A A A A	W-L W W W W W W	Score 7-0 14-5 12-7 10-5 1-0 8-3 3-0	Opponent Florida Florida Valdosta State (7) Valdosta State (7) Valdosta State (7) Valdosta State (7) Georgia						
Date 2/24 2/25 2/26 2/27 2/27 2/28 2/28 3/2	St A A A A A A A A H	W-L W W W W W W L	Score 7-0 14-5 12-7 10-5 1-0 8-3 3-0 3-7	Opponent Florida Florida Florida Valdosta State (7) Valdosta State (7) Valdosta State (7) Valdosta State (7) Georgia Campbell						
Date 2/24 2/25 2/26 2/27 2/27 2/28 2/28 3/2 3/3 3/4	St A A A A A A H H	W-L W W W W W W W W W W	Score 7-0 14-5 12-7 10-5 1-0 8-3 3-0 3-7 6-2 11-1	Opponent Florida Florida Florida Valdosta State (7) Valdosta State (7) Valdosta State (7) Valdosta State (7) Georgia Campbell Campbell						
Date 2/24 2/25 2/26 2/27 2/27 2/28 2/28 3/2 3/2 3/3 3/4 3/5	St A A A A A A H H H	W-L W W W W W W L W	Score 7-0 14-5 12-7 10-5 1-0 8-3 3-0 3-7 6-2 11-1 5-0	Opponent Florida Florida Florida Valdosta State (7) Valdosta State (7) Valdosta State (7) Valdosta State (7) Georgia Campbell Campbell #Western Carolina						
Date 2/24 2/25 2/26 2/27 2/27 2/28 2/28 3/2 3/3 3/4 3/5 3/6	St A A A A A A A H H H H	W-L	Score 7-0 14-5 12-7 10-5 1-0 8-3 3-0 3-7 6-2 11-1 5-0 20-7	Opponent Florida Florida Valdosta State (7) Valdosta State (7) Valdosta State (7) Valdosta State (7) Valdosta State (7) Georgia Campbell Campbell #Western Carolina The Citadel						
Date 2/24 2/25 2/26 2/27 2/27 2/28 3/2 3/3 3/4 3/5 3/6 3/8	St A A A A A A A H H H H H	W-L W W W W W W W L W W W W W W W W	Score 7-0 14-5 12-7 10-5 1-0 8-3 3-0 3-7 6-2 11-1 5-0 20-7 2-1	Opponent Florida Florida Valdosta State (7) Valdosta State (7) Valdosta State (7) Valdosta State (7) Valdosta State (7) Georgia Campbell Zampbell #Western Carolina The Citadel East Carolina						
Date 2/24 2/25 2/26 2/27 2/27 2/28 2/28 3/2 3/2 3/3 3/4 3/5 3/6 3/8 3/9	St A A A A A A A H H H H H H H	W-L W W W W W W W W W W W W W W W W W W W	Score 7-0 14-5 12-7 10-5 1-0 8-3 3-0 3-7 6-2 11-1 5-0 20-7 2-1 6-3	Opponent Florida Florida Valdosta State (7) Valdosta State (7) Valdosta State (7) Valdosta State (7) Valdosta State (7) Georgia Campbell Zampbell # Western Carolina The Citadel East Carolina East Carolina						
Date 2/24 2/25 2/26 2/27 2/28 2/28 3/2 3/3 3/4 3/5 3/6 3/8 3/9 3/10	St A A A A A A A H H H H H H H	W-L W W W W W W W W W W W W W	Score 7-0 14-5 12-7 10-5 1-0 8-3 3-0 3-7 6-2 11-1 5-0 20-7 2-1 6-3 6-3	Opponent Florida Florida Florida Valdosta State (7) Valdosta State (7) Valdosta State (7) Valdosta State (7) Valdosta State (7) Georgia Campbell Campbell #Western Carolina The Citadel East Carolina Roth Carolina-Wilmington						
Date 2/24 2/25 2/26 2/27 2/28 3/2 3/3 3/4 3/5 3/6 3/8 3/9 3/10 3/11	St A A A A A A H H H H H H H H H H	W-L W W W W W W W W V V V V V V V V V V V	Score 7-0 14-5 12-7 10-5 1-0 8-3 3-0 3-7 6-2 11-1 5-0 20-7 2-1 6-3 6-3 7-1	Opponent Florida Florida Florida Valdosta State (7) Valdosta State (7) Valdosta State (7) Valdosta State (7) Valdosta State (7) Georgia Campbell Campbell #Western Carolina The Citadel East Carolina North Carolina-Wilmington Marshall						
Date 2/24 2/25 2/26 2/27 2/28 3/2 3/3 3/4 3/5 3/6 3/8 3/9 3/10 3/11 3/12	St A A A A A A H H H H H H H H H H	W-L W W W W W W W W W W W W W W W W W W W	Score 7-0 14-5 12-7 10-5 1-0 8-3 3-0 3-7 6-2 11-1 5-0 20-7 2-1 6-3 6-3 7-1 12-5	Opponent Florida Florida Florida Valdosta State (7) Valdosta State (7) Valdosta State (7) Valdosta State (7) Valdosta State (7) Georgia Campbell #Western Carolina The Citadel East Carolina East Carolina North Carolina-Wilmington Marshall Marshall						
Date 2/24 2/25 2/26 2/27 2/28 3/2 3/3 3/4 3/5 3/6 3/8 3/9 3/10 3/11 3/12 3/14	St A A A A A A H H H H H H H H H H	$\begin{array}{c} W\text{-}L \\ \otimes \\ L \\ W \\ \mathsf$	Score 7-0 14-5 12-7 10-5 1-0 8-3 3-0 3-7 6-2 11-1 5-0 20-7 2-1 6-3 6-3 7-1 12-5 13-1	Opponent Florida Florida Florida Valdosta State (7) Valdosta State (7) Valdosta State (7) Valdosta State (7) Valdosta State (7) Georgia Campbell #Western Carolina The Citadel East Carolina North Carolina-Wilmington Marshall *Wake Forest						
Date 2/24 2/25 2/26 2/27 2/28 3/2 3/3 3/4 3/5 3/6 3/8 3/9 3/10 3/11 3/12 3/14 3/17	SIAAAAAAHHHHHHHHHHHH	$\begin{array}{c} \textbf{W-L} \\ \otimes \\ & \otimes \\ & \otimes \\ & \otimes \\ & & & &$	Score 7-0 14-5 12-7 10-5 1-0 8-3 3-0 3-7 6-2 11-1 5-0 20-7 2-1 6-3 6-3 6-3 7-1 12-5 13-1 9-6	Opponent Florida Florida Florida Valdosta State (7) Valdosta State (7) Valdosta State (7) Valdosta State (7) Valdosta State (7) Georgia Campbell #Western Carolina The Citadel East Carolina North Carolina-Wilmington Marshall *Wake Forest * N.C. State						
Date 2/24 2/25 2/26 2/27 2/28 3/2 3/3 3/4 3/5 3/6 3/8 3/10 3/11 3/12 3/14 3/17 3/18	S A A A A A A H H H H H H H H H H	$\label{eq:linear} \begin{array}{c} \textbf{W}^{\textbf{-}}\textbf{L} \\ \otimes & \otimes & \otimes & \otimes & \otimes & \textbf{L} \end{array} \\ \textbf{W}^{\textbf{-}}\textbf{W}^{\textbf{-}} \\ \otimes & \otimes & \otimes & \otimes & \textbf{W} \end{array} \\ \textbf{W}^{\textbf{-}}\textbf{W}^{\textbf{W}$	Score 7-0 14-5 12-7 10-5 1-0 8-3 3-0 3-7 6-2 20-7 2-1 6-3 6-3 6-3 7-1 12-5 12-5 13-1 9-6 4-5	Opponent Florida Florida Florida Valdosta State (7) Valdosta State (7) Valdosta State (7) Valdosta State (7) Valdosta State (7) Georgia Campbell # Western Carolina The Citadel East Carolina North Carolina-Wilmington Marshall Marshall * Wake Forest * N.C. State * North Carolina (10)						
Date 2/24 2/25 2/26 2/27 2/28 3/2 3/3 3/3 3/3 3/4 3/3 3/4 3/3 3/4 3/3 3/4 3/10 3/11 3/12 3/14 3/17 3/18	St A A A A A A H H H H H H H H H H H H A A A	$\begin{array}{c} \textbf{W}^{\textbf{-}}\textbf{U} \otimes \textbf{W} \otimes \textbf{W} \otimes \textbf{W} \otimes \textbf{W} & \textbf{W} $	Score 7-0 (14-5) 12-7 (10-5) 1-0 (10-5) 1-0 (10-5) 3-0	Opponent Florida Florida Florida Valdosta State (7) Valdosta State (7) Valdosta State (7) Valdosta State (7) Valdosta State (7) Georgia Campbell Campbell #Western Carolina The Citadel East Carolina North Carolina-Wilmington Marshall Marshall *Wake Forest * North Carolina (10) * Duke						
Date 2/24 2/25 2/26 2/27 2/28 3/2 3/3 3/4 3/5 3/6 3/8 3/10 3/11 3/12 3/14 3/17 3/18	S A A A A A A H H H H H H H H H H	$\label{eq:linear} \begin{array}{c} \textbf{W}^{\textbf{-}}\textbf{L} \\ \otimes & \otimes & \otimes & \otimes & \otimes & \textbf{L} \end{array} \\ \textbf{W}^{\textbf{-}}\textbf{W}^$	Score 7-0 14-5 12-7 10-5 1-0 8-3 3-0 3-7 6-2 20-7 2-1 6-3 6-3 6-3 7-1 12-5 12-5 13-1 9-6 4-5	Opponent Florida Florida Florida Valdosta State (7) Valdosta State (7) Valdosta State (7) Valdosta State (7) Valdosta State (7) Georgia Campbell Campbell #Western Carolina The Citadel East Carolina Noth Carolina-Wilmington Marshall Marshall *Wake Forest * N.C. State * North Carolina (10) * Duke Howard						

3/24	н	L	2-7	Ohio State
3/25	н	w	7-1	Ohio State
3/27	н	w	7-2	Francis Marion
3/28	Α	L	6-7	Winthrop
3/29	Α	L	3-10	Western Carolina
3/31	н	w	17-4	* Georgia Tech
4/1	н	L	1-8	Florida State
4/2	н	L	6-7	Florida State (7)
4/3	н	w	10-7	* North Carolina
4/4	н	L	13-16	* N.C. State
4/6	Α	L	10-11	Georgia
4/7	Α	W	10-2	* Georgia Tech
4/11	н	w	4-1	South Carolina
4/12	н	L	4-5	South Carolina
4/13	н	L	5-8	Georgia
4/15	н	w	15-2	* Maryland
4/16	н	w	4-3	* Maryland (13)
4/17	н	w	9-1	
4/18	н	w	18-6	* Virginia
4/21	N1	W	10-9	+Duke
4/22	N1	W	16-2	+ Georgia Tech
4/23	N1	L	4-6	+ Virginia
4/24	A1	L	0-3	+ North Carolina
5/4	Α	L	7-9	Alabama
5/5	Α	L	1-7	Alabama
5/6	Α	L	7-8	Alabama
5/8	Α	L	6-7	Auburn (11)
5/8	Α	W	22-10	Auburn
5/9	Α	L	0-9	^Auburn (12)
5/10	Α	L	3-5	Troy State
5/11	Α	W	4-0	Troy State
5/13	Α	W	25-5	Georgia Southern
5/14	Α	L	6-7	Georgia Southern
5/15	Α	W	12-2	Georgia Southern
5/16	Α	L	5-11	South Carolina
5/17	Α	L	1-4	South Carolina
* - A(CC g	ame;	N1,A1	- Chapel Hill, NC; + -
ACC	Tour	name	ent; ^ - f	forfeited game (tied 7-
7, to	o of 1	2th);	# - no-	hit, no-run game
	-			erall; 6–5 ACC, 3rd)
Date			Score	
2/19	Α	L	1-3	
2/20	Α	L	2-6	The Citadel

11-2 Winthrop

Florida

Florida

Florida State (14)

Florida State (10)

South Carolina

2-5

4-5

3-3

3/5	н	L	2-4	Old Dominion
3/6	н	w	9-2	*Duke
3/7	н	w	4-3	*Duke
3/8	н	L	5-6	Alabama
3/9	н	L	4-7	Alabama
3/10	н	w	8-2	Furman
3/12	А	W	20-8	Francis Marion
3/13	А	W	11-7	Wingate
3/14	А	W	3-0	North Carolina-Wilmington
3/15	A	w	12-5	North Carolina-Wilmington
3/16	A	L	4-9	North Carolina-Wilmington
				Ŭ
3/20	Α	L	2-5	* Maryland (7)
3/20	А	W	8-3	* Maryland (7)
3/22	А	W	11-2	Furman
3/23	н	w	10-1	Ohio State
3/25	н	w	4-3	Georgia Southern (7)
3/25	н	w	1-0	Georgia Southern (7)
3/26	н	w	5-4	Georgia Southern (6)
3/26	н	w	8-4	*Wake Forest
3/29	н	w		East Tennessee State
			4-2	
3/30	н	W	2-0	East Tennessee State
3/31	н	w	4-2	East Tennessee State
4/3	А	L	4-6	* N.C. State
4/5	н	w	8-3	Western Carolina (8)
4/6	А	W	13-7	Georgia
4/7	А	L	6-7	* Georgia Tech (10)
4/10	Ĥ	Ľ	4-8	*N.C. State
	A		16-0	
4/11		w		Erskine
4/12	Α	L	5-11	Georgia
4/14	А	W	8-1	* Virginia
4/16	А	L	2-7	* Wake Forest
4/17	н	W	19-6	* Georgia Tech
4/20	N1	W	12-5	+ Virginia
4/21	N1	W	8-1	+N.C. State
4/22	A1	L	5-6	+ North Carolina
4/24	N1	Ŵ	14-7	+Duke
4/24	A1	Ŵ	5-2	+ North Carolina
4/25	A1	L	1-10	+ North Carolina
4/26	н	L	3-8	South Carolina (10)
4/27	н	w	6-3	Georgia
4/29	Α	L	7-13	Western Carolina
		-	7-15	
4/30	А	Ŵ	8-1	South Carolina
4/30 5/1	A A			
5/1	А	W L	8-1 3-4	South Carolina South Carolina
5/1 * - AC	A Cga	W L ame;	8-1 3-4 N1,A1	South Carolina
5/1	A Cga	W L ame;	8-1 3-4 N1,A1	South Carolina South Carolina
5/1 * - AC ACC	A C ga Tour	W L ame; name	8-1 3-4 N1,A1 ent	South Carolina South Carolina - Chapel Hill, NC; + -
5/1 * - AC ACC 1984	A C ga Tour (38	W L ame; name	8-1 3-4 N1,A1 ent	South Carolina South Carolina - Chapel Hill, NC; + - II; 12–2 ACC, T–1st)
5/1 * - AC ACC 1984 Date	A C ga Tour (38 St	W L ame; name -17 W-L	8-1 3-4 N1,A1 ent Overa Score	South Carolina South Carolina - Chapel Hill, NC; + - II; 12-2 ACC, T-1st) Opponent
5/1 * - AC ACC 1984 Date 2/24	A C ga Tour (38 St A	W L ame; name -17 W-L L	8-1 3-4 N1,A1 ent Overa Score 11-17	South Carolina South Carolina - Chapel Hill, NC; + - II;12-2 ACC, T-1st) Opponent Georgia Southern
5/1 * - AC ACC 1984 Date 2/24 2/25	A C ga Tour (38 St A A	W L ame; name -17 W-L L W	8-1 3-4 N1,A1 ent Overa Score 11-17 10-3	South Carolina South Carolina - Chapel Hill, NC; + - II;12-2 ACC, T-1st) Opponent Georgia Southern Georgia Southern
5/1 * - AC ACC 1984 Date 2/24	A C ga Tour (38 St A	W L ame; name -17 W-L L	8-1 3-4 N1,A1 ent Overa Score 11-17 10-3 10-5	South Carolina South Carolina - Chapel Hill, NC; + - II; 12-2 ACC, T-1st) Opponent Georgia Southern Georgia Southern Georgia Southern
5/1 * - AC ACC 1984 Date 2/24 2/25	A C ga Tour (38 St A A	W L ame; name -17 W-L L W	8-1 3-4 N1,A1 ent Overa Score 11-17 10-3	South Carolina South Carolina - Chapel Hill, NC; + - II;12-2 ACC, T-1st) Opponent Georgia Southern Georgia Southern
5/1 * - AC ACC 1984 Date 2/24 2/25 2/26	A C ga Tour A (38 St A A A A	W L ame; name -17 W-L L W W	8-1 3-4 N1,A1 ent Overa Score 11-17 10-3 10-5	South Carolina South Carolina - Chapel Hill, NC; + - II; 12-2 ACC, T-1st) Opponent Georgia Southern Georgia Southern Georgia Southern
5/1 * - AC ACC 1984 Date 2/24 2/25 2/26 2/28 2/28	A Tour (38 St A A A A H H	W L ame; name -17 W-L L W W L L	8-1 3-4 N1,A1 ent Overa Score 11-17 10-3 10-5 2-5 4-5	South Carolina South Carolina - Chapel Hill, NC; + - II; 12-2 ACC, T-1st) Opponent Georgia Southern Georgia Southern Ball State (7) Ball State (7)
5/1 * - AC ACC 1984 Date 2/24 2/25 2/26 2/28 2/28 2/28 2/29	A Tour (38 St A A A H H H	W L ame; name -17 W-L L W W L L W W	8-1 3-4 N1,A1 ent Overa Score 11-17 10-3 10-5 2-5 4-5 9-1	South Carolina South Carolina - Chapel Hill, NC; + - II; 12-2 ACC, T-1st) Opponent Georgia Southern Georgia Southern Georgia Southern Ball State (7) Ball State (7)
5/1 * - AC ACC 1984 Date 2/24 2/25 2/26 2/28 2/28 2/28 2/29 3/1	A C ga Tour (38 St A A A A H H H	W L anme; name -17 W-L W W L L W U U U	8-1 3-4 N1,A1 ent Overa Score 11-17 10-3 10-5 2-5 4-5 9-1 3-6	South Carolina South Carolina - Chapel Hill, NC; + - II; 12-2 ACC, T-1st) Opponent Georgia Southern Georgia Southern Ball State (7) Ball State Old Dominion
5/1 * - AC ACC 1984 Date 2/24 2/25 2/26 2/28 2/28 2/28 2/29 3/1 3/2	A CC ga Tour (38 St A A A H H H H H	W L anme; name -17 W-L L W U L W L W U U	8-1 3-4 N1,A1 ent Overa Score 11-17 10-3 10-5 2-5 4-5 9-1 3-6 6-3	South Carolina South Carolina - Chapel Hill, NC; + - II; 12-2 ACC, T-1st) Opponent Georgia Southern Georgia Southern Ball State (7) Ball State (7) Ball State Old Dominion Old Dominion
5/1 * - ACC ACC 1984 Date 2/24 2/25 2/26 2/28 2/28 2/29 3/1 3/2 3/3	A CC ga Tour (38 St A A A H H H H H A	W L anne; name; -17 W-L W W L W U U W W U W W	8-1 3-4 N1,A1 ent Overa Score 11-17 10-3 10-5 2-5 4-5 9-1 3-6 6-3 11-4	South Carolina South Carolina - Chapel Hill, NC; + - II; 12-2 ACC, T-1st) Opponent Georgia Southern Georgia Southern Ball State (7) Ball State (7) Ball State Old Dominion Old Dominion * Duke
5/1 * - ACC ACC 1984 Date 2/24 2/25 2/26 2/28 2/28 2/29 3/1 3/2 3/3 3/4	A CC ga Tourn (38 St A A A H H H H H A A A	W L anne; name -17 W-L W L W L W U W W W W W W	8-1 3-4 N1,A1 ent Overa Score 11-17 10-3 10-5 2-5 4-5 9-1 3-6 6-3 11-4 7-1	South Carolina South Carolina - Chapel Hill, NC; + - II; 12-2 ACC, T-1st) Opponent Georgia Southern Georgia Southern Ball State (7) Ball State (7) Ball State Old Dominion Old Dominion * Duke * Duke
5/1 * - AC ACC 1984 Date 2/24 2/25 2/26 2/28 2/28 2/29 3/1 3/2 3/3 3/4 3/6	A CC ga Tourn (38 St A A A H H H H A A A H H H A A H	W L ame; name -17 W-L L W L W U U W U U W U U W U U U	8-1 3-4 N1,A1 ent Overa Score 11-17 10-3 10-5 2-5 9-1 3-6 6-3 11-4 7-1 4-7	South Carolina South Carolina - Chapel Hill, NC; + - II; 12-2 ACC, T-1st) Opponent Georgia Southern Georgia Southern Ball State (7) Ball State (7) Ball State (7) Ball State Old Dominion Old Dominion * Duke * Duke The Citadel (7)
5/1 * - ACC ACC 1984 Date 2/24 2/25 2/26 2/28 2/28 2/29 3/1 3/2 3/3 3/4	A CC ga Tourn (38 St A A A H H H H H A A A	W L ame; name -17 W-L W W L W W U W W L W W U W W U W W	8-1 3-4 N1,A1 ent Overa Score 11-17 10-3 10-5 2-5 4-5 9-1 3-6 6-3 11-4 7-1	South Carolina South Carolina - Chapel Hill, NC; + - II; 12-2 ACC, T-1st) Opponent Georgia Southern Georgia Southern Ball State (7) Ball State (7) Ball State Old Dominion Old Dominion * Duke * Duke The Citadel (7) #The Citadel (7)
5/1 * - AC ACC 1984 Date 2/24 2/25 2/26 2/28 2/28 2/29 3/1 3/2 3/3 3/4 3/6	A CC ga Tourn (38 St A A A H H H H A A A H H H A A H	W L ame; name -17 W-L L W L W U U W U U W U U W U U U	8-1 3-4 N1,A1 ent Overa Score 11-17 10-3 10-5 2-5 9-1 3-6 6-3 11-4 7-1 4-7	South Carolina South Carolina - Chapel Hill, NC; + - II; 12-2 ACC, T-1st) Opponent Georgia Southern Georgia Southern Ball State (7) Ball State (7) Ball State (7) Ball State Old Dominion Old Dominion * Duke * Duke The Citadel (7)
5/1 * - AC ACC 1984 Date 2/24 2/25 2/26 2/28 2/28 2/29 3/1 3/2 3/3 3/4 3/6 3/6	A CC ga Tourn G (38 St A A H H H H A A H H H H H H H	W L ame; name -17 W-L W W L W W U W W L W W U W W U W W	8-1 3-4 N1,A1 ent Overa Score 11-17 10-3 10-5 2-5 4-5 9-1 3-6 6-3 11-4 7-1 4-7 6-0	South Carolina South Carolina - Chapel Hill, NC; + - II; 12-2 ACC, T-1st) Opponent Georgia Southern Georgia Southern Ball State (7) Ball State (7) Ball State Old Dominion Old Dominion * Duke * Duke The Citadel (7) #The Citadel (7)
5/1 * - ACC ACC 1984 Date 2/24 2/25 2/26 2/28 2/28 2/28 2/28 3/1 3/2 3/3 3/4 3/6 3/6 3/7	A CC ga Tourn (38 St A A H H H H A A H H H H H H H	W L ame; name -17 W-L W W L W W L W W L W W U L W W W W W W	8-1 3-4 N1,A1 ent Overa Score 11-17 10-3 10-5 2-5 4-5 9-1 3-6 6-3 11-4 7-1 4-7 6-0 2-1	South Carolina South Carolina - Chapel Hill, NC; + - II; 12-2 ACC, T-1st) Opponent Georgia Southern Georgia Southern Ball State (7) Ball State (7) Ball State (7) Ball State Old Dominion Old Dominion * Duke * Duke The Citadel (7) #The Citadel (7) North Carolina-Wilmington
5/1 * - AC ACC 1984 2/24 2/25 2/26 2/28 2/29 3/1 3/2 3/3 3/4 3/6 3/7 3/8 3/9	A C ga Tourn (38 St A A A H H H H H H H H H H H	W L ame; name -17 W-L W W L W W L W W L W W L W W L W W L W W L	8-1 3-4 N1,A1 ent Overaa Score 11-17 10-3 10-5 2-5 4-5 9-1 3-6 6-3 11-4 7-1 4-7 6-0 2-1 5-8 5-4	South Carolina South Carolina - Chapel Hill, NC; + - II; 12-2 ACC, T-1st) Opponent Georgia Southern Georgia Southern Ball State (7) Ball State (7) Ball State (7) Ball State Old Dominion Old Dominion * Duke * Duke The Citadel (7) #The Citadel (7) #The Citadel (7) North Carolina-Wilmington * Maryland
5/1 * - ACC ACC 2/24 2/25 2/26 2/28 2/28 2/28 2/29 3/1 3/2 3/3 3/4 3/6 3/6 3/7 3/8 3/9 3/10	A CC ga Tour (38 St A A A H H H H H H H H H H H H H	W L ame; name -17 W-L W W L W U L W U L W W U L W W W U L W W W W	8-1 3-4 N1,A1. ent Overaa Score 11-17 10-3 10-5 2-5 4-5 9-1 3-6 6-3 11-4 7-1 4-7 6-0 2-1 5-8 5-8 5-4 5-2	South Carolina South Carolina - Chapel Hill, NC; + - II; 12-2 ACC, T-1st) Opponent Georgia Southern Georgia Southern Ball State (7) Ball State (7) Ball State (7) Ball State Old Dominion Old Dominion * Duke * Duke The Citadel (7) #The Citadel (7) North Carolina-Wilmington * Maryland
5/1 * - AC ACC 1984 2/24 2/25 2/26 2/28 2/28 2/29 3/1 3/2 3/3 3/4 3/6 3/7 3/8 3/9 3/10 3/11	A CC gar Tour (38 St A A A H H H H H H H H H H H H H H H H	W L anne; name -17 W-L W W L W W L W W L W W L W W L W W L W W L W U L	8-1 3-4 N1,A1 ent Overaa Score 11-17 10-3 2-5 9-1 3-6 6-3 11-4 7-1 4-7 6-0 2-1 5-4 5-4 5-4 5-2 6-9	South Carolina South Carolina - Chapel Hill, NC; + - III; 12-2 ACC, T-1st) Opponent Georgia Southern Georgia Southern Georgia Southern Ball State (7) Ball S
5/1 * - AC ACC 1984 Date 2/24 2/25 2/26 2/28 2/28 2/29 3/1 3/2 3/3 3/4 3/6 3/6 3/7 3/8 3/9 3/10	A CC ga Tour (38 St A A H H H H H H H H H H H H H H H H H	W L anne; name; W-L W L W U W L W U W U	8-1 3-4 N1,A1 ent Overaa Score 11-17 10-3 10-5 2-5 9-1 3-6 6-3 11-4 7-1 5-8 5-4 5-7 6-0 2-1 5-8 5-4 5-8 5-4 5-2 6-9 8-1	South Carolina South Carolina - Chapel Hill, NC; + - III; 12-2 ACC, T-1st) Opponent Georgia Southern Georgia Southern Ball State (7) Ball Sta
5/1 * - AC ACC 1984 Date 2/24 2/25 2/26 2/28 2/29 3/1 3/2 3/3 3/4 3/6 3/7 3/8 3/9 3/10 3/11 3/12 3/14	A CC ga Tour (38 A A H H H H H A A H H H H H H H H H H H	W L ame; name W-L W W L W W W L W W L	8-1 3-4 N1,A1 ent Overaa Score 11-17 10-3 10-5 2-5 9-1 3-6 6-3 11-4 7-7 5-8 5-4 5-2 6-9 5-2 6-9 5-2 6-9 5-2 6-9 5-2 6-9 5-2 6-9 5-2 5-4 5-2 5-2 5-2 5-2 5-2 5-2 5-2 5-2 5-2 5-2 5-2 5-2 5-2 5-2 5-2 5-2 5-2 5-2 5-2 5-2 5-2 5-2 5-2 5-2 5-2 5-2 5-2 5-2 5-2 5-2 5-2 5-2 5-2 5-2 5-2 5-2 5-2 5-2 5-2 5-2 5-2 5-2 5-2 5-2 5-2 5-2 5-2 5-2 5-2 5-2 5-2 5-2 5-2 5-2 5-2 5-2 5-2 5-2 5-2 5-2 5-2 5-2 5-2 5-2 5-2 5-2 5-2 5-2 5-2 5-2 5-2 5-2 5-2 5-2 5-2 5-2 5-1 5-1 5-1 5-2 5-1 5-1 5-1 5-2 5-1 5-1 5-1 5-2 5-1 5-1 5-1 5-1 5-1 5-1 5-1 5-1 5-1 5-1 5-1 5-1 5-1 5-1 5-1 5-1 5-1 5-1 5-1 5-1 5-1 5-1 5-1 5-1 5-1 5-1 5-1 5-1 5-1 5-1 5-1 5-1 5-1 5-1 5-1 5-1 5-1 5-1 5-1 5-1 5-1 5-1 5-1 5-1 5-1 5-1 5-1 5-1 5-1 5-1 5-1 5-1 5-1 5-1 5-1 5-1 5-1 5-1 5-1 5-1 5-1 5-1 5-1 5-1 5-1 5-1 5-1 5-1 5-1 5-1 5-1 5-1 5-1 5-1 5-1 5-1 5-1 5-1 5-1 5-1 5-1 5-1 5-1 5-1 5-1 5-1 5-1 5-1 5-1 5-1 5-1 5-1 5-1 5-1 5-1 5-1 5-1 5-1 5-1 5-1 5-1 5-1 5-1 5-1 5-1 5-1 5-1 5-1 5-1 5-1 5-1 5-1 5-1 5-1 5-1 5-1 5-1 5-1 5-1 5-1 5-1 5-1 5-1 5-1 5-1 5-1 5-1 5-1 5-1 5-1 5-1 5-1 5-1 5-1 5-1 5-1 5-1 5-1 5-1 5-1 5-1 5-1 5-1 5-1 5-1 5-1 5-1 5-1 5-1 5-1 5-1 5-1 5-1 5-1 5-1 5-1 5-1 5-1 5-1 5-1 5-1 5-1 5-1 5-1 5-1 5-1 5 5 5 5 5 5 5 	South Carolina South Carolina - Chapel Hill, NC; + - II; 12-2 ACC, T-1st) Opponent Georgia Southern Georgia Southern Ball State (7) Ball State (7) Warth Carolina-Wilmington North Carolina-Wilmington * Maryland Georgia † Marshall Marshall (7)
5/1 * - AC ACC 1984 Date 2/24 2/25 2/26 2/28 2/29 3/1 3/2 3/3 3/4 3/6 3/7 3/8 3/9 3/10 3/11 3/12	A CC ga Tour 38 St A A A H H H H H A A H H H H H H H H H	W L ame; name; W-L W W L W W L W W L W W L W W L W W L W W L W W L W W L W W L W W L W W L W W W L W W W L W W W W L W	8-1 3-4 N1,A1 ent Overaa Score 11-17 10-3 10-5 2-5 4-5 9-1 3-6 6-3 11-4 7-7 6-0 2-1 5-8 5-4 5-2 6-9 8-1 7-3 6-0 8-1 7-3 6-0	South Carolina South Carolina - Chapel Hill, NC; + - Georgia Southern Georgia Southern Georgia Southern Ball State (7) Ball State (7) Ball State (7) Ball State (7) Ball State Old Dominion * Duke * Duke The Citadel (7) #The Citadel (7) #The Citadel (7) North Carolina-Wilmington North Carolina-Wilmington * Maryland * Maryland * Maryland f Marshall Marshall (7) Marshall (7)
5/1 * - AC ACC 1984 Date 2/24 2/25 2/26 2/28 2/29 3/1 3/2 3/3 3/4 3/6 3/7 3/8 3/7 3/8 3/9 3/10 3/11 3/14 3/14 3/15	A CC ga Tour 38 A A A H H H H H A A H H H H H H H H H	W L ame; ame; -17 W-L L W W L W W L W W L W W L W W L W W W L W W W L W W W L W W W L W	8-1 3-4 N1,A1 ent Overaa Score 11-17 10-3 10-5 2-5 4-5 9-3 6-3 11-4 7-1 4-7 6-0 5-4 5-8 5-4 5-2 6-9 8-1 7-3 6-0 6-2	South Carolina South Carolina - Chapel Hill, NC; + - Opponent Georgia Southern Georgia Southern Ball State (7) Ball State (7) Ball State (7) Ball State Old Dominion Old Dominion * Duke * Duke The Citadel (7) # The Citadel (7) # The Citadel (7) # The Citadel (7) Morth Carolina-Wilmington * Maryland Georgia † Marshall Marshall (7) * Virginia
5/1 * - ACC ACC 2/24 2/25 2/26 2/28 2/29 3/1 3/2 3/3 3/4 3/6 3/7 3/8 3/7 3/10 3/11 3/12 3/14 3/14 3/15 3/16	А ga Courtour 38 St А А А Н Н Н Н Н А А Н Н Н Н Н Н Н Н Н	W L cmm; name; name; W L L W L W W W L W W L W W L W W L W W L W W L W W L W W W L W	8-1 3-4 N1,A1 ent Overaa Score 11-17 10-3 10-5 2-5 4-5 9-1 3-6 6-3 11-4 7-1 4-7 6-0 2-1 5-8 5-4 5-8 5-4 5-2 6-9 8-1 7-3 6-0 6-2 7-2	South Carolina South Carolina - Chapel Hill, NC; + - II; 12-2 ACC, T-1st) Opponent Georgia Southern Georgia Southern Georgia Southern Ball State (7) Ball State (7) Warth Carolina-Wilmington North Carolina-Wil
5/1 * - AC ACC 1984 Date 2/24 2/25 2/26 2/28 2/29 3/1 3/2 3/3 3/4 3/6 3/7 3/8 3/7 3/8 3/9 3/10 3/11 3/14 3/14 3/15	A CC ga Tour 38 A A A H H H H H A A H H H H H H H H H	W L ame; ame; -17 W-L L W W L W W L W W L W W L W W L W W W L W W W L W W W L W W W L W	8-1 3-4 N1,A1 ent Overaa Score 11-17 10-3 10-5 2-5 4-5 9-3 6-3 11-4 7-1 4-7 6-0 5-4 5-8 5-4 5-2 6-9 8-1 7-3 6-0 6-2	South Carolina South Carolina - Chapel Hill, NC; + - Opponent Georgia Southern Georgia Southern Ball State (7) Ball State (7) Ball State (7) Ball State Old Dominion Old Dominion * Duke * Duke The Citadel (7) # The Citadel (7) # The Citadel (7) # The Citadel (7) Morth Carolina-Wilmington * Maryland Georgia † Marshall Marshall (7) * Virginia
5/1 * - AC ACC 1984 Date 2/24 2/25 2/26 2/28 2/29 3/1 3/2 3/3 3/4 3/6 3/7 3/8 3/7 3/10 3/11 3/12 3/14 3/14 3/15 3/16	А ga Courtour 38 St А А А Н Н Н Н Н А А Н Н Н Н Н Н Н Н Н	W L cmm; name; name; W L L W L W W W L W W L W W L W W L W W L W W L W W L W W W L W	8-1 3-4 N1,A1 ent Overaa Score 11-17 10-3 10-5 2-5 4-5 9-1 3-6 6-3 11-4 7-1 4-7 6-0 2-1 5-8 5-4 5-8 5-4 5-2 6-9 8-1 7-3 6-0 6-2 7-2	South Carolina South Carolina - Chapel Hill, NC; + - II; 12-2 ACC, T-1st) Opponent Georgia Southern Georgia Southern Georgia Southern Ball State (7) Ball State (7) Warth Carolina-Wilmington North Carolina-Wil
5/1 * - ACC ACC 2/24 2/25 2/26 2/28 2/28 2/29 3/1 3/2 3/3 3/4 3/6 3/7 3/8 3/9 3/10 3/11 3/12 3/14 3/15 3/16 3/17	А ga Courto 38 31 31 31 31 31 31 31 31	W L amme; namme; M L L W L W L W W L W W L W W L W W L W W L W W L W W W L W W W L W W W W W L W W W W W W W L W W W W W W L W W W W W W L W W W W W W W L W W W W W W L W W W W W W L W W W W W W W L W W W W W W L W W W W W W L W W W W W L W W W W W L W W W W W L W W W W W W W W L W	8-1 3-4 N1,A1 ent Overaa Score 11-17 10-3 2-5 4-5 9-1 3-6 6-3 11-4 7-1 4-7 6-0 2-1 5-8 5-2 5-2 6-9 8-1 7-3 6-0 6-2 5-2 5-2 6-9 8-1 7-3 6-0 2-2 5-2 5-2 5-2 6-9 8-1 7-3 7-2 5-2 5-2 5-2 5-2 5-2 5-2 5-2 5-2 5-2 5	South Carolina South Carolina - Chapel Hill, NC; + - II; 12-2 ACC, T-1st) Opponent Georgia Southern Georgia Southern Georgia Southern Ball State (7) Ball S
5/1 * - AC ACC 1984 Date 2/24 2/25 2/26 2/28 2/28 2/29 3/1 3/2 3/3 3/4 3/6 3/6 3/7 3/8 3/9 3/10 3/11 3/12 3/14 3/15 3/16	А gã Tour (38 А А А А Н Н Н Н А А Н Н Н Н Н Н Н Н Н Н	W L amme; anname -17 W L W W L W W L W W L W W W L W W W L W W W L W W W L W	8-1 3-4 N1,A1 ent Overaa Score 11-17 10-3 10-5 2-5 4-5 4-5 11-4 7-1 3-6 6-3 11-4 7-7 5-8 5-4 5-2 6-9 5-2 6-9 7-2 6-0 6-2 7-2 3-6 6-2 7-2 3-7 6-0 6-2 7-2 3-6 6-2 7-2 3-7 6-2 7-3 7-3 7-5 7-5 7-5 7-5 7-5 7-5 7-5 7-5 7-5 7-5 7-5 7-5 7-5 7-5 7-5 7-5 7-5 7-5 7-5 7-7 7-7 7-7 7-7 7-7 7-7 7-7 7-7 7-7 7-7 7-7 7-7 7-7 7-7 7-7 7-7 7-7 7-7 7-7 7-7 7-7 7-7 7-7 7-7 7-7 7-7 7-7 7-7 7-7 7-7 7-7 7-7 7-7 7-7 7-7 7-7 7-7 7-7 7-7 7-7 7-7 7-7 7-7 7-7 7-7 7-7 7-7 7-7 7-7 7-7 7-7 7-7 7-7 7-7 7-7 7-7 7-7 7-7 7-7 7-7 7-7 7-7 7-7 7-7 7-7 7-7 7-7 7-7 7-7 7-7 7-7 7-7 7-7 7-7 7-7 7-7 7-7 7-7 7-7 7-7 7-7 7-7 7-7 7-7 7-7 7 7 7 7 7 7 7 	South Carolina South Carolina - Chapel Hill, NC; + - Georgia Southern Georgia Southern Georgia Southern Ball State (7) Ball State (7) Whether (7) South Carolina-Wilmington North C
5/1 * - AC ACC 1984 Date 2/24 2/25 2/26 2/28 2/29 3/1 3/2 3/3 3/4 3/6 3/7 3/8 3/9 3/10 3/11 3/12 3/14 3/14 3/15 3/14 3/15 3/14 3/15 3/16 3/17 3/18 3/19 3/21	А gar С то 38 38 38 38 38 4 4 4 4 4 4 4 4 4 4	W L amme; -W L W W L L W L W W L W W L W W L W W W L W W L W W L W W L W W L W W L W W L W W W L W W W W W L W W W L W W W L W W L W W L W W L W W L W W W L W W W W W L W W L W W L W W W L W W W W L W W W L W W W W W W W W L W W W W W W W W L W W L W W W L W W W W W W W W W W W L W W W L W	8-1 3-4 N1,A1 ent Overaa Score 11-17 10-3 10-5 2-5 4-5 -2-5 4-5 -2-5 4-5 -2 -5-8 5-4 5-2 6-9 11-4 7-7 6-0 6-2 7-2 3-7 6-2 7-2 3-7 6-2 7-2 3-7 6-2 7-2 3-7 6-2 7-2 3-7 6-2 7-2 3-7 6-2 7-2 3-7 6-2 7-2 3-7 6-2 7-2 3-7 6-2 7-2 3-7 6-2 7-2 3-7 6-2 7-2 3-7 6-2 7-2 3-7 6-2 7-2 7-2 7-2 7-2 7-2 7-2 7-2 7	South Carolina South Carolina - Chapel Hill, NC; + - Georgia Southern Georgia Southern Georgia Southern Ball State (7) Ball St
5/1 * - AC ACC 1984 Date 2/24 2/25 2/26 2/28 2/29 3/1 3/2 3/3 3/4 3/6 3/7 3/8 3/7 3/8 3/7 3/14 3/14 3/14 3/15 3/14 3/13 3/14 3/13 3/14 3/14 3/13 3/14 3/15 3/16 3/17 3/18 3/19 3/10 3/11 3/12 3/14 3/12 3/14 3/14 3/14 3/15 3/16 3/16 3/17 3/18 3/16 3/17 3/18 3/16 3/17 3/18 3/16 3/17 3/18 3/16 3/17 3/18 3/17 3/17 3/18 3/17 3/18 3/17 3/18 3/17 3/18 3/17 3/18 3/17 3/18 3/17 3/18 3/17 3/18 3/17 3/18 3/17 3/18 3/17 3/18 3/17 3/18 3/18 3/17 3/18 3/18 3/18 3/18 3/18 3/18 3/18 3/18	а gar Солта (38) а а а а а а а а а а а а а а а а а а а	W L amme; and - W L L W L W W L W W L W W L W W W L W W L W W L W W L W W L W W W L W	8-1 3-4 N1,A1 ent Overaa Score 11-17 10-3 10-5 2-55 4-5 9 3-66 6-3 11-4 7-1 4-60 6-3 5-1 5-8 5-4 5-9 8-1 5-8 5-4 5-9 8-1 5-8 5-4 5-9 8-1 5-8 5-4 5-9 8-1 5-8 5-9 8-1 5-8 5-9 8-1 5-9 5-1 5-8 5-2 5-9 8-1 5-8 5-2 5-8 5-2 5-9 8-1 5-8 5-2 5-9 8-1 5-2 5-8 5-2 5-9 8-1 5-2 5-8 5-2 5-9 8-1 5-2 5-8 5-2 5-9 8-1 5-8 5-2 5-9 8-1 5-2 5-8 5-2 5-8 5-2 5-9 5-2 5-7 5-2 5-8 5-2 5-8 5-2 5-9 5-2 5-7 5-2 5-8 5-2 5-7 5-2 5-8 5-2 5-9 5-2 5-2 5-2 5-2 5-2 5-2 5-2 5-2 5-2 5-2 5-2 5-2 5-2 5-2 5-2 5-2 5-2 5-2 5-2 5-2 5-2 5-2 5-2 5-2 5-2 5-2 5-2 5-2 5-2 5-2 5-2 5-2 5-2 5-2 5-2 5-2 5-2 5-2 5-2 5-2 5-2 5-2 5-2 5-2 5-2 5-2 5-2 5-2 5-2 5-2 5-2 5-2 5-2 5-2 5-2 5-2 5-2 5-2 5-2 5-2 5-2 5-2 5-2 5-2 5-2 5-2 5-2 5-2 5-2 5-2 5-2 5-2 5-2 5-2 5-2 5-2 5-2 5-2 5-2 5-2 5-2 5-2 5-2 5-2 5-2 5-2 5-2 5-2 5-2 5-2 5-2 5-2 5-2 5-2 5-2 5-2 5-2 5-2 5-2 5-2 5-2 5-2 5-2 5-2 5-2 5-2 5-2 5-2 5-2 5-2 5-2 5-2 5-2 5-2 5-2 5-2 5-2 5-2 5-2 5-2 5-2 5-2 5-2 5-2 5-2 5-2 5-2 5-2 5-2 5-2 5-2 5-2 5-2 5-2 5-2 5-2 5-2 5-2 5-2 5-2 5-2 5-2 5-2 5-2 5-2 5-2 5-2 5-2 5-2 5-2 5-2 5-2 5-2 5-2 5-2 5-2 5-2 5-2 5-2 5-2 5-2 5-2 5-5 5-5 5-5 5-5 5-5 5-5 5-5 5-5 5-5 5-5 5-5 5-5 5-5 5-5 5-5 5-5 5-5 5-5 5-5 5-5 5-5 5-5 5-5 5-5 5-5 5 5-5 5 5 5 5 5 5	South Carolina South Carolina - Chapel Hill, NC; + - Georgia Southern Georgia Southern Georgia Southern Ball State (7) Ball State (7) Marshall (7) Virginia Tech Virginia Tech Virginia Tech Alabama Alabama (7)
5/1 * - ACC ACC 1984 2/24 2/25 2/26 2/28 2/29 3/1 3/2 3/3 3/6 3/6 3/7 3/8 3/9 3/10 3/11 3/12 3/14 3/15 3/16 3/17 3/18 3/19 3/21 3/21 3/22 3/22	а gar Соло 38 А А А Н Н Н Н Н А А Н Н Н Н Н Н Н Н Н	W L ame; -17 L W W L L W L W W L W W L W W L W W L W W L W W L W W L W W L W W U W W L W W W W	8-1 3-4 N1,A1 ent Overaa Score 11-17 10-3 2-5 9-1 10-5 2-5 9-1 3-6 6-3 11-4 7-1 4-7 6-0 2-1 5-8 5-2 5-2 6-9 8-1 7-3 6-0 2-5 5-2 5-2 8-5 9-1 1-3 5-2 8-5 5-2 5-2 8-5 9-1 1-5 8-5 5-2 5-2 8-5 9-1 1-7 10-5 5-2 8-5 9-1 1-7 10-5 5-2 8-5 9-1 1-7 10-5 10-5 11-17 7-11 5-8 8-5 5-2 5-2 8-5 8-5 11-2 7-1 1-5 8-5 8-5 8-5 8-5 8-5 8-5 8-5 8	South Carolina South Carolina - Chapel Hill, NC; + - II; 12-2 ACC, T-1st) Opponent Georgia Southern Georgia Southern Georgia Southern Ball State (7) Ball State (7) # The Citadel (7) # The Citadel (7) worth Carolina-Wilmington North Ca
5/1 * - AC ACC 1984 Date 2/24 2/25 2/26 2/28 2/29 3/1 3/2 3/3 3/6 3/6 3/7 3/8 3/9 3/10 3/12 3/14 3/15 3/14 3/15 3/16 3/17 3/18 3/19 3/21 3/22 3/22 3/22 3/23	А gar Соло 38 А А А А А А А А А А А А А А А А А А А	W L ame; ame -17 L W W L L W L W W L W W L W W V L W W L W W L W W L W W L W W U W W W W	8-1 3-4 N1,A1 ent Overaa Score 11-17 10-3 2-5 9-1 10-5 9-1 3-6 6-3 11-4 7-1 4-7 6-0 2-1 5-8 5-4 5-2 5-2 8-5 9-1 7-3 6-0 6-2 3-6 6-3 11-7 6-0 2-1 5-8 5-2 5-2 8-5 7-2 3-6 6-2 3-6 6-2 3-6 6-3 11-4 7-1 4-7 6-0 2-1 5-8 8-5 5-2 5-2 8-5 6-2 3-6 6-2 3-6 6-3 11-4 7-1 4-7 6-0 6-2 3-6 6-2 3-6 6-3 11-4 7-1 4-7 6-0 6-2 3-6 6-2 3-6 6-2 3-6 6-2 3-6 6-2 8-5 5-2 8-5 6-2 8-5 7-2 8-5 6-2 8-5 7-2 8-5 8-5 8-5 8-5 8-5 8-5 8-5 8-5	South Carolina South Carolina - Chapel Hill, NC; + - II; 12-2 ACC, T-1st) Opponent Georgia Southern Georgia Southern Ball State (7) Ball State (7) Warbina (7) Alabama (7) Mississippi
5/1 * - AC ACC 1984 Date 2/24 2/25 2/26 2/28 2/29 3/1 3/2 3/3 3/4 3/6 3/6 3/7 3/8 3/9 3/10 3/12 3/12 3/14 3/15 3/16 3/17 3/18 3/19 3/21 3/22 3/23 3/24	а gar Соло 38 А А А А Н Н Н Н А А Н Н Н Н Н Н Н Н Н Н	W L ame; ame -17 L W W L L W L W W L W W L W W L W W L W W L W W L W	8-1 3-4 N1,A1 ent Overaa Score 11-17 10-3 10-5 9-1 3-6 6-3 11-4 7-1 5-8 5-4 5-9 8-1 7-3 6-0 6-2 7-2 8-0 4-5 9-1 7-3 6-0 6-2 7-2 8-0 9-1 7-3 6-0 6-2 7-2 8-0 9-1 7-3 6-0 6-2 7-2 8-0 9-1 7-3 6-0 6-2 7-2 8-0 9-1 7-3 6-0 6-2 7-2 8-0 8-1 7-3 6-0 6-2 7-2 8-0 8-1 7-3 6-0 6-2 7-2 8-0 8-1 7-3 6-0 6-2 7-2 8-0 8-1 7-3 6-0 6-2 7-2 8-0 8-1 7-3 8-1 7-3 8-1 7-3 8-1 7-3 8-1 7-3 8-1 7-3 8-1 7-3 8-1 7-3 8-1 7-3 8-1 7-3 8-1 7-2 8-1 7-3 8-1 7-3 8-1 7-2 8-1 8-1 7-3 8-1 7-3 8-1 7-2 8-1 8-1 7-3 8-1 8-1 8-1 8-1 8-1 8-1 8-1 8-1	South Carolina South Carolina - Chapel Hill, NC; + -
5/1 * - AC ACC 1984 Date 2/24 2/25 2/26 2/28 2/29 3/1 3/2 3/3 3/6 3/6 3/7 3/8 3/9 3/10 3/12 3/14 3/15 3/14 3/15 3/16 3/17 3/18 3/19 3/21 3/22 3/22 3/22 3/23	А gar Соло 38 А А А А А А А А А А А А А А А А А А А	W L ame; ame -17 L W W L L W L W W L W W L W W V L W W L W W L W W L W W L W W U W W U W W W U W W U W W U W U	8-1 3-4 N1,A1 ent Overaa Score 11-17 10-3 2-5 9-1 10-5 9-1 3-6 6-3 11-4 7-1 4-7 6-0 2-1 5-8 5-4 5-2 5-2 8-5 9-1 7-3 6-0 6-2 3-6 6-3 11-7 6-0 2-1 5-8 5-2 5-2 8-5 7-2 3-6 6-2 3-6 6-2 3-6 6-3 11-4 7-1 4-7 6-0 2-1 5-8 8-5 5-2 5-2 8-5 6-2 3-6 6-2 3-6 6-3 11-4 7-1 4-7 6-0 6-2 3-6 6-2 3-6 6-3 11-4 7-1 4-7 6-0 6-2 3-6 6-2 3-6 6-2 3-6 6-2 3-6 6-2 8-5 5-2 8-5 6-2 8-5 7-2 8-5 6-2 8-5 7-2 8-5 8-5 8-5 8-5 8-5 8-5 8-5 8-5	South Carolina South Carolina - Chapel Hill, NC; + - II; 12-2 ACC, T-1st) Opponent Georgia Southern Georgia Southern Ball State (7) Ball State (7) Warbina (7) Alabama (7) Mississippi

138

2/24 H W 2/26

2/27 А L 2-4

3/1

3/2

3/4 н w 8-0

А L

А L

А Т

5-1 * Georgia Tech

W

3/28 H



3/29	н	w	13-0	Florida State	4/24 A
3/30	н	W	13-3	Florida State	4/25 A
3/31	н	L	2-5	* N.C. State	4/26 A
4/1 4/5	H H	L W	1-3 5-3	* North Carolina Western Carolina	4/27 A 4/28 A
4/6	A	w	13-1		4/20 /
4/7	A	W	15-7	*N.C. State	4/30 H
4/8	А	W	5-1	* North Carolina	5/10 H
4/10	H	L	7-9	Furman	5/11 H
4/11 4/12	A A	W L	7-2 2-9	* Georgia Tech Western Carolina	5/13 H 5/14 H
4/12	A	W	2-9 10-1		5/14 F
4/14	Ĥ	w	9-3		5/16 F
4/15	А	W	6-0	Winthrop	5/17 N2
4/16	Н	w	19-0	Augusta	5/18 N2
	N1	L		+ Duke	5/19 N2
4/19 4/20	N1 N1	W W		+ Virginia + Maryland	* - ACC Greenvi
4/21	N1	L		+ North Carolina	Wilhelm
4/24	A	L	11-14	Georgia	ever pla
4/25	н	w	5-2	Georgia	
4/26	н	W	11-1	Erskine	1986 (
4/28	A	W	11-5	Vanderbilt	Date S
				Durham, NC; + - ACC elm's 700th victory; # -	2/15 A 2/16 A
			game	#in \$ 700th victory, # -	2/10 /
	.,		game		2/22 /
		-30-	1 Over	rall; 9–4 ACC, T–1 st)	2/23 A
Date			Score	Opponent	2/28 H
2/16	A	L	9-10	The Citadel (10)	3/1 F
2/17 2/23	A	W	12-5 5-3	The Citadel	3/2 F
2/23	A A	W L	5-3 3-10	Valdosta State (8) Valdosta State (7)	3/3 H 3/4 H
2/25	A	Ŵ	9-0	Valdosta State (7)	3/5 F
2/25	A	W	6-5	Valdosta State (7)	3/7 H
2/28	н	L	3-4	North Carolina-Charlotte	3/8 H
3/2	Α	L	2-11	North Carolina-Wilmington (7)	3/9 H
3/2	Α	W	9-4	• • • •	3/11 F
3/3	A	L	5-8	North Carolina-Wilmington	3/12 H
3/5 3/6	H H	W W	5-0 11-2	*Duke *Duke	3/15 A 3/16 A
3/7	н	L	4-6	Old Dominion	3/10
3/8	н	w	8-2	Old Dominion	3/18 A
3/9	А	W	4-3	North Carolina-Charlotte (10)	3/19 A
3/10	Α	W	11-4	Francis Marion	3/21 A
3/11	A	L	7-8	Campbell	3/22 /
3/12	A	L	6-10	East Tennessee State	3/22 A
3/13 3/15	A A	W T	15-4 4-4	East Tennessee State Virginia Tech (8)	3/23 / 3/25 H
3/16	A	Ĺ	7-14	Virginia Tech	3/25 F
3/17	A	L	6-20	Virginia Tech	3/27 H
3/18	н	w	3-1	Georgia Southern	3/28 H
3/19	н	w	11-4	Georgia Southern	3/29 H
3/20	н	w	4-3	Kentucky	3/30 H
3/22	Н	L	3-7	Kentucky	4/1 /
3/23 3/24	A A	W W	10-9 7-4	* Wake Forest * Wake Forest	4/2 H 4/4 A
3/24 3/25	A	W	7-4 19-10	Furman	4/4 F 4/5 A
3/26	A	L	11-14	Georgia	4/6 A
3/28	А	L	1-19	* Virginia	4/9 A
3/30	А	W	7-1	* Maryland (7)	4/10 H
3/30	A	W	6-0	* Maryland (7)	4/12 <i>A</i>
4/1	н	W W	16-8	Alabama	4/13 A
4/2 4/2	H H	L	5-4 5-9	Alabama (8) Alabama (7)	4/15 H 4/16 H
4/3	н	w	4-2	*Georgia Tech	4/17 F
4/5	н	w		†North Carolina	4/18 H
4/6	н	w	7-1	* N.C. State	4/19 H
4/7	н	W	13-5	Winthrop	4/20 H
4/9	Н	w	3-2		4/22
4/10	A A	L W	8-9	* Georgia Tech	4/24 H
4/12 4/13	A	L	17-0 3-10	Davidson * North Carolina	4/25 H 4/26 H
4/13	A	L	4-9	*N.C. State	4/20 F
4/17	N1	w		+ Maryland	5/3 A
4/18	N1	W	3-2	+ North Carolina	5/4 A
4/19	A1	L		+ Georgia Tech	5/5 A
	N1	w		+ Virginia	5/6 A
4/20 4/23	A1 A	L W		+ Georgia Tech Western Carolina	5/7 H 5/9 N ²
4/23	A	٧V	9-2	vvestern Carolina	1 D/9 N

4/24	А	L	4-11	Georgia
4/25	А	W	6-5	Erskine
4/26 4/27	A A	L L	2-14 6-11	South Carolina South Carolina
4/27	A	L	5-6	South Carolina
4/29	н	w	16-5	South Carolina-Aiken
4/30	н	L	3-4	Georgia
5/10 5/11	H H	L W	2-5 4-3	Florida International Florida International
5/13	н	w	4-3 13-1	^ Furman
5/14	н	L	6-12	South Carolina
5/15	н	L	6-8	South Carolina
5/16 5/17	Н N2	L	3-8 4-10	South Carolina New Orleans
5/18	N2	W	4-10 12-3	New Orleans
5/19	N2	L	3-8	New Orleans (8)
				1 - Atlanta, GA; N2 -
				CC Tournament; † - ry; ^ - first night game
			Clemso	
	·			
				all; 9–4 ACC, 3rd)
Date 2/15	St A	W-L W	Score 12-5	Opponent Coastal Carolina
2/15	Â	L	3-9	Coastal Carolina
2/21	А	L	3-9	Georgia Southern
2/22	Α	W	12-9	Georgia Southern
2/23 2/28	A H	W W	12-10 12-2	Georgia Southern (10) Vanderbilt
3/1	н	L	3-6	Vanderbilt
3/2	н	L	6-11	Appalachian State
3/3	н	W	13-5	The Citadel
3/4 3/5	н Н	W W	16-5 5-4	The Citadel Old Dominion
3/7	н	w	18-8	Francis Marion
3/8	н	L	5-7	Campbell
3/9	н	W	9-4	Winthrop
3/11 3/12	H H	L W	1-2 15-4	Old Dominion * Virginia
3/12	A	W	8-7	New Orleans (12)
3/16	A	L	8-11	New Orleans
3/17	А	L	7-8	New Orleans
3/18 3/19	A A	W W	11-7 10-7	South Alabama South Alabama
3/21	A	L	1-5	Auburn
3/22	А	L	2-5	Auburn (7)
3/22	A	L	8-9	Auburn (7)
3/23 3/25	A H	W W	14-11 9-2	Auburn Illinois
3/26	н	w	6-5	Illinois
3/27	н	w	23-8	* Maryland
3/28	н	W	9-2	* Maryland
3/29 3/30	H H	W W	7-1 22-2	* Wake Forest * Wake Forest
4/1	A	w	9-7	Furman
4/2	н	w	5-4	Georgia
4/4	A	W	8-0	Western Carolina
4/5 4/6	A A	W W	6-1 15-1	* Duke * Duke
4/9	A	L	6-13	Georgia
4/10	н	w	18-2	Georgia
4/12 4/13	A A	L L	8-12	* N.C. State
4/13 4/15	H	w	8-9 14-1	* North Carolina East Tennessee State
4/16	н	w	6-3	Furman
4/17	н	w	13-7	Western Carolina
4/18	н	w	14-7	Davidson
4/19 4/20	H H	W L	6-2 2-6	* North Carolina * N.C. State
4/22	A	w	6-3	*Georgia Tech
4/24	н	w	9-7	North Carolina-Charlotte
4/25	н	w	16-5	South Carolina
4/26 4/27	H H	W L	9-5 4-9	South Carolina South Carolina (12)
4/2/ 5/3	A	w	4-9 14-11	South Carolina
5/4	А	L	0-5	South Carolina
5/5	A	W		†South Carolina
5/6 5/7	A H	W L	14-7 0-7	Augusta * Georgia Tech
5/9	N1	L	5-6	Miami (FL)
_				

Durhan	1 W 2 W 2 L 5 2 W 2 L C game; M	9-5 1 6-5 + \ 5-16 + (7-2 + 1 4-6 + 1 N1 - Gr - ACC	Miami (FL) Miami (FL) Wake Forest (14) Georgia Tech Maryland (10) N.C. State reenville, SC; N2 - Tournament; † -
5/17 N * - ACC Durhan Wilhelm 1987 (S Ran Rank Date S 2/23 - 2/23 - 2/23 - 3/1 3/2 3/1 3/2 3/2 3/3 3/2 3/3 3/3 3/3 3/3 3/1 3/13 3/13 3/10 3/10 3/10 3/13 3/14 3/17 3/18 3/20 3/21 3/22 3/23 3/25 3/25 3/25 3/26 3/20 3/21 3/18 4/1 3/18 3/20 3/21 3/22 3/25 3/25 3/26 3/20 3/21 4/1 3/18 4/2 4/4 4/5 4/6 4/7 4/4 4/5 4/10 4/11 4/15 4/16 4/11 4/15 4/16 4/11 4/15 4/16 4/11 4/15 4/16 4/11 4/16 4/11 4/12 4/14 4/15 4/16 4/11 4/12 4/13 4/12 4/14 4/15 4/16 4/19 4/10 4/12 4/13 4/10 4/12 4/14 4/15 4/16 4/19 4/10 4/12 4/10 4/12 4/13 4/10 4/12 4/14 4/15 4/16 4/19 4/10 4/12 4/10 4/12 4/14 4/10 4/12 4/14 4/15 4/16 4/19 4/10 4/12 4/10 4/12 4/10 4/12 4/13 4/10 4/12 4/14 4/15 4/16 4/16 4/10	2 L ; f n, NC; + 1 54-14-11 ked 10th I 56 ked 10th I 57 ked 10th I 58 W 4 W 59 10th I 58 W 59 10th I 58 W 59 10th I 58 W 50 10th I 58 W 50 10th I 51 W 51 10th I 51 10t	4-6 +1 1-1 - Grc - ACC victory 9-3	N.C. State eenville, SC; N2 - Tournament; † - II; 16–5 ACC, 2nd) seball America egiate Baseball Dpponent The Citadel (7) The Citadel (7) The Citadel (7) The Citadel (7) Western Carolina Appalachian State (8) Appalachian State (7) forth Carolina-Wilmington (7) Vorth Carolina-Wilmington (7) Old Dominion Did Dominion Did Dominion Did Dominion Georgia Southern Georgia Southern Georgia Southern Georgia Southern Georgia Southern Georgia Southern Georgia Southern Georgia Southern Georgia Couthern Marshall (7) Marshall Virginia Florida International Florida International Florida International Florida International Florida International Viami (FL) Miami (FL) Miami (FL) Miami (FL) Miami (FL) Miami (FL) Miami (FL) Miami (FL) North Carolina-Charlotte (7) Georgia Georgia Seorgia Tech Wake Forest Wake Forest Duke Duke Duke South Carolina
4/21 I 4/22 4/25 N 4/26 5/2 5/3 5/5 5/6 5/7 5/7 5/7 5/8 I 5/10 I 5/13 N 5/14 N 5/15 N 5/16 N 5/16 N 5/16 N 5/17 N 5/18 N 5/14 N 5/16 N	H W A L A L 1 W A W B W A W A W B W C W C L C L C L C L C L C <td>7-3 (2-12 *(3-4 *1 9-8 *1 14-8 *1 5-3 (8-7 *] 10-8 †°[14-5 °[6-7 (6-7 (1-0 (1-1 (1-1 (1-1 (1-7 +(1-7 (7-11 +1 8-0 ()</td> <td>South Carolina South Carolina Georgia Tech North Carolina N.C. State North Carolina South Carolina South Carolina Maryland Duke (8) Duke (8) Duke South Alabama South Alabama Make Forest North Carolina N.C. State Georgia Tech N.C. State West Virginia</td>	7-3 (2-12 * (3-4 * 1 9-8 * 1 14-8 * 1 5-3 (8-7 *] 10-8 † °[14-5 ° [6-7 (6-7 (1-0 (1-1 (1-1 (1-1 (1-7 + (1-7 (7-11 + 1 8-0 ()	South Carolina South Carolina Georgia Tech North Carolina N.C. State North Carolina South Carolina South Carolina Maryland Duke (8) Duke (8) Duke South Alabama South Alabama Make Forest North Carolina N.C. State Georgia Tech N.C. State West Virginia

5/22	N3	w	6.2	\$Seton Hall
5/23		L	5-6	
5/23	N3	W	6-3	\$Auburn
5/24	N3	L	2-4	\$Arkansas
				Chapel Hill, NC; N2 -
				luntsville, AL; + - ACC
Tourr	name	ent; \$	- NCA	A South Regional; † -
Wilhe	elm's	8501	h victo	ry; ^o - does not count
				- exhibition, does not
				exhibition, does not
coun	t in re	ecord	1	
1988	3 (54	1-14	0ver	all;18–2 ACC, 1st)
R	anke	ed 15	th by E	Baseball America
				ollegiate Baseball
			-	-
Date	St		Score	Opponent
2/20	Α	W	8-1	Auburn
2/21	Α	L	2-5	Auburn
2/24	н	w	23-6	North Carolina-Charlotte
2/25	н	w	13-12	Georgia
2/27	Α	W	12-1	North Carolina-Wilmington
2/28	Α	W	13-2	North Carolina-Wilmington
3/1	н	w	8-4	Western Carolina
3/2	н	w	15-3	Furman
3/3	н	w	11-4	East Tennessee State
3/5	Α	W	9-4	North Carolina-Charlotte
3/6	н	w	7-1	Appalachian State
3/7	н	w	15-2	Old Dominion
3/8	н	w	7-1	Old Dominion
3/9	н	w	10-2	Old Dominion
3/10	н	w	7-5	Liberty
3/12	н	w	9-6	* Virginia
3/14	N1	w	10-7	-
				Long Beach State
3/15	N1	L	2-9	Brigham Young
3/16	N1	L	5-6	Washington State
3/17	A1	L	10-13	Fresno State
3/18	N1	w	5-3	George Washington
				• •
3/19	N1	W	9-3	Oregon State (7)
3/21	н	w	6-0	* Maryland (7)
3/21	н	w	5-4	* Maryland (7)
3/22	А	L	7-8	Georgia
	A	w		Furman
3/23			12-7	
3/24	н	w	11-4	Ohio State
3/26	н	L	1-7	Ohio State (7)
3/26	н	w	4-3	Ohio State (7)
3/27	н	w	8-4	Coastal Carolina
		w		
3/28	н		7-3	Coastal Carolina
4/1	н	w	5-2	* North Carolina
4/2	н	w	8-5	* North Carolina
4/3	н	w	9-8	* N.C. State
4/4	н	w	20-11	Western Carolina
4/5	н	w	11-10	^ Greenville Braves
4/6	н	w	7-3	†* Georgia Tech
4/9	Α	W	10-3	* Duke (7)
4/9	A	W		* Duke (7)
				· · /
4/10	А	W	8-7	* Wake Forest
4/13	Α	W	4-2	* Georgia Tech
4/14	Α	W	12-4	Western Carolina
4/15	н	w	11-3	*Duke
4/16	н	w	11-7	* Wake Forest
4/17		w		
	н		8-5	* Wake Forest
4/19	н	w	18-8	Tennessee
4/20	н	w	6-1	Tennessee
4/21	н	w	7-4	* Georgia Tech
4/22	н	w	7-6	South Carolina
4/23	н	L	7-11	South Carolina
4/24	н	w	8-5	South Carolina
4/30	Α	W	5-2	South Carolina
5/1	А	L	6-7	South Carolina
5/2	A	W	8-3	* Virginia
5/3	Α	W	6-0	* Virginia
5/6	Α	L	3-6	*N.C. State
5/7	A	L		*N.C. State
5/8	A	W	8-6	* North Carolina
5/11	N2	W		+Duke
5/12	N2	L	0-1	+ North Carolina
	N2	W		+ Maryland
5/14				+North Carolina
	NO			r norur Garuillia
	N2	w		Alasth Oscal
5/14	N2	L	6-7	+ North Carolina
		L W		Saint John's
5/14	N2	L	6-7	

9-2 Western Carolina

4/23 A W



5/26 N4 W 3-2 \$Fordham (19) 5/29 N4 1-6 \$Rutgers 1 5/29 N4 W 11-1 \$Saint John's 5/30 N4 L 7-8 \$Kentucky - ACC game; N1,A1 - Best of the West Tournament @ Fresno, CA; N2 - Greenville, SC; N3 - Boardwalk & Baseball @ Orlando, FL; N4 - NCAA Northeast Regional; New Britain, CT; + - ACC Tournament \$ - NCAA Northeast Regional; ^ - exhibition, does not count in standings; † - Wilhelm's 900th victorv 1989 (50-20 Overall; 13-5 ACC, 2nd) ACC Champions Ranked 14th by Baseball America Ranked 14th by Collegiate Baseball Date St W-L Score Opponent Coastal Carolina 2/18 Α W 22-5 2/19 А W 6-5 Coastal Carolina 2/25 н w Auburn 4-2 2/26 н L 6-7 Auburn н w Western Carolina 2/28 9-8 w 3/2 н 13-4 East Tennessee State 3/4 н w 15-2 North Carolina-Wilmington 3/5 н w 9-4 North Carolina-Wilmington 3/6 н L 1-3 Old Dominion (10) 3/7 н w Old Dominion 6-3 3/8 н w Old Dominion (15) 3-2 3/10 н w 5-4 Appalachian State (10) н w 10-4 3/11 * Virginia 3/12 н w 8-2 * Virginia н w Western Carolina 3/14 7-6 3/15 н w 3-0 Furman 3/18 н w 16-3 * Maryland 3/19 А W 11-0 * Wake Forest 3/20 А W 6-2 ^* Wake Forest 3/24 А W 6-4 * N.C. State 3/25 А W 4-3 * North Carolina 3/26 А 1 0-3 * North Carolina 3/28 н w 7-5 Seton Hall 3/29 н w 8-5 Seton Hall 3/30 н w 17-7 Seton Hall South Carolina 3/31 н w 7-1 w 4/1 н 12-6 South Carolina 4/2 н w 9-6 South Carolina w 4/3 н 15-4 Davidson w 4/5 А 7-5 Tennessee 4/6 А W 14-2 Western Carolina 4/9 н w * Wake Forest 6-3 4/10 н w Western Carolina 12-4 4/11 Α W 4-0 Furman 4/12 А W 7-5 * Georgia Tech 8-0 * Virginia 4/14 А W 4-5 * Maryland (12) 4/16 А L 4/16 А L 3-4 * Maryland (5) 4/18 А L 5-6 Georgia н w 4/19 16-5 Georgia Tech 4/20 W South Carolina А 5-3 4/21 А 1 South Carolina 3-8 4/22 А L 1-7 South Carolina 3-4 * North Carolina 4/23 н L 4/25 н w 3-2 Georgia (12) * Georgia Tech 4/26 Α L 4-11 4/28 н L 5-11 Miami (FL) н Miami (FL) 4/29 L 2-10 4/30 w 5-4 + Miami (FL) н 11-3 * N.C. State 5/6 н w 5/7 н w * N.C. State 13-6 5/8 A1 Georgia Southern L 1-4 5/9 N1 w 4-1 Armstrong State 5/9 A1 L 7-9 Georgia Southern (5) 5/10 N1 L 3-5 Armstrong State 5/10 A1 L 1-2 Georgia Southern 5/13 N2 W 8-0 + Maryland 5/14 N2 W 9-3 + Georgia Tech 5/15 N2 W 5-4 + North Carolina 5/16 N2 W 9-2 + N.C. State 5/16 N2 W 12-4 + North Carolina 5/19 N3 L 6-8 % Arizona (10)

5/20 5/21 5/22	N3			
5/21	N3			
5/21		L	0-2 9	% Miami (FL)
				()
5/22	N3	W		%New Orleans
0/22	A3	W	7-0%	% North Carolina
5/25	N4	W	6-2	\$ Stetson
5/26		L		\$Auburn
				-
5/27	N4	W	13-5	\$ Stetson
5/27	N4	W	11-1	\$Auburn
5/28	A4	L		\$ Florida State
* - A0	CC	jame	; + - A	CC Tournament; \$ -
NCAA	۹Atla	ntic l	Regiona	al; † - Wilhelm's 950th
				tesboro, GA; N2 -
				3 - Chapel Hill, NC;
N4,A4	4 - Ta	allaha	assee, F	L; % - Carolina Invi-
tation	al· ^	- aa	me sus	spended at Winston-
				due to rain (completed
				de lo fain (completed
at Cle	emso	n Ap	r. 9)	
1 000	(43	-23	Overa	II; 14-6 ACC, 2nd)
Date	St	W-L	Score	Opponent
2/17	Α	W	13-8	North Carolina-Wilmington
2/18	А	W	18-2	North Carolina-Wilmington
				•
2/24	А	W	6-3	Auburn
2/25	Α	W	6-0	Auburn
2/28	н	w	14-2	Western Carolina
3/4	А	W	12-9	*Duke
3/4	Α	L	3-4	* Duke
3/6	н	w	5-3	Old Dominion
		w		
3/7	н		6-5	Old Dominion
3/8	н	w	8-1	Old Dominion
3/9	н	w	10-4	* Wake Forest
3/10	н	L	1-3	* Wake Forest
3/11	н	w	11-8	* Wake Forest
3/12	н	w	13-0	Marshall
3/13	н	w	7-3	Marshall
3/14	н	w	16-2	Marshall
3/17	н	w	10-1	* Maryland (7)
3/17	н	w	7-1	* Maryland (7)
3/18	н	w	8-1	*Maryland
	н	w		
3/19			12-6	Ohio
3/20	н	w	6-4	Ohio
3/22	Α	L	2-9	Miami (FL)
3/23	А	L	5-11	Miami (FL)
3/24	А	L	1-2	Miami (FL)
3/27	н	L	2-11	Coastal Carolina (7)
3/27	н	w	1-0	Coastal Carolina (7)
				Coastal Carolina (7)
3/28	А	L	8-9	Coastal Carolina (7) Georgia
3/28 3/31	A N1	L W	8-9 6-0	Coastal Carolina (7) Georgia South Carolina
3/28	А	L	8-9	Coastal Carolina (7) Georgia
3/28 3/31	A N1	L W	8-9 6-0	Coastal Carolina (7) Georgia South Carolina
3/28 3/31 4/1 4/2	A N1 H H	L W W	8-9 6-0 6-5 9-0	Coastal Carolina (7) Georgia South Carolina South Carolina (11) South Carolina
3/28 3/31 4/1 4/2 4/3	A N1 H H H	L W W W	8-9 6-0 6-5 9-0 11-4	Coastal Carolina (7) Georgia South Carolina South Carolina (11) South Carolina East Tennessee State
3/28 3/31 4/1 4/2 4/3 4/4	A N1 H H A	L W W W W	8-9 6-0 6-5 9-0 11-4 10-2	Coastal Carolina (7) Georgia South Carolina South Carolina (11) South Carolina East Tennessee State Furman
3/28 3/31 4/1 4/2 4/3	A N1 H H A A	L W W W	8-9 6-0 6-5 9-0 11-4	Coastal Carolina (7) Georgia South Carolina South Carolina (11) South Carolina East Tennessee State
3/28 3/31 4/1 4/2 4/3 4/4	A N1 H H A	L W W W W	8-9 6-0 6-5 9-0 11-4 10-2	Coastal Carolina (7) Georgia South Carolina South Carolina (11) South Carolina East Tennessee State Furman
3/28 3/31 4/1 4/2 4/3 4/4 4/6 4/7	A N1 H H A A A	L W W W W L L	8-9 6-0 6-5 9-0 11-4 10-2 8-10 3-9	Coastal Carolina (7) Georgia South Carolina South Carolina (11) South Carolina East Tennessee State Furman * North Carolina * North Carolina
3/28 3/31 4/1 4/2 4/3 4/4 4/6 4/7 4/8	A N1 H H A A A A	L W W W W L L L	8-9 6-0 6-5 9-0 11-4 10-2 8-10 3-9 10-11	Coastal Carolina (7) Georgia South Carolina South Carolina (11) South Carolina East Tennessee State Furman * North Carolina * North Carolina * North Carolina
3/28 3/31 4/1 4/2 4/3 4/4 4/6 4/7 4/8 4/10	A N1 H H A A A A H	L W W W W V L L L W	8-9 6-0 6-5 9-0 11-4 10-2 8-10 3-9 10-11 2-1	Coastal Carolina (7) Georgia South Carolina South Carolina (11) South Carolina East Tennessee State Furman * North Carolina * North Carolina * North Carolina Appalachian State (7)
3/28 3/31 4/1 4/2 4/3 4/4 4/6 4/7 4/8	A N1 H H A A A A	L W W W W L L L	8-9 6-0 6-5 9-0 11-4 10-2 8-10 3-9 10-11	Coastal Carolina (7) Georgia South Carolina South Carolina (11) South Carolina East Tennessee State Furman * North Carolina * North Carolina * North Carolina
3/28 3/31 4/1 4/2 4/3 4/4 4/6 4/7 4/8 4/10 4/11	A N1 H H A A A A H H	L	8-9 6-0 6-5 9-0 11-4 10-2 8-10 3-9 10-11 2-1 17-6	Coastal Carolina (7) Georgia South Carolina South Carolina (11) South Carolina East Tennessee State Furman * North Carolina * North Carolina * North Carolina * North Carolina Appalachian State (7) Furman
3/28 3/31 4/1 4/2 4/3 4/4 4/6 4/7 4/8 4/10 4/11 4/12	A	∟ ♥ ♥ ♥ ♥ ♥ ∟ ∟ ∟ ♥ ♥ ∟	8-9 6-0 6-5 9-0 11-4 10-2 8-10 3-9 10-11 2-1 17-6 2-21	Coastal Carolina (7) Georgia South Carolina South Carolina (11) South Carolina East Tennessee State Furman * North Carolina * North Carolina Appalachian State (7) Furman South Carolina
3/28 3/31 4/1 4/2 4/3 4/4 4/6 4/7 4/8 4/10 4/11 4/12 4/13	A N1 H H A A A A H H A H	∟ ♡ ¥ ¥ ¥ ♡ ∟ ∟ ∟ ¥ ¥ ∟ ¥	8-9 6-0 6-5 9-0 11-4 10-2 8-10 3-9 10-11 2-1 17-6 2-21 6-3	Coastal Carolina (7) Georgia South Carolina South Carolina (11) South Carolina East Tennessee State Furman * North Carolina * North Carolina * North Carolina Appalachian State (7) Furman South Carolina * N.C. State
3/28 3/31 4/1 4/2 4/3 4/4 4/6 4/7 4/8 4/10 4/11 4/12	A	∟ ♥ ♥ ♥ ♥ ♥ ∟ ∟ ∟ ♥ ♥ ∟	8-9 6-0 6-5 9-0 11-4 10-2 8-10 3-9 10-11 2-1 17-6 2-21	Coastal Carolina (7) Georgia South Carolina South Carolina (11) South Carolina East Tennessee State Furman * North Carolina * North Carolina Appalachian State (7) Furman South Carolina
3/28 3/31 4/1 4/2 4/3 4/4 4/6 4/7 4/8 4/10 4/11 4/12 4/13	A N1 H H A A A A H H A H	∟ ♡ ¥ ¥ ¥ ♡ ∟ ∟ ∟ ¥ ¥ ∟ ¥	8-9 6-0 6-5 9-0 11-4 10-2 8-10 3-9 10-11 2-1 17-6 2-21 6-3	Coastal Carolina (7) Georgia South Carolina South Carolina (11) South Carolina East Tennessee State Furman * North Carolina * North Carolina * North Carolina Appalachian State (7) Furman South Carolina * N.C. State
3/28 3/31 4/1 4/2 4/3 4/4 4/6 4/7 4/8 4/10 4/11 4/12 4/13 4/14 4/15	A 1 H H A A A A H H A H H H	L W W W W L L L W W L W W W	8-9 6-0 6-5 9-0 11-4 10-2 8-10 3-9 10-11 2-1 17-6 2-21 6-3 20-4 6-5	Coastal Carolina (7) Georgia South Carolina (11) South Carolina (11) South Carolina East Tennessee State Furman * North Carolina * North Carolina * North Carolina * North Carolina Appalachian State (7) Furman South Carolina * N.C. State * N.C. State
3/28 3/31 4/1 4/2 4/3 4/4 4/6 4/7 4/8 4/10 4/11 4/12 4/13 4/14 4/15 4/17	A N H H H A A A A H H A H H H H	L W W W W V L L L W W L V V W V V V V V V V V V V V V V V V V V	8-9 6-0 6-5 9-0 11-4 10-2 8-10 3-9 10-11 2-1 17-6 2-21 6-3 20-4 6-5 13-0	Coastal Carolina (7) Georgia South Carolina South Carolina (11) South Carolina East Tennessee State Furman * North Carolina * N.C. State * N.C. State Georgia Southern
3/28 3/31 4/1 4/2 4/3 4/4 4/6 4/7 4/8 4/10 4/11 4/12 4/13 4/14 4/15 4/17 4/18	A N H H H A A A A H H A H H H H H	L \V V V V V L L L V V V V V V L L L V V V V V V V L L L V V V V V V V V V V V V V V V V 	8-9 6-0 6-5 9-0 11-4 10-2 8-10 3-9 10-11 2-1 6-3 2-21 6-3 20-4 6-5 13-0 6-9	Coastal Carolina (7) Georgia South Carolina South Carolina (11) South Carolina East Tennessee State Furman * North Carolina * North Carolina * North Carolina Appalachian State (7) Furman South Carolina * N.C. State * N.C. State * N.C. State @Georgia Southern Georgia Southern
3/28 3/31 4/1 4/2 4/3 4/4 4/6 4/7 4/8 4/10 4/11 4/12 4/13 4/14 4/15 4/17	A N H H H A A A A H H A H H H H	L W W W W V L L L W W L V V W V V V V V V V V V V V V V V V V V	8-9 6-0 6-5 9-0 11-4 10-2 8-10 3-9 10-11 2-1 17-6 2-21 6-3 20-4 6-5 13-0	Coastal Carolina (7) Georgia South Carolina South Carolina (11) South Carolina East Tennessee State Furman * North Carolina * N.C. State * N.C. State Georgia Southern
3/28 3/31 4/1 4/2 4/3 4/4 4/6 4/7 4/8 4/10 4/11 4/12 4/13 4/14 4/15 4/17 4/18 4/20	A N H H H A A A A H H A H H H H A	L	8-9 6-0 6-5 9-0 11-4 10-2 8-10 3-9 10-11 2-1 6-3 6-3 6-3 6-3 13-0 6-9 12-6	Coastal Carolina (7) Georgia South Carolina South Carolina (11) South Carolina East Tennessee State Furman * North Carolina * North Carolina * North Carolina Appalachian State (7) Furman South Carolina * N.C. State * N.C. State * N.C. State * N.C. State & N.C. State * N.C. State Georgia Southern Georgia Southern * Virginia
3/28 3/31 4/1 4/2 4/3 4/4 4/6 4/7 4/8 4/10 4/11 4/12 4/13 4/14 4/15 4/17 4/18 4/20 4/21	A N H H H A A A A H H H H H H H A A	L	8-9 6-0 6-5 9-0 11-4 10-2 8-10 3-9 10-11 2-1 17-6 2-21 6-3 20-4 6-3 13-0 6-9 12-6 19-3	Coastal Carolina (7) Georgia South Carolina South Carolina (11) South Carolina East Tennessee State Furman * North Carolina * North Carolina * North Carolina * North Carolina Appalachian State (7) Furman South Carolina * N.C. State * N.C. State * N.C. State Georgia Southern Georgia Southern * Virginia
3/28 3/31 4/1 4/2 4/3 4/4 4/6 4/7 4/8 4/10 4/11 4/12 4/13 4/14 4/15 4/15 4/15 4/20 4/21 4/22	A N H H H A A A H H H H H H A A A	$\label{eq:linear} \begin{tabular}{c} tabul$	8-9 6-0 6-5 9-0 11-4 10-2 8-10 3-9 10-11 2-1 6-3 20-4 6-3 20-4 6-5 13-0 6-9 12-6 19-3 8-0	Coastal Carolina (7) Georgia South Carolina South Carolina East Tennessee State Furman * North Carolina * North Carolina * North Carolina * North Carolina * North Carolina * Appalachian State (7) Furman South Carolina * N.C. State * N.C. State * N.C. State * N.C. State georgia Southern Georgia Southern * Virginia * Virginia
3/28 3/31 4/1 4/2 4/3 4/4 4/6 4/7 4/8 4/10 4/11 4/12 4/13 4/14 4/15 4/17 4/18 4/12 4/12 4/12 4/12 4/12 4/12 4/12 4/21 4/22 4/24	A 1 H H A A A A H H A H H H H A A A H	L \> Y \> \> L L L Y \> Y \> Z \L L Y \> L X \> Z \\ L X \> Z X X X L X X X X X X X X X X	8-9 6-0 6-5 9-0 11-4 8-10 3-9 10-11 2-1 2-21 6-3 20-4 6-5 13-0 6-9 12-6 19-3 8-0 5-7	Coastal Carolina (7) Georgia South Carolina South Carolina East Tennessee State Furman * North Carolina * North Carolina * North Carolina * North Carolina * North Carolina * Appalachian State (7) Furman South Carolina * N.C. State * N.C. State * N.C. State * N.C. State georgia Southern Georgia Southern Georgia Southern * Virginia * Virginia
3/28 3/31 4/1 4/2 4/3 4/4 4/6 4/7 4/8 4/10 4/11 4/12 4/13 4/14 4/15 4/15 4/15 4/20 4/21 4/22	A N H H H A A A H H H H H H A A A	$\label{eq:linear} \begin{tabular}{c} tabul$	8-9 6-0 6-5 9-0 11-4 10-2 8-10 3-9 10-11 2-1 6-3 20-4 6-3 20-4 6-5 13-0 6-9 12-6 19-3 8-0	Coastal Carolina (7) Georgia South Carolina South Carolina East Tennessee State Furman * North Carolina * North Carolina * North Carolina * North Carolina * North Carolina * Appalachian State (7) Furman South Carolina * N.C. State * N.C. State * N.C. State * N.C. State georgia Southern Georgia Southern * Virginia * Virginia
3/28 3/31 4/1 4/2 4/3 4/4 4/6 4/7 4/8 4/10 4/11 4/12 4/13 4/14 4/15 4/14 4/15 4/14 4/15 4/14 4/22 4/24	A 1 H H A A A A H H A H H H H A A A H H	$\label{eq:lambda} L \otimes \mathbf{V} \otimes \mathbf{V} \otimes \mathbf{V} = L \otimes \mathbf{V} \otimes V$	8-9 6-0 6-5 9-0 11-4 8-10 3-9 10-11 2-1 17-6 6-3 20-4 6-5 13-0 6-9 12-6 19-3 8-0 5-7 14-2	Coastal Carolina (7) Georgia South Carolina (11) South Carolina (11) South Carolina East Tennessee State Furman * North Carolina * North Carolina * North Carolina * North Carolina * Appalachian State (7) Furman South Carolina * N.C. State * N.C. State * N.C. State * N.C. State * N.C. State Georgia Southern Georgia Southern * Virginia * Virginia * Virginia
3/28 3/31 4/1 4/2 4/3 4/4 4/6 4/7 4/8 4/10 4/11 4/12 4/13 4/14 4/15 4/14 4/15 4/14 4/15 4/14 4/20 4/21 4/22 4/24	A N H H H A A A A H H H H H H H H A A A H H H H H H H H H H	$\label{eq:linear} \begin{tabular}{ c c c c } \begin{tabular}{ c c c c } \begin{tabular}{ c c c c c } \begin{tabular}{ c c c c c } \begin{tabular}{ c c c c c c c } \begin{tabular}{ c c c c c c c } \begin{tabular}{ c c c c c c c c c c c c c c c c c c c$	8-9 6-0 6-5 9-0 11-4 8-10 3-9 10-11 2-1 17-6 2-21 6-3 20-4 6-5 13-0 6-9 12-6 19-3 8-0 5-7 14-2 14-12	Coastal Carolina (7) Georgia South Carolina South Carolina (11) South Carolina East Tennessee State Furman * North Carolina * North Carolina Appalachian State (7) Furman South Carolina * N.C. State * N.C. State * N.C. State * N.C. State Georgia Southern Georgia Southern * Virginia * Virginia * Virginia Tennessee * Georgia Tech
3/28 3/31 4/1 4/2 4/3 4/4 4/6 4/7 4/8 4/10 4/12 4/13 4/14 4/15 4/17 4/18 4/12 4/12 4/20 4/21 4/22 4/24 4/27 4/28	A N H H H A A A A H H H H H H H A A A H H H H H H H H A A H H H A H H H H H H H H H H	L \\ \ \ \ \ \ \ \ \ \ \ \ \ \ \ \ \ \ 	8-9 6-0 6-5 9-0 11-4 10-2 8-10 3-9 10-11 2-21 6-3 2-21 6-3 2-21 6-3 12-6 19-3 8-0 5-7 14-2 14-12 3-8	Coastal Carolina (7) Georgia South Carolina South Carolina (11) South Carolina East Tennessee State Furman * North Carolina * North Carolina * North Carolina * North Carolina * North Carolina * North Carolina * N.C. State * N.C. State * N.C. State * N.C. State Georgia Southern Georgia Southern * Virginia * Virginia * Virginia * Virginia Tennessee * Georgia Tech
3/28 3/31 4/1 4/2 4/3 4/4 4/6 4/7 4/8 4/10 4/11 4/12 4/13 4/14 4/15 4/14 4/15 4/14 4/15 4/14 4/20 4/21 4/22 4/24	A N H H H A A A A H H H H H H H H A A A H H H H H H H H H H	$\label{eq:linear} \begin{tabular}{ c c c c c } \begin{tabular}{ c c c c c } \begin{tabular}{ c c c c c } \begin{tabular}{ c c c c c c c } \begin{tabular}{ c c c c c c c c c c c c c c c c c c c$	8-9 6-0 6-5 9-0 11-4 10-2 8-10 3-9 10-11 2-21 6-3 2-21 6-3 2-21 6-3 12-6 19-3 8-0 5-7 14-2 14-12 3-8	Coastal Carolina (7) Georgia South Carolina South Carolina (11) South Carolina East Tennessee State Furman * North Carolina * North Carolina Appalachian State (7) Furman South Carolina * N.C. State * N.C. State * N.C. State * N.C. State Georgia Southern Georgia Southern * Virginia * Virginia * Virginia Tennessee * Georgia Tech
3/28 3/31 4/1 4/2 4/3 4/4 4/6 4/7 4/8 4/10 4/11 4/12 4/13 4/14 4/15 4/17 4/12 4/21 4/22 4/24 4/22 4/24 4/22 4/27	A N H H H A A A A H H H H H H H A A A H H H H H H H H A A H H H A H H H H H H H H H H	L \\ \ \ \ \ \ \ \ \ \ \ \ \ \ \ \ \ \ 	8-9 6-0 6-5 9-0 11-4 10-2 8-10 3-9 10-11 2-1 6-3 2-21 6-3 2-21 6-3 2-21 6-3 12-6 19-3 8-0 5-7 14-12 3-8 17-10†	Coastal Carolina (7) Georgia South Carolina South Carolina (11) South Carolina East Tennessee State Furman * North Carolina * North Carolina * North Carolina * North Carolina * North Carolina * North Carolina * N.C. State * N.C. State * N.C. State Georgia Southern Georgia Southern * Virginia * Virginia * Virginia * Virginia * Georgia Tech * Georgia Tech
3/28 3/31 4/1 4/2 4/3 4/4 4/6 4/7 4/8 4/10 4/11 4/12 4/13 4/14 4/15 4/17 4/18 4/12 4/20 4/20 4/20 5/6	A 1 H H H A A A H H H H H H H H A A A H H H H H H A A H H A H H H H H H H H H H	L % X % X % L L L X % X X X X X X X X X X X X X X X X X 	8-9 6-0 6-5 9-0 11-4 10-2 8-10 3-9 10-11 2-1 6-3 2-21 6-3 2-21 6-3 2-21 6-3 2-21 6-3 12-6 19-3 8-0 5-7 14-2 3-8 17-10† 4-5	Coastal Carolina (7) Georgia South Carolina South Carolina East Tennessee State Furman * North Carolina * North Carolina * North Carolina * North Carolina * North Carolina * North Carolina * N.C. State * N.C. State * N.C. State Georgia Southern Georgia Southern Georgia Southern * Virginia * Virginia * Virginia * South Carolina * Georgia Tech * Georgia Tech
3/28 3/31 4/1 4/2 4/3 4/4 4/6 4/7 4/8 4/10 4/11 4/12 4/13 4/14 4/15 4/17 4/18 4/20 4/21 4/22 4/22 4/24 4/25 4/27 4/28 5/6 5/6	A 1 H H H A A A A H H H H H H H A A A H H H H H A A H H A A A H H A A A H H H A A A H H H A A A H H H A A A H H H A H A H A H A H A H H H H H H H H H H	L \ \ \ \ \ \ \ \ L \ L \ \ \ \ \ \ \ \	8-9 6-0 6-5 9-0 11-4 8-10 3-9 10-11 2-1 6-3 2-21 6-3 2-21 6-3 2-21 6-3 2-21 6-3 13-0 6-9 12-6 19-3 8-0 5-7 14-2 14-12 3-8 17-10† 4-5 3-7	Coastal Carolina (7) Georgia South Carolina (11) South Carolina (11) South Carolina East Tennessee State Furman * North Carolina * North Carolina * North Carolina * North Carolina * North Carolina * Appalachian State (7) Furman South Carolina * N.C. State * N.C. State * N.C. State * N.C. State * N.C. State Georgia Southern Georgia Southern Georgia Southern * Virginia * Virginia * Virginia * Virginia * Georgia Tech * Georgia Tech * Georgia Tech * Georgia Tech * Georgia Tech
3/28 3/31 4/1 4/2 4/3 4/4 4/6 4/7 4/8 4/10 4/11 4/12 4/13 4/14 4/15 4/17 4/18 4/22 4/24 4/22 4/24 4/25 4/27 4/28 4/29 5/6 5/6 5/6	A 1 H H H A A A A H H H H H H H A A A H H H A A A H H A A A A H H A A A A H H A A A A H H A A A A H H A A A A H H A A A A H H A A A A H H A A A H H A A A H H A A A A H H A A A A H H A A A A H H A A A A H H A A A A H H A A A A A H H A A A A H H A A A A A A H H A A A A A A A A A A	L \X X X X L L X X X X X X X X X X X X X X X X X 	8-9 6-0 6-5 9-0 11-4 8-10 3-9 10-11 2-1 17-6 2-21 6-3 20-4 6-5 13-0 6-9 12-6 19-3 8-0 5-7 14-2 14-12 3-8 17-10 12-5 3-7 15-3	Coastal Carolina (7) Georgia South Carolina (11) South Carolina East Tennessee State Furman * North Carolina * North Carolina * North Carolina * North Carolina * North Carolina * Appalachian State (7) Furman South Carolina * N.C. State * N.C. State * N.C. State * N.C. State * N.C. State georgia Southern Georgia Southern * Virginia * Virginia * Virginia * Virginia * Georgia Tech * Georgia Tech * Georgia Tech * Georgia Tech * Georgia Tech South Carolina South Carolina South Carolina
3/28 3/31 4/1 4/2 4/3 4/4 4/6 4/7 4/8 4/10 4/11 4/12 4/13 4/14 4/15 4/17 4/18 4/20 4/21 4/22 4/22 4/24 4/25 4/27 4/28 5/6 5/6	A 1 H H H A A A A H H H H H H H A A A H H H H H A A H H A A A H H A A A H H H A A A H H H A A A H H H A A A H H H A H A H A H A H A H H H H H H H H H H	L \ \ \ \ \ \ \ \ L \ L \ \ \ \ \ \ \ \	8-9 6-0 6-5 9-0 11-4 8-10 3-9 10-11 2-1 6-3 2-21 6-3 2-21 6-3 2-21 6-3 2-21 6-3 13-0 6-9 12-6 19-3 8-0 5-7 14-2 14-12 3-8 17-10† 4-5 3-7	Coastal Carolina (7) Georgia South Carolina (11) South Carolina (11) South Carolina East Tennessee State Furman * North Carolina * North Carolina * North Carolina * North Carolina * North Carolina * Appalachian State (7) Furman South Carolina * N.C. State * N.C. State * N.C. State * N.C. State * N.C. State Georgia Southern Georgia Southern Georgia Southern * Virginia * Virginia * Virginia * Virginia * Georgia Tech * Georgia Tech * Georgia Tech * Georgia Tech * Georgia Tech
3/28 3/31 4/1 4/2 4/3 4/4 4/6 4/7 4/8 4/10 4/11 4/12 4/13 4/14 4/15 4/17 4/18 4/22 4/24 4/22 4/24 4/25 4/27 4/28 4/29 5/6 5/6 5/6	A 1 H H H A A A A H H H H H H H A A A H H H A A A H H A A A A H H A A A A H H A A A A H H A A A A H H A A A A H H A A A A H H A A A A H H A A A H H A A A H H A A A H H A A A H H A A A H H A A A A H H A A A A H H A A A A H H A A A A H H A A A A H H A A A A A A A H H A A A A A H H A A A A A A A A A A	L \X X X X L L X X X X X X X X X X X X X X X X X 	8-9 6-0 6-5 9-0 11-4 8-10 3-9 10-11 2-1 17-6 2-21 6-3 20-4 6-5 13-0 6-9 12-6 19-3 8-0 5-7 14-12 3-8 17-10 ⁺ 4-5 3-7 15-3 8-4	Coastal Carolina (7) Georgia South Carolina (11) South Carolina East Tennessee State Furman * North Carolina * North Carolina * North Carolina * North Carolina * North Carolina * Appalachian State (7) Furman South Carolina * N.C. State * N.C. State * N.C. State * N.C. State * N.C. State georgia Southern Georgia Southern * Virginia * Virginia * Virginia * Virginia * Georgia Tech * Georgia Tech * Georgia Tech * Georgia Tech * Georgia Tech South Carolina South Carolina South Carolina
3/28 3/31 4/1 4/2 4/3 4/4 4/6 4/17 4/18 4/10 4/12 4/13 4/14 4/12 4/13 4/14 4/12 4/20 4/21 4/22 4/24 4/20 5/6 5/6 5/8 5/10 5/12	A 2 H H H A A A A H H A H H H H H A A A H H A H A A A A H Z		8-9 6-0 6-5 9-0 11-4 10-2 8-10 3-9 10-11 2-1 6-3 2-21 6-5 12-6 12-6 12-6 12-6 12-6 12-6 12-6 12-6	Coastal Carolina (7) Georgia South Carolina South Carolina (11) South Carolina (11) South Carolina East Tennessee State Furman * North Carolina * North Carolina * North Carolina * North Carolina * North Carolina * N.C. State * Virginia * Virginia * Virginia * Virginia * Virginia * Virginia * Virginia * Georgia Southern Georgia Southern Georgia Tech * Georgia Tech * Georgia Tech * Georgia Tech South Carolina South Carolina South Carolina (7) Tennessee Campbell + Duke
3/28 3/31 4/1 4/2 4/3 4/4 4/6 4/7 4/8 4/10 4/11 4/12 4/13 4/14 4/15 4/17 4/13 4/14 4/12 4/21 4/22 4/24 4/22 4/24 4/25 5/6 5/6 5/6 5/8 5/10 5/12 5/13	A 2 H H H A A A A H H A H H H H H A A A H H A A A A H 2 Z	X \$ \$ \$ \$ L L \$ L \$ \$ \$ \$ \$ L \$ \$ \$ \$ \$	8-9 6-0 6-5 9-0 11-4 10-2 8-10 3-9 10-11 2-1 6-3 2-21 6-3 2-21 6-3 2-21 6-3 12-6 19-3 8-0 5-7 14-12 3-8 17-10† 4-5 3-7 15-3 8-4 13-3 7-3	Coastal Carolina (7) Georgia South Carolina South Carolina (11) South Carolina East Tennessee State Furman * North Carolina * North Carolina * North Carolina * North Carolina * North Carolina * N.C. State * N.C. State * N.C. State * N.C. State Georgia Southern Georgia Southern Georgia Southern * Virginia * Virginia * Virginia * Uriginia * Georgia Tech * Georgia Tech * Georgia Tech * Georgia Tech South Carolina South Carolina South Carolina South Carolina South Carolina South Carolina South Carolina South Carolina (7) Tennessee Campbell + Duke + Virginia
3/28 3/31 4/1 4/2 4/3 4/4 4/6 4/7 4/8 4/10 4/11 4/12 4/13 4/14 4/15 4/17 4/18 4/12 4/20 4/21 4/20 4/20 5/6 5/6 5/6 5/8 5 /10 5/12 5/13 5/14	A 2 H H H A A A A H H A H H H H H A A A H H A H A A A A H 2 2 2 2	⊥ % % % ↓ ⊥ ⊥ % % % % % % ↓ % % % ↓ % % % % % ↓ % % % % % % ↓ ↓ % % % % ↓ ↓ % % % % % % % % % % % % % % %	8-9 6-0 6-5 9-0 11-4 10-2 8-10 3-9 10-11 2-1 6-3 2-21 6-3 2-21 6-3 2-21 6-3 12-6 19-3 8-0 5-7 14-2 3-8 17-10 4-5 3-7 15-3 8-4 13-3 7-3 1-3	Coastal Carolina (7) Georgia South Carolina (11) South Carolina (11) South Carolina East Tennessee State Furman * North Carolina * North Carolina * North Carolina * North Carolina * North Carolina * N.C. State * N.C. State * N.C. State * N.C. State Georgia Southern Georgia Southern Georgia Southern * Virginia * Virginia * Virginia * Virginia * Georgia Tech * Georgia Tech * Georgia Tech * Georgia Tech * Georgia Tech * Georgia Tech * Georgia Tech South Carolina South Carolina South Carolina South Carolina (7) Tennessee Campbell + Duke + Virginia
3/28 3/31 4/1 4/2 4/3 4/4 4/6 4/7 4/8 4/10 4/11 4/12 4/13 4/14 4/15 4/17 4/18 4/12 4/20 4/21 4/20 4/20 5/6 5/6 5/6 5/8 5 /10 5/12 5/13 5/14	A 2 H H H A A A A H H A H H H H H A A A H H A A A A H 2 Z	X \$ \$ \$ \$ L L \$ L \$ \$ \$ \$ \$ L \$ \$ \$ \$ \$	8-9 6-0 6-5 9-0 11-4 10-2 8-10 3-9 10-11 2-1 6-3 2-21 6-3 2-21 6-3 2-21 6-3 12-6 19-3 8-0 5-7 14-2 3-8 17-10 4-5 3-7 15-3 8-4 13-3 7-3 1-3	Coastal Carolina (7) Georgia South Carolina South Carolina (11) South Carolina East Tennessee State Furman * North Carolina * North Carolina * North Carolina * North Carolina * North Carolina * N.C. State * N.C. State * N.C. State * N.C. State Georgia Southern Georgia Southern Georgia Southern * Virginia * Virginia * Virginia * Uriginia * Georgia Tech * Georgia Tech * Georgia Tech * Georgia Tech South Carolina South Carolina South Carolina South Carolina South Carolina South Carolina South Carolina South Carolina (7) Tennessee Campbell + Duke + Virginia

L

5/19 N2

5/20 N2 W 9-1 % Arizona 5/21 A L 2-11 The Citadel 5/25 N3 L 6-9 \$Creighton 5/26 N3 W 8-5 \$Texas-Arlington 5/27 N3 L 3-4 \$Creighton * - ACC game; + - ACC Tournament; \$ -NCAA Central Regional; % - Carolina Invitational; N1 - Greenville, SC; N2 - Chapel Hill, NC; N3 - Austin, TX; † - Wilhelm's 1,000th victory

					4/:		
1991	(6(all;18–3 ACC, 1st)	4/2		
ACC Champions							
College World Series Participant							
Ra	ank	ed 4t	h by B	aseball America	5/		
Rai	nke	d 8tł	h by Co	ollegiate Baseball	5/		
Date	St	W-L	Score	Opponent	5/8		
2/16	А	W	10-4	Georgia Southern	5/9		
2/17	А	W	16-3	Georgia Southern	5/		
2/23	н	w	6-4		5/		
2/24	н	w	7-3		5/		
2/25	н	w	13-0	East Tennessee State	5/		
2/28 I	N1	W	6-0	% Oklahoma State	5/		
	N1	L		% Southwestern Louisiana	5/		
	A1	W		% Nevada-Las Vegas	5/		
3/3 1	N1	W	17-5	% Southwestern Louisiana	5/		
3/7	н	w		Augusta	5/2		
3/9	А	L		* Wake Forest (7)	5/2		
3/9	А	W		* Wake Forest (7)	5/2		
3/10	А	W	11-5	* Wake Forest	5/2		
3/15	н	w	5-2	* Virginia	6/		
3/16	н	w	15-1	* Virginia	6/3		
3/17	н	w	12-8	* Virginia	N1		
3/19	А	W	23-7		N3		
3/20	А	W	10-3		W		
3/21	А	W	11-7		- L		
3/22	А	L	4-12	South Carolina	\$		
3/23	А	L	10-11		W		
3/24	А	W	5-3				
3/26	н	W	10-0		19		
3/27	н	W	12-3	The Citadel			
3/28	н	W	7-5	South Carolina (7)			
3/30	н	w	12-1		Da		
3/30	Н	w	2-1	Columbus	2/		
3/31	A	L	7-9		2/		
4/2	н	w	16-6	Furman	2/		
4/3	н	w	13-3	Western Carolina	2/2		
4/4	н		10-1		2/2		
4/5	н	W	15-6	* North Carolina	2/2		
4/6 4/7	Н	w	6-5 6-2	* North Carolina (12) * North Carolina	2/2		
4/ <i>1</i> 4/8	Н	w	6-2 5-0		3/		
4/8 4/9	H H	w	5-0 4-3	Winthrop (5)	3/3		
4/9 4/10	н А	W	4-3 9-1	Georgia Georgia	3/3		
4/10	A	W		*N.C. State	3/		
4/12	А	٧V	14-3	N.C. Slate	3/		

4/13	А	L	7-8	*N.C. State
4/13	A	W	7-0 16-6	*N.C. State
4/14 4/16	Ĥ	w	10-0 10-5	
4/10	н	w	13-0	Appalachian State
4/19	A	W	11-4	* Maryland
4/19	A	W	7-2	*Maryland
4/20	A	W	17-2	*Maryland
4/21	A	W	8-3	,
4/23 4/24	Ĥ	w	0-3 11-8	Georgia
4/24	н	w	7-6	South Carolina
4/25	н	w	9-8	* Georgia Tech (10)
4/27	A	Ŵ		t* Georgia Tech
4/28	Ĥ	Ľ	6-11	*Georgia Tech
5/5	н	w	17-4	*Duke
5/6	н	w	3-2	
5/7	н	w	6-4	.,
5/8	A	L	1-11	
5/9	А	W	6-3	Tennessee
5/11	N2	W	13-1	+ Maryland
5/12	N2	W	7-2	+Wake Forest
5/13	N2	W	6-5	+ Georgia Tech
5/14	N2	W	7-4	+ Virginia (11)
5/14	N2	W	24-8	+ Georgia Tech
5/17	н	w	7-2	Furman
5/18	н	w	8-0	Furman (8)
5/19	н	w	21-1	Furman
5/23		W	13-5	\$Princeton
5/24	N3	W	8-3	\$Villanova
5/25	N3	W	10-9	\$Mississippi State
5/26	A3	W	13-5	
6/1	N4	L		! Creighton
6/3	N4	L	11-12	
				/; N2 - Greenville, SC;
				N4 - Omaha, NE; † -
				ory; * - ACC game; %
				; + - ACC Tournament;
			theast	Regional; ! - College
World	d Se	ries		
1001) /F	n 1 4	0	
				all;19–5 ACC, 1st)
R	ank	ed 7t	n by B	aseball America

R	ank	ed 7t	h by B	aseball America
Ra	nke	d 10t	h by C	ollegiate Baseball
Date	St	W-L	Score	Opponent
2/16	н	w	7-0	Eastern Kentucky
2/16	н	w	22-0	Eastern Kentucky
2/19	н	w	6-0	Western Carolina
2/21	н	w	15-1	Tampa
2/22	н	w	16-5	Tampa
2/22	н	w	3-0	Tampa
2/29	А	W	4-3	Auburn
3/1	А	W	9-3	Auburn
3/3	н	w	1-0	Winthrop
3/5	н	w	20-2	Furman
3/7	н	w	7-2	* Wake Forest (7)
3/7	н	w	2-1	* Wake Forest (8)



The 1991 Tigers won an ACC record-tying 60 games against only 10 losses and finished the season ranked #4 in the final Baseball America poll.



2-5 % Fresno State



3/8	н	w	7-5	* Wake Forest
3/9	н	w	2-1	Coastal Carolina
3/10	н	w	12-2	Coastal Carolina
3/13	н	w	15-3	* Maryland
3/14	н	w	10-1	* Maryland
3/15	н	L	9-10	* Maryland
3/17	Α	W	15-7	*Duke
3/18	Α	W	9-1	* Duke
3/19	Α	L	1-2	* Duke
3/20	Α	W	8-6	* Virginia
3/21	Α	W	5-3	* Virginia
3/22	Α	W	8-2	* Virginia
3/23	н	L	3-7	Ohio
3/24	н	w	10-2	Ohio
3/26	Α	L	6-8	South Carolina
3/27	н	w	10-4	* Florida State
3/28	н	w	12-0	* Florida State
3/29	н	w	14-0	* Florida State
3/31	Α	W	8-4	Georgia
4/1	н	L	2-3	Georgia
4/2	N1	W	12-11	Winthrop (11)
4/3	Α	W	10-4	* North Carolina
4/4	Α	W	7-1	* North Carolina
4/5	Α	W	12-5	* North Carolina
4/7	н	w	10-5	Georgia Southern (7)
4/7	н	w	7-2	Georgia Southern (7)
4/8	н	w	5-3	†South Carolina
4/10	н	w	6-2	*N.C. State
4/11	н	L	3-6	* N.C. State
4/12	н	w	3-2	* N.C. State
4/14	Α	L	3-4	Tennessee
4/15	Α	W	8-2	Tennessee
4/19	н	w	5-3	Appalachian State
4/20	н	w	7-5	Appalachian State
4/21	н	w	10-9	South Carolina
4/22	Α	W	9-1	Georgia
4/24	Α	L	2-6	* Georgia Tech
4/25	Α	L	6-7	* Georgia Tech (10)
4/26	Α	W	5-4	* Georgia Tech
5/2	Α	W	8-1	North Carolina-Wilmington
5/3	Α	L	1-5	North Carolina-Wilmington
5/4	Α	W	10-2	Georgia Southern
5/5	Α	W	7-1	Georgia Southern
5/9	N2	W	3-2	+ Virginia (10)
5/11	N2	W	5-2	+ Florida State
5/12	N2	L	1-11	+ N.C. State
5/12	N2	W	5-4	+ Georgia Tech
5/13	N2	W	11-0	+ Florida State
5/13	N2	L	3-7	+N.C. State
5/21	N3	W	8-4	\$Yale
5/22	N3	L	5-6	\$UCLA
5/23	N3	L	6-7	\$Oklahoma
N1 -	Fort	Mill, S	SC; N2	- Greenville, SC; N3 -
Stark	ville	, MS;	† - Wilł	nelm's 1,100th victory;
* - A	CC	game	; + - A	CC Tournament; \$ -
NCA	A Mi	deast	Regio	nal
1993	8 (45			ll;11-11 ACC, 5th)
				ampions
				Baseball America
				ollegiate Baseball
Date			Score	Opponent
2/20	н	w	9-6	Auburn

Appalachian State

North Carolina-Wilmington

North Carolina-Wilmington

Coastal Carolina (11)

Winthrop

1-3 *Wake Forest (7)

4-1 * Wake Forest (7)

8-5 * Wake Forest

15-1 * Virginia

0-5 % Nebraska

6-10 % Saint John's

5-0 % Texas Tech

8-7 % Southwest Missouri State



Shane Monahan hit a crucial three-run homer in Clemson's 11-run ninth inning at N.C. State on April 14, 1995. The Tigers went on to win 17-15 in 10 innings in the greatest comeback in Clemson history.

				or 14
3/19	N1	L		% Kansas State
3/20	N1	W		% Southwest Missouri State
3/24	н	W	10-7	Georgia Southern (7)
3/24	н	w	4-1	Georgia Southern (7)
3/26	н	L	2-12	Ohio
3/27	н	W	5-2	Ohio (7)
3/28	н	W	21-1	Ohio
3/30	Н	W	11-4	Furman
3/31	A	w	6-2	Georgia
4/2	н		7-2	* North Carolina
4/3	н	L W	5-10	* North Carolina
4/4 4/6	H H	w	4-3	* North Carolina South Carolina
	н А	W	17-3	
4/7	A	W	9-8 4-1	South Carolina *N.C. State
4/9 4/10	A	L	4-1 5-20	
4/10	A	L	5-20 12-13	* N.C. State * N.C. State
4/11	A	W		
		w	12-2	Western Carolina
4/14	н		8-6	Georgia
4/15	Н	W	8-1	Western Carolina
4/17	A	w	6-2	* Maryland
4/18	N2	L	4-8	* Maryland
4/19	A	W	22-4	* Maryland
4/20	A	W	17-2	Furman
4/21	н	w	8-7	South Carolina (11)
4/23	н	L	0-11	* Georgia Tech
4/24	н	L	5-10	* Georgia Tech
4/25	H	L	0-6	* Georgia Tech
5/2	A	W	17-1	Winthrop
5/4	н	W	10-3	Tennessee
5/5	H	W	4-2	Tennessee
5/7	A	w	7-6	* Florida State
5/8	A	L	3-4	()
5/9	A	w	5-1	* Florida State
5/11	Н	L	2-4	
5/12	A	L	5-8	
5/13 5/15	Н N3	W	12-5 4-2	North Carolina-Charlotte + Duke
	N3 N3	W	4-2 6-1	
5/16	N3 N3	W		+ Florida State + Georgia Tech
5/17 5/18		W	9-8 7-4	0
5/18	N3 N3	L	7-4 5-7	
		W		
5/19 5/28	N3 N4	W		+N.C. State
		W		\$Rutgers
5/29		L		\$ Fresno State
5/30	N4		4-11	
5/31	N4	L		\$Kansas
				- Baltimore, MD; N3 -
			·	- Knoxville, TN; % -
				est-of-the-West Tour-
				; + - ACC Tournament;
\$ - N	CAA	Wide	ast Re	gional

			A	CC Cha	all; 20–4 ACC, 1st) ampions
					aseball America ollegiate Baseball
				-	y USA Today
	Date	St		Score	
	2/12 2/12	н Н	w	3-1 4-1	Western Carolina Western Carolina
	2/12	н	w	4-1 6-5	
	2/19	н	W	14-1	· · ·
	2/20	н	W	4-2	
	2/24 2/24		L W		% Fresno State % Nevada-Las Vegas
	2/24		W		% Rice
	2/26		L	3-12	% Rice
	2/27	N1	W		% Fresno State (10)
	3/3 3/4	н Н	w	11-4 5-4	Furman * Wake Forest
	3/5	н	w	5-4	
	3/6	н	W	8-6	* Wake Forest
	3/7	н	W	14-2	•
	3/8 3/9	H A	W	8-7 9-2	J. (.)
	3/11	Ĥ	w	7-5	*Maryland
	3/12	н	W	18-2	* Maryland
	3/13	н	w	6-5	* Maryland
	3/15 3/16	H H	L	4-1 4-7	New Hampshire South Carolina
	3/18	A	w	6-1	
9	3/19	А	W	13-5	
)	3/19 3/21	A N2	W L	10-3 2-9	
,	3/21		L		^Lewis-Clark State
	3/23		W	7-3	
	3/25		W		^Washington (7)
	3/25 3/26		W L	3-1 1-2	, , ,
	3/20	N2	Ŵ		 Washington (11) Grand Canyon
	3/29	н	w	7-5	Georgia Southern
	3/30	н	L	2-3	Georgia Southern
	4/1 4/2	A A	W W	3-2 11-6	* Virginia * Virginia
	4/3	A	w	11-4	-
	4/5	н	W	6-3	
	4/6 4/8	A H	w	7-2 10-8	South Carolina * N.C. State (10)
	4/9	н	w	9-5	*N.C. State
	4/10	н	w	6-5	* N.C. State
	4/12	н	w	8-2	••
	4/13 4/15	A A	L W	4-5 7-6	South Carolina (17) * Duke
	4/16	A	L	7-8	*Duke
)	4/17	А	W	7-0	* Duke
	4/18	н	W	16-6	Charleston Southern
	4/19 4/20	A H	L	10-6 3-4	Georgia South Carolina
	4/22	A	W	11-1	*North Carolina
	4/23	A	L	0-5	* North Carolina
	4/24 4/26	A A	W	3-2 3-2	* North Carolina Tennessee
	4/27	A	L	1-5	Tennessee (10)
	4/29	н	W	7-5	Miami (FL)
	4/30	н	L	3-6	Miami (FL)
e	5/1 5/7	H H	w w	9-8 5-2	Miami (FL) (12) * Florida State
-	5/8	н	W	9-5	* Florida State
	5/9	н	L	3-8	* Florida State
	5/10	A	W	9-7	Coastal Carolina
	5/11 5/13	A A	W W	8-0 9-8	Coastal Carolina * Georgia Tech (10)
	5/14	A	L	4-20	*Georgia Tech
	5/15	Α	W		*Georgia Tech
	5/18 5/19	N3 N3	W W	7-1 17-5	+ Maryland + N.C. State
	5/20	N3	W		+ Georgia Tech
-	5/21	N3	L	4-10	+ Florida State
-	5/22	N3	W W	4-1 5-1	+ Florida State \$The Citadel
;	5/26 5/27	H H	L		\$ Notre Dame
´	5/28	н	w	6-1	
	1				

5/28 H L 5-11 \$Auburn

N1,A1 - Las Vegas, NV; N2,A2 - Honolulu, HI; N3 - Greenville, SC; * - ACC game; + -ACC Tournament; % - UNLV Desert Classic; ^ - Hawaii Easter Tournament; \$ - East Regional

ina	Regional							
ina	1995	5 (54	4-14	0ver	all; 20–4 ACC, 1 st)			
(13)					eries Participant			
					aseball America			
	Ra				ollegiate Baseball			
gas	Date	Ra St		Score	y USA Today Opponent			
yas	2/17	N1	L	2-5	Oklahoma State			
	2/18	A	w	18-0				
0)	2/19	N1	W	7-2	Arkansas State			
	2/24	Н	w	16-2	•			
	2/25	н	w	13-0	George Mason			
	2/26 3/1	H H	w	9-3 6-4	George Mason Tennessee (10)			
ngton	3/2	н	w	7-6	Tennessee			
on (13)	3/4	н	w	10-5	Old Dominion			
	3/4	н	w	12-6	Old Dominion			
	3/5	н	w	7-1	Old Dominion			
	3/7 3/8	H H	w	5-0 16-6	James Madison James Madison			
re	3/10	н	w	10-0	*Duke			
a	3/11	н	w	8-4	*Duke			
	3/12	н	w	9-1	* Duke			
	3/14	А	W	5-2				
	3/15	Н	W	11-0				
ato	3/17 3/18	A A	W	10-7 4-3	*Wake Forest *Wake Forest			
ate	3/19	A	W	4-3 10-5	*Wake Forest			
	3/21	A	w	9-7	Old Dominion			
(7)	3/22	А	W	4-2	Old Dominion			
)	3/24	А	W	4-3	* Maryland (12)			
	3/25	A	W	11-3	* Maryland			
ern ern	3/26 3/28	A A	W L	12-2 2-4	,			
em	3/29	Ĥ	w	5-4				
	3/31	н	w	3-2	*North Carolina			
	4/1	н	w	20-1	* North Carolina			
	4/2	н	L	8-11	*North Carolina			
	4/4 4/5	H A	W L	7-2 7-8	South Carolina Georgia			
	4/3 4/7	Ĥ	w	5-4	* Virginia			
	4/8	н	w	9-0	-			
tate	4/9	н	w	5-2	* Virginia			
(17)	4/11	Н	w	5-4	•			
	4/12	Н	W	11-1 17-15	South Carolina			
	4/14 4/15	A A	W	13-15	*N.C. State (10) *N.C. State			
hern	4/16	A	ŵ	13-4	*N.C. State			
	4/18	н	w	5-1				
a	4/19	н	w	7-2				
	4/21	A	L	2-5	* Florida State			
	4/22 4/23	A A	L L	2-7 8-9	* Florida State * Florida State			
	4/25	Ĥ	w	19-5				
	4/26	A	W	18-6	South Carolina			
	4/28	н	w	8-5	•			
	4/29	н	w	6-1	*Georgia Tech			
)	4/30	H A	w	6-5 7-4	* Georgia Tech Georgia Southern			
	5/7 5/8	A	L	14-15	Georgia Southern (12)			
	5/12	A	L	6-7	Miami (FL)			
a	5/13	А	W	7-5	Miami (FL)			
а	5/14	А	L	4-8				
10)	5/17	N2	W		+Maryland			
	5/18 5/19	N2 N2	W		+ North Carolina + Florida State			
	5/19 5/20	N2	W		+ N.C. State			
	5/20	N2	L		+ Florida State			
	5/21	N2	L		+ Florida State			
	5/25	н	W		\$Navy			
	5/26	н	W		\$ Jacksonville			
	5/27 5/28	H H	w		\$ Winthrop \$ Alabama			
	5/20 6/3	л N3	L	1-3	!Tennessee			
	3, 5		-	. 5				

w

w 8-3

w

L

L

W

W

13-2

6-7 * Duke

9-2

16-7 * Duke

4-13 * Duke

2/23 н

2/24 н w 11-6

2/27 н L

2/28 н w

3/1 н L

3/2 н w 7-5

3/2 н w

3/6

3/6 А W

3/7 А W

3/9 н w 6-5

3/10 н

3/12 H

3/15 N1

3/16 N1

3/17 N1

3/18 N1

А L





6/5 N3 L 3-8 ! Stanford N1 - Arlington, TX; N2 - Greenville, SC; N3 -Omaha, NE; * - ACC game; + - ACC Tournament; \$ - NCAA East Regional; ! - College World Series

lege	lege World Series					
199	5 (51	-17	0ver	all; 17–7 ACC, 2nd)		
	College World Series Particpant					
R	Ranked 4th by Collegiate Baseball					
				y USA Today		
				Baseball America		
Date 2/16	St	W-L	Score 4-0			
2/10	н	L	4-0 5-6	South Florida		
2/18	н	L	2-7	South Florida		
2/23	н	w	7-3	Maine		
2/24	н	W	6-5	Maine		
2/24	н	W	5-1			
2/25	н	w	6-1			
2/27	A A	W W	8-3			
2/28 3/1	Ĥ	w	10-4 11-3	()		
3/2	н	w	8-7			
3/3	н	w	13-4			
3/5	н	w	4-2	Western Carolina		
3/8	н	W	8-4	Virginia Tech		
3/9	н	W	6-2	Virginia Tech		
3/10	н	W	4-0	•		
3/12	н	w w	18-2			
3/13 3/16	H A	L	9-3 4-7			
3/16	A	L	0-2			
3/17	A	w	7-2			
3/20	н	w	11-3			
3/21	н	L	3-9	Ohio		
3/22	н	W	4-0			
3/23		W	7-0			
3/24	н	w	16-6	* Maryland		
3/28 3/29	A A	W W	13-3 8-0			
3/29	A	L	8-0 2-3	•		
3/31	A	Ŵ	9-3	U		
4/2	н	W	5-4	•		
4/3	Α	W	4-2	-		
4/5	н	W	9-1			
4/6	н	W	6-0			
4/7	н	L	7-8			
4/9 4/10	н Н	w w	10-4 11-0			
4/12	A	w	11-0			
4/13	A	W	7-5			
4/14	А	W	7-2			
4/16	Α	L	2-6	Georgia		
4/17	н	W	8-0			
4/21	н	L	6-8	• • • • •		
4/21	Н	L	7-9	Georgia Southern (18)		
4/23 4/24	A H	W W	7-5 12-5			
4/24	н	L	6-18			
4/26	н	w		*N.C. State		
4/27	н	L	1-4			
5/4	н	w		* Florida State		
5/5	н	w	2-1			
5/6	н	w		* Florida State		
5/8	H A	W W	13-4			
5/10 5/11	A	L	9-8 0-4	* Georgia Tech (10) * Georgia Tech		
5/12	A	Ŵ		*Georgia Tech		
5/16	N1	w		+Duke		
5/16	N1	W		+ Georgia Tech		
5/17	N2	L		+ Virginia		
5/18	N2	L		+ Florida State		
5/23	н	w		\$ Charleston Southern		
5/24	Н	w		\$ Old Dominion		
5/25 5/26	H H	w w		\$West Virginia \$Tennessee		
5/26 5/31	н N3	L	1 2-5 3-7			
6/2	N3	Ŵ		! Oklahoma State (10)		
6/4	N3	W		! Alabama		
6/5	N3	L	5-14	! Miami (FL)		

N1 - Chapel Hill, NC; N2 - Durham, NC; N3 - Omaha, NE; * - ACC game; + - ACC Tour-nament; \$ - NCAA East Regional; ! - College World Series

The second second

1 99 7	1997 (41-23 Overall; 13-10 ACC, 4th) Ranked 24th by USA Today							
Date	St	W-L	Score	Opponent				
2/15	Н	w	6-2	Morehead State				
2/15	н	w	9-1	Morehead State				
2/16	н	w	1-0	Morehead State				
2/18	н	w	7-2	Charleston Southern				
2/22	н	w	7-6	Kentucky				
2/22	н	w	4-3	Kentucky				
2/23	н	w	10-3	Kentucky				
2/27	N1	W		% California State-Northridge				
2/28	N1	W		% Northwestern				
2/28	A1	L		% Nevada-Las Vegas				
3/1	N1	W		%Northwestern				
3/2	N1	L	5-18	% California State-Northridge				
3/4	н	w	12-5	James Madison				
3/5	н	w	11-3	James Madison				
3/7	н	w	17-2	Coastal Carolina				
3/8	н	w	22-11	Coastal Carolina				
3/9	н	w	13-3	Coastal Carolina				
3/12	н	w	17-4	Appalachian State				
3/14	н	w	3-2	* Virginia				
3/15	н	w	6-1	* Virginia				
3/16	н	w	7-3	* Virginia				
3/19	А	L	3-7	Tennessee				
3/21	А	L	1-13	* Maryland				
3/22	А	W	17-10	* Maryland				
3/23	А	L	6-7	* Maryland (10)				
3/25	А	L	4-9	Western Carolina				
3/26	н	w	14-9	Western Carolina				
3/28	А	L	2-11	* Wake Forest				
3/29	A	w	10-9	*Wake Forest				
3/30	A	W	18-7	*Wake Forest				
4/1	A	L	2-3	Georgia				
4/2	н	L	3-11	South Carolina				
4/4	А	W	10-7	* Florida State				
4/5	А	L	5-20	* Florida State				
4/6	А	L	10-11	* Florida State (12)				
4/8	н	w	10-7	Furman				
4/9	А	W	15-1	South Carolina				
4/11	н	w	11-1	* Duke				
4/12	н	L	3-4	* Duke (10)				
4/13	н	w	14-2	* Duke				
4/15	н	w	13-5	Tennessee				
4/16	н	w	12-9	South Carolina				
4/18	А	L	9-16	* N.C. State				
4/19	А	L	4-17	* N.C. State				
4/20	Α	L	7-9	* N.C. State				
4/23	Α	L	16-38	South Carolina				
4/25	н	w	7-4	* Georgia Tech				
				-				
5	(Í	A CE					
			1					

On June 4, 1996, second

On June 4, 1996, second baseman Doug Livingston hit the game-winning double in Clemson's thrilling 14–13 win over Alabama in the College World Series.

4/26	н	L	4-19	* Georgia Tech	
5/2	A	W	11-4		
5/4 5/5	H H	w w	17-2	* North Carolina * North Carolina	
5/6	н	w		*North Carolina	
5/7	н	w	9-8		
5/9	н	L	11-12		
5/10 5/11	H H	W L	15-3 10-12		
5/14		w		+ Wake Forest	
	N2	W		+ Georgia Tech	
5/16		L		+ Florida State	
5/17		w		+N.C. State (10)	
5/17 5/22	N2 N3	L W		+ Florida State \$Nevada	
5/23		L		\$Rice	
5/24				\$ Southwest Texas State	
				IV; N2 - Saint Peters-	
				ck, TX; * - ACC game;	
				ssic; + - ACC Tourna- ral Regional	
mont,	Ψ	10A		la regional	
				ll;14–9 ACC, T–2nd)	
				Baseball Weekly	
			-	Baseball America ollegiate Baseball	
Date			-	Opponent	
2/6	N1	W		% South Florida	
2/7	N1	W		% Central Florida	
2/8	N1	w		% Auburn	
2/13 2/14	H H	L W	1-6 16-4		
2/15	н	w	8-2		
2/20	н	w	5-4		
2/21	н	w	11-10		
2/22	н	w	12-7		
2/26	н	w	11-7		
2/27 2/28	H H	W W	13-0 19-6	•	
3/1	н	w	6-3		
3/3	н	w	6-5	-	
3/4	н	L	5-6	Florida Atlantic	
3/6	н	W	22-4		
3/8 3/8	H H	W W	10-5 9-4		
3/8 3/10	н	w	17-3		
3/13	н	w	12-2		
3/14	н	w	18-2	Maine	
3/14	н	W	19-11		
3/17	H	w	5-1	Western Carolina	
3/19 3/20	A H	w	7-10 5-3	*Maryland	
3/21	н	w	19-6	* Maryland	
3/22	н	w	15-6	* Maryland	
3/25	н	W	5-0	The Citadel	
3/27	н	w	10-2		
3/28 3/29	H H	W L	6-5 2-8		
3/31	н	w	5-4		
4/1	А	W	6-4		
4/3	A	W		* Virginia	
4/4 4/5	A A	L	6-7 15-6	* Virginia	
4/5 4/7	H	W W	15-6 18-0	* Virginia Furman	
4/8	н	w	13-3	Charleston Southern	
4/11	А	W	8-2	* Duke	
4/11	А	L	6-7	*Duke	
4/12	A	L	2-6	* Duke	
4/15 4/17	H H	w w	14-6 11-10	North Carolina-Asheville * N.C. State (12)	
4/17 4/18	н	w	17-6	*N.C. State	
4/22	A	w	9-2		
4/24	н	w	2-1	* Florida State	
4/25	н	w	5-4		
4/26	H	L		* Florida State	
5/3 5/4	A A	L		* Georgia Tech * Georgia Tech	
5/5	A	L	5-14	•	
5/9	A	L		*North Carolina	
5/9	А	W	8-1	* North Carolina	

ACC gam	L 1-4 L 6-10 W 12-3 L 1-2 L 5-8 immee, FL; ne; % - Olive	* North Carolina + North Carolina + Georgia Tech \$ The Citadel \$ South Alabama (16) \$ Southern California N2 - Durham, NC; * - e Garden Classic; + - NCAA East Regional					
NCAA F NCAA Coll Ranke Rank	1999 (42-27 Overall; 13-10 ACC, 3rd) NCAA Fayetteville Regional Champion NCAA College Station Super Regional Participant Ranked 13th by Collegiate Baseball Ranked 14th by Baseball Weekly Ranked 17th by Baseball America						
Date St	W-L Score	Opponent					
2/12 H 2/13 H	W 10-7 W 10-4	Kansas State Kansas State					
2/14 H	W 11-3	Kansas State					
2/25 N1		% Washington					
2/26 N1 2/26 A1		% Creighton % Nevada-Las Vegas (10)					
2/27 N1	L 5-7	%Nevada					
2/28 N1 3/3 H	W 13-10 ⁻ L 15-18	% Creighton The Citadel					
3/3 H	L 15-18	Liberty					
3/6 H	L 8-11	Liberty					
3/6 H 3/10 H	W 11-6 W 14-6	Liberty Coastal Carolina					
3/10 H	W 14-0						
3/13 H	W 13-2	•					
3/13 H 3/16 A	W 21-0 L 4-5	George Mason East Carolina					
3/17 A	L 2-14	East Carolina					
3/19 A 3/20 A	W 8-6 W 9-2	* Maryland					
3/20 A 3/23 H	W 9-2 W 17-5	* Maryland Georgia					
3/24 H	W 12-4	Wofford					
3/26 A 3/27 A	L 1-5 L 6-11	* Wake Forest * Wake Forest					
3/27 A 3/28 A	L 2-10	*Wake Forest					
3/30 A	W 7-6	Georgia					
4/1 H 4/2 N2	W 18-1 L 3-5	East Tennessee State Miami (FL)					
4/3 N2	W 7-5	Miami (FL)					
4/4 N2	L 11-14	Miami (FL)					
4/6 A	L 8-9 W 16-11	Western Carolina (10) Western Carolina					
4/9 A	L 0-8	* Florida State					
4/10 A 4/11 A	W 8-4 L 3-5	* Florida State * Florida State					
4/13 H	L 3-5 W 12-9						
4/14 A	W 8-7						
4/16 H	W 18-1 L 3-5	* Duke * Duke (10)					
4/18 H	W 7-5	*Duke					
4/21 H 4/23 H	W 5-4 W 24-4	South Carolina * Georgia Tech					
4/24 H	W 13-8	-					
4/25 H	W 6-5	•					
5/1 H 5/1 H	L 3-9 W 5-4	•					
5/2 H	W 12-5	* Virginia					
5/4 H 5/7 H	W 11-10 W 14-2						
5/7 H	L 2-4						
5/9 H	W 20-7						
5/10 H 5/11 H	W 5-4 L 5-7						
5/14 A	L 9-19						
5/15 A	L 4-7						
5/16 A 5/19 N3		*N.C. State +N.C. State					
5/20 N3	L 3-6	+Wake Forest					
5/21 N3		+ Maryland + Florida State					
5/22 N3 5/22 N3		+ Wake Forest					
5/28 N4	L 5-23	\$ Southwest Missouri State					
5/29 N4	W 17-3	\$Delaware					



5/20

5/20

5/26

5/27

5/28

6/2

6/3

6/9

6/11

5/29 A4 W 12-4 \$Arkansas 5/30 N4 W 8-7 \$ Southwest Missouri State 5/30 N4 W 7-5 \$ Southwest Missouri State 6/4 3-20 ¶Texas A&M А L W 10-3 ¶Texas A&M 6/5 Α 4-5 ¶Texas A&M 6/6 A L N1,A1 - Las Vegas, NV; N2 - Fort Mill, SC; N3 - Durham, NC; N4,A4 - Fayetteville, AR; * - ACC game; % - UNLV/Coors Desert Classic; + - ACC Tournament; \$ - NCAA Fayetteville (AR) Regional; ¶ - NCAA College Station (TX) Super Regional

2000 (51-18 Overall; 17-7 ACC, 2nd) **College World Series Participant** NCAA Clemson Regional Champion NCAA Clemson Super Regional Champion Ranked 5th by Baseball Weekly Ranked 6th by Collegiate Baseball Ranked 7th by Baseball America Date St W-L Score Opponent

Date				Opponent
1/28	N1	W		% Rice
1/29	N1	W	4-0 9	% Miami (FL)
1/30	N1	L	0-5 9	% Central Florida
2/18	н	w	5-0	Old Dominion
2/19	н	w	3-1	Old Dominion
2/20	н	w	10-2	Old Dominion
2/25	н	w	5-1	James Madison
2/26	н	w	12-4	
2/27	н	w	5-3	James Madison
3/1	н	w	4-3	
3/3	н	w	8-0	
3/4	н	w	5-3	-
3/5	н	L	3-4	Nevada-Las Vegas
3/8	н	w	10-6	
	н	w		
3/10			9-4	Ohio
3/10	н	W	6-1	Ohio
3/11	н	w	16-2	Ohio
3/14	н	w	7-0	
3/15	н	L	4-12	East Carolina
3/17	н	w	8-6	* Maryland
3/18	н	w	9-3	* Maryland
3/18	н	w	11-2	* Maryland
3/22	н	w	14-2	North Carolina-Charlotte
3/24	н	w	9-3	The Citadel
3/25	н	w	7-5	The Citadel
3/26	н	w	6-3	The Citadel
3/29	Α	L	6-10	Georgia
3/31	А	L		* North Carolina
4/1	A	w		*North Carolina
4/2	A	L	2-5	*North Carolina
4/4	Ĥ	w	11-7	Western Carolina
4/5	н	w	3-2	
4/7	н	L	1-5	*N.C. State
4/8	н	w	9-0	
4/0 4/9	н	w		
				*N.C. State
4/11	н	w	9-7	•
4/12	н	L	3-6	South Carolina
4/15	н	W	6-5	
4/15	н	w		* Wake Forest
4/16	н	L		* Wake Forest
4/18	н	w	17-5	Elon
4/19	А	L	8-9	South Carolina (12)
4/21	А	W	8-5	*Duke
4/22	Α	W	8-5	*Duke
4/23	Α	W	12-8	*Duke
4/26	N2	W	13-4	Western Carolina
4/28	Α	L	4-7	* Georgia Tech
4/29			7.0	* Georgia Tech
1/20	Α	L	7-9	Georgia rech
4/30	A A	L W	7-9 13-12	
				* Georgia Tech * Florida State
4/30	А	W	13-12 8-7	* Georgia Tech * Florida State
4/30 5/6 5/7	A H H	w w w	13-12 8-7 5-4	* Georgia Tech * Florida State * Florida State
4/30 5/6 5/7 5/8	A H H H	W W W	13-12 8-7 5-4 7-4	* Georgia Tech * Florida State * Florida State * Florida State
4/30 5/6 5/7 5/8 5/11	А Н Н А	W W W W L	13-12 8-7 5-4 7-4 4-6	* Georgia Tech * Florida State * Florida State * Florida State Liberty
4/30 5/6 5/7 5/8 5/11 5/13	А Н Н А А	W W W L W	13-12 8-7 5-4 7-4 4-6 9-7	* Georgia Tech * Florida State * Florida State * Florida State Liberty * Virginia
4/30 5/6 5/7 5/8 5/11 5/13 5/13	А Н Н А А	W W W L W L	13-12 8-7 5-4 7-4 4-6 9-7 0-11	* Georgia Tech * Florida State * Florida State * Florida State Liberty * Virginia * Virginia
4/30 5/6 5/7 5/8 5/11 5/13 5/13 5/13	A H H A A A	W W W L W L W L W	13-12 8-7 5-4 7-4 4-6 9-7 0-11 20-9	* Georgia Tech * Florida State * Florida State * Florida State Liberty * Virginia * Virginia * Virginia
4/30 5/6 5/7 5/8 5/11 5/13 5/13 5/14 5/17	A H H A A A N3	W W W L W L W W W	13-12 8-7 5-4 7-4 4-6 9-7 0-11 20-9 9-5	* Georgia Tech * Florida State * Florida State * Florida State Liberty * Virginia * Virginia * Virginia + Virginia
4/30 5/6 5/7 5/8 5/11 5/13 5/13 5/13 5/14 5/17 5/18	A H H A A A	W W W L W L W L W	13-12 8-7 5-4 7-4 4-6 9-7 0-11 20-9 9-5 8-4	* Georgia Tech * Florida State * Florida State * Florida State Liberty * Virginia * Virginia * Virginia

N3	W	12-5	+ Virginia
N3	L	4-8	+ Georgia Tech
н	w	4-0	\$ Middle Tennessee
н	w	9-3	\$Illinois
н	w	21-3	\$ Middle Tennessee
н	w	11-4	¶Mississippi State
н	w	9-4	¶Mississippi State
N4	W	10-6	San Jose State
N4	1	4-10	Stanford

6/14 N4 L 4-5 ! Louisiana-Lafayette N1 - Lake Buena Vista, FL; N2 - Asheville, NC; N3 - Fort Mill, SC; N4 - Omaha, NE; * -ACC game; % - ACC Disney Blast; + - ACC Tournament; \$ - NCAA Clemson (SC) Regional; ¶ - NCAA Clemson (SC) Super Regional; ! - College World Series; Note: Louisiana-Lafayette formerly Southwestern Louisiana

2001 (41–22 Overall; 17–7 ACC, 2nd) NCAA Clemson Regional Champion NCAA Coral Gables Super Regional Participant Ranked 13th by Collegiate Baseball Ranked 14th by Baseball Weekly					
R	anke	d 17	th by Ba	aseball America	
Date	St	W-L	Score	Opponent	
2/16	н	L	5-10	Richmond	
2/17	н	w	14-4	Richmond	
2/18	н	w	7-3	Richmond	
2/22	Α	W		Nevada-Las Vegas	
2/23	N1	W		Oregon State	
2/23	Α	L		Nevada-Las Vegas	
2/24	N1	L		Oregon State	
2/25	N1	W		Oregon State	
2/28	н	w	7-4	Furman	
3/3 3/4	H A	L W	8-21 7-4	South Carolina South Carolina	
3/4 3/7	Ĥ	w	7-4 5-3	College of Charleston	
3/10	н	w	5-3	Ohio	
3/11	н	w	17-4	Ohio	
3/13	н	Ľ	9-12	Georgia Southern (10)	
3/14	н	w	9-3	Georgia Southern	
3/16	A	W		* Maryland	
3/17	А	W		* Maryland	
3/18	А	W	7-0	* Maryland	
3/20	Α	W	11-1	Old Dominion	
3/21	Α	L	8-10	Old Dominion	
3/23	Α	W	4-1	* Wake Forest (12)	
3/24	Α	L	3-12	* Wake Forest	
3/25	А	W	9-1	* Wake Forest	
3/27	н	w	6-0	Wofford	
3/28	Α	L	4-8	Georgia	
3/30	н	w	24-3	New York Tech	
3/31	н	w	13-0	New York Tech	
3/31	н	w	14-0	New York Tech	
4/4 4/6	H	L	4-8	Winthrop	
4/6 4/7	A	L		* Florida State * Florida State	
4/7	A	L		* Florida State	
4/10	Ĥ	L	5-10	Coastal Carolina	
4/11	н	w	8-7	Coastal Carolina (11)	
4/13	н	w		*Duke	
4/14	н	w		* Duke	
4/15	н	w	6-4	* Duke	
4/17	н	w	10-4	Georgia	
4/18	Α	L	3-9	South Carolina	
4/20	н	w	3-0	* Georgia Tech	
4/21	н	w		* Georgia Tech	
4/22	н	L		* Georgia Tech	
4/24	н	w	8-2	Western Carolina	
4/25	н	L	1-2	South Carolina	
4/27	н	w		* North Carolina	
4/28	н	w		* North Carolina (10)	
4/29	H	L		* North Carolina	
5/5 E/E	A	W		* N.C. State	
5/5 5/6	A A	L W		* N.C. State * N.C. State	
5/6 5/9	A	W	10-2 9-6	Furman (11)	
5/9 5/12	Ĥ	w		*Virginia	
5/12	н	w		* Virginia	
				J	



The 2002 Clemson team set the school record for home runs (112), including three players with at least 25. The Tigers, who placed third at the College World Series, also finished ranked #3 in the nation by all three polls, their highest final ranking ever.

5/13	н	w	5-4	* Virginia	4/9
5/16	N3	L	3-7	+ Virginia	4/10
5/17	N3	W	7-6	+ North Carolina	4/12
5/18	N3	L	4-5	+ Florida State	4/13
5/25	н	w	4-1	\$ William & Mary	4/14
5/26	н	w	24-4	\$ Seton Hall	4/16
5/27	н	w	8-2	\$ Seton Hall	4/17
6/1	А	L	8-10	¶Miami (FL)	4/19
6/2	А	L	6-14	¶Miami (FL)	4/20
N1 -	Lak	e Bu	ena Vi	sta, FL; N2 - Las Ve-	4/21
				I, SC; * - ACC game;	4/23
				; \$ - NCAA Clemson	4/24
				AA Coral Gables (FL)	4/26
Supe					4/27
	-	5			4/28
2002	2 (54	I-17	Over	all;16–8 ACC, 4th)	5/4
				eries Participant	5/5
				egional Champion	5/6
				r Regional Champion	5/8
				aseball America	5/9
			•	ollegiate Baseball	5/11
				Baseball Weekly	5/12
Date			Score	•	5/13
2/22	н	w	7-4	Auburn	5/15
2/23	н	w	8-5	Auburn	5/17
2/24	н	w	6-5	Auburn	5/18
3/1	A	w	14-6	College of Charleston	5/19
3/2	A	w	9-7	South Carolina	5/22
3/3	H	w	11-10		5/23
3/6	н	w	12-1	College of Charleston	5/24
3/8	н	w	5-3	Purdue	5/25
3/9	н	w	9-6	Purdue	5/25
3/10	н	w	4-2	Purdue	5/31
3/12	н	w	20-8	Georgia Southern	6/1
3/13	н	w	9-2	Georgia Southern	6/2
3/15	н	w	13-1	South Alabama	6/7
3/16	н	Ľ	4-6	South Alabama	6/8
3/17	н	w	11-3	South Alabama	6/9
3/19	н	w	23-5	North Carolina-Asheville	6/14 N
3/21	н	w	8-0	Maine	6/16 N
3/22	н	w	13-0	Maine	6/19 N
3/23	н	w	8-3	Maine	6/21 N
3/26	н	w	19-1		N1 -
3/27	н	w	6-2	Coastal Carolina	NE; * -
3/29	н	w	13-6	* Maryland	NCAA
3/30	н	w	16-7	* Maryland	Clems
3/31	н	w	7-2	*Maryland	World
4/2	н	w	7-1	East Tennessee State	
4/3	н	w	6-4	Winthrop	Note:
4/5	н	w	6-4	*N.C. State	game;
4/6	н	Ľ	0-3	*N.C. State	numbe
				ino. otato	

4/9	А	L	4-5	Georgia		
4/10	Ĥ	w	6-5	Georgia		
4/12	A	w	11-7	* North Carolina (10)		
4/12	Ā	Ŵ	4-2	*North Carolina		
4/14	Ā	L	5-12	* North Carolina		
4/16	Ĥ	w	13-9	Western Carolina		
4/17	н	L	6-8	South Carolina		
4/19	A	w	5-3	*Duke		
4/19	A	Ŵ		*Duke		
4/21	A	Ŵ	2-1	*Duke		
4/23	Ĥ	ŵ	18-7	Furman		
4/24	A	w	4-1	South Carolina		
4/24	Ĥ	Ľ	2-4	*Wake Forest		
4/27	н	w	5-3	*Wake Forest		
4/28	н	w	4-0	*Wake Forest		
4/20 5/4	A	W	12-9	* Georgia Tech		
5/4 5/5	A	L				
	A	L	6-15	* Georgia Tech		
5/6		-	0-11	* Georgia Tech		
5/8	н	w	9-2	Wofford		
5/9	н	L	6-8	Elon		
5/11	A	W	15-4	* Virginia		
5/12	A	W	15-2	* Virginia		
5/13	A	W	5-3	*Virginia		
5/15	Α	w	12-4	Western Carolina		
5/17	н	L	3-9			
5/18	н	L	3-12			
5/19	Н	L	3-9			
5/22	N1	W		+ Georgia Tech		
5/23	N1	L		+ Florida State		
5/24	N1	W		+N.C. State		
5/25	N1	W		+Wake Forest		
5/25	N1	L		+ Florida State		
5/31	н	w		Seorgia Southern		
6/1	н	w	4-2			
6/2	н	w	21-1			
6/7	н	L	6-9			
6/8	н	w	8-7			
6/9	Н	w	7-4			
6/14	N2	W	11-10	!Nebraska		
6/16	N2	W	9-7	0		
6/19		L	4-12	South Carolina		
6/21		L	2-10			
N1 - Saint Petersburg, FL; N2 - Omaha,						
				ACC Tournament; \$ -		
NCAA Clemson (SC) Regional; ¶ - NCAA						
Clemson (SC) Super Regional; ! - College						
World	d Sei	ries				
Noto:	Bol	hah	inos da	note a Clemson home		

Bolded lines denote a Clemson home numbers in (parentheses) denote er of innings.

4/7

H W 10-2 * N.C. State



Last Time it Happened



3 Homers

Clemson - It had been nine years since a Clemson player had hit three home runs in one game, but **Jeff Baker** pulled the trick against Winthrop at Doug Kingsmore Stadium on April 3, 2002 in a game that the Tigers won 6-4. He had five of the Tigers' six RBIs and scored four of Clemson's six runs. He hit a two-out, two-run homer in the first inning, a leadoff homer in the fifth inning, and a two-run walk-off homer with no outs in the ninth inning.

Opponent - South Carolina second baseman **Bryon Jeffcoat** hit three homers and drove in eight runs against the Tigers at Clemson on March 3, 2001. Batting in the eighth spot in the lineup, he hit his first home run, a grand slam, in the second inning. He added a three-run shot in the seventh inning and a solo homer in the ninth inning. **Jeffcoat** also had two singles in the Gamecocks' 21-8 victory. The teams combined for 10 home runs in the game.

4 Hits by 3 Players

Clemson - This last came against Virginia in a game at Clemson on April 20, 1985, when **Jim McCollom** had a home run, two doubles, and a single; **Chuck Baldwin** hit a home run, double, and two singles; while **Scott Dillon** had a double and three singles. The Tigers won the game, 10-8.

Opponent - South Carolina accomplished this feat on April 23, 1997 in a game played in Columbia. Four Gamecocks had at least four hits in the 38-16 win over Clemson. **Adam Everett** had four hits, four RBIs, and six runs; **Derick Urquhart** had five hits, five RBIs, and six runs; **Ryan Bordenick** had six hits, six runs, and nine RBIs; and **Rob Streicher** had four hits, three runs, and five RBIs.

5 Hits

Clemson - Khalil Greene had two home runs, two doubles, and a single in Clemson's 15-1 victory over Georgia Southern on May 31, 2002. He went 5-for-5 with three runs scored and three RBIs in Clemson's first game of the Clemson Regional. He also had 13 total bases and four of his five hits came with two outs.

Opponent - South Carolina's **Bryon Jeffcoat** had five hits in six plate appearances against the Tigers on March 3, 2001 at Doug Kingsmore Stadium. He hit three home runs, two singles, and drove in eight runs in the Gamecocks' 21-8.

5 Hits by 2 Players

Clemson - **Brooks Shumake** hit a home run and four singles, while **Jimmy Key** added a pair of doubles and three singles against Georgia Southern in Statesboro, GA on May 13, 1982, in a game won by Clemson, 25-5.

Opponent - South Carolina left-fielder **Derick Urquhart** had five hits, including three doubles; and catcher **Ryan Bordenick** had six hits, including two doubles and a home run, as the Gamecocks defeated Clemson 38-16 in Columbia on April 23, 1997. It was the first time since 1980 that two opposing players accomplished this feat.


Back-to-Back Home Runs

Clemson - Zane Green and Khalil Greene hit back-to-back homers against Arkansas in the Clemson Super Regional at Doug Kingsmore Stadium on June 9, 2002. Both were solo shots in the ninth inning and gave Clemson needed insurance in the 7-4 victory. The win gave Clemson its 10th College World Series berth. It was also Greene's last at bat at home as a Tiger.

Opponent - **Garris Gonce** and **Justin Harris** of South Carolina hit back-to-back homers with two outs in the seventh inning of the Tigers' 11-10 victory on March 3, 2002.

Steve Reba pitched a three-hit shutout against Georgia Tech on April 20, 2001. The Yellow Jackets, who entered the game as the nation's top hitting team, had only one runner reach second base.





Zane Green and Khalil Greene hit back-to-back homers in the ninth inning against Arkansas on June 9, 2002 to seal Clemson's 10th trip to the College World Series.

The solo homers put South Carolina ahead 8-7 at the time in the game played at Doug Kingsmore Stadium.


Cycle

Clemson - Gary Burnham performed the elusive feat in the second game of the season against Texas-Arlington in the Texas-Arlington Tournament on February 18, 1995. **Burnham** had a double in the first inning, a triple in the third, walked in the fifth, struck out in the sixth, hit a three-run homer in the 7th, and completed the cycle with a single in the ninth. He batted in four runs and scored four runs.

Opponent - **Chris Pittaro** of North Carolina in Chapel Hill on March 21, 1981, had a double in the first, a single in the second, a home run in the third, and a triple in the sixth, along with two RBIs. North Carolina defeated the Tigers by a 10-7 score.

Grand Slam

Clemson - **Jeff Baker** hit a grand slam when he went deep at North Carolina in the fourth inning on April 14, 2002. The slam was his only hit in the game, which the Tigers lost 12-5. It was was the only Tar Heel win in the three-game series.



Opponent - Western Carolina first baseman **Todd Buchanan** hit a grand slam at Doug Kingsmore Stadium on April 16, 2002. The home run came off Tiger reliever Chad Bendinelli in the sixth inning. The slam gave the Catamounts an 8-6 lead, but eventually fell 13-9 to the Tigers. Buchanan was 4-for-4 with a double and six RBIs as well in the game.

No-Hitter

Clemson - Scott Parrish pitched a seven-inning, no-hit game against The Citadel at Clemson on March 6, 1984 in the 12th game of the season in a game won by the Tigers, 6-0. **Parrish** allowed five baserunners, two walks, and three landed on errors. One runner was erased attempting to steal and the other four were left stranded.

Opponent - Auburn's **Dana Becton** and **Ken Deriso** combined to no-hit the Tigers for the first time in almost 16 years when they held the Tigers hitless March 11, 1979 at Auburn, AL. **Becton** went the first six innings and struck out seven, while **Deriso** hurled the last three frames and struck out four. Clemson lost the game, 10-1, as the Tigers scored a run on two errors and a passed ball.

Shutout

Clemson - Steve Reba pitched the first ACC shutout by a Tiger in over four years when he blanked Georgia Tech on April 20, 2001. The junior allowed only one runner to reach second base and yielded just three hits to the top hitting team in the country entering the game.

Opponent - **Mike Prochaska** of N.C. State went the distance against Clemson on April 6, 2002 at Doug Kingsmore Stadium. He yielded just four hits during the Wolfpack's 3-0 win, the only in three games against the Tigers that weekend. It was also only Clemson's second loss in 28 games.

Triple Play

Clemson - Clemson completed its first triple play since 1971 in a game against George Mason at Clemson on February 26, 1995. **Mark Watson** gave up a leadoff walk to **Joey Goodwin** in the fourth inning, which was followed by a single by **Ron Pennell. Brendan Pickett** hit a line shot to Clemson first-baseman **David Miller**, who stepped on first to double off **Pennell** and then threw to **Seth Brizek** at second, and the throw beat **Goodwin** to the bag for the third out. The Tigers won the game, 9-3.

Opponent - Dan Griffin, Matt Robinson, and Rick Feguredo of Florida State combined on a triple play against the Tigers on March 2, 1983 in Tallahassee. After Bob Paulling singled and Craig Roberson walked to open the second inning, Jamie Swanner grounded to Griffin, who forced Paulling at third. Griffin threw to Robinson, forcing Roberson at second, and Robinson relayed to Feguredo at first base for the putout on Swanner. The teams battled to a 3-3, 10-inning tie.



17 Consecutive 40–Win Seasons