2023 CLEMSON BASEBALL



2023 CLEWSON BASEBALL



SCHEDULE

Date	Day	Opponent	Time
2-17	Fri	Binghamton	4 p.m.
2-18	Sat	Binghamton	2 p.m.
2-19	Sun	Binghamton	Noon
2-21	Tue	Charlotte	4 p.m.
2-24	Fri	UCF	4 p.m.
2-25	Sat	UCF	2 p.m.
2-26	Sun	UCF	1 p.m.
2-28	Tue	^ USC Upstate	4 p.m.
3-3	Fri	South Carolina	6 p.m.
3-4	Sat	^ South Carolina	1 p.m.
3-5	Sun	at South Carolina	1:30 p.m.
3-7	Tue	East Tennessee State	4 p.m.
3-8	Wed	Presbyterian	4 p.m.
3-10	Fri	Georgia State	4 p.m.
3-11	Sat	Georgia State	2 p.m.
3-12	Sun	Georgia State	1 p.m.
3-14	Tue	College of Charleston	4 p.m.
3-17	Fri	* Duke	6 p.m.
3-18	Sat	* Duke	2 p.m.
3-19	Sun	* Duke	1 p.m.

3-21	Tue	Winthrop	6 p.m.
3-22	Wed	at Kennesaw State	6 p.m.
3-24	Fri	* at Georgia Tech	6 p.m.
3-25	Sat	* at Georgia Tech	4 p.m.
3-26	Sun	* at Georgia Tech	1 p.m.
3-28	Tue	# College of Charleston	6 p.m.
3-30	Thu	* Wake Forest	6 p.m.
3-31	Fri	* Wake Forest	6 p.m.
4-1	Sat	* Wake Forest	2 p.m.
4-4	Tue	Coastal Carolina	6 p.m.
4-6	Thu	* at Florida State	6 p.m.
4-7	Fri	* at Florida State	6 p.m.
4-8	Sat	* at Florida State	2 p.m.
4-11	Tue	at Georgia	6:30 p.m.
4-14	Fri	* Notre Dame	6 p.m.
4-15	Sat	* Notre Dame	ТВА
4-16	Sun	* Notre Dame	1 p.m.
4-18	Tue	Georgia	6 p.m.
4-21	Fri	* at NC State	6 p.m.
4-22	Sat	* at NC State	4 p.m.
4-23	Sun	* at NC State	1 p.m.
100			

4-25	Tue	Kennesaw State	6 p.m.
4-28	Fri	* at Boston College	5:30 p.m.
4-29	Sat	* at Boston College	2 p.m.
4-30	Sun	* at Boston College	1 p.m.
5-5	Fri	* Louisville	6 p.m.
5-6	Sat	* Louisville	2 p.m.
5-7	Sun	* Louisville	Noon
5-10	Wed	at Coastal Carolina	6 p.m.
5-12	Fri	* at Virginia Tech	7 p.m.
5-13	Sat	* at Virginia Tech	7 p.m.
5-14	Sun	* at Virginia Tech	1 p.m.
5-16	Tue	USC Upstate	6 p.m.
5-18	Thu	* North Carolina	6 p.m.
5-19	Fri	* North Carolina	6 p.m.
5-20	Sat	* North Carolina	1 p.m.
* - AC(C regula	ar-season game; ^ - Green	ville, S.C.; # -

* - ACC regular-season game; ^ - Greenville, S.C.; # - Columbia, S.C.; Note: Home games in **bold**; all times are Eastern; all dates and times are as of Jan. 24 and subject to change based on live video assignments; live audio for all games is available on Clemson Athletic Network

TABLE OF CONTENTS

BIOS

12-14
16
21
17
18
19
23-51
20
15
74,75
22

CLEMSON BASEBALL INFORMATION

Against All Competition	52,53
Date, Record By	60
Directions to Doug Kingsmore Stadium	2
First-Round Draft Picks	77
Glossary	9-11
Major League Tigers	80-82
Media Information	3
Outlook, 2023	6,7
Parking Map	2 6
Polls, 2023 Preseason	
Pro Signees	77
Quick Facts	8
Results, 2023 Opponent All-Time Game-By-Game	54-59
Roster, 2023 Numerical & Alphabetical	4
Roster, 2023 Position	5
Schedule, 2023	1
Seating Chart, Doug Kingsmore Stadium	2
Stadium, Doug Kingsmore	78,79

RECORDS

NEOGNEO.	
Academic Honor Roll Members, ACC	118,119
ACC Tournament Results	126
All-ACC Academic Selections	119
All-ACC Selections	117
All-Americans	112-116
Batting & Fielding Stats, Yearly (Team)	86
Career (Individual)	96,97
Coaches, Head & Assistant	130
Cycles	89
Honors & Awards (Individual)	110,111
Individual	85
Innings, Highest Scoring	123
Last Time It Happened (Individual)	148
Leaders, Yearly	91-95
Lettermen	120-122
Lineups, Yearly Starting	104-109
National Players-of-the-Year	116
NCAA Stat Rankings, Top-25	124,125
NCAA Tournament Results	127
No-Hitters	90
Pitching Stats, Yearly (Team)	87
Rankings, Weekly (Clemson Poll Rankings From 1987-22)	128,129
Results, Season Game-By-Game	132-147
Results, Yearly	131
Season (Individual)	88-90
Stats, Individual Career Batting (ACC Era)	98-101
Stats, Individual Career Pitching (ACC Era)	101-103
Streaks, Hitting	88
Streaks, Winning	84
Team	84
Titles, Team	83
Walkoff Home Runs	148

REVIEW, 2022

,	
ACC Standings	73
Batting, Game-By-Game (Individual)	68
Home Runs	76
Notes	62,63
Pitching, Game-By-Game (Individual Career)	69-71
Polls, Final	73
Results, Game-By-Game	65
Stats, ACC Regular-Season	66
Stats, ACC Tournament	67
Stats, Career (2023 Players)	66
Stats, Overall	64
Story	72,73
Superlatives, Team & Individual	67



DIRECTIONS TO DOUG KINGSMORE STADIUM

FROM ATLANTA, GA.

Take I-85 north to exit 14 in South Carolina. Take a left, which crosses over the interstate, onto South Carolina highway 187 until the road runs into highway 76 and 28. Make a left at this traffic light. *Stay on this road until the highway 93 exit, where you exit and take a left at the stoplight. The route runs into the campus. Stay straight until you reach the second stoplight after Riggs (soccer) Field (Riggs Field is on the left). Take a left at the stoplight, take the first right, then take the first left into the McFadden Building parking lot (located at 220 Perimeter Road; Clemson, SC 29634).

FROM COLUMBIA, S.C.

Take I-26 west and exit onto I-385 west until it reaches I-85. Take I-85 south until it reaches exit 19-B. Take exit 19-B and follow the directions from Atlanta starting at the * symbol to arrive at the stadium.

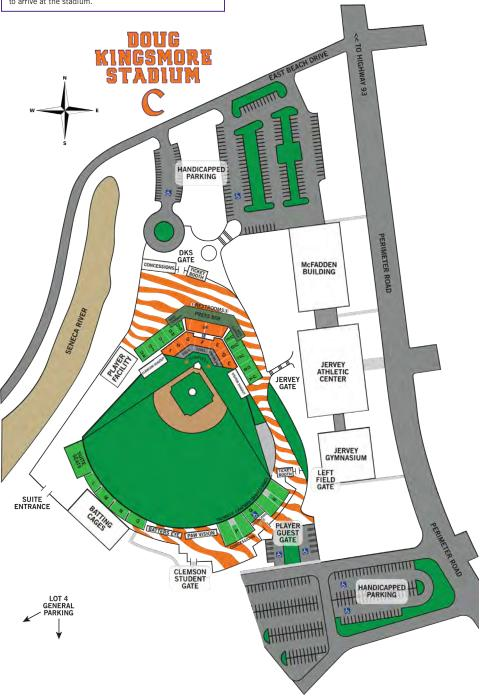
FROM GREENVILLE, S.C.

Take I-85 south until it reaches exit 19-B. Take exit 19-B and follow the directions from Atlanta starting at the * symbol to arrive at the stadium.

MEDIA GUIDE CREDITS

The 2023 Clemson baseball media guide was designed, written and edited by **Brian Hennessy**, senior associate director of athletic communications. Statistical, editorial and graphic assistance provided by **Sam Blackman** and **Tim Bourret**. The cover design was done by **Peter McLean**. Printing executed by Clemson Printing Services (Clemson S.C.)

Special thanks to the late **Bob Bradley**, who served Tiger athletics for 45 years in the athletic communications office and provided most of the information contained in the record section. Thanks to the late **Alan Mohrmann** of Greenville, S.C., for statistical research.



MEDIA INFORMATION

ACC MEDIA RELATIONS

Brandon McGinnis (bmcginnis@theacc.org) and **Steve Phillips** (sphillips@theacc.org) are the baseball media relations contacts for the ACC office.

ATHLETIC COMMUNICATIONS ADDRESS

Our address is Jervey Athletic Center; 100 Perimeter Road; P.O. Box 31; Clemson, SC 29633.

BAKICH AVAILABILITY

The best time to reach Head Coach **Erik Bakich** is weekday mornings. Please contact **Brian Hennessy** at 864-656-1921 to set up an interview with **Bakich**.

CREDENTIALS

Members of the working press who desire a media credential to a Clemson baseball home game should contact **Brian Hennessy** in the Clemson athletic communications office at 864-656-1921. There is space for writers in the press box at Doug Kingsmore Stadium, plus booths for each team's radio network. Only credentials on a game-by-game basis are issued. Members of the media must request a pass at least two days prior to each game/ series to ensure admittance.

EMAIL DISTRIBUTION LIST

Notes, stats, stories and other information are emailed out on a series basis from the athletic communications office. Contact **Brian Hennessy** (bhennes@clemson.edu) to be put on the email list.

INTERNET SERVICES

The press box features the most up-to-date wireless internet services.

PARKING

Members of the media are encouraged to park in the McFadden Building parking lot, located on the hill above the stadium (behind home plate). However, there are limited spaces and space is subject to availability. There is also free parking available beyond the left-field fence.

PHOTOGRAPHER POSITIONS

There is patio space on the first-base side of the press box for television camerapersons to film. Positions are on a first-come, first-serve basis. Still photographers may take pictures near the playing field, but only in "lined-off" areas beyond each dugout. Positions are on a first-come, first-serve basis.

PLAYER AVAILABILITY

Player interviews are conducted before a particular practice on days when the team does not have a game. Notify **Brian Hennessy** if you plan to attend practice. If attendance at practice is not possible, the athletic communications office can set up a phone interview. Campus and cell phone numbers for players and staff are not provided.

POSTGAME INTERVIEWS

Postgame interviews for Tiger coaches and players take place inside the player facility behind the first-base dugout. **Brian Hennessy** will escort team members from the locker room, which is closed to the media, to the second-story auditorium for interviews after a cooling-off period.

To access the interview area, enter the player facility at the second-story door that faces the playing surface

of Doug Kingsmore Stadium. Please see the opponent's athletic communications contact for its postgame interview procedure on the field, which will take place near the third-base dugout.

POSTGAME STATS

A final box score is provided to the media for all games at Doug Kingsmore Stadium. A final box score, updated season stats and a game story are emailed within minutes after the conclusion of every game. For any other requests, see **Brian Hennessy** or another member of the Clemson athletic communications staff prior to the end of the game.

PRESS ENTRANCE

Enter Doug Kingsmore Stadium at the gate behind home plate. The stadium has an elevator and stairs leading up to the press box behind the grandstands.

SOCIAL MEDIA

The official Clemson baseball social media accounts for Twitter, Instagram and Facebook can all be found at @ClemsonBaseball.

WEBSITE

Clemson box scores, releases, statistics, bios, live stats, videos, pictures, graphics, highlights and other items are all available on the internet. Find us online at ClemsonTigers.com.

WILL-CALL

The media will-call gate is located at the home-plate entrance.



PROUD SPONSOR OF CLEMSON BASEBALL

2023 CLEMSON ROSTER

					NUME	RICAL			
#	Player	Pos.	В-Т	Hgt	Wgt	CI.	Exp.	Hometown	Previous School
1	Tyler Corbitt	OF	R-R	5-11	185	^*Sr.	1VL	West Columbia, S.C.	The Citadel
2	Nolan Nawrocki	INF	R-R	6-1	200	Fr.	HS	Rockville Centre, N.Y.	Chaminade HS
3	Jack Crighton	OF/INF	R-R	6-2	195	Fr.	HS	Rochester Hills, Mich.	Orchard Lake St. Mary's Preparatory
4	Benjamin Blackwell	INF	R-R	5-11	190	^*Sr.	1VL	Fairfax, Va.	University of Dayton
5	Gavin Abrams	OF	L-R	6-0	190	So.	1VL	St. Johns, Fla.	Nease HS
6	Riley Bertram	INF	S-R	6-0	190	^*Sr.	TR	Zionsville, Ind.	University of Michigan
8	Blake Wright	INF	R-R	6-0	195	Jr.	2VL	Belleair, Fla.	Clearwater Central Catholic HS
9	Jacob Jarrell	С	R-R	5-11	205	Fr.	HS	Florence, S.C.	P27 Academy
10	Cam Cannarella	INF/OF	L-R	6-0	175	Fr.	HS	Hartsville, S.C.	Hartsville HS
11	Chad Fairey	OF/1B	L-R	6-2	220	^**Jr.	3VL	Greenwood, S.C.	Ninety Six HS
12	Cooper Ingle	С	L-R	5-10	190	Jr.	2VL	Asheville, N.C.	A.C. Reynolds HS
13	B.J. Bailey	LHP	L-L	6-5	175	Jr.	JC	Woodruff, S.C.	Spartanburg Methodist College
15	Reed Garris	RHP	R-R	5-11	225	So.	1VL	Mount Pleasant, S.C.	Wando HS
16	Will Taylor	OF	R-R	5-10	180	So.	1VL	Irmo, S.C.	Dutch Fork HS
17	Billy Amick	INF/C	R-R	6-1	220	So.	1VL	Batesburg, S.C.	P27 Academy
18	Tristan Smith	LHP	R-L	6-2	200	Fr.	HS	Boiling Springs, S.C.	Boiling Springs HS
19	Cooper Blauser	INF	R-R	6-0	190	Fr.	HS	Johns Creek, Ga.	Wesleyan School
20	Willie Weiss	RHP	R-R	6-3	225	^*Sr.	TR	Portland, Ore.	University of Michigan
21	Ryan Ammons	LHP	L-L	6-0	205	*Jr.	3VL	Easley, S.C.	Wren HS
22	Nathan Hall	OF	R-R	6-2	195	Fr.	HS	Lexington, S.C.	Lexington HS
24	Mac Starbuck	INF	R-R	5-9	170	^**Jr.	3VL	Easley, S.C.	Easley HS
25	Jackson Lindley	RHP	R-R	6-3	220	^*Sr.	4VL	Anderson, S.C.	T.L. Hanna HS
26	Casey Tallent	RHP	R-R	6-0	215	So.	1VL	Hartwell, Ga.	Hart County HS
27	Tristan Bissetta	OF	L-L	6-1	225	*Fr.	RS	Greenville, S.C.	J.L. Mann HS
29	Joe Allen	RHP	R-R	6-3	220	Fr.	HS	Hampton Falls, N.H.	Winnacunnet HS
30	Billy Barlow	RHP	R-R	6-2	215	So.	1VL	North Myrtle Beach, S.C.	North Myrtle Beach HS
31	Caden Grice	LHP/1B	L-L	6-6	250	Jr.	2VL	Greer, S.C.	Riverside HS
32	Jack Reynolds	INF	L-R	5-10	175	Fr.	HS	Columbia, S.C.	P27 Academy
33	Hogan Garner	С	R-R	5-11	185	Fr.	HS	Charleston, S.C.	James Island Charter HS
35	Jay Dill	RHP	R-R	6-5	250	So.	1VL	Dayton, Tenn.	Baylor School
36	Ty Olenchuk	RHP	L-R	6-2	205	Jr.	2VL	Irmo, S.C.	Dutch Fork HS
37	Nick Hoffmann	RHP	R-R	6-2	225	*Jr.	3VL	Centerville, Ohio	Centerville HS
39	Ethan Darden	LHP	L-L	5-11	170	Fr.	HS	Rock Hill, S.C.	Northwestern HS
40	Brodey Conn	UT	L-R	6-0	200	Fr.	HS	Clemson, S.C.	D.W. Daniel HS
41	Nathan Dvorsky	RHP	R-R	6-0	195	Fr.	HS	Suwanee, Ga.	Lambert HS
44	Nick Clayton	RHP	R-R	6-4	215	*Jr.	3VL	York, S.C.	York Comprehensive HS
48	Rob Hughes	RHP	R-R	6-2	260	**Jr.	1VL	Rock Hill, S.C.	Furman University
50	Jay Dillard	INF	R-R	5-9	185	Fr.	HS	Anderson, S.C.	T.L. Hanna HS
51	Rocco Reid	LHP	R-L	6-0	195	So.	1VL	Greenville, S.C.	Greenville Senior HS
53	Josh Davis	RHP	R-R	6-0	210	*Fr.	RS	Goose Creek, S.C.	Stratford HS
54	Nick Couch	C/OF	R-R	5-11	170	**So.	JC	Greenville, S.C.	Spartanburg Methodist College
55	Lleyton Lackey	OF	S-L	5-6	165	Fr.	HS	Evans, Ga.	Evans HS
56	Austin Gordon	RHP	R-R	6-4	200	So.	1VL	Myrtle Beach, S.C.	Myrtle Beach HS

	ALPHABET	ICAL	
#	Player	Pos.	CI.
5	Gavin Abrams	OF	So.
29	Joe Allen	RHP	Fr.
17	Billy Amick	INF/C	So.
21	Ryan Ammons	LHP	*Jr.
13	B.J. Bailey	LHP	Jr.
30	Billy Barlow	RHP	So.
6	Riley Bertram	INF	^*Sr.
27	Tristan Bissetta	OF	*Fr.
4	Benjamin Blackwell	INF	^*Sr.
19	Cooper Blauser	INF	Fr.
10	Cam Cannarella	INF/OF	Fr.
44	Nick Clayton	RHP	*Jr.
40	Brodey Conn	UT	Fr.
1	Tyler Corbitt	OF	^*Sr.
54	Nick Couch	C/OF	**So.
3	Jack Crighton	OF/INF	Fr.
39	Ethan Darden	LHP	Fr.
53	Josh Davis	RHP	*Fr.
35	Jay Dill	RHP	So.
50	Jay Dillard	INF	Fr.
41	Nathan Dvorsky	RHP	Fr.
11	Chad Fairey	OF/1B	^**Jr.
33	Hogan Garner	С	Fr.
15	Reed Garris	RHP	So.
56	Austin Gordon	RHP	So.
31	Caden Grice	LHP/1B	Jr.
22	Nathan Hall	OF	Fr.
37	Nick Hoffmann	RHP	*Jr.
48	Rob Hughes	RHP	**Jr.
12	Cooper Ingle	С	Jr.
9	Jacob Jarrell	С	Fr.
55	Lleyton Lackey	OF	Fr.
25	Jackson Lindley	RHP	^*Sr.
_ 2	Nolan Nawrocki	INF	Fr.
36	Ty Olenchuk	RHP	Jr.
51	Rocco Reid	LHP	So.
32	Jack Reynolds	INF	Fr.
18	Tristan Smith	LHP	Fr.
24	Mac Starbuck	INF	^**Jr.
26	Casey Tallent	RHP	So.
16	Will Taylor	OF	So.
20	Willie Weiss	RHP	^*Sr.
8	Blake Wright	INF	Jr.

COACHES & STAFF

Head Coach:
Assistant Head Coach:
Assistant Coach:
Volunteer Assistant Coach:
Chief of Staff, Operations:
Director of Player Development:
Director of Scouting & Player Personnel:
Program Development:
Athletic Trainer:
Strength & Conditioning Coach:
Director of Equipment:
Graduate Manager:
Bullpen Catcher:
Student Managers:

23 Erik Bakich (1st season • East Carolina '00)

23 Nick Schnabel (1st season • East Carolina '03)

11 Jimmy Belanger (1st season • Louisville '09)

3 Griffin Mazur (1st season • UC Irvine '20)
Brad Owens (16th season • Anderson (S.C.) '06)
Ben Paulsen (5th season • Clemson '18)

Phil Pohl (1st season • Clemson '12)

Jack Leggett (1st season • Maine '76)

Kimberley Hill (1st season • Colorado '96) Rick Franzblau (9th season • Colgate '06)

Mike Wilson (13th season • Clemson '02) Carter Fricks (1st season • Clemson '22)

Joe McGowan (Fr. • Johnstown, Pa.) Tommy Tsimbinos (Sr. • Rumson, N.J.) Bryson Gault (Sr. • Spartanburg, S.C.)

Jake Machado (Sr. • Waxhaw, N.C.) Wilson Mullis (Jr. • Bluffton, S.C.)

Bowen Gault (So. • Spartanburg, S.C.) Aaron Corbin (So. • College Park, Ga.)

PRONUNCIATIONS

#	Name	Pronunciation
17	Billy Amick	AY-mihk
21	Ryan Ammons	AM-ihnz
23	Erik Bakich	BACK-itch
11	Jimmy Belanger	BEHL-ehn-juhr
6	Riley Bertram	BUHR-truhm
9	Jacob Jarrell	JAYR-uhl
3	Griffin Mazur	MAY-zuhr
2	Nolan Nawrocki	nuh-RAH-kee
23	Nick Schnabel	SHNAHB-uhl

^{* -} one redshirt; ^ - graduate; Note: Classes were not advanced for 2020 players, who all received an NCAA blanket waiver for an extra year of eligibility and redshirted in 2020.

2023 POSITION ROSTER

	CATCHERS								
#	Player	Pos.	В-Т	Hgt	Wgt	CI.	Exp.	Hometown	Previous School
54	Nick Couch	C/OF	R-R	5-11	170	**So.	JC	Greenville, S.C.	Spartanburg Methodist College
33	Hogan Garner	С	R-R	5-11	185	Fr.	HS	Charleston, S.C.	James Island Charter HS
12	Cooper Ingle	С	L-R	5-10	190	Jr.	2VL	Asheville, N.C.	A.C. Reynolds HS
9	Jacob Jarrell	С	R-R	5-11	205	Fr.	HS	Florence, S.C.	P27 Academy

	INFIELDERS												
#	Player	Pos.	В-Т	Hgt	Wgt	CI.	Ехр.	Hometown	Previous School				
17	Billy Amick	INF/C	R-R	6-1	220	So.	1VL	Batesburg, S.C.	P27 Academy				
6	Riley Bertram	INF	S-R	6-0	190	^*Sr.	TR	Zionsville, Ind.	University of Michigan				
4	Benjamin Blackwell	INF	R-R	5-11	190	^*Sr.	1VL	Fairfax, Va.	University of Dayton				
19	Cooper Blauser	INF	R-R	6-0	190	Fr.	HS	Johns Creek, Ga.	Wesleyan School				
10	Cam Cannarella	INF/OF	L-R	6-0	175	Fr.	HS	Hartsville, S.C.	Hartsville HS				
50	Jay Dillard	INF	R-R	5-9	185	Fr.	HS	Anderson, S.C.	T.L. Hanna HS				
2	Nolan Nawrocki	INF	R-R	6-1	200	Fr.	HS	Rockville Centre, N.Y.	Chaminade HS				
32	Jack Reynolds	INF	L-R	5-10	175	Fr.	HS	Columbia, S.C.	P27 Academy				
24	Mac Starbuck	INF	R-R	5-9	170	^**Jr.	3VL	Easley, S.C.	Easley HS				
8	Blake Wright	INF	R-R	6-0	195	Jr.	2VL	Belleair, Fla.	Clearwater Central Catholic HS				

	OUTFIELDERS												
#	Player	Pos.	В-Т	Hgt	Wgt	CI.	Ехр.	Hometown	Previous School				
5	Gavin Abrams	OF	L-R	6-0	190	So.	1VL	St. Johns, Fla.	Nease HS				
27	Tristan Bissetta	OF	L-L	6-1	225	*Fr.	RS	Greenville, S.C.	J.L. Mann HS				
1	Tyler Corbitt	OF	R-R	5-11	185	^*Sr.	1VL	West Columbia, S.C.	The Citadel				
3	Jack Crighton	OF/INF	R-R	6-2	195	Fr.	HS	Rochester Hills, Mich.	Orchard Lake St. Mary's Preparatory				
11	Chad Fairey	OF/1B	L-R	6-2	220	^**Jr.	3VL	Greenwood, S.C.	Ninety Six HS				
22	Nathan Hall	OF	R-R	6-2	195	Fr.	HS	Lexington, S.C.	Lexington HS				
55	Lleyton Lackey	OF	S-L	5-6	165	Fr.	HS	Evans, Ga.	Evans HS				
16	Will Taylor	OF	R-R	5-10	180	So.	1VL	Irmo, S.C.	Dutch Fork HS				

	PITCHERS										
#	Player	Pos.	B-T	Hgt	Wgt	CI.	Ехр.	Hometown	Previous School		
29	Joe Allen	RHP	R-R	6-3	220	Fr.	HS	Hampton Falls, N.H.	Winnacunnet HS		
21	Ryan Ammons	LHP	L-L	6-0	205	*Jr.	3VL	Easley, S.C.	Wren HS		
13	B.J. Bailey	LHP	L-L	6-5	175	Jr.	JC	Woodruff, S.C.	Spartanburg Methodist College		
30	Billy Barlow	RHP	R-R	6-2	215	So.	1VL	North Myrtle Beach, S.C.	North Myrtle Beach HS		
44	Nick Clayton	RHP	R-R	6-4	215	*Jr.	3VL	York, S.C.	York Comprehensive HS		
40	Brodey Conn	UT	L-R	6-0	200	Fr.	HS	Clemson, S.C.	D.W. Daniel HS		
39	Ethan Darden	LHP	L-L	5-11	170	Fr.	HS	Rock Hill, S.C.	Northwestern HS		
53	Josh Davis	RHP	R-R	6-0	210	*Fr.	RS	Goose Creek, S.C.	Stratford HS		
35	Jay Dill	RHP	R-R	6-5	250	So.	1VL	Dayton, Tenn.	Baylor School		
41	Nathan Dvorsky	RHP	R-R	6-0	195	Fr.	HS	Suwanee, Ga.	Lambert HS		
15	Reed Garris	RHP	R-R	5-11	225	So.	1VL	Mount Pleasant, S.C.	Wando HS		
56	Austin Gordon	RHP	R-R	6-4	200	So.	1VL	Myrtle Beach, S.C.	Myrtle Beach HS		
31	Caden Grice	LHP/1B	L-L	6-6	250	Jr.	2VL	Greer, S.C.	Riverside HS		
37	Nick Hoffmann	RHP	R-R	6-2	225	*Jr.	3VL	Centerville, Ohio	Centerville HS		
48	Rob Hughes	RHP	R-R	6-2	260	**Jr.	1VL	Rock Hill, S.C.	Furman University		
25	Jackson Lindley	RHP	R-R	6-3	220	^*Sr.	4VL	Anderson, S.C.	T.L. Hanna HS		
36	Ty Olenchuk	RHP	L-R	6-2	205	Jr.	2VL	Irmo, S.C.	Dutch Fork HS		
51	Rocco Reid	LHP	R-L	6-0	195	So.	1VL	Greenville, S.C.	Greenville Senior HS		
18	Tristan Smith	LHP	R-L	6-2	200	Fr.	HS	Boiling Springs, S.C.	Boiling Springs HS		
26	Casey Tallent	RHP	R-R	6-0	215	So.	1VL	Hartwell, Ga.	Hart County HS		
20	Willie Weiss	RHP	R-R	6-3	225	^*Sr.	TR	Portland, Ore.	University of Michigan		

COACHES & STAFF

Head Coach: Assistant Head Coach: **Assistant Coach:** Volunteer Assistant Coach: Chief of Staff, Operations: Director of Player Development: Director of Scouting & Player Personnel: Program Development: Athletic Trainer: Strength & Conditioning Coach: Director of Equipment: Graduate Manager: Bullpen Catcher: Student Managers:

- 23 Erik Bakich (1st season East Carolina '00)
- 23 Nick Schnabel (1st season East Carolina '03)
- 11 Jimmy Belanger (1st season Louisville '09)
- 3 Griffin Mazur (1st season UC Irvine '20) Brad Owens (16th season • Anderson (S.C.) '06)

Ben Paulsen (5th season • Clemson '18) Phil Pohl (1st season • Clemson '12)

Jack Leggett (1st season • Maine '76)

Kimberley Hill (1st season • Colorado '96) Rick Franzblau (9th season . Colgate '06)

Mike Wilson (13th season • Clemson '02) Carter Fricks (1st season • Clemson '22)

Joe McGowan (Fr. . Johnstown, Pa.) Tommy Tsimbinos (Sr. • Rumson, N.J.)

Bryson Gault (Sr. . Spartanburg, S.C.) Jake Machado (Sr. . Waxhaw, N.C.) Wilson Mullis (Jr. • Bluffton, S.C.)

Bowen Gault (So. • Spartanburg, S.C.) Aaron Corbin (So. • College Park, Ga.)

PLAYERS BY STATE

SOUTH C	AROLINA (28)
17 Billy Amick	Batesburg
21 Ryan Ammon	is Easley
13 B.J. Bailey	Woodruff
30 Billy Barlow	North Myrtle Beach
27 Tristan Bisse	tta Greenville
10 Cam Cannare	ella Hartsville
44 Nick Clayton	York
40 Brodey Conn	Clemson
1 Tyler Corbitt	West Columbia
54 Nick Couch	Greenville
39 Ethan Darder	n Rock Hill
53 Josh Davis	Goose Creek
50 Jay Dillard	Anderson
11 Chad Fairey	Greenwood
33 Hogan Garne	r Charleston
15 Reed Garris	Mount Pleasant
56 Austin Gordo	n Myrtle Beach
31 Caden Grice	Greer
22 Nathan Hall	Lexington
48 Rob Hughes	Rock Hill
9 Jacob Jarrell	Florence
25 Jackson Lind	ley Anderson
36 Ty Olenchuk	Irmo
51 Rocco Reid	Greenville
32 Jack Reynold	
18 Tristan Smith	. 0 1
24 Mac Starbuc	k Easley
16 Will Taylor	Irmo

GEORGIA (4)

19	Cooper Blauser	Johns Creek
41	Nathan Dvorsky	Suwanee
55	Lleyton Lackey	Evans
26	Casey Tallent	Hartwell

FLORIDA (2)

5	Gavin Abrams	St. Johns
8	Blake Wright	Belleair

INDIANA (1)

6 Riley Bertram

MICHIGAN (1)

3 Jack Crighton Rochester Hills

NEW YORK (1)

2 Nolan Nawrocki Rockville Centre

NEW HAMPSHIRE (1) 29 Joe Allen

Hampton Falls

NORTH CAROLINA (1)

12 Cooper Ingle Asheville

OHIO (1) 37 Nick Hoffmann

OREGON (1) 20 Willie Weiss

Centerville Portland

Zionsville

TENNESSEE (1)

35 Jay Dill

Dayton

VIRGINIA (1)

4 Benjamin Blackwell

Fairfax





^{* -} one redshirt; ^ - graduate; Note: Classes were not advanced for 2020 players, who all received an NCAA blanket waiver for an extra year of eligibility and redshirted in 2020.

2023 OUTLOOK

he 126th edition of Clemson Baseball has many familiar faces returning and a plethora of talented newcomers, but the headline is the addition of first-year Head Coach **Erik Bakich**, who has returned to Clemson to lead the program 21 years after serving as the volunteer assistant coach in 2002. Most notably, Bakich led the Wolverines to the College World Series and championship series in 2019.

New to the program, which set a record for highest semester GPA (3.09) in the fall, are first-year assistant coaches **Nick Schnabel**, **Jimmy Belanger** and **Griffin Mazur**. Schnabel, the assistant head coach and recruiting coordinator, followed Bakich from Michigan, as both wear jersey #23 in honor of their former head coach, the late Keith LeClair, who also wore #23.

Belanger, the pitching coach, served in that same role at Florida State from 2020-22. Mazur is the volunteer assistant coach and played at UC Irvine and under Bakich at Michigan.

Tiger players who accounted for 59 percent of the starts in the 2022 season return in 2023. However, Clemson must replace 2022 ACC Player-of-the-Year Max Wagner, a second-round draft pick, at third base and two of its weekend starters, Mack Anglin (seventh-round draft pick) and Geoffrey Gilbert (13th-round draft pick).

The 2023 schedule features 34 home games and 30 games against 2022 NCAA Tournament teams. The Tigers play USC Upstate and South Carolina at Fluor Field in Greenville in the same week early in the season, and they face College of Charleston at Segra Park in Columbia on March 28. The season begins Feb. 17 with a three-game home series against Binghamton. The ACC Tournament returns to Durham, N.C. for the 13th time overall and first time since 2019.

CATCHERS

Junior **Cooper Ingle** (Asheville, N.C.) returns as the leader and sole veteran of the catchers. The preseason third-team All-American by Perfect Game is a career .330 hitter with a .433 on-base percentage, eight homers and 47 RBIs in 64 games. In 2022, he hit .351 in 54 games and threw out 12 of 31 potential basestealers.

Freshmen Hogan Garner (Charleston, S.C.) and Jacob Jarrell (Florence, S.C.) will compete for playing time behind the plate. Garner was rated as the No. 2 catcher in the state by Perfect Game and was the AAAA player-of-the-year as a senior. Jarrell lettered four times at P27 Academy and was the No. 34 player in South Carolina by Perfect Game.

Sophomore **Nick Couch** (Greenville, S.C.) is another Palmetto State native and catcher who will compete for time at catcher. Couch, who can contribute in the outfield, played two years at Spartanburg Methodist College.

INFIELDERS

Junior **Blake Wright** (Belleair, Fla.) was a Third-Team All-ACC selection at second base in 2022 thanks to hitting .349 with 12 homers, 10 doubles and 45 RBIs in 56 games during his breakout season. Wright, who had a .981 fielding percentage, also won the Tiger Baseball Award, given to the team's best leader.

Senior **Benjamin Blackwell** (Fairfax, Va.) is in his second and final season at Clemson after transferring

	CATCHERS												
#	Player	В-Т	CI.	ВА	HR	RBI							
17	Billy Amick	R-R	So.	.105	0	2							
40	Brodey Conn	L-R	Fr.										
54	Nick Couch	R-R	**So.										
33	Hogan Garner	R-R	Fr.										
12	Cooper Ingle	L-R	Jr.	.351	8	44							
9	Jacob Jarrell	R-R	Fr.										

* - one redshirt; Note: Classes were not advanced for 2020 players, who all received an NCAA blanket waiver for an extra year of eligibility and redshirted in 2020; stats are from the 2022 season.

		PRE:	SEAS	ON POLLS	
ВА	СВ	D1	PG	School 2	2022 W-L
1	1	1	1	LSU	40-22
2	5	2	2	Tennessee	57-9
4	3	3	3	Stanford	47-18
10	24	4	6	Ole Miss	42-23
7	4	5	10	Texas A&M	44-20
9	10	6	5	Wake Forest	41-19-1
3	2	7	8	Florida	42-24
11	7	8	4	Arkansas	46-21
15	12	9	18	Oklahoma State	42-22
6	9	10	11	Vanderbilt	39-23
24	20	11		East Carolina	46-21
17	11	12	13	North Carolina	42-22
16	21	13	22	Maryland	48-14
13		14	15	Virginia Tech	45-14
14	15	15	14	TCU	38-22
5	6	16	7	Louisville	42-21-1
12	13	17	12	UCLA	40-24
21	18	18	25	Southern Mississipp	47-19
19	16	19	19	Virginia	39-19
		20		Alabama	31-27
25		21	21	NC State	36-21
8	8	22	9	Miami (Fla.)	40-20
		23		South Carolina	27-28
23	17	24	16	Texas Tech	39-22
20	19	25	20	Oregon	36-25
	14			UC Santa Barbara	44-14
22			17	Auburn	43-22
	22			Mississippi State	26-30
	23			Georgia Tech	36-24
18			23	Oregon State	48-18
	25		24	Texas	47-22

from Dayton. He emerged as the everyday starter at shortstop in 2022 and hit .327 with three homers, 33 RBIs, a .428 on-base percentage and 52 runs. He had a solid .951 fielding percentage as well.

Senior **Riley Bertram** (Zionsville, Ind.) is a graduate transfer from Michigan, where he played under Bakich. He played in the 2019 College World Series and hit .405 in 12 NCAA Tournament games as a Wolverine. Overall, he batted .271 with two homers, 66 RBIs and 77 runs in 132 games over four seasons at Michigan.

Junior **Mac Starbuck** (Easley, S.C.) is one of the team's best defensive players, as he has not committed an error in 43 chances in his career. He will provide depth in his fifth year in the program.

		DERS			
# Player	B-T	CI.	BA	HR	RBI
17 Billy Amick	R-R	So.	.105	0	2
6 Riley Bertram	S-R	^*Sr.			
4 Benjamin Blackwell	R-R	^*Sr.	.327	3	33
19 Cooper Blauser	R-R	Fr.			
10 Cam Cannarella	L-R	Fr.			
40 Brodey Conn	L-R	Fr.			
3 Jack Crighton	R-R	Fr.			
50 Jay Dillard	R-R	Fr.			
11 Chad Fairey	L-R	^**Jr.	.235	1	17
31 Caden Grice	L-L	Jr.	.244	12	40
2 Nolan Nawrocki	R-R	Fr.			
32 Jack Reynolds	L-R	Fr.			
24 Mac Starbuck	R-R	^**Jr.	.500	0	2
8 Blake Wright	R-R	Jr.	.349	11	40
* - one redshirt; ^ - gradua	te; No	te: Class	es were n	ot adva	anced
for 2020 players, who all	l recei	ived an I	NCAA bla	anket v	<i>v</i> aiver
for an extra year of eligib	ility a	nd redsh	nirted in	2020;	stats

Sophomore **Billy Amick** (Batesburg, S.C.) returns after limited action as a freshman in 2022. Amick, who can also play at catcher, is one of the strongest players on the team

are from the 2022 season


Five freshman infielders will compete for roles on the infield in 2023. **Cooper Blauser** (Johns Creek, Ga.), the son of former Atlanta Brave Jeff Blauser, was a second-team All-American by Collegiate Baseball and rated as the No. 374 freshman in the nation by Perfect Game.

Cam Cannarella (Hartsville, S.C.) showed his ability with his bat in the fall and was rated as the No. 477 freshman in the nation by Perfect Game. Jay Dillard (Anderson, S.C.) was an all-state selection at nearby T.L. Hanna High School.

Nolan Nawrocki (Rockville Centre, N.Y.) was rated as the No. 233 freshman in the nation and No. 9 player in New York by Perfect Game. Jack Reynolds (Columbia, S.C.) was rated as the No. 240 freshman in the nation and No. 1 shortstop in South Carolina by Perfect Game.

OUTFIELDERS

Senior **Tyler Corbitt** (West Columbia, S.C.), who has the ability to play in the infield, hit .290 with 11 homers, 40 RBIs and six steals in his first season at Clemson in 2022 after transferring from The Citadel. He is also a career .327 hitter in 146 games at the college level.



2023 OUTLOOK

	OUTFIELDERS										
# Play	er	В-Т	CI.	ВА	HR	RBI					
5 Gavi	n Abrams	L-R	So.	.333	0	2					
27 Trista	an Bissetta	L-L	*Fr.								
10 Cam	Cannarella	L-R	Fr.								
40 Brod	ley Conn	L-R	Fr.								
1 Tyler	Corbitt	R-R	^*Sr.	.290	11	40					
54 Nick	Couch	R-R	**So.								
3 Jack	Crighton	R-R	Fr.								
11 Chad	d Fairey	L-R	^**Jr.	.235	1	17					
22 Nath	an Hall	R-R	Fr.								
55 Lleyt	ton Lackey	S-L	Fr.								
16 Will	Taylor	R-R	So.	.260	1	4					
	dshirt; ^ - gradu players, who a										

Sophomore Will Taylor (Irmo, S.C.), a wide receiver on the Tiger football team, saw limited action as a freshman in 2022 due to a torn ACL suffered on the gridiron in 2021. In 13 games last season, he hit .260 with a homer, four RBIs and a .397 on-base percentage. He was one of the highest-rated prospects to sign with the Tigers in recent history.

for an extra year of eligibility and redshirted in 2020; stats

are from the 2022 season.

Junior Chad Fairey (Greenwood, S.C.) is in his fifth season in the program and has played 75 games (52 starts), totaling five homers and 30 RBIs. He is fourth in Tiger history in career walks per at-bat (one every 4.05).

Sophomore Gavin Abrams (St. Johns, Fla.), who can play in the infield, saw limited action as a freshman in 2022, going 1-for-3 with two RBIs in two games. Freshman Tristan Bissetta (Greenville, S.C.) redshirted in 2022, but showed his power potential in the fall.

Five freshmen will compete for roles in the outfield in 2023. Brodey Conn (Clemson, S.C.), the son of Clemson Football Co-Defensive Coordinator Mickey Conn and a safety and punter on the 2022 Tiger team, was rated as the No. 28 player in South Carolina by Perfect Game.

Jack Crighton (Rochester Hills, Mich.) can also play in the infield. Crighton was rated as the No. 186 freshman in the nation and No. 1 third baseman in Michigan by Perfect Game.

Nathan Hall (Lexington, S.C.) was rated as the No. 463 freshman in the nation by Perfect Game and was the AAAAA state player-of-the-year as a junior. Lleyton Lackey (Evans, Ga.) was rated as the No. 352 freshman in the nation by Perfect Game and was a first-team allstate selection as a junior and senior.

PITCHERS

Junior lefty Ryan Ammons (Easley, S.C.) was an effective closer last year, and he will get a chance to pitch as a starter in 2023. He had eight saves along with 40 strikeouts and a .200 opponents' batting average in 27.1 innings pitched in 2022. He also has a 13.93 strikeouts-per-nine-inning-pitched mark in his career.

Sophomore righthander Billy Barlow (North Myrtle Beach, S.C.), who is another leading candidate for a starting role, saw a heavy workload as a freshman in 2022, when he totaled 57 strikeouts in 17 appearances

Junior lefthander Caden Grice (Greer, S.C.) is among the top two-way players in the country. He has seen limited action on the mound, but expects to see more innings in 2023. In 109 career games at the plate, he is hitting .277 with 27 homers, 20 doubles, 93 RBIs, 85 runs and a .390 on-base percentage.

Senior righthander Jackson Lindley (Anderson, S.C.) emerged as one of the team's most reliable relievers in 2022, when he had a 6-0 record, save and 4.28 ERA in a team-high 31 relief appearances.

Sophomore righthander Austin Gordon (Myrtle Beach, S.C.) showed flashes at the end of the 2022 season of being one of the team's best pitchers. In ACC regularseason games, he had a 3.44 ERA and .203 opponents' batting average.



Junior righthanders Nick Clayton (York, S.C.) and Nick Hoffmann (Centerville, Ohio) have been constants on the staff the past three seasons, providing good control and versatility. Clayton has a 7-3 record and 4.50 ERA in his career, while Hoffmann is first in Tiger history with a 5.18 strikeout-to-walk ratio and 1.36 walks-per-nineinnings-pitched mark in his career.

Sophomore righty Jay Dill (Dayton, Tenn.) was a regular out of the bullpen as a freshman in 2022, when he had 41 strikeouts and a .257 opponents' batting average in 38.0 innings pitched.

Junior righthander Tv Olenchuk (Irmo, S.C.) has been both a weekend starter and reliever during his first two seasons at Clemson. He has totaled 46 strikeouts against only 15 walks in 53.2 innings pitched during his Tiger

PITCHER!	S
----------	---

#	Player	Т	CI.	ERA	W-L	S۷	IP
29	Joe Allen	R	Fr.				
21	Ryan Ammons	L	*Jr.	4.61	1-2	8	27.1
13	B.J. Bailey	L	Jr.				
30	Billy Barlow	R	So.	4.84	2-4	0	57.2
44	Nick Clayton	R	*Jr.	5.97	0-1	0	31.2
39	Ethan Darden	L	Fr.				
53	Josh Davis	R	*Fr.				
35	Jay Dill	R	So.	5.45	2-2	1	38.0
41	Nathan Dvorsky	R	Fr.				
15	Reed Garris	R	So.				
56	Austin Gordon	R	So.	5.14	1-0	2	28.0
31	Caden Grice	L	Jr.	3.00	2-0	0	6.0
37	Nick Hoffmann	R	*Jr.	6.40	3-6	0	52.0
48	Rob Hughes	R	**Jr.				
25	Jackson Lindley	R	^*Sr.	4.28	6-0	1	40.0
36	Ty Olenchuk	R	Jr.	4.11	2-0	0	30.2
51	Rocco Reid	L	So.	4.85	0-0	0	13.0
18	Tristan Smith	L	Fr.				
26	Casey Tallent	R	So.	3.86	1-0	0	23.1
20	Willie Weiss	R	^*Sr.				
+ .	or a considerability A consequence	4	NI-t- O			A - A	

one redshirt: ^ - graduate: Note: Classes were not advanced for 2020 players, who all received an NCAA blanket waiver for an extra year of eligibility and redshirted in 2020; stats are from the 2022 season.

Sophomore righty Casey Tallent (Hartwell, Ga.) was a long reliever in 2022, when he had a 3.86 ERA in 15 appearances. He held opponents to a .136 batting average with runners in scoring position.

Sophomore lefty Rocco Reid (Greenville, S.C.) saw limited action on the mound in 2022, but showed he is capable of being effective in 12 relief appearances.

Junior righthander Rob Hughes (Rock Hill, S.C.) redshirted in 2022 after suffering an arm injury. He has a 4.25 ERA in his three active seasons, including two at Furman and one at Clemson.

Sophomore righthander Reed Garris (Mount Pleasant. S.C.) was the third-string catcher most of the 2022 season before being thrust into a starting role late in the season. He did not pitch in a game in 2022, but will compete for innings on the mound in 2023.

Freshman righthander Josh Davis (Goose Creek, S.C.) redshirted in 2022 and after being selected to the North-South All-Star Game in high school.

Righthander and graduate transfer Willie Weiss (Portland, Ore.) will be relied upon during his final college year after playing three seasons at Michigan under Bakich. He has pitched in the College World Series and has a 9-6 record, 3.67 ERA, 17 saves and 127 strikeouts in 100.2 innings pitched in his career.

Junior lefthander B.J. Bailey (Woodruff, S.C.) is a first-year transfer from Spartanburg Methodist College, where he had a 3.43 ERA and 112 strikeouts in two

Freshman righties Joe Allen (Hampton Falls, N.H.) and Nathan Dvorsky (Suwanee, Ga.) showed promise in the fall. Allen was rated as the No. 77 freshman in the nation and No. 1 player in New Hampshire by Perfect Game. Dvorsky was rated as a top-50 righthander in Georgia by Perfect Game.

Freshman lefthanders Ethan Darden (Rock Hill, S.C.) and Tristan Smith (Boiling Springs, S.C.) are two more freshmen who will compete for innings on the mound in 2023. Darden was rated as the No. 193 lefthander in the nation by Perfect Game. Smith was rated as the No. 6 freshman in the nation and No. 1 freshman in the ACC by Perfect Game.

2023 QUICK FACTS

GENERAL INFORMATION

Institution	Clemson University	
Nickname	Tigers	
Location	Clemson, SC 29633	
Colors	Tiger Orange & Regalia	
Founded	1889	
Enrollment	27,341	
President	Dr. James P. Clements (UMBC '85)	
Director of Athletics	Graham Neff (Georgia Tech '06)	
	Office Phone - 864-656-1935	
	Email - neffg@clemson.edu	
Conference (Division)	Atlantic Coast Conference (Atlantic Division)	
Stadium (Capacity)	Doug Kingsmore Stadium (Natural Grass) (6,272)	
Field Dimensions	Dimensions LL - 310, LC - 360, C - 390, RC - 365, RL - 320	
Ticket Office Phone Number	864-656-2118 or 1-800-CLEMSON	

BASEBALL STAFF		
Erik Bakich (East Carolina '00'		
0-0		
398-314-1 (13 seasons		
Weekday Mornings		
Nick Schnabel (East Carolina '03)		
Jimmy Belanger (Louisville '09)		
Griffin Mazur (UC Irvine '20)		
Brad Owens (Anderson (S.C.) '06		
Office Phone - 864-656-1691		
Email - owens4@clemson.edu		



Director of Player Development	Ben Paulsen (Clemson '18)
Director of Scouting & Player Personnel	Phil Pohl (Clemson '12)
Program Development	Jack Leggett (Maine '76)
Associate Athletic Director/Administration	Kyle Young (Clemson '02)
	Office Phone - 864-656-1989
	Email - kmyoung@clemson.edu
Administrative Coordinator	Roberta Balliet
	Office Phone - 864-656-1940
	Email - rballie@clemson.edu
Athletic Trainer	Kimberley Hill (Colorado '96)
Strength & Conditioning Coach	Rick Franzblau (Colgate '06)
Director of Equipment	Mike Wilson (Clemson '02)

ATHLETIC COMMUNICATIONS INFORMATION				
Mailing Address	Mailing Address P.O. Box 31; Clemson, SC 296			
Overnight Address	Jervey Athletic Center; 100 F	Perimeter Road; Clemson, SC 29633		
Website		ClemsonTigers.com		
Twitter/Instagram/Facebo	ok	@ClemsonBaseball		
Senior Associate Athletic Di	rector/Director of Athletic Communicati	ons Jeff Kallin (Clemson '07)		
		Office Phone - 864-656-1920		
		Cell Phone - 508-944-3859		
		Email - kallin@clemson.edu		
Assistant Athletic Directo	or/Director of Football Communication	ons Ross Taylor (Missouri '10)		
		Office Phone - 864-656-9767		
		Cell Phone - 972-741-7778		
		Email - rt5@clemson.edu		
Senior Associate Director of A	thletic Communications & Baseball Contac	Brian Hennessy (Clemson '98)		
		Office Phone - 864-656-1921		
		Cell Phone - 864-986-9046		
		Email - bhennes@clemson.edu		
Associate Director of Ath	letic Communications I	Ben Winterrowd (Western Illinois '11)		
		Office Phone - 864-656-1985		
		Email - winterr@clemson.edu		
Assistant Director of Athl	etic Communications	Chandler Simpson (Clemson '10)		
		Email - mcsimp2@clemson.edu		
Assistant Director of Athl	etic Communications Va	llerie Johnson (Central Michigan '18)		
		Email - vjohns4@clemson.edu		

2023 TEAM INFORMATION

Lettermen Keturning	22
Lettermen Lost	13
2022 Starting Position Players Returning	(5) Benjamin Blackwell (SS), Tyler Corbitt (DH),
	Caden Grice (RF), Cooper Ingle (LF), Blake Wright (2B)
2022 Starting Position Players Lost (4)	Dylan Brewer (CF), Jonathan French (C),
	Bryar Hawkins (1B), Max Wagner (3B)
2022 Starting Pitchers Returning (3)	Billy Barlow (R), Nick Clayton (R), Nick Hoffmann (R)
2022 Starting Pitchers Lost (1)	Mack Anglin (R)
2022 All-Americans Returning (0)	
2022 All-Americans Lost (1)	Max Wagner (3B)
2022 All-ACC Players Returning (1)	Blake Wright (2B)
2022 All-ACC Players Lost (2)	Mack Anglin (SP), Max Wagner (3B)

RETURNING LEADERS

Batting Average	Cooper Ingle (.351)
Games	Benjamin Blackwell, Caden Grice (58)
Runs	Benjamin Blackwell, Cooper Ingle (52)
Hits	Cooper Ingle (74)
Doubles	Cooper Ingle (13)
Triples	Benjamin Blackwell, Tyler Corbitt, Mac Starbuck (1)
Home Runs	Caden Grice (12)
RBIs	Cooper Ingle (44)
Stolen Bases	Tyler Corbitt, Caden Grice (6)
ERA	Casey Tallent (3.86)
Wins	Jackson Lindley (6)
Appearances	Jackson Lindley (31)
Saves	Ryan Ammons (8)
Innings Pitched	Billy Barlow (57.2)
Strikeouts	Billy Barlow (57)

2022 REVIEW

Record	35-23 Overall, 26-8 Home, 6-12 Away, 3-3 Neutral
ACC Regular-Season Record (Finish)	13-16 (6th (Atlantic))
ACC Tournament Record (Finish)	0-2 (T-9th)
NCAA Tournament Record	0-0
Best Final Ranking	NR
Best Weekly Ranking	No. 15 by Baseball America (March 14)
Record vs. Top-25 Ranked Teams	13-15

2022 TOP-25 NCAA STAT FINISHES

Team/Player	Category	Stat	Rank
Clemson	HR/Game	1.72	18
Clemson	Home Runs	100	T-19
Max Wagner	Slugging %	.852	2
Max Wagner	Home Runs	27	T-3
Max Wagner	HR/Game	0.47	T-4
Max Wagner	RBI/Game	1.31	13
Max Wagner	RBIs	76	T-13
Max Wagner	Total Bases	173	T-17
Max Wagner	On-Base %	.496	18

GLOSSARY

ADKINS, RUSTY

Former Clemson great and infielder Rusty Adkins had his jersey retired and was inducted into the Clemson Baseball Ring of Honor during ceremonies prior to the Florida State game on April 24, 1998. Adkins was the first three-time All-American in Tiger baseball history, as he wore #3 from 1965-67.

Adkins hit safely in 41 consecutive games over two seasons, still tied for the seventh-longest streak in NCAA history and longest in both ACC and Tiger history. He had to go to his last at-bat to get a hit just three times. In 23 of the games, he had at least two hits. He was 74-for-169 (.438) during the streak that lasted from April 10, 1965 to May 17, 1966.

The versatile player of the wooden-bat era hit .444 as a sophomore, a record (minimum 100 at-bats) that lasted until 2002, when national player-of-the-year Khalil Greene batted .470. Adkins hit .379 in his career, an ACC record for the wooden-bat era. He earned his degree from Clemson in industrial management in 1967 and later earned a master's degree from the Clemson-Furman MBA program in 1972. He is also a member of the state of South Carolina Athletic Hall of Fame.

In 2002, Adkins was named to the ACC's 50-Year Anniversary team, the second-oldest Clemson athlete in any sport selected. He was also inducted into the National College Baseball Hall of Fame in 2021. Citing his age is a compliment to Adkins, as it shows how his accomplishments have stood the test of time.

LONGEST DIVISION I HITTING STREAKS

Rk Player	School	Year(s)	HS
1. Robin Ventura	Oklahoma State	1987	58
2. Garrett Wittels	FIU	2010	56
Phil Stephenson	Wichita State	1981	47
Kenton Parmley	Southeast Missouri State	2011-12	47
Roger Schmuck	Arizona State	1971	45
Chuck Abbott	Austin Peay	1996	42
7. Rusty Adkins	Clemson	1965-66	41
Todd Nace	Southern Mississippi	1989-90	41
Michael Campo	Penn State	2000	41
Jarod Berggren	Northern Colorado	2010	41

ALL-STAR GAME MVP

The most impressive performance in a professional league all-star game in any sport by a former Tiger athlete was achieved on July 8, 1958. Pitching in his home stadium in Baltimore for the American League, former Tiger Billy O'Dell faced nine National League batters and retired all nine over the last three innings, helping the American League to a 4-3 win.

The list of players O'Dell retired included five future hall of fame players, Willie Mays, Stan Musial, Hank Aaron, Ernie Banks and Bill Mazeroski. He struck out two and allowed just one ball hit out of the infield. While Major League Baseball did not recognize an All-Star Game MVP until 1962, O'Dell was presented an MVP trophy that was sponsored by a local newspaper.

O'Dell pitched 13 years (1954,56-67) in the majors. His best year was in 1962 when he had a 19-14 record, 195 strikeouts and 20 complete games for the San Francisco Giants. Only Warren Spahn had more complete games among National Leaguers. O'Dell was also fifth in the National League in strikeouts. Three of the four pitchers ahead of him were Sandy Koufax, Don Drysdale and Bob Gibson.

O'Dell started Game 1 of the 1962 World Series against the Yankees and Whitey Ford. He lost that game, but he did record a save in Game 4.

BATTERS O'DELL RETIRED IN THE 1958 ALL-STAR GAME

Player	Play
Johnny Logan	L-9
Willie Mays	6-3
Lee Walls	4-3
Stan Musial	6-3
Hank Aaron	6-3
Ernie Banks	K
Frank Thomas	P-2
Bill Mazeroski	K
Del Crandall	P-4

ATTENDANCE

Clemson has been outstanding at Doug Kingsmore Stadium. Since it opened in 1970, the Tigers are 423-148 in ACC regular-season games, a 74.1 winning percentage, and 1268-361 overall, a 77.8 winning percentage. That is 1,629 games played at Doug Kingsmore Stadium entering the 2023 season.

The success can be attributed in part to the tremendous fan support from Tiger faithful. Clemson has finished each of the last 29 seasons in the top 20 in the nation in average home attendance. Clemson was No. 13 in the nation and No. 2 in the ACC in the 2022 season with an average of 4,251 fans for its 33 home dates.

The Tiger single-game attendance record was set on Sunday, March 6, 2022 against South Carolina. The attendance that afternoon that saw Clemson defeat the Gamecocks 5-2 and finish off the series sweep was 6,636.

To order season tickets, which includes a reserved seat and the right to reserve the seat if the Tigers host an NCAA Regional, call 1-800-CLEMSON or log on to ClemsonTigers.com.

ROR RRADI FY AWARD

For the 23rd year in a row, the Tiger MVP of the 2023 Clemson vs. South Carolina series receives the Bob Bradley Award. South Carolina's top player is presented the Tom Price Award. The presentation is made after the final regular-season meeting.

Both Bradley and Price had a tremendous positive influence on the baseball programs at Clemson and South Carolina as the school's sports information directors. Bradley passed away on Oct. 30, 2000. He served as the Tigers' baseball athletic communications director for 45 years and still served as Clemson's official scorer for most of the 2000 season. He also was inducted into Clemson's prestigious Ring of Honor in 2005. Price passed away on Feb. 1, 2008 at the age of 81 after 45 years of service to the Gamecock program.

The 2022 Bob Bradley Award winner was Bryar Hawkins, who was 5-for-12 (.417) with an RBI, three runs and a steal in three games

BOB BRADLEY AWARD & TOM PRICE AWARD WINNERS

Year	Bob Bradley Award	Tom Price Award
2001	Jeff Baker, 3B	Drew Meyer, SS
2002	Michael Johnson, 1B	Yaron Peters, 1B
2003	Michael Johnson, 1B	Aaron Rawl, RHP
2004	Herman Demmink, 2B	Steve Pearce, 3B
2005	Tyler Colvin, OF	Steve Pearce, 3B
2006	Daniel Moskos, LHP	Neil Giesler, 1B
2007	Wilson Boyd, OF	Justin Smoak, 1B
2008	Wilson Boyd, OF	Nick Godwin, RHP
2009	Kyle Parker, OF	DeAngelo Mack, OF
2010	Chris Epps, OF	Jackie Bradley Jr., OF
2011	Spencer Kieboom, C	Jake Williams, DH
2012	Richie Shaffer, 3B	Adam Matthews, OF
2013	Clate Schmidt, RHP	Jordan Montgomery, LHP
2014	Tyler Slaton, OF	Grayson Greiner, C
2015	Brody Koerner, RHP	Jack Wynkoop, LHP
2016	Chase Pinder, OF	Clarke Schmidt, RHP
2017	Seth Beer, OF	TJ Hopkins, OF
2018	Logan Davidson, SS	Adam Hill, RHP
2019	Sam Hall, OF/INF	TJ Hopkins, OF
2020	Sam Weatherly, LHP	Andrew Eyster, OF
2021	James Parker, SS	Andrew Eyster, OF
2022	Bryar Hawkins, 1B	Will Sanders, RHP

BUSH, GEORGE

Not the 43rd United States president, but the 41st president played baseball against Clemson. During the 1947 NCAA Tournament, the Tigers traveled to Yale for an Elite Eight game against the Bulldogs and first-baseman George Bush. Bush went 1-for-4 that day in helping Yale to a 7-3 victory, allowing the Bulldogs to advance to the College World Series (then only four teams). It ended Clemson's Southern Conference championship season at 24-5. Years later when he came to Clemson to speak, Sports Information Director Bob Bradley presented Bush with a laminated and framed copy of the scorebook from that game.

For the first time since 1992, Clemson faced Yale in 2017 when the Bulldogs traveled to Tigertown for a two-game series on March 14,15. Those were also the first meetings at Clemson since 1964.

CANNON, DANNY

A popular Clemson baseball tradition that began in the late 1990s was the singing of "Take Me Out to the Ballgame" during the "Seventh-Inning Stretch." The singer of this popular baseball tune is Danny Cannon, Clemson's version of Harry Caray.

Cannon is a fan favorite who worked in many capacities at Clemson. He was an assistant manager for day-to-day operations in the Tigers' athletic facilities, a job he held for 25 years. He lent a helping hand in whatever needed to be done.

The 66-year-old, die-hard Tiger fan boisterously cheers on Clemson from his perch above the first-base dugout during the game. However, his highlight of each game is when he grabs the microphone and gives it his all for his unique rendition of "Take Me Out to the Ballgame."

Cannon, who is retired from the Army after driving tanks among other duties for 20 years, resumed his cleanup role after each game. He stayed long after each fan went home to ensure that Doug Kingsmore Stadium was ready for the next home game.

CHAPMAN, TOMMY

Atlanta resident Thomas F. Chapman, retired chairman and CEO of Equifax, Inc., gave Clemson University \$2 million to form a leadership program in the College of Business & Behavioral Science and to expand and enhance Doug Kingsmore Stadium.

One-million dollars of the gift supports the Thomas F. Chapman Leadership Scholars Program and \$1 million was used to build the Thomas F. Chapman Grandstands, adding 1,000 seats to Clemson's baseball stadium.

As a student-athlete, Chapman received an IPTAY scholarship that funded his Clemson education.

"I believe in paying back what is given to you," he said. "My athletic scholarship provided me an outstanding college experience and a future career in professional baseball upon graduation, as well as a quality education."

Chapman graduated from Clemson with an economics degree in 1965. He was a two-time All-ACC pitcher, including a first-team pick in 1965 when he led the ACC in strikeouts (100). In his three years at Clemson, he was 12-7 with a 3.12 ERA.

Upon graduation, he became the first Tiger to be selected in the major league draft when he was taken by the Philadelphia Phillies in 1965. He played professional baseball until April 1968, when he was called to active military service.

Additional seating at Doug Kingsmore Stadium was the top need for students and season ticketholders. The Thomas F. Chapman Grandstands, completed prior to the 2010 season, added 500 seats for students. An additional 500 grandstand seats are available for season ticketholders.

CONFERENCE

Clemson is a member of the Atlantic Coast Conference. The Tigers were charter members of the league, which started in the 1953-54 academic year. Prior to that year, Clemson was in the Southern Conference from 1921-53. Clemson was in the Southern Intercollegiate Athletic Association before then and has been a charter member of every conference with which it has been affiliated

Clemson has won the ACC regular-season title 22 times in 68 years, more than any other school. The Tigers have also won a league-record 10 tourney titles and have been to the finals 22 times, also a league-high. Overall, Clemson has been the declared ACC champion 15 times, again more than any other school.

Competition in the ACC took a step up in 2005, when Miami (Fla.) and Virginia Tech were added to the conference. Then in 2006, Boston College joined the league as the 12th member.

Pittsburgh and Syracuse joined the ACC for the 2014 season, but Syracuse does not field baseball as a Division I sport. Maryland decided to leave the ACC in 2014, while Louisville took its place for its first baseball season in 2015. Notre Dame also joined the ACC for all sports except football in the 2013-14 academic year, meaning the ACC fields 14 baseball teams.

In 2023, ACC members play 30 league games, meaning each of the 14 teams do not play three other teams during the regular season. The Tigers do not face Miami (Fla.), Pittsburgh or Virginia during the regular season.

EZELL, DOC

Doc Ezell threw the first no-hitter in Clemson history when he no-hit Erskine on April 15, 1913. The contest was played on Bowman Field, the field in front of Tillman Hall in the heart of campus. He faced just 28 batters and struck out 12. Not only did he throw a no-hitter, he also belted a home run in the seventh inning. He is the only Tiger to throw a no-hitter and hit a home run in the same game.

One of the odd facts in Tiger history involves Erskine. Clemson's first no-hitter was thrown against the Flying Fleet and the first no-hitter against Clemson was thrown by Erskine.

FLOODED WITH MLB TIGERS

Clemson has a long history of former Tigers in the major leagues, as 67 have played in an MLB game. Eleven Tiger teams, from 1988 to 2016, have had at least five future MLB players on its roster. The 1994 and 1995 teams hold the school record for the most future MLB players, as both had seven. Every Tiger team from 1974 to 2020 had at least one future major leaguer on its roster as well

- 1994 (7) Kris Benson, Mike Holtz, Billy Koch, Shane Monahan, Ken Vining, Mark Watson, Scott Winchester
- 1995 (7) Kris Benson, Billy Koch, Matthew LeCroy, Shane Mo-
- nahan, Ken Vining, Mark Watson, Scott Winchester

 2010 (6) Mike Freeman, Spencer Kieboom, Dominic Leone,
 Brad Miller, Kyle Parker, Richie Shaffer
- 2014 (6) Steven Duggar, Daniel Gossett, Brody Koerner, Chris Okey, Eli White, Steve Wilkerson
- 2015 (6) Charlie Barnes, Paul Campbell, Steven Duggar, Brody Koerner, Chris Okev. Eli White
- 1988 (5) Brian Barnes, Jerry Brooks, Bert Heffernan, Brian Kowitz, Mike Milchin
- 1993 (5) Mike Holtz, Billy McMillon, Shane Monahan, Keith Williams, Scott Winchester
- 1996 (5) Kris Benson, Billy Koch, Matthew LeCroy, Ken Vining, Matt White
 2011 (5) Spencer Kieboom, Dominic Leone, Brad Miller, Rich-
- ie Shaffer, Steve Wilkerson

 2012 (5) Daniel Gossett, Spencer Kieboom, Dominic Leone,
- Richie Shaffer, Steve Wilkerson

 2016 (5) Charlie Barnes, Seth Beer, Paul Campbell, Chris
 Okey, Eli White

GUYON, JOE

Joe Guyon was a Native American who attended Carlisle Indian School (1912,13) and was a teammate of the great Jim Thorpe. Guyon also played two years on the gridiron under Head Coach





GLOSSARY



John Heisman at Georgia Tech and played on the 1917 national championship team.

Guyon had the distinction of playing both professional football and baseball, and he was also named to the National Football Foundation Hall of Fame and the NFL Hall of Fame. An injury in baseball ended his playing career. From 1928-31, Guyon was Clemson's head baseball coach. He had a 42-36-3 (.537) record in four seasons in Tigertown.

HEISMAN, JOHN

The man whose name is most recognized with college football holds a unique distinction at Clemson. Many people know that he was the head football coach for four seasons at Clemson, posting a 19-3-1 (.848) record, still the best winning percentage in Tiger history.

But he also served as the head baseball coach at Clemson from 1901-03. Heisman, who was Clemson's second baseball coach, had a record of 28-6-1 (.814). It still holds today as the best winning percentage in Tiger history. Thus, he has the winning-percentage mark in both baseball and football at Clemson.

In late 1903, Georgia Tech, who had suffered a 73-0 loss to Heisman's gridders that same season, offered the young coach \$2,250 plus 30 percent of the net gate to coach football. Unfortunately for Clemson, he accepted.

HOWARD, FRANK

Frank Howard is synonymous with Clemson football. But most people do not know that Howard was Clemson's baseball coach in 1943 and did quite well. He led the Tigers to a 12-3 record. The 80.0 winning percentage is one of the highest by any coach in Clemson baseball history.

The native of Barlow Bend, Ala., totaled 165 football wins in 30 seasons at Clemson and was inducted into the College Football Hall of Fame in 1989. He served Clemson for 65 years, including as the track coach from 1931-39 and athletic director from 1940-71. all the while being the school's best-known ambassador.

Howard died at the age of 86 on Jan. 26, 1996. His ability to "bring the house down" when he spoke with his homespun oratory will forever be remembered by players, coaches, sportswriters and fans alike

IPTAY

IPTAY, started in 1934, originally standing for "I Pay Ten a Year," has a mission of supporting student-athletes of Clemson University. While the contribution levels have changed, the mission of IPTAY is still the same. These funds have a primary purpose of funding student-athlete scholarships for all varsity sports at the highest amounts allowed by the NCAA. IPTAY funds, along with leadership gifts from individual donors, have been instrumental in bringing facility projects, such as the Thomas

F. Chapman Grandstands and new player facility at Doug Kingsmore Stadium, to fruition.

Fans can call 864-656-2115 to reach the IPTAY Center, located at the northwest corner of Memorial Stadium.

LEGEND OF CLEMSON BASEBALL

For 36 seasons (1958-93), Bill Wilhelm led the Tiger program to 1,161 wins, making him the fifth-winningest coach in Division I history at the time of his retirement. But perhaps the most amazing stat of all is that Wilhelm never had a losing season.

Wilhelm's coaching career spanned nine United States presidents, from Dwight Eisenhower to Bill Clinton. He coached 100 players who signed professional contracts, 20 All-Americans and 88 First-Team All-ACC players.

He coached Tiger teams to six College World Series appearances and $11\,$ ACC titles. No other ACC baseball coach has more than eight titles.

Wilhelm passed away at the age of 81 on Dec. 24, 2010 in Seneca, S.C. after a lengthy illness. Up until his passing, he still came to most of the home games. Believe us, there was nothing like watching a baseball game with Wilhelm. It was like going to Fenway Park or Wrigley Field.

For his career achievements, he was inducted into the National College Baseball Hall of Fame in 2011. He became the first person associated with Clemson to be inducted into the Hall of Fame in Lubbock, Texas, which inducted its first class in 2006.

QUICKEST TO THE MAJORS

A total of 67 former Tigers have played in a major league game, but no Tiger has gone from his last game in a Clemson uniform to playing in an MLB game quicker than lefthander Billy O'Dell.

The All-American had an 8-3 record, an 0.79 ERA and 111 strikeouts in 91.1 innings pitched over 14 games (11 starts) in 1954. Clemson's last game of his final season came on May 24, 1954, and just 27 days later, he played in a game with the Baltimore Orioles.

The only four Tigers to play in a college and major league game in the same calendar year were Flint Rhem (1926), O'Dell, Tv Cline (1960) and Denny Walling (1975).

FEWEST DAYS FROM CLEMSON TO THE MAJOR LEAGUES

Rk	Player	Pos.	*Last CU Game	MLB Debut	Days
1.	Billy O'Dell	Р	5-24-1954	6-20-1954	27
2.	Denny Walling	OF	5-24-1975	9-7-1975	106
3.	Flint Rhem	Р	5-7-1926	9-7-1926	123
4.	Ty Cline	OF	5-14-1960	9-14-1960	123
5.	John McMakin	Р	5-11-1901	4-19-1902	343
6.	Khalil Greene	SS	6-21-2002	9-3-2003	439
7.	Harold Stowe	Р	6-15-1959	9-30-1960	473
8.	Brian Barnes	Р	5-28-1989	9-14-1990	474
* - Clemson's last game of the season					

RALEIGH, N.C.

This ACC city has been the site of two of Clemson's most bizarre wins and one of the best individual performances in history. On April 7, 1979, Clemson scored 18 runs in the top of the ninth inning and defeated NC State 41-9. The 41 runs remain the most by one team in a game in ACC history.

Clemson Hall of Famer Neil Simons led the attack with three homers and a school-record-tying 10 RBIs. He belted a grand slam in the 18-run ninth inning. Robert Bonnette and Tony Masone each had five hits to pace Clemson's 27-hit attack. Every Tiger in the batting order had at least one hit, one run and one RBI. In fact, eight had at least three runs and seven had at least three RBIs.

Sixteen years and one week later (April 14, 1995), Clemson scored 11 runs in the top of the ninth inning and went on to a 17-15 win at NC State in extra innings. It is the greatest deficit overcome to gain victory in Tiger history. Clemson trailed 15-4 entering the top of the ninth inning, then plated the 11 runs to tie the score, even after the leadoff batter was retired. Clemson scored two runs in the 10th inning to gain victory. Future major leaguers Shane Monahan (three-run homer) and Matthew LeCroy (four RBIs) provided the big hits in the ninth inning. Another future major leaguer, Scott Winchester, earned the victory.

Ten years and nine days later (April 23, 2005), freshman second-baseman Taylor Harbin had one of the best games by a Tiger in history. Against the Wolfpack in Raleigh, he went 5-for-5 with three home runs, eight RBIs and five runs to lead the Tigers to a 16-9 victory. The three home runs came on consecutive pitches over three at-bats. Harbin became the fifth Tiger to hit three homers in an ACC game. Three of Clemson's seven ACC occurrences have taken place at NC State's Doak Field.

Harbin added a triple and single, as he only lacked a double for the cycle. Ironically, he led the ACC in doubles in 2005. The three homers tied a school record, while his 16 total bases broke the Tiger record of 15 that was established in 1951.

REGIONAL HOSTS

The 2018 season marked the 16th time that Clemson hosted an NCAA Regional at Doug Kingsmore Stadium. The Tigers have a 50-17 record in NCAA Tourney games at home, including 45 wins in the last 58 contests. One of the losses during that span came against Southern California, who defeated the Tigers 8-5 on May 23, 1998. That team went on to win the national championship.

The Tigers, who have hosted four NCAA Super Regionals, first hosted an NCAA Regional in 1980. The Tigers swept three games, including a 17-12 win over South Carolina that clinched a trip to Omaha. Clemson has celebrated a trip to Omaha by winning a regional or super regional on its home field seven times, including each of the last six times they have advanced to Omaha.

Clemson played an NCAA Tournament "play-in" game at the end of the 1954 season, but the official NCAA recordbook does

10

GLOSSARY

not consider that to be an NCAA Tournament game. That year, the Tigers lost to Virginia Tech 11-10 in a game at Clemson, then traveled to Blacksburg two days later and lost 7-1.

CLEMSON'S REGIONAL & SUPER REGIONAL ATTENDANCES

Year	Teams	NCAA Tournament	W-L	Attendance
1980	4	Regional	3-0	11,140
1981	4	Regional	0-2	2,738
1994	6	Regional	2-2	20,708
1995	6	Regional	4-0	25,600
1996	6	Regional	4-0	20,797
1998	6	Regional	1-2	19,022
2000	4	Regional	3-0	15,770
	2	Super Regional	2-0	12,700
2001	4	Regional	3-0	16,256
2002	4	Regional	3-0	18,435
	2	Super Regional	2-1	15,953
2005	4	Regional	3-0	21,485
2006	4	Regional	3-0	26,287
	2	Super Regional	2-0	11,234
2009	4	Regional	4-1	30,073
2010	2	Super Regional	2-1	17,620
2011	4	Regional	2-2	28,123
2016	4	Regional	2-2	27,947
2017	4	Regional	3-2	28,498
2018	4	Regional	2-2	25,922

SCORING IN EVERY INNING

One of the most difficult team accomplishments in baseball is to score at least one run in every inning. It has happened just seven times in Tiger history. Only once was Clemson the visiting team in a nine-inning game where it scored in all nine innings.

The first time it happened was at Clemson on May 16, 1950, when the Tigers beat South Carolina 18-9 in a nine-inning game. Clemson actually scored five runs in the second, one run in the fourth and exactly two runs in the other six innings. The Tigers accomplished the feat in a 26-0 win over South Carolina in 1960 at Clemson and in a 15-4 victory over Buffalo in 1969 at Clemson. Both of those games were seven-inning contests.

The only time Clemson accomplished the feat over nine innings in a road game took place on March 19, 1974 in a 24-2 win at Florida. That was an odd linescore, as Clemson scored seven runs in the fifth inning, 10 runs in the seventh inning and exactly one run in the other seven innings.

Clemson accomplished the feat at Duke on April 9, 1988 in a 10-3 win in seven innings. The Tigers scored in every inning against Davidson on May 17, 2011 in Clemson's 19-0 home win. However, that contest is remembered more for the rain-delay antics of the two teams, which became a YouTube sensation.

SCORING IN EVERY INNING

5-15-1950 South Carolina 9 W 4-25-1960 South Carolina 7 W 3-29-1969 Buffalo 7 W 3-19-1974 at Florida 9 W 4-9-1988 at Duke 7 W 5-17-2011 Davidson 9 W 2-26-2022 ¹⁰ Hartford 9 W	Date	Opponent	Inn.	W-L	Score
3-29-1969 Buffalo 7 W 3-19-1974 at Florida 9 W 4-9-1988 at Duke 7 W 5-17-2011 Davidson 9 W	5-15-1950	South Carolina	9	W	18-9
3-19-1974 at Florida 9 W 4-9-1988 at Duke 7 W 5-17-2011 Davidson 9 W	4-25-1960	South Carolina	7	W	26-0
4-9-1988 at Duke 7 W 5-17-2011 Davidson 9 W	3-29-1969	Buffalo	7	W	15-4
5-17-2011 Davidson 9 W	3-19-1974	at Florida	9	W	24-2
	4-9-1988	at Duke	7	W	10-3
2-26-2022 ⁽²⁾ Hartford 9 W	5-17-2011	Davidson	9	W	19-0
	2-26-2022(2)	Hartford	9	W	28-3

Note: Home games in **bold**

SPEEDING UP THE GAME

When the Tigers hosted Georgia on April 3, 1962, Clemson was victorious 6-3 in a game that was completed in under two hours. The main reason for the quick game was an experimental rule put in place by the ACC to help speed up the game.

Unlike normal games, where it takes four balls for a walk and three strikes for a strikeout, it took only three balls for a walk and two strikes for a strikeout. In essence, every batter in the contest started his at-bat with a 1-1 count. It is not clear whether other games during that era had that rule in effect.

In an age when games routinely last more than three hours, we can all wonder how that rule would impact game lengths in the 21st century.

TWO-SPORT TIGERS

Most Tiger fans are aware of Kyle Parker's prowess in two sports. On the diamond, Parker was a First-Team All-ACC player in 2008 when he should have been a senior in high school. He also reached 25 career homers in 103 games, quicker than any other Tiger in history. As a redshirt freshman on the gridiron in 2009, he quarterbacked Clemson to nine wins and was a freshman All-American thanks to passing for 2,526 yards and 20 touchdowns.

He then accomplished his most remarkable feat during the 2010 baseball season when he slugged 20 home runs, becoming the first Division I athlete in history to total 20 passing touchdowns and 20 homers in the same academic year. Parker made his major league debut with the Colorado Rockies in 2014.

But Parker is not the only Tiger baseball player who has experienced success in two sports in recent history. And two have even been placekickers. Matt Padgett (1996-98) was a career 3.18 hitter with 28 homers and 137 RBIs in 167 games, and he was also Clemson's starting placekicker in 1996. Jeff Sauve (1992-95) was a standout reliever who had an 18-7 record and

4.09 ERA in 204.2 innings pitched in his career. He was also the starting placekicker in 1995, when he was 15-20 on field goals.

Dexter McCleon (1993,94), Andre Humphrey (1994), Joe Don Reames (1999), C.J. Gaddis (2004) and D.J. Reader (2013) are five more Tigers who donned two different uniforms in recent years. McCleon played 90 games over two baseball seasons and helped quarterback the Tigers to a nine-win campaign in 1993 before eventually playing in the NFL as a cornerback. In his 10 years (148 games) in the NFL, McCleon totaled 31 interceptions.

Will Taylor, who played wide receiver for the Tiger football team in 2021 and 2022, played 13 games on the 2022 baseball team and is a sophomore on the 2023 baseball team.

UNIFORM UNIQUENESS

Under legendary Head Coach Bill Wilhelm and up to today, Clemson has had a uniform uniqueness. The first aspect of the uniform stressed by Wilhelm was the word itself (uniform), which means "the same." Wilhelm wanted all of his players to look consistent and not have different pant lengths, different colored undershirts, etc. So he, with the help of some ideas from players and coaches, came up with "uniform" aspects that have stuck.

Wilhelm came up with the idea of wearing white shoes from Joe Lutz, who was the coach at Southern Illinois in the 1960s. Lutz was also the first to have female bat girls. Wilhelm liked those ideas, and the two have been with the Tiger program ever since.

But perhaps the most synonymous part of Tiger baseball is the long pants. Clemson was one of the first schools to wear non-wool uniforms. The Tigers wore nylon uniforms starting in 1968. This and having the long pants was done from the advice of a former major leaguer's (Rick Rickardt's) father, who was a doctor. Wilhelm read an article by Dr. Rickardt explaining how there was so much pressure being put around the upper portion of the lower leg due to wrapping rubber bands to keep players' socks from falling and having the elastic around the bottom of the pant legs.

A few years later, Bill Foley, a Tiger catcher in the mid 1970s, had just returned from a tournament in Japan. He had received a pair of long pants from Rawlings and wore them to practice one day before the 1976 season. Foley liked the nylon stretched pants and Wilhelm followed suit. Wilhelm liked how the pants did not have a zipper and how they were custom-made. He also liked that players could wear low socks and how that saved time and money from using the customary sanitary socks. Wilhelm decided to experiment with the long pants in 1978.

The jerseys were unique as well, because they did not tuck in. They were designed by Wilhelm to be worn outside and over the pants. They had a two-inch elastic band at the bottom. Wilhelm wanted to eliminate belts and did not want players to have to undo belts and tuck them in, especially after head-first slides.

Since then, Clemson has had a tradition of wearing white pants for all games, much to the chagrin of equipment managers.

WINNINGEST DIVISION I PROGRAMS

Clemson has the third-most wins among current ACC schools and is 10th in NCAA Division I history with 2,951 according to the 2023 NCAA recordbook. Clemson enters its 126th season with a record of 2951-1656-30 (.640). Florida State is fifth with 3,001 wins, North Carolina is eighth with 2,959 victories and Miami (Fla.) is 15th with 2,721 wins.

You can stump some people with the answer to the question, "Who is the all-time leader in wins?"

The answer is the team Clemson defeated in one of the longest NCAA Tournament games in history, a 3-2 victory over Fordham that took 19 innings to complete during the 1988 NCAA Northeast Regional at New Britain, Conn. The Rams, who have been playing college baseball for 162 years (entering 2023), have an all-time record of 4567-2416-49 (.653).

WINNINGEST DIVISION I PROGRAMS Rk School Years W L

1111	SCHOOL	icais	**	_		******
1.	Fordham	162	4567	2416	49	.653
2.	Texas	126	3623	1375	31	.724
3.	Stanford	129	3042	1883	35	.617
4.	Michigan	149	3031	1778	37	.629
5.	Florida State	75	3001	1162	11	.720
6.	Arizona State	111	2969	1522	8	.661
	Southern California	128	2969	1773	29	.625
8.	North Carolina	133	2959	1724	37	.631
9.	Arizona	117	2955	1604	23	.647
10.	Clemson	125	2951	1656	30	.640
11.	Texas A&M	120	2822	1578	43	.640
12.	Mississippi State	133	2786	1633	28	.630
13.	Washington State	127	2772	1873	9	.597
14.	Oklahoma State	111	2748	1408	6	.661
15.	Miami (Fla.)	78	2721	1149	18	.702
16.	LSU	127	2719	1673	7	.619
17.	Alabama	129	2715	1712	24	.613
18.	South Carolina	130	2707	1640	17	.622
19.	Illinois	143	2704	1758	39	.605
20.	California	131	2697	2051	21	.568
	Oklahoma	117	2697	1596	12	.628
22.	Minnesota	134	2690	1728	25	.608
23.	Fresno State	94	2688	1635	9	.622
24.	Florida	108	2680	1650	24	.618
25.	Ohio State	139	2672	1783	41	.599

WINS OVER TOP-RANKED TEAMS

Clemson has defeated the No. 1 team in the nation in baseball 17 times, more than any other sport on the Tiger landscape. That list of 17 victories includes five over Florida State and four over Miami (Fla.). Only three of the 17 victories have taken place at Clemson.

The Tigers gained their 13th, 14th and 15th victories over a top-ranked team in the 2012 season when Clemson defeated No. 1 Florida State three times in four contests. Clemson topped the Seminoles twice in three games at Doug Kingsmore Stadium. Amazingly, those were Clemson's first two victories over a top-ranked team at home. The Tigers then defeated No. 1 Florida State 9-7 on Jon McGibbon's three-run walkoff home run in the ACC Tournament. Clemson has added two victories over the top-ranked team since.

Clemson's first victories in history over the No. 1 team in the nation in any sport took place at Miami in the 1977 NCAA Tournament on consecutive days. The Tigers downed the top-ranked Hurricanes on May 21 and May 22 to advance to the College World Series.

The Tigers also beat a top-ranked Hurricane team in 1986 in consecutive regular-season games at Greenville (S.C.) Municipal Stadium. The Tigers downed the Hurricanes 7-4 and 9-5, wins many believed would get Clemson into the then 40-team field. But the 42-21 Tigers were denied.

One of the more unusual circumstances surrounding the nation's No. 1 team took place in the 1994 season. In what is one of the few times two top-ranked teams faced each other, Clemson defeated Georgia Tech twice in three games at Atlanta, Ga. The Tigers entered that series ranked No. 1 by Collegiate Baseball and USA Today, while Georgia Tech entered the series No. 1 by Baseball America.

CLEMSON BASEBALL WINS OVER TOP-RANKED TEAMS

Date	Opponent	Site	Score
5-21-1977	Miami (Fla.)	Coral Gables, Fla.	7-2
5-22-1977	Miami (Fla.)	Coral Gables, Fla.	10-9
5-10-1986	Miami (Fla.)	Greenville, S.C.	7-4
5-11-1986	Miami (Fla.)	Greenville, S.C.	9-5
5-17-1993	Georgia Tech	Greenville, S.C.	9-8
5-13-1994	Georgia Tech	Atlanta, Ga.	(10)9-8
5-15-1994	Georgia Tech	Atlanta, Ga.	7-4
6-4-1996	Alabama	Omaha, Neb.	14-13
4-10-1999	Florida State	Tallahassee, Fla.	8-4
4-5-2006	South Carolina	Columbia, S.C.	3-2
3-27-2010(1)	Virginia	Charlottesville, Va.	8-5
6-21-2010	Arizona State	Omaha, Neb.	6-3
5-12-2012	Florida State	Clemson, S.C.	7-2
5-14-2012(1)	Florida State	Clemson, S.C.	9-7
5-25-2012	Florida State	Greensboro, N.C.	9-7
4-1-2013	North Carolina	Chapel Hill, N.C.	(11)5-4
3-21-2014	Florida State	Clemson, S.C.	9-3
Note: Home will	ns in bold .		

WORLD SERIES CHAMPIONS & ALL-STARS

Clemson has had four different former players win Major League World Series championship rings. The first to do it was Flint Rhem, who was a member of the St. Louis Cardinals, champions of 1926 and 1931. Rhem was a pitcher who had a 20-7 record during the 1926 season, the most wins by a National League pitcher that year.

Tim Teufel was a member of the New York Mets in the 1986 season, the year they defeated the Boston Red Sox to win the World Series title. He hit .247 in 93 games for the Mets that year. Teufel played 1,073 games in his major league career.

Mark Davidson gave the Tigers a World Series Champion two years in a row when he played on the Minnesota team that won it all in 1987. Davidson played 102 games and hit .267 that season, his second year in the majors. He returned to Clemson to finish his degree in 2018, and his son, Logan, was the starting shortstop at Clemson from 2017-19.

Jimmy Key has had the most impressive World Series career of all the former Tigers. He played on the 1992 Blue Jays and the 1996 Yankees teams that won the World Series. He holds the distinction of being the only pitcher to gain the clinching win in two different World Series in the 1990s. He had a 2-0 record in the 1992 World Series, winning Game 4 and Game 6, the latter in relief. He was 3-1 with a 2.50 ERA during his World Series career.

Two former Tigers have participated in the Major League All-Star Game. Billy O'Dell, a star pitcher for Clemson in the 1950s, is the only former Tiger to earn MVP honors in the All-Star Game. He earned the win and pitched 3.0 scoreless innings in the 1958 game at Baltimore, Md. He was a member of the Orioles at the time, so that was quite a special afternoon. O'Dell also played in the 1959 All-Star Game

Key is the other former Tiger to play in an MLB All-Star Game. He was chosen four times, including 1985, his rookie year. He was also picked in 1991, 1993 and 1994. He is fourth to Brian Dawkins (9), Michael Dean Perry (6) and DeAndre Hopkins (5) in Clemson athletic history in all-star game selections at the professional level.

HEAD COACH ERIK BAKICH



ERIK BAKICH



1st Season as Head Coach at Clemson

₩ 14TH SEASON OVERALL AS A HEAD COACH

EAST CAROLINA '00

irector of Athletics Graham Neff named Erik Bakich as Clemson's 28th head baseball coach on June 16, 2022. The Clemson University Board of Trustees Compensation Committee approved the measure.

Bakich served as head coach at Michigan the last 10 seasons, leading the Wolverines to the 2019 College World Series championship series. Bakich also served as a head coach at Maryland (2010-12) and as an assistant coach at Vanderbilt (2003-09) along with his one year as volunteer assistant coach at Clemson in

"We are delighted to welcome Erik, Jiffy and their three children back to the Clemson Family," said Neff. "Erik impressed us with his integrity, his approach to running a program and the emphasis he puts into the

THE BAKICH FILE

Full Name: Erik Michael Bakich

Born: Nov. 27, 1977 in San Jose, Calif.

Education: Bachelor's degree in exercise & sports science at East Carolina (2000).

Playing Experience: Two-year letterman at San Jose (Calif.) City College (1997,98) ... two-year letterman at East Carolina (1999,00).

Coaching Experience: Volunteer assistant coach at Clemson (2002) ... assistant coach/recruiting coordinator at Vanderbilt (2003-09) ... head coach at Maryland (2010-12) ... head coach at Michigan (2013-22).

Family: Wife, Jiffy ... sons, Colt and Beau ... daughter, Tempie.

student-athlete experience. He knows well the expectations at Clemson, which he contributed to, through his



role within the 2002 team and working alongside Jack Leggett, Tim Corbin and Kevin O'Sullivan, among others. I am confident in Erik's ability to compete for ACC Championships and return to Omaha, and do it the right

Bakich was the consensus national coach of the year in 2019, when he led Michigan to an NCAA runner-up finish and a 50-22 record. He also led it to the NCAA Tournament in 2015, 2017, 2021 and 2022, meaning five of his last seven teams (excluding 2020) advanced to the national tournament. Bakich guided the Wolverines to Big Ten Tournament titles in 2015 and 2022 as

"Our family is thrilled to join the Clemson Athletics family and immerse ourselves in the local community," said Bakich, "It was an honor to wear the Clemson uniform 20 years ago as a young coach on Jack Leggett's



QUOTABLE

JACK LEGGETT

"Erik is the right fit for Clemson Baseball. His work ethic, enthusiasm, energy, coaching experience, love for Clemson and his association with and appreciation for our storied and proud tradition are traits that will lead to success. I'm excited about the future of Clemson Baseball!"

TIM CORBIN

"Erik is such a natural fit. If there was any teacher or coach who was meant to be a Tiger, it's him. He is Clemson through and through. Erik will be a great extension of the university and the athletic program. Clemson has such a quality group of coaches and Erik will add great harmony to the department. I am very happy for Jiffy, Erik and the kids, and happy for the young men who will have an opportunity to play for Erik."

KEVIN O'SULLIVAN

"Erik is without a doubt the right person for Clemson Baseball. He understands the standard of the program. I am happy for him and his family, and I know Erik will be very successful at Clemson."

HEAD COACH ERIK BAKICH



staff. I am forever grateful and very appreciative for the opportunity to start coaching at Clemson surrounded by three Hall of Famers and a record-setting team. It is a privilege to serve as a steward of this storied tradition and help lead Clemson Baseball back to prominence

competing for ACC Championships, trips to Omaha and our first National Championship."

Bakich is no stranger to the Atlantic Coast Conference, as he served three seasons as head coach at Maryland. In 2012, he led the Terrapins to a 32-24

Coach	Current/Last Team	Title	*Year(s)	^Coach	^Play
Jimmy Belanger	Clemson	Assistant Coach	2023	2023	
Michael Brdar	Michigan	Assistant Coach	2019	2019	2016,1
Dan Burton	Maryland	Assistant Coach	2010-12	2010-12	
Dominic Clementi	Wayne State	Assistant Coach	2021		2017-2
John DiLaura	TCU	Assistant Coach	2019-23	2018	20
Aaron Etchinson	Michigan	Assistant Coach	2013-17	2013-17	2011,
Chris Fetter	Michigan	Assisant Coach	2018-20	2018-20	
Max Gordon	Michigan	Assistant Coach	2020	2020	
Brandn Inge	Michigan	Assistant Coach	2021,22	2021,22	
Brock Keener	Georgetown	Assistant Coach	2022,23		2017,
Sean Kenny	Georgia	Assistant Coach	2018-23	2010-17	
Brady Kirkpatrick	Duke	Assistant Coach	2023		2011,
Griffin Mazur	Clemson	Assistant Coach	2023	2023	20:
Steve Merriman	Michigan	Assistant Coach	2021,22	2021,22	
Eric Milton	Maryland	Assistant Coach	2012	2012	
Nolan Neiman	Millersville	Assistant Coach	2012,13	2010,11	
Joe Pace	Navy	Assistant Coach	2021		2016-
Nick Schnabel	Clemson	Assistant Coach	2023	2013-23	
Ako Thomas	Michigan	Assistant Coach	2020		2016-

BAKICH'S COACHING RECORD

Year	School	Position(s)) W-L	NCAA
2002	Clemson	VA	54-17	CWS
2003	Vanderbilt	AC,RC	27-28	
2004	Vanderbilt	AC,RC	45-19	Super Regional
2005	Vanderbilt	AC,RC	34-21	
2006	Vanderbilt	AC,RC	38-27	Regional
2007*^	Vanderbilt	AC,RC	54-13	Regional
2008	Vanderbilt	AC,RC	41-22	Regional
2009	Vanderbilt	AC,RC	37-27	Regional
2010	Maryland	HC	17-39	
2011	Maryland	HC	21-35	
2012	Maryland	HC	32-24	
2013	Michigan	HC	29-27	
2014	Michigan	HC	30-29-1	
2015^	Michigan	HC	39-25	Regional
2016	Michigan	HC	36-21	
2017	Michigan	HC	42-17	Regional
2018	Michigan	HC	33-21	
2019	Michigan	HC	50-22	CWS
2020°	Michigan	HC	8-7	
2021	Michigan	HC	27-19	Regional
2022^	Michigan	HC	34-28	Regional

* - conference regular-season champion; ^ - conference tournament champion; ° - season suspended March 12 and later canceled due to a coronavirus (COVID-19) pandemic

Seasons as a full-time NCAA coach:	21
Winning seasons:	18
NCAA Tournament appearances:	11
Record as an assistant coach:	330-174 (.655)
Record as a head coach:	398-314-1 (.559)

HEAD COACHING RECORD BY SCHOOL

School	Seasons	Years	W-L	Win %
Maryland	3	2010-12	70-98	.417
Michigan	10	2013-22	328-216-1	.603
Totals	13	2010-22	398-314-1	.559

record, a 15-win improvement from his first season in College Park.

Prior to his three years at Maryland, Bakich was an assistant coach at Vanderbilt under Head Coach Tim Corbin, who was an assistant coach at Clemson from 1994-02. Vanderbilt had a 276-157 record in his seven seasons (2003-09) in Nashville.

He served as recruiting coordinator for the Commodores, helping sign some of the nation's top recruits, including No. 1 pick David Price. All seven of his recruiting classes were ranked in the top 25, including the top-rated class in 2005 and the No. 2 class in 2008.

He began his coaching career as a volunteer assistant coach under Head Coach Jack Leggett and alongside Corbin and Kevin O'Sullivan at Clemson in 2002, when he worked with the Tiger outfielders and infielders. The Tigers had a 54-17 record and advanced to the College World Series with the likes of national player of the year Khalil Greene, Jeff Baker and Michael Johnson, who combined for 77 home runs.

Bakich started his playing career at San Jose (Calif.) City College, then he transferred to East Carolina to play two seasons (1999,00) under late Head Coach Keith LeClair, whom Leggett coached when LeClair played at Western Carolina. The Pirates won back-to-back CAA titles and earned No. 1 seeds in NCAA Regionals both years and was named to the 1999 Baton Rouge Regional all-tournament team. The outfielder hit .315 with 14 home runs, 27 doubles, 85 RBIs, 87 runs and 14 steals in two seasons.

He graduated from East Carolina in 2000 with a degree in exercise & sport science. He then played two years (2000,01) professionally in multiple independent leagues. After his playing career, Bakich returned to East Carolina, where he served as an assistant strength & conditioning coach for one year.

He was born Erik Michael Bakich on Nov. 27, 1977 in San Jose, Calif. He graduated from Bellarmine College Preparatory in San Jose in 1996. He and his wife, Jiffy, have two sons, Colt and Beau, and a daughter, Tempie.

BAKICH VS. ALL COMPETITION

0	0	W 0/	LIMB	MON
Opponent Air Force	Overall 1-0	Win % 1.000	UMD	MGN 1-0
Akron	1-0	.500		1-0
	1-1			1-1
App State		.500		
Arizona	0-1 1-0	.000		0-1
Arizona State		1.000	0.0	1-0
Army West Point	5-1	.833	3-0	2-1
Binghamton	3-0	1.000		3-0
Boston College	3-6	.333	3-6	
Bowling Green	7-1	.875		7-1
Bradley	2-0	1.000		2-0
Bucknell	1-0	1.000	1-0	
Cal Poly	3-3	.500		3-3
Cal State Fullerton	3-0	1.000		3-0
California	2-3	.400		2-3
Canisius	6-1	.857	2-1	4-0
Central Michigan	10-3	.769		10-3
Cincinnati	1-0	1.000		1-0
Clemson	1-8	.111	1-8	
Coastal Carolina	1-2	.333		1-2
College of Charleston	0-2	.000		0-2
Creighton	3-1	.750		3-1
CSUN	2-1	.667		2-1
Davidson	0-2	.000		0-2
Dayton	3-0	1.000		3-0
Delaware	7-3	.700	4-3	3-0
Delaware State	1-0	1.000	1-0	
Duke	2-1	.667	2-1	
East Carolina	1-1	.500	1-0	0-1
Eastern Michigan	10-4	.714		10-4
FIU	2-3	.400	0-3	2-0
Florida Atlantic	1-1	.500		1-1
Florida Gulf Coast	1-2	.333		1-2
Florida State	3-7	.300	2-7	1-0
Fordham	2-1	.667		2-1
George Mason	2-4	.333	2-4	
George Washington	2-0	1.000	2-0	
Georgetown	1-0	1.000		1-0
Georgia Tech	1-5	.167	1-5	
Hawaii	4-0	1.000		4-0
Hofstra	3-0	1.000	3-0	
Holy Cross	2-0	1.000		2-0
Houston	0-3	.000		0-3
Illinois	12-10	.545		12-10
Indiana	9-15	.375		9-15
Indiana State	1-2	.333		1-2
Iowa	16-11	.593		16-11

1-4	.200	1-4	
2-3	.400		2-3
1-0	1.000		1-0
1-0	1.000		1-0
0-1	.000		0-1
0-1	.000		0-1
1-2	.333	1-2	
4-2	.667		4-2
1-3	.250		1-3
2-6	.250		2-6
1-0	1.000		1-0
8-0	1.000	4-0	4-0
14-9	.609		14-9
2-7	.222	2-7	
21-7	.750		21-7
11-8	.579		11-8
1-0	1.000		1-0
3-0	1.000	3-0	
3-7	.300	3-6	0-1
11-14	.440		11-14
1-0	1.000	1-0	
2-8	.200	2-7	0-1
3-1			3-1
15-6	.714		15-6
4-3	.571		4-3
4-2	.667		4-2
9-13	.409		9-13
3-1	.750		3-1
2-5	.286		2-5
2-0	1.000	2-0	
1-0	1.000		1-0
14-3	.824	1-1	13-2
1-2	.333		1-2
2-2			2-2
16-8	.667	1-0	15-8
0-1	.000		0-1
14-5	.737		14-5
2-0		1-0	1-0
2-2	.500		2-2
2-0	1.000	2-0	
			2-1
0-1	.000		0-1
			4-0
			1-1
			3-3
4-0	1.000		4-0
	2-3 1-0 1-0 0-1 1-2 4-2 1-3 2-6 1-0 8-0 14-9 2-7 21-7 11-8 1-0 3-7 11-14 1-0 2-8 3-1 15-6 4-3 4-2 9-13 3-1 2-5 2-0 1-0 14-3 1-2 2-2 16-8 0-1 14-5 2-0 2-1	2-3 .400 1-0 1.000 1-0 1.000 0-1 .000 0-1 .000 1-2 .333 4-2 .667 1-3 .250 2-6 .250 1-0 1.000 8-0 1.000 14-9 .609 2-7 .222 21-7 .750 11-8 .579 1-0 1.000 3-7 .300 11-14 .440 1-0 1.000 2-8 .200 3-1 .750 15-6 .714 4-3 .571 4-2 .667 9-13 .409 3-1 .750 2-5 .286 2-0 1.000 14-3 .824 1-2 .333 2-2 .500 16-8 .667 0-1 .000 14-5 .737 2-0 1.000 2-1 .667 0-1 .000 2-1 .667 0-1 .000 1-0 1.000 1-1 .000 1-0 1.000 1-1 .000 1-1 .667 0-1 .000 1-0 1.000 1-1 .000 1-1 .000 1-1 .000 1-1 .000 1-1 .000 1-1 .000 1-1 .000 1-1 .000 1-1 .000 1-1 .000 1-1 .000 1-1 .000 1-1 .000 1-1 .000 1-1 .000 1-1 .000 1-1 .000 1-1 .000 1-1 .000 1-1 .000 1-1 .000 1-1 .000 1-1 .000 1-1 .000 1-1 .000 1-1 .000 1-1 .000 1-1 .000 1-1 .000 1-1 .000 1-1 .000 1-1 .000	2-3 .400 1-0 1.000 1-0 1.000 1-1 .000 0-1 .000 0-1 .000 1-2 .333 1-2 4-2 .667 1-3 .250 2-6 .250 1-0 1.000 4-0 14-9 .609 2-7 .222 2-7 21-7 .750 11-8 .579 1-0 1.000 3-0 3-0 1.000 3-0 3-7 .300 3-6 11-14 .440 1-0 1.000 1-0 2-8 .200 2-7 3-1 .750 15-6 .714 4-3 .571 4-2 .667 9-13 .409 3-1 .750 2-5 .286 2-0 1.000 2-0 1-0 1.000 14-3 .824 1-1 1-2 .333 2-2 .500 16-8 .667 1-0 0-1 .000 14-5 .737 2-0 1.000 1-0 2-2 .500 2-0 1.000 2-0 2-1 .667 0-1 .000 1-0 .000 1-0 .000 1-0 .000 1-0 .000 1-0 .000 1-0 .000 1-0 .000 1-0 .000 1-0 .000 1-0 .000 1-0 .000 1-0 .000 1-0 .000 1-0 .000 1-0 .000 1-0 .000 1-0 .000 1-0 .000 1-0 .000 1-0 .000 1-0 .000 1-0 .000 1-0 .000 1-0 .000 1-0 .000 1-0 .000 1-0 .000 1-0 .000 1-0 .000 1-0 .000 1-0 .000 1-0 .000 1-0 .000 1-0 .000 1-0 .000 1-0 .000 1-0 .000 1-0 .000

BA	AKICH'S M	IILESTONE W	INS
Win	Date	Opponent	Score
*1	2-27-10	Delaware ⁽²⁾	10-6
^100	2-15-14	Air Force	8-2
^200	5-6-16	Rutgers	14-1
^300	5-6-19	Minnesota	5-3
^398	6-4-22	Louisville	7-3
* - as Mary	land's head coa	ch: ^ - as Michigan's	head coach

* - as Maryland's head coach; ^ - as Michigan's head	coach;
Note: Home wins in bold .	

	398-314-1	.559	70-98	328-216-1
Xavier	0-2	.000		0-2
Wright State	1-0	1.000		1-0
William & Mary	0-1	.000	0-1	1
Western Michigan	4-1	.800		4-1
Western Illinois	1-2	.333	10	1-2
Western Carolina	1-0	1.000	1-0	
West Virginia	2-1	.667	2-1	J-1-1
Washington	0-1-1	.250	1-0	0-1-1
Wake Forest	1-8	.111	1-8	
VMI	0-1	.000	0-1	
Virginia Tech	2-7	.222	2-7	
Virginia	1-8	.111	1-8	
VCU	1-0	1.000	1-0	2-3
Vanderbilt	2-3	.400		2-3
UT Arlington	1-0	1.000	2=0	1-0
UMBC	3-0	1.000	2-0	1-0
UIC	5-1	.833		5-1
UConn	1-4	.200	2-1	1-4
UCLA	5-4	.556	2-1	3-3
UCF	1-0	1.000		1-0
UC Davis	0-1	.000	4-3	0-1
Towson	6-0 4-3	.571	4-3	6-0
Toledo	6-0	1.000		
Texas Tech The Citadel	3-0	.333		2-4 3-0
Texas State	0-1 2-4	.000		0-1
Texas	1-3	.250	1-3	0.1
Tennessee Tech	1-1	.500	1.0	1-1
Stetson	2-0	1.000		2-0
Stanford	1-4	.200		1-4
St. John's	1-0	1.000	1-0	1.4

Note: Bold denotes 2023 opponent.



ASSISTANT HEAD COACH NICK SCHNABEL



NICK SCHNABEL

ASSISTANT HEAD COACH • RECRUITING COORDINATOR

1ST SEASON AT CLEMSON

19TH SEASON OVERALL

EAST CAROLINA '03

ead Coach Erik Bakich announced on June 27, 2022 that Nick Schnabel joined the staff as assistant head coach and recruiting coordinator. Schnabel, who will work with the infielders, coached alongside Bakich during his tenure at Michigan from 2013-22 and was named national assistant coach-of-the-year by ABCA in 2019.

"I'm thrilled to have Coach Schnabel join our staff at Clemson as assistant head coach and recruiting coordinator," said Bakich. "We served together at Michigan for 10 years, and he has been a part of some great teams. His knowledge, work ethic, energy and recruiting prowess is unmatched. I'm excited for Nick, Emily, Cal and Caroline to be a part of the Clemson Family."

Schnabel served as recruiting coordinator as well as working with the Wolverine infielders and hitters during his tenure in Ann Arbor. His 2018 recruiting class was ranked No. 10 in the country by Baseball America and Collegiate Baseball, one of the highest rankings in program history and Big Ten Conference history.

Many of those players were instrumental in the 2019 team's 50-22 record and an NCAA runner-up finish in the championship series of the College World Series, as Michigan came just one win shy of the national title. He was also a key part of NCAA Tournament appearances in 2017 and 2015, the first Big Ten Conference Tournament championship during his time at Michigan.

The 2022 team won the Big Ten Conference Tournament title and played in the Louisville Regional, advancing to the championship game. The 2021 Michigan team also made an NCAA Tournament appearance.

SCHNABEL'S COACHING RECORD

Year	School	Position(s) W-L	NCAA
2004*	East Carolina	VA	51-13	Super Regional
2005	Chipola (Fla.) College	AC	NA	
2006	Army West Point	AC	30-20-1	
2007	Army West Point	AC	25-23-1	_
2008	Liberty	AC,RC	35-26-1	
2009	Liberty	AC,RC	33-21	
2010	East Carolina	AC,RC	15-27	_
2011	East Carolina	AC,RC	41-21	Regional
2012	East Carolina	AC,RC	36-24-1	Regional
2013	Michigan	AC,RC	29-27	_
2014	Michigan	AC,RC	30-29-1	
2015^	Michigan	AC,RC	39-25	Regional
2016	Michigan	AC,RC	36-21	
2017	Michigan	AC,RC	42-17	Regional
2018	Michigan	AHC,RC	33-21	
2019	Michigan	AHC,RC	50-22	CWS
2020°	Michigan	AHC,RC	8-7	
2021	Michigan	AHC,RC	27-19	Regional
2022^	Michigan	AHC,RC	34-28	Regional
* - con	ference regula	r-season c	hampion;	^ - conference

* - conference regular-season champion; ^ - conference tournament champion; ° - season suspended March 12 and later canceled due to a coronavirus (COVID-19) pandemic

Seasons as a full-time NCAA coach:	18
Winning seasons:	17
NCAA Tournament appearances:	8
Record as an assistant coach:	594-391-5 (.603)
Record as a head coach:	0-0

The 2020 team was poised for a successful season as well before it was cut short. Following that season, four Wolverines were drafted in the five-round draft, including three hitters under Schnabel's tutelage, Jordan Nwogu (third round), Jesse Franklin (third round) and Jack Blomgren (fifth round).

Schnabel served three seasons (2010-12) at his alma mater, East Carolina, as hitting instructor, infield coach and recruiting coordinator. He also was hitting instructor and recruiting coordinator at Liberty (2008,09) and served as hitting instructor at Army West Point (2006,07)

In 2005, he was an assistant coach at Chipola (Fla.) College after he began his coaching career as the volunteer assistant coach at East Carolina in 2004, when the Pirates totaled 51 wins and advanced to the Columbia (S.C.) Super Regional.

He played alongside Bakich at East Carolina in 1999 and 2000. Schnabel was a First-Team All-CAA selec-

THE SCHNABEL FILE

Full Name: Nicholas Arthur Schnabel Born: March 16, 1978 in Berkeley, Calif.

Education: Bachelor's degree in communications at East

Carolina (2003).

Playing Experience: Two-year letterman at Ohlone (Calif.) College (1997,98) ... two-year letterman at East Carolina (1999.00)

Coaching Experience: Volunteer assistant coach at East Carolina (2004) ... assistant coach at Chipola (Fla.) College (2005) ... assistant coach at Army West Point (2006,07) ... assistant coach/recruiting coordinator at Liberty (2008,09) ... assistant coach/recruiting coordinator at East Carolina (2010-12) ... assistant coach/recruiting coordinator at Michigan (2013-17) ... assistant head coach/recruiting coordinator at Michigan (2018-22).

Family: Wife, Emily ... the couple has a son, Cal, and daughter, Caroline.

tion and CAA Defensive Player-of-the-Year in 1999. During both seasons, the Pirates won league championships and were No. 1 seeds in NCAA Regionals. In his two years in Greenville, he hit .333 with five homers, 29 doubles, 58 RBIs, 106 runs and 19 steals in 120 games

Schnabel began his collegiate career at Ohlone (Calif.) College, where he was a first-team all-conference player.

After his playing career in college, Schnabel played four seasons (2000-03) and 189 games of minor league baseball in the Expos organization.

Schnabel graduated from East Carolina in 2003 with a degree in communications.

He was born Nicholas Arthur Schnabel on March 16, 1978 in Berkeley, Calif. The Martinez, Calif. native and his wife, Emily, have two children, Cal and Caroline.



ASSISTANT COACH JIMMY BELANGER



JIMMY BELANGER

SAME ASSISTANT COACH

\$1ST SEASON AT CLEMSON

4 14TH SEASON OVERALL

LOUISVILLE '09

ead Coach Erik Bakich announced on June 28, 2022 that Jimmy Belanger joined the staff as assistant coach and pitching coach. Belanger spent the last three seasons at Florida State, mentoring many of the best pitchers in the

Belanger has been a full-time assistant coach for 13 seasons, with stops at Monmouth (2010-12), Maryland (2013-16), Kentucky (2017-19) and Florida State (2020-22)

The 2022 Seminoles totaled 702 strikeouts in 534.0 innings pitched, good for a national-best 11.8 strikeouts-per-nine-innings-pitched mark. Their 3.34 strikeout-to-walk ratio (No. 4) and 702 strikeouts (No. 2) were among the top-four marks in the country as well

In 2021, Florida State was also among the national leaders in strikeouts per nine innings pitched (11.4), strikeout-to-walk ratio (3.19) and ERA (3.45), as all three marks led the ACC. Freshman Parker Messick earned ACC Pitcher-of-the-Year and ACC Freshman-of-the-Year honors.

Belanger's 2019 staff at Kentucky featured Zack Thompson, the highest-drafted pitcher in school history when he was selected No. 19 overall in the first round by the Cardinals. In 2017, Kentucky set school records for strikeouts and opponents' batting average, as Sean Hjelle was named SEC Pitcher-of-the-Year that season. His 2017 staff included two All-Americans, one freshman All-American, two First-Team All-SEC selections and four pitchers drafted in the top-11 rounds.

As pitching coach at Maryland, he helped the Terrapins reach a super regional in 2014 and 2015, the only two super regional appearances in school history. In 2015, his pitchers totaled 549 strikeouts, leading to

BELANGER'S COACHING RECORD

Year	School	Position(s)	W-L	NCAA
2009*^	Louisville	SA	47-18	Super Regional
2010	Monmouth	AC	22-27	
2011*	Monmouth	AC	36-19	
2012	Monmouth	AC,RC	35-24	_
2013	Maryland	AC	30-25	
2014	Maryland	AC	40-23	Super Regional
2015	Maryland	AHC	42-24	Super Regional
2016	Maryland	AHC	30-27	
2017	Kentucky	AC	43-23	Super Regional
2018	Kentucky	AC	34-22	_
2019	Kentucky	AC	26-29	
2020°	Florida State	AC	12-5	-
2021	Florida State	AC	31-24	Regional
2022	Florida State	AC	34-25	Regional
- 1				۸ ۲

* - conference regular-season champion; ^ - conference tournament champion; ° - season suspended March 12 and later canceled due to a coronavirus (COVID-19) pandemic

Seasons as a full-time NCAA coach:	13
Winning seasons:	11
NCAA Tournament appearances:	5
Record as an assistant coach:	415-297 (.583)
Record as a head coach:	0-0

42 wins. In 2014, Maryland reached 40 wins for the first time thanks in large part to All-ACC pitcher Jake Stinnett, who led the conference with 132 strikeouts.

In three seasons at Monmouth, Belanger worked with Pat Light, a first-round draft pick in 2012. He also mentored Nick Meyers, who was the 2011 NEC Pitcher-of-the-Year. He began his coaching career as a student assistant coach at Louisville in 2009, when the Cardinals advanced to a super regional.

"Jimmy's pitchers at Maryland, Kentucky and Florida State were ultra-competitive, and he will bring that same level of competitiveness to Clemson," said Bakich. "His most recent staffs at Florida State put up record-setting numbers with the likes of ACC Pitcher-

THE BELANGER FILE

Full Name: James Michael Belanger

Born: Sept. 23, 1986 in Queens, N.Y.

Education: Bachelor's degree in sociology at Louisville (2009).

Playing Experience: Two-year letterman at Cecil (Md.) College (2005,06) ... two-year letterman at Louisville (2007,08).

Coaching Experience: Student assistant coach at Louisville (2009) ... assistant coach at Monmouth (2010,11) ... assistant coach/recruiting coordinator at Monmouth (2012) ... assistant coach at Maryland (2013,14) ... associate head coach at Maryland (2015,16) ... assistant coach at Kentucky (2017-19) ... assistant coach at Florida State (2020-22).

Family: Wife, Tiffany ... the couple has a son, Sutton, and daughter, Sloane.

of-the-Year Parker Messick. I'm very excited for Jimmy to get started with our talented pitchers."

Belanger played two seasons (2005,06) at Cecil (Md.) College before transferring to Louisville to play in 2007 and 2008. As a Cardinal, he pitched 98.2 innings over 33 appearances (17 starts). In 2007, Louisville reached the College World Series for the first time in school history.

Belanger graduated from Louisville in 2009 with a degree in sociology.

He was born James Michael Belanger on Sept. 23, 1986 in Queens, N.Y. The North Babylon, N.Y. native and his wife, Tiffany, have a son, Sutton, and daughter, Sloane.



VOLUNTEER ASSISTANT COACH GRIFFIN MAZUR



GRIFFIN MAZUR

3

VOLUNTEER ASSISTANT COACH

1ST SEASON AT CLEMSON

1ST SEASON OVERALL

UC IRVINE '20

ead Coach Erik Bakich announced on June 29, 2022 that Griffin Mazur joined the staff as volunteer assistant coach. Mazur, who will work with the catchers, played the 2021 season at Michigan under Bakich after he transferred from UC Irvine, where he was a player from 2016-20.

Mazur worked as a program assistant at Michigan during the 2022 season after playing 44 games in his one season as a player at Michigan in 2021. He hit .247 with six homers, eight doubles, 33 RBIs and 31

runs, as he was a Second-Team All-Big $\operatorname{\mathsf{Ten}}$ Conference catcher.

Mazur, who was voted team captain in 2021, also was named a Big Ten Distinguished Scholar and was a All-Big Ten Academic selection.

In his four active seasons (2016,18-20) at UC Irvine, he played 110 games (55 starts).

"Griffin has a bright future in coaching," said Bakich. "I'm very excited for him to get his start at Clemson and contribute to our efforts. He was voted team

THE MAZUR FILE

Full Name: Griffin Cole Mazur

Born: April 8, 1997 in Mission Viejo, Calif.

Education: Bachelor's degree in criminology, law & society at UC Irvine (2020) ... bachelor's degree in education sciences at UC Irvine (2020) ... master's degree in sport management at Michigan (2021).

Playing Experience: Four-year letterman at UC Irvine (2016,18-20) ... one-year letterman at Michigan (2021). Coaching Experience: Volunteer assistant coach at Clemson (2023).

Family: Engaged to Amanda Lorenz.

captain at Michigan after transferring from UC Irvine and made an immediate impact as a leader on the 2021 Michigan team."

After his college career, he played one season (2021) and 17 games with Tri-City (A+) in the Angels organization.

Mazur graduated from UC Irvine in 2020 with two degrees, one in criminology, law & society and one in education sciences. He also received a master's degree in sport management from Michigan in 2021.

He was born Griffin Cole Mazur on April 8, 1997 in Mission Viejo, Calif. and is a native of Moorpark, Calif. Mazur is engaged to Amanda Lorenz.



CHIEF OF STAFF, OPERATIONS BRAD OWENS



BRAD OWENS

CHIEF OF STAFF, OPERATIONS

₩ 16TH SEASON AT CLEMSON

ANDERSON (S.C.) '06

rad Owens is in his 16th season with the Tiger program in 2023, serving as chief of staff, operations. He is in charge of all team travel and camps for the program along with handling many other administrative duties.

The native of Barnwell, S.C. attended nearby Anderson (S.C.) University, where he was a four-time letterman. The righthanded middle reliever lettered from 2003-06 and served as team captain during his senior season. In his four-year career, he made 52 appearances (one start) on the mound and pitched 73.0 innings.

In both 2005 and 2006, he won the Trojan Challenge, the squad's offseason conditioning competition. Owens was also a member of the Carolinas-Virginia Athletic Conference All-Academic team as a senior and was a Dean's List student for three years.

of roles at Anderson. He was a sports information department intern and later was an assistant. Owens was also a residence advisor in the Anderson Residence Life

In the summer of 2006, Owens was an operations assistant for the Greenville (S.C.) Drive (Boston Red Sox affiliate). He also served as a player development intern for the Red Sox during the 2007 season, including duties performed at spring training in Fort Myers, Fla.

During the 2006-07 academic year, Owens served as an administrative graduate assistant for the Student-Athlete Enrichment Programs on the Clemson campus. Owens provided academic advising for student-athletic staff members, including monitoring of grades along with assistance with registration, general guidance and daily communication with coaching staffs of various sports.

Owens, who had a 3.30 GPA in his career as an undergraduate, received a bachelor of science degree in business management from Anderson in 2006. He later earned his master's degree from Clemson in human resource development in 2008.

Owens, who is married to the former Emily Brown, was born Sept. 2, 1983 in Augusta, Ga. The couple has a daughter, Caroline.



DIRECTOR OF PLAYER DEVELOPMENT BEN PAULSEN



BEN PAULSEN

DIRECTOR OF PLAYER DEVELOPMENT **⋘** 5[™] SEASON AT CLEMSON

CLEMSON '18

en Paulsen is in his fifth year with the Tiger program serving as director of player development in 2023. Paulsen spent the 2018 season as a student assistant coach at Clemson, as he returned to Tigertown to finish his degree requirements through the Tiger Trust program. He later served as the volunteer assistant coach at Georgia Southern in the fall of 2018.

Among his duties, he is in charge of player development, opponent scouting, facility organization, enhancement & technology, recruiting & alumni relations, student-athlete transition and student-athlete services.

As a student assistant coach in 2018, he helped the Tigers total 47 overall wins, 22 ACC regular-season victories, a share of the ACC regular-season title and an outright ACC Atlantic Division championship. Those four achievements were all firsts for the program since 2006. Clemson finished ranked as high as No. 12 in the nation by Perfect Game and were also ranked in the top 25 during all 19 weeks. Clemson was third in the nation in homers (98) and had a school-record .975 fielding percentage as well. Seth Beer (first) and Logan Davidson (third) earned All-America honors, as Beer became just the second three-time All-American

PAULSEN'S COACHING RECORD

Year	School	Position(s)		NCAA
2018	Clemson	SA	47-16	Regional
C	full kim	ne NCAA coach		0
Winning	g seasons:			0
NCAA T	ournament a	ppearances:		0
Record	as an assista	nt coach:		0-0
Record	as a head co	ach:		0-0

in Clemson history and was a first-round draft pick by the Houston Astros.

Paulsen, son of former Clemson Assistant Coach (2003-10) and current Winthrop Head Coach Tom Riginos, was a career .318 hitter with 45 doubles, five triples, 31 homers, 130 RBIs and four steals in 182 games (170 starts) over three seasons (2007-09) at Clemson.

The first baseman, who was drafted in the third round by the Colorado Rockies in 2009, played three years (2014-16) in the majors with the Rockies, hitting .271 with 16 homers and 70 RBIs in 186 games.

Paulsen, a native of Acworth, Ga., returned to Clemson through the Tiger Trust Program and graduated with a degree in business management in 2018.

He is married to the former Kendall Hill, and the couple has a daughter, Charlotte. Paulsen was born Oct. 27, 1987 in Plymouth, Wis.



DIRECTOR OF SCOUTING & PLAYER PERSONNEL PHIL POHL



PHIL POHL

- DIRECTOR OF SCOUTING & PLAYER PERSONNEL
- **\$\$ 1ST SEASON AT CLEMSON**
- **CLEMSON '12**

hil Pohl is in his first season with the Tiger program as director of scouting & player personnel in 2023. In 2022, Pohl served as manager of the Lansing Lugnuts, the High-A affiliate of the Oakland Athletics. He is no stranger to the program, as he was a Tiger player from 2009-12.

In 2016. Pohl became Oakland's bullpen catcher and served in that role for six seasons. Prior to the 2022 season, Pohl was named manager of the Lugnuts, meaning he spent 11 seasons in the Athletics organiza-

Pohl, who was drafted in the 28th round by the Athletics in 2012, played four years (2012-15) in the minor leagues in the Athletics organization, reaching as high as AAA in 2014. In his minor league career, he totaled 18 homers, 75 RBIs and 87 runs in 182 games.

Pohl lettered four times (2009-12) as a Tiger as one of the most respected players in the program for his hard work and dedication on the field and in the classroom. The two-time co-captain and two-time winner of the Tiger Baseball Award, given to the team's best leader, was a career .286 hitter with a .363 on-base

15 homers, 44 doubles, 113 RBIs and 94 runs in his career and was a two-time All-ACC selection.

Off the field, he was a two-time Academic All-American, two-time All-ACC Academic selection and four-time ACC Academic Honor Roll member. He is one of only three Academic All-Americans in program history and the only Tiger to be a multi-year Academic All-American

After limited action in 2009 and 2010, he became an everyday starter as a junior in 2011, when he hit .333 with 22 doubles, four homers and 33 RBIs. He also became Clemson's first Academic All-American since 1995.


As a senior in 2012, he was a First-Team All-ACC selection. He was also a strength & conditioning All-American and first-team Academic All-American in 2012, when he hit .286 with nine homers and a teamhigh 58 RBIs.

Pohl graduated from Clemson in 2012 with a degree in management with a 3.63 career GPA and 3.0 GPA or better in all eight semesters at Clemson. He was also honored during the 2010 College World Series Opening Ceremonies for having Clemson's highest GPA.

He was born Philip Michael Pohl on July 22, 1990 in Bakersfield, Calif. The Cooperstown, N.Y. native and his wife, Christy, a former Clemson track & field student-athlete, have a son, Vincent.



PROGRAM DEVELOPMENT JACK LEGGETT



JACK EGGETT

PROGRAM DEVELOPMENT

25TH SEASON AT CLEMSON

MAINE '76

ack Leggett is in his first season with the Tiger program assisting with player, staff and program development. Leggett served as Clemson's head coach for 22 seasons (1994-15) after spending two seasons (1992,93) as an assistant coach under Head Coach Bill Wilhelm.

As head coach, Leggett led the Tigers to 955 victories, 21 NCAA Tournament appearances and six College World Series berths. Clemson was the seventh-winningest program in the country during his time as head coach, while his six trips to the College World Series tied for ninth most in the nation during his tenure in Tigertown.

Under Leggett, the Tigers won three ACC Tournament titles, and he was named ACC Coach-of-the-Year three times. He coached 11 first-round draft picks, 21 players who went on to play in the major leagues, 31 First-Team All-ACC players, 34 All-Americans and 121 players who signed professional contracts.

Leggett was inducted into the ABCA Hall of Fame in 2014 and the Clemson Athletic Hall of Fame in 2020.

He graduated from Maine in 1976, where he was an all-star performer in baseball and football. He earned his bachelor's degree in physical education and minor in history at Maine in 1976, then earned his master's degree in teacher education at Vermont in 1980.

Leggett has a son, Tanner (former Clemson baseball player), and daughter, Colby. He is married to his wife, Karen, who has three daughters, Kyla, Kristen and Kacie. and a son. Kenny.



LEGGETT'S COACHING RECORD

Year	School	Position(s)) W-L	NCAA
1978	Vermont	HC	11-9	
1979	Vermont	HC	12-11	
1980	Vermont	HC	12-16	
1981	Vermont	HC	22-15	
1982	Vermont	HC	18-10	
1983	Western Carolina	HC HC	25-20	
1984	Western Carolina	HC HC	37-20	
1985*	Western Carolina	HC HC	37-35	Regional
1986*	Western Carolina	HC HC	33-28	Regional
1987*	Western Carolina	HC HC	36-20	Regional
1988*	Western Carolina	HC HC	38-24	Regional
1989*	Western Carolina	HC HC	23-31	Regional
1990	Western Carolina	HC HC	37-25	
1991	Western Carolina	HC HC	36-26	
1992	Clemson	AHC,RC	50-14	Regional
1993*	Clemson	AHC,RC	45-20	Regional
1994*	Clemson	HC	57-18	Regional
1995	Clemson	HC	54-14	CWS
1996	Clemson	HC	51-17	CWS
1997	Clemson	HC	41-23	Regional
1998	Clemson	HC	43-16	Regional
1999	Clemson	HC	42-27	Super Regional
2000	Clemson	HC	51-18	CWS
2001	Clemson	HC	41-22	Super Regional
2002	Clemson	HC	54-17	CWS
2003	Clemson	HC	39-22	Regional
2004	Clemson	HC	39-26	Regional
2005	Clemson	HC	43-23	Super Regional
2006*	Clemson	HC	53-16	CWS
2007	Clemson	HC	41-23	Super Regional
2008	Clemson	HC	31-27-1	
2009	Clemson	HC	44-22	Super Regional
2010	Clemson	HC	45-25	CWS
2011	Clemson	HC	43-20	Regional
2012	Clemson	HC	35-28	Regional
2013	Clemson	HC	40-22	Regional
2014	Clemson	HC	36-25	Regional
2015	Clemson	HC	32-29	Regional
* - confe	erence champio	n		

⁻ conference champion

Seasons as a full-time NCAA coach:	38
Winning seasons:	36
NCAA Tournament appearances:	28
Record as an assistant coach:	95-34 (.736)
Record as a head coach:	1332-770-1 (.634)

HEAD COACHING RECORD BY SCHOOL

School	Seasons	Years	W-L	Win %
Vermont	5	1978-82	75-61	.551
Western Card	olina 9	1983-91	302-229	.569
Clemson	22	1994-15	955-480-1	.665
Totals	36	1978-91,94-15	1332-770-1	.634

CLEMSON HEAD COACHING RECORD

CL	EINIOCIA I	HEAD CO	JACHIN	G REC	UKD
Year	Overall	ACC	Finish		NCAA
1994^	57-18	20-4	1st		Regional
1995	54-14	20-4	1st		CWS
1996	51-17	17-7	2nd		CWS
1997	41-23	13-10	4th		Regional
1998	43-16	14-9	T-2nd		Regional
1999	42-27	13-10	3rd	Super	Regional
2000	51-18	17-7	2nd		CWS
2001	41-22	17-7	2nd	Super	Regional
2002	54-17	16-8	4th		CWS
2003	39-22	15-9	T-3rd		Regional
2004	39-26	14-10	T-4th		Regional
2005	43-23	21-9	2nd	Super	Regional
2006^	53-16	24-6	*1st		CWS
2007	41-23	18-12	*2nd	Super	Regional
2008	31-27-1	11-18-1	*4th		
2009	44-22	19-11	*2nd	Super	Regional
2010	45-25	18-12	*T-1st		CWS
2011	43-20	17-13	*2nd		Regional
2012	35-28	16-14	*3rd		Regional
2013	40-22	18-12	*3rd		Regional
2014	36-25	15-14	*T-2nd		Regional
2015	32-29	16-13	*4th		Regional
Totals	955-480-1	369-219-1	2	21 NCAA	Tourneys
* - Atla	ntic Division	ı; ^ - ACC T	ournament	Champic	n

SUPPORT STAFF

ROBERTA BALLIET

Administrative Coordinator, Olympic Sports

Roberta Balliet, a native of Muncy, Pa., is in her 22nd year at Clemson. Balliet serves as administrative coordinator for Olympic sports and coordinates the Tiger Rat Girls

Balliet has served six years on the Clemson University Staff Senate and was named staff senator-of-the-year. She also received the Award for Excellence, presented by the Clemson Board of Trustees.

Balliet served as an assistant in the athletic department at Muncy High School, where she was head coach of the cheerleaders for many years. Her squads won numerous awards, locally, regionally, state-wide and nationally. She also served as game manager for women's basketball and scorekeeper for men's basketball.

Balliet owned and operated a bed & breakfast for several years. She served as president of the Muncy Area Chamber of Commerce and was a member of the board of directors of the Lycoming County Chamber of Commerce and the Muncy Business Association.

She is a widow and mother of two sons, Andy (Clemson '98 (deceased)) and Keith. Balliet is a grandmother of two, Luke and Ava.

KIMBERLEY HILL

Assistant Athletic Trainer

Kimberley Hill is in her first season at Clemson and serves as the athletic trainer for the baseball program. She spent the previous 20 seasons as Michigan's baseball athletic trainer.

Hill earned a bachelor's degree from Colorado in 1996 and a master's degree from Kansas State in 1998. She then served as director of women's athletic training at Fresno State from 1998-01.

Hill, a native of Colorado Springs, Colo., earned her certification as an athletic trainer in 1996 and is a member of the National Athletic Trainers' Association (NATA).

RICK FRANZBLAU

Assistant Athletic Director, Olympics Sports Performance

Rick Franzblau is in his eighth year as director of Olympic sports performance and ninth with baseball. The previous five years, he was an assistant director of Olympic sports strength & conditioning.

He is responsible for the supervision of other fulltime strength & conditioning coaches, graduate assistants and volunteer interns. As an assistant, he was directly responsible for baseball, track & field, cross country, men's & women's golf, men's tennis and women's diving programs. He also worked as a graduate assistant at Clemson with football and Olympic sports.

At Clemson, Franzblau has worked with 10 ACC championship track & field squads. He has also worked with eight individual NCAA champions and seven track & field Olympians. In 2021, he worked with the national championship men's soccer team.

Franzblau graduated in 2006 with a degree in history from Colgate, where he spent three years as a student assistant strength coach after his football career was cut short due to injuries. He is a certified strength & conditioning specialist through the NSCA and holds the SCCC certification through the CSCCA organization.

BRIAN HENNESSY Senior Associate Director of Athletic Communications

Brian Hennessy is in his 22nd year at Clemson and serves as a senior associate director of athletic communications. The Clemson, S.C. native also worked as a student and graduate assistant in the athletic communications office for six years (1995-00).

He is responsible for all operations for baseball and is the secondary football contact. He serves as coordinator of publications, as he was editor of Orange The Experience magazine from 2015-18. Hennessy also coordinates the office's photography, including managing the photographers and digital photo library.

He has written and edited the baseball guide (1998-00,03-23) and football guide (2002-14,17-22). He has received numerous CoSIDA honors for his baseball guides, including No. 1 national rankings in 2014 and 2017, and No. 2 rankings in 2005, 2015 and 2016.

He has been responsible for layout and editing of the football gameday programs since 2002 and had it ranked No. 1 in the nation for the series every year from 2015-21, and No. 2 in 2008, 2012 and 2013.

He graduated from Clemson in 1998 and received a master's degree from Clemson in 2000.

LINDSEY RICKETTS

Associate Director of Athletic Academic Services

Lindsey Ricketts is in her 12th season as the athletic academic advisor for the baseball team. She also serves as the advisor for the men's soccer squad. Ricketts is a member of the National Association of Academic Advising for Athletics (N4A) and received her individual certification in 2011.

The Pendleton, S.C. native is no stranger to the Clemson baseball program, as she served as a Tiger bat girl during the 2001-06 seasons while a student at Clemson.

Prior to advising, she worked at athletic academic services as an administrative assistant, where she coordinated the class attendance program and handled textbooks/supplies for scholarship student-athletes.

In 2004. Ricketts earned a bachelor of science degree in marketing, with an emphasis in sports, from Clemson. In 2006, she received a master's degree in human resource development, with a specialty in educational counseling, from Clemson.

Ricketts' father, Robert, was a long-standing administrator and associate athletic director in the Clemson athletic department as well.

MIKE WILSON

Director of Equipment, Olympic Sports

Mike Wilson is in his 18th year with the Clemson equipment room, 13th year working with Clemson baseball and 10th year as director of Olympic sports equipment. Better known as "House," Wilson served as a graduate assistant equipment manager for football at Clemson (2002-04) and student equipment manager for football at Clemson (1999-02).

Wilson is a 2002 and 2004 graduate of Clemson, as he earned his undergraduate degree in sociology and his master's degree in human resource development.

He is a certified equipment manager and member of the Athletic Equipment Managers Association. He is married to the former Meredith Fant of Union, S.C. The couple has a daughter, McLendon.







GAVIN ABRAMS

\$ OF • L-R • 6-0 • 190 • SO. • 1VL

ST. JOHNS, FLA.

*** NEASE HS**

POLITICAL SCIENCE

Sophomore outfielder who saw limited action in his first season in the program in 2022.

2022 (FRESHMAN)

Hit .333 with two RBIs in two games \dots hit a two-run single off the bench in his first career plate appearance

against Indiana on Feb. 19 ... No. 92 freshman in the ACC in the preseason according to Perfect Game ... played for Charlottesville in the Valley League during the summer, where he batted .204 with a home run, five doubles, 14 RBIs, 20 runs and six stolen bases in 33 games.

ABRAMS' CAREER HIGHS

Runs	0		
Hits	1	Indiana	2-19-22
Doubles	0		
Home Runs	0		
RBIs	2	Indiana	2-19-22
Walks	0		
Steals	0		

BEFORE CLEMSON

Hit .378 with six doubles, two triples, a home run and 15 stolen bases during his senior season ... all-conference as a hitter and pitcher during his sophomore season ... state all-star selection during his sophomore season ... led the conference in homers, triples, RBIs and walks during his sophomore season ... lettered four times in baseball at Nease High School, where he was coached by Tony Cannaday.

PERSONAL

Majoring in political science ... born Gavin Steven Abrams on Aug. 19, 2002 in New Brunswick, N.J.



ABRAMS' CAREER STATS

αv		AI	
UV	ER	W	

Year	Avg	GP-GS	AB	R	Н	2B	3B	HR	RBI	TB	SIg%	BB	HP	SO	GDP	OB%	SF	SH	SB	PO	Α	E	Fld%
2022	.333	2-0	3	0	1	0	0	0	2	1	.333	0	0	2	0	.333	0	0	0-0	0	0	0	



BILLY AMICK

1/

- **INF/C · R-R · 6-1 · 220 · S0. · 1VL**
- **BATESBURG, S.C.**
- **P27 ACADEMY**
- *** PARKS, RECREATION & TOURISM MANAGEMENT**

Sophomore infielder and catcher who saw limited action in his first season in 2022 ... has good power.

2022 (FRESHMAN)

Hit .105 with a run in nine games (three starts as the DH) ... went 2-for-2 with a run off the bench in the second

game of a doubleheader against Hartford on Feb. $26\ldots$ No. 49 freshman in the ACC in the preseason according to D1Baseball \ldots played for Lexington in the Coastal Plain League in the summer, where he hit .265 with two homers, a triple, seven doubles, 22 RBIs, 20 runs and a steal in 38 games.

AMICK'S CAREER HIGHS


Runs	1	Hartford	(2)2-26-22
Hits	2	Hartford	(2)2-26-22
Doubles	0		
Home Runs	0		
RBIs	0		
Walks	0		
Steals	0		

BEFORE CLEMSON

Played in the 2020 East Coast Pro ... member of the region championship team as a senior ... lettered multiple times in baseball at P27 Academy, where he was coached by Corey Warner.

PERSONAL

His father, Lyndon, was a NASCAR driver ... pronounced AY-mihk ... majoring in parks, recreation & tourism management ... born William Lyndon Amick on Nov. 4, 2002 in Charlotte, N.C.



										1110													
									AMIC	K'S (CAREE	R ST	ATS										
										01	/ERALL												
										U													
Year	Avg	GP-GS	AB	R	Н	2B	3B	HR	RBI	TB	SIg%	BB	HP	SO	GDP	OB%	SF	SH	SB	PO	Α	Е	Fld%
2022	.105	9-3	19	1	2	0	0	0	0	2	.105	0	0	11	0	.105	0	0	0-0	0	0	0	
									ACC	REG	ULAR S	EASO	N										
Year	Avg	GP-GS	AB	R	Н	2B	3B	HR	RBI	TB	SIg%	BB	HP	S0	GDP	OB%	SF	SH	SB	PO	Α	Ε	Fld%
2022	.000	2-1	5	0	0	0	0	0	0	0	.000	0	0	3	0	.000	0	0	0-0	0	0	0	



RYAN AMMONS

***** LHP • L-L • 6-0 • 205 • *JR. • 3VL

EASLEY, S.C.

WREN HS

PARKS, RECREATION & TOURISM MANAGEMENT

Junior lefty who is a three-time ACC Academic Honor Roll member ... became the closer in 2022 ... in 31.2 innings pitched over 34 relief appearances and three seasons, he has a 1-2 record, eight saves and a 4.55 ERA while allowing 24 hits (.205 opponents' batting average) and 20 walks with 49 strikeouts ... has a 13.93 strikeouts-per-nine-innings-pitched mark in his career.

2022 (REDSHIRT SOPHOMORE)

All-ACC Academic selection ... ACC Academic Honor Roll member ... had a 1-2 record, eight saves and a 4.61 ERA in 25 relief appearances ... in 27.1 innings pitched, he allowed 20 hits (.200 opponents' batting average) and 14 walks with 40 strikeouts ... fourth in the ACC in saves and fourth in games finished on the mound (21) ... led the team in games finished on the mound, saves, opponents' batting average ... allowed only two of his 12 inherited baserunners to score ... allowed only eight hits (.151 opponents' batting average), four runs (2.35 ERA) and two walks with 25 strikeouts in 15.1 innings pitched in the ninth inning ... had three saves and allowed five hits (.139 opponents' batting average), four runs (3.48 ERA) and four walks with 15 strikeouts in 10.1 innings pitched over 10 relief appearances in night games ... pitched a perfect ninth inning with three strikeouts to record his first career save against College of Charleston on Feb. 22 ... pitched a perfect ninth inning with one strikeout to record the save against USC Upstate on March 1 ... pitched 1.0 innings in relief, allowing no hits, no run and no walks with one strikeout to record the save at South Carolina on March 4 ... pitched 2.0 innings in relief, allowing two hits, no runs and no walks with two strikeouts to record the save against South Carolina on March 6 ... pitched 1.2 perfect innings in relief with one strikeout against Northeastern on March 13 ... pitched a perfect ninth inning with one strikeout to record the save against No. 10 Georgia on April 5 ... struck out all three batters he faced in the ninth inning to record the save against No. 9 Florida State on April 22 ... pitched 1.1 hitless and scoreless innings in relief with two strikeouts to earn his first career win against No. 9 Florida State on April 24 ... retired the only batter he faced to record the save against No. 21 Georgia Tech on May 7 ... pitched 1.1 perfect innings in relief with three strikeouts to record the save against Boston College on May 21.

2021 (REDSHIRT FRESHMAN)

ACC Academic Honor Roll member ... had an 0-0 record and a 4.50 ERA in eight relief appearances ... in 4.0 innings pitched, he allowed four hits (.250 opponents' batting average) and six walks with nine strikeouts ... allowed only one run on two hits with eight strikeouts in 3.0 innings pitched over six relief appearances in ACC regular-season games ... in his last six relief appearances, he allowed no hits and one run with nine strikeouts in 3.1 innings pitched ... played for Strasburg in the Valley League in the summer, where he was 3-0 with five saves, a 1.25 ERA and 38 strikeouts against seven walks in 21.2 innings pitched over 14 relief appearances; Valley League All-Star Game selection; Valley League Relief Pitcher-of-the-Year by All Things Valley League.

AMMONS' CAREER HIGHS

Total IP	2.0	many (2)	
Scoreless IP	2.0	South Carolina	3-6-22
Hits	4	many (2)	
Runs	4	many (2)	
Earned Runs	4	many (2)	
Walks	3	NC State	4-3-22
Strikeouts	3	many (7)	

2020 (FRESHMAN)

Received a redshirt from the NCAA with the season's suspension on March 12 and cancellation due to a coronavirus (COVID-19) pandemic ... ACC Academic Honor Roll member ... had an 0-0 record and 0.00 ERA in one relief appearance ... in 0.1 innings pitched, he allowed no hits and no walks ... retired the only batter he faced against South Carolina at Columbia, S.C. (Segra Park) on Feb. 29; was his first career appearance.

BEFORE CLEMSON

North/South Select Team member ... all-state selection ... three-time all-region selection ... two-time all-state selection and two-time all-region pick in basketball ... lettered four times in baseball and two times in basketball at Wren High School, where he was coached by Randy Thompson.

PERSONAL

Pronounced AM-ihnz ... majoring in parks, recreation & tourism management ... born Ryan Moore Ammons on April 17, 2001 in Easley, S.C.



AMMONS' CAREER STATS

										OVER	ALL											
Year	ERA	W-L	APP	GS	CG	SHO/CBO	SV	IP	Н	R	ER	BB	SO.	AB	O/BA	WP	HBP	BK	PO	Α	E	Fld%
2020	0.00	0-0	1	0	0	0/0	0	0.1	0	0	0	0	0	1	.000	0	0	0	0	0	0	
2021	4.50	0-0	8	0	0	0/0	0	4.0	4	2	2	6	9	16	.250	1	0	0	0	0	0	
2022	4.61	1-2	25	0	0	0/1	8	27.1	20	15	14	14	40	100	.200	3	3	0	2	2	0	1.000
Totals	4.55	1-2	34	0	0	0/1	8	31.2	24	17	16	20	49	117	.205	4	3	0	2	2	0	1.000

								1	ACC RE	:GULA	K SEA	SUN										
Year	ERA	W-L	APP	GS	CG	SHO/CBO	SV	IP	Н	R	ER	BB	SO	AB	O/BA	WP	HBP	BK	PO	Α	E	Fld%
2021	3.00	0-0	6	0	0	0/0	0	3.0	2	1	1	5	8	11	.182	1	0	0	0	0	0	
2022	6.57	1-2	11	0	0	0/1	3	12.1	12	10	9	9	19	48	.250	1	0	0	0	0	0	
Totals	5.87	1-2	17	0	0	0/1	3	15.1	14	11	10	14	27	59	.237	2	0	0	0	0	0	



BILLY BARLOW

⋘ RHP • R-R • 6-2 • 215 • S0. • 1VL

***NORTH MYRTLE BEACH, S.C.**

*** NORTH MYRTLE BEACH HS**

PARKS, RECREATION & TOURISM MANAGEMENT

Sophomore righthander who was a midweek starter most of his freshman season in 2022 before moving into weekend rotation late in the season.

2022 (FRESHMAN)

Had a 2-4 record and 4.84 ERA in 17 appearances (15 starts) ... in 57.2 innings pitched, he allowed 55 hits (.246 opponents' batting average) and 22 walks with 57 strikeouts ... tied for ninth in the ACC in starts on the mound ... tied for the team lead in starts on the mound ... had a 1-1 record, 3.98 ERA and .215 opponents' batting average in 20.1 innings pitched over five starts in ACC regular-season games ... pitched 4.1 innings in

his first career start, allowing three hits and one run with seven strikeouts against College of Charleston on Feb. 22 ... pitched 6.0 innings in a starting role, allowing two hits, no earned runs and two walks with four strikeouts against Michigan State at Greenville, S.C. on March 9 ... pitched 5.0 innings in a starting role, allowing three hits, one run and one walk with five strikeouts to earn his first career win against No. 10 Georgia on April 5 ... pitched 3.0 innings in a starting role, allowing one earned run and one walk with four strikeouts against USC Upstate at Greenville, S.C. on April 12 ... pitched 3.2 innings in his first career ACC start, allowing one earned run with five strikeouts against No. 9 Florida State on April 24 ...

BARLOW'S CAREER HIGHS

Total IP	6.0	many (2)	
Scoreless IP	6.0	Boston College	5-21-22
Hits	6	Winthrop	3-29-22
Runs	5	many (4)	
Earned Runs	5	many (2)	
Walks	3	many (3)	
Strikeouts	7	College of Charleston	2-22-22

pitched 4.2 innings in a starting role, allowing four hits, no runs and one walk with five strikeouts against No. 21 Georgia Tech on May 8 ... pitched 6.0 innings in a starting role, allowing one hit, no runs and no walks with four strikeouts to earn the win against Boston College on May 21 ... No. 122 freshman in the nation in the preseason by Perfect Game ... No. 25 freshman in the ACC in the preseason by Perfect Game ... No. 27 freshman in the ACC in the preseason by D1Baseball.

BEFORE CLEMSON

County player-of-the-year ... all-state in baseball and football ... lettered four times in baseball and three times in football at North Myrtle Beach High School, where he was coached by Brian Alderson.

PERSONAL

Majoring in parks, recreation & tourism management ... born William Dixon Barlow Jr. on May 30, 2003 in Florence. S.C.



	BARLOW'S CAREER STATS																					
										OVER	ALL											
Year	ERA	W-L	APP	GS	CG	SHO/CBO	SV	IP	Н	R	ER	BB	SO	AB	O/BA	WP	HBP	BK	PO	Α	Ε	Fld%
2022	4.84	2-4	17	15	0	0/2	0	57.2	55	40	31	22	57	224	.246	5	7	0	0	5	4	.556
									ACC RE	EGULA	R SEA	SON										
Year	ERA	W-L	APP	GS	CG	SHO/CBO	SV	IP	Н	R	ER	BB	SO	AB	O/BA	WP	HBP	BK	PO	Α	Ε	Fld%
2022	3.98	1-1	5	5	0	0/1	0	20.1	17	13	9	7	19	79	.215	4	2	0	0	2	0	1.000



TRISTAN BISSETTA

\$ OF • L-L • 6-1 • 225 • *FR. • RS

GREENVILLE, S.C.

J.L. MANN HS

FINANCIAL MANAGEMENT

Redshirt freshman outfielder who exhibited good power during the fall ... one of the strongest players on the

 $2023\ team\ \dots$ one of the best students on the team in terms of academics.

2022 (FRESHMAN)

Redshirted ... ACC Academic Honor Roll member ... No. 109 freshman in the ACC in the preseason by Perfect Game ... played for Charlottesville in the Valley League in the summer, where he hit .185 with a homer, two doubles, three RBIs, three runs and two steals in nine games.

BEFORE CLEMSON

North-South All-Star Game selection ... region player-ofthe-year as a senior ... Greenville News Male Athlete-ofthe-Year as a senior ... lettered six times in swimming and three times in baseball at J.L. Mann High School, where he was coached by Brian Simpson.

PERSONAL

His father, Jack, played basketball at SUNY Potsdam ... majoring in financial management ... born Tristan Albert Bissetta on May 27, 2003 in Greenville, S.C.





BENJAMIN 4 BLACKWELL

***** INF • R-R • 5-11 • 190 • ^*SR. • 1VL

FAIRFAX, VA.


UNIVERSITY OF DAYTON

***** ATHLETIC LEADERSHIP

Graduate transfer from Dayton and second-year Tiger ... was the No. 9 hitter in the lineup for the first quarter of the 2022 season, but batted in the leadoff spot for the rest of the year ... a career .315 hitter with a .421 slugging percentage and .414 on-base percentage in 172 games (172 starts) over four seasons, including three at Dayton and one at Clemson ... has 28 doubles, six triples, nine homers, 95 RBIs, 148 runs, 82 walks, 30 hit-by-pitches and 34 steals.

2022 (REDSHIRT JUNIOR)

All-ACC Academic selection ... ACC Academic Honor Roll member ... hit .327 with 52 runs, 10 doubles, a triple, three homers, 33 RBIs, a .422 slugging percentage, .428 on-base percentage, 32 walks, 10 hit-by-pitches and four steals in 58 games (58 starts at shortstop) ... led the team in hit-by-pitches ... one of three Tigers to start every game at the same position ... had 20 multiple-hit games ... had a



BLACKWELL'S CAREER HIGHS

Runs	4	USC Upstate	4-12-22
Hits	4	Miami (Fla.)	3-20-22
Doubles	1	many (10)	
Home Runs	1	many (3)	
RBIs	5	Miami (Fla.)	3-20-22
Walks	3	South Carolina	3-5-22
Steals	1	many (4)	

.951 fielding percentage, committing only 11 errors in 224 chances ... committed only five errors in the last 43 games and four errors in the last 34 games ... hit a team-high .391 with runners on base and team-high .429 with runners in scoring position ... had a 10-game hitting streak from March to April ... went 1-for-2 with a homer on the first pitch of his Tiger career, two RBIs and a walk against Indiana on Feb. 18 ... went 1-for-2 with an RBI, three runs, a walk and hit-by-pitch against Indiana on Feb. 19 ... led off the 10th inning with a single, scored the walkoff run on Bryar Hawkins' sacrifice fly and had a walk and hit-by-pitch against Indiana on Feb. 20 ... went 3-for-4 with a double, four RBIs and three runs in the second game of a doubleheader against Hartford on Feb. 26 ... went 1-for-1 with two RBIs, three walks and a steal against South Carolina at Columbia, S.C. (Segra Park) on March 5 ... went 3-for-4 with a walk against Northeastern on March 12 ... went 4-for-6 with a homer, five RBIs and two runs against No. 23 Miami (Fla.) on March 20 ... went 2-for-4 with a homer, two RBIs and a walk against Coastal Carolina on March 22 ... went 3-for-3 with three runs and two walks against No. 22 NC State on April 1 ... went 3-for-4 with a walk against No. 22 NC State on April 3; was 8-for-12 (.667) with three runs and three walks in the series ... went 3-for-4 with an RBI, four runs and a walk against USC Upstate at Greenville, S.C. on April 12 ... went 2-for-6 with two runs at No. 23 Wake Forest on April 16 ... went 3-for-5 with a double and two runs at No. 23 Wake Forest on April 17 ... went 3-for-4 with a double and two runs against No. 9 Florida State on April 22 ... went 2-for-4 with two RBIs, three runs and a walk against No. 21 Georgia Tech on May 6 ... went 2-for-4 with a double, two RBIs, a run and hit-by-pitch against No. 21 Georgia Tech on May 8 ... went 3-for-5 with an RBI, two runs and a walk against College of Charleston at Columbia, S.C. on May 10 ... No. 36 shortstop in the nation in the preseason by D1Baseball.

BEFORE CLEMSON

Hit .309 with six homers, 62 RBIs, 96 runs a 30 steals in 114 games (114 starts) over three seasons (2019-21) at Dayton ... First-Team All-Atlantic 10 in 2021 ... third in the conference in runs (52) and tied for fifth in batting average (.349) in 2021 ... earned academic accolades at Dayton, where he was coached by Jayson King ... lettered multiple times in baseball at Riverdale (Md.) Baptist School, where he was coached by Ryan Terrill.

PERSONAL

Majoring in athletic leadership ... born Benjamin Samuel Blackwell on April 6, 1999 in Fort Bragg, N.C.

BLACKWELL'S CAREER STATS

										0/	/ERALL												
Year	Avg	GP-GS	AB	R	Н	2B	3B	HR	RBI	TB	SIg%	BB	HP	SO	GDP	OB%	SF	SH	SB	PO	Α	Ε	Fld%
2019*	.275	50-50	171	35	47	4	4	0	23	59	.345	19	9	46	4	.373	2	4	15-22	73	117	19	.909
2020*	.275	13-13	51	9	14	2	1	0	8	18	.353	5	1	18	0	.351	0	0	5-5	14	20	2	.944
2021*	.349	51-51	189	52	66	12	0	6	31	96	.508	26	10	49	0	.449	2	2	10-16	47	152	19	.913
2022	.327	58-58	223	52	73	10	1	3	33	94	.422	32	10	51	3	.428	4	1	4-5	64	149	11	.951
Totals	.315	172-172	634	148	200	28	6	9	95	267	.421	82	30	164	7	.414	8	7	34-48	198	438	51	.926

^{* -} Dayton

ACC REGULAR SEASON

Year	Avg	GP-GS	AB	R	Н	2B	3B	HR	RBI	TB	SIg%	BB	HP	SO	GDP	OB%	SF	SH	SB	PO	Α	Ε	Fld%
2022	.331	29-29	127	24	42	8	0	1	12	53	.417	10	3	32	2	.387	2	0	1-2	29	70	2	.980



NICK CLAYTON

YORK, S.C.

*** YORK COMPREHENSIVE HS**

PARKS, RECREATION & TOURISM MANAGEMENT

Junior righthander who was one of Clemson's top relievers in 2020 and 2021 ... was a weekend starter during the first half of 2022 ... in 78.0 innings pitched over 36 appearances (10 starts) and three seasons, he has a 7-3 record, one save and a 4.50 ERA while allowing 79 hits (.258 opponents' batting average) and 31 walks with 71 strikeouts.

2022 (REDSHIRT SOPHOMORE)

ACC Academic Honor Roll member ... had an 0-1 record and a 5.97 ERA in 12 appearances (nine starts) ... in 31.2 innings pitched, he allowed 40 hits (.301 opponents' batting average) and 15 walks with 23 strikeouts ... pitched 4.2 innings in a starting role, allowing four hits, one run and one walk with four strikeouts against South Carolina on March 6 ... pitched 4.2 innings in a starting role, allowing three hits and one earned run with two strikeouts against No. 23 Miami (Fla.) on March 20 ... pitched 3.0 innings in a starting role, allowing two hits and no earned runs with two strikeouts at No. 6 Notre Dame on April 10.

2021 (REDSHIRT FRESHMAN)

Had a 6-2 record and a 4.30 ERA in 18 appearances (one start) ... in 37.2 innings pitched, he allowed 35 hits (.241 opponents' batting average) and 12 walks with 40 strikeouts ... tied for ninth in the ACC in wins ... led the team in wins ... allowed only one steal in three attempts ... pitched 2.1 innings in relief, allowing two hits and no walks with five strikeouts to earn the win against East Tennessee State on March 2 ... pitched 1.1 perfect innings in relief against USC Upstate on March 9 ... pitched 2.1 perfect innings in relief with five strikeouts against Georgia State on March 16 ... pitched 3.0 innings in relief, allowing one hit, no runs and no walks with three strikeouts against No. 13 Virginia Tech on March 21 ... pitched 1.1 innings in relief, allowing one hit with two strikeouts to earn the win against Georgia Southern at North Augusta, S.C. on March 23 ... pitched 2.1 innings in relief, allowing one hit and no runs with two strikeouts to earn the win in the first game of a doubleheader against Boston College on March 27 ... pitched 4.0 innings in relief, allowing two hits and no runs with four strikeouts to earn the win at NC State on April 2 ... pitched 2.0 innings in relief, allowing one hit, no runs and no walks

with one strikeout against Virginia on April 11 ... pitched 1.1 innings in relief, allowing one hit and no walks with one strikeout to earn the win in the first game of a doubleheader against Wake Forest on April 25 ... pitched 4.0 innings in relief, allowing two hits, no runs and no walks with two strikeouts to earn the win against USC Upstate on May 5 ... played for Wareham in the Cape Cod League in the summer, where he had a 3.43 ERA and

15 strikeouts against five walks in 18.1 innings pitched over five appearances (four starts).

2020 (FRESHMAN)

Received a redshirt from the NCAA with the season's suspension on March 12 and cancellation due to a coronavirus (COVID-19) pandemic ... had a 1-0 record, one save and an 0.00 ERA in six relief appearances ... in 8.2 innings pitched, he allowed four hits (.143 opponents' batting average), no homers and four walks with eight strikeouts ... did not allow a steal in four attempts ... did not allow an extra-base hit ... allowed only two of his nine inherited baserunners to score ... held lefthanded batters to 0-for-12 with one walk and four strikeouts ... held opponents to 1-for-15 (.067) with runners on base, 1-for-10 with runners in scoring position and 0-for-9 with two outs ... pitched 2.0 innings in relief, allowing one hit and no runs with two strikeouts to record the save against Liberty on Feb. 15; was his first career appearance ... pitched 2.0 innings in relief, allowing two hits, no runs and no walks with three strikeouts to earn his first career win against Stony Brook on Feb. 22 ... pitched 2.1 innings in relief, allowing no hits and no earned runs with one strike-

CLAYTON'S CAREER HIGHS

Total IP	4.2	many (3)	
Scoreless IP	4.0	many (2)	
Hits	7	NC State	4-3-22
Runs	5	many (2)	
Earned Runs	4	many (2)	
Walks	5	Notre Dame	4-10-22
Strikeouts	8	Georgia Tech	5-9-21

out against Winthrop on March 11 ... No. 36 freshman in the nation in the preseason by Perfect Game ... No. 8 freshman in the ACC in the preseason by Perfect Game.

BEFORE CLEMSON

All-state selection ... region pitcher-of-the-year ... team MVP ... lettered four times in baseball at York Comprehensive High School, where he was coached by Eddie Tisdale and Tripper Crisson.

PERSONAL

His cousins, Chad and Drew, played baseball at USC Lancaster ... majoring in parks, recreation & tourism management ... born Nicholas Bryant Clayton on April 10, 2001 in York, S.C.



CLAYTON'S CAREER STATS

										OVER	ALL											
Year	ERA	W-L	APP	GS	CG	SHO/CBO	SV	IP	Н	R	ER	BB	SO	AB	O/BA	WP	HBP	BK	PO	Α	Ε	Fld%
2020	0.00	1-0	6	0	0	0/2	1	8.2	4	1	0	4	8	28	.143	1	0	0	0	0	2	.000
2021	4.30	6-2	18	1	0	0/0	0	37.2	35	21	18	12	40	145	.241	2	1	1	3	7	0	1.000
2022	5.97	0-1	12	9	0	0/0	0	31.2	40	25	21	15	23	133	.301	6	4	0	1	10	0	1.000
Totals	4.50	7-3	36	10	0	0/2	1	78.0	79	47	39	31	71	306	.258	9	5	1	4	17	2	.913

							-	ACC RE	GULA	R SEA	SON
EDA	W/I	۸DD	CS	CC	SHU/CBU	CV.	ID	ш	D	ED	DD.

Year	ERA	W-L	APP	GS	CG	SHO/CBO	SV	IP	Н	R	ER	BB	SO	AB	O/BA	WP	HBP	BK	PO	Α	Ε	Fld%
2021	4.26	3-2	12	1	0	0/0	0	25.1	28	15	12	10	25	102	.275	0	0	1	2	4	0	1.000
2022	5.54	0-0	5	4	0	0/0	0	13.0	16	10	8	9	10	55	.291	3	1	0	0	4	0	1.000
Totals	4.70	3-2	17	5	0	0/0	0	38.1	44	25	20	19	35	157	.280	3	1	1	2	8	0	1.000



TYLER CORBITT

- *** OF · R-R · 5-11 · 185 · ^*SR. · 1VL**
- **WEST COLUMBIA, S.C.**
- *** THE CITADEL**
- **# HUMAN RESOURCE DEVELOPMENT**

Graduate transfer from The Citadel and second-year Tiger who showed flashes of power ... started the 2022 season at second base, but made many starts as the DH and in the outfield ... a career .327 hitter with a .492 slugging percentage and .376 on-base percentage in 146 games (144 starts) over four seasons, including three at The Citadel and one at Clemson ... has 26 doubles, five

triples, 19 homers, 88 RBIs, 111 runs, 39 walks, 12 hit-by-pitches and 26 steals.

2022 (REDSHIRT JUNIOR)

ACC Academic Honor Roll member ... hit .290 with 39 runs, seven doubles, a triple, 11 homers, 40 RBIs, a .500 slugging percentage, .336 on-base percentage,



CORE	BITT'S	CAREER HIGH	IS
Runs	3	Winthrop	3-23-22
Hits	4	Northeastern	3-13-22
Doubles	1	many (7)	
Home Runs	2	Miami (Fla.)	3-20-22
RBIs	4	many (2)	
Walks	2	East Tennessee State	4-20-22
Steals	2	Northeastern	3-11-22

12 walks, four hit-by-pitches and six steals in 53 games (51 starts, including 22 as the DH, 16 at second base and 13 in left field) ... led the team in sacrifice bunts (3) ... had a .971 fielding percentage while playing at second base ... had 11 multiple-RBI games ... hit all 11 of his home runs in his last 35 games after hitting no homers in his first 18 games ... hit .330 with runners on base ... went 2-for-4 with a double, RBI, two runs and a steal against Hartford on Feb. 25; was 5-for-10 with a double, three RBIs and five runs in the series ... went 1-for-4 with an RBI, run, walk and team-season-high two steals against Northeastern on March 11 ... went 4-for-4 with a run against Northeastern on March 13 ... hit two two-run homers against No. 23 Miami (Fla.) on March 20 ... went 3-for-4 with two RBIs, three runs and a walk against Winthrop on March 23 ... went 1-for-3 with a two-run homer and hit-by-pitch in the second game of a doubleheader at Pittsburgh on March 25 ... went 2-for-4 with a homer, double, three RBIs, two runs and a steal at Winthrop on March 29 ... hit a homer at No. 6 Notre Dame on April 10 ... hit a sacrifice fly in the ninth inning to score the game's only run at No. 23 Wake Forest on April 15 ... went 2-for-5 with a homer, double, two RBIs and two runs at No. 23 Wake Forest on April 17 ... went 2-for-4 with a homer and three RBIs against Presbyterian on April 26 ... went 2-for-3 with a homer, triple and four RBIs against No. 22 Wofford on April 27 ... went 1-for-3 with a homer, three RBIs and a walk at No. 10 Louisville on April 30 ... went 2-for-5 with a homer, two RBIs and two runs at No. 10 Louisville on May 1 ... went 2-for-4 with a two-run homer at No. 9 Virginia on May 13 ... went 2-for-4 with two runs and a steal against Boston College on May 19 ... No. 29 second baseman in the nation in the preseason by D1Baseball.

BEFORE CLEMSON

Hit .347 with eight homers, four triples, 19 doubles, 48 RBIs, 72 runs and 20 steals in 93 games (93 starts) over three seasons (2019-21) at The Citadel, where he was coached by Tony Skole ... All-SoCon Freshman selection in 2019 ... region MVP as a senior at Airport High School ... two-time all-state and four-time all-region selection ... hit .412 with school records for hits, total bases and doubles as a senior ... hit .402 with a school-record total for extra-base hits as a junior ... hit .342 as a sophomore ... batted .432 as a freshman ... graduated No. 4 in his class ... lettered four times in baseball at Airport High School, where he was coached by Tim Perry.

PERSONAL

Majoring in human resource development ... born Tyler Justin Corbitt on Oct. 21, 1999 in Lexington, S.C.

									CORB	ITT'S	CARE	ER S	TATS										
	OVERALL																						
Year	Avg	GP-GS	AB	R	Н	2B	3B	HR	RBI	TB	SIg%	BB	HP	SO	GDP	OB%	SF	SH	SB	PO	Α	Ε	Fld%
2019*	.333	54-54	207	35	69	15	1	1	22	89	.430	11	5	33	3	.376	3	3	9-12	102	121	14	.941
2020*	.349	16-16	63	16	22	1	2	2	10	33	.524	8	1	12	1	.413	3	0	4-4	27	30	1	.983
2021*	.376	23-23	93	21	35	3	1	5	16	55	.591	8	2	16	2	.433	1	0	7-7	34	57	2	.978
2022	.290	53-51	200	39	58	7	1	11	40	100	.500	12	4	44	1	.336	4	3	6-6	52	39	3	.968
Totals	.327	146-144	563	111	184	26	5	19	88	277	.492	39	12	105	7	.376	11	6	26-29	215	247	20	.959
* - The C	itadel																						

ACC REGULAR SEASON

Year	Avg	GP-GS	AB	R	Н	2B	3B	HR	RBI	TB	SIg%	BB	HP	S0	GDP	OB%	SF	SH	SB	PO	Α	Ε	Fld%
2022	.230	26-26	100	17	23	3	0	8	21	50	.500	5	2	25	0	.275	2	2	1-1	22	7	2	.935



JOSH DAVIS 53

⋘ RHP • R-R • 6-0 • 210 • FR. • RS

GOOSE CREEK, S.C.

STRATFORD HS

ELEMENTARY EDUCATION

Redshirt freshman righthander who will compete for innings out of the bullpen during the 2023 season \dots

one of the best students on the 2023 team in terms of academics.

2022 (FRESHMAN)

Redshirted ... ACC Academic Honor Roll member.

BEFORE CLEMSON

North-South All-Star Game selection ... all-region during his sophmore and senior seasons ... all-state and all-region in football during his senior season ... lettered five times in baseball and two times in football at Stratford High School, where he was coached by Brandon Beckman.

PERSONAL

His father, Jon, played football at Catawba ... his mother, Lynette, played field hockey at Catawba ... his brother, J.D. played baseball at The Citadel (2017-19) and Nicholls (2021) ... majoring in elementary education ... born Joshua Robert Davis on April 12, 2002 in Mount Pleasant, S.C.





JAY DILL

**** RHP · R-R · 6-5 · 250 · SO. · 1VL**

SOLUTION, TENN.

BAYLOR SCHOOL

PRE-BUSINESS

Sophomore righthander who was one of the team's top long relievers in 2022 ... No. 93 sophomore in the nation in the preseason by Perfect Game ... No. 24 ACC prospect for the 2024 draft in the preseason by Perfect Game.

2022 (FRESHMAN)

Had a 2-2 record, one save and a 5.45 ERA in 28 appearances (one start) ... in 38.0 innings pitched, he allowed 36 hits (.257 opponents' batting average) and 19 walks with 41 strikeouts ... tied for ninth in the ACC in appearances ... did not allow a steal in five attempts ... was 2-2 with one save, a 3.82 ERA, .248 opponents' batting average and 41 strikeouts in his 27 relief appearances ... was 2-0 with a 2.70 ERA and 25 strikeouts against seven walks in 20.0 innings pitched over 16 relief appearances at home ... had a 2.57 ERA

and .203 opponents' batting average after the fifth inning ... pitched 2.0 innings in relief, allowing two hits, no runs and no walks with two strikeouts against Indiana on Feb. 20 ... pitched 1.0 innings in relief, allowing one hit, no runs and no walks with one strikeout to record his first career save against Michigan State at Greenville, S.C. on March 9 ... pitched 2.0 hitless and scoreless innings in relief with one strikeout against Georgia State on March 15 ... pitched 2.0 hitless and scoreless innings in relief with three strikeouts at No. 10 Georgia on April 19 ... pitched 1.2 innings in relief, allowing no earned runs and no walks with four strikeouts against No. 9 Florida State on April 22 ... pitched 1.1 innings in relief, allowing no runs and no walks with two strikeouts against No. 9 Florida State on April 24 ... pitched 2.0 innings in relief, allowing no hits, no runs and no walks with one strikeout

DI	LL'S CA	REER HIGHS	
Total IP	3.0	Louisville	5-1-22
Scoreless IP	2.0	many (4)	
Hits	6	Louisville	5-1-22
Runs	7	Wake Forest	4-16-22
Earned Runs	7	Wake Forest	4-16-22
Walks	4	Wake Forest	4-16-22
Strikeouts	4	Florida State	4-22-22


to earn his first career win against No. 22 Wofford on April 27 ... pitched 2.0 innings in relief, allowing two hits with three strikeouts to earn the win against No. 21 Georgia Tech on May 8 ... pitched 2.2 innings in relief, allowing one hit and no walks with three strikeouts in the second game of a doubleheader at No. 9 Virginia on May 15 ... No. 190 freshman in the nation in the preseason by Perfect Game ... No. 17 freshman in the ACC in the preseason by D1Baseball ... No. 42 freshman in the ACC in the preseason by Perfect Game.

BEFORE CLEMSON

All-state selection as an outfielder ... three-time state champion ... lettered four times in baseball and two times in basketball at Baylor School, where he was coached by Greg Elie.

PERSONAL

His father, Jim, played baseball at Kentucky ... his sister, Abbie, competed in track & field at Mississippi State ... his brother-in-law, Wes Rea, played baseball at Mississippi State ... majoring in pre-business ... born James Francis Dill III on Nov. 19, 2002 in Dayton, Tenn.



									OILL'S	CAR	EER S	TATS										
	OVERALL																					
Year	ERA	W-L	APP	GS	CG	SHO/CBO	SV	IP	Н	R	ER	BB	SO	AB	O/BA	WP	HBP	BK	PO	Α	Ε	Fld%
2022	5.45	2-2	28	1	0	0/0	1	38.0	36	26	23	19	41	140	.257	7	8	1	3	4	2	.778
									ACC RE	GULA	R SEA	SON										
Year	ERA	W-L	APP	GS	CG	SHO/CBO	SV	IP	Н	R	ER	BB	SO	AB	O/BA	WP	HBP	BK	PO	Α	Ε	Fld%
2022	7.23	1-1	12	1	0	0/0	0	18.2	20	18	15	13	19	70	.286	4	4	1	2	1	2	.600



CHAD FAIREY

11

Runs	3	Boston College	3-7-20
Hits	3	many (2)	
Doubles	1	many (4)	
Home Runs	1	many (5)	
RBIs	5	Hartford	(1)2-26-22
Walks	4	Indiana	2-20-22
Steals	1	Winthrop	3-29-22

FAIREY'S CAREER HIGHS

 OF/1B • L-R • 6-2 • 220 • ^**JR. • 3VL

GREENWOOD, S.C.

*** NINETY SIX HS**

*** PARKS, RECREATION & TOURISM MANAGEMENT**

Junior outfielder and first baseman who is a two-time ACC Academic Honor Roll member ... a career .213 hitter with a .320 slugging percentage and .379 on-base percentage in 75 games (52 starts) over three active seasons ... has four doubles, five homers, 30 RBIs, 30 runs, 44 walks, four hit-by-pitches and a steal ... fourth in Tiger history in walks per at-bat (one every 4.05).

2022 (DOUBLE REDSHIRT SOPHOMORE)

ACC Academic Honor Roll member ... hit .235 with 16 runs, three doubles, a homer, 17 RBIs, a .306 slugging percentage, .398 on-base percentage, 20 walks, three hit-by-pitches and a steal in 33 games (26 starts, including 22 in left field, two in right field and two as the DH) ... was 2-for-4 with two RBIs as a pinch-hitter ... had four walks against Indiana on Feb. 20; had three runs, seven walks, a hit-by-pitch and .667 on-base percentage in the series ... went 3-for-5 with a homer, five RBIs and two runs in the first game of a doubleheader against Hartford on Feb. 26 ... went 2-for-4 with a double, two RBIs and a run in the second game of a doubleheader at Pittsburgh on March 25 ... went 2-for-3 with two RBIs, two runs and a walk against No. 22 NC State on April 1 ... hit a pinch-hit, two-run single against Boston College on May 19.

2021 (REDSHIRT SOPHOMORE)

Redshirted while recovering from an injury ... played for Strasburg in the Valley League in the summer, where he hit .326 with 11 doubles, a triple, 11 homers, 41 RBIs, 40 runs and 14 steals in 41 games; Valley League All-Star Game selection.

2020 (SOPHOMORE)

Received a redshirt from the NCAA with the season's suspension on March 12 and cancellation due to a coronavirus (COVID-19) pandemic ... ACC Academic Honor Roll member ... hit .233 with four runs, a double, homer, three RBIs, a .367 slugging percentage, .351 onbase percentage and six walks in 12 games (nine starts, including five in left field and four at first base) ... tied for the team lead in sacrifice bunts (1) ... Clemson had a 9-0 record in his nine starts ... was 7-for-16 (team-high .438) with a team-high .524 on-base percentage in six

games (five starts) in March ... went 3-for-5 with a homer and team-season-high three runs against Boston College on March 7 ... went 2-for-4 with an RBI, a walk and a walkoff single in the 11th inning against

Winthrop on March 11.

2019 (FRESHMAN)

Hit .175 with 10 runs, three homers, 10 RBIs, a .366 on-base percentage, 18 walks and a hit-by-pitch in 30 games (17 starts, including nine in left field and eight as the DH) ... started the season 0-for-24. but was 11-for-39 (.282) with three homers, 10 RBIs and a .417 onbase percentage in the last 12 games (11 starts)... hit a pinch-hit, run-scoring single against Gardner-Webb on May 4; was his first career hit ... went 2-for-5 with his first career homer, four RBIs and two runs against The Citadel on May 8 ... hit a homer at No. 16 NC State on May 10 ... went 2-for-4 with an RBI and a walk at No. 16 NC State on May 11 ... went 1-for-3 with a two-run homer and walk against Wake Forest on May 18 ... No. 123 freshman in the ACC in the preseason by Perfect Game ... played for Wilmington in the Coastal Plain League in the summer, where he hit .262 with two doubles, four homers, 25 RBIs, 17 runs and eight steals in 37 games.

BEFORE CLEMSON

North-South All-Star Game selection ... three-time all-state and four-time all-region ... team MVP as a junior and senior ... member of the state champion-ship team during his freshman season ... member of the region championship team as a freshman, sophomore and senior ... lettered four times in baseball and two times in football at Ninety Six High School, where he was coached by Chad Ellis.

PERSONAL

His father, Clint, played baseball at Western Carolina from 1986-89 under former Clemson Head Coach Jack Leggett ... his uncle, Burke, played baseball at Clemson from 1985-88; hit .291 in 121 career games ... his grandfather, Jim, played six MLB seasons with the Los Angeles Dodgers (1968,73) and Montreal Expos (1969-72) ... graduated May 12, 2022 with a degree in parks, recreation & tourism management ... born Charles Burke Fairey on Feb. 20, 2000 in Greenwood, S.C.



									FAIR	EY'S (CAREE	R ST	ATS										
	OVERALL Year Avg GP-GS AB R H 2B 3B HR RBI TB SIg% BB HP SO GDP OB% SF SH SB PO A E FId%																						
Year	Avg	GP-GS	AB	R	Н	2B	3B	HR	RBI	TB	SIg%	BB	HP	S0	GDP	OB%	SF	SH	SB	PO	Α	Ε	Fld%
2019	.175	30-17	63	10	11	0	0	3	10	20	.317	18	1	23	0	.366	0	0	0-0	17	0	1	.944
2020	.233	12-9	30	4	7	1	0	1	3	11	.367	6	0	9	0	.351	1	1	0-0	39	0	3	.929
2022	.235	33-26	85	16	20	3	0	1	17	26	.306	20	3	29	1	.398	0	2	1-1	26	0	0	1.000
Totals	.213	75-52	178	30	38	4	0	5	30	57	.320	44	4	61	1	.379	1	3	1-1	82	0	4	.953
									ACC	REGI	ULAR S	EASO	N										
Year	Avg	GP-GS	AB	R	Н	2B	3B	HR	RBI	TB	SIg%	BB	HP	S0	GDP	OB%	SF	SH	SB	PO	Α	Ε	Fld%
2019	.214	15-7	28	3	6	0	0	2	5	12	.429	8	0	12	0	.389	0	0	0-0	5	0	0	1.000
2020	.333	3-3	9	3	3	0	0	1	2	6	.667	2	0	3	0	.417	1	1	0-0	6	0	0	1.000
2022	.227	11-7	22	4	5	1	0	0	7	6	.273	3	1	8	0	.346	0	1	0-0	9	0	0	1.000
Totals	.237	29-17	59	10	14	1	0	3	14	24	.407	13	1	23	0	.378	1	2	0-0	20	0	0	1.000



REED GARRIS

15

WIL	IIIII (MILLI III III	
Runs	3	Boston College	5-21-22
Hits	2	Boston College	5-21-22
Doubles	0		
Home Runs	1	Boston College	5-21-22
RBIs	2	Boston College	5-21-22
Walks	1	many (2)	
Steals	0		

GARRIS' CARFER HIGHS

13.0 innings pitched over seven appearances (two starts); North Division All-Valley League selection.

常 RHP · R-R · 5-11 · 225 · S0. · 1VL

MOUNT PLEASANT, S.C.

WANDO HS

***** PARKS, RECREATION & TOURISM MANAGEMENT

Sophomore righthander who was the third-string catcher most of the 2022 season, but was thrust into action late in the season due to injuries to Cooper Ingle and Jonathan French.

2022 (FRESHMAN)

Hit .231 with five runs, a homer, three RBIs, a .462 slugging percentage, .412 on-base percentage, two walks and two hit-by-pitches in seven games (four starts at

catcher) ... hit a run-scoring single for his first career hit and RBI and added a run and walk in his first career start against Boston College on May 20 ... went 2-for-2 with his first career homer, two RBIs, three runs, a walk and hit-by-pitch against Boston College on May 21 ... No. 110 freshman in the ACC in the preseason by Perfet Game ... played for Strasburg in the Valley League in the summer, where he hit .276 with a double, six RBIs and five runs in 13 games; was 1-1 with a 4.15 ERA and 18 strikeouts in

BEFORE CLEMSON

North-South All-Star Game selection ... Coastal Invitational Tournament MVP during his junior season ... three-time all-state selection ... four-time all-region selection ... lettered four times in baseball and one time in football at Wando High School, where he was coached by Dirk Thomas.

PERSONAL

His mother, Adrienne, played basketball at Wooster ... majoring in parks, recreation & tourism management ... born Kaden Reed Garris on Oct. 18, 2002 in Mount Pleasant, S.C.



	GARRIS' CAREER STATS																						
	OVERALL																						
Year	ear Avg GP-GS AB R H 2B 3B HR RBI TB SIg% BB HP SO GDP OB% SF SH SB PO A E Fid%															Fld%							
2022	.231	7-4	13	5	3	0	0	1	3	6	.462	2	2	4	1	.412	0	0	0-0	50	3	0	1.000
									ACC	REGI	JLAR S	EASO	N										
Year	Avg	GP-GS	AB	R	Н	2B	3B	HR	RBI	TB	SIg%	BB	HP	SO	GDP	OB%	SF	SH	SB	PO	Α	Ε	Fld%
2022	.429	3-2	7	4	3	0	0	1	3	6	.857	2	1	3	1	.600	0	0	0-0	24	2	0	1.000



AUSTIN GORDON

常 RHP • R-R • 6-4 • 200 • S0. • 1VL

WANTLE BEACH, S.C. WAYRTLE BEACH HS

SPORTS COMMUNICATION

Sophomore righty who saw limited action in the first half of 2022, but became one of the team's top relievers late in the season ... No. 40 sophomore in the nation in the preseason by Perfect Game ... No. 14 ACC prospect for the 2024 draft in the preseason by Perfect Game.

2022 (FRESHMAN)

Had a 1-0 record, two saves and a 5.14 ERA in 17 relief appearances ... in 28.0 innings pitched, he allowed 25 hits (.229 opponents' batting average) and nine walks with 31 strikeouts \dots was 1-0 with two saves, a 3.44 ERA, .203 opponents' batting average and 22 strikeouts against two walks in 18.1 innings pitched over 10 relief appearances in ACC regular-season games ... allowed only one of his seven inherited baserunners to score ... had a 3.00 ERA, .189 opponents' batting average and 26 strikeouts against six walks after the fifth inning ... pitched 3.0 innings in relief, allowing one hit and no earned runs with two strikeouts against Coastal Carolina on March 22 ... pitched 2.0 innings in relief, allowing one hit, no runs and no walks in the first game of a doubleheader at Pittsburgh on March 25 ... pitched 3.0

GOR	DON'S	CAREER HIGH	S
Total IP	3.1	Boston College	5-20-22
Scoreless IP	3.1	Boston College	5-20-22
Hits	4	Virginia Tech	5-26-22
Runs	6	Virginia Tech	5-26-22
Earned Runs	6	Virginia Tech	5-26-22
Walks	3	Coastal Carolina	3-22-22
Strikeouts	7	Boston College	5-20-22

innings in relief, allowing three hits and one walk with three strikeouts to earn his first career win against No. 21 Georgia Tech on May 7 ... pitched 3.0 innings in relief, allowing one hit, no runs and no walks with four strikeouts to record his first career save in the first game of a doubleheader at No. 9 Virginia on May 15 ... pitched 3.1 perfect innings in relief with seven strikeouts to record the save against Boston College on May 20 ... No. 167 freshman in the ACC in the preseason by Perfect Game.

BEFORE CLEMSON

North-South All-Star Game selection ... lettered five times in baseball at Myrtle Beach High School, where he was coached by Tim Christy.

PERSONAL

Majoring in sports communication ... born Austin Michael Gordon on June 14, 2003 in Myrtle Beach, S.C.



	GORDON'S CAREER STATS																					
	OVERALL																					
Year	ERA	W-L	APP	GS	CG	SHO/CBO	SV	IP	Н	R	ER	BB	SO	AB	O/BA	WP	HBP	BK	PO	Α	Ε	Fld%
2022	5.14	1-0	17	0	0	0/0	2	28.0	25	19	16	9	31	109	.229	1	2	0	0	0	0	
									ACC RE	GULA	R SEA	SON										
Year	ERA	W-L	APP	GS	CG	SHO/CBO	SV	IP	Н	R	ER	BB	SO	AB	O/BA	WP	HBP	BK	PO	Α	Ε	Fld%
2022	3.44	1-0	10	0	0	0/0	2	18.1	14	9	7	2	22	69	.203	0	1	0	0	0	0	



CADEN GRICE

31

RBIs

Walks

Steals

WILL	OL J VI	MLLM IIIWIK	
Total IP	5.0	Duke	5-22-21
Scoreless IP	5.0	Duke	5-22-21
Hits	6	USC Upstate	3-9-21
Runs	5	USC Upstate	3-9-21
Earned Runs	5	USC Upstate	3-9-21
Walks	3	Cincinnati	2-21-21
Strikeouts	8	Duke	5-22-21
Runs	3	many (5)	
Hits	4	many (2)	
Doubles	1	many (20)	
Home Runs	3	Louisville	4-30-21

Louisville

many (2)

many (8)

4-30-21

GRICE'S CARFER HIGHS

\$\text{LHP}/1B \cdot L-L \cdot 6-6 \cdot 250 \cdot JR. \cdot 2VL

GREER, S.C.

*** RIVERSIDE HS**

*** PARKS, RECREATION & TOURISM MANAGEMENT**

Junior lefty and first baseman who was the team's top power hitter and run producer as a freshman in 2021 ... hits for power to all fields ... in 16.0 innings pitched over 12 appearances (three starts) and two seasons, he has a 2-1 record and 5.62 ERA while allowing 14 hits (.237 opponents' batting average) and 13 walks with 21 strikeouts ... a career .277 hitter with a .528 slugging percentage and .390 on-base percentage in 109 games (109 starts) over two seasons ... has 20 doubles, a triple, 27 homers, 93 RBIs, 85 runs, 64 walks, 14 hit-by-pitches and eight steals ... No. 79 junior in the nation in the preseason by Perfect Game ... No. 17 ACC prospect for the 2023 draft in the preseason by Perfect Game.

2022 (SOPHOMORE)

Golden Spikes Award Watch List member ... hit .244 with 45 runs, 11 doubles, 12 homers, 40 RBIs, a .453 slugging percentage, .360 on-base percentage, 36 walks, five hit-by-pitches and six steals in 58 games (58 starts, including 38 in right field, 14 in center field, four at first base and two as the DH) ... had a 2-0 record and 3.00 ERA in seven relief appearances ... in 6.0 innings pitched, he allowed four hits (.190 opponents' batting average), no homers and seven walks with seven strikeouts ... one of three Tigers to start every game ... had 10 multiple-RBI games ... Clemson had a 10-0 record in games he hit a homer ... had a 13-game hitting streak, which included the last eight games of 2021 and the first five games of 2022 ... went 2-for-3 with a homer, three RBIs, a walk and pitched a scoreless 10th inning with one strikeout to earn his first career win against Indiana on Feb. 20: was 6-for-12 with a homer, six RBIs, four runs, four walks, a .588 on-base percentage and win on the mound in the series: named John Olerud Two-Way Player-of-the-Week ... went 2-for-5 with two homers and three RBIs at No. 23 Wake Forest on April 17 ... went 3-for-4 with two homers, a double and six RBIs against No. 21 Georgia Tech on May 7 \dots played for Chatham in the Cape Cod League in the summer, where he hit .213 with four homers, seven doubles, 11 RBIs and 14 runs in 40 games; was 0-0 with an 0.00 ERA and 13 strikeouts in 10.2 innings pitched over four appearances (one start); Cape Cod League All-Star Game selection.

2021 (FRESHMAN)

Golden Spikes Award Watch List member ... first-team freshman All-American by D1Baseball and Perfect Game ... freshman All-American by Collegiate Baseball ... second-team freshman All-American by Baseball America and NCBWA ... Second-Team All-ACC selection (first baseman) ... All-ACC Freshman selection ... won the Mitchell Award, given to the team's most valuable player ... hit .317 with 40 runs, nine doubles, a triple, 15 homers, 53 RBIs, a .618 slugging percentage, .427 on-base percentage, 28 walks, nine hit-by-pitches and two steals in 51 games (51 starts, including 28 at first base, 22 as the DH and one in right field) ... had an 0-1 record and a 7.20 ERA in five appearances (three starts) ... in 10.0 innings pitched, he allowed 10 hits (.263 opponents' batting average), no homers and six walks with 14 strikeouts ... tied for fifth in the ACC in RBIs, tied for seventh in homers and 10th in slugging percentage ... led the team in runs, homers, RBIs, total bases (115), slugging percentage, on-base percentage and multiple-RBI games (14) ... tied for the team lead in starts (52) and two-out RBIs (19) ... had 17 multiple-hit games ... named one of 12 national players-of-the-week by Collegiate Baseball on March 8 for his four games from March 2-7; was 6-for-13 (.462) with four homers, six RBIs, seven runs and four walks in four games ... named ACC Player-of-the-Week on March 29 and NCBWA National Hitter-of-the-Week on March 30 for his four games from March 23-27; was 9-for-18 (.500) with five runs, three doubles, a triple, homer, 13 RBIs, a .944 slugging percentage and .571 on-base percentage ... named one of 11 national players-of-the-Week by

Collegiate Baseball and ACC Player-of-the-Week on May 3 as well as national player-of-the-week by D1Baseball and Perfect Game on May 4 for his three games against No. 4 Louisville from April 30 to May 2; was 9-for-13 (.692) with four homers, a double, 12 RBIs, seven runs, a 1.692 slugging percentage and .750 on-base percentage ... went 2-for-4 with two homers and three RBIs against East Tennessee State on March 2 ... went 4-for-6 with a double, triple, seven RBIs and two runs at Boston College on March 26; his two-out, two-run triple in the seventh inning gave Clemson the lead for good ... hit a teamseason-high and school-record-tying three homers with a team-season-high eight RBIs against No. 4 Louisville on April 30; became the 15th Tiger to hit three homers in a game; most RBIs by a Tiger since 2006 ... pitched 5.0 innings in a starting role, allowing one hit, no runs and one walk with eight strikeouts against Duke on May 22 ... went 2-for-5 with two homers and three RBIs against Louisville in the ACC Tournament on May 25; tied the Tiger record for homers in an ACC Tournament game ... played for Chatham in the Cape Cod League in the summer, where he hit .250 with two homers, three RBIs and seven runs in nine games ... played for the USA Collegiate National Team in the summer.

BEFORE CLEMSON

No. 218 player in the nation by Perfect Game ... No. 25 lefty in the nation by Perfect Game ... No. 5 player in South Carolina by Perfect Game ... No. 2 lefthander in South Carolina by Perfect Game ... three-time all-state selection ... South Carolina Gatorade Player-of-the-Year as a senior ... lettered four times in baseball at Riverside High School, where he was coached by Michael Pettit.

PERSONAL

Majoring in parks, recreation & tourism management \dots born Caden Bradley Grice on June 15, 2002 in Greer S.C.

	GRICE'S CAREER STATS																						
	OVERALL ear ERA W-L APP GS CG SHO/CBO SV IP H R ER BB SO AB O/BA WP HBP BK PO A E FId%																						
Year	ERA	W-L	APP	GS	CG	SHO/CBO	SV	IP		Н	R	ER	BB	SO.	AB	O/BA	WF	HBP	BK	PO	Α	Ε	Fld%
2021	7.20	0-1	5	3	0	0/0	0	10.0		10	8	8	6	14	38	.263	C) 1	1	205	16	2	.991
2022	3.00	2-0	7	0	0	0/0	0	6.0		4	3	2	7	7	21	.190	1	. 0	0	150	4	4	.975
Totals	5.63	2-1	12	3	0	0/0	0	16.0		14	11	10	13	21	59	.237	1	. 1	1	355	20	6	.984
Year	Avg	GP-GS	AB	R		Н 2В	3B	HR	RBI	ТВ	SIg%	В	в нр	so	GDP	OB%	SF	SH	SB	PO	Α	E	Fld%
2021	2021 .317 51-51 186 40 59 9 1 15 53 115 .618 28 9 74 1 .427 2 0 2-3 205 16 2 .991																						
2022	.244	58-58	225	45	5	5 11	0	12	40	102	.453	3	6 5	97	2	.360	1	0	6-7	150	4	4	.975
Totals	.277	109-109	411	85	11	4 20	1	27	93	217	.528	e	4 14	171	3	.390	3	0	8-10	355	20	6	.984
									AC	C REG	ULAR	SEA	SON										
Year	ERA	W-L	APP	GS	CG	SHO/CBO	SV	IP		Н	R	ER	BB	SO	AB	O/BA	WF	НВР	BK	PO	Α	Ε	Fld%
2021	1.50	0-0	2	1	0	0/0	0	6.0		1	1	1	3	10	19	.053	(0	1	150	14	2	.988
2022	6.75	0-0	2	0	0	0/0	0	1.1		1	2	1	1	2	5	.200	C	0	0	71	1	3	.960
Totals	2.45	0-0	4	1	0	0/0	0	7.1		2	3	2	4	12	24	.083	C	0	1	221	15	5	.979
Year	Avg	GP-GS	AB	R		Н 2В	3B	HR	RBI	ТВ	SIg%	В	в нр	so	GDP	OB%	SF	SH	SB	РО	Α	Ε	Fld%
2021	.338	36-36	136	29	4	6 7	1	10	39	85	.625	2	2 6	55	0	.451	0	0	1-2	150	14	2	.988
2022	.264	29-29	110	22	2	9 8	0	6	22	55	.500	1	.5 2	47	1	.362	0	0	1-1	71	1	3	.960
Totals	.305	65-65	246	51	7	5 15	1	16	61	140	.569	3	87 8	102	1	.412	0	0	2-3	221	15	5	.979



NICK HOFFMANN

CENTERVILLE, OHIO

CENTERVILLE HS

MANAGEMENT

Junior righthander who is a two-time ACC Academic Honor Roll member ... was a long reliever as a freshman and became one of the team's most valuable pitchers in 2021 as both a starter and reliever ... in 112.1 innings pitched over 42 appearances (13 starts) and three seasons, he has a 9-8 record, four saves and a 4.81 ERA while allowing 130 hits (.289 opponents' batting average) and 17 walks with 88 strikeouts ... has only thrown one wild pitch in his career ... first in Tiger history in strikeout-to-walk ratio (5.18) and first in walks per nine innings pitched (1.36).

2022 (REDSHIRT SOPHOMORE)

Had a 3-6 record and 6.40 ERA in 18 appearances (nine starts) ... in 52.0 innings pitched, he allowed 71 hits (.332 opponents' batting average) and 12 walks with 37 strikeouts ... pitched 5.0 innings in a starting role, allowing three hits and one walk with six strikeouts to earn the win in the second game of a doubleheader against Hartford on Feb. 26 ... pitched 5.0 innings in a starting role, allowing five hits, no earned runs and no walks with one strikeout to earn the win against South Carolina at Columbia, S.C. (Segra Park) on March 5 ... pitched 7.0 innings in a starting role, allowing seven hits and one walk with four strikeouts to earn the win against Northeastern on March 12 ... pitched 6.1 innings in relief, allowing two runs and one walk with three strikeouts at No. 23 Wake Forest on April 16 ... played for Wareham in the Cape Cod League in the summer, where he was 2-0 with a 3.60 ERA and four strikeouts against no walks in 10.0 innings pitched over three appearances (one start).

2021 (REDSHIRT FRESHMAN)

Won the Stowe Award, given to the team's most valuable pitcher ... All-ACC Academic selection ... ACC Academic Honor Roll member ... had a 4-1 record, four saves and a 3.83 ERA in 17 appearances (four starts) ... in 49.1 innings pitched, he allowed 49 hits (.255 opponents' batting average) and five walks with 40 strikeouts ... second in Tiger history in strikeout-to-walk ratio (8.00) and second in walks per nine innings pitched (0.91) ... tied for third in the ACC in complete games (1) \dots led the team in complete games and saves ... allowed only one steal ... was 3-1 with four saves, a 2.77 ERA, .216 opponents'

batting average and 23 strikeouts against three walks in 26.0 innings pitched over 13 relief appearances ... had a 3-0 record, four saves, a 1.83 ERA, .208 opponents' batting average and 17 strikeouts against no walks in 19.2 innings pitched over 10 appearances (one start) at home ... in 9.2 innings pitched after the eighth inning, he allowed six hits (.176 opponents' batting average), two runs (1.86 ERA) and no walks with eight strikeouts ... pitched 2.1 perfect innings in relief to earn the win against Cincinnati on Feb. 21 ... pitched 2.0 innings in relief, allowing one hit, no runs and no walks with two strikeouts to earn the win against Georgia State on March 16 ... pitched a team-season-high 9.0 innings in a starting role, allowing six hits, two runs and no walks with seven strikeouts to earn the win in the second game of a doubleheader against Boston College on March 27; threw just 111 pitches; was his first career start; pitched the first complete game by a Tiger since 2017 ... pitched 5.0 innings in a starting role, allowing three hits and one walk with one strikeout at No. 25 Miami (Fla.) on April 18 ... pitched 1.2 innings in relief, allowing one hit, no runs and no walks with three strikeouts to record his first career save against Wake Forest on April 23 ... pitched 3.1 perfect innings in relief to earn the win in the second game of a doubleheader against Wake Forest on April 25 ... pitched 1.0 innings in relief, allowing no runs and no walks to record the save against No. 4 Louisville on May 1 ... pitched 2.0 innings in relief, allowing one hit, no runs and no walks with four strikeouts to record the save against USC Upstate on May 5 ... pitched 1.2 innings in relief, allowing one hit, no runs and no walks with one strikeout to record the save against No. 16 South Carolina on May 11.

2020 (FRESHMAN)

Received a redshirt from the NCAA with the season's suspension on March 12 and cancellation due to a coronavirus (COVID-19) pandemic ... ACC Academic Honor Roll member ... had a 2-1 record and 1.64 ERA in seven relief appearances ... in 11.0 innings pitched, he allowed 10 hits (.227 opponents' batting average), no homers and no walks with $11\ \text{strikeouts}\ \dots\ \text{held}$ opponents to a .158 batting average with runners on base, 0-for-11 with runners in scoring position and .176 batting average with

110		INN'S (n IIIA	ПO
1000	13341	1010	3 11:433		: 1/1
		1111 -	77-111		10

Total IP	9.0	Boston College	(1)3-27-21
Scoreless IP	3.1	Wake Forest	(2)4-25-21
Hits	12	NC State	4-2-21
Runs	6	many (2)	
Earned Runs	6	many (2)	
Walks	3	many (2)	
Strikeouts	7	Boston College	(1)3-27-21

two outs ... pitched 3.0 innings in relief, allowing two hits, no runs and no walks with three strikeouts to earn the win against Furman on Feb. 19; was his first career appearance ... pitched 2.1 innings in relief, allowing two hits, no runs and no walks with two strikeouts against Boston College on March 7 ... pitched a perfect 11th inning to earn the win against Winthrop on March 11.

BEFORE CLEMSON

All-state selection as a junior and senior ... lettered four times in baseball at Centerville High School, where he was coached by Jason Whited.

PERSONAL

His sister, Grace, was a swimmer at Miami (Ohio) in 2015 and 2016 ... majoring in management ... born Nicholas Michael Hoffmann on June 2, 2000 in Centerville, Ohio.



HOFFMANN'S CAREER STATS OVERALL SHO/CBO ΙP FRA W-I GS CG FR RR SO ΔR O/RA WP HRP Fld% 2020 1.64 2-1 0/2 11 44 .227 0 1.000 192 3.83 4-1 4 0/0 4 49 1 49 40 255 2022 6 40 3-6 18 9 Ω/Ω 0 52.0 71 38 37 12 37 214 332 0 909 4.81 112.1 130 61 450 ACC DECIII AD SEASON

	ACC REGULAR SEASON																					
Year	ERA	W-L	APP	GS	CG	SHO/CBO	SV	IP	Н	R	ER	BB	SO	AB	O/BA	WP	HBP	BK	PO	Α	Ε	Fld%
2020	0.00	0-0	1	0	0	0/0	0	2.1	2	0	0	0	2	9	.222	0	0	0	0	0	0	
2021	4.31	2-1	12	4	1	0/0	2	39.2	44	19	19	5	31	157	.280	1	1	0	1	0	0	1.000
2022	7.57	0-5	10	4	0	0/0	0	27.1	46	23	23	6	20	118	.390	0	6	0	1	6	1	.875
Totals	5.45	2-6	23	8	1	0/0	2	69.1	92	42	42	11	53	284	.324	1	7	0	2	6	1	.889



ROB HUGHES

48

Total IP	3.2	Boston College	3-26-21
Scoreless IP	2.2	Georgia	3-30-21
Hits	5	NC State	4-4-21
Runs	2	many (5)	
Earned Runs	2	many (3)	
Walks	2	many (3)	
Strikeouts	6	Boston College	3-26-21

HUGHES' CAREER HIGHS

***** RHP • R-R • 6-2 • 260 • **JR. • 1VL

* ROCK HILL, S.C.

FURMAN UNIVERSITY

COMPUTER SCIENCE

Junior righthander who is a two-time ACC Academic Honor Roll member ... transfer from Furman, who dis-

continued its program after the 2020 season ... in 91.0 innings pitched over 44 appearances (eight starts) and

three active seasons, including two at Furman and one at Clemson, he has an 8-3 record, three saves and a 4.25 ERA while allowing 84 hits (.245 opponents' batting average) and 46 walks with 77 strikeouts.

2022 (REDSHIRT JUNIOR)

Redshirted \dots ACC Academic Honor Roll member \dots suffered an arm injury and missed the season.

2021 (REDSHIRT SOPHOMORE)

ACC Academic Honor Roll member ... had a 1-0 record and 4.24 ERA in 17 appearances (one start) ... in 23.1 innings pitched, he allowed 20 hits (.222 opponents' batting average) and 12 walks with 23 strikeouts ... pitched 1.2 innings in relief, allowing one hit and no earned runs with two strikeouts against Georgia Southern at North Augusta, S.C. on March 23 ... pitched 3.2 innings in relief, allowing two hits and one earned run with six strikeouts at Boston College on March 26 ... pitched 2.2 innings in relief, allowing one hit, no runs and no walks with four strikeouts against No. 23 Georgia on March 30 ... pitched 1.1 innings in relief, allowing one hit and no walks to earn his first win as a Tiger against No. 4 Louisville on May 2 ... played for Spartanburg in the Coastal Plain League in the summer, where he had a 4.56 ERA and 32 strikeouts against eight walks in 21.2 innings pitched over six starts ... played for Wareham in the Cape Cod League in the summer, where he pitched 5.0 scoreless innings of three-hit ball with eight strikeouts against no walks over three relief appearances.

BEFORE CLEMSON

Was 7-3 with three saves, a 4.26 ERA, .253 opponents' batting average and 54 strikeouts against 34 walks in 67.2 innings pitched over 27 appearances (seven starts) in two seasons (2019,20) at Furman, where he was coached by Brett Harker ... All-SoCon Freshman selection ... two-time all-state selection at Northwestern High School ... No. 15 player in South Carolina according to Perfect Game ... No. 6 righthander in South Carolina according to Perfect Game ... was 8-1 with a 1.30 ERA as a senior ... was 11-1 with an 0.50 ERA in 72.0 innings pitched as a junior, when he led the team to the state championship ... was 5-0 with four saves during his sophomore season ... lettered multiple times in baseball at Northwestern High School, where he was coached by Mitch Walters.

PERSONAL

His father, John, played golf at North Carolina (1981-84), where he was a two-time All-American and ACC Player-of-the-Year ... majoring in computer science ... born Robert Bryan Hughes on Jan. 7, 2001 in Gastonia, N.C.

	7
Members	× (
	8

		ES'	\mathbf{v}	п	-	n	сті	TO .
- 111	II TI		1.4	ш		K.	714	
	A:III	170		11	177		•	

										OVER	ALL											
Year	ERA	W-L	APP	GS	CG	SHO/CBO	SV	IP	Н	R	ER	BB	SO	AB	O/BA	WP	HBP	BK	PO	Α	Ε	Fld%
2019*	4.43	5-2	21	4	0	0/0	2	44.2	46	26	22	23	37	171	.269	4	6	1	3	6	0	1.000
2020*	3.91	2-1	6	3	0	0/0	1	23.0	18	12	10	11	17	82	.220	1	5	0	0	7	0	1.000
2021	4.24	1-0	17	1	0	0/0	0	23.1	20	14	11	12	23	90	.222	2	1	0	1	3	2	.667
Totals	4.25	8-3	44	8	0	0/0	3	91.0	84	52	43	46	77	343	.245	7	12	1	4	16	2	.909

* - Furman

								1	ACC RE	GULA	R SEA	SON										
Year	ERA	W-L	APP	GS	CG	SHO/CBO	SV	IP	Н	R	ER	BB	SO	AB	O/BA	WP	HBP	BK	PO	Α	Ε	Fld%
2021	4.26	1-0	10	0	0	0/0	0	12.2	10	7	6	9	11	47	.213	0	1	0	1	2	2	.600



COOPER INGLE

12

Runs	4	many (4)	
Hits	3	many (6)	
Doubles	2	many (2)	
Home Runs	1	many (8)	
RBIs	6	Hartford	(2)2-26-22
Walks	4	many (2)	
Steals	1	Georgia Tech	5-8-22

INGLE'S CAREER HIGHS

⋘ C • L-R • 5-10 • 190 • JR. • 2VL

SASHEVILLE, N.C.

A.C. REYNOLDS HS

SPORTS COMMUNICATION

Junior catcher who served primarily as a pinch-hitter in 2021, but became one of the team's best hitters in 2022 ... a career .330 hitter with a .493 slugging percentage and .433 on-base percentage in 64 games (58 starts) over two seasons ... has 13 doubles, eight homers, 47 RBIs, 52 runs, 41 walks, three hit-by-pitches and a steal ... preseason third-team All-American by Perfect Game ... preseason first-team All-ACC by Perfect Game ... No. 107 junior in the nation in the preseason by Perfect Game ... No. 26 ACC prospect for the 2023 draft in the preseason by Perfect Game.

2022 (SOPHOMORE)

Hit .351 with 52 runs, 13 doubles, eight homers, 44 RBIs, a .526 slugging percentage, .449 on-base percentage, 38 walks, three hit-by-pitches and a steal in 54 games (54 starts, including 22 at catcher, 15 as the DH, nine in left field, six in right field and two at second base) ... led the team in multiple-hit games (23) ... only struck out 29 times in 211 at-bats ... had 12 multiple-RBI games ... threw out 12 of 31 basestealers ... hit a team-high .382 in 34 home games ... was 4-for-8 with a double and 13 RBIs with the bases loaded ... had a 14-game hitting streak to start the season ... had a 22game on-base streak from March to April ... went 2-for-4 with two RBIs and a run against Indiana on Feb. 18 ... went 2-for-3 with three RBIs, two runs, three walks and a hit-by-pitch against Indiana on Feb. 19 ... went 3-for-4 against College of Charleston on Feb. 22 ... went 1-for-2 with four runs, three walks and a hit-by-pitch in the first game of a doubleheader against Hartford on Feb. 26 went 3-for-5 with two doubles, six RBIs, four runs and two walks in the second game of a doubleheader against Hartford on Feb. 26; was 5-for-11 (.455) with two doubles, six RBIs, eight runs, and a .647 on-base percentage in the series ... went 1-for-1 with an RBI and four walks (three intentional) at South Carolina on March 4 ... went 2-for-4 with two runs and a walk against South Carolina at Columbia, S.C. (Segra Park) on March 5 ... hit his first career homer against South Carolina on March 6; was 4-for-9 with a .643 on-base percentage in the series ... went 3-for-5 with a homer, double, two RBIs and two runs against Northeastern on March 12 ... went 2-for-5 with a homer against Coastal Carolina on March 22 ... went 1-for-1 with a double, two RBIs, two runs and four walks against Winthrop on March 23

... hit a homer in the second game of a doubleheader at Pittsburgh on March 25 ... went 2-for-4 with an RBI, two runs and a walk against No. 22 NC State on April 1 ... hit a homer against No. 10 Georgia on April 5 ... went 2-for-5 with two RBIs and two runs against USC Upstate at Greenville, S.C. on April 12 ... went 3-for-4 with a double, RBI, two runs and a walk against East Tennessee State on April 20 ... went 2-for-5 with two RBIs and a run against Presbyterian on April 26 ... went

2-for-3 with a homer, two RBIs, four runs and two walks against No. 22 Wofford on April 27; threw out all three basestealers from a team that entered the game with 117 steals ... went 3-for-4 with a homer, two doubles, two RBIs, four runs and a walk at No. 10 Louisville on May 1 ... went 2-for-5 with a three-run homer and steal against No. 21 Georgia Tech on May 8 ... suffered an arm injury against College of Charleston at Columbia, S.C. on May 10 and missed the next four games ... went 3-for-4 with a double, three RBIs, two runs and a walk against Boston College on May 19 ... No. 30 ACC prospect for the 2023 draft in the preseason by D1Baseball ... played for Chatham in the Cape Cod League in the summer, where he hit .252 with a homer, five doubles, eight RBIs. 18 runs and three steals in 42 games ... No. 88 college prospect for the 2023 draft in the preseason by D1Baseball.

2021 (FRESHMAN)

Hit .063 with three RBIs, a .211 on-base percentage and three walks in 10 games (four starts, including two at catcher, one in left field and one as the DH) ... No. 33 freshman in the ACC in the preseason by D1Baseball ... No. 48 freshman in the ACC in the preseason by Perfect Game ... played for Charlottesville in

the Valley League in the summer, where he was 1-for-4 with two runs in seven games.

BEFORE CLEMSON

No. 270 player in the nation by Perfect Game ... No. 24 catcher in the nation by Perfect Game ... No. 7 player in North Carolina by Perfect Game ... No. 1 catcher in North Carolina by Perfect Game ... set school career records for hits, RBIs and on-base percentage ... lettered four times in baseball at A.C. Reynolds High School, where he was coached by Bryan Craig.

PERSONAL

His father, Steve, played baseball at Montreat ... majoring in sports communication ... born John Cooper Ingle on Feb. 23, 2002 in Asheville, N.C.



									ING	LE'S (AREE	R STA	ITS										
										0\	/ERALL												
Year	Avg	GP-GS	AB	R	Н	2B	3B	HR	RBI	TB	SIg%	BB	HP	SO	GDP	OB%	SF	SH	SB	PO	Α	Ε	Fld%
2021	.063	10-4	16	0	1	0	0	0	3	1	.063	3	0	4	0	.211	0	1	0-0	21	3	0	1.000
2022	.351	54-54	211	52	74	13	0	8	44	111	.526	38	3	29	4	.449	4	0	1-1	207	33	3	.988
Totals	.330	64-58	227	52	75	13	0	8	47	112	.493	41	3	33	4	.433	4	1	1-1	228	36	3	.989
									AC	C REG	JLAR S	EASO	N										
Year	Avg	GP-GS	AB	R	Н	2B	3B	HR	RBI	TB	SIg%	BB	HP	SO	GDP	OB%	SF	SH	SB	PO	Α	Ε	Fld%
2021	.071	8-3	14	0	1	0	0	0	3	1	.071	2	0	4	0	.188	0	1	0-0	21	3	0	1.000
2022	.306	26-26	111	18	34	6	0	3	14	49	.441	10	1	18	1	.366	1	0	1-1	106	18	2	.984
Totals	.280	34-29	125	18	35	6	0	3	17	50	.400	12	1	22	1	.345	1	1	1-1	127	21	2	.987



JACKSON LINDLEY

***** RHP • R-R • 6-3 • 220 • ^*SR. • 4VL

ANDERSON, S.C.

T.L. HANNA HS

***** MANAGEMENT

Senior righthander who is a two-time ACC Academic Honor Roll member ... has served primarily as a long reliever and weekday starter in his career ... was one of the team's top relievers in 2022 ... in 81.1 innings pitched over 49 appearances (eight starts) and four seasons, he has a 9-0 record, one save and a 4.87 ERA

while allowing 89 hits (.274 opponents' batting average) and 32 walks with 65 strikeouts.

2022 (REDSHIRT JUNIOR)

ACC Academic Honor Roll member ... had a 6-0 record, one save and a 4.28 ERA in 31 relief appearances ... in

40.0 innings pitched, he allowed 37 hits (.242 opponents' batting average) and 19 walks with 40 strikeouts ... tied for sixth in Tiger history in appearances and relief appearances ... fifth in the ACC in appearances and fifth in relief appearances ... led the team in appearances and relief appearances ... tied for the team lead in wins ... his six wins against no losses were the most without a loss in a season by a Tiger since 2006 ... held opponents to .174 with two outs ... had a 2.45 ERA after the fourth inning ... was 2-0 with one save, a 3.60 ERA, .244 opponents' batting average and 21 strikeouts in 20.0 innings pitched over 13 relief appearances in ACC regular-season games ... pitched 1.0 innings in relief, allowing one hit and no runs with one strikeout to earn the win against College of Charleston on Feb. 22 ... pitched 1.2 innings in relief, allowing no runs and no walks with one strikeout to earn the win against South Carolina on March 6 ... retired the only batter he faced in relief to earn the win against Michigan State at Greenville, S.C. on March 9 ... pitched 2.1 innings in relief, allowing no hits, no runs and no walks with two strikeouts against Northeastern on March 13 ... pitched 1.1 innings in relief, allowing one hit, no runs and no walks to earn the win against No. 23 Miami (Fla.) on March 20 ... retired all seven batters he faced with three strikeouts to record his first career save at No. 23 Wake Forest on April 17 ... pitched 2.0 innings in relief, allowing one hit, no runs and no walks with two strikeouts to earn the win at No. 10 Georgia on April 19 ... pitched 1.1 innings in relief, allowing no earned runs and no walks with one strikeout to earn the win against No. 9 Florida State on April 22 ... pitched 1.2

LIND	LEY'S	CAREER HIGH	IS
Total IP	6.0	The Citadel	5-8-19
Scoreless IP	5.0	Presbyterian	3-10-20
Hits	10	Boston College	3-26-21
Runs	8	Boston College	3-26-21
Earned Runs	8	Boston College	3-26-21
Walks	3	many (3)	
Strikeouts	5	many (3)	

innings in relief, allowing one hit and no runs with two strikeouts against Boston College on May 21.

2021 (REDSHIRT SOPHOMORE)

Had an 0-0 record and a 24.92 ERA in five appearances (one start) ... in 4.1 innings pitched, he allowed 16 hits and four walks with three strikeouts.

2020 (SOPHOMORE)

Received a redshirt from the NCAA with the season's suspension on March 12 and cancellation due to a coronavirus (COVID-19) pandemic ... ACC Academic Honor Roll member ... had a 1-0 record and 1.17 ERA in three appearances (one start) ... in 7.2 innings pitched, he allowed seven hits (.241 opponents' batting average), no homers and no walks with six strikeouts ... held opponents to 1-for-13 (.077) with runners on base, 0-for-7 with runners in scoring position and 1-for-9 with two outs ... pitched 2.0 innings in relief, allowing two hits, no runs and no walks with one strikeout against College of Charleston on March 4 ... pitched 5.0 innings in a starting role, allowing three hits, no runs and no walks with five strikeouts to earn the win against Presbyterian on March 10.

2019 (FRESHMAN)

Had a 2-0 record and 3.68 ERA in 10 appearances (six starts) ... in 29.1 innings pitched, he allowed 29 hits (.257 opponents' batting average) and nine walks with 16 strikeouts ... Clemson had a 6-0 record in his six starts ... pitched 4.2 innings in his first career start, allowing one run with three strikeouts at Furman on March 5 ... pitched 5.2 innings in a starting role, allowing four hits and no walks with five strikeouts to earn his first career win against Tennessee Tech on April 24 ... pitched 1.1 scoreless innings in relief against Gardner-Webb on May 4 ... pitched 6.0 innings in a starting role, allowing two hits, no earned runs and no walks with two strikeouts to earn the win against The Citadel on May 8 ... No. 122 freshman in the ACC in the preseason by Perfect Game.

BEFORE CLEMSON

North-South All-Star Game selection ... region co-MVP ... lettered four times in baseball at T.L. Hanna High School, where he was coached by Daniel Crenshaw.

PERSONAL

Graduated May 12, 2022 with a degree in management ... born Jackson Harley Lindley on Jan. 25, 2000 in Anderson, S.C.

	C	
Tao		

LINDLEY'S CAREER STATS

										OVER	ALL											
Year	ERA	W-L	APP	GS	CG	SHO/CBO	SV	IP	Н	R	ER	BB	SO	AB	O/BA	WP	HBP	BK	PO	Α	Ε	Fld%
2019	3.68	2-0	10	6	0	0/0	0	29.1	29	15	12	9	16	113	.257	3	2	1	0	4	0	1.000
2020	1.17	1-0	3	1	0	0/1	0	7.2	7	1	1	0	6	29	.241	0	0	0	0	0	0	
2021	24.92	0-0	5	1	0	0/0	0	4.1	16	15	12	4	3	30	.533	3	1	0	0	1	2	.333
2022	4.28	6-0	31	0	0	0/1	1	40.0	37	23	19	19	40	153	.242	3	6	0	3	6	0	1.000
Totals	4.87	9-0	49	8	0	0/2	1	81.1	89	54	44	32	65	325	.274	9	9	1	3	11	2	.875

								1	ACC RE	:GULA	R SEA	SON										
Year	ERA	W-L	APP	GS	CG	SHO/CBO	SV	IP	Н	R	ER	BB	SO	AB	O/BA	WP	HBP	BK	PO	Α	Ε	Fld%
2019	13.50	0-0	1	0	0	0/0	0	0.2	2	1	1	1	0	3	.667	0	0	0	0	0	0	
2021	27.00	0-0	3	1	0	0/0	0	3.1	15	13	10	4	2	27	.556	3	0	0	0	1	2	.333
2022	3.60	2-0	13	0	0	0/1	1	20.0	19	10	8	9	21	78	.244	3	1	0	1	1	0	1.000
Totals	7.13	2-0	17	1	0	0/1	1	24.0	36	24	19	14	23	108	.333	6	1	0	1	2	2	.600

2023 MEDIA GUIDE



OLENCHUK

IRMO, S.C.

DUTCH FORK HS

*** PARKS, RECREATION & TOURISM MANAGEMENT**

Junior righthander who was in the weekend rotation during the early stages of the 2021 season, but was a long reliever in the 2022 season ... in 53.2 innings pitched over 31 appearances (six starts) and two seasons, he has a 3-4 record and 4.86 ERA while allowing 58 hits (.272 opponents' batting average) and 15 walks with 46 strikeouts

2022 (SOPHOMORE)

Had a 2-0 record and 4.11 ERA in 23 relief appearances ... in 30.2 innings pitched, he allowed 34 hits (.276 opponents' batting average) and nine walks with 28 strikeouts ... allowed only two steals in six attempts ... in 17.2 innings pitched over 13 relief outings at home, he allowed 10 hits (all singles), no runs and three walks with 15 strikeouts ... pitched 2.0 scoreless innings in relief against Indiana on Feb. 18 ... pitched 3.0 innings in relief, allowing two hits, no runs and no walks with three strikeouts to earn the win in the first game of a doubleheader against Hartford on Feb. 26 ... pitched 2.0 innings in relief, allowing one hit and no runs with four strikeouts to earn the win at Winthrop on March 29 ... pitched 2.0 innings in relief, allowing two hits, no runs and no walks with two strikeouts against No. 22 Wofford on April 27 ... pitched 2.0 innings in relief, allowing one hit, no runs and no walks with one strikeout against No. 21 Georgia Tech on May 6 ... No. 17 ACC prospect for the 2023 draft in the preseason by D1Baseball.

2021 (FRESHMAN)

Had a 1-4 record and 5.87 ERA in eight appearances (six starts) ... in 23.0 innings pitched, he allowed 24 hits (.267 opponents' batting average) and six walks with 18 strikeouts ... pitched 4.2 innings in a starting role, allowing two hits, no runs and no walks with three strikeouts to earn the win against Cincinnati on Feb. 20; was his first career appearance ... pitched 4.1 innings in a starting role, allowing four hits and no walks with six strikeouts at No. 16 South Carolina on Feb. 28 ... No. 23 freshman in the ACC in the preseason by D1Baseball ... No. 39 freshman in the ACC in the preseason by Perfect ${\sf Game } \dots {\sf played } \ {\sf for Lexington } \ {\sf County in the Coastal Plain }$ League in the summer, where he was 1-1 with a 2.36 ERA and 19 strikeouts in 26.2 innings pitched over six starts; hit .341 with 10 doubles, two homers, 19 RBIs and 18 runs in 24 games.

BEFORE CLEMSON

No. 228 player in the nation according to Perfect Game ... No. 77 righthander in the nation according to Perfect Game ... No. 6 player in South Carolina according to Perfect Game ... No. 3 righthander in South Carolina according to Perfect Game ... three-time all-state selection ... member of the state championship team during his

OLEN	CHUK'S	CAREER HIG	HS
Total IP	4.2	Cincinnati	2-20-21
Scoreless IP	4.2	Cincinnati	2-20-21
Hits	7	North Carolina	3-13-21
Runs	5	North Carolina	3-13-21
Earned Runs	5	North Carolina	3-13-21
Walks	2	many (3)	
Strikeouts	6	South Carolina	2-28-21

senior season ... all-state quarterback ... AAAAA playerof-the-year in football ... member of four football state championship teams in a row ... set the school career records for passing yards and passing touchdowns ... lettered four times in baseball and four times in football at Dutch Fork High School, where he was coached by Casev Waites.

PERSONAL

His brother, Derek, was an infielder at Erskine and Newberry (2017,18), where he was a first-team allconference selection ... majoring in parks, recreation & tourism management ... born Tyler James Olenchuk on Oct. 10, 2001 in Irmo, S.C.



								OLE	NCHU	K'S C	AREE	R STAT	S									
										OVER	ALL											
Year	ERA W-L APP GS CG SHO/CBO SV IP H R ER BB SO AB O/BA WP HBP BK PO A E Fid% 1 5.87 1-4 8 6 0 0/0 0 23.0 24 15 15 6 18 90 .267 2 2 1 0 3 0 1.000																					
2021	5.87	1-4	8	6	0	0/0	0	23.0	24	15	15	6	18	90	.267	2	2	1	0	3	0	1.000
2022	4.11	2-0	23	0	0	0/1	0	30.2	34	18	14	9	28	123	.276	2	0	0	3	3	0	1.000
Totals	4.86	3-4	31	6	0	0/1	0	53.2	58	33	29	15	46	213	.272	4	2	1	3	6	0	1.000
									ACC RE	GULA	R SEA	SON										
Year	ERA	W-L	APP	GS	CG	SHO/CBO	SV	IP	Н	R	ER	BB	SO	AB	O/BA	WP	HBP	BK	PO	Α	Ε	Fld%
2021	8.38	0-3	4	3	0	0/0	0	9.2	13	9	9	4	6	40	.325	1	1	0	0	2	0	1.000
2022	6.60	0-0	12	0	0	0/0	0	15.0	20	13	11	5	8	64	.313	0	0	0	1	3	0	1.000
Totals	7.30	0-3	16	3	0	0/0	0	24.2	33	22	20	9	14	104	.317	1	1	0	1	5	0	1.000



ROCCO REID

51

RE	ID'S C	AREER HIGHS	5
Total IP	2.0	Hartford	(1)2-26-22
Scoreless IP	1.0	many (8)	
Hits	3	Hartford	(1)2-26-22
Runs	3	Miami (Fla.)	3-20-22
Earned Runs	3	Miami (Fla.)	3-20-22
Walks	2	Coastal Carolina	5-17-22
Strikeouts	2	many (3)	

\$\text{LHP} \cdot \text{R-L} \cdot 6-0 \cdot 195 \cdot \text{SO.} \cdot 1\text{1VL}\$

GREENVILLE, S.C.

GREENVILLE SENIOR HS

PRE-BUSINESS

Sophomore lefthander who saw limited action out of the bullpen as a freshman in 2022.

2022 (FRESHMAN)

ACC Academic Honor Roll member ... had an 0-0 record and a 4.85 ERA in 12 relief appearances ... in 13.0 $\,$

innings pitched, he allowed 13 hits (.277 opponents' batting average), one homer and six walks with 10 strikeouts ... had 22 groundball outs compared to three flyball outs ... did not allow a steal ... No. 151 freshman in the nation in the preseason by Perfect Game ... No. 30 freshman in the ACC in the preseason by Perfect Game ... played for

Purcellville in the Valley League in the summer, where he was 2-2 with a 4.85 ERA and 33 strikeouts in 29.2 innings pitched over seven starts.

BEFORE CLEMSON

Diamond Prospects All-Star game ... Palmetto Games participant, where he won the best pitcher award ... all-state ... lettered four times in baseball at Greenville Senior High School, where he was coached by Joey Golinski.

PERSONAL

Majoring in pre-business ... born Robert Davis Reid on Oct. 16, 2002 in Durango, Colo.



								R	REID'S	CAR	EER S	TATS										
	OVERALL FRA W.I APP CS CC SHO/CRO SV IP H P FR RR SO AR O/RA WP HRP RK PO A F FId%																					
Year	ERA	W-L	APP	GS	CG	SHO/CBO	SV	IP	Н	R	ER	BB	SO	AB	O/BA	WP	HBP	BK	PO	Α	Ε	Fld%
2022	4.85	0-0	12	0	0	0/0	0	13.0	13	7	7	6	10	47	.277	2	2	0	0	0	0	
									ACC RE	GULA	R SEA	SON										
Year	ERA	W-L	APP	GS	CG	SHO/CBO	SV	IP	Н	R	ER	BB	SO	AB	O/BA	WP	HBP	BK	PO	Α	Ε	Fld%
2022	5.40	0-0	5	0	0	0/0	0	5.0	7	3	3	3	6	21	.333	0	0	0	0	0	0	



MAC STARBUCK

INF • R-R • 5-9 • 170 • ^**JR. • 3VL

EASLEY, S.C.

EASLEY HS

SPORTS COMMUNICATION

Junior infielder who is a three-time ACC Academic Honor Roll member ... versatile player who was a starter and appeared off the bench as a freshman in 2020 ... was a reserve in 2021 and 2022 ... a career .229 hitter with a .343 slugging percentage and .357 on-base percentage in 25 games (nine starts) over three active seasons ... has two doubles, a triple, two RBIs, nine runs, three walks, four hit-by-pitches and two steals ... has not committed an error in 43 chances in his career.

2022 (DOUBLE REDSHIRT SOPHOMORE)

ACC Academic Honor Roll member ... hit .500 with four runs, a triple, two RBIs, a .750 slugging percentage, .600 on-base percentage, a walk and hit-by-pitch in 11 games (one start at second base) ... went 1-for-1 with two runs off the bench against Indiana on Feb. 19 ... went 1-for-2 with a triple, RBI and two runs off the bench in the second game of a doubleheader against Hartford on Feb. 26 ... suffered a foot injury in early April.

2021 (DOUBLE REDSHIRT FRESHMAN)

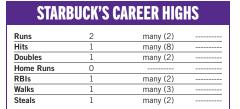
ACC Academic Honor Roll member ... was 0-for-1 in three games off the bench ... played for Strasburg in the Valley League in the summer, where he totaled two RBIs, two runs and two steals in eight games.

2020 (REDSHIRT FRESHMAN)

Received a redshirt from the NCAA with the season's suspension on March 12 and cancellation due to a coronavirus (COVID-19) pandemic ... ACC Academic Honor Roll member ... hit .154 with five runs, two doubles, a .231 slugging percentage, .290 on-base percentage, two walks, three hit-by-pitches and two steals in 11 games (eight starts, including seven at second base and one at third base) ... tied for the team lead in sacrifice bunts (1) ... did not commit an error in 26 chances ... Clemson had an 8-0 record in his eight starts ... was 4-for-12 after the fifth inning ... had a team-season-high two hit-bypitches and scored the game's only run against Liberty on Feb. 15 ... hit a single in the 10th inning and scored the walkoff run against Stony Brook on Feb. 22 ... played for High Point-Thomasville in the Coastal Plain League in the summer, where he hit .171 with three doubles, six RBIs, 10 runs and four steals in 17 games.

2019 (FRESHMAN)

Redshirted as a member of the developmental squad \dots No. 130 freshman in the ACC in the preseason by Perfect Game \dots played for Gastonia in the Coastal Plain League in the summer, where he hit .262 with four doubles, 15 RBIs, 23 runs, a .466 on-base percentage and 14 steals in 42 games.



BEFORE CLEMSON

North-South All-Star Game selection ... all-state and all-region ... team MVP as a senior ... member of four conference championship teams ... lettered five times in baseball, including at Easley High School, where he was coached by Josh Warner.

PERSONAL

His father, Greg, an assistant coach at UNC Greensboro, was the volunteer assistant coach at Clemson (2016-19) and played two years at UNC Asheville in 1985,86 ... graduated May 12, 2022 with a degree in sports communication ... born McGwire Matthew Starbuck on Dec. 13, 1998 in Kernersville, N.C.



								S	TARB	UCK'	S CARI	EER S	TATS										
										0\	/ERALL												
Year	Avg	GP-GS	AB	R	Н	2B	3B	HR	RBI	TB	SIg%	BB	HP	SO	GDP	OB%	SF	SH	SB	PO	Α	Ε	Fld%
2020	.154	11-8	26	5	4	2	0	0	0	6	.231	2	3	8	0	.290	0	1	2-2	14	12	0	1.000
2021	.000	3-0	1	0	0	0	0	0	0	0	.000	0	0	1	0	.000	0	0	0-0	0	2	0	1.000
2022	.500	11-1	8	4	4	0	1	0	2	6	.750	1	1	3	0	.600	0	0	0-0	8	7	0	1.000
Totals	.229	25-9	35	9	8	2	1	0	2	12	.343	3	4	12	0	.357	0	1	2-2	22	21	0	1.000
									ACC	REG	JLAR S	EASO	N										
Year	Avg	GP-GS	AB	R	Н	2B	3B	HR	RBI	TB	SIg%	BB	HP	SO	GDP	OB%	SF	SH	SB	PO	Α	Ε	Fld%
2020		1-0	0	0	0	0	0	0	0	0		0	0	0	0		0	0	0-0	0	0	0	
2021		1-0	0	0	0	0	0	0	0	0		0	0	0	0		0	0	0-0	0	0	0	
2022	.000	2-0	1	0	0	0	0	0	0	0	.000	0	0	1	0	.000	0	0	0-0	1	1	0	1.000
Totals	.000	4-0	1	0	0	0	0	0	0	0	.000	0	0	1	0	.000	0	0	0-0	1	1	0	1.000



CASEY TALLENT

- *** RHP R-R 6-0 215 SO. 1VL**
- **#** HARTWELL, GA.
- **# HART COUNTY HS**
- *** PARKS, RECREATION & TOURISM MANAGEMENT**

Sophomore righthander who saw significant action as a long reliever as a freshman in 2022.

2022 (FRESHMAN)

Had a 1-0 record and 3.86 ERA in 15 appearances (one start) ... in 23.1 innings pitched, he allowed 21 hits (.244 opponents' batting average) and 12 walks with 22 strikeouts ... did not allow a steal ... held opponents to .136 with runners in scoring position ... held righthanded batters to .167 ... had a 1.54 ERA after the fourth inning

... pitched 2.1 hitless and scoreless innings in relief with one strikeout against Indiana on Feb. 19; was his first career appearance ... pitched 1.1 perfect innings in relief with two strikeouts against Georgia State on March 15 ... pitched 2.0 innings in relief, allowing no hits, no runs and no walks with three strikeouts to earn his first career win against USC Upstate at Greenville, S.C. on April 12 ... pitched 2.1 innings in his first career start, allowing no earned runs with two strikeouts against East Tennessee State on April 20 ... pitched 2.0 innings in

TALL	ENT'S	CAREER HIGH	S
Total IP	3.0	Coastal Carolina	3-22-22
Scoreless IP	2.1	Indiana	2-19-22
Hits	5	Wake Forest	4-17-22
Runs	3	Coastal Carolina	5-17-22
Earned Runs	3	Coastal Carolina	5-17-22
Walks	2	many (3)	
Strikeouts	5	Coastal Carolina	3-22-22

relief, allowing one hit and no runs at No. 10 Louisville on April 29 ... No. 285 freshman in the nation in the preseason by Perfect Game ... No. 47 freshman in the ACC in the preseason by D1Baseball ... No. 60 freshman in the ACC in the preseason by Perfect Game.

BEFORE CLEMSON

Two-time, first-team all-state selection, two-time, first-team-all-region selection ... Perfect Game National Showcase participant ... lettered four times in baseball at Hart County High School, where he was coached by John Osborne.

PERSONAL

Majoring in parks, recreation & tourism management ... born Casey Alan Tallent on July 21, 2002 in Anderson, S.C.



								TAI	LLENT	'S CA	REER	STATS	S									
										OVER	ALL											
Year	ERA	W-L	APP	GS	CG	SHO/CBO	SV	IP	Н	R	ER	BB	SO	AB	O/BA	WP	HBP	BK	PO	Α	Ε	Fld%
2022	3.86	1-0	15	1	0	0/0	0	23.1	21	12	10	12	22	86	.244	1	3	0	0	1	0	1.000
									ACC RE	GULA	R SEA	SON										
Year	ERA	W-L	APP	GS	CG	SHO/CBO	SV	IP	Н	R	ER	BB	SO	AB	O/BA	WP	HBP	BK	PO	Α	Ε	Fld%
2022	4.32	0-0	6	0	0	0/0	0	8.1	9	5	4	5	6	30	.300	0	1	0	0	0	0	



WILL TAYLOR

TO

Runs (1)5-15-22 Virginia Hits many (5) Doubles Home Runs (1)5-15-22 Virginia RBIs many (4) Walks many (3) 5-21-22 Boston College Steals

TAYLOR'S CAREER HIGHS

\$ OF • R-R • 5-10 • 180 • SO. • 1VL

IRMO, S.C.

DUTCH FORK HS

COMMUNICATION

Sophomore outfielder who is a wide receiver on the Clemson football team ... first Tiger football player to play baseball at Clemson since D.J. Reader (2013), who currently plays for the Cincinnati Bengals ... one of the highest-rated prospects on the team ... No. 24 sophomore in the nation in the preseason by Perfect Game ... No. 7 ACC prospect for the 2024 draft in the preseason by Perfect Game.

... Baseball Factory All-Star Game participant ... region player-of-the-year as a senior ... Shrine Bowl invitee in football ... all-state selection in football as a senior ... was 136-203 passing for 2,237 yards and 21 touchdowns against four interceptions in 10 games as a senior ... had 448 yards and 11 touchdowns on 60 carries as a senior ... played his first three high school years at Ben

Lippen School ... member of the state championship football team during his senior season ... three-time state champion in wrestling ... three-time all-state selection in wrestling ... member of the state championship track & field team ... lettered five times in baseball, four times in football, five times in track & field and four times in wrestling at Dutch Fork High School, where he was coached by Casey Waites.

PERSONAL

His father, Eddie, was a wrestler at The Citadel ... his grandfather, Ed, played baseball and football at The Citadel ... majoring in communication ... born William Edward Taylor on Jan. 10, 2003 in Columbia, S.C.

2022 (FOOTBALL (SOPHOMORE))

Had five receptions for 16 yards and a touchdown and 10 punt returns for 26 yards in 10 games ... had a three-yard receiving touchdown at Georgia Tech on Sept. 5.

2022 (BASEBALL (FRESHMAN))


ACC Academic Honor Roll member ... hit .260 with 14 runs, a homer, four RBIs, a .320 slugging percentage, .397 on-base percentage, nine walks, three hit-bypitches and a steal in 13 games (13 starts, including seven in left field, four in right field and two as the DH) ... missed the first 45 games of the season due to his torn ACL from the previous football season ... hit a single in his first career plate appearance and scored a run against No. 21 Georgia Tech on May 6 ... went 2-for-4 with a run and hit-by-pitch against No. 21 Georgia Tech on May 7 ... went 2-for-3 with his first career homer, three runs and two walks in the first game of a doubleheader at No. 9 Virginia on May 15 ... No. 3 freshman in the nation in the preseason by Perfect Game ... No. 1 freshman in the ACC in the preseason by Perfect Game ... No. 4 freshman in the ACC in the preseason by D1Baseball \dots No. 3 overall and college prospect for the 2024 draft in the preseason by Perfect Game ... played for Greeneville in the Appy League in the summer, where he hit .319 in 19 games.

2021 (FOOTBALL (FRESHMAN))

Had 20 yards on five carries, two receptions for six yards, six punt returns for 64 yards and a 14-yard kickoff return in five games ... had three punt returns for 53 yards, including a 51-yard return, against South Carolina State on Sept. 11 ... suffered a torn ACL against Boston College on Oct. 2 and missed the rest of the season.

BEFORE CLEMSON

Drafted in the 19th round (No. 554 overall pick) by the Texas Rangers ... North-South All-Star Game selection during his sophomore and senior seasons ... all-state selection during his sophomore and senior seasons ... Mr. Baseball as a senior ... Under Armour All-American



									ΤΔΥΙ (P'C	CAREE	R ST	2ТД										
									IMIL	III U	UNILL	II O II	МО										
										OV	/ERALL												
Year	Avg	GP-GS	AB	R	Н	2B	3B	HR	RBI	TB	SIg%	BB	HP	SO	GDP	OB%	SF	SH	SB	PO	Α	Ε	Fld%
2022	.260	13-13	50	14	13	0	0	1	4	16	.320	9	3	11	0	.397	1	0	1-1	14	0	2	.875
									A.C.C	DECI	JLAR S	FACO	NI.										
									ACC	KEG	JLAK 3	EASU	N										
Year	Avg	GP-GS	AB	R	Н	2B	3B	HR	RBI	TB	SIg%	BB	HP	SO	GDP	OB%	SF	SH	SB	PO	Α	Ε	Fld%
2022	.281	9-9	32	12	9	0	0	1	3	12	.375	8	3	7	0	.455	1	0	1-1	9	0	2	.818



BLAKE WRIGHT

8

⋘ INF • R-R • 6-0 • 195 • JR. • 2VL

BELLEAIR, FLA.

CLEARWATER CENTRAL CATHOLIC HS

ECONOMICS

Junior infielder who is a two-time ACC Academic Honor Roll member ... made starts at third base in 2021 and was a reserve for the first part of 2022, but exploded

at the plate in early April ... a career .317 hitter with a .545 slugging percentage and .372 on-base percentage in 56 games (49 starts) over two seasons ... has 10

doubles, 12 homers, 45 RBIs, 33 runs, 19 walks, a hit-by-pitch and two steals ... preseason first-team AII-ACC by Perfect Game ... No. 82 junior in the nation in the preseason by Perfect Game ... No. 78 college prospect for the 2023 draft in the preseason by D1Baseball ... No. 18 ACC prospect for the 2023 draft in the preseason by Perfect Game.



Second-team All-Atlantic Region by ABCA ... Third-Team All-ACC selection ... won the Tiger Baseball Award, given to the team's best leader ... All-ACC Academic selection ... ACC Academic Honor Roll member ... hit .349 with 30 runs, nine doubles, 11 homers, 40 RBIs, a .602 slugging percentage, .397 on-base percentage, 14 walks and a hit-by-pitch in 44 games (39 starts at second base) ... had a .981 fielding percentage, committing only three errors in 158 chances ... had 21 multiple-hit games ... had 11 multiple-RBI games ... hit a team-high .381 with nine homers, six doubles and 24 RBIs in 25 games against top-25 ranked teams ... after starting the year 5-for-29 (.172) in his first 12 games, he was 53-for-137 (.387) with eight homers and 35 RBIs in his last 32 games ... hit a team-high .370 with seven homers, four doubles, 21 RBIs and 17 runs in 24 ACC regular-season games ... had a 13-game RBI streak from April to May ... had a 14-game hitting April to May ... went 2-for-3 with two homers and a walk against No. 23

WRIC	aht's	CAREER HIGH	IS
Runs	2	many (6)	
Hits	4	NC State	4-3-22
Doubles	2	Florida State	4-24-22
Home Runs	2	Miami (Fla.)	3-18-22
RBIs	6	East Tennessee State	4-20-22
Walks	2	many (2)	
Steals	1	many (2)	

Miami (Fla.) on March 18 went 1-for-4 with a tworun homer and a walk at Winthrop on March 29 ... went 2-for-5 with an RBI, two runs and a walk against No. 22 NC State on April 1 ... went 2-for-4 with a homer against No. 22 NC State on April 2 ... went 4-for-5 with a homer and three RBIs against No. 22 NC State on April 3; was 8-for-14 (.571) with two homers, five RBIs, four runs and a walk in the series ... went 2-for-4 with a homer, double and two runs against No. 10 Georgia on April 5 ... went 2-for-5 with two RBIs against USC Upstate at Greenville, S.C. on April 12 ... went 3-for-5 with a homer, double, six RBIs and two runs against East Tennessee State on April 20 ... went 1-for-3 with a homer and walk against No. 9 Florida State on April 23 ... went 2-for-5 with two doubles, an RBI and a run against No. 9 Florida State on April 24 ... went 2-for-5 with two RBIs, a run and walk against Presbyterian on April 26 ... went 2-for-6 with a double, two RBIs and two runs against No. 22 Wofford on April 27 ... went 2-for-3 with a homer, two RBIs, two runs and a walk at No. 10 Louisville on May $1 \dots$ went 2-for-4 with a double, two RBIs and a walk against No. 21 Georgia Tech on May 6 ... went 3-for-5 with a homer in the first game of a doubleheader at No. 9 Virginia on May 15 ... hit a two-run homer against No. 2 Virginia Tech in the ACC Tournament on May 26 ... played for Wareham in the Cape Cod League in the summer, where he hit .206 with a homer, three doubles, 13 RBIs, 13 runs and a steal in 34 games.

2021 (FRESHMAN)

ACC Academic Honor Roll member ... hit .167 with three runs, a double, homer, five RBIs, a .262 on-base percentage, five walks and two steals in 12 games (10 starts at third base) ... had a .957 fielding percentage (one error) ... was 4-for-5 in the first inning ... went 2-for-4 with his first career homer, three RBIs and a steal at No. 10 Florida State on May 16 ... No. 26 freshman in the ACC in the preseason by D1Baseball ... No. 84 freshman in the ACC in the preseason by Perfect Game ... played for Forest City in the Coastal Plain League in the summer, where he hit .303 with nine doubles, four homers, 18 RBIs, 26 runs and five steals in 35 games.

BEFORE CLEMSON

No. 87 player in Florida by Perfect Game ... No. 15 shortstop in Florida by Perfect Game ... all-region selection as a sophomore, junior and senior ... lettered four times in baseball at Clearwater Central Catholic High School, where he was coached by Todd Vaughan.

PERSONAL

Majoring in economics ... born Blake Spencer Wright on Aug. 25, 2002 in Belleair, Fla.

was a reserve for	the mist part of 2022, but	copioded age iii o	o garries (
	(1) (1) (1) (1) (1) (1) (1) (1) (1) (1)		
	Olembo		

								١	WRIG	HT'S	CARE	ER ST	ATS										
										0\	/ERALL												
Year	Avg	GP-GS	AB	R	Н	2B	3B	HR	RBI	TB	SIg%	BB	HP	SO	GDP	OB%	SF	SH	SB	PO	Α	Ε	Fld%
2021	.167	12-10	36	3	6	1	0	1	5	10	.278	5	0	8	0	.262	1	0	2-2	5	17	1	.957
2022	.349	44-39	166	30	58	9	0	11	40	100	.602	14	1	23	4	.397	3	1	0-1	69	86	3	.981
Totals	.317	56-49	202	33	64	10	0	12	45	110	.545	19	1	31	4	.372	4	1	2-3	74	103	4	.978
									AC	C REG	JLAR S	EASO	N										
Year	Avg	GP-GS	AB	R	Н	2B	3B	HR	RBI	TB	SIg%	BB	HP	SO	GDP	OB%	SF	SH	SB	PO	Α	Ε	Fld%
2021	.188	7-5	16	1	3	0	0	1	4	6	.375	2	0	2	0	.263	1	0	2-2	0	8	0	1.000
2022	.370	24-24	100	17	37	4	0	7	21	62	.620	6	1	13	3	.404	2	0	0-1	35	52	3	.967
Totals	.345	31-29	116	18	40	4	0	8	25	68	.586	8	1	15	3	.383	3	0	2-3	35	60	3	.969

29

13



JOE ALLEN

- *** RHP R-R 6-3 220 FR. HS**
- **# HAMPTON FALLS, N.H.**
- **WINNACUNNET HS**
- **COMMUNICATION**

First-year freshman ... No. 77 freshman in the nation in the preseason by Perfect Game ... No. 20 freshman in the ACC in the preseason by Perfect Game ... top-27 ACC prospect for the 2025 draft in the preseason by Perfect Game.

Before Clemson: No. 122 player and No. 36 righthander in the nation by Perfect Game ... No. 1 player in New Hampshire by Perfect Game ... state Gatorade Player-of-the-Year as a senior ... U18 USA National Team ... Seacoast Pirates All-Star team ... East Coast Pro Showcase ... Area Code Games ... lettered four times in baseball and three times in baseball at Winnacunnet High School, where he was coached by Aaron Abood.

Personal: His brother, Ben, played basketball at Emerson ... majoring in communication ... born Joseph Gramza Allen on Oct. 20, 2003 in Atlanta, Ga.




B.J. BAILEY

- # LHP L-L 6-5 175 JR. JC
- **WOODRUFF, S.C.**
- **SPARTANBURG METHODIST COLLEGE**
- **COMMUNICATION**

First-year junior college transfer.

Before Clemson: Played two seasons at Spartanburg Methodist College, where he was 5-3 with one save, a 3.43 ERA and 112 strikeouts in 76.0 innings pitched over 23 appearances (11 starts) in 2021 and 2022 under Head Coach Tim Wallace ... all-region sophomore and junior at Woodruff High School ... member of the district champions as a sophomore ... lettered three times in baseball and two times in football at Woodruff High School, where he was coached by Grant Ramsey.

Personal: His grandfather, Charlie Phillips, played baseball at Carson-Newman ... majoring in communication ... born Stephen Brian Bailey Jr. on Aug. 11, 2001 in Spartanburg, S.C.





RILEY BERTRAM

ॐ INF • S-R • 6-0 • 190 • ^*SR. • TR

- **STONSVILLE, IND.**
- **UNIVERSITY OF MICHIGAN**
- ***** ATHLETIC LEADERSHIP IN EDUCATION

First-year graduate transfer from Michigan \dots No. 73 transfer in the nation in the preseason by D1Baseball.

Before Clemson: Hit .271 with 33 doubles, two triples, two homers, 66 RBIs, 77 runs, a .360 on-base percentage and 17 steals in 132 games (111 starts) in four seasons (2019-22) at Michigan under Head Coach Erik Bakich ... hit .405 with three doubles, four RBIs, five runs, a .500 on-base percentage and two steals in 12 NCAA Tournament games (nine starts) at Michigan ... All-Big Ten Tournament selection ... Academic All-Big Ten in 2021, when he led the team in steals (8) ... played in the 2019 College World Series as a freshman, as the Wolverines played in the championship series ... No. 96 shortstop in the nation by Perfect Game ... No. 18 player and No. 3 shortstop in Indiana by Perfect Game ... No. 20 player and No. 4 shortstop in Indiana by Perp Baseball Report ... honorable mention All-American by Perfect Game as a senior ... honorable mention All-Central Region by Perfect Game as a senior ... second-team all-state as a senior ... all-conference as a senior ... Indiana All-Star selection as a senior ... National Honor Society member ... lettered four times in baseball at Zionsville Community High School, where he was coached by Jered Moore.

Personal: His brother, Drew, played baseball at Purdue ... his brother, Ryan, played baseball at Southern Indiana ... pronounced BUHR-truhm ... majoring in athletic leadership in education ... born Riley Spencer Bertram on Dec. 16, 1999 in Noblesville, Ind.

BERTRAM'S OVERALL STATS

Year	AVG	G-S	AB	R	Н	2B	3B	HR	RBI	OB%	SB
2019*	.385	18-3	26	4	10	4	0	0	7	.515	1-1
2020*	.208	15-15	53	10	11	4	0	0	10	.290	3-4
2021*	.214	37-31	103	16	22	6	0	0	9	.333	8-9
2022*	.298	62-62	235	47	70	19	2	2	40	.370	5-7
Totals	.271	132-111	417	77	113	33	2	2	66	.360	17-21

^{* -} Michigan

BERTRAM'S NCAA TOURNAMENT STATS

Year	AVG	G-S	AB	R	Н	2B	3B	HR	RBI	OB%	SB
2019*	.438	6-3	16	3	7	2	0	0	3	.571	1-1
2021*	.429	2-2	7	0	3	1	0	0	0	.500	0-0
2022*	.357	4-4	14	2	5	0	0	0	1	.400	1-1
Totals	.405	12-9	37	5	15	3	0	0	4	.500	2-2

^{* -} Michigan



COOPER BLAUSER

19

ॐ INF • R-R • 6-0 • 190 • FR. • HS

- **\$\square\$\$ JOHNS CREEK. GA.**
- **WESLEYAN SCHOOL**
- * PRE-BUSINESS

First-year freshman ... No. 374 freshman in the nation in the preseason by Perfect Game ... No. 81 freshman in the ACC in the preseason by Perfect Game.

Before Clemson: No. 448 player and No. 104 shortstop in the nation by Perfect Game ... No. 44 player and No. 13 shortstop in Georgia by Perfect Game ... Georgia Dugout Club All-Star ... second-team All-American by Collegiate Baseball ... member of the state championship team as a senior ... lettered four times in baseball and three times in football at Wesleyan School, where he was coached by Brian Krehmeyer.

Personal: His father, Jeff, played baseball at Sacramento City College and in the majors with the Atlanta Braves; in 13 MLB years (1987-99) with the Braves (11) and Cubs (2), he hit .262 with 217 doubles, 33 triples, 122 homers, 513 RBIs, 691 runs and 65 steals in 1,407 games; All-Star Game selection in 1993 and 1997 ... majoring in pre-business ... born Cooper Hayes Blauser on March 24, 2003 in Johns Creek, Ga.

40

54



CAM CANNARELLA

- **ॐ** INF/OF L-R 6-0 175 FR. HS
- **# HARTSVILLE, S.C.**
- **# HARTSVILLE HS**
- **SPORTS COMMUNICATION**

First-year freshman ... No. 477 freshman in the nation in the preseason by Perfect Game ... No. 96 freshman in the ACC in the preseason by Perfect Game.

Before Clemson: No. 125 shortstop in the nation by Perfect Game ... No. 12 player and No. 4 shortstop in South Carolina by Perfect Game ... lettered in baseball at Hartsville High School, where he was coached by Tony Gainey.

Personal: Majoring in sports communication ... born Cameron Glover Cannarella on Sept. 6, 2003 in Lexington, S.C.



BRODEY CONN

ॐ UT • L-R • 6-0 • 200 • FR. • HS

- **CLEMSON, S.C.**
- **SOLUTION** DANIEL HS
- **PRE-BUSINESS**

First-year freshman ... member of the 2022 Clemson football team as a safety and punter, as he also wears #40 in football ... No. 166 freshman in the ACC in the preseason by Perfect Game.

Football (2022): Played one game on special teams against Louisiana Tech on Sept. 17 ... suffered a season-ending injury midseason.

Before Clemson: No. 274 second baseman in the nation by Perfect Game ... No. 28 player and No. 9 second baseman in South Carolina by Perfect Game ... allstate as a senior ... all-region as a senior ... team MVP as a senior ... North-South All-Star Game ... All-Mountain Lakes as a junior and senior ... Palmetto Games in 2020 and 2021 ... team offensive MVP as a junior ... all-state in football as a senior ... all-region in football as a junior and senior ... All-Mountain Lakes in football as a junior and senior ... lettered four times in baseball and three times in football at D.W. Daniel High School, where he was coached by David Weathers.

Personal: His father, Mickey, is Clemson's co-defensive coordinator and safeties coach; played football at Alabama ... his cousin, Chase Brice, was a quarterback at Clemson in 2018 and 2019 before transferring to Duke and Appalachian State ... majoring in pre-business ... born Brodey Charles Conn on Aug. 30, 2003 in Snellville, Ga.



NICK COUCH

- **ॐ** C/OF R-R 5-11 170 **\$0. JC
- **GREENVILLE. S.C.**
- **SPARTANBURG METHODIST COLLEGE**
- **\$\text{LANDSCAPE}\$** ARCHITECTURE

First-year junior college transfer.

Before Clemson: Was 3-for-10 (.300) with two doubles, five RBIs and four runs in eight games over two seasons (2020,21) at Spartanburg Methodist College under Head Coach Tim Wallace ... first-team Academic All-American at Spartanburg Methodist College in 2021 ... all-state at J.L. Mann High School ... lettered two times in baseball at J.L. Mann High School, where he was coached by Brian Simpson.

Personal: His father, Bobby, played football at Wofford from 1985-89 ... majoring in landscape architecture ... born Nicholas Roper Couch on June 28, 2001 in Greenville, S.C.



JACK CRIGHTON

3

39

50

- **ॐ** OF/INF R-R 6-2 195 FR. HS
- **ROCHESTER HILLS, MICH.**
- **ORCHARD LAKE ST. MARY'S PREPARATORY**
- **PRE-BUSINESS**

First-year freshman ... top-100 freshman in the nation in the preseason by Perfect Game ... No. 36 freshman in the ACC in the preseason by Perfect Game ... top-27 ACC prospect for the 2025 draft in the preseason by Perfect Game.

Before Clemson: No. 249 player and No. 14 third baseman in the nation by Perfect Game ... No. 7 player and No. 1 third baseman in Michigan by Perfect Game ... Michigan All-Star team selection as a senior ... first-team all-state as a senior ... academic all-state as a senior ... member of three state championship and three conference championship teams ... lettered four times in baseball and four times in basketball at Orchard Lake St. Mary's Preparatory, where he was coached by Matt

Personal: His father, Brad, played baseball at College of the Ozarks ... his mother, Courtney, played basketball at Oakland ... majoring in pre-business ... born Jack James Crighton on Sept. 5, 2003 in Troy, Mich.



ETHAN DARDEN

- **♦ LHP L-L 5-11 170 FR. HS**
- **ROCK HILL. S.C.**
- *** NORTHWESTERN HS**
- **PRE-BUSINESS**

First-year freshman ... No. 175 freshman in the ACC in the preseason by Perfect Game

Before Clemson: No. 193 lefthander in the nation by Perfect Game ... No. 32 player and No. 7 lefthander in South Carolina by Perfect Game ... lettered in baseball at Northwestern High School, where he was coached by Ryan Hunt.

Personal: Majoring in pre-business ... born Ethan Lynn Darden on Nov. 6, 2003 in Rock Hill, S.C.



DILLARD

ॐ INF • R-R • 5-9 • 185 • FR. • HS

- **ANDERSON, S.C.**
- *** T.L. HANNA HS**
- **SPORTS COMMUNICATION**

First-year freshman ... No. 142 freshman in the ACC in the preseason by Perfect Game.

Before Clemson: No. 202 shortstop in the nation by Perfect Game ... No. 22 player and No. 8 shortstop in South Carolina by Perfect Game ... all-state and all-region selection ... region MVP ... member of the district championship team ... starting quarterback as a senior ... lettered four times in baseball and one time in football at T.L. Hanna High School, where he was coached by Daniel Crenshaw.

Personal: His great grandfather, Bill, played football at Clemson from 1932-34 and is a member of the Clemson Hall of Fame ... majoring in sports communication ... born Jason Kenneth Dillard on May 10, 2004 in Anderson, S.C.

33

22



NATHAN 41 DVORSKY

- **ॐ** RHP R-R 6-0 195 FR. HS
- **SUWANEE, GA.**
- **UNITED STATE OF THE PART OF T**
- **PARKS. RECREATION & TOURISM MANAGEMENT**

First-year freshman \dots No. 174 freshman in the ACC in the preseason by Perfect Game.

Before Clemson: No. 570 righthander in the nation by Perfect Game ... No. 153 player and No. 48 righthander in Georgia by Perfect Game ... first-team all-region as a senior ... pitched a no-hitter as a senior ... lettered three times in baseball at Lambert High School, where he was coached by Rick Howard.

Personal: Majoring in parks, recreation & tourism management ... born Nathan Alan Dvorsky on May 13, 2004 in Naperville, III.



HOGAN GARNER

ॐ C • R-R • 5-11 • 185 • FR. • HS

- **CHARLESTON. S.C.**
- **SAMES ISLAND CHARTER HS**
- **PRE-BUSINESS**

First-year freshman \dots No. 161 freshman in the ACC in the preseason by Perfect Game.

Before Clemson: No. 136 catcher in the nation by Perfect Game ... No. 25 player and No. 2 catcher in South Carolina by Perfect Game ... AAAA player-of-the-year ... lettered five times in baseball at James Island Charter High School, where he was coached by Matt Spivey.

 $\begin{tabular}{ll} \textbf{Personal:} & \textbf{Majoring in pre-business} \dots \textbf{born Hogan Alex Garner on April 14, 2004} \\ \textbf{in Denver, Colo.} \\ \end{tabular}$



NATHAN HALL

♦ OF • R-R • 6-2 • 195 • FR. • HS

- LEXINGTON. S.C.
- LEXINGTON HS
- COMMUNICATION

First-year freshman ... No. 463 freshman in the nation in the preseason by Perfect Game ... No. 92 freshman in the ACC in the preseason by Perfect Game.

Before Clemson: No. 100 outfielder in the nation by Perfect Game ... No. 11 player and No. 3 outfielder in South Carolina by Perfect Game ... AAAAA state player-of-the-year as a junior ... lettered three times in baseball at Lexington High School, where he was coached by Brian Hucks.

Personal: His father ran track and was a pole vaulter at Penn ... majoring in communication ... born Nathan Jozef Hall on Sept. 17, 2003 in Philadelphia, Pa.



JACOB JARRELL

ॐ C • R-R • 5-11 • 205 • FR. • HS

- **FLORENCE, S.C.**
- **P27 ACADEMY**
- **COMPUTER INFORMATION SYSTEMS**

First-year freshman \dots No. 180 freshman in the ACC in the preseason by Perfect Game.

Before Clemson: No. 224 catcher in the nation by Perfect Game ... No. 34 player and No. 5 catcher in South Carolina by Perfect Game ... conference all-star as a senior ... lettered four times in baseball at P27 Academy, where he was coached by Corey Warner.

Personal: His mother played softball at North Carolina and was a softball coach at UNCW ... pronounced JAYR-uhl ... majoring in computer information systems ... born Jacob William Jarrell on Oct. 27, 2002 in Wilmington, N.C.



LLEYTON LACKEY

55

- **#** OF S-L 5-6 165 FR. HS
- **EVANS, GA.**
- **EVANS HS**
- **PRE-BUSINESS**

First-year freshman \dots No. 352 freshman in the nation in the preseason by Perfect Game \dots No. 76 freshman in the ACC in the preseason by Perfect Game.

Before Clemson: No. 424 player and No. 78 outfielder in the nation by Perfect Game ... No. 41 player and No. 12 outfielder in Georgia by Perfect Game ... All-American by Minority Baseball Prospects ... first-team all-state as a junior and senior ... first-team all-region in football as a junior and senior ... lettered in baseball and football at Evans High School, where he was coached by Jay Matthews.

Personal: Majoring in pre-business ... born Lleyton Louis Lackey on June 29, 2003 in Evans, Ga.



NOLAN NAWROCKI

- **ॐ** INF R-R 6-1 200 FR. HS
- *** ROCKVILLE CENTRE. N.Y.**
- **CHAMINADE HS**
- **PRE-BUSINESS**

First-year freshman \dots No. 233 freshman in the nation in the preseason by Perfect Game \dots No. 49 freshman in the ACC in the preseason by Perfect Game.

Before Clemson: No. 297 player and No. 70 shortstop in the nation by Perfect Game ... No. 9 player and No. 2 shortstop in New York by Perfect Game ... New York State Catholic League champion as a senior ... Long Island Catholic League MVP ... Long Island Catholic League champion as a junior ... lettered two times in baseball at Chaminade High School, where he was coached by Mike Pienkos.

Personal: His father, Raymond Jr., played baseball at Cumberland and football at Pace ... his cousin, Mike, played football at Penn ... his grandfather, Raymond Sr., played baseball and football at Columbia ... pronounced nuh-RAH-kee ... majoring in pre-business ... born Nolan Patrick Nawrocki on March 12, 2004 in Rockville Centre, N.Y.

18



JACK REYNOLDS

- **ॐ** INF L-R 5-10 175 FR. HS
- **COLUMBIA, S.C.**
- **P27 ACADEMY**
- **PARKS. RECREATION & TOURISM MANAGEMENT**

First-year freshman ... No. 240 freshman in the nation in the preseason by Perfect Game ... No. 51 freshman in the ACC in the preseason by Perfect Game.

Before Clemson: No. 304 player and No. 73 shortstop in the nation by Perfect Game ... No. 4 player and No. 1 shortstop in South Carolina by Perfect Game ... member of the state championship team ... lettered four times in baseball at P27 Academy, where he was coached by Corey Warner.

Personal: His father played basketball at Davis & Elkins ... majoring in parks, recreation & tourism management ... born Jackson Stewart Reynolds on June 16, 2003 in Columbia. S.C.



TRISTAN SMITH

- **\$\text{LHP} \circ \text{R-L} \circ 6-2 \circ 200 \circ \text{FR.} \circ \text{HS}\$**
- **BOILING SPRINGS, S.C.**
- **BOILING SPRINGS HS**
- **PARKS, RECREATION & TOURISM MANAGEMENT**

First-year freshman who is one of the highest-rated players in the class ... No. 6 freshman in the nation in the preseason by Perfect Game ... No. 1 freshman in the ACC in the preseason by Perfect Game ... No. 11 ACC prospect for the 2024 draft in the preseason by Perfect Game.

Before Clemson: No. 24 player and No. 6 lefthander in the nation by Perfect Game ... No. 2 player and No. 1 lefthander in South Carolina by Perfect Game ... member of the district championship team ... lettered five times in baseball at Boiling Springs High School, where he was coached by Jeffrey Lipscomb.

Personal: Majoring in parks, recreation & tourism management ... born James Tristan Smith on May 25, 2003 in Boiling Springs, S.C.



WILLIE WEISS

ॐ RHP • R-R • 6-3 • 225 • ^*SR. • TR

20

PORTLAND, ORE.

UNIVERSITY OF MICHIGAN

***** ATHLETIC LEADERSHIP IN EDUCATION

First-year graduate transfer from Michigan ... No. 47 senior in the nation in the preseason by Perfect Game ... No. 52 transfer in the nation in the preseason by D1Baseball.

Before Clemson: Was 9-6 with 17 saves, a 3.67 ERA, .196 opponents' batting average and 127 strikeouts 100.2 innings pitched over 70 appearances (one start) in three seasons (2019,21,22) at Michigan under Head Coach Erik Bakich ... Third-Team All-Big Ten selection in 2021 ... All-Big Ten Academic in 2021 ... freshman All-American by Collegiate Baseball and Perfect Game ... All-Big Ten Freshman selection ... No. 446 player and No. 20 righthander in the nation by Perfect Game ... No. 1 player in Oregon by Perfect Game ... first-team All-American by Collegiate Baseball ... honorable mention All-American by Perfect Game as a senior ... first-team All-West Region by Perfect Game as a senior ... state Gatorade Player-of-the-Year ... AAAAAA state pitcher-of-the-year as a senior ... first-team all-state as a pitcher and infielder as a junior and senior ... member of the state championship team as a senior ... first-team all-state infielder as a junior ... Metro League Player-of-the-Year as a senior ... first-team all-state infielder as a junior ... Metro League Player-of-the-Year as a junior ... Area Code Games ... lettered four times in baseball at Westview High School, where he was coached by Matt Bailie.

Personal: Majoring in athletic leadership in education ... born William Stephen Weiss on March 3, 2000 in Portland, Ore.

WEISS' OVERALL STATS

Year	ERA	W-L	G-S	CG S	SHO	sv	IP	Н	R	ER	BB	S0
2019*	2.97	2-2	27-0	0	0	9	39.1	25	15	13	32	50
2021*	2.63	4-2	21-1	0	0	5	27.1	17	9	8	13	40
2022*	5.29	3-2	22-0	0	0	3	34.0	27	23	20	21	37
Totals	3.67	9-6	70-1	0	0	17	100.2	69	47	41	66	127

* - Michigan

WEISS' NCAA TOURNAMENT STATS

Year	ERA	W-L	G-S	CG S	SHO	SV	IP	н	R	ER	BB	SO
2019*	3.00	0-0	4-0	0	0	0	3.0	0	1	1	3	3
2021*	4.50	0-0	1-0	0	0	0	2.0	2	1	1	1	2
Totals	3.60	0-0	5-0	0	0	0	5.0	2	2	2	4	3

* - Michigan



AGAINST ALL COMPETITION

			_						
Opponent(First Game - Last Game)	G	W	L	Win %	^CU	^Opp	Home	Away	Neutral
Adelphi(1959)	1	1	0	1.000	16	8	1-0		
Alabama ⁽¹⁹¹⁹⁻¹⁰⁾	26	13	13	.500	160	150	6-5	4-6	3-2
App State ⁽¹⁹⁷³⁻¹⁴⁾ Arizona ⁽¹⁹⁵⁸⁻⁹⁰⁾	21 5	19	3	.905	168 27	64 23	17-2	2-0	2-3
Arizona State(1977-15)	5	1	4	.200	23	35		0-2	1-2
Arkansas ⁽¹⁹⁸⁷⁻⁰²⁾	6	3	3	.500	40	34	2-1	1-0	0-2
Arkansas State(1995)	1	1	0	1.000	7	2	2-1	1-0	1-0
Armstrong State(1989)	2	1	1	.500	7	6			1-1
Auburn***(1901-2010)	93	42	48	.468	506	552	16-17	18-29-3	8-2
Austin Peay(1973-18)	4	3	1	.750	24	13	2-1		1-0
Ball State(1984)	3	1	2	.333	15	11	1-2		
Baylor ⁽²⁰⁰⁵⁾	3	1	2	.333	6	15		1-2	
Belmont Abbey(1904-71)	6	6	0	1.000	58	16	3-0	3-0	
Birmingham-Southern(1923-04)	4	3	1	.750	21	15		1-1	2-0
Boston College(2006-22)	52	42	10	.808	366	206	22-5	20-4	0-1
Bradley ⁽¹⁹⁵⁰⁾	2	1	1	.500	10	3			1-1
Brigham Young(1988)	1	0	1	.000	2	9			0-1
Buffalo ⁽¹⁹⁶⁹⁾	3	3	0	1.000	61	9	3-0		0.1
Cal State Fullerton(2006)	1	0	1	.000	6	7			0-1
Cal State LA(1977)	1	0	1	.000	0	1	1.0		0-1
California ⁽¹⁹⁸⁰⁻⁹⁷⁾	4	1	3	.250	40	33	1-2	0.1	0-1
Campbell(1982-90)	5 1	3 0	2	.600	37 4	22	3-1 0-1	0-1	
Central Michigan ⁽¹⁹⁷³⁾				.000		8		2.0	
Charleston Southern(1976-18) Charlotte(1985-19)	21 16	20 13	1 3	.952 . 813	163 157	60 74	17-1 9-2	3-0 4-1	
Cincinnati(1936-21)	7	5	2	.714	52	34	9- <u>2</u> 4-1	4-1	1-1
Coastal Carolina(1986-22)	59	47	12	.797	516	292	34-7	11-5	2-0
College of Charleston(1899-2022)		30	5	.857	282	134	21-4	8-0	1-1
Colorado State(1959)	1	1	0	1.000	7	134	21-4	3-0	1-0
Columbus ⁽¹⁹⁷⁷⁻⁹¹⁾	8	7	1	.875	70	23	2-0	5-1	1.0
Cornell(1899-80)	6	4	2	.667	40	34	3-1	5-1	1-1
Creighton ⁽¹⁹⁹⁰⁻⁹⁹⁾	5	1	4	.200	29	35	5-1		1-4
CSUN ⁽¹⁹⁹⁷⁾	2	1	1	.500	13	25			1-1
Davidson(1903-2011)	37	28	9	.757	373	135	20-3	8-5	0-1
Dayton ⁽²⁰¹⁰⁾	1	1	0	1.000	6	5	1-0		
DBU ⁽²⁰¹⁸⁾	3	3	0	1.000	24	4	3-0		
Delaware(1999)	1	1	0	1.000	17	3			1-0
Duke**(1904-2021)	207	130	75	.633	1432	969	68-31-1	51-30-1	11-14
East Carolina(1968-05)	22	13	9	.591	120	83	9-2	4-6	0-1
East Tennessee State(1969-22)	30	23	7	.767	240	94	21-5	2-2	
Eastern Kentucky(1992)	2	2	0	1.000	29	0	2-0		
Eastern Michigan(1975-14)	8	4	4	.500	49	35	4-2	0-1	0-1
Elon(1920-17)	24	17	7	.708	161	119	16-7		1-0
Erskine(1898-85)	102	72	30	.706	537	335	34-10	30-14	8-6
FIU ⁽¹⁹⁸⁵⁻⁸⁷⁾	4	2	2	.500	14	19	1-1	1-1	
Florida ⁽¹⁹²⁸⁻⁸³⁾	30	12	18	.400	186	200	1-1	9-16	2-1
Florida Atlantic(1998)	2	1	1	.500	11	11	1-1		
Florida Gulf Coast ⁽²⁰¹⁰⁾	4	3	1	.750	32	15	3-1		
Florida Southern(1974-76)	4	2	2	.500	22	13		2-2	
Florida State*(1958-22)	155	72	82	.468	882	933	37-24	21-44-1	
Fordham ⁽¹⁹⁸⁸⁾ Francis Marion ⁽¹⁹⁷⁶⁻⁸⁶⁾	10	9	0	1.000	3	2	4.1	F 0	1-0
Fresno State(1988-94)	6	2	1 4	.900	95 44	37 51	4-1	5-0 0-1	2-3
Furman****(1896-2020)	216	155	57	.727	1740	973	84-26-1	63-28-2	8-3-1
Gardner-Webb(1975-19)	12	11	1	.917	112	39	10-0	1-1	0-3-1
George Mason ⁽¹⁹⁹⁵⁻⁰⁷⁾	9	8	1	.889	106	20	8-1	1-1	
George Washington ⁽¹⁹⁵⁸⁻⁸⁸⁾	4	3	1	.750	17	13	1-0	0-1	2-0
Georgia**(1900-2022)	240	110	128	.463	1439	1380	58-52-2	49-72	3-4
Georgia Regents(1984-91)	3	3	0	1.000	42	7	2-0	1-0	
Georgia Southern*(1959-21)	91	60	30	.665	709	443	31-13	22-17-1	7-0
Georgia State(2021-22)	2	1	1	.500	8	8	1-1		
Georgia Tech***(1902-2022)	236	119	114	.511	1530	1427	54-26-1	45-79-2	20-9
Gordon ⁽¹⁹⁰⁹⁾	1	0	1	.000	3	5		0-1	
Grand Canyon(1994)	2	2	0	1.000	12	1			2-0
Guilford ⁽¹⁹¹⁸⁾	2	0	2	.000	3	7	0-2		
Hartford ⁽²⁰²²⁾	3	3	0	1.000	47	7	3-0		
Hawaii ⁽¹⁹⁹⁴⁾	1	1	0	1.000	7	3		1-0	
Hawaii Hilo(1994)	3	3	0	1.000	29	9		3-0	
High Point(1976-14)	10	10	0	1.000	65	14	9-0	1-0	
Hobart(1902)	1	1	0	1.000	10	2	1-0		
Holy Cross ⁽¹⁹⁵⁸⁻¹²⁾	2	1	1	.500	20	21	1-0		0-1
Howard ⁽¹⁹⁷⁸⁻⁸²⁾	10	10	0	1.000	102	28	10-0		1.0
Illinois(1986-19)	3	3	0	1.000	32	14	3-0		1-0
Indiana ⁽²⁰²²⁾ Jacksonville ⁽¹⁹⁶⁹⁻⁹⁵⁾	5		0	1.000		8	3-0	1.0	
Jacksonville State(2019)	1	3 0	2	.600	32	29 9	2-0	1-2	0-1
James Madison(1976-16)	23	21	2	.913	190	72	20-0	1-2	0-1
Kansas ⁽¹⁹⁹³⁻⁰⁶⁾	4	21	2	.500	17	20	20-0	1-2	0-1
Kansas State(1993-99)	4	3	1	.750	31	17	3-0		0-1
Kennesaw State(2018)	2	2	0	1.000	16	- 6	1-0	1-0	0.1
Kent State*(1969)	3	1	1	.500	29	16	1-1-1		
Kentucky(1950-97)	9	6	3	.667	50	35	6-1		0-2
Lewis ⁽¹⁹⁷⁷⁻⁷⁸⁾	6	6	0	1.000	31	12	6-0		
Lewis-Clark State(1994)	1	0	1	.000	2	9			0-1
Liberty(1988-20)	11	5	6	.455	58	58	5-3	0-1	0-2
Long Beach State(1988-91)	2	1	1	.500	21	19			1-1
Louisiana(1991-00)	3	1	2	.333	29	23			1-2
Louisville ⁽¹⁹⁷⁰⁻²²⁾	31	17	14	.548	202	155	12-6	2-7	3-1

Opponent ^(First Game - Last Game)	G	W	L	Win %	^CU	^Opp	Home		Neutral
Maine(1991-16)	26	24	2	.923	248	93	20-2	1-0	3-0
Marshall(1975-90)	17	15	2	.882	179	53	15-1	45.00	0-1
Maryland ⁽¹⁹²³⁻¹⁴⁾	164	123	41	.750	1192	659	67-9	45-28	11-4
Massachusetts ⁽¹⁹⁵⁹⁻⁶⁹⁾ Memphis ⁽²⁰⁰⁷⁾	<u>6</u> 3	5 2	1	.833	49 19	28 10	5-1 2-1		
Mercer*(1901-2008)	35	19	15	.557	184	140	10-1	9-14-1	
Miami (Fla.)*(1977-22)	77	31	45	.409	415	473	13-14	10-22-1	8-9
Miami (Ohio)(1965-10)	4	4	0	1.000	49	1	4-0	10 LL 1	
Michigan ⁽¹⁹²⁵⁻²⁹⁾	6	0	6	.000	12	48	0-6		
Michigan State*(1935-22)	21	10	10	.500	129	141	4-9-1		6-1
Middle Tennessee(2000)	2	2	0	1.000	25	3	2-0		
Mississippi College(1923)	2	1	1	.500	4	2	1-1		
Mississippi State(1968-07)	13	8	5	.615	75	61	3-0	4-5	1-0
Missouri State(1993-99)	5	4	1	.800	33	46			4-1
Morehead State(1997-18)	6	6	0	1.000	35	13	6-0		
Navy ⁽¹⁹⁶³⁻⁹⁵⁾	2	2	0	1.000	25	8	1-0		1-0
NC State*(1921-2022)	212	121	90	.573	1419	1178	60-32-1	47-45	
Nebraska ⁽¹⁹⁹³⁻⁰²⁾	2	1	1	.500	11	15			1-1
Nevada ⁽¹⁹⁹⁷⁻¹⁷⁾	5	3	2	.600	37	29	2-1		1-1
New Hampshire(1994)	1	1	0	1.000	4	1	1-0	1.0	
New Orleans ⁽¹⁹⁸⁵⁻⁸⁹⁾ New York Tech ⁽²⁰⁰¹⁾	7	3	0	.429	49	48	2.0	1-2	2-2
Newberry*(1900-78)	88	<u>5</u>	37	1.000	51 475	3 369	3-0 25-11-1	24-25	1-1
North Carolina*(1901-2022)	199	102	96	.515	1046	986	50-32-1	37-49	15-15
North Carolina A&T(2005)	1	1	0	1.000	12	2	1-0	37-43	13-13
North Georgia ⁽¹⁹⁰⁹⁻²⁵⁾	5	3	2	.600	41	24	3-2		
Northeastern ⁽²⁰²²⁾	3	2	1	.667	22	15	2-1		
Northwestern(1997)	2	2	0	1.000	22	9			2-0
Notre Dame(1994-22)	26	13	13	.500	123	110	6-7	6-6	1-0
Oglethorpe(1917-59)	14	6	8	.429	61	72	2-3	4-5	
Ohio*(1937-01)	33	19	13	.593	217	176	19-13-1		
Ohio State(1954-03)	15	10	5	.667	86	62	9-3		1-2
Oklahoma ⁽¹⁹⁹²⁻¹⁰⁾	2	1	1	.500	12	11			1-1
Oklahoma State(1991-16)	8	4	4	.500	43	40	2-3		2-1
Old Dominion(1983-05)	38	31	7	.816	249	122	27-5	4-2	
Ole Miss ⁽¹⁹²³⁻¹⁹⁾	16	7	9	.438	65	93		6-9	1-0
Oral Roberts(2005-06)	3	3	0	1.000	25	16	3-0		
Oregon(2014)	1	0	1	.000	1	18			0-1
Oregon State(1988-01)	5	3	2	.600	42	29	2.0		3-2
Pacific ⁽²⁰⁰⁷⁾ Penn State ⁽¹⁹⁵⁹⁻⁷⁵⁾	2	3 0	2	1.000	17 4	10 12	3-0		0.2
Pepperdine ⁽²⁰¹⁵⁾	1	0	1	.000	8	10			0-2
Pittsburgh ⁽²⁰¹⁴⁻²²⁾	11	7	4	.636	65	64	2-1	5-3	0-1
Presbyterian(1906-2022)	89	66	23	.742	677	377	41-10	22-10	3-3
Princeton ⁽¹⁹⁹¹⁻⁰³⁾	2	2	0	1.000	20	11	41-10	22-10	2-0
Purdue ⁽²⁰⁰²⁾	3	3	0	1.000	18	11	3-0		
Rhode Island(1967-68)	5	3	2	.600	26	19	3-2		
Rice ⁽¹⁹⁹⁴⁻⁰⁰⁾	4	2	2	.500	25	26			2-2
Richmond ⁽¹⁹¹⁵⁻⁰¹⁾	4	3	1	.750	33	21	3-1		
Rider ⁽¹⁹⁷⁰⁾	2	2	0	1.000	10	3	2-0		
Riverside Military (1909-10)	3	2	1	.667	11	10	2-0	0-1	
Rollins(1950-80)	11	4	7	.364	60	59	1-1	3-6	
Rutgers ⁽¹⁹⁸⁸⁻⁹³⁾	2	1	1	.500	8	9			1-1
Sacred Heart ⁽²⁰¹¹⁾	1	1	0	1.000	11	1	1-0		
Saint John's(1975-18)	7	6	1	.857	55	27	2-0		4-1
Saint Louis(2013)	1	1	0	1.000	10	2			1-0
San Jose State(2000)	1	1	0	1.000	10	6			1-0
Seton Hall(1987-01)	6	6	0	1.000	70	26	5-0		1-0
Siena ⁽¹⁹⁹⁶⁾	2	2	0	1.000	27	5	2-0	0.0	
South Alabama(1973-19) South Carolina**(1899-2022)	330	8 185	6 143	.571	86 1946	63 1648	6-4 102-46	2-2 70-85-2	13-12
South Florida(1996-98)	4	2	2	. 564	1546	1546	1-2	70-85-2	1-0
Southern California (1990-98)	2	0	2	.000	5	9	0-1		0-1
Southern Mississippi(2010)	1	1	0	1.000	10	1	0-1		1-0
Springfield ⁽¹⁹⁶⁷⁻⁶⁸⁾	3	3	0	1.000	22	6	3-0		
Stanford ⁽¹⁹⁹⁵⁻⁰⁰⁾	2	0	2	.000	7	18			0-2
Stetson(1976-98)	7	6	1	.857	71	30	3-0	1-1	2-0
Stony Brook ⁽²⁰²⁰⁾	3	3	0	1.000	6	1	3-0		
Tampa ⁽¹⁹⁹²⁾	3	3	0	1.000	34	6	3-0		
Temple ⁽¹⁹⁷⁷⁾	1	1	0	1.000	13	4			1-0
Tennessee(1925-97)	34	23	11	.676	237	158	14-3	8-5	1-3
Tennessee Tech(2003-19)	6	6	0	1.000	46	21	6-0		
Texas A&M ⁽¹⁹⁹⁹⁾	3	1	2	.333	17	28		1-2	
Texas State(1997)	1	0	1	.000	7	12			0-1
Texas Tech(1993-04)	4	2	2	.500	25	21		1-2	1-0
The Citadel(1900-2019)	104	86	18	.827	897	425	49-7	32-11	5-0
Toledo(1976-77)	8	5	3	.625	48	25	5-3		
Troy ⁽¹⁹⁸²⁾	2	1	1	.500	7	5	0.1	1-1	
UAB ⁽²⁰¹²⁾	3	2	1	.667	14	7	2-1		
UC Irvine ⁽²⁰⁰⁵⁾ UCF ⁽¹⁹⁹⁸⁻⁰⁸⁾	3	3	0	1.000	18	8	3-0	2.0	1 1
UCLA(1992)	8	5	3	. 625	45	35	1-2	3-0	1-1 0-1
UConn(2011)	2	0	2	.000	7	21	0-2		0-1
UNC Asheville(1998-09)	4	4	0	1.000	57	13	4-0		
UNC Greensboro(2008-17)	4	4	0	1.000	28	22	4-0		
UNCW(1976-09)	42	34	8	.810	342	157	21-3	13-5	
UNLV ⁽¹⁹⁹¹⁻¹⁴⁾	11	7	4	.636	82	56	3-1	3-3	1-0
USC Aiken(1984-85)	2	2	0	1.000	26	6	1-0	1-0	

AGAINST ALL COMPETITION

Opponent(First Game - Last Game)	G	W	L	Win %	^CU	^Opp	Home	Away	Neutral
USC Upstate(2009-22)	7	6	1	.857	74	32	5-1		1-0
UT Arlington(1990-95)	2	2	0	1.000	26	5		1-0	1-0
Valdosta State(1978-87)	17	13	4	.765	100	60	2-0	11-4	
Vanderbilt ⁽¹⁹⁸⁴⁻¹⁸⁾	8	3	5	.375	45	53	2-5	1-0	
Vermont ⁽¹⁹⁷⁰⁾	1	1	0	1.000	14	2	1-0		
Villanova ⁽¹⁹⁹¹⁾	1	1	0	1.000	8	3			1-0
Virginia ⁽¹⁹⁵⁵⁻²²⁾	170	112	58	.659	1160	723	56-18	45-31	11-9
Virginia Tech**(1902-2022)	77	49	26	.649	490	361	29-8-1	15-15-1	5-3
VMI ⁽¹⁹¹⁶⁻²⁰¹⁹⁾	4	4	0	1.000	29	14	3-0	1-0	
Wake Forest*(1901-2022)	203	142	60	.702	1383	1012	72-23-1	55-33	15-4
Washington ⁽¹⁹⁹⁴⁻⁹⁹⁾	3	2	1	.667	17	16			2-1
Washington and Lee(1948-54)	3	2	1	.667	42	10	2-1		
Washington State(1988)	1	0	1	.000	5	6			0-1
West Virginia(1951-15)	13	11	2	.846	92	30	7-2		4-0

Opponent(First Game - Last Game)	G	W	L	Win %	^CU	^Opp	Home	Away	Neutral
West Virginia Wesleyan(1916-1	7) 3	1	2	.333	12	17	1-2		
Western Carolina(1974-18)	81	65	16	.802	746	406	46-5	18-11	1-0
Western Michigan(1958-73)	3	1	2	.333	15	21	1-1		0-1
Wichita State(1981)	1	0	1	.000	2	7	0-1		
William & Mary(2000-18)	9	8	1	.889	54	36	8-1		
Wingate ⁽¹⁹⁸³⁾	1	1	0	1.000	11	7		1-0	
Winthrop ⁽¹⁹⁸¹⁻²²⁾	32	25	7	.781	232	132	20-6	4-1	1-0
Wofford*(1898-2022)	107	82	24	.771	791	417	45-8	34-15	3-1-1
Wright State(2010-17)	9	7	2	.778	54	35	7-2		
Xavier ⁽²⁰¹⁴⁾	1	0	1	.000	4	6			0-1
Yale(1947-17)	7	6	1	.857	52	33	4-0	0-1	2-0
Totals	4637	2951	1656	.640	31,518	22,113	1712-607-13	955-845-15	284-204-2

^{* -} includes one tie (Clemson has 30 ties in history); ^ - runs; Note: **Bold** denotes 2023 opponent.



BOSTON COLLEGE

at Clemson:	Overall:				42	-10
at Boston College:						
at Neutral:	at Doug Kings	mo	re St	adium	:2	2-5
ACC Regular-Season Games: 42-9 ACC Tournament Games:	at Boston Coll	ege	e:		2	0-4
ACC Tournament Games:	at Neutral:					0-1
One-Run Games:	ACC Regular-S	Sea	son G	ames:	4	2-9
Extra-Inning Games:	ACC Tourname	ent	Gam	es:		0-1
Extra-Inning Games:						
Longest CU Win Streak:						
Dingest BOC Win Streak:	Longest CU W	in :	Strea	k: 1	2(201	5-19)
Biggest CU Win:16-2(2008), 15-1(2022) Biggest BOC Win:	Longest BOC	Wir	Stre	ak:	2(200	08,19)
Date						
Site	Riggest ROC \	Nin		, -		
4-21-2006 * A W 6 3 4-22-2006(1) * A L 2 3 4-22-2006(2) * A W 4 1 5-5-2007 * H W 4 3 5-6-2007(2) * H W 7 6 3-14-2008 * H L 6 6 7 3-15-2008 * H L 6 6 7 3-15-2008 * H W 16 2 3-27-2009 * A W 7 6 3-28-2009(2) * A W 7 6 3-28-2009(2) * A W 5 3 3-28-2009(2) * A W 5 3 3-28-2009(2) * A W 5 3 4-2-2010 * H W 15 2 4-3-2010 * H W 14 9 4-15-2011 * A W 9 2 4-15-2011 * A W 9 2 3-16-2012 * H W 6 4 3-17-2012 * H W 6 4 3-17-2012 * H W 6 3 3-18-2012 * H W 6 3 3-18-2012 * H W 6 3 4-5-2013 * A W 7 5 4-6-2013 * A W 7 5 4-6-2014 * H W 8 4 5-15-2014 * H W 8 4 5-16-2014 * H W 8 8 4-12-2015 * A W 15 6 4-11-2015 * A W 15 6 4-11-2015 * A W 6 3 3-18-2016 * H W 6 3 3-18-2016 * H W 6 3 3-18-2016 * H W 10 0 3-26-2017 * A1 W 2 0 3-25-2017 * A1 W 1 0 3-26-2017 * A1 W 2 0 3-25-2018 * H W 9 5 3-24-2019 * A W 9 5 3-24-2010 * H W 7 6 3-26-2021 * H W 15 1 5-20-2022 * H W 15 1 5-20-2022 * H W 5 5 0				W-I	CII	
4-22-2006(1)						
4-22-2006(2) *		*				
5-5-2007(1) * H W 4 3 5-6-2007(1) * H W 7 6 5-6-2007(2) * H W 7 6 5-6-2007(3) * H W 7 6 3-14-2008 * H L 4 6 3-15-2008 * H L 4 6 3-15-2008 * H L 6 7 3-16-2008 * H W 16 2 3-27-2009(2) * A L 1 13 3-28-2009(2) * A W 5 3 4-2-2010 * H W 15 2 4-3-2010 * H W 15 2 4-3-2010 * H W 14 9 4-15-2011 * A W 9 2 4-16-2011(3) * A W 7 5 4-16-2011(2) * A W 9 2 4-16-2011(2) * A W 9 2 3-16-2012 * H W 6 4 3-17-2012 * H W 6 3 3-18-2012 * H W 6 3 3-18-2012 * H W 5 1 4-5-2013 * A W 9 2 4-7-2013 * A W 10 0 5-15-2014 * H W 8 4 5-16-2014 * H W 8 4 5-16-2014 * H W 8 6 3-18-2016 * H W 6 3 3-25-2017 * A1 W 8 2 3-25-2017 * A1 W 8 2 3-25-2017 * A1 W 8 2 3-3-2-2019 * A W 9 5 3-24-2019 * A W 9 5 3-24-2010 * A W 16 12 3-27-2021(1) * A W 15 1 5-20-2022 * H W 5 5 0		*				
5-6-2007 ⁽¹⁾ * H						
5-6-2007(2) * H W 7 6 3-14-2008 * H L 4 6 3-15-2008 * H L 6 7 3-16-2008 * H W 16 2 3-27-2009 * A L 1 13 3-28-2009(2) * A W 5 3 4-2-2010 * H W 15 2 4-3-2010 * H W 15 2 4-3-2010 * H W 15 2 4-3-2010 * H W 14 9 4-15-2011 * A W 9 2 4-16-2011(2) * A W 9 2 4-16-2011(2) * A W 9 2 3-16-2012 * H W 6 3 3-18-2012 * H W 6 3 3-18-2012 * H W 5 1 4-5-2013 * A W 9 2 4-7-2013 * A W 9 2 4-7-2013 * A W 10 0 5-15-2014 * H W 8 4 5-16-2014(2) * A W 15 0 5-15-2014 * H W 8 4 5-16-2014 * H W 8 4 5-16-2015 * A W 15 6 4-11-2015 * A W 15 7 3-2-2016 * H W 10 0 3-2-2-2017 * A W 10 0 3-2-2-2017 * A W 10 0 3-2-2-2018 * H W 10 0 3-2-2-2019 * A W 9 5 3-2-2-2010 * H W 12 5 3-8-2020 * H W 7 6 3-2-2-2021(1) * A W 15 1 5-20-2022 * H W 15 1 5-20-2022 * H W 5 5 0 *-ACC regular-season game; +-ACC						
3-14-2008 * H L 4 6 3-15-2008 * H W 16 2 3-27-2009 * A L 1 13 3-28-2009(1) * A W 5 3 4-2-2010 * H W 15 2 4-3-2010 * H L 5 11 4-4-2010 * H W 15 2 4-16-2011 * A W 7 5 4-16-2011(1) * A W 9 2 4-16-2011(1) * A W 9 2 4-16-2011(1) * A W 9 2 3-16-2012 * H W 6 4 3-17-2012 * H W 6 3 3-18-2012 * H W 5 1 4-5-2013 * A W 9 5 4-6-2013 * A W 7 5 4-6-2013 * A W 7 5 4-6-2013 * A W 10 5-15-2014 * H W 8 4 5-16-2014 * H W 8 4 5-16-2015 * A W 15 0 5-15-2016 * H W 6 3 3-18-2016 * H W 6 3 3-18-2016 * H W 6 3 3-18-2017 * A W 6 3 3-18-2018 * H W 6 3 3-18-2018 * H W 6 2 3-19-2016 * H W 6 3 3-18-2016 * H W 6 3 3-18-2016 * H W 6 3 3-28-2017 * A W 10 3-26-2017 * A W 10 3-26-2017 * A W 10 3-26-2017 * A W 8 1 3-23-2018 * H W 10 3-26-2017 * A W 8 1 3-23-2019 * A W 9 4 3-31-2018 * H W 10 3-28-2019 * A W 9 5 3-24-2019 * A W 12 5 3-24-2019 * A W 12 5 3-24-2021 * A W 15 10 3-24-2021 * A W 15 10 3-24-2021 * A W 15 11 5-20-2022 * H W 15 1 5-20-2022 * H W 15 1 5-20-2022 * H W 5 5 0						
3-15-2008 * H L 6 7 3-16-2008 * H W 16 2 3-27-2009 * A L 1 13 3-28-2009(2) * A W 5 3 4-2-2010 * H W 15 2 4-3-2010 * H W 15 2 4-3-2010 * H W 15 2 4-15-2011 * A W 9 2 4-15-2011 * A W 9 2 3-16-2011(2) * A W 9 2 3-16-2012 * H W 6 4 3-17-2012 * H W 6 3 3-18-2012 * H W 6 3 3-18-2012 * H W 5 1 4-5-2013 * A W 7 5 4-6-2013 * A W 9 2 4-7-2013 * A W 1 0 3-18-2014 * H W 8 4 5-16-2014 * H W 8 4 5-16-2014 * H W 8 0 4-11-2015 * A W 15 6 4-11-2015 * A W 15 6 4-11-2015 * A W 15 6 3-18-2016 * H W 6 3 3-18-2017 * A1 W 8 2 3-25-2017 * A1 W 8 2 3-3-2-2018 * H W 9 5 3-24-2019 * A W 9 7 3-6-2020 * H W 12 5 3-8-2020 * H W 15 1 3-27-2021(2) * A W 15 1 5-20-2022 * H W 15 1 5-20-2022 * H W 15 1 5-20-2022 * H W 5 5 0						
3-16-2008 * H W 16 2 3-27-2009 * A L 1 13 3-28-2009(2) * A W 7 6 3-28-2009(2) * A W 7 6 3-28-2009(2) * A W 5 3 3-28-2010 * H W 15 2 4-3-2010 * H L 5 11 4-4-2010 * H W 14 9 4-15-2011 * A W 9 2 3-16-2011(2) * A W 9 2 3-16-2012 * H W 6 4 3-17-2012 * H W 6 3 3-18-2012 * H W 6 3 3-18-2012 * H W 5 1 4-5-2013 * A W 9 2 4-7-2013 * A W 9 2 4-7-2013 * A W 1 0 5-15-2014 * H W 8 4 5-16-2014 * H W 8 4 5-16-2014 * H W 8 8 4-12-2015 * A W 15 6 4-11-2015 * A W 15 6 4-11-2015 * A W 6 3 3-18-2016 * H W 6 3 3-18-2017 * A1 W 1 0 3-26-2017 * A1 W 2 0 3-3-2-2018 * H W 9 5 3-24-2019 * A W 8 1 3-3-2-2019 * A W 8 1 3-3-2-2019 * A W 8 3 3-2-2-2019 * A W 9 5 3-24-2019 * A W 9 5 3-24-2021(1) * A W 10 10 10 10 10 10 10 10 10 10 10 10 10						
3-27-2009 * A L 1 13 3-28-2009(1) * A W 7 6 3-28-2009(2) * A W 5 3 4-2-2010 * H W 15 2 4-3-2010 * H W 15 2 4-3-2010 * H W 14 9 4-15-2011 * A W 9 2 4-16-2011(1) * A W 9 2 4-16-2011(2) * A W 9 2 3-16-2012 * H W 6 3 3-18-2012 * H W 6 3 3-18-2013 * A W 7 5 4-6-2013 * A W 9 2 4-7-2013 * A W 9 2 4-7-2013 * A W 1 0 5-15-2014 * H W 8 4 5-16-2014 * H W 8 4 5-16-2014 * H W 8 4 5-16-2014 * H W 10 0 5-15-2014 * H W 8 4 5-16-2015 * A W 15 6 4-11-2015 * A W 15 0 3-28-2017 * A W 8 2 3-25-2017 * A W 8 1 3-25-2019 * A W 9 5 5-21-2019 * A W 9 5 5-21-2019 * A W 9 5 3-24-2019 * A W 9 3 3-27-2021(1) * A W 16 12 3-3-6-2020 * H W 12 5 3-8-2020 * H W 12 5 3-8-2020 * H W 7 6 3-26-2021 * A W 15 1 5-20-2022 * H W 5 5 0 *-ACC regular-season game; +-ACC						
3-28-2009 ⁽¹⁾ * A W 7 6 3-28-2009 ⁽¹⁾ * A W 5 3 4-2.2010 * H W 15 2 4-3-2010 * H W 14 9 4-15-2011 * A W 7 5 4-16-2011 ⁽¹⁾ * A W 9 2 4-16-2011 ⁽¹⁾ * A W 9 2 3-16-2012 * H W 6 3 3-18-2012 * H W 6 3 3-18-2012 * H W 5 1 4-5-2013 * A W 9 2 4-7-2013 * A W 7 5 4-6-2013 * A W 9 2 5-15-2014 * H W 8 4 5-16-2014 * H W 8 4 5-16-2014 * H W 8 4 5-16-2014 * H W 6 3 3-18-2016 * H W 6 3 3-18-2017 * A1 W 8 2 3-29-2018 * H W 10 2 3-29-2018 * H W 10 3 3-29-2019 * A W 8 1 3-31-2019 * A W 8 1 3-23-2019 * A W 9 5 3-24-2019 * A W 16 12 3-27-2021 * A W 16 12 3-27-2021 * A W 7 2 5-19-2022 * H W 15 1 5-20-2022 * H W 15 5 5-21-2022 * H W 15 5 5-21-2022 * H W 5 5 0						
3-28-2009 ⁽²⁾ * A W 5 3						
A-2-2010						
4-3-2010 * H L 5 11 4-4-2010 * H W 14 9 4-15-2011 * A W 9 2 4-16-2011(1) * A W 9 2 3-16-2012 * H W 6 4 3-17-2012 * H W 6 3 3-18-2012 * H W 6 3 3-18-2012 * H W 5 1 4-5-2013 * A W 9 2 4-7-2013 * A W 9 2 4-7-2013 * A W 1 0 5-15-2014 * H W 8 4 5-16-2014 * H W 10 5-15-2014 * H W 15 5-17-2014 * H W 15 5-17-2014 * H W 15 6-10-2015 * A W 15 6-11-2015 * A W 15 6-11-2015 * A W 6 3 3-18-2016 * H W 6 1 3-20-2016 * H W 6 1 3-20-2016 * H W 6 1 3-20-2016 * H W 10 3-25-2017 * A W 1 0 3-25-2010 * A W 1 0 3-25-2010 * A W 1 0 3-25-2010 * A W 1 0 3-25-2021 * A W 1 0 3-25-2021 * A W 1 0 3-25-2021 * A W 5 0 3-25-2022 * H W 5 5 0						
4-4-2010 * H W 14 9 4-15-2011 * A W 9 2 4-16-2011(1) * A W 9 2 4-16-2011(2) * A W 7 5 4-16-2011(2) * A W 9 2 3-16-2012 * H W 6 4 3-17-2012 * H W 6 3 3-18-2012 * H W 5 1 4-5-2013 * A W 7 5 4-6-2013 * A W 7 5 4-6-2013 * A W 1 0 5-15-2014 * H W 8 4 5-16-2014 * H W 10 0 5-15-2014 * H W 15 10 4-10-2015 * A W 15 6 4-11-2015 * A W 15 6 4-11-2015 * A W 6 3 3-18-2016 * H W 6 2 3-19-2016 * H W 6 2 3-19-2016 * H W 6 3 3-18-2016 * H W 6 13 3-22-2017 * A1 W 2 0 3-25-2017 * A1 W 2 0 3-26-2017 * A1 W 2 0 3-25-2018 * H W 10 2 3-22-2018 * H W 10 2 3-3-2-2019 * A W 9 5 3-24-2019 * A W 12 5 3-24-2019 * A W 15 1			Н	W	15	2
4-15-2010 * A W 9 2 4-16-2011(1) * A W 9 2 4-16-2011(2) * A W 9 2 3-16-2012 * H W 6 3 3-18-2012 * H W 5 1 4-5-2013 * A W 9 2 4-7-2013 * A W 9 2 4-7-2013 * A W 9 2 4-7-2013 * A W 9 2 4-7-2014 * H W 8 4 5-16-2014 * H W 11 3 5-17-2014 * H W 11 3 5-17-2014 * H W 15 1 4-12-2015 * A W 15 6 4-11-2015 * A W 15 6 4-11-2015 * A W 6 3 3-18-2016 * H W 6 2 3-19-2016 * H W 6 1 3-20-2016 * H W 10 3 3-28-2017 * A1 W 8 2 3-25-2017 * A1 W 8 2 3-25-2017 * A1 W 8 2 3-25-2017 * A1 W 8 2 3-25-2018 * H W 10 2 3-26-2017 * A1 W 8 1 3-23-2019 * A W 9 5 3-24-2019 * A W 9 5 3-25-2021 * A W 16 12 3-27-2021(1) * A W 16 12 3-27-2021(1) * A W 15 1 5-20-2022 * H W 15 5 5-21-2022 * H W 6 2	4-3-2010	*	Н	L	5	11
4-16-2011(1) * A W 7 5 4-16-2011(2) * A W 9 2 3-16-2012 * H W 6 4 3-17-2012 * H W 6 3 3-18-2012 * H W 5 1 4-5-2013 * A W 7 5 4-6-2013 * A W 7 5 4-6-2013 * A W 1 0 5-15-2014 * H W 8 4 5-16-2014 * H W 8 14 5-16-2014 * H W 10 10 5-15-2014 * H W 15 6 4-11-2015 * A W 15 6 4-11-2015 * A W 15 6 4-11-2015 * A W 6 3 3-18-2016 * H W 6 3 3-18-2016 * H W 6 1 3-20-2016 * H W 10 3 2-2-2017 * A1 W 8 2 3-25-2017 * A1 W 8 2 3-25-2017 * A1 W 8 2 3-25-2017 * A1 W 8 3 3-22-2019 * A W 9 5 3-24-2019 * A W 16 12 3-27-2021(1) * A W 16 12 3-27-2021(1) * A W 7 2 5-19-2022 * H W 15 1 5-20-2022 * H W 5 5 0 *-ACC regular-season game; +-ACC	4-4-2010		Н	W	14	
4-16-2011 *	4-15-2011	*	Α	W	9	2
4-16-2011 *	4-16-2011(1)	*	Α	W	7	5
3-16-2012 * H W 6 4 3-17-2012 * H W 6 3 3-18-2012 * H W 5 1 4-5-2013 * A W 7 5 4-6-2013 * A W 9 2 4-7-2013 * A W 1 0 5-15-2014 * H W 8 4 5-16-2014 * H W 10 5-15-2014 * H W 15 10 9-10-2015 * A W 15 6 4-11-2015 * A W 15 6 4-11-2015 * A W 6 3 3-18-2016 * H W 6 1 3-20-2016 * H W 6 1 3-20-2016 * H W 10 3 2 3-24-2017 * A1 W 1 0 3-25-2017 * A1 W 1 0 3-26-2017 * A W 1 0 3-26-2017 * A W 1 0 3-26-2017 * A W 9 5 3-24-2019 * A W 9 5 3-2-20201 * A W 16 12 3-27-2021 * A W 15 1 5-20-2021 * A W 7 2 5-19-2022 * H W 6 2 5-11-2022 * H W 6 5 5-21-2022 * H W 6 5		*	Α	W	9	2
3-18-2012 * H W 5 1 4-5-2013 * A W 7 5 4-6-2013 * A W 9 2 4-7-2013 * A W 9 2 4-7-2013 * A W 1 0 5-15-2014 * H W 8 4 5-16-2014 * H W 13 10 9 4-10-2015 * A W 15 6 4-11-2015 * A W 6 3 3-18-2016 * H W 6 3 3-18-2016 * H W 6 1 3-20-2016 * H W 10 3 2 3-24-2017 * A1 W 8 2 3-25-2017 * A1 W 8 2 3-25-2017 * A1 W 8 2 3-25-2017 * A1 W 9 0 3-26-2017 * A1 W 8 2 3-3-24-2017 * A1 W 8 1 3-23-2018 * H W 10 2 3-39-2018 * H W 10 3 3-22-2019 * A W 9 5 3-24-2019 * A W 8 1 3-3-2-2019 * A W 9 5 3-24-2019 * A W 9 6 3-26-2020 * H W 12 5 3-27-2021(1) * A W 16 12 3-27-2021(1) * A W 15 1 5-20-2022 * H W 6 2 5-11-2022 * H W 6 5 5-21-2022 * H W 6 5 5-21-2022 * H W 6 5 5-21-2022 * H W 6 5		*	Н	W	6	
3-18-2012		*	н	W	6	3
A-5-2013		*				
4-6-2013 * A W 9 2 4-7-2013 * A W 1 0 5-15-2014 * H W 8 4 5-16-2014 * H W 15 10 9 4-10-2015 * A W 15 6 4-11-2015 * A W 6 3 3-18-2016 * H W 6 1 3-20-2016 * H W 10 3 2 3-18-2016 * H W 10 3 2 3-24-2017 * A1 W 2 0 3-25-2017 * A1 W 2 0 3-25-2017 * A1 W 10 2 3-30-2018 * H W 10 2 3-30-2019 * A W 8 1 3-23-2019 * A W 8 1 3-23-2019 * A W 9 5 3-24-2019 * A W 10 9 3 3-27-2021 * A W 10 10 10 10 10 10 10 10 10 10 10 10 10		*				
4-7-2013		*				
5-15-2014 * H W 8 4 5-16-2014 * H L 1 3 5-17-2014 * H W ¹¹³ 10 9 4-10-2015 * A W 15 6 4-11-2015 * A L 7 8 4-12-2015 * A W 6 3 3-18-2016 * H W 6 2 3-19-2016 * H W 6 13 3-20-2016 * H W 10 3 3-22-2017 * A1 W 2 0 3-25-2017 * A1 W 2 0 3-25-2018 * H W 10 2 3-30-2018 * H W 9 4 3-31-2018 * H W 8 3 3-22-2019 * A W 9 5 3-22-2019 * A W 9 5 3-24-2019 * A W 12 5 3-25-2000 * H W 4 3 3-7-2020 * H W 12 5 3-8-2020 * H W 12 5 3-8-2020 * H W 7 6 3-25-2021 * A W 7 2 5-19-2022 * H W 15 1 5-20-2022 * H W 5 0		*				
S-16-2014						
5-17-2014 * H W I 10 9 4-10-2015 * A W 15 6 4-11-2015 * A W 15 6 4-11-2015 * A W 6 3 3-18-2016 * H W 6 1 3-20-2016 * H W 10 3 2 3-24-2017 * A I W 2 0 3-25-2017 * A I W 1 0 0 3-26-2017 * A I W 1 0 0 3-26-2017 * A I W 1 0 0 3-26-2017 * A I W 2 0 3-29-2018 * H W 10 2 3-30-2018 * H W 9 4 3-31-2018 * H W 9 4 3-31-2018 * H W 9 5 3-24-2019 * A W 8 1 3-23-2019 * A W 9 5 3-24-2019 * A W 12 5 3-8-2020 * H W 12 5 3-8-2020 * H W 12 5 3-8-2020 * H W 7 6 3-27-2021(1) * A W 16 12 5-11-2012 * A W 7 2 5-19-2022 * H W 15 1 5-20-2022 * H W 6 2 5-21-2022 * H W 6 5		*				
A-10-2015						
4-11-2015 * A W 6 3 3-18-2016 * H W 6 2 3-19-2016 * H W 6 2 3-20-2016 * H W 10 3 2 3-24-2017 * A1 W 8 2 3-25-2017 * A1 W 2 0 3-26-2017 * A1 W 2 0 3-26-2017 * A1 W 2 0 3-26-2017 * A1 W 2 0 3-29-2018 * H W 10 2 3-30-2018 * H W 9 4 3-31-2018 * H W 8 3 3-22-2019 * A W 9 4 3-31-2019 * A W 9 5 3-24-2019 * A W 9 5 3-24-2019 * A W 9 5 3-24-2019 * A W 12 5 3-25-2020 * H W 12 5 3-26-2021 * A W 16 12 3-27-2021(1) * A W 16 12 3-27-2021(1) * A W 7 2 5-19-2022 * H W 15 1 5-20-2022 * H W 6 2 5-21-2022 * H W 6 5 5-21-2022 * H W 6 5 5-21-2022 * H W 6 5						
4-12-2015						
3-18-2016 * H W 6 2 3-19-2016 * H W 6 1 3-20-2016 * H W 10 3 2 3-24-2017 * A1 W 1 0 3-25-2017 * A1 W 1 0 3-26-2017 * A1 W 2 0 3-29-2018 * H W 10 2 3-30-2018 * H W 9 4 3-31-2018 * H W 9 5 3-22-2019 * A W 8 1 3-23-2019 * A W 9 5 3-24-2019 * A L 2 3 3-22-2019 * A L 2 3 3-24-2019 * A L 2 3 3-2-2019 * A W 9 5 3-24-2019 * A W 9 5 3-24-2019 * A L 2 3 3-7-2020 * H W 12 5 3-8-2020 * H W 12 5 3-8-2020 * H W 7 6 3-26-2021 * A W 16 12 3-27-2021(1) * A W 16 12 3-27-2021(1) * A W 7 2 5-19-2022 * H W 15 1 5-20-2022 * H W 5 0						
3-19-2016 * H W 6 1 3-20-2016 * H W 8 2 3-24-2017 * A1 W 8 2 3-25-2017 * A1 W 1 0 3-26-2017 * A1 W 10 2 3-26-2017 * A1 W 9 4 3-30-2018 * H W 9 4 3-31-2018 * H W 8 3 3-22-2019 * A W 8 1 3-23-2019 * A W 8 1 3-23-2019 * A W 8 1 3-24-2019 * A U 2 3 5-21-2019 * A U 2 3 5-21-2019 * W 4 3 3-7-2020 * H W 12 5 3-8-2020 * H W 12 5 3-8-2020 * H W 12 5 3-8-2020 * H W 7 6 3-26-2021 * A W 16 12 3-27-2021(1) * A W 16 12 3-27-2021(2) * A W 7 2 5-19-2022 * H W 15 1 5-20-2022 * H W 5 0						
3-20-2016 * H W W10 3 2 3-24-2017 * A1 W 8 2 3-25-2017 * A1 W 1 0 3-26-2017 * A1 W 2 0 3-26-2017 * A1 W 2 0 3-29-2018 * H W 10 2 3-30-2018 * H W 8 3 3-22-2019 * A W 8 1 3-23-2019 * A W 9 5 3-24-2019 * A W 9 5 3-24-2019 * A L 2 3 5-21-2019 + N2 L(11) 5 7 3-6-2020 * H W 4 3 3-7-2020 * H W 12 5 3-8-2020 * H W 7 6 3-26-2021 * A W 16 12 3-27-2021(1) * A W(10) 9 3 3-27-2021(2) * A W 7 2 5-19-2022 * H W 15 1 5-20-2022 * H W 6 2 5-21-2022 * H W 6 5 5-21-2022 * H W 6 5						
3-24-2017 * A1 W 8 2 3-25-2017 * A1 W 1 0 3-26-2017 * A1 W 2 0 3-29-2018 * H W 10 2 3-30-2018 * H W 9 4 3-31-2018 * H W 8 3 3-22-2019 * A W 9 5 3-24-2019 * A W 9 5 3-24-2019 * A L 2 3 5-21-2019 + N2 L(11) 5 7 3-6-2020 * H W 4 3 3-7-2020 * H W 12 5 3-8-2020 * H W 7 6 3-26-2021 * A W 16 12 3-27-2021(1) * A W 16 12 5-19-2022 * H W 15 1 5-20-2022 * H W 6 2 5-19-2022 * H W 6 5 5-21-2022 * H W 6 5 5-21-2022 * H W 5 5						
3-25-2017 * A1 W 1 0 3-26-2017 * A1 W 2 0 3-29-2018 * H W 10 2 3-30-2018 * H W 9 4 3-31-2018 * H W 8 1 3-22-2019 * A W 8 1 3-22-2019 * A U 2 3 3-24-2019 * H W 12 5 3-8-2020 * H W 12 5 3-8-2020 * H W 7 6 3-26-2021 * A W 16 12 3-27-2021(1) * A W 16 12 5-21-2021 * A W 7 2 5-19-2022 * H W 15 1 5-20-2022 * H W 6 2 5-21-2022 * H W 6 5 5-21-2022 * H W 6 5 5-21-2022 * H W 5 5						
3-26-2017 * A1 W 2 0 3-29-2018 * H W 10 2 3-30-2018 * H W 9 4 3-3-31-2018 * H W 8 3 3-22-2019 * A W 8 1 3-23-2019 * A L 2 3 3-24-2019 * A L 2 3 3-24-2019 * N2 L(11) 5 7 3-6-2020 * H W 12 5 3-8-2020 * H W 7 6 3-26-2021 * A W 16 12 3-27-2021(1) * A W 16 12 3-27-2021(1) * A W 7 2 5-19-2022 * H W 15 1 5-20-2022 * H W 6 2 5-21-2022 * H W 6 5 5-21-2022 * H W 6 5						
3-29-2018 * H W 10 2 3-30-2018 * H W 9 4 3-31-2018 * H W 8 3 3-22-2019 * A W 8 1 3-22-2019 * A W 9 5 3-24-2019 * A L 2 3 5-21-2019 + N2 L(11) 5 7 3-6-2020 * H W 12 5 3-8-2020 * H W 7 6 3-26-2021 * A W 16 12 3-27-2021(1) * A W(10) 9 3 3-27-2021(2) * A W 7 2 5-19-2022 * H W 15 1 5-20-2022 * H W 6 2 5-21-2022 * H W 6 2 5-21-2022 * H W 5 0						
3-30-2018 * H W 9 9 4 3-31-2018 * H W 8 3 3-22-2019 * A W 8 1 3-23-2019 * A W 9 5 3-24-2019 * A L 2 3 5-21-2019 + N2 L(11) 5 7 3-6-2020 * H W 12 5 3-8-2020 * H W 7 6 3-26-2021 * A W 16 12 3-27-2021(1) * A W 16 12 3-27-2021(1) * A W 7 2 5-19-2022 * H W 15 1 5-20-2022 * H W 6 2 5-21-2022 * H W 6 5 5-21-2022 * H W 6 5						
3-31-2018 * H W 8 3 3-22-2019 * A W 9 5 3-24-2019 * A L 2 3 5-21-2019 + N2 L(11) 5 7 3-6-2020 * H W 12 5 3-8-2020 * H W 7 6 3-26-2021 * A W 16 12 3-27-2021(1) * A W 16 12 3-27-2021(2) * A W 7 2 5-19-2022 * H W 15 1 5-20-2022 * H W 6 2 5-21-2022 * H W 6 5 5-21-2022 * H W 5 0	3-29-2018		Н	W	10	2
3-22-2019 * A W 8 1 3-23-2019 * A W 9 5 3-24-2019 * A L 2 3 5-21-2019 + N2 L(11) 5 7 3-6-2020 * H W 4 2 5 3-8-2020 * H W 12 5 3-8-2020 * H W 7 6 3-26-2021 * A W 16 12 3-27-2021(1) * A W(10) 9 3 3-27-2021(1) * A W(10) 9 3 3-27-2021(2) * A W 7 2 5-19-2022 * H W 15 1 5-20-2022 * H W 6 2 5-21-2022 * H W 6 2 5-21-2022 * H W 5 0	3-30-2018		Н	W	9	4
3-23-2019 * A W 9 5 3-24-2019 * A L 2 3 5-21-2019 + N2 L(11) 5 7 3-6-2020 * H W 4 3 3-7-2020 * H W 12 5 3-8-2020 * H W 7 6 3-26-2021 * A W 16 12 3-27-2021(1) * A W(10) 9 3 3-27-2021(2) * A W 7 2 5-19-2022 * H W 15 1 5-20-2022 * H W 6 2 5-21-2022 * H W 6 5 *-ACC regular-season game; +-ACC			Н	W	8	3
3-24-2019 * A L 2 3 5-21-2019 + N2 L(11) 5 7 3-6-2020 * H W 4 3 3-7-2020 * H W 7 6 3-8-2020 * H W 7 6 3-26-2021 * A W 16 12 3-27-2021(1) * A W(10) 9 3 3-27-2021(2) * A W 7 2 5-19-2022 * H W 15 1 5-20-2022 * H W 6 2 5-21-2022 * H W 5 0	3-22-2019	*	Α	W	8	1
3-6-2020 * H W 4 3 3-7-2020 * H W 12 5 3-8-2020 * H W 7 6 3-26-2021 * A W 16 12 3-27-2021 * A W 16 12 3-27-2021 * A W 7 2 5-19-2022 * H W 15 1 5-20-2022 * H W 6 2 5-21-2022 * H W 6 5 5-21-2022 * H W 5 0	3-23-2019	*	Α	W	9	5
5-21-2019 + N2 L(11) 5 7 3-6-2020 * H W 4 3 3-7-2020 * H W 12 5 3-8-2020 * H W 7 6 3-26-2021 * A W 16 12 3-27-2021(1) * A W 7 2 5-19-2022 * H W 15 1 5-20-2022 * H W 6 2 5-21-2022 * H W 5 0 * - ACC regular-season game; + - ACC	3-24-2019	*	Α	L	2	3
3-6-2020 * H W 4 3 3-7-2020 * H W 12 5 3-8-2020 * H W 7 6 3-26-2021 * A W 16 12 3-27-2021(1) * A W 7 2 5-19-2022 * H W 15 1 5-20-2022 * H W 6 2 5-21-2022 * H W 5 0 *- ACC regular-season game; +- ACC		+	N2	L(11)		7
3-7-2020		*	Н	W	4	3
3-8-2020		*			12	
3-26-2021 * A W 16 12 3-27-2021(1) * A W(10) 9 3 3-27-2021(2) * A W 7 2 5-19-2022 * H W 15 1 5-20-2022 * H W 6 2 5-21-2022 * H W 5 0 *- ACC regular-season game; + - ACC		*				
3-27-2021(1) * A W(10) 9 3 3-27-2021(2) * A W 7 2 5-19-2022 * H W 15 1 5-20-2022 * H W 6 2 5-21-2022 * H W 5 0 *- ACC regular-season game; + - ACC		*				
3-27-2021 ⁽²⁾ * A W 7 2 5-19-2022 * H W 15 1 5-20-2022 * H W 6 2 5-21-2022 * H W 5 0 *- ACC regular-season game; + - ACC		*				
5-19-2022 * H W 15 1 5-20-2022 * H W 6 2 5-21-2022 * H W 5 0 * - ACC regular-season game; + - ACC						
5-20-2022 * H W 6 2 5-21-2022 * H W 5 0 * - ACC regular-season game; + - ACC						_
5-21-2022 * H W 5 0 * - ACC regular-season game; + - ACC						
* - ACC regular-season game; + - ACC						

Tournament; A1 - Kingston, R.I.; N2 - Durham, N.C.

CHARLOTTE

Ovciaii			±	J-J
at Clemson:				9-2
at Doug Kingsm	ore Sta	dium	:	9-2
at Charlotte:				4-1
One-Run Games	š:			3-3
Extra-Inning Ga	mes:			2-0
Longest CU Win	Streak	(:	8(198	35-00)
Longest CHA W				
Biggest CU Win				
Biggest CHA Wi				
Date	Site	W-L	CU	Op
2-28-1985	Н	L	3	4
3-9-1985	Α	W ⁽¹⁰⁾	4	3
4-24-1986	Н	W	9	7
3-31-1987	Α	W ⁽⁷⁾	25	1
2-24-1988	Н	W	23	6
3-5-1988	Α	W	9	4

5-13-1993	Н	W	12	5
2-26-1998	Н	W	11	7
3-22-2000	Н	W	14	2
2-24-2004	Н	L	4	5
2-20-2009	Н	W	8	3
2-21-2009	Н	W	4	0
2-22-2009	Н	W ⁽¹⁰⁾	6	5
3-16-2010	Α	L	10	11
2-18-2019	Н	W	7	6
3-26-2019	Α1	W	8	5
A1 - BB&T Ballp	ark			

AI - BB&I Bai	Ip.	ark			
COASTA	۱L	CA	ROL	INA	
Overall:					
at Clemson:					
at Doug Kingsr at Coastal Card					
at Neutral:					
NCAA Tournam	er	nt Gai	mes:		5-0
One-Run Game					
Extra-Inning G Longest CU Wi					
Longest CCU V					
Biggest CU Wi	n:			19-1	2002)
Biggest CCU W					
Date		Site	W-L W	CU	Op
2-15-1986 2-16-1986		A A	L VV	12	5 9
3-27-1988		Ĥ	W	8	4
3-28-1988		Н	W	7	3
2-18-1989		Α	W	22	5
2-19-1989	_	Α_	W L ⁽⁷⁾	6	5
3-27-1990 ⁽¹⁾ 3-27-1990 ⁽²⁾		H	W ⁽⁷⁾	2	11 0
3-19-1991		A	W	23	7
3-20-1991		Α	W	10	3
3-21-1991		Α	W	11	7
3-9-1992		Н	W	2	1
3-10-1992 3-9-1993		H	W W ⁽¹¹	12	
3-10-1993		н	W	8	3
5-10-1994		Α	W	9	7
5-11-1994		Α	W	8	0
4-18-1995		Н	W	5	1
4-19-1995 3-1-1996		H	W	7 11	<u>2</u> 3
3-2-1996		н	W	8	7
3-3-1996		Н	W	13	4
3-7-1997		Н	W	17	2
3-8-1997 3-9-1997		Н	W	22 13	11
3-10-1998		H	W	17	3
3-10-1999		Н.	w	14	6
5-8-1999		Н	L	2	4
3-1-2000		Н.	W	4	3
4-10-2001 4-11-2001		H	L W ⁽¹¹	5	10 7
3-26-2002		- <u>''</u>	W	19	
3-27-2002		Н	W	6	2
4-15-2003		Н	L	1	5
4-16-2003		Н.	W	7	3
3-16-2004 2-19-2005	-	H A1	W	9	<u>4</u> 3
3-29-2005		Н	W	14	5
3-30-2005		Н	W	8	1
3-7-2007		Н	W	4	0
	\$	A1	W	11	8
6-4-2007 3-18-2008	\$	A1 H	W	15 9	3 6
4-21-2009		-:-	w	5	3
3-31-2010		Н	L ⁽¹¹⁾	3	4
4-5-2011		Н	W ⁽¹⁰		4
	\$	H	W	12	7
4-24-2012 6-1-2012	\$	H N2	L W	7 11	10
	\$	N2	W	5	3
4-15-2014		Н	W	9	6
3-17-2015		Α	L	5	9
5-16-2017		H	W	11	8
3-20-2018 4-3-2018		A H	L W	5 6	9 1
3-13-2019			w	8	5
5-14-2019		Α	W	14	3
3-22-2022		Н	L	7	16
5-17-2022	nr	Α	L	2	17
\$ - NCAA Regio				e Res	ıcn,

S.C.; N2 - Columbia, S.C.

Overall:30-5
at Clemson:21-4
at Doug Kingsmore Stadium: 17-4
at College of Charleston:8-0
at Neutral: 1-1
NCAA Tournament Games:1-0
One-Run Games:5-0
Extra-Inning Games: 1-0
Longest CU Win Streak:23(1899-2012)
Longest COC Win Streak: 2(2020-21)
Biggest CU Win:12-0 ^[1900] , 19-7 ^[2007] , 13-1 ^[2019]

Biggest CU W					
Biggest COC			1	1-2	
Date	Sit	е	W-L	CU	Op
5-11-1899		A	W	11	3
5-20-1899	- 1	1	W	11	3
5-7-1900		1	W	12	0
4-3-1911	- 1	Н	W	6	3
4-28-1911		Α	W	6	1
4-3-1912		1	W	6	0
3-7-2001		Н	W	5	3
3-1-2002		A	W	14	6
3-6-2002	- 1	1	W	12	1
3-5-2003	- 1	Н	W	6	2
3-18-2003		Α	W	7	6
3-5-2004		Α	W	15	4
5-12-2004	- 1	Н	W	19	8
5-17-2005		Н	W	8	5
6-4-2005	\$ 1	Н	W	6	0
3-3-2006		Α	W	6	0
5-16-2006	- 1	Н	W	1	0
5-15-2007		1	W	19	7
2-29-2008		A	W	7	6
5-13-2008	- 1	Н	W	12	6
5-12-2009		Н	W	5	2
5-5-2012	- 1	1	W ⁽¹¹⁾	4	3
5-6-2012	- 1	Н	W	12	3
5-7-2012	- 1	1	L	2	4
5-6-2015	- 1	1	W	6	3
5-10-2016	- 1	Н	W	13	4
5-11-2016	- 1	1	L	4	11
3-21-2017		A	W	8	4
4-25-2017	- 1	Н	W	7	2
3-19-2019	- 1	1	W	13	1
3-20-2019	N	1	W	4	1
3-4-2020		Н	L	2	11
4-13-2021		1	L	6	13

DUKE Overall:.....130-75-2 at Clemson:......68-31-1

at Doug Kingsmore Stadium:..49-13 at Duke:.....51-30-1

Н W

N1 \$ - NCAA Regional; N1 - Columbia,

2-22-2022

5-10-2022

S.C.

2 1

at Neutral:			11	-14
ACC Regular-Seas	son Gam	es:10	03-4	3-2
ACC Tournamer	nt Game	es:		9-5
One-Run Game	s:		17	-25
Extra-Inning Ga	mes:		5-	3-1
Longest CU Wir	n Streak	κ: 1	4(198	35-90)
Longest DUK W				
Biggest CU Wir				
Biggest DUK W	in:	1	3-1	2013)
Date	Site	W-L	CU	Op
5-7-1904	N1	W	15	8
4-12-1905	Н	W ⁽¹¹⁾	4	3
4-12-1906	Н	W	13	4
5-4-1906	N2	L	0	
5-3-1907	N2	L	4	5
5-4-1907	N2	W	3	0
5-1-1908	N2	L	3	5
5-2-1908	N3	L	0	1
4-21-1909	Н	L	7	8
4-24-1909(1)	N4	L	1	4
4-24-1909(2)	N4	L	0	1
4-8-1910	Н	W	2	1
4-9-1910	Н	L	3	14
4-27-1911(1)	N5	L	0	7
4-27-1911(2)	N5	L	5	9
4-27-1916	Α	W	16	6
4-28-1916	Α	L	4	5
5-8-1916	Н	W	3	0
5-9-1916	Н	W	13	3
4-14-1919	Н	L	2	8
4-15-1919	Н	L ⁽¹²⁾	1	3

5-7-1926					
		Н	W	10	3
3-30-1934		Н	L	6	7
3-31-1934		Н	W	10	5
4-2-1935(1)		Α	L	8	12
4-2-1935(2)		Α	W ⁽⁷⁾	3	0
3-25-1942		H	Ľ	3	
3-26-1942		Н	L	3	14
3-28-1947		Н	W	10	9
3-29-1947		Н	L	11	13
3-24-1948		Н	L	3	5
3-25-1948		Н	L	2	3
3-30-1949	_	Н	W	13	3
		Н.	Ľ	16	18
3-31-1949					_
3-29-1950		Н	L	8	9
3-30-1950		Н	W	17	6
4-26-1951		Α	W	4	3
5-19-1951		N6	L	0	5
3-28-1952		Н	L	8	14
3-29-1952		Н	w	10	9
4-14-1952		Α	L	2	6
3-26-1953	_	Н	L	4	5
4-23-1954	*	Α	W	5	4
4-24-1954	*	Α	L	0	11
3-29-1955	*	N1	W	5	3
4-22-1955	*	Α	L	3	10
3-26-1956	*	Н	т	11	11
4-20-1956(1)	*	Α	L ⁽⁷⁾	0	6
	*		L (7)		
4-20-1956(2)	*	Α		3	8
4-9-1957		Н	L	2	6
4-19-1957	*	Α	L	2	6
5-1-1958	*	Α	W	8	1
5-12-1958	*	Α	L	1	7
4-30-1959	*	Α	W	12	7
5-1-1959	*	Α	W	10	0
	*	H	w		_
5-3-1960	*			6	1
5-4-1960		Н	W	4	2
4-7-1961	*	Н	L	5	8
5-6-1961	*	Α	L	1	3
4-10-1962	*	Н	L	3	4
5-5-1962	*	Α	L	3	7
4-27-1963	*	A	W	5	1
	*		w		4
5-3-1963		Н		5	
4-24-1964	*	Α	W	5	3
4-23-1965	*	Н	W	10	2
5-7-1965	*	Α	W	8	0
4-2-1966	*	Н	W	11	0
4-15-1967	*	Α	L	3	10
5-5-1967	*	H	w	4	0
	*		W ⁽⁷⁾		
5-11-1968(1)		Α		5	3
5-11-1968(2)	*	Α	L ⁽⁷⁾	0	7
4-7-1969	*	Α	L	6	13
5-10-1969(1)	*	н			
3-10-1303		п	W ⁽⁷⁾	8	5
	*		W ⁽⁷⁾ W ⁽⁷⁾		
5-10-1969(2)		Н	W ⁽⁷⁾	7	2
$\frac{5\text{-}10\text{-}1969^{\tiny{(2)}}}{4\text{-}5\text{-}1970}$	*	H	W ⁽⁷⁾	7	1
5-10-1969 ⁽²⁾ 4-5-1970 5-16-1970 ⁽¹⁾	*	H H A	W ⁽⁷⁾ L ⁽⁷⁾	7 3 1	2 1 2
5-10-1969 ⁽²⁾ 4-5-1970 5-16-1970 ⁽¹⁾ 5-16-1970 ⁽²⁾	* * *	H A A	W ⁽⁷⁾ W L ⁽⁷⁾ L ⁽⁷⁾	7 3 1 1	2 1 2 2
	* * * *	H H A	W ⁽⁷⁾ W L ⁽⁷⁾ L ⁽⁷⁾ W	7 3 1 1 5	2 1 2
5-10-1969 ⁽²⁾ 4-5-1970 5-16-1970 ⁽¹⁾ 5-16-1970 ⁽²⁾ 4-4-1971 5-12-1971	* * * * * *	H A A H A	W ⁽⁷⁾ W L ⁽⁷⁾ L ⁽⁷⁾ W W	7 3 1 1 5 5	2 2 2 4 2
	* * * *	H A A	W ⁽⁷⁾ W L ⁽⁷⁾ L ⁽⁷⁾ W	7 3 1 1 5	2 1 2 2 4
$\begin{array}{c} {\color{red} {\bf 5}\text{-}10\text{-}1969^{(2)}} \\ {\color{red} {\bf 4}\text{-}{\bf 5}\text{-}1970} \\ {\color{red} {\bf 5}\text{-}16\text{-}1970^{(1)}} \\ {\color{red} {\bf 5}\text{-}16\text{-}1970^{(2)}} \\ {\color{red} {\bf 4}\text{-}{\bf 4}\text{-}1971} \\ {\color{red} {\bf 5}\text{-}12\text{-}1971} \\ {\color{red} {\bf 4}\text{-}17\text{-}1973^{(1)}} \end{array}$	* * * * * *	H A A H A	W(7) W L(7) L(7) W W W(7)	7 3 1 1 5 5 9	1 2 2 4 2 7
$\begin{array}{c} {\bf 5\text{-}10\text{-}1969^{(2)}} \\ {\bf 4\text{-}5\text{-}1970} \\ {\bf 5\text{-}16\text{-}1970^{(1)}} \\ {\bf 5\text{-}16\text{-}1970^{(2)}} \\ {\bf 4\text{-}4\text{-}1971} \\ {\bf 5\text{-}12\text{-}1971} \\ {\bf 4\text{-}17\text{-}1973^{(1)}} \\ {\bf 4\text{-}17\text{-}1973^{(2)}} \end{array}$	* * * * * * *	H A A A A A	W(7) L(7) L(7) W W W(7) W(7)	7 3 1 1 5 5 9 4	2 1 2 2 4 2 7 3
$\begin{array}{c} {\color{red} {\bf 5}\text{-}10\text{-}1969^{(2)} \\ {\color{red} {\bf 4}\text{-}{\bf 5}\text{-}1970} \\ {\color{red} {\bf 5}\text{-}16\text{-}1970^{(1)} \\ {\color{red} {\bf 5}\text{-}16\text{-}1970^{(2)} \\ {\color{red} {\bf 4}\text{-}{\bf 4}\text{-}1971} \\ {\color{red} {\bf 5}\text{-}12\text{-}1971} \\ {\color{red} {\bf 4}\text{-}17\text{-}1973^{(1)} \\ {\color{red} {\bf 4}\text{-}17\text{-}1973^{(2)} \\ {\color{red} {\bf 3}\text{-}31\text{-}1974} \\ \end{array}}} \end{array}$	* * * * * * * * *	H A A H A A	W(7) L(7) L(7) W W W W(7) W(7)	7 3 1 1 5 5 9 4 18	2 1 2 2 4 2 7 3
5-10-1969 ⁽²⁾ 4-5-1970 5-16-1970 ⁽¹⁾ 5-16-1970 ⁽²⁾ 4-4-1971 5-12-1971 4-17-1973 ⁽¹⁾ 4-17-1973 ⁽²⁾ 3-31-1974 4-12-1974 ⁽¹⁾	* * * * * * * *	H A A H A A H	W(7) L(7) L(7) W W W W(7) W(7)	7 3 1 1 5 5 9 4 18 14	2 1 2 2 4 2 7 3 1 3
5-10-1969 ⁽²⁾ 4-5-1970 5-16-1970 ⁽¹⁾ 5-16-1970 ⁽²⁾ 4-4971 5-12-1971 4-17-1973 ⁽¹⁾ 4-17-1973 ⁽²⁾ 3-31-1974 4-12-1974 ⁽²⁾ 4-12-1974 ⁽²⁾	* * * * * * * * *	H A A H A A H H	W(7) W L(7) L(7) W W W W(7) W(7) W W	7 3 1 1 5 5 9 4 18 14 8	2 2 2 4 2 7 3 1 3
5-10-1969 ⁽²⁾ 4-5-1970 5-16-1970 ⁽¹⁾ 5-16-1970 ⁽²⁾ 4-4-1971 4-17-1973 ⁽¹⁾ 4-17-1973 ⁽²⁾ 3-31-1974 4-12-1974 ⁽¹⁾ 4-8-1976	* * * * * * * * * *	H A A H A A H H H	W(7) W L(7) L(7) W W W(7) W(7) W(7) W W W W	7 3 1 5 5 9 4 18 14 8	2 2 4 2 7 3 1 3
5-10-1969 ⁽²⁾ 4-5-1970 5-16-1970 ⁽¹⁾ 5-16-1970 ⁽¹⁾ 5-12-1971 4-17-1973 ⁽¹⁾ 4-17-1973 ⁽²⁾ 3-31-1974 4-12-1974 ⁽²⁾ 4-8-1976 4-9-1976	* * * * * * * * * *	H A A A A A H H H A	W(7) W L(7) W W W W(7) W(7) W W W L	7 3 1 1 5 5 9 4 18 14 8 20 1	2 2 4 2 7 3 1 3 1 7
5-10-1969 ⁽²⁾ 4-5-1970 5-16-1970 ⁽¹⁾ 5-16-1970 ⁽²⁾ 4-4-1971 4-17-1973 ⁽¹⁾ 4-17-1973 ⁽²⁾ 3-31-1974 4-12-1974 ⁽¹⁾ 4-8-1976	* * * * * * * * * *	H A A H A A H H H	W(7) W L(7) W W W W(7) W(7) W W W U W W	7 3 1 5 5 9 4 18 14 8 20 1	2 2 4 2 7 3 1 3
5-10-1969 ⁽²⁾ 4-5-1970 5-16-1970 ⁽¹⁾ 5-16-1970 ⁽¹⁾ 5-12-1971 4-17-1973 ⁽¹⁾ 4-17-1973 ⁽²⁾ 3-31-1974 4-12-1974 ⁽²⁾ 4-8-1976 4-9-1976	* * * * * * * * * *	H A A A A A H H H A	W(7) W L(7) L(7) W W W(7) W(7) W W W W W W W	7 3 1 1 5 5 9 4 18 14 8 20 1	2 2 4 2 7 3 1 3 1 7
5-10-1969 ⁽²⁾ 4-5-1970 ⁽¹⁾ 5-16-1970 ⁽¹⁾ 5-16-1970 ⁽²⁾ 4-4-1971 5-12-1971 4-17-1973 ⁽²⁾ 4-17-1973 ⁽²⁾ 4-12-1974 ⁽¹⁾ 4-12-1974 ⁽²⁾ 4-8-1976 4-9-1976 3-5-1977 3-20-1978	* * * * * * * * * *	H A A A A H H H A	W(7) W L(7) L(7) W W W(7) W(7) W W W W W W W	7 3 1 5 5 9 4 18 14 8 20 1 6	2 2 4 2 7 3 1 3 1 7 10 0
5-10-1969 ⁽²⁾ 4-5-1970 5-16-1970 ⁽¹⁾ 5-16-1970 ⁽²⁾ 4-4-1971 5-12-1971 4-17-1973 ⁽¹⁾ 4-17-1973 ⁽¹⁾ 4-12-1974 ⁽¹⁾ 4-12-1974 ⁽²⁾ 4-8-1976 4-9-1976 3-5-1977 3-20-1978	* * * * * * * * * *	H A A A A A H H H A A A A	W(7) W L(7) L(7) W W W(7) W(7) W W W W W W U W W W W W W	7 3 1 1 5 5 9 4 18 14 8 20 1 6 25 15	2 2 4 2 7 3 1 3 1 7 10 6 10
5-10-1969 ⁽²⁾ 4-5-1970 5-16-1970 ⁽¹⁾ 5-16-1970 ⁽¹⁾ 4-4-1971 4-17-1973 ⁽¹⁾ 4-17-1973 ⁽²⁾ 3-31-1974 4-12-1974 ⁽²⁾ 4-8-1976 4-9-1976 3-5-1977 3-20-1978 3-21-1978	* * * * * * * * * * * * * * * * * * * *	H A A A A A H H H A A A A H	W(7)	7 3 1 1 5 5 9 4 18 14 8 20 1 6 25 15 13	2 1 2 2 4 2 7 3 1 3 1 7 10 0 6
5-10-1969 ⁽²⁾ 4-5-1970 5-16-1970 ⁽¹⁾ 5-16-1970 ⁽²⁾ 4-4-1971 5-12-1971 4-17-1973 ⁽²⁾ 3-31-1974 4-12-1974 ⁽²⁾ 4-8-1976 4-9-1976 3-5-1977 3-20-1978 3-21-1978 3-21-1978 3-14-1979	* * * * * * * * * * * * * * * * * * * *	H A A A A A H H A A A H H H H H H H H H	W(7)	7 3 1 1 5 5 9 4 18 14 8 20 1 6 25 15 13	2 1 2 2 4 2 7 3 1 3 1 7 10 0 6 10 0
5-10-1969 ⁽²⁾ 4-5-1970 5-16-1970 ⁽¹⁾ 5-16-1970 ⁽²⁾ 4-4-1971 5-12-1971 4-17-1973 ⁽²⁾ 3-31-1974 4-12-1974 ⁽²⁾ 4-8-1976 4-9-1976 3-5-1977 3-20-1978 3-21-1978 4-23-1978 3-14-1979 3-15-1979	* * * * * * * * * * * * * * * * * * * *	H A A A A A H H A A A H H H H H H H H H	W(7) W L(7) W W W(7) W(7) W W W W W W W U W W W W W W W W W W W	7 3 1 1 5 9 4 18 14 8 20 1 6 25 15 13 6	2 1 2 2 4 2 7 3 1 3 1 7 10 0 6 10 0
5-10-1969 ⁽²⁾ 4-5-1970 5-16-1970 ⁽¹⁾ 5-16-1970 ⁽²⁾ 4-4-1971 5-12-1971 4-17-1973 ⁽²⁾ 4-17-1973 ⁽²⁾ 4-12-1974 ⁽²⁾ 4-8-1976 4-9-1976 3-5-1977 3-20-1978 3-21-1978 4-23-1978 3-15-1979 3-12-1981	* * * * * * * * * * * * * * * * * * * *	H A A A A H H A A A H H H H H	W(7) W L(7) L(7) W W W(7) W W W(7) W W W W W W W W W	7 3 1 1 5 9 4 18 14 8 20 1 6 25 15 13 6 7	2 1 2 2 4 2 7 3 1 3 1 7 10 0 0 1 4 4 4 4 4 4 4 7 7 7 8 1 1 1 1 1 1 1 1 1 1 1 1 1 1 1 1
5-10-1969 ⁽²⁾ 4-5-1970 5-16-1970 ⁽¹⁾ 5-16-1970 ⁽²⁾ 4-4-1971 5-12-1971 4-17-1973 ⁽²⁾ 3-31-1974 4-12-1974 ⁽²⁾ 4-8-1976 4-9-1976 3-5-1977 3-20-1978 3-21-1978 4-23-1978 3-14-1979 3-15-1979	* * * * * * * * * * * * * * * * * * * *	H A A A A A H H A A A H H H H H H H H H	W(7) W L(7) W W W(7) W(7) W W W W W W W U W W W W W W W W W W W	7 3 1 1 5 9 4 18 14 8 20 1 6 25 15 13 6	2 1 2 2 4 2 7 3 1 3 1 7 10 0 6 10 0
5-10-1969 ⁽²⁾ 4-5-1970 5-16-1970 ⁽¹⁾ 5-16-1970 ⁽²⁾ 4-4-1971 5-12-1971 4-17-1973 ⁽²⁾ 4-17-1973 ⁽²⁾ 4-12-1974 ⁽²⁾ 4-8-1976 4-9-1976 3-5-1977 3-20-1978 3-21-1978 4-23-1978 3-15-1979 3-12-1981	* * * * * * * * * * * * * * * * * * * *	H A A A A H H A A A H H H H H	W(7) W L(7) L(7) W W W(7) W W W(7) W W W W W W W W W	7 3 1 1 5 9 4 18 14 8 20 1 6 25 15 13 6 7	2 1 2 2 4 2 7 3 1 3 1 7 10 0 0 1 4 4 4 4 4 4 4 7 7 7 8 1 1 1 1 1 1 1 1 1 1 1 1 1 1 1 1
5-10-1969 ⁽²⁾ 4-5-1970 5-16-1970 ⁽¹⁾ 5-16-1970 ⁽¹⁾ 5-16-1970 ⁽²⁾ 4-4-1971 5-12-1971 4-17-1973 ⁽²⁾ 3-31-1974 4-12-1974 ⁽²⁾ 4-8-1976 3-5-1977 3-20-1978 3-21-1978 3-21-1978 3-14-1979 3-15-1979 3-15-1991 3-13-1981 4-23-1981	* * * * * * * * * * * * * * * * * * * *	H A A A A H H A A A H H H N 7	W(7)	7 3 1 1 5 5 9 4 18 14 8 20 1 6 25 13 13 6	2 1 2 2 4 2 7 3 1 3 1 7 10 0 6 10 0 1 4 4 7
5-10-1969 ⁽²⁾ 4-5-1970 5-16-1970 ⁽¹⁾ 5-16-1970 ⁽²⁾ 4-4-1971 5-12-1971 4-17-1973 ⁽²⁾ 3-31-1974 4-12-1974 ⁽²⁾ 4-8-1976 3-5-1977 3-20-1978 3-21-1978 3-21-1978 3-13-1979 3-15-1979 3-12-1981 3-13-1981 4-23-1981	* * * * * * * * * * * * * * * * * * * *	H A A A A A H H A A A H H H N 7 N 7	W(7)	7 3 1 1 5 5 9 4 18 20 1 6 25 15 13 6 7 8	2 1 2 2 4 2 7 3 1 3 1 7 10 0 6 6 10 0 14 4 7
5-10-1969 ⁽²⁾ 4-5-1970 5-16-1970 ⁽¹⁾ 5-16-1970 ⁽²⁾ 4-4-1971 6-12-1971 4-17-1973 ⁽²⁾ 4-17-1973 ⁽²⁾ 4-12-1974 ⁽²⁾ 4-8-1976 4-9-1976 3-5-1977 3-20-1978 3-21-1978 4-23-1978 4-23-1978 3-13-1981 4-23-1981 3-13-1981	* * * * * * * * * * * * * * * * * * * *	H A A A A H H A A A H H H N 7 N 7 A	W(7) W C(7) W W W C(7) W W W C W W W W W W	7 3 1 1 5 5 9 4 18 8 20 1 6 25 15 13 6 7 8 0 9	2 1 2 2 4 2 7 3 1 3 1 7 7 10 0 6 6 10 0 1 4 4 7 3 3 3 3 1 3 3 1 3 1 3 1 3 1 3 3 3 3 3
5-10-1969 ⁽²⁾ 4-5-1970 5-16-1970 ⁽¹⁾ 5-16-1970 ⁽¹⁾ 4-4-1971 4-17-1973 ⁽¹⁾ 4-17-1973 ⁽¹⁾ 4-12-1974 ⁽¹⁾ 4-12-1974 ⁽²⁾ 4-8-1976 4-9-1976 3-5-1977 3-20-1978 3-21-1978 4-23-1978 3-14-1979 3-15-1979 3-12-1981 4-23-1981 4-23-1981 4-23-1981 4-23-1981 4-25-1981 3-19-1982 4-21-1982	* * * * * * * * * * * * * * * * * * * *	H A A A A H H A A A H H H N 7 N 7 A N 7	W(7)	7 3 1 1 5 5 9 4 18 14 8 20 1 15 15 13 6 7 8 0 9	2 2 4 2 7 3 1 7 10 0 6 10 0 1 4 4 7 7 1 2 3 9 9
5-10-1969 ⁽²⁾ 4-5-1970 5-16-1970 ⁽¹⁾ 5-16-1970 ⁽¹⁾ 4-4-1971 5-12-1971 4-17-1973 ⁽¹⁾ 4-17-1973 ⁽²⁾ 3-31-1974 4-12-1974 ⁽²⁾ 4-8-1976 4-9-1976 3-5-1977 3-20-1978 3-21-1978 3-21-1978 3-14-1979 3-15-1979 3-15-1979 3-12-1981 4-23-1981 4-23-1981 4-23-1981 4-23-1981 4-23-1981 4-23-1982 4-21-1982 3-6-1983	* * * * * * * * * * * * + + * * * * * *	H A A A A H H A A A H H H A A A A H H A A A H H H H H H H H N 7 N 7 H	W(7) W C(7) W W C(7) W W C(7) W W C(7) W W W W W W W W W	7 3 1 1 5 5 9 4 18 14 8 20 1 5 15 15 13 6 7 8 0 9 9	2 2 4 2 7 3 1 7 10 0 6 10 0 1 4 4 7 7 1 2 2 3 3 1 3 1 2 3 1 3 1 4 4 4 4 4 7 1 3 1 3 1 3 1 3 1 3 1 3 1 3 1 3 1 3 1
5-10-1969 ⁽²⁾ 4-5-1970 5-16-1970 ⁽¹⁾ 5-16-1970 ⁽¹⁾ 5-16-1970 ⁽²⁾ 4-4-1971 5-12-1971 4-17-1973 ⁽²⁾ 3-31-1974 4-12-1974 ⁽²⁾ 4-8-1976 3-5-1977 3-20-1978 3-21-1978 3-21-1978 3-11-1979 3-15-1979 3-12-1981 4-23-1981 4-25-1981 3-19-1982 4-21-1982 3-6-1983 3-7-1983	* * * * * * * * * * * * * * * * * * * *	H A A A A H H A A A H H H A A A H H H H	W(7) W U (7) (7) (7) (7) (7) (7) (7) (7) (7) (7) (7) (7) (7) (7) (7) (7) (7) (7) (7) (7) (7) (7) (7) (7) (7) (7) (7) (7) (7) (7) (7) (7) (7) (7) (7) (7) (7) (7) (7) (7) (7) (7) (7) (7) (7) (7) (7) (7) (7) (7) (7) (7) (7) (7) (7) (7) (7) (7) (7) (7) (7) (7) (7) (7) (7) (7) (7) (7) (7) (7) (7) (7) (7) (7) (7) (7) (7) (7) (7) (7) (7) (7) (7) (7) (7) (7) (7) (7) (7) (7) (7) (7) (7) (7) (7) (7) (7) (7) (7) (7) (7) (7) (7) (7) (7) (7) (7) (7) (7) (7) (7) (7) (7) (7) (7) (7) (7) (7) (7) (7) (7) (7) (7) (7) (7) (7) (7) (7) (7) (7) (7) (7) (7) (7) (7) (7) (7) (7) (7) (7) (7) (7) (7) (7) (7) (7) (7) (7) (7) (7) (7) (7) (7) (7) (7) (7) (7) (7) (7) (7) (7) (7) (7) (7) (7) (7) (7) (7) (7) (7) (7) (7) (7) (7) (7) (7) (7) (7) (7) (7) (7) (7) (7) (7) (7) (7) (7) (7) (7) (7) (7) (7) (7) (7) (7) (7) (7) (7) (7) (7) (7) (7) (7) (7) (7) (7) (7) (7) (7) (7) (7) (7) (7) (7) (7) (7) (7) (7) (7) (7) (7) (7) (7) (7) (7) (7) (7) (7) (7) (7) (7) (7) (7) (7) (7) (7) (7) (7) (7) (7) (7) (7) (7) (7) (7) (7) (7) (7) (7) (7) (7) (7) (7) (7) (7) (7) (7) (7) (7) (7) (7) (7) (7) (7) (7) (7) (7) (7) (7) (7) (7) (7) (7) (7) (7) (7) (7) (7) (7) (7) (7) (7) (7) (7) (7) (7) (7) (7) (7) (7) (7) (7) (7) (7) (7) (7) (7) (7) (7) (7) (7) (7) (7) (7) (7) (7) (7) (7) (7) (7) (7) (7) (7) (7) (7) (7) (7) (7) (7) (7) (7) (7) (7) (7) (7) (7) (7) (7) (7) (7) (7) (7) (7) (7) (7) (7) (7) (7) (7 3 1 1 5 5 9 4 18 14 8 20 1 6 25 15 13 13 6 7 8 0 9	2 1 2 2 4 2 7 3 1 3 1 7 10 0 6 6 10 0 1 4 4 7 1 2 3 3 9 9 9 9 9 9 9 9 9 9 9 9 9 9 9 9 9
5-10-1969 ⁽²⁾ 4-5-1970 5-16-1970 ⁽¹⁾ 5-16-1970 ⁽¹⁾ 4-4-1971 5-12-1971 4-17-1973 ⁽¹⁾ 4-17-1973 ⁽²⁾ 3-31-1974 4-12-1974 ⁽²⁾ 4-8-1976 4-9-1976 3-5-1977 3-20-1978 3-21-1978 3-21-1978 3-14-1979 3-15-1979 3-15-1979 3-12-1981 4-23-1981 4-23-1981 4-23-1981 4-23-1981 4-23-1981 4-23-1982 4-21-1982 3-6-1983	* * * * * * * * * * * * * * + + * * + * * * * * * * * * * * * * * * * * * * *	H A A A A H H A A A H H H A A A A H H A A A H H H H H H H H N 7 N 7 H	W(7) W C(7) W W C(7) W W C(7) W W C(7) W W W W W W W W W	7 3 1 1 5 5 9 4 18 14 8 20 1 5 15 15 13 6 7 8 0 9 9	2 2 4 2 7 3 1 7 10 0 6 10 0 1 4 4 7 7 1 2 2 3 3 1 3 1 2 3 1 3 1 4 4 4 4 4 7 1 3 1 3 1 3 1 3 1 3 1 3 1 3 1 3 1 3 1
5-10-1969 ⁽²⁾ 4-5-1970 5-16-1970 ⁽¹⁾ 5-16-1970 ⁽¹⁾ 5-16-1970 ⁽²⁾ 4-4-1971 5-12-1971 4-17-1973 ⁽²⁾ 3-31-1974 4-12-1974 ⁽²⁾ 4-8-1976 3-5-1977 3-20-1978 3-21-1978 3-21-1978 3-11-1979 3-15-1979 3-12-1981 4-23-1981 4-25-1981 3-19-1982 4-21-1982 3-6-1983 3-7-1983	* * * * * * * * * * * * * * * * * * * *	H A A A A H H A A A H H H A A A H H H H	W(7) W U (7) (7) (7) (7) (7) (7) (7) (7) (7) (7) (7) (7) (7) (7) (7) (7) (7) (7) (7) (7) (7) (7) (7) (7) (7) (7) (7) (7) (7) (7) (7) (7) (7) (7) (7) (7) (7) (7) (7) (7) (7) (7) (7) (7) (7) (7) (7) (7) (7) (7) (7) (7) (7) (7) (7) (7) (7) (7) (7) (7) (7) (7) (7) (7) (7) (7) (7) (7) (7) (7) (7) (7) (7) (7) (7) (7) (7) (7) (7) (7) (7) (7) (7) (7) (7) (7) (7) (7) (7) (7) (7) (7) (7) (7) (7) (7) (7) (7) (7) (7) (7) (7) (7) (7) (7) (7) (7) (7) (7) (7) (7) (7) (7) (7) (7) (7) (7) (7) (7) (7) (7) (7) (7) (7) (7) (7) (7) (7) (7) (7) (7) (7) (7) (7) (7) (7) (7) (7) (7) (7) (7) (7) (7) (7) (7) (7) (7) (7) (7) (7) (7) (7) (7) (7) (7) (7) (7) (7) (7) (7) (7) (7) (7) (7) (7) (7) (7) (7) (7) (7) (7) (7) (7) (7) (7) (7) (7) (7) (7) (7) (7) (7) (7) (7) (7) (7) (7) (7) (7) (7) (7) (7) (7) (7) (7) (7) (7) (7) (7) (7) (7) (7) (7) (7) (7) (7) (7) (7) (7) (7) (7) (7) (7) (7) (7) (7) (7) (7) (7) (7) (7) (7) (7) (7) (7) (7) (7) (7) (7) (7) (7) (7) (7) (7) (7) (7) (7) (7) (7) (7) (7) (7) (7) (7) (7) (7) (7) (7) (7) (7) (7) (7) (7) (7) (7) (7) (7) (7) (7) (7) (7) (7) (7) (7) (7) (7) (7) (7) (7) (7) (7) (7) (7) (7) (7) (7) (7) (7) (7) (7) (7) (7) (7) (7) (7) (7) (7) (7) (7) (7) (7) (7) (7) (7) (7) (7) (7) (7) (7) (7) (7) (7) (7) (7) (7) (7) (7) (7) (7) (7) (7) (7) (7) (7) (7) (7) (7) (7) (7) (7) (7) (7) (7) (7) (7) (7) (7) (7) (7) (7) (7) (7) (7) (7) (7) (7) (7) (7) (7 3 1 1 5 5 9 4 18 14 8 20 1 6 25 15 13 13 6 7 8 0 9	2 1 2 2 4 2 7 3 1 3 1 7 10 0 6 6 10 0 1 4 4 7 1 2 3 3 9 9 9 9 9 9 9 9 9 9 9 9 9 9 9 9 9
5-10-1969 ⁽²⁾ 4-5-1970 5-16-1970 ⁽¹⁾ 5-16-1970 ⁽¹⁾ 4-4-1971 4-17-1973 ⁽¹⁾ 4-17-1973 ⁽¹⁾ 4-12-1974 ⁽¹⁾ 4-12-1974 ⁽²⁾ 4-8-1976 4-9-1976 3-5-1977 3-20-1978 3-21-1978 4-23-1978 4-23-1978 4-23-1978 4-23-1981 3-13-1981 4-25-1981 3-19-1982 4-21-1982 3-6-1983 3-7-1983 4-24-1983	* * * * * * * * * * * * * * + + * * + * * * * * * * * * * * * * * * * * * * *	H A A A H H A A A H H H A A A H H H H N 7 N 7 A N 7 A	W(2)	7 3 1 5 5 9 4 18 14 8 20 1 5 15 13 6 7 8 0 9 5 10 9 9 4 11 11 11	2 2 2 4 2 7 3 1 3 1 7 7 10 0 6 10 0 1 2 3 9 9 2 3 9 9 9 9 9 9 9 9 9 9 9 9 9 9
5-10-1969 ⁽²⁾ 4-5-1970 5-16-1970 ⁽¹⁾ 5-16-1970 ⁽¹⁾ 4-4-1971 4-17-1973 ⁽¹⁾ 4-17-1973 ⁽¹⁾ 4-12-1974 ⁽¹⁾ 4-12-1974 ⁽²⁾ 4-8-1976 4-9-1976 3-5-1977 3-20-1978 3-21-1978 4-23-1978 3-14-1979 3-15-1979 3-15-1981 4-23-1981 4-23-1981 4-23-1981 4-23-1981 3-13-1981 4-23-1981 4-23-1981 3-13-1983 3-19-1982 4-21-1982 3-6-1983 3-7-1983 4-24-1984	* * * * * * * * * * * * * * * * * * * *	H A A A H H H A A A H H H H N7 N7 A N7 A	W(7)	7 3 1 1 5 9 4 18 14 8 20 1 1 6 25 13 13 6 7 8 0 9 9 5 10 10 10 10 10 10 10 10 10 10 10 10 10	2 2 2 4 2 7 3 1 3 1 7 7 10 0 0 10 4 4 7 7 1 2 3 9 9 9 9 9 9 9 9 9 9 9 9 9 9 9 9 9 9
5-10-1969 ⁽²⁾ 4-5-1970 5-16-1970 ⁽¹⁾ 5-16-1970 ⁽¹⁾ 5-16-1970 ⁽²⁾ 4-4-1971 6-12-1971 4-17-1973 ⁽²⁾ 3-31-1974 4-12-1974 ⁽²⁾ 4-8-1976 3-5-1977 3-20-1978 3-21-1978 3-21-1978 3-13-1979 3-12-1981 3-19-1982 4-21-1982 3-6-1983 3-7-1983 4-24-1983 3-3-1984 4-18-1984	* * * * * * * * * * * * * * * * * * * *	H A A A H A A H H A A A H H A A A H H H A A A H H H H N 7 7 A N 7 A N 8	W(7) W L(7) L(7) W W W(7) W W W W W W W W W	7 3 1 1 5 9 4 18 14 8 20 1 6 25 15 13 13 6 7 8 0 9 9 5 10 10 10 10 10 10 10 10 10 10 10 10 10	2 1 2 2 7 3 1 3 1 7 10 0 6 10 0 1 4 4 7 7 1 2 3 3 9 9 9 9 9 9 9 9 9 9 9 9 9 9 9 9 9
5-10-1969 ⁽²⁾ 4-5-1970 5-16-1970 ⁽¹⁾ 5-16-1970 ⁽¹⁾ 5-16-1970 ⁽²⁾ 4-4-1971 6-12-1971 4-17-1973 ⁽²⁾ 3-31-1974 4-12-1974 ⁽²⁾ 4-8-1976 3-5-1977 3-20-1978 3-21-1978 3-21-1978 3-11-1979 3-15-1979 3-15-1979 3-12-1981 3-19-1982 4-21-1982 3-19-1983 3-7-1983 4-24-1983 3-3-1984 4-18-1984 3-5-1985	* * * * * * * * * * * * * * * * * * * *	H A A A H A A H H A A A H H H A A A H H H H H N 7 N 7 A N 7 A N 8 H	W(2) W L(2) L(3) W W W W W W W W W	7 3 1 1 5 5 9 4 18 14 8 20 1 6 25 15 13 13 6 9 9 4 14 11 7 5 5 5 5 5 7 8 8 8 9 9 9 9 9 9 9 9 9 9 9 9 9 9 9 9	2 1 2 2 4 2 7 3 1 3 1 7 10 0 0 1 4 4 7 7 1 2 3 3 7 7 4 9 9 9 9 9 9 9 9 9 9 9 9 9 9 9 9 9
5-10-1969 ⁽²⁾ 4-5-1970 5-16-1970 ⁽¹⁾ 5-16-1970 ⁽¹⁾ 4-4-1971 5-12-1971 4-17-1973 ⁽²⁾ 4-8-1974 4-12-1974 ⁽²⁾ 4-8-1976 3-5-1977 3-20-1978 3-21-1978 3-21-1978 3-21-1978 3-15-1979 3-15-1979 3-15-1979 3-15-1981 3-13-1981 4-23-1981 3-19-1982 4-21-1982 3-6-1983 3-3-1984 3-4-1983 3-3-1984 3-5-1985 3-6-1985	* * * * * * * * * * * * * * * * * * * *	H A A A A A H H H A A A A A H H H H H N7 N7 A N7 A	W(7) W L(7) (7) W W W(7) W W W W W W W W W	7 3 1 1 5 9 4 14 8 20 1 15 15 13 6 7 8 0 9 5 10 9 4 11 17 7 5 5	2 1 2 2 4 2 7 3 1 7 10 0 6 6 10 10 1 2 3 9 9 2 7 4 4 4 1 1 1 1 1 1 1 1 1 1 1 1 1 1 1 1
5-10-1969 ⁽²⁾ 4-5-1970 5-16-1970 ⁽¹⁾ 5-16-1970 ⁽¹⁾ 5-16-1970 ⁽¹⁾ 4-4-1971 4-17-1973 ⁽¹⁾ 4-17-1973 ⁽¹⁾ 4-12-1974 ⁽¹⁾ 4-8-1976 4-9-1976 3-5-1977 3-20-1978 3-21-1978 4-23-1978 3-21-1978 4-23-1978 3-15-1979 3-15-1979 3-15-1979 3-15-1979 3-15-1979 3-15-1981 3-13-1981 4-23-1981 3-19-1982 4-21-1982 3-6-1983 3-7-1983 3-7-1983 4-24-1983 3-3-1984 4-18-1984 4-18-1984 4-5-1985 4-5-1986	* * * * * * * * * * * * * * * * * * * *	H A A A A H H A A A H H H A A A H H H H	W(2) W L(7) W W W W W W W W W	7 3 1 1 5 5 9 4 18 14 8 20 1 6 25 15 13 6 7 8 0 9 9 5 10 9 9 10 10 10 10 10 10 10 10 10 10 10 10 10	2 1 2 2 4 2 7 3 1 3 1 7 10 0 0 1 4 4 7 7 1 2 3 3 7 7 4 9 9 9 9 9 9 9 9 9 9 9 9 9 9 9 9 9
5-10-1969 ⁽²⁾ 4-5-1970 5-16-1970 ⁽¹⁾ 5-16-1970 ⁽¹⁾ 4-4-1971 5-12-1971 4-17-1973 ⁽¹⁾ 4-12-1974 ⁽¹⁾ 4-12-1974 ⁽²⁾ 4-8-1976 3-5-1977 3-20-1978 3-21-1978 3-21-1978 3-21-1978 3-13-1981 3-13-1981 4-23-1981 3-19-1982 4-21-1982 3-6-1983 3-3-1984 3-4-1984 3-5-1985 3-6-1985	* * * * * * * * * * * * * * * * * * * *	H A A A A A H H H A A A A A H H H H H N7 N7 A N7 A	W(7) W L(7) (7) W W W(7) W W W W W W W W W	7 3 1 1 5 9 4 14 8 20 1 15 15 13 6 7 8 0 9 5 10 9 4 11 17 7 5 5	2 1 2 2 4 2 7 3 1 7 10 0 6 6 10 10 1 2 3 9 9 2 7 4 4 4 1 1 1 1 1 1 1 1 1 1 1 1 1 1 1 1
5-10-1969 ⁽²⁾ 4-5-1970 5-16-1970 ⁽¹⁾ 5-16-1970 ⁽¹⁾ 5-16-1970 ⁽¹⁾ 4-4-1971 4-17-1973 ⁽¹⁾ 4-17-1973 ⁽¹⁾ 4-12-1974 ⁽¹⁾ 4-8-1976 4-9-1976 3-5-1977 3-20-1978 3-21-1978 4-23-1978 3-21-1978 4-23-1978 3-15-1979 3-15-1979 3-15-1979 3-15-1979 3-15-1979 3-15-1981 3-13-1981 4-23-1981 3-19-1982 4-21-1982 3-6-1983 3-7-1983 3-7-1983 4-24-1983 3-3-1984 4-18-1984 4-18-1984 4-5-1985 4-5-1986	* * * * * * * * * * * * * * * * * * * *	H A A A A H H A A A H H H A A A H H H H	W(2) W L(7) W W W W W W W W W	7 3 1 1 5 5 9 4 18 14 8 20 1 6 25 15 13 6 7 8 0 9 9 5 10 9 9 10 10 10 10 10 10 10 10 10 10 10 10 10	2 1 2 4 2 7 3 1 7 10 0 6 10 0 1 4 4 7 1 2 3 3 9 2 1 1 8 0 0 1 1 1 1 1 1 1 1 1 1 1 1 1 1 1

	%	Α	W ⁽⁸⁾	10	8
5-7-1987 ⁽¹⁾ 5-7-1987 ⁽²⁾			W ⁽⁷⁾		
	%	A		14	- 5
4-9-1988(1)	*	Α	W ⁽⁷⁾	10	3
4-9-1988(2)	*	Α	W ⁽⁷⁾	10	3
4-15-1988	*	Н	W	11	3
5-11-1988	+	N9	W	9	1
3-4-1990(1)	*	Α	W	12	9
3-4-1990 ⁽²⁾	*	Α	Ľ	3	4
5-12-1990	+	N9	W	13	3
5-5-1991	*	Н	W	17	4
5-6-1991	*	Н	W ⁽⁷⁾	3	2
5-7-1991	*	н	w	6	4
3-17-1992	*	Α	W	15	7
	*				
3-18-1992		Α	W	9	1
3-19-1992	*	Α	L	1	2
2-27-1993	*	Н	L	6	7
2-28-1993	*	Н	W	16	7
3-1-1993	*	н	Ľ.	4	
					13
5-15-1993	+	N9	W	4	2
4-15-1994	*	Α	W	7	6
4-16-1994	*	Α	L	7	8
4-17-1994	*	Α	W	7	(
3-10-1995	*	H	w	10	Ċ
	*				
3-11-1995		Н	W	8	4
3-12-1995	*	Н	W	9	1
3-16-1996(1)	*	Α	L ⁽⁷⁾	4	7
3-16-1996(2)	*	Α	L ⁽⁷⁾	0	2
3-17-1996	*	Α	W	7	
					2
5-16-1996	+	N7	W	6	1
4-11-1997	*	Н	W	11	1
4-12-1997	*	Н	L(10)	3	4
4-13-1997	*	Н	W	14	2
4-11-1998(1)	*	A	W		
				8	2
4-11-1998(2)	*	Α	L	6	7
4-12-1998	*	Α	L	2	6
4-16-1999	*	Н	W	18	1
4-17-1999	*	н	L(10)	3	5
	*		_		
4-18-1999		Н	W	7	5
4-21-2000	*	Α	W	8	5
4-22-2000	*	Α	W	8	5
4-23-2000	*	Α	W	12	8
4-13-2001	*	H	w	10	-2
	*				
4-14-2001		Н	W	10	1
4-15-2001	*	Н	W	6	4
4-19-2002	*	Α	W	5	3
4-19-2002		Α Δ	W	5	3
4-20-2002	*	Α	W	4	1
4-20-2002 4-21-2002	*	A A	W W	4 2	1
4-20-2002 4-21-2002 5-4-2003	*	Α	W	4 2 7	1
4-20-2002 4-21-2002	*	A A	W W	4 2	1
4-20-2002 4-21-2002 5-4-2003 5-5-2003	*	А А Н	W W	4 2 7 6	1 6 7
4-20-2002 4-21-2002 5-4-2003 5-5-2003 5-6-2003	* * * *	А А Н Н	W W L W	4 2 7 6 13	1 6 7 2
4-20-2002 4-21-2002 5-4-2003 5-5-2003 5-6-2003 5-23-2003	* * * * +	A A H H H N10	W W L W	4 2 7 6 13 4	1 1 7 2
4-20-2002 4-21-2002 5-4-2003 5-5-2003 5-6-2003 5-23-2003 5-20-2004	* * * * + *	A A H H H N10	W W L W L	4 2 7 6 13 4	1 1 7 2 7
4-20-2002 4-21-2002 5-4-2003 5-5-2003 5-6-2003 5-23-2003 5-20-2004 5-21-2004	* * * * +	A H H H N10 A	W W L W L	4 2 7 6 13 4 10 1	1 6 7 2 7
4-20-2002 4-21-2002 5-4-2003 5-5-2003 5-6-2003 5-23-2003 5-20-2004	* * * * * * * *	A A H H H N10	W W L W L	4 2 7 6 13 4	11 66 77 22 77
4-20-2002 4-21-2002 5-4-2003 5-5-2003 5-6-2003 5-23-2003 5-20-2004 5-21-2004	* * * * + *	A H H H N10 A	W W L W L	4 2 7 6 13 4 10 1	1 6 7 2 7
4-20-2002 4-21-2002 5-4-2003 5-5-2003 5-6-2003 5-23-2003 5-20-2004 5-21-2004 4-8-2005	* * * * * * * *	A A H H N10 A A A	W W L W L W L W W	4 2 7 6 13 4 10 1 9	11 66 77 22 77 11 22 66
4-20-2002 4-21-2002 5-4-2003 5-5-2003 5-6-2003 5-23-2003 5-20-2004 5-21-2004 4-8-2005 4-9-2005	* * * * + * * * * * * * * * * * * * * *	A A H N10 A A A H H	W W L W L W W W W W W	4 2 7 6 13 4 10 1 9	11 66 77 22 77 11 22 66 33
4-20-2002 4-21-2002 5-4-2003 5-5-2003 5-6-2003 5-20-2004 5-21-2004 5-22-2004 4-8-2005 4-9-2005 4-10-2005	* * * * * * * * * * * * * * * * * * *	A H H N10 A A A H H	W W L W L W W W W	4 2 7 6 13 4 10 1 9 9 11 16	11 66 77 22 77 11 22 66 66
4-20-2002 4-21-2002 5-4-2003 5-5-2003 5-6-2003 5-20-2004 5-21-2004 5-22-2004 4-8-2005 4-9-2005 5-8-2006(1)	* * * * * * * * * *	A A H A A A A A A A A A A A A A A A A A	W W L W L W W W W W	4 2 7 6 13 4 10 1 9 9 11 16	11 11 77 22 77 11 12 66 66 64
4-20-2002 4-21-2002 5-4-2003 5-5-2003 5-23-2003 5-21-2004 5-21-2004 4-8-2005 4-10-2005 5-8-2006(1) 5-8-2006(2)	* * * * * * * * * * * * * * * * * * *	A H H N10 A A A H H	W W L W L W W W W	4 2 7 6 13 4 10 1 9 9 11 16	11 66 77 22 77 11 22 66 66
4-20-2002 4-21-2002 5-4-2003 5-6-2003 5-23-2003 5-20-2004 5-21-2004 4-8-2005 4-9-2005 5-8-2006(1)	* * * * * * * * * *	A A H A A A A A A A A A A A A A A A A A	W W L W L W W W W W	4 2 7 6 13 4 10 1 9 9 11 16	11 11 77 22 77 11 12 66 66 64
4-20-2002 4-21-2002 5-4-2003 5-5-2003 5-23-2003 5-20-2004 5-21-2004 5-22-2004 4-8-2005 4-9-2005 5-8-2006(1) 5-8-2006(2) 5-9-2006	* * * * * * * * * *	A A H H A A A	W W L W L W W W W W W	4 2 7 6 13 4 10 1 9 9 11 16 7	11 11 12 77 11 22 66 66 66
4-20-2002 4-21-2002 5-4-2003 5-5-2003 5-6-2003 5-20-2004 5-21-2004 4-8-2005 4-9-2005 4-10-2005 5-8-2006 ⁽¹⁾ 5-8-2006 ⁽²⁾ 5-9-2006 3-16-2007	* * * * * * * * * * *	A A H H H A A A A H H	W W L W W W W W W W	4 2 7 6 13 4 10 1 9 9 11 16 7 14 8	11 11 77 22 77 11 22 66 66 64 40 22 44
4-20-2002 4-21-2002 5-4-2003 5-5-2003 5-6-2003 5-20-2004 5-21-2004 5-22-2004 4-8-2005 4-9-2005 5-8-2006(1) 5-8-2006(2) 5-9-2006 3-16-2007 3-17-2007	* * * * * * * * * * * *	A A H H A A A A H H H	W W L W W W W W W W W	4 2 7 6 13 4 10 1 9 9 11 16 7 14 8	11 11 22 77 11 22 66 64 40 22 44 22
4-20-2002 4-21-2002 5-4-2003 5-5-2003 5-23-2003 5-22-2004 4-8-2005 4-10-2005 4-10-2005 5-8-2006(1) 5-8-2006(2) 5-9-2006 3-16-2007 3-17-2007 3-18-2007	* * * * * * * * * * * * * * * * * * * *	A A H H A A A A H H H H H	W W L W W W W W W W W	4 2 7 6 13 4 10 1 9 9 11 16 7 14 8 6 7	11 11 12 22 63 33 64 40 22 44 22 66
4-20-2002 4-21-2002 5-4-2003 5-5-2003 5-6-2003 5-23-2004 5-21-2004 4-8-2005 4-10-2005 5-8-2006(1) 5-8-2006(2) 5-9-2006 3-16-2007 3-17-2007 3-18-2007 4-18-2008	* * * * * * * * * * * * * * * * * * * *	A A H H A A A A H H H A A	W W W W W W W W W	4 2 7 6 13 4 10 1 9 9 11 16 7 14 8 6 7 9	11 11 12 27 77 11 22 66 66 64 42 24 44 44 44 44 44 44 44 44 44 44 44
4-20-2002 4-21-2002 5-4-2003 5-5-2003 5-6-2003 5-20-2004 5-21-2004 5-22-2004 4-8-2005 4-9-2005 5-8-2006(1) 5-8-2006(2) 5-9-2006 3-16-2007 3-17-2007 3-18-2007 4-18-2008 4-19-2008	* * * * * * * * * * * * * * * * * * * *	A A H H H A A A A A A A A A A A A A A A	W W L W L W W W W W W W W W W L L W W W W W W W W W W W W W W W W W W W W	4 2 7 6 13 4 10 1 9 9 11 16 7 14 8 6 7 9	11 11 12 60 22 44 10 44 10
4-20-2002 4-21-2002 5-4-2003 5-5-2003 5-6-2003 5-23-2004 5-21-2004 4-8-2005 4-10-2005 5-8-2006(1) 5-8-2006(2) 5-9-2006 3-16-2007 3-17-2007 3-18-2007 4-18-2008	* * * * * * * * * * * * * * * * * * * *	A A H H A A A A H H H A A	W W W W W W W W W	4 2 7 6 13 4 10 1 9 9 11 16 7 14 8 6 7 9	11 11 12 22 66 66 67 77 11 12 22 66 66 67 67 67 67 67 67 67 67 67 67 67
4-20-2002 4-21-2002 5-4-2003 5-5-2003 5-6-2003 5-20-2004 5-21-2004 4-8-2005 4-9-2005 4-9-2005 5-8-2006 ⁽¹⁾ 5-8-2006 ⁽²⁾ 5-9-2006 3-16-2007 3-17-2007 3-18-2007 4-18-2008 4-19-2008 4-20-2008	* * * * * * * * * * * * * * * * * * * *	A A H H H A A A A A A A A A A A A A A A	W W L W L W W W W W W W W W W L L W W W W W W W W W W W W W W W W W W W W	4 2 7 6 13 4 10 1 9 9 11 16 7 14 8 6 7 9	11 11 12 60 22 44 10 44 10
4-20-2002 4-21-2002 5-4-2003 5-5-2003 5-6-2003 5-23-2003 5-21-2004 4-8-2005 4-9-2005 4-10-2005 5-8-2006(1) 5-8-2006(2) 5-9-2006 3-16-2007 3-18-2007 4-18-2008 4-19-2008 4-19-2008 4-3-2009	* * * * * * * * * * * * * * * * * * * *	A A A A A A A A A A A A A A A A A A A	W W W L W W W W W W W T C T C T D C T D C T D C T D C T D C T D C T D C T D C T D C T D C T D C T D C T D C T D C T D C T D C T D C T D C T D C T D C T D C T D C T D C T D C T D C T D C T D C T D C T D C T D C T D C T D C T D C T D C T D C T D C T D C T D C T D C T D C T D C T D C T D C T D C T D C T D C T D C T D C T D C T D C T D C T D C T D C T D C T D C T D C T D C T D C T D C T D C T D C T D C T D C T D C T D C T D C T D C T D C T D C T D C T D C T D C T D C T D C T D C T D C T D C T D C T D C T D C T D C T D C T D C T D C T D C T D C T D C T D C T D C T D C T D C T D C T D C T D C T D C T D C T D C T D C T D C T D C T D C T D C T D C T D C T D C T D C T D C T D C T D C T D C T D C T D C T D C T D C T D C T D C T D C T D C T D C T D C T D C T D C T D C T D C T D C T D C T D C T D C T D C T D C T D C T D C T D C T D C T D C T D C T D C T D C T D C T D C T D C T D C T D C T D C T D C T D C T D C T D C T D C T D C T D C T D C T D C T D C T D C T D C T D C T D C T D C T D C T D C T D C T D C T D C T D C T D C T D C T D C T D C T D C T D C T D C T D C T D C T D C T D C T D C T D C T D C T D C T D C T D C T D C T D C T D C T D C T D C T D C T D C T D C T D C T D C T D C T D C T D C T D C T D C T D C T D C T D C T D C T D C T D C T D C T D C T D C T D C T D C T D C T D C T D C T D C T D C T D C T D C T D C T D C T D C T D C T D C T D C T D C T D C T D C T D C T D C T D C T D C T D C T D C T D C T D C T D C T D C T D C T D C T D C T D C T D C T D C T D C T D C T D C T D C T D C T D C T D C T D C T D C T D C T D C T D C T D C T D C T D C T D C T D C T D C T D C T D C T D C T D C T D C T D C T D C T D C T D C T D C T D C T D C T D C T D C T D C T D C T D C T D C T D C T D C T D C T D C T D C T D C T D C T D C T D C T D C T D C T D C T D C T D C T D C T D C T D C T D C T D C T D C T D C T D C T D C T D C T D C T D C T D C T D C T D C T D C T D C T D C T D C T D C T D C T D C T D C T D C T D C T D C T D C T D C T D C T D C T D C T D C T D C T D C T D C T D C T D C T D C T D C T D C T D C T D C T D C T D C T D C T D C	4 2 7 6 13 4 10 1 9 9 11 16 7 14 8 6 7 9 7 1 6 7 7	11 11 22 66 66 64 42 44 10 66 33
4-20-2002 4-21-2002 5-4-2003 5-5-2003 5-6-2003 5-23-2004 4-8-2005 4-9-2005 4-10-2005 5-8-2006(2) 5-8-2006(2) 5-9-2006 3-16-2007 3-18-2007 4-18-2008 4-19-2008 4-20-2008 4-3-2009 4-4-2009	* * * * + * * * * * * * * * * * * * * *	A A A A A A A A A A A A A A A A A A A	W W L W L W W W W W	4 2 7 6 13 4 10 9 9 11 16 7 14 8 6 7 9 7	11 11 22 77 11 22 66 66 67 44 10 66 33 10
4-20-2002 4-21-2002 5-4-2003 5-5-2003 5-6-2003 5-23-2004 5-21-2004 5-22-2004 4-8-2005 4-9-2005 5-8-2006(1) 5-8-2006(2) 5-9-2006 3-16-2007 3-18-2007 4-18-2008 4-19-2008 4-20-2008 4-3-2009 4-4-2009 4-5-2009	* * * * * * * * * * * * * * * * * * * *	A A A A A A A A A A A A A A A A A A A	W W L L W W W W W W W L T (10)	4 2 7 6 13 4 10 1 9 9 11 16 7 14 8 6 7 7 1 1 6	11 11 22 77 11 22 66 44 40 22 44 10 66 11
4-20-2002 4-21-2002 5-4-2003 5-5-2003 5-6-2003 5-20-2004 5-21-2004 5-21-2004 4-8-2005 4-9-2005 4-9-2005 5-8-2006(1) 5-8-2006(2) 5-9-2006 3-16-2007 3-17-2007 4-18-2008 4-19-2008 4-20-2008 4-3-2009 4-4-2009 4-5-2009	* * * * * * * * * * * * * * * * * * * *	A A A A A A A A A A A A A A A A A A A	W W W L W W W W W W W L T (10) W L W L L W L L L L L L L L L L L L L	4 2 7 6 13 4 10 1 9 11 16 7 14 8 6 7 7 1 1 6 7 1 1 4 8	11 11 12 66 66 44 42 44 10 66 10 11
4-20-2002 4-21-2002 5-4-2003 5-5-2003 5-6-2003 5-23-2004 5-21-2004 5-22-2004 4-8-2005 4-9-2005 5-8-2006(1) 5-8-2006(2) 5-9-2006 3-16-2007 3-18-2007 4-18-2008 4-19-2008 4-20-2008 4-3-2009 4-4-2009 4-5-2009	* * * * * * * * * * * * * * * * * * * *	A A A A A A A A A A A A A A A A A A A	W W W L W W W W W W W L T(10) W L W L L L L L L L L	4 2 7 6 13 4 10 1 16 7 14 8 6 7 9 9 7 1 1 6 7 1 1 4 8 6 7 1 1 4 7 1 1 1 1 1 1 1 1 1 1 1 1 1 1 1	11 11 22 77 11 22 66 44 40 22 44 10 66 11
4-20-2002 4-21-2002 5-4-2003 5-5-2003 5-6-2003 5-20-2004 5-21-2004 5-21-2004 4-8-2005 4-9-2005 4-9-2005 5-8-2006(1) 5-8-2006(2) 5-9-2006 3-16-2007 3-17-2007 4-18-2008 4-19-2008 4-20-2008 4-3-2009 4-4-2009 4-5-2009	* * * * * * * * * * * * * * * * * * * *	A A A A A A A A A A A A A A A A A A A	W W W L W W W W W W W L T(10) W L W L L L L L L L L	4 2 7 6 13 4 10 1 16 7 14 8 6 7 9 9 7 1 1 6 7 1 1 4 8 6 7 1 1 4 7 1 1 1 1 1 1 1 1 1 1 1 1 1 1 1	11 11 12 66 66 44 42 44 10 66 10 11
4-20-2002 4-21-2002 5-4-2003 5-5-2003 5-5-2004 5-22-2004 4-8-2005 4-9-2005 4-10-2005 5-8-2006(2) 5-8-2006(2) 5-9-2006 3-16-2007 3-18-2007 4-18-2008 4-19-2008 4-20-2008 4-3-2009 4-5-2009 4-5-2009 4-9-2010 4-10-2010	* * * * * * * * * * * * * * * * * * * *	A A A A A A A A A A A A A A A A A A A	W W W L W W W W W W W W W W L L T(10) W L L L L W(11)	4 2 7 6 13 4 10 1 9 9 11 16 7 14 8 6 7 7 7 1 1 6 7 7 1 1 9 9	11 66 77 77 11 22 66 64 44 10 66 11 11 10 10 10 10 10 10 10 10 10 10 10
4-20-2002 4-21-2002 5-4-2003 5-5-2003 5-6-2003 5-23-2003 5-23-2004 4-8-2005 4-9-2005 4-10-2005 5-8-2006(2) 5-9-2006 3-16-2007 4-18-2008 4-19-2008 4-20-2008 4-3-2009 4-4-2009 4-5-2009 4-5-2009 4-10-2010 4-11-2010	* * * * * * * * * * * * * * * * * * * *	A A A A A A A A A A A A A A A A A A A	W W L L W W W W W W W W L L W L L W W W W W W W W L L L W L L L L L L L L L L L L L L L L L L L L	4 2 7 6 13 4 10 1 9 9 11 16 7 14 8 6 7 7 1 6 6 7 1 1 6 7 1 1 9 9 7 1 1 1 1 1 1 1 1 1 1 1 1 1 1	11 66 77 12 66 66 64 22 44 10 66 10 10 10 10 10 10 10 10 10 10 10 10 10
4-20-2002 4-21-2002 5-4-2003 5-5-2003 5-6-2003 5-23-2004 5-21-2004 5-22-2004 4-8-2005 4-9-2005 5-8-2006(1) 5-8-2006(2) 5-9-2006 3-16-2007 3-18-2007 4-18-2008 4-19-2008 4-3-2009 4-3-2009 4-5-2009 4-9-2010 4-10-2010 4-11-2010 3-18-2011	* * * * * + * * * * * * * * * * * * * *	A A A A A A A A A A A A A A A A A A A	W W W L L W W W W W W W W W W W W W W W	4 2 7 6 13 4 10 1 9 9 11 16 7 14 8 6 7 7 1 6 6 7 1 1 6 7 1 1 9 9 7 1 1 1 1 1 1 1 1 1 1 1 1 1 1	11 11 12 22 77 11 22 66 33 44 10 66 10 11 10 10 10 10 10 10 10 10 10 10 10
4-20-2002 4-21-2002 5-4-2003 5-5-2003 5-5-2003 5-20-2004 5-21-2004 5-21-2004 4-8-2005 4-9-2005 5-8-2006(1) 5-8-2006(2) 5-9-2006 3-16-2007 3-17-2007 4-18-2008 4-19-2008 4-20-2008 4-20-2008 4-3-2009 4-5-2009 4-5-2009 4-11-2010 4-11-2010 3-18-2011 3-19-2011	* * * * * + * * * * * * * * * * * * * *	A A A A A A A A A A A A A A A A A A A	W W W L W W W W W W W L T T (10) W L W L L W (11) L W W W W W W W W W W W W W W W W W W	4 2 7 6 13 4 10 9 9 11 16 7 14 8 6 7 7 1 1 6 7 7 1 1 6 7 1 1 2 9 9 7 1 1 1 1 2 9 9 9 1 1 1 1 1 1 2 1 1 1 1 1	11 66 77 12 22 77 11 22 44 42 44 44 10 66 77 10 10 10 10 10 10 10 10 10 10
4-20-2002 4-21-2002 5-4-2003 5-5-2003 5-6-2003 5-23-2004 5-21-2004 5-22-2004 4-8-2005 4-9-2005 5-8-2006(1) 5-8-2006(2) 5-9-2006 3-16-2007 3-18-2007 4-18-2008 4-19-2008 4-3-2009 4-3-2009 4-5-2009 4-9-2010 4-10-2010 4-11-2010 3-18-2011	* * * * * + * * * * * * * * * * * * * *	A A A A A A A A A A A A A A A A A A A	W W W L L W W W W W W L L W W L L W W W W W W L L W L L W (110) W L L W W W W W W W W W W W W W W W W	4 2 7 6 13 4 10 1 9 9 11 16 7 14 8 6 7 7 10 4 9 9 11 16 7 11 16 7 10 10 10 10 10 10 10 10 10 10 10 10 10	11 11 12 22 77 11 22 66 33 44 10 66 10 11 10 10 10 10 10 10 10 10 10 10 10
4-20-2002 4-21-2002 5-4-2003 5-5-2003 5-5-2003 5-20-2004 5-21-2004 5-21-2004 4-8-2005 4-9-2005 5-8-2006(1) 5-8-2006(2) 5-9-2006 3-16-2007 3-17-2007 4-18-2008 4-19-2008 4-20-2008 4-20-2008 4-3-2009 4-5-2009 4-5-2009 4-11-2010 4-11-2010 3-18-2011 3-19-2011	* * * * * + * * * * * * * * * * * * * *	A A A A A A A A A A A A A A A A A A A	W W W L W W W W W W W L T T (10) W L W L L W (11) L W W W W W W W W W W W W W W W W W W	4 2 7 6 13 4 10 1 9 9 11 16 7 14 8 6 7 7 10 4 9 9 11 16 7 11 16 7 10 10 10 10 10 10 10 10 10 10 10 10 10	11 66 77 12 22 77 11 22 44 42 44 44 10 66 77 10 10 10 10 10 10 10 10 10 10
4-20-2002 4-21-2002 5-4-2003 5-5-2003 5-5-2003 5-23-2003 5-23-2004 4-8-2005 4-9-2005 4-10-2005 5-8-2006(2) 5-8-2006(2) 5-9-2006 3-16-2007 3-18-2007 4-18-2008 4-19-2008 4-20-2008 4-3-2009 4-5-2009 4-5-2009 4-10-2010 4-11-2010 3-18-2011 3-20-2011	* * * * * + * * * * * * * * * * * * * *	A A A A A A A A A A A A A A A A A A A	W W W L L W W W W W W L L W W W W W W W	4 2 7 6 13 4 10 1 9 9 11 16 7 7 14 8 6 7 7 10 4 9 9 11 16 9 9 11 16 16 17 17 18 18 18 18 18 18 18 18 18 18 18 18 18	11 66 77 77 11 22 66 66 64 22 44 22 77 10 10 10 10 10 10 10 10 10 10 10 10 10
4-20-2002 4-21-2002 5-4-2003 5-5-2003 5-5-2003 5-23-2003 5-20-2004 4-8-2005 4-9-2005 5-8-2006(1) 5-8-2006(2) 5-9-2006 3-16-2007 3-18-2007 3-18-2008 4-19-2008 4-19-2008 4-2-2009 4-9-2010 4-11-2010 3-18-2011 3-20-2011 4-6-2011 4-6-2012	* * * * * + * * * * * * * * * * * * * *	A A A A A H H H A A A A H H H H A A A A	W W W L L W W W W W W L L L W W W W W W	4 2 7 6 13 4 10 1 16 7 14 8 6 7 7 1 1 6 9 11 2 9 16 9 11 1 2 1 1 1 1 1 1 1 1 1 1 1 1 1 1 1	11 1 1 1 1 1 1 1 1 1 1 1 1 1 1 1 1 1 1
4-20-2002 4-21-2002 5-4-2003 5-5-2003 5-5-2003 5-20-2004 5-21-2004 5-22-2004 4-8-2005 4-9-2005 5-8-2006(2) 5-9-2006 3-16-2007 3-17-2007 3-18-2008 4-19-2008 4-3-2009 4-5-2009 4-9-2010 4-10-2010 4-11-2010 3-18-2011 3-19-2011 4-6-2012 4-7-2012 4-8-2012	* * * * * * * * * * * * * * * * * * * *	A A H H H A A A A H H H H A A A A H H H H A A A A A A A A A A A A A A A A A A A A	W W W L L W W W W W W W W W W L L L L W W W W W W W W W W W W W W W W W W W W	4 2 7 6 13 4 10 1 19 9 9 11 16 7 7 10 4 9 9 11 2 9 9 11 16 7 7 1 1 6 7 7 1 1 1 1 1 1 1 1 1 1	11 1 1 2 2 2 2 4 2 2 4 1 1 1 1 1 1 1 1 1
4-20-2002 4-21-2002 5-4-2003 5-5-2003 5-5-2003 5-23-2003 5-22-2004 4-8-2005 4-9-2005 4-10-2005 5-8-2006(2) 5-8-2006(2) 5-8-2006 3-16-2007 3-18-2007 4-18-2008 4-19-2008 4-19-2008 4-20-2009 4-5-2009 4-5-2009 4-9-2010 4-10-2010 4-11-2010 3-18-2011 3-19-2011 3-19-2011 4-6-2012 4-7-2012 4-8-2012 3-22-2013	* * * * * * * * * * * * * * * * * * *	A A A A H H H A A A A H H H H A A A A H H H H A A A A H H H H A A A A H H H H A A A A H H H H A A A A H H H H A A A A H H H H A A A A H H H H A A A A H H H H A A A A H H H H A A A A H H H H A A A A H H H H A A A A H H H H A A A A H H H H A A A A H H H H A A A A H H H H A A A A H H H H A A A A H H H H A A A A H H H H A A A A H H H H A A A A A H H H H A A A A A H H H H A A A A A H H H H A A A A A H H H H A A A A A H H H H A A A A A H H H H A A A A A A A A A A A A A A A A A A A A	W W W L L W W W W W L L W W W W W W W W	4 2 7 6 13 4 10 1 16 7 14 8 6 7 7 7 10 4 9 9 11 12 9 9 11 14 6 7 7 14 16 7 7 16 7 7 7 16 16 17 17 18 18 18 18 18 18 18 18 18 18 18 18 18	11 1 2 2 2 2 4 4 2 2 2 4 4 1 1 1 1 1 1 1
4-20-2002 4-21-2002 5-4-2003 5-5-2003 5-5-2004 4-8-2005 4-9-2005 4-10-2005 5-8-2006(1) 5-8-2006(2) 5-9-2006 3-16-2007 3-18-2007 4-18-2008 4-19-2008 4-20-2008 4-3-2009 4-2-2009 4-2-2009 4-10-2010 4-11-2010 3-18-2011 3-19-2011 4-6-2012 4-7-2012 4-7-2012 4-7-2012 4-7-2012 4-8-2013 3-23-2013(1)	* * * * * * * * * * * * * * * * * * *	A A H H H A A A A H H H H A A A A H H H H A A A A A A A A A A A A A A A A A A A A	W W W L L W W W W W W W W W W L L L L W W W W W W W W W W W W W W W W W W W W	4 2 7 6 13 4 10 1 19 9 9 11 16 7 7 10 4 9 9 11 2 9 9 11 16 7 7 1 1 6 7 7 1 1 1 1 1 1 1 1 1 1	11 1 1 2 2 2 2 4 2 2 4 1 1 1 1 1 1 1 1 1
4-20-2002 4-21-2002 5-4-2003 5-5-2003 5-5-2004 4-8-2005 4-9-2005 4-10-2005 5-8-2006(1) 5-8-2006(2) 5-9-2006 3-16-2007 3-18-2007 4-18-2008 4-19-2008 4-20-2008 4-3-2009 4-2-2009 4-2-2009 4-10-2010 4-11-2010 3-18-2011 3-19-2011 4-6-2012 4-7-2012 4-7-2012 4-7-2012 4-7-2012 4-8-2013 3-23-2013(1)	* * * * * * * * * * * * * * * * * * *	A A A A H H H A A A A H H H H A A A A H H H H A A A A H H H H A A A A H H H H A A A A H H H H A A A A H H H H A A A A H H H H A A A A H H H H A A A A H H H H A A A A H H H H A A A A H H H H A A A A H H H H A A A A H H H H A A A A H H H H A A A A H H H H A A A A H H H H A A A A H H H H A A A A H H H H A A A A H H H H A A A A H H H H A A A A A H H H H A A A A A H H H H A A A A A H H H H A A A A A H H H H A A A A A H H H H A A A A A H H H H A A A A A A A A A A A A A A A A A A A A	W W W L L W W W W W L L W W W W W W W W	4 2 7 6 13 4 10 1 16 7 14 8 6 7 7 7 10 4 9 9 11 12 9 9 11 14 6 7 7 14 16 7 7 16 7 7 7 16 16 17 17 18 18 18 18 18 18 18 18 18 18 18 18 18	11 1 2 2 2 2 4 4 2 2 2 4 4 1 1 1 1 1 1 1
4-20-2002 4-21-2002 5-4-2003 5-5-2003 5-5-2003 5-23-2003 5-20-2004 4-8-2005 4-9-2005 5-8-2006(1) 5-8-2006(2) 5-9-2006 3-16-2007 3-18-2007 3-18-2008 4-19-2008 4-20-2008 4-3-2009 4-3-2009 4-3-2009 4-3-2009 4-3-2010 4-11-2010 3-18-2011 3-19-2011 3-20-2011 4-6-2012 4-7-2012 4-8-2012 4-8-2012 3-22-2003 3-23-2013(1) 3-23-2013(1)	* * * * * * * * * * * * * * * * * * *	A A A H H H A A A A H H H N N A A A H H H H	W W W W W L L W W W W W W W W W W W W W	4 2 7 6 13 4 10 1 16 7 14 8 6 7 7 1 1 6 7 7 1 1 2 9 9 11 1 1 2 1 1 1 2 1 1 1 2 1 1 1 1	11111111111111111111111111111111111111
4-20-2002 4-21-2002 5-4-2003 5-5-2003 5-5-2003 5-23-2004 5-21-2004 5-22-2004 4-8-2005 4-9-2005 5-8-2006(1) 5-8-2006(2) 5-9-2006 3-16-2007 3-18-2007 3-18-2007 4-18-2008 4-19-2008 4-2-2008 4-3-2009 4-5-2009 4-9-2010 4-10-2010 4-11-2010 3-18-2011 3-19-2011 4-6-2012 4-7-2012 4-8-2012 3-22-2013 3-23-2013(1) 3-23-2013(1) 3-23-2013(1) 3-23-2013(1) 5-21-2014	* * * * * * * * * * * * * * * * * * *	A A A A A A A A A A A A A A A A A A A	W W W W W W W W W W W W W W W W W W W	4 2 7 6 13 4 10 1 16 7 7 14 8 6 7 7 7 10 4 9 9 11 1 2 9 9 16 9 9 1 1 1 4 5 5	11 11 11 11 11 11 11 11 11 11 11 11 11
4-20-2002 4-21-2002 5-4-2003 5-5-2003 5-5-2003 5-23-2004 4-8-2005 4-10-2005 5-8-2006(1) 5-8-2006(2) 5-9-2006 3-16-2007 3-17-2007 4-18-2008 4-19-2008 4-19-2008 4-20-2009 4-9-2010 4-10-2010 4-11-2010 4-11-2010 3-18-2011 3-19-2011 4-6-2012 4-8-2012 3-22-2013 3-23-2013(2) 5-1-2014 4-18-2015(1)	* * * * * + * * * * * * * * * * * * * *	A A A A H H H A A A A H H H H A A A A H H H H A A A A H H H H A A A A H H H H A A A A H H H H H A A A A H H H H H A A A A H H H H H A A A A H H H H H A A A A H H H H H A A A A H H H H H A A A A H H H H H A A A A H H H H H A A A A H H H H H A A A A H H H H H A A A A H H H H H A A A A H H H H H A A A A H H H H H A A A A H H H H H A A A A H H H H H A A A A H H H H H A A A A H H H H H A A A A H H H H H A A A A H H H H H A A A A H H H H H A A A A H H H H H A A A A H H H H H A A A A H H H H H A A A A H H H H H A A A A H H H H H A A A A H H H H H A A A A H H H H H A A A A H H H H H A A A A H H H H H A A A A H H H H H A A A A H H H H H A A A A H H H H H A A A A H H H H H A A A A H H H H H A A A A H H H H H A A A A H H H H H A A A A H H H H H A A A A H H H H H A A A A H H H H H A A A A H H H H H A A A A H H H H H A A A A H H H H H A A A A H H H H H A A A A H H H H H A A A A H H H H H A A A A H H H H H A A A A A H H H H H A A A A A H H H H H A A A A A H H H H H A A A A A H H H H H A A A A A H H H H H A A A A A H H H H H A A A A A H H H H H A A A A A H H H H H A A A A A H H H H H A A A A A A A A A A A A A A A A A A A A	W W W L L W W W W W W W W W W W W W W W	4 2 7 6 13 4 10 1 16 7 1 1 4 8 6 7 7 1 1 6 9 1 1 1 2 9 1 1 6 9 4 1 1 1 1 4 4 7 8 1 5 6 6	11111111111111111111111111111111111111
4-20-2002 4-21-2002 5-4-2003 5-5-2003 5-5-2003 5-23-2003 5-22-2004 4-8-2005 4-9-2005 4-10-2005 5-8-2006(2) 5-8-2006(2) 5-8-2006 3-16-2007 3-17-2007 4-18-2008 4-10-2010 4-10-2010 4-11-2010 4-11-2010 4-11-2010 4-11-2011 3-19-2011 4-6-2012 4-7-2012 4-8-2012 4-8-2012 4-8-2013 3-23-2013(3) 3-23-2013(3) 5-21-2014 4-18-2015(4)	* * * * * + * * * * * * * * * * * * * *	A A A A A A A A A A A A A A A A A A A	W W W W W L L W W W W W L L W W W W W W	4 2 7 6 13 4 10 9 9 11 16 6 7 7 10 4 9 11 2 9 16 9 14 11 4 5 6 6 8	11111111111111111111111111111111111111
4-20-2002 4-21-2002 5-4-2003 5-5-2003 5-5-2003 5-23-2004 4-8-2005 4-10-2005 5-8-2006(1) 5-8-2006(2) 5-9-2006 3-16-2007 3-17-2007 4-18-2008 4-19-2008 4-19-2008 4-20-2009 4-9-2010 4-10-2010 4-11-2010 4-11-2010 3-18-2011 3-19-2011 4-6-2012 4-8-2012 3-22-2013 3-23-2013(2) 5-1-2014 4-18-2015(1)	* * * * * + * * * * * * * * * * * * * *	A A A H H H A A A A H H H N N A A A A H H H H	W W W L L W W W W W W W W W W W W W W W	4 2 7 6 13 4 10 1 16 7 1 1 4 8 6 7 7 1 1 6 9 1 1 1 2 9 1 1 6 9 4 1 1 1 1 4 4 7 8 1 5 6 6	11111111111111111111111111111111111111
4-20-2002 4-21-2002 5-4-2003 5-5-2003 5-5-2003 5-23-2003 5-22-2004 4-8-2005 4-9-2005 4-10-2005 5-8-2006(2) 5-8-2006(2) 5-8-2006 3-16-2007 3-17-2007 4-18-2008 4-10-2010 4-10-2010 4-11-2010 4-11-2010 4-11-2010 4-11-2011 3-19-2011 4-6-2012 4-7-2012 4-8-2012 4-8-2012 4-8-2013 3-23-2013(3) 3-23-2013(3) 5-21-2014 4-18-2015(4)	* * * * * + * * * * * * * * * * * * * *	A A A A A A A A A A A A A A A A A A A	W W W W W L L W W W W W L L W W W W W W	4 2 7 6 13 4 10 9 9 11 16 6 7 7 10 4 9 11 2 9 16 9 14 11 4 5 6 6 8	11111111111111111111111111111111111111
4-20-2002 4-21-2002 5-4-2003 5-5-2003 5-5-2003 5-23-2003 5-22-2004 4-8-2005 4-9-2005 4-10-2005 5-8-2006(1) 5-8-2006(2) 5-9-2006 3-16-2007 3-18-2007 4-18-2008 4-19-2008 4-20-2008 4-3-2009 4-4-2009 4-5-2009 4-5-2009 4-10-2010 4-11-2010 3-18-2011 3-19-2011 3-19-2011 3-19-2011 4-6-2012 4-7-2012 4-8-2012 4-8-2012 4-8-2013(1) 3-23-2013(1) 4-18-2015(1) 4-18-2015(1) 4-18-2015(1) 4-18-2015(1) 4-8-2016	* * * * * + * * * * * * * * * * * * * *	A A A H H H A A A A H H H N N A A A A H H H H	W W W W W W W W W W W W W W W W W W W	4 2 7 6 13 4 10 9 9 11 16 6 7 7 10 4 9 9 11 4 4 7 7 9 11 4 7 7 9 11 4 7 7 9 15 6 8 8 3 3	11111111111111111111111111111111111111

 $5-7-1987^{(1)}$ % A W⁽⁸⁾ 10 8

H L

0 9

4-12-1923

5-23-2017	+ [NII	L	3	6
4-19-2019	*	Н	L	8	9
4-20-2019	*	Н	L	3	5
4-21-2019	*	Н	L	8	9
5-20-2021	*	Н	L	1	5
5-21-2021	*	Н	L	8	14
5-22-2021	*	Н	L	2	4
* - ACC regul	ar-se	ason	game	; % -	not

counted in ACC standings; + - ACC Tournament; N1 - Anderson, S.C.; N2 - Charlotte, N.C.; N3 - Winston-Salem, N.C.; N4 - Chester, S.C.; N5 - Sumter, S.C.; N6 - Greensboro, N.C.; N7 -Chapel Hill, N.C.; N8 - Durham, N.C.; N9 - Greenville, S.C.; N10 - Salem, Va.; N11 - Louisville, Ky.

EAST TENNESSEE STATE

EASI IEN	ME2	SEE S	IA	IE
Overall:			2	3-7
at Clemson:			2	1-5
at Doug Kingsr	nore S	tadium	: 1	9-5
at East Tennes	see St	ate:		2-2
NCAA Tournam	ent Ga	ames:		1-1
One-Run Game	es:			2-3
Extra-Inning G	ames:			1-1
Longest CU Wi	n Stre	ak: 1	11(198	35-19)
Longest ETS W	in Str	eak:	. 3(197	79-80)
Biggest CU Win	n:		22-4	1980)
Biggest ETS W	in:	1	13-8	1979)
Date	Site	W-L	CU	Op
3-15-1969(1)	Н	W	5	4
3-15-1969(2)	Н	W ⁽⁷⁾	7	2
3-11-1971	Н	L	1	2
3-12-1971	Н	W	4	3
3-26-1974	Н	W	5	0
5-11-1979	Α	W	8	6
5-12-1979	Α	L	8	13
3-7-1980	Н	L	2	3
3-9-1980(1)	Н	L(11)	1	3
3-9-1980(2)	Н	W ⁽⁷⁾	8	0
	\$ H	W	22	4
5-23-1981	\$ H	L	1	2
3-29-1983	Н	W	4	2
3-30-1983	Н	W	2	0
3-31-1983	Н	W	4	2
3-12-1985	Α	L	6	10
3-13-1985	Α	W	15	4
4-15-1986	Н	W	14	1
3-3-1988	Н	W	11	4
3-2-1989	Н	W	13	4
4-3-1990	Н	W	11	4
2-25-1991	Н	W	13	0
4-1-1999	Н	W	18	1
4-2-2002	Н	W	7	1
4-23-2003	Н	W ⁽¹²⁾		3
5-11-2011	Н	W	8	3
2-26-2019	Н	W	14	3
2-25-2020	Н	L	3	5
3-2-2021	Н	W	7	3
4-20-2022	Н	W	12	2
\$ - NCAA Regi	onal			

FLORIDA STATE

Overall:				72-8	2-1	
at Clemson:				37	-24	
at Doug Kings	mo	re St	adium:	35	-20	
at Florida Sta	te:.			21-4	4-1	
at Neutral:				14	-14	
ACC Regular-S	Sea	son (ames:	46	-44	
ACC Tournament Games: 10-13						
NCAA Tournai	mei	nt Ga	mes:		4-2	
One-Run Gam	ies:			16	-19	
Extra-Inning (Gan	nes: .		3-	5-1	
Longest CU W	/in	Strea	k:	6(199	92-93)	
Longest FSU	Wir	Stre	ak:	9(20)	1-02)	
Biggest CU W	in:			24-2	1959)	
Biggest FSU \	Win	:	2	20-3	1972)	
Biggest FSU \	Win	: Site	2 W-L		1972) Op	
Biggest FSU \	Win	:		CU	Op	
Biggest FSU \ Date	Win	Site	W-L	CU		
Biggest FSU \ Date 6-7-1958	Win \$	Site	W-L W ⁽¹⁰⁾	CU	Op	
Biggest FSU \ Date 6-7-1958 6-5-1959	Win \$	Site N1 N1	W-L W ⁽¹⁰⁾ W	CU 8 24	Op 5 2	
Date 6-7-1958 6-5-1959 6-6-1959	Win \$	Site N1 N1 N1	W-L W(10) W W	CU 8 24 5	Op 5 2 0	
Biggest FSU \ Date 6-7-1958 6-5-1959 6-6-1959 3-30-1962	Win \$	Site N1 N1 N1 A	W-L W(10) W W L	24 5 8	5 2 0 14	
Biggest FSU \ Date 6-7-1958 6-5-1959 6-6-1959 3-30-1962 4-19-1962	Win \$	Site N1 N1 N1 A H	W-L W(10) W W L W	8 24 5 8 14	5 2 0 14 11	
Biggest FSU \ Date 6-7-1958 6-5-1959 6-6-1959 3-30-1962 4-19-1962 3-21-1963	Win \$	Site N1 N1 N1 A H	W-L W(10) W W L W	24 5 8 14	5 2 0 14 11 10	
Biggest FSU \ Date 6-7-1958 6-5-1959 6-6-1959 3-30-1962 4-19-1962 3-21-1963 3-22-1963	Win \$	Site N1 N1 N1 A H A	W-L W(10) W W L W	24 5 8 14 7	5 2 0 14 11 10 7	
Biggest FSU \ Date 6-7-1958 6-5-1959 6-6-1959 3-30-1962 4-19-1962 3-21-1963 3-22-1963 3-23-1963	Win \$	Site N1 N1 N1 A H A A	W-L W W W L W L W L	8 24 5 8 14 7 12 3	5 2 0 14 11 10 7 12	
Biggest FSU \(\) Date \(\) 6-7-1958 \(\) 6-5-1959 \(\) 6-6-1959 \(\) 3-30-1962 \(\) 4-19-1962 \(\) 3-21-1963 \(\) 3-23-1963 \(\) 3-19-1964	Win \$	Site N1 N1 N1 A H A A A	W-L W W L W L W L	8 24 5 8 14 7 12 3 5	5 2 0 14 11 10 7 12 8	

IL N		-0			
4-26-1965		Н	w	9	8
4-27-1965 ⁽¹⁾ 4-27-1965 ⁽²⁾		H	L L ⁽⁵⁾	11 3	13 16
5-23-1966		Α	L	5	11
5-24-1966 5-25-1966		A A	L W	3 4	4
6-2-1967	\$	N1	L	3	5
6-3-1967	\$	N1	W	6	4
4-19-1969 ⁽¹⁾ 4-19-1969 ⁽²⁾		H	L	2	6 3
4-17-1971(1)		Н.	W ⁽⁷⁾	11	0
4-17-1971(2)		Н	W	12	7
4-18-1971 3-10-1972		H A	W L	3	11
3-11-1972		A	L	3	6
3-12-1972		A	W ⁽⁷⁾	3	20
4-26-1973 ⁽¹⁾ 4-26-1973 ⁽²⁾		H	L ⁽⁷⁾	2	1 2
4-27-1973		Н	L	1	9
3-8-1974 3-9-1974		A A	L W	3 7	6 5
3-10-1974		A	L	3	5
2-28-1981		Α	L	8	9
3-1-1981 4-1-1982		A H	L	7 1	11 8
4-2-1982		Н	L ⁽⁷⁾	6	7
3-1-1983		A	L ⁽¹⁴⁾ T ⁽¹⁰⁾	4	5
3-2-1983 3-29-1984		A H	W	3 13	<u>3</u>
3-30-1984		Н	W	13	3
5-28-1989	\$	A H	L	1	8
3-27-1992 3-28-1992	*	Н	W	10 12	4 0
3-29-1992	*	Н	W	14	0
5-11-1992 5-13-1992	+	N2 N2	W	5 11	2
5-7-1993	*	A	W	7	6
5-8-1993	*	Α	L ⁽¹⁰⁾	3	4
5-9-1993 5-16-1993	*	A N2	W	5 6	1
5-18-1993	+	N2	L	5	7
5-7-1994	*	Н	W	5	2
5-8-1994 5-9-1994	*	H	W L	9	5 8
5-21-1994	+	N2	L	4	10
5-22-1994	+	N2	W	4	1
4-21-1995 4-22-1995	*	A A	L L	2	5 7
4-23-1995	*	Α	L	8	9
5-19-1995	+	N2	W	11	0
5-20-1995 5-21-1995	+	N2 N2	L L	2	12 8
5-4-1996	*	Н	W	3	0
5-5-1996 5-6-1996	*	H	W	2	1 0
5-6-1996 5-18-1996	+	N3	L	2 1	2
4-4-1997	*	Α	W	10	7
4-5-1997 4-6-1997	*	A A	L L ⁽¹²⁾	5 10	20 11
5-16-1997	+	N4	Ĺ	4	8
5-17-1997	+	N4	L	0	10
4-24-1998 4-25-1998	*	H	W	2 5	1 4
4-26-1998	*	Н	Ĺ	2	7
4-9-1999	*	A	L W	0	8
4-10-1999 4-11-1999	*	A A	L VV	8	4 5
5-22-1999	+	N3	W	8	7
5-6-2000 5-7-2000	*	H	W	8 5	7 4
5-8-2000	*	н	W	7	4
5-18-2000	+	N5	W	8	4
4-6-2001 4-7-2001	*	A A	L L	4 6	7 7
4-8-2001	*	Α	L	1	6
5-18-2001 5-17-2002	+	N5	L	3	5
5-17-2002 5-18-2002	*	H	L L	3	9 12
5-19-2002	*	Н	L	3	9
5-23-2002	+	N4 N4	L L	4	9 4
5-25-2002 4-11-2003	*	A A	W	8	4
4-12-2003	*	Α	L	2	7
4-13-2003 5-1-2004	*	A H	L	1 6	8 11
5-1-2004	*	Н	Ĺ	1	10
5-3-2004	*	Н	W	18	9
4-2-2005 4-3-2005 ⁽¹⁾	*	A A	L L	1 4	3 5
					_

4-3-2005(2)	*	Α	W	7	3
5-12-2006	*	Н	W	9	1
5-13-2006	*	Н	W ⁽¹⁰⁾	4	3
5-14-2006	*	Н	W	11	2
5-11-2007	*	Α	L	1	11
5-12-2007	*	Α	W	7	6
5-13-2007	*	Α	W	11	6
5-26-2007	+	N6	W	5	1
5-3-2008	*	Н	L ⁽¹⁰⁾	8	9
5-4-2008	*	Н	L	4	13
5-5-2008	*	Н	L	2	4
3-20-2009	*	Α	L	2	5
3-21-2009	*	Α	W ⁽¹¹⁾	8	7
3-22-2009	*	Α	L	4	7
5-20-2010	*	Н	W	9	8
5-21-2010	*	Н	W	8	4
5-22-2010	*	Н	W	8	3
5-19-2011	*	Α	L	6	8
5-20-2011	*	Α	W	7	4
5-21-2011	*	Α	W	8	5
5-26-2011	+	N3	Ĺ	3	6
5-12-2012	*	Н	w	7	2
5-14-2012(1)	*	н	w	9	7
5-14-2012(2)	*	Н.	Ľ	5	9
5-25-2012	+	N7	W	9	7
5-16-2013	*	A	W	8	2
5-17-2013	*	A	L	1	2
5-17-2013	*	A	L	1	6
	*	H	W	9	3
3-21-2014 3-22-2014 ⁽¹⁾	*	Н	L	1	11
3-22-2014	*	Н.	Ĺ	3	4
	*			1	- 1
5-14-2015	*	Α	W	4	1
5-14-2015 5-15-2015	*	A A	W	7	0
5-14-2015 5-15-2015 5-16-2015	*	A A A	W W W	7 9	0 6
5-14-2015 5-15-2015 5-16-2015 5-20-2015	* * +	A A A N3	W W W L	7 9 1	0 6 3
5-14-2015 5-15-2015 5-16-2015 5-20-2015 4-30-2016	* + +	A A A N3	W W W L	7 9 1 10	0 6 3
5-14-2015 5-15-2015 5-16-2015 5-20-2015 4-30-2016 5-1-2016	* + * *	A A A N3 H	W W L W L	7 9 1 10 2	0 6 3 3
5-14-2015 5-15-2015 5-16-2015 5-20-2015 4-30-2016 5-1-2016 5-2-2016	* + * *	A A N3 H H	W W L W L	7 9 1 10 2 7	0 6 3 11 3
5-14-2015 5-15-2015 5-16-2015 5-20-2015 4-30-2016 5-1-2016 5-2-2016 5-29-2016	* + + * + +	A A N3 H H H N3	W W L W L W	7 9 1 10 2 7 18	0 6 3 11 3 13
5-14-2015 5-15-2015 5-16-2015 5-20-2015 4-30-2016 5-1-2016 5-2-2016 5-29-2016 4-15-2017	* + + + + + +	A A N3 H H H N3	W W L W W W W	7 9 1 10 2 7 18	0 6 3 11 3 13
5-14-2015 5-15-2015 5-16-2015 5-20-2015 4-30-2016 5-1-2016 5-2-2016 5-29-2016 4-15-2017	* + + + + + + +	A A N3 H H N3 A	W W L W W W W W W W W W L	7 9 1 10 2 7 18 12 3	0 6 3 11 3 13 10 7
5-14-2015 5-15-2015 5-16-2015 5-20-2015 4-30-2016 5-1-2016 5-29-2016 4-15-2017 4-16-2017	* + + + + + +	A A N3 H H N3 A A A	W W L W W L L L L	7 9 1 10 2 7 18 12 3 6	0 6 3 11 3 13 10 7
5-14-2015 5-15-2015 5-16-2015 5-20-2015 4-30-2016 5-2-2016 5-2-2016 4-15-2017 4-16-2017 4-17-2017 5-5-2018	* * * * * * * * *	A A N3 H H N3 A A A A	W W L W W L L L (13)	7 9 1 10 2 7 18 12 3 6	0 6 3 11 3 13 10 7 7
5-14-2015 5-15-2015 5-16-2015 5-20-2015 5-20-2016 5-1-2016 5-2-2016 5-2-2016 4-15-2017 4-16-2017 4-17-2017 5-5-2018 5-6-2018	* * + * * * * * * * * * * * * * * * * *	A A N3 H H N3 A A A H	W W L W W L L L L (13) W	7 9 1 10 2 7 18 12 3 6 2 12	0 6 3 111 3 13 10 7 7
5-14-2015 5-15-2015 5-16-2015 5-20-2015 4-30-2016 5-12016 5-29-2016 4-15-2017 4-17-2017 5-5-2018 5-7-2018	* * * * * * * * *	A A A N3 H H N3 A A A H H H H	W W L W W L L L (13)	7 9 1 10 2 7 18 12 3 6 2 12 5	0 6 3 11 3 13 10 7 7 7 4
5-14-2015 5-15-2015 5-16-2015 5-20-2015 5-20-2016 5-1-2016 5-2-2016 5-2-2016 4-15-2017 4-16-2017 4-17-2017 5-5-2018 5-6-2018	* * + * * * * * * * * * * * * * * * * *	A A N3 H H N3 A A A H H H N3	W W L W W L L L L (13) W	7 9 1 10 2 7 18 12 3 6 2 12 5 4	0 6 3 11 3 13 10 7 7 7 4 5
5-14-2015 5-15-2015 5-16-2015 5-20-2015 4-30-2016 5-12016 5-29-2016 4-15-2017 4-17-2017 5-5-2018 5-7-2018	* * + * * * * * * * * * * * * * * * * *	A A A N3 H H N3 A A A H H N3 A	W W L W W L L L (13) W W W	7 9 1 10 2 7 18 12 3 6 2 12 5	0 6 3 11 3 13 10 7 7 4 5
5-14-2015 5-15-2015 5-16-2015 5-20-2015 4-30-2016 5-29-2016 5-29-2016 4-15-2017 4-17-2017 5-5-2018 5-7-2018 5-26-2018	* * + * * * * * * * * * * * * * * * * *	A A N3 H H N3 A A A H H H N3	W W L W U L L (13) W W L L L (14) W W L L L (15) W W L L L L (15) W W L L L L (15) W W L L L M W W L L M W M L L M M M M M	7 9 1 10 2 7 18 12 3 6 2 12 5 4	0 6 3 11 3 13 10 7 7 7 4 5
5-14-2015 5-15-2015 5-16-2015 5-20-2015 4-30-2016 5-29-2016 5-29-2016 4-15-2017 4-16-2017 4-17-2017 5-5-2018 5-6-2018 5-26-2018 4-12-2019	* * + * * * * * * * * * * * * * * * * *	A A A N3 H H N3 A A A H H N3 A	W W L W W L L L (13) W W L L L	7 9 1 10 2 7 18 12 3 6 2 12 5 4	0 6 3 11 3 13 10 7 7 4 5
5-14-2015 5-15-2015 5-16-2015 5-20-2015 4-30-2016 5-2-2016 5-29-2016 4-15-2017 4-16-2017 4-17-2017 5-5-2018 5-26-2018 4-12-2019 4-13-2019	* * + + * * * * * * * * * * * * * * * *	A A A A A A A A A A A A A A A A A A A	W W L W W L L L (13) W W L L L L L L L L L L L L L L L L L	7 9 1 10 2 7 18 12 3 6 2 12 5 4	0 6 3 11 3 13 10 7 7 7 4 5 6 16
5-14-2015 5-15-2015 5-16-2015 5-20-2015 4-30-2016 5-29-2016 5-29-2016 4-15-2017 4-17-2017 5-5-2018 5-6-2018 5-26-2018 5-26-2018 4-12-2019 4-13-2019 4-13-2019 4-14-2019	* * + * * * * * * * * * * * * * * * * *	A A N3 H H N3 A A A A A A A A A A A A A A A A A A	W W L W U L L L L L L L L L L L L L L L	7 9 1 10 2 7 18 12 3 6 2 12 5 4 2 4	0 6 3 11 3 13 10 7 7 4 5 6 16 6
5-14-2015 5-15-2015 5-16-2015 5-20-2015 4-30-2016 5-29-2016 5-29-2016 4-15-2017 4-17-2017 5-5-2018 5-6-2018 5-26-2018 4-12-2019 4-13-2019 4-14-2019 5-14-2021	* * + + * * * * * * * * * * * * * * * *	A A A A A A A A A A A	W W L W W L L L L L L L L L	7 9 1 10 2 7 18 12 3 6 2 12 5 4 2 2 4	0 6 3 11 3 10 7 7 7 4 5 6 6 16 6
5-14-2015 5-15-2015 5-16-2015 5-20-2015 4-30-2016 5-20-2016 5-29-2016 5-29-2016 4-15-2017 4-17-2017 5-5-2018 5-26-2018 5-26-2018 4-12-2019 4-13-2019 4-13-2019 5-14-2019 5-14-2021 5-15-2021	* * + * * * * * * * * * * * * * * * * *	A A A A A A A A A A	W W L L L L L L W	7 9 1 10 2 7 18 12 3 6 2 12 5 4 2 4 3 9	0 6 3 3 11 3 10 7 7 3 7 4 5 6 6 16 6 8 5
5-14-2015 5-15-2015 5-16-2015 5-20-2015 4-30-2016 5-29-2016 5-29-2016 4-15-2017 4-16-2017 4-17-2017 5-5-2018 5-6-2018 4-12-2019 4-13-2019 4-14-2019 5-14-2021 5-15-2021 5-16-2021	* * + * * * * * * * * * * * * * * * * *	A A A A A A A A A A	W W U L L L L L L L L L L L L L L L L L	7 9 1 10 2 7 18 12 3 6 2 12 5 4 2 4 3 9 6	0 6 3 3 111 3 10 7 7 7 4 5 6 6 6 6 8 5 9
5-14-2015 5-15-2015 5-16-2015 5-20-2015 4-30-2016 5-20-2016 5-29-2016 4-15-2017 4-16-2017 4-17-2017 4-17-2017 5-5-2018 5-6-2018 5-6-2018 4-12-2019 4-13-2019 4-14-2019 5-14-2021 5-15-2021 5-16-2021 4-22-2022	* * + * * * + * * * * * * * * * * * * *	A A A A A A A A A A A A A A A A A A A	W W U L U L L L L U W U L W W W U L L U L U	7 9 1 10 2 7 18 12 3 6 2 12 5 4 2 2 4 3 9 6	0 6 3 3 11 3 10 7 7 4 5 6 6 6 6 8 5 9
5-14-2015 5-15-2015 5-16-2015 5-20-2016 5-20-2016 5-29-2016 5-29-2016 4-15-2017 4-17-2017 5-5-2018 5-6-2018 5-26-2018 4-12-2019 4-13-2019 4-14-2019 5-14-2021 5-15-2021 5-16-2021 4-22-2022 4-23-2022	* * + * * * + * * * * * * * * * * * * *	A A A A A A A A A H H H H	W W U L L L L L L W L L W W W	7 9 1 10 2 7 18 12 3 6 2 12 5 4 2 4 3 9 6 6 3 8	0 6 3 3 11 3 10 7 7 4 5 6 6 6 8 5 9 4 4 5
5-14-2015 5-15-2015 5-16-2015 5-20-2016 5-20-2016 5-29-2016 5-29-2016 4-15-2017 4-16-2017 4-17-2017 5-5-2018 5-6-2018 5-6-2018 4-12-2019 4-13-2019 4-13-2019 4-14-2019 5-14-2021 5-16-2021 5-16-2021 4-22-2022 4-23-2022 4-23-2022 4-24-2022	* * + * * * + * * * * * * * * * * * * *	A A A A A A A A A A A A A A A A A A A	W W W L W W L L L L L W L W W D game;	7 9 1 10 2 7 18 12 3 6 2 12 5 4 2 4 3 9 6 6 3 8	0 6 3 3 11 3 10 7 7 3 7 4 4 5 6 6 8 5 9 4 4 4 4 5 5 6 7

Playoffs, Regionals; N1 - Gastonia, N.C.; N2 - Greenville, S.C.; N3 - Durham, N.C.; N4 - St. Petersburg, Fla.; N5 - Fort Mill, S.C.; N6 - Jacksonville, Fla.; N7 - Greensboro, N.C.

. ,				
GE	ORG	IA		
Overall:		11	0-12	8-2
at Clemson:			58-5	2-2
at Doug Kingsm	ore Sta	dium	:38	-17
at Georgia:			49	-72
at Neutral:				3-4
NCAA Tourname	ent Gar	nes:		1-2
One-Run Games	š:		28	-39
Extra-Inning Ga	mes:		6-	8-1
Longest CU Win				
Longest UGA W				
Biggest CU Win	:25-2	2(1901),	23-0	(1946)
Biggest UGA Wi	n:		27-4	1939)
Biggest UGA Wi Date		W-L		1939) Op
				Op
Date	Site	W-L	CU	Op
Date 5-16-1900	Site A	W-L	CU	Op
Date 5-16-1900 4-23-1901	Site A H	W-L W L W	13 25 1 13	3 2 2 8
5-16-1900 4-23-1901 4-17-1902	A H H	W-L W L	13 25 1 13	3 2 2 8
Date 5-16-1900 4-23-1901 4-17-1902 4-10-1903	A H H A	W-L W L W	13 25 1 13	3 2 2 8 3
Date 5-16-1900 4-23-1901 4-17-1902 4-10-1903 4-23-1904	A H A A	W-L W L W	13 25 1 13	3 2 2 8
Date 5-16-1900 4-23-1901 4-17-1902 4-10-1903 4-23-1904 4-1-1905	A H A A H	W-L W L W W(12	13 25 1 13 9 6 2	3 2 2 8 3
Date 5-16-1900 4-23-1901 4-17-1902 4-10-1903 4-23-1904 4-1-1905 5-13-1905	A H A A A A	W-L W L W W(12 L L	25 13 25 1 13 20 6 2 2 2 3	3 2 8 3 3 5 9
Date 5-16-1900 4-23-1901 4-17-1902 4-10-1903 4-23-1904 4-1-1905 5-13-1906(1)	A H A A A A	W-L W W L W W(12 L L	13 25 1 13 9 6 2 2	3 2 2 8 3 3 5
Date 5-16-1900 4-23-1901 4-17-1902 4-10-1903 4-23-1904 4-1-1905 5-13-1906(1) 3-31-1906(2)	A H A A A A	W-L W W L W W(12 L L L	25 13 25 1 13 20 6 2 2 2 3	3 2 8 3 3 5 9

5-9-1908(1)	Α	L	0	6
5-9-1908(2)	Α	L	0	7
4-2-1909	Н	W	2	0
4-3-1909	H A	W	10	3
4-1-1910 4-2-1910	A	L	0	5
3-27-1911	H	Ĺ	2	5
3-28-1911	Н	L	0	3
3-29-1912	Α	L	0	8
3-30-1912	Α	L	1	5
4-4-1913	Н	W	10	8
4-5-1913 3-27-1914	H A	L W	6	10
3-28-1914	A	L(11)	6	7
4-30-1915	Н	L	3	6
5-1-1915	Н	L	3	9
4-21-1916	Α	L	1	4
4-22-1916	A	L(11)	4	6
4-20-1917 4-21-1917	N1 N1	W L	2	1
5-9-1917	A	L	2	8
4-23-1918	H	w	6	5
4-24-1918	Н	L	0	2
4-7-1919	Α	L	0	1
4-10-1919	Α	L	0	9
4-23-1919	H	L	6	7
4-24-1919	<u>H</u>	T ⁽¹¹⁾	2	2
4-2-1920 4-3-1920	H	L	0	6 3
5-14-1920	A	Ĺ	1	5
5-15-1920	Α	L	0	8
3-25-1921	Н	L ⁽¹⁰⁾	1	2
3-26-1921	Н	L	2	10
4-6-1922	Α	L	1	2
4-7-1922	A	L	1 2	2 6
4-6-1923 4-7-1923	Н	w	2	1
3-28-1924	Н.	L L	5	19
3-29-1924	н	L	4	11
3-30-1925	Α	L	1	7
3-31-1925	Α	L	0	6
3-28-1927	Н	L	7	10
3-29-1927 4-22-1927	H A	L	8 4	10 8
4-22-1927	A	L	0	9
3-22-1929	A	L	3	5
3-23-1929	Α	L	2	4
4-5-1929	н	L	3	4
4-6-1929	Н	W	9	7
3-24-1932	H	L	3	4
3-25-1932 3-24-1933	H	L L	8 11	11
5-7-1934	N2	W	5	2
5-8-1934	N2	L	3	4
4-12-1935	Α	L	0	2
4-13-1935	Α	W	4	3
4-19-1935	Н	W	7	2
4-20-1935	<u>H</u>	W L ⁽⁷⁾	6	4
4-3-1936 4-4-1936	H	L"	0 3	6 8
5-8-1936	A	L	2	6
5-9-1936	A	W	5	4
4-2-1937	Н	L	1	13
4-3-1937	Н	W	3	2
5-3-1937	A	W	11	9
5-4-1937 4-14-1938	A A	W L	6 11	14
4-14-1938 4-19-1938	Н	L	5	7
4-3-1939	A	ī	0	6
4-4-1939	Α	L	4	27
4-10-1939	Н	L	7	11
4-8-1941	Н	L	7	12
4-15-1941	A	L	2	3
5-6-1941	N3 A	W L	<u>8</u>	6 13
4-7-1942 4-14-1942	H	W ⁽¹²⁾	9	8
4-20-1943	A	W	8	1
5-1-1943	H	W	20	8
4-5-1946	Н	W	23	0
4-6-1946	Н	L	9	16
4-12-1946	N4	L(11)	8	9
4-13-1946 4-17-1947	А Н	W	10 7	<u>6</u>
4-17-1947 4-21-1947	A	L	7	8
4-12-1948	A	L	2	5
4-4-1949	Н	Ĺ	6	12
4-12-1950	Α	L	5	8
4-17-1950		W	7	-
3-30-1959	H A	W	7	_ 3

4-2-1960 4-25-1960	Н	W	2	
4-25-1960	Н	W	11	10
	Α	L	1	4
4-4-1961	Α	W	5	3
3-20-1962	A	L	2	10
4-3-1962	Ĥ	W		
			6	- 3
4-8-1963	Н	L	6	1
4-10-1963	Α	L	2	
4-9-1964	Α	W	11	9
4-11-1964	Н	L	8	10
3-20-1965	Α	Ī	0	- 2
		_	4	
4-12-1965	Н	L		8
4-19-1966	Α	W	17	9
5-12-1966	Н	T ⁽⁸⁾	3	3
4-10-1967	Н	L	1	-
5-3-1967	Α	W	2	-
4-2-1968	H	W ⁽¹¹⁾	3	-2
5-6-1968	Α	W ⁽¹⁰⁾	3	2
3-30-1969	Н	W	10	- 1
4-9-1969	Α	W	16	1:
4-15-1970	Н	W	4	
5-6-1970	Α	L(12)	10	
				1:
4-7-1971	Α	W	8	4
4-14-1971	Н	W	10	3
4-12-1972	Α	W	12	_
4-18-1972	Α	W	12	3
5-2-1972	H	W	4	(
4-5-1973	Н	W	12	3
4-11-1973	Α	W	6	į
4-23-1973	Н	L	5	7
4-2-1974	Н	W	3	(
	A	Ľ		
4-10-1974			4	į
4-16-1974	Н	W	6	- 3
3-23-1975	Α	W	11	- 1
4-15-1975	Н	W	10	1
3-8-1976	Α	L	3	
	н	w		
4-6-1976			5	- 2
4-14-1976	Α	W	10	_ 3
3-3-1977	Α	W	2	
4-6-1977	Н	W	2	(
4-5-1978(1)	Α	W ⁽⁷⁾	11	6
4-5-1978 ⁽²⁾	Α	L ⁽⁷⁾	5	6
2-28-1979	Н	W	12	2
4-16-1979	Α	L	14	15
2-27-1980	Н	W	22	7
3-1-1980	Α	W	8	į
3-5-1981	Α	W	19	16
3-31-1981	Н	L	2	3
4-8-1981	Α	L	20	22
3-2-1982	Н	L	3	7
4-6-1982	Α	L	10	1
4-13-1982				
	Н	L	5	8
				- 7
4-6-1983	Α	W	13	
	A A	W L	13 5	
4-6-1983 4-12-1983	Α	L	5	1:
4-6-1983 4-12-1983 4-27-1983	А Н	L W	5 6	1:
4-6-1983 4-12-1983 4-27-1983 3-11-1984	H H	W L	5 6	1:
4-6-1983 4-12-1983 4-27-1983 3-11-1984 4-24-1984	А Н Н А	W L L	5 6 11	12
4-6-1983 4-12-1983 4-27-1983 3-11-1984 4-24-1984 4-25-1984	А Н Н А	L L L W	5 6 11 5	12
4-6-1983 4-12-1983 4-27-1983 3-11-1984 4-24-1984	А Н Н А	W L L	5 6 11	12
4-6-1983 4-12-1983 4-27-1983 3-11-1984 4-24-1984 4-25-1984 3-26-1985	A H A H	L W L L W	5 6 11 5	14
4-6-1983 4-12-1983 4-27-1983 3-11-1984 4-24-1984 4-25-1984 3-26-1985 4-24-1985	A H A H A A	L W L L W	5 6 11 5 11 4	1 : 1 : 1 : 1 : 1 : 1 : 1 : 1 : 1 : 1 :
4-6-1983 4-12-1983 4-27-1983 3-11-1984 4-24-1984 4-25-1984 3-26-1985 4-24-1985 4-30-1985	A H A A H	L W L L W L L	5 6 6 11 5 11 4 3	12 14 14 12 14
4-6-1983 4-12-1983 4-27-1983 3-11-1984 4-24-1984 4-25-1984 3-26-1985 4-24-1985 4-30-1985 4-2-1986	A H A A H H H	L W L L L L W	5 6 6 11 5 11 4 3	12 14 12 14 12 14 14 14 14 14 14 14 14 14 14 14 14 14
4-6-1983 4-12-1983 4-27-1983 3-11-1984 4-24-1984 3-26-1985 4-24-1985 4-30-1985 4-2-1986 4-9-1986	A H A A H A A	L W L L L L W	5 6 11 5 11 4 3 5 6	12 14 12 13 13
4-6-1983 4-12-1983 4-27-1983 3-11-1984 4-24-1984 4-25-1984 3-26-1985 4-24-1985 4-30-1985 4-2-1986 4-9-1986 4-10-1986	A H A A H A A H	L W L L L L W	5 6 11 5 11 4 3 5 6 18	12 14 14 13 14 13
4-6-1983 4-12-1983 4-27-1983 3-11-1984 4-24-1984 3-26-1985 4-24-1985 4-30-1985 4-2-1986 4-9-1986	A H A A H A A	L W L L L L W	5 6 11 5 11 4 3 5 6	12 14 12 13 13
4-6-1983 4-12-1983 4-27-1983 3-11-1984 4-24-1984 4-25-1984 3-26-1985 4-24-1985 4-30-1985 4-2-1986 4-9-1986 4-10-1986	A H A A H A A H	L W L L L L W	5 6 11 5 11 4 3 5 6 18	12 14 14 13 14 13
4-6-1983 4-12-1983 4-27-1983 3-11-1984 4-24-1984 4-25-1985 4-24-1985 4-30-1985 4-2-1986 4-10-1986 4-10-1986 4-1-1987	A H A A H A A H A A H A A H A A H A A H A A A H A A A A H A A A A A A A A A A A A A A A A A A A A	L W L L L L W L W	5 6 6 11 5 11 4 3 5 6 18 3 7	12 12 12 13 13 13 13
4-6-1983 4-12-1983 4-27-1983 3-11-1984 4-24-1984 3-26-1985 4-24-1985 4-30-1985 4-2-1986 4-10-1986 4-1-1987 4-2-1987 2-25-1988	A H A A H A H A H H A H	L W L L L W L W W W W W W W	5 6 6 11 4 3 5 6 18 3 7 13	113 124 131 131 131 131
4-6-1983 4-12-1983 4-27-1983 3-11-1984 4-24-1984 3-26-1985 4-24-1985 4-30-1985 4-2-1986 4-10-1986 4-10-1986 4-1-1987 4-2-1987 2-25-1988 3-22-1988	A H A A H A A H A A H A A H A A H A A A A A A A A A A A A A A A A A A A A	L W L L L W L W L W L L W L L W L L W L L W L L W L L W L L W L L W L L W L L W L L W L L W L L W L L W L L W L L W L L W L L W L L W L L W L L W L L W L L W L L W L L W L L W L L W L L W L L W L L W L L W L L W L L W L L W L L W L L W L L W L L W L L W L L W L L W L L W L L W L L W L L W L L W L L W L L W L L W L L W L L W L L W L L W L L W L L W L L W L L W L L W L L W L L W L L W L L W L L W L L W L L W L L W L L W L L W L L W L L W L L W L L W L L W L L W L L W L L W L L W L L W L L W L L W L L W L L W L L W L L W L L W L L W L L W L L W L L W L L W L L W L L W L L W L L W L L W L L W L L W L L W L L W L L W L L W L L W L L W L L W L L W L L W L L W L L W L L W L L W L L W L L W L L W L L W L L W L L W L L W L L W L L W L L W L L W L L W L L W L L W L L W L L W L L W L L W L L W L L W L L W L L W L L W L L W L L W L L W L L W L L W L L W L L W L L W L L W L L W L L W L L W L L W L L W L L W L L W L L W L L W L L W L L W L L W L L W L L W L L W L L W L L W L L W L L W L L W L L W L L W L L W L L W L L W L L W L L W L L W L L W L L W L L W L L W L L W L L W L L W L L W L L W L L W L L W L L W L L W L L W L L W L L W L L W L L W L L W L L W L L W L L W L L W L L W L L W L L W L L W L L W L L W L L W L L W L W L L W L W L W L W L W L W L W L W L W L W L W L W L W L W L W L W L W L W L W L W L W L W L W L W L W L W L W L W L W L W L W L W L W L W L W L W L W L W L W L W L W L W L W L W L W L W L W L W L W L W L W L W L W L W L W L W L W L W L W L W L W L W L W L W L W L W L W L W L W L W L W L W L W L W L W L W L W L W L W L W L W L W L W L W L W L W L W L W L W L W L W L W L W L W L W L W L W L W L W L W L W L W L W L W L W L W L W L W L W L W L W L W L W L W L W L W L W L W L W L W L W L W L W L W L W L W L W L W L W L W L W L W L W L W L W L W L W L W L W L W L W L W L W L W L W L W L W L W L W L W L W L W L W L W L W L W L W L W L W L W L W L W L W L W L W L W L W L W L W L W L W L W L W L W L W L W L W L W L W L W L W L W L W L W L W L W L W L W L W L W L W L W L W L W L W L W L W L W L W L W L W L W L W L	5 6 6 11 4 3 5 6 18 3 7 13 7	113 124 134 135 136 137 138
4-6-1983 4-12-1983 4-12-1983 3-11-1984 4-24-1984 3-26-1985 4-24-1985 4-30-1985 4-2-1986 4-10-1986 4-1-1987 4-2-1987 4-2-1987 4-2-1988 3-22-1988 4-18-1989	A H A A H A A A A A A	L W L L L L W L W L W	5 6 11 4 3 5 6 18 3 7 13 7 5	112 124 112 124 133 124 134 145 146 146 146 146 146 146 146 146 146 146
4-6-1983 4-12-1983 4-27-1983 3-11-1984 4-24-1984 3-26-1985 4-24-1985 4-30-1985 4-2-1986 4-10-1986 4-10-1986 4-1-1987 4-2-1987 2-25-1988 3-22-1988	A H A A H A A H A A H A A H A A H A A A A A A A A A A A A A A A A A A A A	L W L L L W L W L W L L W L L W L L W L L W L L W L L W L L W L L W L L W L L W L L W L L W L L W L L W L L W L L W L L W L L W L L W L L W L L W L L W L L W L L W L L W L L W L L W L L W L L W L L W L L W L L W L L W L L W L L W L L W L L W L L W L L W L L W L L W L L W L L W L L W L L W L L W L L W L L W L L W L L W L L W L L W L L W L L W L L W L L W L L W L L W L L W L L W L L W L L W L L W L L W L L W L L W L L W L L W L L W L L W L L W L L W L L W L L W L L W L L W L L W L L W L L W L L W L L W L L W L L W L L W L L W L L W L L W L L W L L W L L W L L W L L W L L W L L W L L W L L W L L W L L W L L W L L W L L W L L W L L W L L W L L W L L W L L W L L W L L W L L W L L W L L W L L W L L W L L W L L W L L W L L W L L W L L W L L W L L W L L W L L W L L W L L W L L W L L W L L W L L W L L W L L W L L W L L W L L W L L W L L W L L W L L W L L W L L W L L W L L W L L W L L W L L W L L W L L W L L W L L W L L W L L W L L W L L W L L W L L W L L W L L W L L W L L W L L W L L W L L W L L W L L W L L W L L W L L W L L W L L W L L W L L W L L W L L W L L W L L W L L W L L W L L W L L W L L W L L W L L W L L W L L W L L W L L W L L W L L W L L W L L W L L W L L W L L W L L W L L W L L W L L W L L W L L W L L W L W L L W L W L W L W L W L W L W L W L W L W L W L W L W L W L W L W L W L W L W L W L W L W L W L W L W L W L W L W L W L W L W L W L W L W L W L W L W L W L W L W L W L W L W L W L W L W L W L W L W L W L W L W L W L W L W L W L W L W L W L W L W L W L W L W L W L W L W L W L W L W L W L W L W L W L W L W L W L W L W L W L W L W L W L W L W L W L W L W L W L W L W L W L W L W L W L W L W L W L W L W L W L W L W L W L W L W L W L W L W L W L W L W L W L W L W L W L W L W L W L W L W L W L W L W L W L W L W L W L W L W L W L W L W L W L W L W L W L W L W L W L W L W L W L W L W L W L W L W L W L W L W L W L W L W L W L W L W L W L W L W L W L W L W L W L W L W L W L W L W L W L W L W L W L W L W L W L W L W L W L W L W L W L W L W L W L W L W L W L W L W L W L W L W L W L W L W L W L W L W L W L W L W L W L	5 6 6 11 4 3 5 6 18 3 7 13 7	111 3 14 111 113 113 113 114 115 115 116 117 117 117 117 117 117 117 117 117
4-6-1983 4-12-1983 4-12-1983 3-11-1984 4-24-1984 3-26-1985 4-24-1985 4-30-1985 4-2-1986 4-10-1986 4-1-1987 4-2-1987 4-2-1987 4-2-1988 3-22-1988 4-18-1989	A H A A H A A A A A A	L W L L L L W L W L W	5 6 11 4 3 5 6 18 3 7 13 7 5	111 3 14 111 113 113 113 114 115 115 116 117 117 117 117 117 117 117 117 117
4-6-1983 4-12-1983 4-27-1983 3-11-1984 4-24-1984 4-25-1984 3-26-1985 4-24-1985 4-30-1985 4-2-1986 4-10-1986 4-10-1986 4-11-1987 4-2-1987 2-25-1988 3-22-1988 4-18-1989 4-25-1989	A H H A A H H A A H A A H A A H A A H A A A H A A A H A A A A H A A A A A A A A A A A A A A A A A A A A	L W L L W L L W L L L W L L L L L L L L	5 6 11 5 11 4 3 5 6 18 3 7 13 7 5 3	111 3 14 111 113 113 113 114 115 115 116 117 117 117 117 117 117 117 117 117
4-6-1983 4-12-1983 4-27-1983 3-11-1984 4-24-1984 3-26-1985 4-24-1985 4-30-1985 4-2-1986 4-10-1986 4-10-1986 4-1-1987 4-2-1987 2-25-1988 3-22-1988 4-18-1989 4-25-1989 3-28-1990 4-9-1991	A H H A A H H A A H H A A H H A A H H A A H H A A H H A A H H A A H H A A A H H A A A H H A A A H H A A A H H A A A H H A A A H H A A A H H A A A H H A A A H H A A A H H A A A H H A A A A H H A A A A H H A A A A H H A A A A H H A A A A A A A A A A A A A A A A A A A A	L W L L L W W L L W W L L W (12) L W	5 6 11 5 11 4 3 5 6 18 3 7 13 7 5 3 8	1:3 3 12 12 1:3 1:3 1:4 1:4 1:4 1:4 1:4 1:4 1:4 1:4 1:4 1:4
4-6-1983 4-12-1983 4-27-1983 4-27-1984 4-24-1984 4-25-1984 3-26-1985 4-30-1985 4-30-1985 4-10-1986 4-10-1986 4-10-1987 4-2-1987 2-25-1988 3-22-1988 4-18-1989 4-25-1989 4-21-1987 4-21-1987 4-21-1987 4-21-1987 4-21-1987 4-21-1989 4-21-1989 4-21-1989 4-21-1989 4-21-1991 4-10-1991	A H A A H A A H A A H A A H A A H A A A H A A A H A A A A A A A A A A A A A A A A A A A A	L W L L L W W L L W W L L W W L L W W L L W W L L W W L L W (12) L W W W W W W M M M M M M M M M M M M M	5 6 11 5 11 4 3 5 6 18 3 7 13 7 5 5 8 4 9	1:3 3 14 1:4 1:3 1:4 1:4 1:4 1:4 1:4 1:4 1:4 1:4 1:4 1:4
4-6-1983 4-12-1983 4-27-1983 3-11-1984 4-24-1984 4-25-1984 3-26-1985 4-24-1985 4-30-1985 4-1986 4-10-1986 4-10-1986 4-1-1987 4-2-1987 2-25-1988 4-18-1989 4-25-1989 3-28-1990 4-9-1991 4-10-1991	A H H A A H H A A H H A A H H A A H H A A H H A A H H A A H H A A H H A A H H A A H H A A H H A A H H A A H H A A H H A A H H A A H H A A H H A A H H A A H H A A H H A A H H A A H H A A H H A A H H A A H H A A H H A A H H A A H H A A H H A A H H A A H H A A H H A A H H A A H H A A H H A A H H A A H H A A H H A A H H A A H A A H A A H A A H A A A H A A A H A A A A A A A A A A A A A A A A A A A A	L W L L W L L W L L W L L W L L W L L W L L W W L L W W L L W W L L W W W W W W W W W	5 6 6 11 5 11 4 3 5 6 18 3 7 13 7 5 3 8 4 9 11	1:3 3 12 1:4 1:3 1:4 1:4 1:4 1:4 1:4 1:4 1:4 1:4 1:4 1:4
4-6-1983 4-12-1983 4-12-1983 3-11-1984 4-24-1984 4-25-1984 3-26-1985 4-24-1985 4-2-1986 4-10-1986 4-10-1986 4-11-1987 4-2-1987 2-25-1988 3-22-1988 3-22-1989 3-28-1990 4-9-1991 4-10-1991 4-24-1991 3-31-1992	A H A A H A A H A A H A A H A A H A A H A A H A A H A A H A A H A A A H A A A H A A A H A A A H A A A H A A A H A A A H A A A H A A A A H A A A A A A A A A A A A A A A A A A A A	L W L L W L L W W L W L W W L W W W W W	5 6 6 11 5 11 4 3 5 6 18 3 7 13 7 5 3 8 8 4 9 11	1:3 3 14 1:4 1:3 1:4 1:4 1:4 1:4 1:4 1:4 1:4 1:4 1:4 1:4
4-6-1983 4-12-1983 4-27-1983 3-11-1984 4-24-1984 4-25-1984 3-26-1985 4-24-1985 4-30-1985 4-1986 4-10-1986 4-10-1986 4-1-1987 4-2-1987 2-25-1988 4-18-1989 4-25-1989 3-28-1990 4-9-1991 4-10-1991	A H H A A H H A A H H A A H H A A H H A A H H A A H H A A H H A A H H A A H H A A H H A A H H A A H H A A H H A A H H A A H H A A H H A A H H A A H H A A H H A A H H A A H H A A H H A A H H A A H H A A H H A A H H A A H H A A H H A A H H A A H H A A H H A A H H A A H H A A H H A A H H A A H H A A H H A A H H A A H H A A H A A H A A H A A H A A A H A A A H A A A A A A A A A A A A A A A A A A A A	L W L L W L L W L L W L L W L L W L L W L L W W L L W W L L W W L L W W W W W W W W W	5 6 6 11 5 11 4 3 5 6 18 3 7 13 7 5 3 8 4 9 11	1:3 3 12 1:4 1:3 1:4 1:4 1:4 1:4 1:4 1:4 1:4 1:4 1:4 1:4
4-6-1983 4-12-1983 4-12-1983 4-27-1983 3-11-1984 4-24-1984 4-25-1985 4-26-1985 4-20-1986 4-9-1986 4-10-1986 4-10-1986 4-1-1987 4-2-1987 2-25-1988 3-22-1988 4-18-1989 4-25-1989 3-28-1990 4-9-1991 4-10-1991 4-24-1991 3-31-1992 4-1-1992	A H A A H A A H A A H A A H A A H A A H A A H A A H A A H A A H A A H A A H A A H A A H A A H A A H A A H A A H A A H A A H A A H A A H A A H A A H A A H A A H A A H A A H A A H A A H A A H A A H A A H A A H A A H A A H A A H A A H A A H A A H A A H A A H A A H A A H A A H A A H A A H A A H A A H A A H A A H A A H A A H A A A H A A A A A A A A A A A A A A A A A A A A	L W L L W L L W W L W L W W L W W W W W	5 6 6 11 5 11 4 3 5 6 18 3 7 13 7 5 3 8 8 4 9 11	1:3 3 12 1:4 1:3 1:4 1:4 1:4 1:4 1:4 1:4 1:4 1:4 1:4 1:4
4-6-1983 4-12-1983 4-12-1983 4-27-1983 3-11-1984 4-24-1984 3-26-1985 4-24-1985 4-30-1986 4-10-1986 4-10-1986 4-11-1987 4-2-1987 2-25-1988 3-22-1988 4-18-1989 4-25-1989 4-21-1991 4-10-1991 4-24-1991 3-31-1992 4-1-1992 4-22-1992	A H A A H A A H A A H A A H A A H A A H A A A H A A A H A A A H A A A A A A A A A A A A A A A A A A A A	L W L L W L W L W L W L W L W W	5 6 6 11 5 11 4 3 5 6 18 3 7 5 5 8 8 4 9 11 8 2 9	1:3 3 12 1:4 1:3 1:4 1:4 1:4 1:4 1:4 1:4 1:4 1:4 1:4 1:4
4-6-1983 4-12-1983 4-12-1983 3-11-1984 4-24-1984 4-25-1984 3-26-1985 4-24-1985 4-30-1985 4-1986 4-10-1986 4-10-1986 4-10-1986 4-11-1987 4-2-1987 2-25-1988 4-18-1989 4-25-1989 3-28-1990 4-9-1991 4-10-1991 4-24-1991 3-31-1992 4-12-1992 3-31-1993	A H A A H A A H A A H A A A H A A A A H A A A A A A A A A A A A A A A A A A A A	L W L L W L L W L L	5 6 11 5 11 4 3 5 6 18 3 7 5 3 8 4 9 11 8 2 9	113 124 133 134 135 137 137 137 137 137 137 137 137 137 137
4-6-1983 4-12-1983 4-12-1983 3-11-1984 4-24-1984 4-25-1984 3-26-1985 4-24-1986 4-9-1986 4-10-1986 4-10-1986 4-1-1987 2-25-1988 3-22-1988 3-22-1988 4-18-1989 4-25-1989 3-28-1990 4-9-1991 4-10-1991 4-24-1991 3-31-1992 4-1-1992 4-22-1992 3-31-1993 4-14-1993	A H A A H A A H A A H A A H A A H A A H A A H A A H A A H A A H A A H A A H A A H A A H A A H A A H A A H A A H A A H A A H A A H A A H A A H A A H A A H A A H A A H A A H A A H A A H A A H A A A H A A H A A A H A A H A A A H A A A H A A A H A A A H A A A H A A A H A A A H A A A H A A A H A A A A A A A A A A A A A A A A A A A A	L W L L W W L W W L W W	5 6 11 5 11 4 3 5 6 18 3 7 5 3 8 4 9 11 8 2 9	13 14 13 13 13 13 13 13 13 13 13 13 13 13 13
4-6-1983 4-12-1983 4-12-1983 4-27-1983 3-11-1984 4-24-1984 4-25-1985 4-24-1985 4-30-1985 4-2-1986 4-9-1986 4-10-1986 4-10-1986 4-11-1987 2-25-1988 3-22-1988 4-18-1989 4-25-1989 3-28-1990 4-9-1991 4-10-1991 4-10-1991 3-31-1992 4-1-1992 4-22-1992 3-31-1993 4-14-1993 5-11-1993	A H A A H A A H A A H H A A H H A A H H A A H H A A H H A A H H A A A H H A A A H H A A A H H H A A A A H H H A A A A A A A A A A A A A A A A A A A A	L W L L L W L L W L L W L L W W L L W W W L W W L W W L L W W W L L W W W L L W W W L L W W W L L W W W L L W W W L L W W W L L W W W L L W W W L L W W W L L W W W L L W W W L L W W W L L W W W L L W W W L L W W W L L W W W L L W W W L L W W W L L W W W L L W W W L L W W W L L W W W L L W W W L L W W W L L W W W L L W W W L L W W W L L W W W L L W W W L L W W W L L W W W L L W W W L L W W W L L W W W L L W W W L L W W W L L W W W L L W W W L L W W W L L W W W L L W W W L L W W W L L W W W L L W W W L L W W W L L W W W L L W W W L L W W W L L W W W L L W W W L L W W W L L W W W L L W W W L L W W W L L W W W L L W W W L L W W W L L W W W L L W W W L L W W W L L W W W L L W W W L L W W W L L W W W L L W W W L L W W W L L W W W L L W W W L L W W W L L W W W L L W W W L L W W W L L W W W L L W W W L L W W W L L W W W L L W W W L L W W W L L W W W L L W W W L L W W W L L W W W W L L W W W L L W W W W L L W W W W L L W W W W L L W W W W L L W W W W L L W W W W L L W W W W L L W W W W L L W W W W L L W W W W L L W W W W L L W W W W L L W W W W L L W W W W L L W W W W L L W W W W L W W W W L W W W W L W W W W L W W W W L W W W W L W W W W L W W W W W W W W W W W W W W W W W W W W	5 6 11 5 11 4 3 5 6 18 3 7 13 7 5 8 4 9 11 8 2 9	13 14 13 13 13 13 13 13 13 13 13 13 13 13 13
4-6-1983 4-12-1983 4-12-1983 3-11-1984 4-24-1984 4-25-1984 3-26-1985 4-24-1986 4-9-1986 4-10-1986 4-10-1986 4-1-1987 2-25-1988 3-22-1988 3-22-1988 4-18-1989 4-25-1989 3-28-1990 4-9-1991 4-10-1991 4-24-1991 3-31-1992 4-1-1992 4-22-1992 3-31-1993 4-14-1993	A H A A H A A H A A H A A H A A H A A H A A H A A H A A H A A H A A H A A H A A H A A H A A H A A H A A H A A H A A H A A H A A H A A H A A H A A H A A H A A H A A H A A H A A H A A H A A H A A A H A A H A A A H A A H A A A H A A A H A A A H A A A H A A A H A A A H A A A H A A A H A A A H A A A A A A A A A A A A A A A A A A A A	L W L L W W L W W L W W	5 6 11 5 11 4 3 5 6 18 3 7 5 3 8 4 9 11 8 2 9	13 14 13 13 13 13 13 13 13 13 13 13 13 13 13
4-6-1983 4-12-1983 4-12-1983 4-27-1983 3-11-1984 4-24-1984 3-26-1985 4-24-1985 4-2-1986 4-9-1986 4-10-1986 4-1-1987 4-2-1987 2-25-1988 3-22-1988 4-18-1989 3-28-1990 4-9-1991 4-10-1991 4-24-1991 3-31-1992 4-1-1992 4-21-1992 3-31-1993 3-9-1994	A H A A H A A H A A H H A A H H A A H H A A H H A A H H A A H H A A A H H A A A H H A A A H H H A A A A H H H A A A A A A A A A A A A A A A A A A A A	L W L L L W L L W L L W L L W W L L W W W L W W L W W L L W W W L L W W W L L W W W L L W W W L L W W W L L W W W L L W W W L L W W W L L W W W L L W W W L L W W W L L W W W L L W W W L L W W W L L W W W L L W W W L L W W W L L W W W L L W W W L L W W W L L W W W L L W W W L L W W W L L W W W L L W W W L L W W W L L W W W L L W W W L L W W W L L W W W L L W W W L L W W W L L W W W L L W W W L L W W W L L W W W L L W W W L L W W W L L W W W L L W W W L L W W W L L W W W L L W W W L L W W W L L W W W L L W W W L L W W W L L W W W L L W W W L L W W W L L W W W L L W W W L L W W W L L W W W L L W W W L L W W W L L W W W L L W W W L L W W W L L W W W L L W W W L L W W W L L W W W L L W W W L L W W W L L W W W L L W W W L L W W W L L W W W L L W W W L L W W W L L W W W L L W W W L L W W W L L W W W L L W W W L L W W W L L W W W L L W W W L L W W W L L W W W L L W W W L L W W W W L L W W W L L W W W W L L W W W W L L W W W W L L W W W W L L W W W W L L W W W W L L W W W W L L W W W W L L W W W W L L W W W W L L W W W W L L W W W W L L W W W W L L W W W W L L W W W W L L W W W W L W W W W L W W W W L W W W W L W W W W L W W W W L W W W W L W W W W W W W W W W W W W W W W W W W W	5 6 11 5 11 4 3 5 6 18 3 7 13 7 5 8 4 9 11 8 2 9	133 144 143 143 143 143 143 143 143 143
4-6-1983 4-12-1983 4-12-1983 4-27-1983 3-11-1984 4-24-1984 3-26-1985 4-24-1985 4-30-1986 4-9-1986 4-10-1986 4-10-1986 4-10-1987 4-2-1987 2-25-1988 3-22-1988 4-18-1989 4-25-1989 3-28-1990 4-9-1991 4-10-1991 4-24-1991 3-31-1992 4-1-1992 4-1-1992 3-31-1993 3-9-1994 4-5-1994	A H H A A H H A A H H A A H H A A H H A A H H A A H H A A H H A A H H A A H H A A H H A A H H A A H H A A H H A A H H A A H H A A H H A A H H A A H H A A H H A A H H A A H H A A H H A A H H H A A H H A A H H A A H H A A H H A A H H A A H H A A H H A A H H A A H H A A H H A A H H A A H H A A H H A A H H A A H H A A H H A A H H A A H H A A H H A A H H A A H H A A H H A A H H A A H H A A H H A A H H A A H H A A H H A A H H A A H H A A H H A A H H A A H H A A H H A A H H A A H H A A H H A A H H A A H H A A H H A A H H A A H H A A A H H A A A H H A A A H H A A A H H A A A H H A A A A H H A A A A H H A A A A A H H A A A A A A A A A A A A A A A A A A A A	L W L L W L W W L W W	5 6 11 4 3 5 6 18 3 7 13 7 5 3 8 8 4 9 11 8 2 9 6 6 8 2 9 6	133 144 143 143 143 143 143 143 143 143
4-6-1983 4-12-1983 4-12-1983 3-11-1984 4-24-1984 4-25-1984 3-26-1985 4-24-1986 4-9-1986 4-9-1986 4-10-1986 4-10-1986 4-11-1987 2-25-1988 3-22-1988 3-22-1988 4-18-1989 4-25-1989 3-28-1990 4-9-1991 4-10-1991 4-24-1991 3-31-1992 4-1-1992 4-12-1993 5-11-1993 3-9-1994 4-5-1994	A H A A H A A H A A H A A H A A H A A H A A A H A A A H A A A H A A A A A A A A A A A A A A A A A A A A	L W L L W L L W W L L W W W W W W W W W	5 6 11 4 3 5 6 18 3 7 5 3 8 8 4 9 11 8 2 9 6 6 10	1 1 2 2 2 2 2 2 2 2 2 2 2 2 2 2 2 2 2 2
4-6-1983 4-12-1983 4-12-1983 3-11-1984 4-24-1984 4-25-1984 3-26-1985 4-24-1985 4-30-1985 4-2-1986 4-10-1986 4-10-1986 4-11-1987 4-2-1987 2-25-1988 3-22-1988 3-22-1988 3-28-1990 4-9-1991 4-10-1991 4-10-1991 4-24-1991 3-31-1992 4-1-1992 4-22-1992 3-31-1993 4-14-1993 3-9-1994 4-5-1994 4-5-1995	A H A A H A A H A A A H A A A A A A A A	L W L L W W L W W L W L W W	5 6 6 11 4 3 5 6 18 3 7 5 3 8 4 9 11 8 2 9 6 6 10 7	1 1 2 2 2 2 2 2 2 2 2 2 2 2 2 2 2 2 2 2
4-6-1983 4-12-1983 4-12-1983 4-27-1983 3-11-1984 4-24-1984 4-25-1984 3-26-1985 4-20-1986 4-10-1986 4-10-1986 4-10-1986 4-10-1986 4-10-1986 4-10-1989 4-25-1989 3-28-1990 4-9-1991 4-10-1991 4-10-1991 3-31-1992 4-11-1992 4-11-1993 3-9-1994 4-19-1994 4-5-1995 4-11-1995	A H A A H A A H A A H A A H A A H A A H A A H A A H A A H A A A H A A A H A A A H A A A H A A A H A A A H A A A H A A A H A A A H A A A H A A A H A A A H A A A H A A A H A A A H A A A H A A A A H A A A A H A A A A H A A A A A H A A A A A A A A A A A A A A A A A A A A	L W L L W L L W L L W W L L W W W W W L W W W W W L W W W W W W W W W W W W W W W W W W W W	5 6 6 11 4 3 5 6 18 3 7 5 3 8 4 9 11 8 2 9 6 8 2 9 6 10 7 5	11
4-6-1983 4-12-1983 4-12-1983 3-11-1984 4-24-1984 4-25-1984 3-26-1985 4-24-1985 4-30-1985 4-2-1986 4-10-1986 4-10-1986 4-11-1987 4-2-1987 2-25-1988 3-22-1988 3-22-1988 3-28-1990 4-9-1991 4-10-1991 4-10-1991 4-24-1991 3-31-1992 4-1-1992 4-22-1992 3-31-1993 4-14-1993 3-9-1994 4-5-1994 4-5-1995	A H A A H A A H A A A H A A A A A A A A	L W L L W W L W W L W L W W	5 6 6 11 5 11 4 3 5 6 18 3 7 13 7 5 3 8 4 9 11 8 2 9 6 6 8 2 9 6 10 7 5 5 5	114 124 124 135 136 137 137 137 137 137 137 137 137 137 137
4-6-1983 4-12-1983 4-12-1983 4-27-1983 3-11-1984 4-24-1984 4-25-1984 3-26-1985 4-20-1986 4-10-1986 4-10-1986 4-10-1986 4-10-1986 4-10-1986 4-10-1989 4-25-1989 3-28-1990 4-9-1991 4-10-1991 4-10-1991 3-31-1992 4-11-1992 4-11-1993 3-9-1994 4-19-1994 4-5-1995 4-11-1995	A H A A H A A H A A H A A H A A H A A H A A H A A H A A H A A A H A A A H A A A H A A A H A A A H A A A H A A A H A A A H A A A H A A A H A A A H A A A H A A A H A A A H A A A H A A A H A A A A H A A A A H A A A A H A A A A A H A A A A A A A A A A A A A A A A A A A A	L W L L W L L W L L W W L L W W W W W L W W W W W L W W W W W W W W W W W W W W W W W W W W	5 6 6 11 4 3 5 6 18 3 7 5 3 8 4 9 11 8 2 9 6 8 2 9 6 10 7 5	11
4-6-1983 4-12-1983 4-12-1983 3-11-1984 4-24-1984 4-25-1984 3-26-1985 4-24-1986 4-9-1986 4-10-1986 4-10-1986 4-10-1988 3-22-1988 3-22-1988 4-18-1989 4-25-1989 3-28-1990 4-9-1991 4-10-1991 4-24-1991 3-31-1992 4-11-1992 4-15-1995 4-11-1994 4-5-1996 4-11-1996	A H H A A H H A A H H A A H H A A H H A A H H A A H H A A H H A A A H H A A A H H A A A H H A A A H H A A A H H A A A H H A A A A H H A A A A H H A A A A H H A A A A H H A A A A H H A A A A H H A A A A H H A A A A H H A A A A H H A A A A H H A A A A H H A A A A H H A A A A H H A A A A H H A A A A H H A A A A H H A A A A H H A A A A A H H A A A A A H H A A A A A A H H A A A A A A H H A A A A A A A A A A A A A A A A A A A A	L W L L W W L W W W	5 6 6 11 5 11 4 3 5 6 18 3 7 13 7 5 3 8 4 9 11 8 2 9 6 6 8 2 9 6 10 7 5 5 2	114 3
4-6-1983 4-12-1983 4-12-1983 3-11-1984 4-24-1984 4-25-1984 3-26-1985 4-24-1986 4-9-1986 4-9-1986 4-10-1986 4-11-1987 4-2-1987 2-25-1988 3-22-1988 3-22-1988 3-28-1990 4-9-1991 4-10-1991 4-10-1991 4-24-1991 3-31-1992 4-11-1992 4-12-1992 4-19-1994 4-5-1994 4-5-1995 4-11-1995 4-11-1995 4-1-1996 4-1-1997	A H A A H A A H A A H H A A A H H A A A A A A A A A A A A A A A A A A A A	L W L L W L L W W L L W W W W L W W L L W W L L L L W W W L L W W W L L L L L L L L L L L L L L L L L L L L	5 6 6 11 5 6 8 8 9 11 8 2 9 6 8 2 9 6 10 7 5 5 2 2	114 124 124 135 136 137 137 137 137 137 137 137 137 137 137
4-6-1983 4-12-1983 4-12-1983 3-11-1984 4-24-1984 4-25-1984 3-26-1985 4-24-1986 4-9-1986 4-10-1986 4-10-1986 4-10-1988 3-22-1988 3-22-1988 4-18-1989 4-25-1989 3-28-1990 4-9-1991 4-10-1991 4-24-1991 3-31-1992 4-11-1992 4-15-1995 4-11-1994 4-5-1996 4-11-1996	A H H A A H H A A H H A A H H A A H H A A H H A A H H A A H H A A A H H A A A H H A A A H H A A A H H A A A H H A A A H H A A A A H H A A A A H H A A A A H H A A A A H H A A A A H H A A A A H H A A A A H H A A A A H H A A A A H H A A A A H H A A A A H H A A A A H H A A A A H H A A A A H H A A A A H H A A A A H H A A A A H H A A A A A H H A A A A A H H A A A A A A H H A A A A A A H H A A A A A A A A A A A A A A A A A A A A	L W L L W L L W W L L W W W L W W W L W W W L L W W W L L W W W L L W W W L L W W W L L W W W L L W W W L L W W W L L W W W L L W W W L L W W W L L W W W L L W W W L L W W W L L W W W L L W W W L L W W W L L W W W L L W W W L L W W W L L W W W L L W W W L L W W W L L W W W L L W W W L L W W W L L W W W L L W W W L L W W W L L W W W L L W W W L L W W W L L W W W L L W W W L L W W W L L W W W L L W W W L L W W W L L W W W L L W W W L L W W W L L W W W L L W W W L L W W W L L W W W L L W W W L L W W W L L W W W L L W W W L L W W W L L W W W L L W W W L L W W W L L W W W L L W W W L L W W W L L W W W L L W W W L L W W W L L W W W L L W W W L L W W W L L W W W L L W W W L L W W W L L W W W L L W W W L L W W W L L W W W L L W W W L L W W W L L W W W L L W W W L L W W W L L W W W L L W W W L L W W W L L W W W L L W W W L L W W W L L W W W L L W W W L L W W W L L W W W L L W W W L L W W W L L W W W L L W W W L L W W W L L W W W L L W W W L L W W W L L W W W L L W W W L L W W W L L W W W L L W W W L L W W W L L W W W L L W W W L L W W W L L W W W L L W W W L L W W W L L W W W L L W W W L L W W W L L W W W L L W W W L L W W W L L W W W L L W W W L L W W W L L W W W L L W W W L L W W W L L W W W L L W W W L W W W L W W W L W W W L W W W L W W W W L W W W W L W W W W L W W W W W W W W W W W W W W W W W W W W	5 6 6 11 5 11 4 3 5 6 18 3 7 13 7 5 3 8 4 9 11 8 2 9 6 6 8 2 9 6 10 7 5 5 2	11: 3

4-22-1998		Α	W	9	2
3-23-1999		Н	W	17	5
3-30-1999		Α	W	7	6
3-29-2000		Α	L	6	10
4-11-2000		Н	W	9	7
3-28-2001		Α	L	4	8
4-17-2001		Н	W	10	4
4-9-2002		Α	L	4	5
4-10-2002		Н	W	6	5
3-26-2003		Н	W	7	3
4-22-2003		Α	L	3	9
3-30-2004		Α	W	6	2
3-31-2004		Н	W	19	4
6-5-2004	\$	Α	L	3	6
6-6-2004(1)	\$	Α	W	10	9
6-6-2004(2)	\$	Α	L ⁽¹⁰⁾	6	7
4-5-2005		Α	L	10	11
4-6-2005		Н	L	1	4
3-28-2006		Α	L ⁽¹⁰⁾	11	12
3-29-2006		Н	W	10	7
4-3-2007		Α	W	4	2
4-4-2007		Н	W	11	10
4-1-2008		Α	L	3	11
4-2-2008		Н	L	4	6
3-31-2009		Α	L	5	6
4-1-2009		Н	L	2	4
4-6-2010		Α	W	15	5
4-7-2010		Н	W	14	6
3-29-2011		Н	W	11	5
4-20-2011		Α	W	5	2
3-27-2012		Α	W	10	5
4-11-2012		Н	L	7	8
3-26-2013		Α	W	9	1
3-27-2013		Н	L	3	5
3-25-2014		Α	W	16	4
4-8-2014		Н	L	2	6
4-7-2015		Н	L	2	3
4-21-2015		Α	L	0	7
4-5-2016		Α	W	11	6
4-19-2016		Н	W	12	0
4-4-2017		Α	W	4	0
4-19-2017		Н	W	9	7
4-10-2018		N5	L	3	6
4-17-2018		Α	L	1	6
4-2-2019		Н	L	3	5
4-16-2019		Α	L ⁽²⁰⁾	2	3
3-30-2021		Н	L	0	2
4-20-2021		Α	L	7	8
4-5-2022		Н	W	4	3
4-19-2022		Α	W	8	4
\$ - NCAA Reg	oig	nal; N	11 - Ar	nders	son,

S.C.; N2 - Gainesville, Ga.; N3 - Elberton, Ga.; N4 - Thomson, Ga.; N5 - North Augusta, S.C.

GEORGIA STATE

Overall:				1-1
at Clemson:				1-1
at Doug Kingsm	ore Sta	adium	:	1-1
Longest CU Win	Streal	<:	1	2021)
Longest GSU W	in Stre	ak:	1	2022)
Biggest CU Win:	:		.7-2	2021)
Biggest GSU Wi	n:		. 6-1	2022)
Date	Site	W-L	CU	Op
3-16-2021	Н	W	7	2
3-15-2022	Н	L	1	6

GEORGIA TECH

Overall		1 1	J=11	4-5
at Clemson:			54-2	6-1
at Doug Kingsmo	re Sta	dium:	44	-19
at Georgia Tech:			45-7	9-2
at Neutral:			1	9-9
ACC Regular-Sea	ason G	iames:	62	-53
ACC Tournament	Gam	es:	17	-11
NCAA Tourname	nt Gai	nes:		3-0
One-Run Games	:		24	-25
Extra-Inning Gar	nes:		13-	9-1
Longest CU Win				
Longest GAT Wir	Strea	ak: 1	l 6(19)	12-26)
Biggest CU Win:		2	24-4	1999)
Biggest GAT Win	:	2	22-4	2006)
Date	Site	W-L	CU	Op
4-12-1902	Α	L	4	12
4-11-1903	Α	W	5	1
4-22-1904	Α	W	6	1
5-14-1904	Н	W	11	1
4-22-1905(1)	Α	L	4	5
4 22 100E(2)	Λ	۱۸/	5	2

3-24-1906	ŝ	Α	L	1	3
4-30-1906 4-5-1907	5	H A	L	2	<u>6</u> 4
4-6-1907		A	T ⁽¹¹⁾	2	2
4-3-1908 4-4-1908		A A	L L(11)	2	4 5
5-13-1910)	A	L	0	5
5-14-1910 5-14-1910		A A	L ⁽⁷⁾	0	4 11
4-12-1912		A	W	6	4
4-13-1912 3-28-1913		A	L L	2	<u>4</u> 3
3-28-1913		A	L	1	3
4-25-1917 4-26-1917		H	L	2	3
4-5-1919		A	L	0	5
4-5-1919 4-23-1920		A	L ⁽⁷⁾	3	9
4-23-1920		A	L(10)	4	5
4-1-1921		A	L	0	7
4-2-1921 3-24-1922	2	A	L	4	10 9
3-25-1922		A	L	2	6
3-20-1925 3-21-1925		A A	L L	0	4 6
3-19-1926		Α	L	2	5
3-20-1926		A A	W ⁽¹⁰⁾	6 5	5 11
3-19-1927	7	Α	L	1	10
3-23-1928		A A	L L	4 5	14 7
4-12-1929	9	Α	L	2	5
4-13-1929 3-28-1930		A A	W L	7	10
3-29-1930		Α	L	1	4
4-5-1935 4-26-1935	5	H A	W	4 10	0 2
4-27-193	5 ⁽¹⁾	A	L	0	6
4-27-1935 4-24-1943		A A	L ⁽⁷⁾	5	<u>2</u> 4
5-7-1943	,	H	Ľ	6	14
5-8-1943 4-15-1955	5	H A	W ⁽¹⁰⁾	11 4	10 6
4-16-195			W	8	4
		Α	VV		
4-18-1956	5	Н	L	6	21
4-18-1956 4-25-1956 5-6-1957	5	H A A	L L W	6 1 5	21 2 0
4-18-1956 4-25-1956 5-6-1957 5-7-1957	5	Н А А Н	L L W W ⁽¹⁰⁾	6 1 5 7	21 2 0 6
4-18-1956 4-25-1956 5-6-1957 5-7-1957 4-8-1958 6-4-1959	\$	Н А А Н А	L W W(10) L W	6 1 5 7 1 9	21 2 0 6 8
4-18-1956 4-25-1956 5-6-1957 5-7-1957 4-8-1958 6-4-1959 3-31-1966	\$	H A A H A N1 H	L W W(10) L W	6 1 5 7 1 9	21 0 6 8 6
4-18-1956 4-25-1957 5-6-1957 4-8-1958 6-4-1959 3-31-1960 5-2-1961 4-21-1962	\$ \$ D	H A A H A N1 H A A	L W W(10) L W W	6 1 5 7 1 9 10 15 9	21 0 6 8 6 0 5
4-18-1956 4-25-1957 5-6-1957 4-8-1958 6-4-1959 3-31-1960 5-2-1961 4-21-1962	\$ \$ 0	H A A H A A A A A	L W W(10) L W W W W W	6 1 5 7 1 9 10 15 9 18	21 0 6 8 6 0 5 6 4
4-18-1956 4-25-1957 5-6-1957 4-8-1958 6-4-1959 3-31-1960 5-2-1961 4-21-1962 4-21-1963 4-3-1963	\$ \$ \$ \$ \$ \$ \$ \$ \$ \$ \$ \$ \$ \$ \$ \$ \$ \$ \$	H A A H A A A A H	L W W(10) L W W W W W(7) W	6 1 5 7 1 9 10 15 9 18 6 8	21 2 0 6 8 6 0 5 6 4 4 10
4-18-1956 4-25-1957 5-6-1957 4-8-1958 6-4-1959 3-31-1960 5-2-1961 4-21-1962 4-3-1963 4-14-1964	\$ \$ 5 5 5 5 5 5 5 5 5 5	H A A H A A A A H H H	L W W(10) L W W W W(7) W L W	6 1 5 7 1 9 10 15 9 18 6 8	21 2 0 6 8 6 0 5 6 4 10 4
4-18-1956 4-25-1956 5-6-1957 4-8-1958 6-4-1959 3-31-1966 5-2-1961 4-21-1962 4-3-1963 4-14-1964 4-3-1965	\$ \$ \$ \$ \$ \$ \$ \$ \$ \$ \$ \$ \$ \$ \$ \$ \$ \$ \$	H A A H A A H H A H	L L W(10) L W W W W(7) W L W(7)	6 1 5 7 1 9 10 15 9 18 6 8 22 3	21 2 0 6 8 6 0 5 6 4 10 4 2
4-18-1956 4-25-1957 5-6-1957 4-8-1958 6-4-1959 3-31-1960 5-2-1961 4-21-1962 3-27-1963 4-41-1964 5-14-1966 5-14-1966 4-3-1965 4-3-1965	\$ \$ \$ \$ \$ \$ \$ \$ \$ \$ \$ \$ \$ \$ \$ \$ \$ \$ \$	H A A A A A H H A H H	L L W W(10) L W W W W(7) W L U(7) T(7)	6 1 5 7 1 9 10 15 9 18 6 8 22 3 4 6	21 2 0 6 8 6 0 5 6 4 4 10 4 4 2 6
4-18-1956 4-25-1956 5-6-1957 5-7-1957 4-8-1958 6-4-1959 3-31-1966 4-21-1966 4-3-1965 4-3-1965 4-3-1965 4-3-1965 4-3-1965 4-3-1965 4-3-1965 4-3-1965 4-3-1965	\$ \$ \$ \$ \$ \$ \$ \$ \$ \$ \$ \$ \$ \$ \$ \$ \$ \$ \$	H A A H A A A H H A A H H A H	L W W (10)	6 1 5 7 10 15 9 18 6 8 22 3 4 6 4 14	21 2 0 6 8 6 0 5 6 4 4 4 10 4 4 2 6 4 9
4-18-1956 4-25-1957 5-7-1957 4-8-1958 6-4-1959 3-31-1966 5-2-1961 4-3-1965 4-3-1965 4-3-1965 4-3-1965 5-11-1966 5-11-1966 5-11-1966 5-11-1966	\$ \$ \$ \$ \$ \$ \$ \$ \$ \$ \$ \$ \$ \$ \$ \$ \$ \$ \$	H A A H A A H H A A H A A A A A A A A A	L W W (10)	6 1 5 7 10 15 9 18 6 8 22 3 4 6 4 4 14 1	21 2 0 6 8 6 0 5 6 4 4 4 10 4 4 4 2 6 6 4
4-18-1956 4-25-1957 5-7-1957 4-8-1958 6-4-1959 3-31-1960 5-2-1961 4-21-1962 3-27-1963 4-3-1965 4-3-1965 4-3-1965 4-18-1966 5-4-1967 5-6-1967	\$ \$ \$ \$ \$ \$ \$ \$ \$ \$ \$ \$ \$ \$ \$ \$ \$ \$ \$	H A A H H A A H H A A H H A A H A A A A	L L W W W V W W W W W L W L W W	1 5 7 1 9 10 15 8 22 3 4 6 4 14 1 10 3	21 2 0 6 8 6 0 5 6 4 4 4 10 4 4 2 6 4 9 4 1
4-18-1956 4-25-1957 5-7-1957 4-8-1958 6-4-1959 3-31-1961 4-21-1962 4-21-1962 4-3-1963 4-14-1965 5-11-1965 4-3-1965 4-3-1965 4-3-1965 4-3-1965 5-11-1964 4-3-1965 5-11-1964 4-3-1965 5-11-1964 4-3-1965 5-11-1964 4-3-1965 5-11-1964 4-3-1965 5-11-1964 4-3-1965 5-11-1964 4-3-1965 5-11-1964 4-3-1965 5-11-1964 4-3-1965 5-11-1964	\$ \$ \$ \$ \$ \$ \$ \$ \$ \$ \$ \$ \$ \$ \$ \$ \$ \$ \$	H A A A A A A H H A A H A A A A A A A A	L L W W(10) L W W W W W W L L W(7) T T W L W U U W U W W W W W	6 1 5 7 1 9 10 15 9 18 6 8 22 3 4 6 4 14 1 10 3 6	21 2 0 6 8 6 0 5 6 4 4 10 4 4 2 6 4 9 4 1 0 3
4-18-1956 4-25-1957 5-7-1957 4-8-1958 6-4-1959 3-31-1966 4-21-1966 4-21-1966 4-3-1965 4-3-1965 4-11-1966 4-18-1966 4-18-1966 4-18-1966 4-18-1966 4-18-1966 4-18-1966 4-18-1966 4-18-1966 4-18-1966 4-18-1966 4-18-1966 4-18-1966 4-18-1966 4-18-1966 4-18-1966	\$ \$ \$ \$ \$ \$ \$ \$ \$ \$ \$ \$ \$ \$ \$ \$ \$ \$ \$	H A A H H A A H A A H H A A H H A A H H A A H H A A H H A A H H A A H H A A H H A A H H A A H H A A H H A A H H A A H H A A H H A A H H A A H H A A H H A A H H A A H H A A H H A A H H A A H H A A H H A A H H A A H H A A H H A A H H A A H H A A H H A A H H A A H H A A H H A A H H A A H H A A H H A A H H A A H H A A H H A A H H A A H H A A H H A A H H A A H H A A H H A A H H A A H H A A H H A A H H A A H H A A H H A A H H A A H H A A H H A A H H A A H H A A H H A A H H A A H H A A H H A A H H A A H H A A H H A A H H A A H H A A H H A A H H A A H H A A H H A A H H A A H H A A H H A A H H A A H H A A H H A A H H A A H H A A H H A A H H A A H H A A H H A A H H A A H H A A H H A A H H A A H H A A H H A A H H A A H H A A H H A A H H A A H A A A A A A A A A A A A A A A A A A A A	L L U W W(10) L W W W(7) T T(7) T W L W W U L U W W U L U W (7) T T W U L U W W U L U U U U U U U U U U U U	1 5 7 1 9 10 15 8 22 3 4 6 4 1 1 10 3 6 0 3	21 2 0 6 8 6 0 5 6 4 4 10 4 4 2 6 4 9 4 1 0 3 7
4-18-1956 4-25-1957 5-7-1957 4-8-1958 6-4-1959 3-31-1966 4-21-1966 3-27-1963 4-3-1965 4-3-1965 4-3-1965 4-11-1966 4-3-1967 4-1967 4-1967 4-1967 4-1967 4-1967 4-1967 4-1967 4-1967 4-1967 4-1967 4-1967 4-1967 4-1967 4-1967	\$ \$ \$ \$ \$ \$ \$ \$ \$ \$ \$ \$ \$ \$ \$ \$ \$ \$ \$	H A A H A A H H A A H H A H H H H H	L L W W (10) L W W W W C W W C W C W C W W	1 5 7 1 9 18 6 8 22 3 4 6 4 1 1 10 3 6 0 3 17	21 2 0 6 8 6 0 5 6 4 4 4 4 2 6 4 4 10 4 4 4 10 0 0 0 0 0 0 0 0 0 0 0 0 0
4-18-1956 4-25-1957 5-7-1957 4-8-1958 6-4-1959 3-31-1966 5-2-1961 4-21-1966 4-3-1965 4-3-1965 4-3-1965 5-11-1966 4-4-1967 5-1967 4-15-1966 4-4-1967 5-1-1968 4-21-1968 4-7-1970 5-7-1970 4-13-1971	\$ \$ 5 5 5 5 5 5 5 5 5 5 5 5 5 5 5 5 5 5	H A A A H H A A H H A A H H A A A A A A	L L W W(10) L W W W(7) L W L W W L L L L L L L L L L L L L L	6 1 5 7 1 9 10 15 9 18 6 8 22 3 4 6 4 11 10 3 6 0 3 17 1	21 2 0 6 8 6 0 5 6 4 4 4 4 4 2 6 4 4 1 0 3 7 4 6 6 7 8 8 8 8 8 8 8 8 8 8 8 8 8
4-18-1956 4-25-1957 5-7-1957 4-8-1958 6-4-1959 3-31-1966 5-2-1961 4-3-1965 4-3-1965 4-3-1965 4-3-1965 4-18-1966 5-20-1966 4-1967 5-6-1967 4-15-1968 4-21-1969 4-7-1970 5-4-1970 4-13-1977 4-21-1977	\$ \$ 5 5 5 5 5 5 5 5 5 5 5 5 5 5 5 5 5 5	H A A A A A H H A A H H A A H H A A H H A A H H A A H H A A H H A A H H A A H H A A H H A A H H A A H H A A H H A A H H A A H H A A H H A A H H A A H H A A H H A A H H A A H H A A H H A A H H A A H H A A H H A A H H A A H H A A H H A A H H A A H H A A H H A A H H A A H H A A H H A A H H A A H H A A H H A A H H A A H H A A H H A A H H A A H H A A H H A A H H A A H H A A H H A A H H A A H H A A H H A A H H A A H H A A H H A A H H A A H H A A H H A A H H A A H H A A H H A A H H A A H H A A H H A A H H A A H H A A H H A A H H A A H H A A H H A A H H A A H H A A H H A A H H A A H H A A H H A A H H A A H H A A H H A A H H A A H H A A H H A A H H A A H H A A H H A A H H A A H H A A H H A A H H A A H H A A H H A A H H A A H H A A H H A A H H A A H A A H A A H A A H A A H A A H A A H A A H A A H A A H A A H A A H A A H A A H A A H A A H A A H A A H A A H A A H A A H A A H A A H A A H A A H A A H A A H A A H A A H A A H A A H A A H A A H A A H A A H A A H A A H A A H A A H A A H A A H A A H A A H A A H A A H A A H A A H A A H A A H A A H A A H A A H A A A H A A A A A A A A A A A A A A A A A A A A	L L W W(10) W W W(7) L W W L L W W W W L L L L L L L L L L	6 1 5 7 10 15 9 18 6 8 22 3 4 6 4 11 10 3 6 0 3 17 1 4 1	21 2 0 6 8 6 0 0 5 6 4 4 4 10 4 4 4 2 6 6 4 4 9 4 1 0 3 7 7 4 6 7 8 4
4-18-1956 4-25-1957 5-7-1957 4-8-1958 6-4-1959 3-31-1966 4-21-1966 3-27-1963 4-3-1965 4-3-1965 4-3-1965 4-11-1966 4-3-1965 4-11-1966 4-11-1966 4-11-1966 4-11-1966 4-11-1966 4-11-1966 4-11-1966 4-11-1966 4-11-1966 4-11-1966 4-11-1966 4-11-1966 4-11-1966 4-11-1966 4-11-1966 4-11-1966 4-11-1966 4-11-1966 4-11-1966 4-11-1966 4-11-1966 4-11-1966 4-11-1966 4-11-1966 4-11-1966 4-11-1966 4-11-1966 4-11-1966 4-11-1966 4-11-1966 4-11-1966 4-11-1976 4-11-1976 4-11-1976 4-11-1976 4-11-1976	\$ \$ 5 5 5 5 5 5 5 5 5 5 5 5 5 5 5 5 5 5	H A A A A H H A A H H A A H H A A H H A A H H A A A A A A A A A A A A A A A A A A A A	L L W W W W W C W W C W C W C W C C	6 1 5 7 1 9 18 6 8 22 3 4 6 4 1 1 10 3 6 0 3 7 17 1 4 1 1	21 2 0 6 8 8 6 0 5 6 4 4 4 2 6 4 4 9 4 1 0 3 7 4 6 6 6 6 6 6 6 7 7 8 8 8 9 9 9 9 9 9 9 9 9 9 9 9 9
4-18-1956 4-25-1957 5-7-1957 4-8-1958 6-4-1959 3-31-1966 5-2-1961 4-21-1962 4-31-1962 4-31-1963 4-31-1963 5-11-1966 4-31-1965 5-20-1966 4-41-1967 5-61-1967 4-15-1968 4-21-1968 4-21-1969 4-3-1974 4-3-1974 4-3-1974 4-3-1974	\$ \$ \$ \$ \$ \$ \$ \$ \$ \$ \$ \$ \$ \$ \$ \$ \$ \$ \$	H A A A A H H A A H H H A A H H H A A H H H A A H H H H A A H H H A A H H H H A A A H H H H A A A H H H H A A A H H H H A A A H H H H A A A H H H H A A A H H H H A A A H H H H A A A H H H H A A A A H H H H A A A A H H H H A A A A H H H H A A A A H H H H A A A A A H H H H A A A A A A A A A A A A A A A A A A A A	L L W W(10) W W W L L W W W L L W W W W W W W W W	6 1 5 7 1 9 10 15 9 18 6 8 22 3 4 6 4 14 1 10 3 6 0 3 17 1 1 4 1 1 1 1 1 1 1 1 1 1 1 1 1 1 1	21 2 0 6 8 8 6 0 5 6 4 4 4 4 2 6 4 4 9 4 4 9 4 7 8 6 7 8 8 8 9 9 9 9 9 9 9 9 9 9 9 9 9
4-18-1956 4-25-1957 5-7-1957 4-8-1958 6-4-1959 3-31-1966 5-2-1963 4-21-1963 4-3-1965 5-14-1966 4-3-1965 5-14-1966 4-19-1966 4-19-1968 4-21-1966 4-19-1968 4-21-1969 4-19-1972 4-3-1972 4-3-1974 4-9-1974 4-9-1974 4-8-1975	\$ \$ \$ \$ \$ \$ \$ \$ \$ \$ \$ \$ \$ \$ \$ \$ \$ \$ \$	H A A A A A A A H H A A A H H H A A A H H H A A A A A A A A A A A A A A A A A A A A	L L W W 10 W W W W W W M M M M	6 1 5 7 1 9 10 15 9 18 6 8 22 3 4 6 4 1 1 1 0 3 6 0 3 17 1 4 1 1 1 1 1 1 1 1 1 1 1 1 1 1 1 1	21 2 0 6 8 8 6 0 5 6 4 4 4 4 4 2 6 4 4 9 4 1 0 3 7 4 6 6 7 8 8 8 9 9 9 9 9 9 9 9 9 9 9 9 9
4-18-1956 4-25-1957 5-7-1957 4-8-1958 6-4-1959 3-31-1966 4-21-1966 4-21-1966 4-3-1965 4-3-1965 4-3-1965 4-1-1966 4-1967 4-15-1966 4-1967 4-15-1966 4-1967 4-15-1966 4-1967 4-15-1966 4-1967 4-1967 4-1967 4-1967 4-1967 4-1967 4-1967 4-1967 4-1967 4-1967 4-1967 4-1967 4-1967 4-1967 4-1967 4-1967 4-1967 4-1967 4-1967 4-1967 4-1967 4-1967 4-1967 4-1967 4-1967 4-1967 4-1967 4-1967 4-1967 4-1967 4-1967 4-1967 4-1967 4-1967 4-1967 4-1967 4-1967 4-1967 4-1967 4-1967 4-1967 4-1967 4-1967 4-1967	\$ \$ \$ \$ \$ \$ \$ \$ \$ \$ \$ \$ \$ \$ \$ \$ \$ \$ \$	H A A A A H H A A H H H A A A A A A A A	L L W W 10 L W W W W W W T T T W L L W W L L W W L L	6 1 5 7 1 9 18 6 8 22 3 4 6 4 14 1 1 0 3 6 0 3 17 1 4 1 1 1 1 1 1 1 1 1 1 1 1 1 1 1 1	21 2 0 6 8 6 0 0 5 6 4 4 4 4 2 6 4 4 4 1 0 3 7 4 4 6 7 7 8 8 8 9 9 1 1 1 1 1 1 1 1 1 1 1 1 1
4-18-1956 4-25-1957 5-7-1957 4-8-1958 6-4-1959 3-31-1966 5-2-1961 4-31-1966 4-31-1966 4-31-1966 4-31-1966 4-31-1966 4-31-1966 4-31-1966 4-31-1966 4-31-1966 4-31-1966 4-31-1966 4-31-1966 4-31-1966 4-31-1966 4-31-1966 4-31-1966 4-31-1966 4-31-1966 4-31-1966 4-31-1966 4-31-1966 4-31-1966 4-31-1966 4-31-1966 4-31-1966 4-31-1966 4-31-1966 4-31-1966 4-31-1966 4-31-1966 4-31-1966 4-31-1966 4-31-1966 4-31-1966 4-31-1966 4-31-1966 4-31-1966 4-31-1966 4-31-1966 4-31-1966 4-31-1966 4-31-1966 4-31-1966 4-31-1966 4-31-1966 4-31-1966 4-31-1966 4-31-1966 4-31-1966 4-31-1966 4-31-1966 4-31-1966 4-31-1966 4-31-1966 4-31-1966 4-31-1966 4-31-1966 4-31-1966 4-31-1966 4-31-1966 4-31-1966 4-31-1966 4-31-1966 4-31-1966 4-31-1966 4-31-1966 4-31-1966 4-31-1966 4-31-1966 4-31-1966 4-31-1966 4-31-1966 4-31-1966 4-31-1966 4-31-1966 4-31-1966 4-31-1966 4-31-1966 4-31-1966 4-31-1966 4-31-1966 4-31-1966 4-31-1966 4-31-1966 4-31-1966 4-31-1966 4-31-1966 4-31-1966 4-31-1966 4-31-1966 4-31-1966 4-31-1966 4-31-1966 4-31-1966 4-31-1966 4-31-1966 4-31-1966 4-31-1966 4-31-1966 4-31-1966 4-31-1966 4-31-1966 4-31-1966 4-31-1966 4-31-1966 4-31-1966 4-31-1966 4-31-1966 4-31-1966 4-31-1966 4-31-1966 4-31-1966 4-31-1966 4-31-1966 4-31-1966 4-31-1966 4-31-1966 4-31-1966 4-31-1966 4-31-1966 4-31-1966 4-31-1966 4-31-1966 4-31-1966 4-31-1966 4-31-1966 4-31-1966 4-31-1966 4-31-1966 4-31-1966 4-31-1966 4-31-1966 4-31-1966 4-31-1966 4-31-1966 4-31-1966 4-31-1966 4-31-1966 4-31-1966 4-31-1966 4-31-1966 4-31-1966 4-31-1966 4-31-1966 4-31-1966 4-31-1966 4-31-1966 4-31-1966 4-31-1966 4-31-1966 4-31-1966 4-31-1966 4-31-1966 4-31-1966 4-31-1966 4-31-1966 4-31-1966 4-31-1966 4-31-1966 4-31-1966 4-31-1966 4-31-1966 4-31-1966 4-31-1966 4-31-1966 4-31-1966 4-31-1966 4-31-1966 4-31-1966 4-31-1966 4-31-1966 4-31-1966 4-31-1966 4-31-1966 4-31-1966 4-31-1966 4-31-1966 4-31-1966 4-31-1966 4-31-1966 4-31-1966 4-31-1966 4-31-1966 4-31-1966 4-31-1966 4-31-1966 4-31-1966 4-31-1966 4-31-1966 4-31-1966 4-31-1966 4-31-1966 4-31-1966 4-31-1966 4-31-1966 4-31-1966 4-31-1966 4-31-1966	\$ \$ \$ \$ \$ \$ \$ \$ \$ \$ \$ \$ \$ \$ \$ \$ \$ \$ \$	H A A A A H H A A A A A A A A A A A A	L L W W W W C L W W W C C W C W C C	6 1 5 7 1 9 18 6 8 2 2 3 4 6 4 1 1 1 0 3 6 0 3 17 1 1 4 1 1 7 1 1 1 1 1 1 1 1 1 1 1 1	21 2 0 6 8 8 6 0 0 5 6 4 4 4 4 2 6 4 4 9 4 4 1 0 0 3 7 7 4 6 7 7 8 8 4 0 0 1 1 1 3 8 3 3 3 1 0
4-18-1956 4-25-1957 5-6-1957 5-7-1957 4-8-1958 6-4-1959 3-31-1966 5-2-1961 4-21-1966 4-3-1965 4-3-1965 5-14-1966 5-20-1966 4-4-1967 5-6-1966 4-18-1966 5-4-1968 4-21-1969 4-3-1969 4-3-1969 4-3-1969 4-3-1969 4-3-1969 4-3-1969 4-3-1969 4-3-1969 4-3-1969 4-3-1969 4-3-1979 4-3-1979 4-3-1979 4-3-1979 4-3-1979 4-3-1979 4-3-1979 4-3-1979 4-3-1979 4-3-1979 4-3-1979 4-3-1979 4-3-1979 4-3-1979 4-3-1979 4-3-1979 4-3-1979 4-3-1979 4-3-1979 4-3-1979 4-3-1979 4-3-1979 4-3-1979 4-3-1979 4-3-1979 4-3-1979 4-3-1979 4-3-1979	\$ \$ \$ \$ \$ \$ \$ \$ \$ \$ \$ \$ \$ \$ \$ \$ \$ \$ \$	H A A A A H H A A A A A A A H H H A A A A A A A A A A A A A A A A A A A A	L L W W W W W W C L W W L L L L W W W	6 1 5 7 1 9 10 15 9 18 6 8 22 3 4 6 4 1 1 10 3 6 0 3 17 1 1 4 1 1 1 1 1 1 1 1 1 1 1 1 1 1 1	21 2 0 6 8 6 0 5 5 6 4 4 4 2 6 4 4 9 4 1 0 0 3 7 7 4 6 7 7 8 8 9 3 1 10 7 7
4-18-1956 4-25-1957 5-7-1957 4-8-1958 6-4-1959 3-31-1966 5-2-1961 4-21-1966 4-3-1965 4-3-1965 4-3-1965 4-3-1965 4-3-1965 4-3-1966 4-4-1967 4-15-1966 4-4-1967 4-15-1968 4-21-197 4-19-197 4-19-197 4-19-197 4-19-197 4-19-197 4-19-197 4-19-197 4-19-197 4-19-197 4-19-197 4-19-197 4-19-197 4-19-197 4-19-197 4-19-197 4-19-197 4-19-197 4-19-197 4-19-197 4-19-197 4-19-197 4-19-197 4-19-197 4-19-197 4-19-197 4-19-197 4-19-197 4-19-197 4-19-197 4-19-197 4-19-197 4-19-197 4-19-197 4-19-197 4-19-197 4-19-197 4-19-197 4-19-197 4-19-197 4-19-197 4-19-197 4-19-197 4-19-197 4-19-197 4-19-197 4-19-197 4-19-197 4-19-197 4-19-197 4-19-197 4-19-197 4-19-197 4-19-197 4-19-197 4-19-197 4-19-197 4-19-197 4-19-197 4-19-197 4-19-197 4-19-197 4-19-197 4-19-197 4-19-197 4-19-197 4-19-197 4-19-197 4-19-197 4-19-197 4-19-197 4-19-197 4-19-197 4-19-197 4-19-197 4-19-197 4-19-197 4-19-197 4-19-197 4-19-197 4-19-197 4-19-197 4-19-197 4-19-197 4-19-197 4-19-197 4-19-197 4-19-197 4-19-197 4-19-197 4-19-197 4-19-197 4-19-197 4-19-197 4-19-197 4-19-197 4-19-197 4-19-197 4-19-197 4-19-197 4-19-197 4-19-197 4-19-197 4-19-197 4-19-197 4-19-197 4-19-197 4-19-197 4-19-197 4-19-197 4-19-197 4-19-197 4-19-197 4-19-197 4-19-197 4-19-197 4-19-197 4-19-197 4-19-197 4-19-197 4-19-197 4-19-197 4-19-197 4-19-197 4-19-197 4-19-197 4-19-197 4-19-197 4-19-197 4-19-197 4-19-198 4-19-197 4-19-197 4-19-197 4-19-197 4-19-197 4-19-197 4-19-197 4-19-197 4-19-197 4-19-197 4-19-197 4-19-197 4-19-197 4-19-197 4-19-197 4-19-197 4-19-197 4-19-197 4-19-197 4-19-197 4-19-197 4-19-197 4-19-197 4-19-197 4-19-197 4-19-197 4-19-197 4-19-197 4-19-197 4-19-197 4-19-197 4-19-197 4-19-197 4-19-197 4-19-197 4-19-197 4-19-197 4-19-197 4-19-197 4-19-197 4-19-197 4-19-197 4-19-197 4-19-197 4-19-197 4-19-197 4-19-197 4-19-197 4-19-197 4-19-197 4-19-197 4-19-197 4-19-197 4-19-197 4-19-197 4-19-197 4-19-197 4-19-197 4-19-197 4-19-197 4-19-197 4-19-197 4-19-197 4-19-197 4-19-197 4-19-197 4-19-197 4-19-197 4-19-197 4-19-197 4-19-197 4-19-197 4-19-197 4-19-197 4-19-197 4-19-197 4-19-197 4-19-1	\$ \$ \$ \$ \$ \$ \$ \$ \$ \$ \$ \$ \$ \$ \$ \$ \$ \$ \$	H A A A A H H A A A A A A A A A A A A A	L L W W 100 L W W W C L W W C L L L L L L W W M C L L L L W W M C L L L L W W M M C L L L W W M M M M W M M M M M M M M M M	6 1 5 7 1 9 10 15 9 18 6 8 22 3 4 6 4 14 1 1 0 3 6 0 3 17 1 4 1 1 7 1 1 1 1 1 1 1 1 1 1 1 1 1	21 2 0 6 8 6 0 5 5 6 4 4 4 4 4 2 6 4 4 9 4 1 0 3 7 7 8 4 4 0 0 11 3 8 3 3 3 1 0 7 9 9 2 9
4-18-1956 4-25-1957 5-7-1957 4-8-1958 6-4-1959 3-31-1966 5-2-1961 4-21-1966 4-3-1965 4-3-1965 4-3-1965 5-11-1966 4-3-1965 5-11-1966 4-4-1967 5-6-1967 4-15-1966 4-7-1970 4-13-1971 4-21-1972 4-8-1974 4-17-1974 4-17-1974 4-11-1975 4-11-1975 4-11-1975 4-11-1976 4-11-1976 4-11-1976 4-11-1976 4-11-1976 4-11-1976 4-11-1976 4-11-1976 4-11-1976 4-11-1976 4-11-1976 4-11-1976 4-11-1976 4-11-1976 4-11-1976 4-11-1976 4-11-1976 4-11-1976 4-11-1976 4-11-1976 4-11-1976 4-11-1976 4-11-1976 4-11-1976 4-11-1976 4-11-1976 4-11-1976 4-11-1976 4-11-1976 4-11-1976 4-11-1976 4-11-1976 4-11-1976 4-11-1976 4-11-1976 4-11-1976 4-11-1976 4-11-1976 4-11-1976	\$ 5 5 5 5 5 5 5 5 5 5 5 5 5 5 5 5 5 5 5	H A A A A A H H A A A A A A H H A A A A	L L W W(10) L W W(7) T(7) T T U L W W W L L L L L L W(11) L W W W W W(11) L W W W W W(11) W W W W W W(11) W W W W W W W W W W W W W W W W W W	1 5 7 1 9 10 15 8 22 3 4 6 6 4 11 1 7 12 10 10 18 12 12 12 8 11 14	21 2 0 6 8 8 6 0 0 5 6 4 4 4 4 2 6 4 4 9 4 1 0 3 7 4 6 7 7 8 8 4 0 0 1 1 3 8 3 3 3 1 0 7 9 2 6
4-18-1956 4-25-1957 5-7-1957 4-8-1958 6-4-1959 3-31-1966 5-2-1961 4-21-1962 4-21-1963 4-14-1964 4-3-1965 5-14-1966 4-1967 4-15-1966 4-1967 4-15-1968 4-21-1969 4-19-197 4-19-197 4-19-197 4-19-197 4-19-197 4-19-197 4-19-197 4-19-197 4-19-197 4-19-197 4-19-197 4-19-197 4-19-197 4-19-197 4-19-197 4-19-197 4-19-197 4-19-197 4-19-197 4-19-197 4-19-197 4-19-197 4-19-197 4-19-197 4-19-197 4-19-197 4-19-197 4-19-197 4-19-197 4-19-197 4-19-197 4-19-197 4-19-197 4-19-197 4-19-197 4-19-197 4-19-197 4-19-197 4-19-197 4-19-197 4-19-197 4-19-197 4-19-197 4-19-197 4-19-197 4-19-197 4-19-197 4-19-197 4-19-197 4-19-197 4-19-197 4-19-197 4-19-197 4-19-197 4-19-197 4-19-197 4-19-197 4-19-197 4-19-197 4-19-197 4-19-197 4-19-197 4-19-197 4-19-197 4-19-197 4-19-197 4-19-197 4-19-197 4-19-197 4-19-197 4-19-197 4-19-197 4-19-197 4-19-197 4-19-197 4-19-197 4-19-197 4-19-197 4-19-197 4-19-197 4-19-197 4-19-197 4-19-197 4-19-197 4-19-197 4-19-197 4-19-197 4-19-197 4-19-197 4-19-197 4-19-197 4-19-197 4-19-197 4-19-197 4-19-197 4-19-197 4-19-197 4-19-197 4-19-197 4-19-197 4-19-197 4-19-197 4-19-197 4-19-197 4-19-197 4-19-197 4-19-197 4-19-197 4-19-197 4-19-197 4-19-197 4-19-197 4-19-197 4-19-197 4-19-197 4-19-197 4-19-197 4-19-197 4-19-197 4-19-197 4-19-197 4-19-197 4-19-197 4-19-197 4-19-197 4-19-197 4-19-197 4-19-197 4-19-197 4-19-197 4-19-197 4-19-197 4-19-197 4-19-197 4-19-197 4-19-197 4-19-197 4-19-197 4-19-197 4-19-197 4-19-197 4-19-197 4-19-197 4-19-197 4-19-197 4-19-197 4-19-197 4-19-197 4-19-197 4-19-197 4-19-197 4-19-197 4-19-197 4-19-197 4-19-197 4-19-197 4-19-197 4-19-197 4-19-197 4-19-197 4-19-197 4-19-197 4-19-197 4-19-197 4-19-197 4-19-197 4-19-197 4-19-197 4-19-197 4-19-197 4-19-197 4-19-197 4-19-197 4-19-197 4-19-197 4-19-197 4-19-197 4-19-197 4-19-197 4-19-197 4-19-197 4-19-197 4-19-197 4-19-197 4-19-197 4-19-197 4-19-197 4-19-197 4-19-197 4-19-197 4-19-197 4-19-197 4-19-197 4-19-197 4-19-197 4-19-197 4-19-197 4-19-197 4-19-197 4-19-197 4-19-197 4-19-197 4-19-197 4-19-197 4-19-197 4-19-197 4-19-197 4-19-197 4-19-197 4-19-1	\$ \$ \$ \$ \$ \$ \$ \$ \$ \$ \$ \$ \$ \$ \$ \$ \$ \$ \$	H A A A A H H A A A A A H H A A A A A H H A A A A A A A A A A A B H A A A A	L L W W W W W W W W	6 1 5 7 1 9 18 6 8 2 2 3 4 6 4 1 1 10 3 6 0 3 17 1 1 1 1 1 1 1 1 1 1 1 1 1 1 1 1 1	21 2 0 6 8 6 0 5 5 6 4 4 4 2 6 4 4 1 0 3 7 4 4 6 7 7 8 8 4 0 0 1 1 1 3 8 8 3 3 3 3 1 1 0 7 7 9 2 6 6 6 7 7 8 8 9 8 9 8 9 8 9 8 9 8 9 8 9 8
4-18-1956 4-25-1957 5-7-1957 4-8-1958 6-4-1959 3-31-1961 4-21-1962 4-21-1962 4-3-1963 4-14-1965 5-14-1966 4-3-1965 5-11-1966 4-3-1965 5-11-1966 4-4-1967 4-15-1968 4-21-1970 4-13-1971 4-21-1972 4-3-1974 4-17-1974 4-17-1974 4-17-1974 4-17-1974 4-17-1974 4-17-1974 4-17-1974 4-17-1974 4-17-1974 4-17-1974 4-17-1974 4-17-1974 4-17-1974 4-17-1974 4-17-1974 4-17-1974 4-17-1974 4-17-1974 4-17-1974 4-17-1974 4-17-1974 4-17-1974 4-17-1974 4-17-1974 4-17-1974 4-17-1974 4-17-1974 4-17-1974 4-17-1974 4-17-1974 4-17-1974 4-17-1974 4-17-1974 4-17-1974 4-17-1974 4-17-1974 4-17-1974 4-17-1974 4-17-1974 4-17-1974 4-17-1974 4-17-1974 4-17-1974 4-17-1974 4-17-1974 4-17-1974 4-17-1974 4-17-1974 4-17-1974 4-17-1974 4-17-1974 4-17-1974 4-17-1974 4-17-1974	\$ \$ \$ \$ \$ \$ \$ \$ \$ \$ \$ \$ \$ \$ \$ \$ \$ \$ \$	H A A A A A A A A A A A A A A A A A A A	L L W W (10) C C C C C C C C C	6 1 5 7 1 9 18 6 8 2 2 3 4 6 4 1 1 1 0 3 6 0 3 17 1 1 1 7 1 1 1 1 1 1 1 1 1 1 1 1 1	21 2 0 6 8 6 0 5 5 6 4 4 4 4 4 2 6 4 4 9 4 1 0 3 7 7 8 4 4 0 0 11 3 8 8 3 3 3 10 7 7 9 2 6 2 1 12
4-18-1956 4-25-1957 5-7-1957 4-8-1958 6-4-1959 3-31-1966 5-2-1961 4-21-1962 4-21-1963 4-14-1964 4-3-1965 5-14-1966 4-1967 4-15-1966 4-1967 4-15-1968 4-21-1969 4-19-197 4-19-197 4-19-197 4-19-197 4-19-197 4-19-197 4-19-197 4-19-197 4-19-197 4-19-197 4-19-197 4-19-197 4-19-197 4-19-197 4-19-197 4-19-197 4-19-197 4-19-197 4-19-197 4-19-197 4-19-197 4-19-197 4-19-197 4-19-197 4-19-197 4-19-197 4-19-197 4-19-197 4-19-197 4-19-197 4-19-197 4-19-197 4-19-197 4-19-197 4-19-197 4-19-197 4-19-197 4-19-197 4-19-197 4-19-197 4-19-197 4-19-197 4-19-197 4-19-197 4-19-197 4-19-197 4-19-197 4-19-197 4-19-197 4-19-197 4-19-197 4-19-197 4-19-197 4-19-197 4-19-197 4-19-197 4-19-197 4-19-197 4-19-197 4-19-197 4-19-197 4-19-197 4-19-197 4-19-197 4-19-197 4-19-197 4-19-197 4-19-197 4-19-197 4-19-197 4-19-197 4-19-197 4-19-197 4-19-197 4-19-197 4-19-197 4-19-197 4-19-197 4-19-197 4-19-197 4-19-197 4-19-197 4-19-197 4-19-197 4-19-197 4-19-197 4-19-197 4-19-197 4-19-197 4-19-197 4-19-197 4-19-197 4-19-197 4-19-197 4-19-197 4-19-197 4-19-197 4-19-197 4-19-197 4-19-197 4-19-197 4-19-197 4-19-197 4-19-197 4-19-197 4-19-197 4-19-197 4-19-197 4-19-197 4-19-197 4-19-197 4-19-197 4-19-197 4-19-197 4-19-197 4-19-197 4-19-197 4-19-197 4-19-197 4-19-197 4-19-197 4-19-197 4-19-197 4-19-197 4-19-197 4-19-197 4-19-197 4-19-197 4-19-197 4-19-197 4-19-197 4-19-197 4-19-197 4-19-197 4-19-197 4-19-197 4-19-197 4-19-197 4-19-197 4-19-197 4-19-197 4-19-197 4-19-197 4-19-197 4-19-197 4-19-197 4-19-197 4-19-197 4-19-197 4-19-197 4-19-197 4-19-197 4-19-197 4-19-197 4-19-197 4-19-197 4-19-197 4-19-197 4-19-197 4-19-197 4-19-197 4-19-197 4-19-197 4-19-197 4-19-197 4-19-197 4-19-197 4-19-197 4-19-197 4-19-197 4-19-197 4-19-197 4-19-197 4-19-197 4-19-197 4-19-197 4-19-197 4-19-197 4-19-197 4-19-197 4-19-197 4-19-197 4-19-197 4-19-197 4-19-197 4-19-197 4-19-197 4-19-197 4-19-197 4-19-197 4-19-197 4-19-197 4-19-197 4-19-197 4-19-197 4-19-197 4-19-197 4-19-197 4-19-197 4-19-197 4-19-197 4-19-197 4-19-197 4-19-197 4-19-197 4-19-197 4-19-197 4-19-197 4-19-197 4-19-1	\$ \$ \$ \$ \$ \$ \$ \$ \$ \$ \$ \$ \$ \$ \$ \$ \$ \$ \$	H A A A A H H A A A A A H H A A A A A H H A A A A A A A A A A A B H A A A A	L L W W W W W W W W	6 1 5 7 1 9 18 6 8 2 2 3 4 6 4 1 1 10 3 6 0 3 17 1 1 1 1 1 1 1 1 1 1 1 1 1 1 1 1 1	21 2 0 6 8 6 0 5 5 6 4 4 4 2 6 4 4 1 0 3 7 4 4 6 7 7 8 8 4 0 0 1 1 1 3 8 8 3 3 3 3 1 1 0 7 7 9 2 6 6 6 7 7 8 8 9 8 9 8 9 8 9 8 9 8 9 8 9 8

			(10		
4-22-1981 3-31-1982	+	N2 H	W ⁽¹⁰	7 17	<u>6</u>
4-7-1982	*	Α	W	10	2
4-22-1982	+	N2	W	16	2
4-7-1983	*	Α	L ⁽¹⁰⁾	6	7
4-17-1983	*	H	W	19	<u>6</u>
3-28-1984 4-11-1984	*	H A	W	5	2
4-3-1985	*	Ĥ	w	4	
4-10-1985	*	Α	L	8	9
4-19-1985	+	Α	L	9	12
4-20-1985	+	Α	L	5	7
4-22-1986 5-7-1986	*	А Н	W L	6	3
5-7-1986	+	N3	L	0 5	7 16
4-8-1987	*	A	Ĺ	2	4
4-15-1987	*	Н	L	6	7
4-22-1987	*	Α	L	2	12
5-16-1987	+	N4	L	1	7
4-6-1988 4-13-1988	*	H A	W	7 4	3 2
4-13-1988 4-21-1988	*	Н	w	7	4
4-12-1989	*	A	W	7	.
4-19-1989	*	Н	W	16	5
4-26-1989	*	Α	L	4	11
5-14-1989	+	N4	W	9	3
4-27-1990 4-28-1990	*	A H	W L	14 3	12 8
4-29-1990	*	Α	W	17	10
4-26-1991	*	H	W ⁽¹⁰		8
4-27-1991	*	Α	W	8	0
4-28-1991	*	Н	L	6	11
5-13-1991	+	N4	W	6	5
5-14-1991 4-24-1992	+	N4 A	W L	24	<u>8</u> 6
4-25-1992	*	A	L(10)	6	7
4-26-1992	*	Α	W	5	4
5-12-1992	+	N4	W	5	4
4-23-1993	*	Н	L	0	11
4-24-1993	*	Н	L	5	10
4-25-1993 5-17-1993	+	H N4	L W	0 9	6 8
5-13-1994	*	Α	W ⁽¹⁰		8
5-14-1994	*	Α	L	4	20
5-15-1994	*	Α	W	7	4
5-20-1994	+	N4	W	9	6
4-28-1995	*	Н	W	8	5
4-29-1995 4-30-1995	*	H	W	6 6	1 5
5-10-1996	*	A	W(10		8
5-11-1996	*	Α	L	0	4
5-12-1996	*	Α	W	9	2
5-16-1996	+	N2	W	6	1
4-25-1997	*	Н	w	7	4
4-26-1997 5-15-1997		H N5	L W	4 7	19 4
5-3-1998	*	A	L	6	- 7
5-4-1998	*	Α	L	7	9
5-5-1998	*	Α	L	5	14
5-14-1998	+	N3	L	6	10
4-23-1999	*	Н	W	24	4
4-24-1999 4-25-1999	*	H	W	13 6	8 5
4-28-2000	*	A	L	4	7
4-29-2000	*	Α	L	7	9
4-30-2000	*	Α	W	13	12
5-19-2000	+	N6	L	8	9
5-20-2000	+	N6 H	W	3	<u>8</u>
4-20-2001 4-21-2001	*	Н	W	5	1
4-22-2001	*	Н	Ľ	3	5
5-4-2002	*	Α	W	12	9
5-5-2002	*	Α	L	6	15
5-6-2002	*	A	L	0	11
5-22-2002	+	N5	W	10 9	0
6-16-2002 4-25-2003	*	N7 H	W(10		
4-26-2003	*	Н	W	10	5
4-27-2003	*	Н	W	11	3
5-14-2004	*	Α	L	3	8
5-15-2004	*	Α	L	3	11
5-16-2004	*	A	L L ⁽¹³⁾	4	8
5-27-2004 4-29-2005	+	N8 H	L(13)	7 14	11 18
4-30-2005	*	Н.	w	6	5
5-1-2005	*	Н	Ĺ	4	6
4-14-2006	*	Α	W	7	6
4-15-2006	*	A	L	3	12
4-16-2006	×	Α	L	4	22

5-25-2006	+	N9	W	3	2
5-27-2006(1)	+	N9	L ⁽¹⁰⁾	7	8
5-27-2006(2)	+	N9	W	16	11
6-16-2006	!	N7	W	8	4
4-27-2007	*	Н	W ⁽¹¹⁾		2
4-28-2007	*	Н	W	10	3
4-29-2007	*	Н	L	3	6
5-9-2008	*	Α	L	1	5
5-10-2008	*	Α	L	1	7
5-11-2008	*	Α	W	16	6
5-24-2008	+	N9	W	10	4
4-24-2009	*	Н	L	4	5
4-25-2009	*	Н	W	8	5
4-26-2009	*	Н	W	6	3
4-16-2010		Α	L ⁽¹⁰⁾	6	8
4-17-2010	*	Α	L	3	4
4-18-2010	*	Α	L	3	11
5-29-2010	+	N10	W	9	3
4-29-2011	*	Н	W	4	2
4-30-2011	*	Н	L	1	5
5-1-2011	*	Н	W	3	1
5-25-2011	+	N3	W	9	0
4-27-2012	*	Α	L ⁽¹³⁾	5	6
4-28-2012	*	Α	W	13	7
4-29-2012	*	Α	W	11	8
5-26-2012	+	N10	L	1	5
4-26-2013(1)	*	Н	W	11	3
4-26-2013(2)	*	Н	W ⁽¹¹⁾	-	3
4-27-2013	*	Н	L	9	14
5-23-2014	+	N10	L	0	3
4-24-2015	*	Α	L	2	4
4-25-2015	*	Α	W	11	3
4-26-2015	*	Α	L ⁽¹⁰⁾	4	5
4-22-2016	*	Н	W ⁽¹⁰⁾		7
4-23-2016	*	Н	L	1	16
4-24-2016	*	Н	L	5	
3-31-2017	*	Α	W	11	6
4-1-2017	*	A	L	1	5
4-2-2017	*	A	W	13	6
3-9-2018	*	Н	W	3	2
3-10-2018(1)	*	Н	W	7	3
3-10-2018(2)	*	Н	W	13	2
4-26-2019					_
		Α	L	7	8
4-27-2019	*	Α	L L	8	13
4-28-2019	*	A A	L L W	8 11	13 7
4-28-2019 5-7-2021	*	A A	L W L	8 11 1	13 7 6
4-28-2019 5-7-2021 5-8-2021	*	A A A	L W L L	8 11 1 5	13 7 6 6
4-28-2019 5-7-2021 5-8-2021 5-9-2021	* * *	A A A A	L W L L	8 11 1 5 8	13 7 6 6 9
4-28-2019 5-7-2021 5-8-2021 5-9-2021 5-26-2021	*	A A A A N11	L W L L L	8 11 1 5 8 11	13 7 6 6 9 5
4-28-2019 5-7-2021 5-8-2021 5-9-2021 5-26-2021 5-6-2022	* * * + *	A A A A N11 H	L W L L W	8 11 1 5 8 11 9	13 7 6 6 9 5
4-28-2019 5-7-2021 5-8-2021 5-9-2021 5-26-2021 5-6-2022 5-7-2022	* * * + *	A A A A N11 H	L W L L W W	8 11 5 8 11 9 12	13 7 6 6 9 5 3 9
4-28-2019 5-7-2021 5-8-2021 5-9-2021 5-26-2021 5-6-2022 5-7-2022 5-8-2022	* * * + + * *	A A A A N11 H H	L W L L W W W	8 11 5 8 11 9 12 14	13 7 6 6 9 5 3 9
4-28-2019 5-7-2021 5-8-2021 5-9-2021 5-26-2021 5-6-2022 5-7-2022 5-8-2022 * - ACC regular	* * * + * * * * * *	A A A A N11 H H H	L W L L W W W W	8 11 5 8 11 9 12 14	13 7 6 6 9 5 3 9 2 ACC
4-28-2019 5-7-2021 5-8-2021 5-9-2021 5-6-2022 5-6-2022 5-7-2022 * - ACC regular Tournament;	* * * * * * * * * * * * * * * * *	A A A A N11 H H easor - NC	L W L L W W W W a game;	8 11 5 8 11 9 12 14 +	13 7 6 6 9 5 3 9 2 ACC
4-28-2019 5-7-2021 5-8-2021 5-9-2021 5-6-2021 5-6-2022 5-7-2022 *- ACC regula Tournament; Playoffs, Regi	*	A A A A N11 H H easor - NC al; ! -	L L W L L W W W A I game; AA Dis	8 11 5 8 11 9 12 14 + - A	13 7 6 6 9 5 3 9 2 ACC III orld
4-28-2019 5-7-2021 5-8-2021 5-9-2021 5-6-2022 5-6-2022 5-8-2022 * - ACC regular Tournament; Playoffs, Regi Series; N1 - G	* * * * * * * * * sir-si sioni	A A A A N11 H H easor - NC al; ! -	L L W L L W W W AA Dis	8 11 5 8 11 9 12 14 +	13 7 6 6 9 5 3 9 2 ACC III orld
4-28-2019 5-7-2021 5-8-2021 5-9-2021 5-6-2022 5-6-2022 * - ACC regula Tournament; Playoffs, Regi Series; NI - G pel Hill, N.C.;	* * * * * * * * * sin-si	A A A A N11 H H easor NC al; ! -	L L W L L W W W I game; AA Dis	8 11 5 8 11 9 12 14 +	13 7 6 6 9 5 3 9 2 ACC III orld cha- N4
4-28-2019 5-7-2021 5-8-2021 5-9-2021 5-26-2021 5-6-2022 5-8-2022 * - ACC regular Tournament; Playoffs, Regi Series; N1 - G Plel Hill, N.C.; - Greenville, S	* * * * * * * son ast N3	A A A A A A N11 H H H eassor - NC onia, ! - onia, B - Du ; N5 -	L L W L L W W W Game; AA Dis Colleg N.C.; N rham, I	8 11 5 8 11 9 12 14 +	13 7 6 6 9 5 3 9 2 ACC III orld cha- N4 urg,
4-28-2019 5-7-2021 5-8-2021 5-9-2021 5-6-2022 5-7-2022 5-8-2022 *- ACC regula Tournament; Playoffs, Regi Series; N1 - G pel Hill, N.C.; - Greenville, S Fla.; N6 - Fort	* * * * * * * * * * * * * * * * * * *	A A A A A N11 H H Conia, S-Du; N5-	L L W L L W W W I game; AA Dis Colleg N.C.; N rham, I St. Pet	8 11 5 8 11 9 12 14 +	13 7 6 6 9 5 3 9 2 ACC III orld Cha- N4 urg,
4-28-2019 5-7-2021 5-8-2021 5-9-2021 5-6-2022 5-7-2022 5-8-2022 *- ACC regula Tournament; Playoffs, Regi Series; N1 - G pel Hill, N.C.; - Greenville, S Fla.; N6 - Fort	* * * * * * * * * * * * * * * * * * *	A A A A A N11 H H Conia, S-Du; N5-	L L W L L W W W I game; AA Dis Colleg N.C.; N rham, I St. Pet	8 11 5 8 11 9 12 14 +	13 7 6 6 9 5 3 9 2 ACC III orld Cha- N4 urg,
4-28-2019 5-7-2021 5-8-2021 5-9-2021 5-6-2022 5-7-2022 5-8-2022 * - ACC regular Tournament; Playoffs, Regi Series; N1 - G pel Hill, N.C.; - Greenville, S Fla.; N6 - Fort Neb.; N8 - Sa ville, Fla.; Ni - Sa ville, Fla.; N	* * * * * * * * * * * * * * * * * * *	A A A A A A A H H H H eason - NC al; ! - onin, 3 - Du I, S.C. The conin,	L L W L L W W W I game; AA Dis Colleg N.C.; N rham, I St. Pet	8 11 5 8 11 9 12 14 +	13 7 6 6 9 5 3 9 2 ACC III orld Cha- N4 urg,
4-28-2019 5-7-2021 5-8-2021 5-9-2021 5-6-2022 5-7-2022 5-8-2022 *- ACC regula Tournament; Playoffs, Regi Series; N1 - G pel Hill, N.C.; - Greenville, S Fla.; N6 - Fort	* * * * * * * * * * * * * * * * * * *	A A A A A A A H H H H eason - NC al; ! - onin, 3 - Du I, S.C. The conin,	L L W L L W W W I game; AA Dis Colleg N.C.; N rham, I St. Pet	8 11 5 8 11 9 12 14 +	13 7 6 6 9 5 3 9 2 ACC III orld Cha- N4 urg,

KENNESAW STATE

Overall:				2-0			
at Clemson:				1-0			
at Doug Kingsmore Stadium: 1-0							
at Kennesaw Sta	ate:			1-0			
Longest CU Win	Strea	k:	2	2018)			
Biggest CU Win	: 9-	4(2018)	7-2	2018)			
Date	Site	W-L	CU	Op			
4-24-2018	Н	W	9	4			
5-15-2018	Α	W	7	2			

LOUISVILLE

Overall:
at Doug Kingsmore Stadium: 12-6
at Louisville:2-7
at Neutral:3-1
ACC Regular-Season Games:8-13
ACC Tournament Games:3-1
One-Run Games:2-1
Extra-Inning Games:0-1
Longest CU Win Streak: 7(1970-15)
Longest LOU Win Streak: 4(2021-22)
Biggest CU Win: 14-2(1972)
Biggest LOU Win: 15-2(2016)

Date		Site	W-L	CU	Op
3-7-1970(1)		Н	W ⁽⁷⁾	10	C
3-7-1970(2)		Н	W ⁽⁷⁾	8	1
3-6-1971(1)		Н	W ⁽⁷⁾	4	C
3-6-1971(2)		Н	W ⁽⁷⁾	9	2
3-4-1972		Н	W	10	C
3-5-1972		Н	W	14	2
5-2-2015	*	Н	W	9	1
5-3-2015	*	Н	L	3	5
5-4-2015	*	Н	L	5	9
5-21-2015	+	N1	W	7	2
4-15-2016	*	Α	L	2	15
4-16-2016	*	Α	L	2	7
4-17-2016	*	Α	L	8	ç
5-27-2016	+	N1	W	5	3
5-12-2017	*	Н	L	2	4
5-13-2017	*	Н	L	4	6
5-14-2017	*	Н	L	4	6
3-23-2018	*	Α	W	3	1
3-25-2018(1)	*	Α	W	4	3
3-25-2018(2)	*	Α	L	1	5
4-5-2019	*	Н	W	5	1
4-6-2019	*	Н	W	6	3
4-7-2019	*	Н	L ⁽¹¹⁾	4	7
5-23-2019	+	N1	W	7	1
4-30-2021	*	Н	W	11	3
5-1-2021	*	Н	W	5	4
5-2-2021	*	Н	W	15	5
5-25-2021	+	N2	L	10	15
4-29-2022	*	Α	L	2	7
4-30-2022	*	Α	L	8	10
5-1-2022	*	Α	L	15	18
* - ACC regula					
Tournament; I	٧1	- Dur	ham, N	۱.C.;	N2

- Charlotte, N.C.

NC STATE

Overall:	smo Sea ent	re Sta	adium:	60-3 47 47 14 98 18	2-1 -24 -45 -13 -74 -12
One-Run Gam	ies:			26	-24
Extra-Inning (Gan	nes:		8-	4-1
Longest CU W	/in	Streal	k: 1	0(197	6-79)
Longest NCS W	/in s	Streak	5 ⁽¹⁹⁾	59-61,8	35-87)
Biggest CU W	in:		4	1-9	1979)
Biggest NCS	Win	:	2	20-5	1993)
Date		Site	W-L		Op
5-4-1921		Н	W ⁽¹²⁾	1	0
4-21-1926		H	w	11	5
5-9-1927		Н.	w	7	0
4-7-1934		Н.	T ⁽¹¹⁾	7	7
3-30-1935		A	Ė	1	5
5-1-1936		H	È	5	12
3-25-1947		H	W	10	9
5-16-1949		N1	L	1	6
4-28-1951		Α	L	5	7
4-4-1953	*	Α	W	8	4
4-2-1954		Н	W	5	1
4-3-1954	*	Н	W	8	4
4-2-1955	*	Н	L ⁽⁷⁾	2	3
4-26-1955	*	Α	W	12	10
4-13-1956	*	Н	L	7	10
5-8-1956	*	Α	L	1	5
4-12-1957	*	Н	L	5	6
4-22-1957	*	Α	L	2	8
4-16-1958	*	Α	W	6	5
5-3-1958	*	Α	W	15	11
4-7-1959	*	Н	L	7	8
5-2-1959	*	Α	L	2	9
4-16-1960	*	Α	Ī	0	5
5-10-1960	*	Н	L(10)	7	8
4-29-1961 ⁽¹⁾	*	Α	L ⁽⁷⁾	1	2
4-29-1961(2)	*	Α	W	11	6
4-28-1962	*	A	W	9	
5-12-1962	*	н	Ľ.	0	1
4-19-1963	*	-ii-	w	14	7
5-10-1963	*	A	W	12	11
	*	A	L	2	3
4-17-1964	*				
5-8-1964	*	H	W	9	4
4-10-1965		Н	L	5	8
5-1-1965	*	Α	W	6	4
4-16-1966	*	Α	L	6	7
5-16-1966	*	Н	W	8	7
4-8-1967	*	Н	W	9	6
5-9-1967	*	Α	W	8	5

4-12-1968	*	Н	W	14	7
5-3-1968(1)	*	Α	L ⁽⁷⁾	2	4
5-3-1968(2)	*	Α	L(7)	1	6
4-4-1969(1)	*	Н	W ⁽⁷⁾	5	3
4-4-1969(2)	*	Н.	W ⁽⁷⁾	3	0
5-12-1969	*	Α	ï	1	7
	*				
4-10-1970		Н	W	2	0
5-12-1970(1)	*	Α	W ⁽⁷⁾	7	2
5-12-1970(2)	*	Α	L ⁽⁷⁾	2	3
3-28-1971	*	N2	L	0	3
4-11-1971	*	Α	W	4	0
4-2-1972	*	A	W	7	
4-15-1972 ⁽¹⁾	*	Ĥ	W ⁽⁷⁾		
	*			7	0
4-15-1972(2)		Н	L ⁽⁷⁾	2	3
4-13-1973(1)	*	Α	W ⁽⁷⁾	8	1
4-13-1973(2)	*	Α	L ⁽⁷⁾	1	7
4-22-1973(1)	+	N3	L(10)	4	8
4-22-1973(2)	+	N3	L	2	3
4-7-1974	*	Α	W	2	1
4-21-1974	*	Н	w	5	0
4-28-1974(1)	+	Α	W	12	5
4-28-1974(2)	+	Α	L	6	8
4-5-1975	*	Н	W	6	5
4-6-1975	*	Н	L	1	3
4-27-1975	+	N3	L	2	3
4-3-1976	*	Α	W	7	4
4-4-1976	*	Α	W	8	0
4-2-1977	*	Н	w	7	3
4-22-1977	+	н.	W	10	3
4-22-1977					
	+	H	W	14	6
3-19-1978	*	Α	W	4	0
4-18-1978	*	Α	W ⁽⁸⁾	2	1
4-22-1978	+	Н	W	12	1
3-31-1979	*	Н	W	8	1
4-7-1979	*	Α	W	41	9
4-6-1980	*	Н	L	3	6
4-25-1980	+	Α	W	5	4
4-11-1981(1)	*	н	W ⁽⁷⁾	6	1
4-11-1981(2)	*	Н	W ⁽⁷⁾	2	0
3-17-1982	*	A	W	9	6
4-4-1982	*	Ĥ	Ľ	13	16
	*				_
4-3-1983		A	L	4	6
4-10-1983	*	Н	L	4	8
4-21-1983	+	N3	W	8	1
3-31-1984	*	Н	L	2	5
4-7-1984	*	Α	W	15	7
4-6-1985	*	Н	W	7	1
4-14-1985	*	Α	L	4	9
4-12-1986	*	Α	L	8	12
4-20-1986	*	Н	Ĺ	2	6
5-17-1986	+	N4	ī	4	6
	*	Н	L ⁽⁷⁾		
4-4-1987(1)	*		_	6	7
4-4-1987(2)		Н	W ⁽⁷⁾	15	5
4-25-1987	*	N3	W	9	8
5-15-1987	+	N5	W	8	0
5-16-1987	+	N5	L	7	11
	*	Н			11
4-3-1988		- 11	W	9	8
	*				8
5-6-1988	*	Α	W L L	3	8
5-6-1988 5-7-1988		A A	L L	3 8	8 6 9
5-6-1988 5-7-1988 3-24-1989	*	A A	L L W	3 8 6	8 6 9 4
5-6-1988 5-7-1988 3-24-1989 5-6-1989	*	A A A H	L L W	3 8 6 11	8 6 9 4 3
5-6-1988 5-7-1988 3-24-1989 5-6-1989 5-7-1989	* * *	A A H H	L L W W	3 8 6 11 13	8 6 9 4 3 6
5-6-1988 5-7-1988 3-24-1989 5-6-1989 5-7-1989 5-16-1989	* * * +	A A A H H N5	L L W W W	3 8 6 11 13 9	8 6 9 4 3 6 2
5-6-1988 5-7-1988 3-24-1989 5-6-1989 5-7-1989 5-16-1989 4-13-1990	* * * + +	A A H H N5	L L W W W	3 8 6 11 13 9	8 6 9 4 3 6 2
5-6-1988 5-7-1988 3-24-1989 5-6-1989 5-7-1989 5-16-1989 4-13-1990 4-14-1990	* * * * * * *	A A H H N5	L L W W W W	3 8 6 11 13 9 6 20	8 6 9 4 3 6 2 3 4
5-6-1988 5-7-1988 3-24-1989 5-6-1989 5-7-1989 5-16-1989 4-13-1990	* * * + +	A A H H N5 H H H	L L W W W	3 8 6 11 13 9 6 20 6	8 6 9 4 3 6 2
5-6-1988 5-7-1988 3-24-1989 5-6-1989 5-16-1989 4-13-1990 4-14-1990 4-15-1990 5-15-1990	* * * + * + * +	A A H H N5	L L W W W W	3 8 6 11 13 9 6 20	8 6 9 4 3 6 2 3 4
5-6-1988 5-7-1988 3-24-1989 5-6-1989 5-7-1989 5-16-1989 4-13-1990 4-14-1990 4-15-1990	* * * + + * * * + *	A A H H N5 H H H	L W W W W	3 8 6 11 13 9 6 20 6	8 6 9 4 3 6 2 3 4 5
5-6-1988 5-7-1988 3-24-1989 5-6-1989 5-16-1989 4-13-1990 4-14-1990 4-15-1990 5-15-1990	* * * + * + * +	A A H H N5 H H N5	L W W W W W W	3 8 6 11 13 9 6 20 6 5	8 6 9 4 3 6 2 3 4 5 6
5-6-1988 5-7-1988 3-24-1989 5-6-1989 5-16-1989 4-13-1990 4-14-1990 4-15-1990 5-15-1990 4-12-1991	* * * + + * * * + *	A A H H N5 H H N5 A	L W W W W W L W	3 8 6 11 13 9 6 20 6 5	8 6 9 4 3 6 2 3 4 5 6 3 8
5-6-1988 5-7-1988 3-24-1989 5-6-1989 5-16-1989 4-13-1990 4-15-1990 5-15-1990 4-12-1991 4-13-1991 4-14-1991	* * * + * * * * *	A A H H N5 H H N5 A A A	L W W W W W L W	3 8 6 11 13 9 6 20 6 5 14 7 16	8 6 9 4 3 6 2 3 4 5 6 3 8 6
5-6-1988 5-7-1988 3-24-1989 5-6-1989 5-6-1989 5-16-1989 4-13-1990 4-15-1990 4-12-1991 4-13-1991 4-14-1991 4-10-1992	* * * + * * * * * * *	A A H H N5 H A A A A A A	L W W W W W L W L	3 8 6 11 13 9 6 20 6 5 14 7 16 6	8 6 9 4 3 6 2 3 4 5 6 2 3 8 6 2
5-6-1988 5-7-1988 3-24-1989 5-6-1989 5-16-1989 4-13-1990 4-15-1990 4-12-1991 4-13-1991 4-14-1991 4-10-1992 4-11-1992	* * * * + * * * * * * *	A A H H N5 H A A A A H H H	L L W W W W W L W L	3 8 6 11 13 9 6 20 6 5 14 7 16 6 3	8 6 9 4 3 6 2 3 4 5 6 3 8 6 2 6
5-6-1988 5-7-1988 3-24-1989 5-6-1989 5-16-1989 4-13-1990 4-15-1990 4-12-1991 4-13-1991 4-14-1991 4-10-1992 4-11-1992 4-12-1992	* * * * * * * * * * *	A A H H N5 A A A A A H H H H H	L L W W W W W L W L W	3 8 6 11 13 9 6 20 6 5 14 7 16 6 3 3	8 6 9 4 3 6 2 3 4 5 6 3 8 6 6 2 6 2
5-6-1988 5-7-1988 3-24-1989 5-6-1989 5-16-1989 4-13-1990 4-15-1990 4-15-1990 4-12-1991 4-14-1991 4-10-1992 4-11-1992 4-12-1992 5-12-1992	* * * + * * * * * * * +	A A H H N N S A A A A H H H N N S S	L L W W W W U L W L W	3 8 6 11 13 9 6 20 6 5 14 7 16 6 3 3	8 6 9 4 3 6 2 3 4 5 6 6 2 3 8 6 2 2 1 1 1 1 1 1 1 1 1 1 1 1 1 1 1 1 1
5-6-1988 5-7-1988 3-24-1989 5-6-1989 5-6-1989 5-16-1989 4-13-1990 4-15-1990 4-15-1990 4-12-1991 4-14-1991 4-10-1992 4-11-1992 4-12-1992 5-12-1992 5-13-1992	* * * + + * * * * + + + +	A A H H H N5 A A A A H H H N5 N5	L	3 8 6 11 13 9 6 20 6 5 14 7 16 6 3 3 1 3	8 6 9 4 3 6 2 3 4 5 6 6 2 3 8 6 2 2 1 1 1 7
5-6-1988 5-7-1988 3-24-1989 5-6-1989 5-6-1989 5-16-1989 4-13-1990 4-15-1990 4-12-1991 4-13-1991 4-10-1992 4-11-1992 4-12-1992 5-13-1992 4-1992 4-1993	* * * + * * * * * * * * * * * * * * * *	A A A A A A A B H H N 5 N 5 A A A A A A A A A A A A A A A A	L	3 8 6 11 13 9 6 20 6 5 14 7 16 6 3 3 1 3 4	8 6 9 4 3 6 2 3 4 5 6 6 3 8 6 2 11 7 1
5-6-1988 5-7-1988 3-24-1989 5-6-1989 5-6-1989 5-16-1989 4-13-1990 4-15-1990 4-12-1991 4-13-1991 4-10-1992 4-11-1992 4-12-1992 5-12-1992 5-13-1992 4-9-1993 4-10-1993	* * * + * * * * + + * *	A A A A A A A A A A A A A A A A A A A	L L W W W W W L W L L	3 8 6 11 13 9 6 20 6 5 14 7 16 6 3 3 1 3 4 5	8 6 9 4 3 6 2 3 4 5 6 6 3 8 6 2 11 7 1 2 2
5-6-1988 5-7-1988 3-24-1989 5-6-1989 5-6-1989 4-13-1990 4-13-1990 4-15-1990 4-12-1991 4-13-1991 4-14-1991 4-10-1992 4-11-1992 5-12-1992 5-12-1992 5-13-1992 4-9-1993 4-10-1993 4-11-1993	* * * + * * * * * * * * * * * * * * * *	A A A A A A A A A A A A A A A A A A A	L L W W W W W L L W L L	3 8 6 11 13 9 6 20 6 5 14 7 16 6 3 3 1 3 4 5 12	8 6 9 4 3 6 2 3 4 5 6 6 2 3 8 6 2 11 7 1 2 10 11 11 12 11 12 11 12 11 11 11 11 11 11
5-6-1988 5-7-1988 3-24-1989 5-6-1989 5-6-1989 5-16-1989 4-13-1990 4-15-1990 4-15-1990 4-12-1991 4-10-1992 4-11-1992 4-12-1992 5-12-1992 5-12-1992 4-10-1993 4-10-1993 5-19-1993 5-19-1993	* * * + + * * * + + + + * * * * + + + * * * * * * * * * * * * * * * * * * * *	A A A A A A A A A A A A A A A A A A A	L L W W W W W L W L L	3 8 6 11 13 9 6 20 6 5 14 7 16 6 3 3 4 5 12 11	8 6 9 4 3 6 2 3 4 5 6 6 2 3 8 6 2 1 1 7 1 1 2 1 2 1 1 1 2 1 1 1 1 1 1 1
5-6-1988 5-7-1988 3-24-1989 5-6-1989 5-6-1989 4-13-1990 4-13-1990 4-15-1990 4-12-1991 4-13-1991 4-14-1991 4-10-1992 4-11-1992 5-12-1992 5-12-1992 5-13-1992 4-9-1993 4-10-1993 4-11-1993	* * * + + * * * + + + * * * * + + * * * * * * * * * * * * * * * * * * * *	A A A A A A A A A A A A A A A A A A A	L L W W W W W L L W L L	3 8 6 11 13 9 6 20 6 5 14 7 16 6 3 3 1 3 4 5 12	8 6 9 4 3 6 2 3 4 5 6 6 2 3 8 6 2 11 7 1 2 10 11 11 12 11 12 11 11 11 11 11 11 11 11
5-6-1988 5-7-1988 3-24-1989 5-6-1989 5-6-1989 5-16-1989 4-13-1990 4-15-1990 4-15-1990 4-12-1991 4-10-1992 4-11-1992 4-12-1992 5-12-1992 5-12-1992 4-10-1993 4-10-1993 5-19-1993 5-19-1993	* * * + + * * * + + + + * * * * + + + * * * * * * * * * * * * * * * * * * * *	A A A A A A A A A A A A A A A A A A A	L L W W W W W W L W L L	3 8 6 11 13 9 6 20 6 5 14 7 16 6 3 3 4 5 12 11	8 6 9 4 3 6 2 3 4 5 6 6 2 3 8 6 2 1 1 7 1 1 2 1 2 1 1 1 2 1 1 1 1 1 1 1
5-6-1988 5-7-1988 3-24-1989 5-6-1989 5-6-1989 5-16-1989 4-13-1990 4-15-1990 4-12-1991 4-13-1991 4-10-1992 4-11-1992 4-12-1992 4-12-1992 4-19-1993 4-10-1993 4-10-1993 4-10-1993 4-10-1993 4-10-1993 4-10-1993 4-10-1993 4-10-1993 4-10-1993 4-10-1993 4-10-1993 4-10-1993 4-10-1993 4-10-1993 4-10-1993 4-10-1993 4-10-1993 4-10-1993 4-10-1993 4-10-1993 4-10-1993 4-10-1994	* * * + + * * * + + + * * * * + + * * * * * * * * * * * * * * * * * * * *	A A A A A A A A A A A A A A A A A A A	L L W W W W W W L W L L	3 8 6 11 13 9 6 20 6 5 14 7 16 6 3 3 4 5 12 11 10	8 6 9 4 3 6 2 3 4 5 6 2 6 2 6 2 11 7 1 20 13 7 8
5-6-1988 5-7-1988 3-24-1989 5-6-1989 5-6-1989 5-16-1989 4-13-1990 4-15-1990 4-12-1991 4-13-1991 4-10-1992 4-11-1992 4-11-1992 5-12-1992 5-13-1992 4-9-1993 4-10-1993 4-8-1994 4-9-1994 4-9-1994	* * * + + * * * + + + * * * * * * * * *	A A A A A A A A A A A A A A A A A B B B B B B B B B B B B B B B B B B B B	L L W W W W W W L W L L	3 8 6 11 13 9 6 5 14 7 16 6 3 3 4 5 12 11 10 9 6	8 6 9 4 3 6 2 3 4 5 6 6 3 8 6 6 2 6 2 11 7 1 20 13 7 8 5 5
5-6-1988 5-7-1988 3-24-1989 5-6-1989 5-6-1989 4-13-1990 4-15-1990 4-12-1991 4-13-1991 4-10-1992 4-11-1992 4-11-1992 4-11-1992 4-1993 4-10-1993 4-10-1993 4-10-1993 4-10-1993 4-10-1993 4-10-1994 4-10-1994 5-19-1994	* * * + + * * * + + * * * * * * * * * *	A A H H N N S A A A A A A A N S H H H N N S N S S N S S N S S N S S N S S N S S N S S N S S N S S N S S N S S N S S N S S N S S N S S N S S N S S N S S N S S N S S N S S N S S N S S N S S N S S N S S N S S N S S N S S N S S N S S N S S N S S N S S N S S N S S N S S N S S N S S N S S N S S N S S N S S N S S N S S N S S N S S N S S N S S N S S N S S N S S N S S N S S N S S N S S N S S N S S N S S N S S N S S N S S N S S N S S N S S N S S N S S N S S N S S N S S N S S N S S N S S N S S N S S N S S N S S N S S N S S N S S N S S N S S N S S N S S N S S N S S N S S N S S N S S N S S N S S N S S N S S N S S N S S N S S N S S N S S N S S N S S N S S N S S N S S N S S N S S N S S N S S N S S N S S N S S N S S N S S N S S N S S N S S N S S N S S N S S N S S N S S N S S N S S N S S N S S N S S N S S N S S N S S N S S N S S N S S N S S N S S N S S N S S N S S N S S N S S N S S N S S N S S N S S N S S N S S N S S N S S N S S N S S N S S N S S N S S N S S N S S N S S N S S N S S N S S N S S N S S N S S N S S N S S N S S N S S N S S N S S N S S N S S N S S N S S N S S N S S N S S N S S N S S N S S N S S N S S N S S N S S N S S N S S N S S N S S N S S N S S N S S N S S N S S N S S N S S N S S N S S N S S N S S N S S N S S N S S N S S N S S N S S N S S N S S N S S N S S N S S N S S N S S N S S N S S N S S N S S N S S N S S N S S N S S N S S N S N S S N S S N S S N S S N S S N S S N S S N S S N S N S S N S N S S N S N S S N S N S N S N S N S N S N S N S N S N S N S N S N S N S N S N S N S N S N S N S N S N S N S N S N S N S N S N S N S N S N S N S N S N S N S N S N S N S N S N S N S N S N S N S N S N S N S N S N S N S N S N S N S N S N S N S N S N S N S N S N S N S N S N S N S N S N S N S N S N S N S N S N S N S N S N S N S N S N S N S N S N S N S N S N S N S N S N S N S N S N S N S N S N S N S N S N S N S N S N S N S N S N S N S N S N S N S N S N S N S N S N S N S N S N S N S N S N S N S N S N S N S N S N S N S N S N S N S N S N S N S N S N S N S N S N S N S N S N S N S N S N S N S N S N S N S N S N S N S N S N S N S N S N S N	L L W W W W W L W L L	3 8 6 11 13 9 6 20 6 5 14 7 16 6 3 3 1 1 3 1 1 10 9 6 17	8 6 9 4 3 6 2 3 4 5 6 6 2 6 2 11 7 7 1 200 133 7 8 5 5 5 5
5-6-1988 5-7-1988 3-24-1989 5-6-1989 5-6-1989 5-16-1989 4-13-1990 4-15-1990 4-12-1991 4-13-1991 4-10-1992 4-11-1992 4-11-1992 4-12-1992 5-12-1992 5-12-1992 4-9-1993 4-10-1993 4-10-1993 4-10-1994 4-10-1994 4-10-1994 4-10-1994 4-10-1994 4-10-1994 4-10-1994 4-14-1995	* * * + + * * * + + * * * + + * * * * + * * * * * * * * * * * * * * * * * * * *	A A H H N5 A A A A A A A A A A A A A A A A A A	L L W W W W W W L W L L	3 8 6 11 13 9 6 20 6 5 14 7 16 6 3 3 1 1 3 1 1 10 9 6 17 17	8 6 9 4 3 6 2 3 4 5 6 6 2 6 2 11 7 1 200 133 7 8 5 5 5 5 15
5-6-1988 5-7-1988 3-24-1989 5-6-1989 5-6-1989 5-16-1989 4-13-1990 4-15-1990 4-12-1991 4-13-1991 4-10-1992 4-11-1992 4-11-1992 4-1992 4-1992 4-9-1993 4-10-1993 4-10-1993 4-10-1994 4-10-1994 4-10-1994 4-10-1994 4-10-1994 4-10-1994 4-10-1994 4-10-1994 4-10-1994 4-10-1994 4-10-1994 4-10-1994 4-10-1994 4-10-1994 4-10-1994 4-10-1994 4-10-1995	* * * + + * * * + + * * * + + * * * * *	A A A A A A A A A A A A A A A A A A A	L L W W W W L W L L	3 8 6 11 13 9 6 20 6 5 14 7 16 6 3 3 4 1 1 10 9 6 17 17 13	8 6 9 4 3 6 2 3 4 5 6 6 2 11 7 1 20 13 7 8 5 5 5 5 15 1
5-6-1988 5-7-1988 3-24-1989 5-6-1989 5-6-1989 5-16-1989 4-13-1990 4-15-1990 4-15-1990 4-12-1991 4-13-1991 4-10-1992 4-11-1992 4-12-1992 5-12-1992 5-13-1992 4-9-1993 4-10-1993 4-11-1993 4-19-1994 4-19-1994 4-19-1994 4-19-1995 4-16-1995	* * * + + * * * + + * * * + + * * * * *	A A H H H N5 A A A A N5 H H H H N5 A A A A A A A A A A A A A A A A A A	L L W W W W W L W L L	3 8 6 11 13 9 6 20 6 5 14 7 16 6 3 3 4 5 12 11 10 9 6 17 17 13 13 13	8 6 9 4 3 6 2 3 4 5 6 6 2 11 7 1 20 13 7 8 5 5 5 5 5 15 1 4
5-6-1988 5-7-1988 3-24-1989 5-6-1989 5-6-1989 4-13-1990 4-14-1990 4-15-1990 4-12-1991 4-13-1991 4-10-1992 4-11-1992 4-11-1992 5-12-1992 5-12-1992 4-9-1993 4-10-1993 4-10-1993 4-10-1993 4-19-1994 4-19-1994 4-19-1994 5-19-1995 5-20-1995	* * * + + * * * + + * * * + + * * * + + * * * * * * * * * * * * * * * * * * * *	A A A A A A A A A A A A A A A A A A A	L L W W W W L L W W L L L W W L L L W W U L L W W W W	3 8 6 11 13 9 6 5 14 7 16 6 3 3 4 5 12 11 10 9 6 17 17 13 13 16	8 6 9 4 3 6 2 3 4 4 5 6 6 3 8 6 6 2 1 1 7 1 20 13 7 8 5 5 5 5 5 5 5 5 5 5 7 1 4 4 7
5-6-1988 5-7-1988 3-24-1989 5-6-1989 5-6-1989 5-16-1989 4-13-1990 4-15-1990 4-15-1990 4-12-1991 4-13-1991 4-10-1992 4-11-1992 4-12-1992 5-12-1992 4-1992 4-9-1993 4-10-1993 4-10-1993 4-10-1993 4-10-1993 4-10-1994 4-10-1994 5-19-1994 4-10-1994 5-19-1994 4-10-1995 5-20-1995 4-15-1995 5-20-1995 4-25-1996	* * * + + * * * + + * * * + + * * * + + * * * * * * * * * * * * * * * * * * * *	A A A A A A A A A A A A A A A A A A A	L L W W W W L W W L L	3 8 6 11 13 9 6 5 14 7 16 6 3 3 1 3 4 5 12 11 10 9 6 6 7 17 17 13 13 13 16 6 6 6 6 6 6 6 6 6 7 7 7 7 8 7 8 7 8 7	8 6 9 4 3 6 2 3 4 5 5 6 3 8 6 6 2 11 7 7 1 20 13 7 8 5 5 5 5 5 5 15 1 4 7 7 18
5-6-1988 5-7-1988 3-24-1989 5-6-1989 5-6-1989 4-13-1990 4-14-1990 4-15-1990 4-12-1991 4-13-1991 4-10-1992 4-11-1992 4-11-1992 5-12-1992 5-12-1992 4-9-1993 4-10-1993 4-10-1993 4-10-1993 4-19-1994 4-19-1994 4-19-1994 5-19-1995 5-20-1995	* * * + + * * * + + * * * + + * * * + + * * * * * * * * * * * * * * * * * * * *	A A A A A A A A A A A A A A A A A A A	L L W W W W L L W W L L L W W L L L W W U L L W W W W	3 8 6 11 13 9 6 5 14 7 16 6 3 3 4 5 12 11 10 9 6 17 17 13 13 16	8 6 9 4 3 6 2 3 4 4 5 6 6 3 8 6 6 2 1 1 7 1 20 13 7 8 5 5 5 5 5 5 5 5 5 5 7 1 4 4 7
5-6-1988 5-7-1988 3-24-1989 5-6-1989 5-6-1989 5-16-1989 4-13-1990 4-15-1990 4-15-1990 4-12-1991 4-13-1991 4-10-1992 4-11-1992 4-12-1992 5-12-1992 4-1992 4-9-1993 4-10-1993 4-10-1993 4-10-1993 4-10-1993 4-10-1994 4-10-1994 5-19-1994 4-10-1994 5-19-1994 4-10-1995 5-20-1995 4-15-1995 5-20-1995 4-25-1996	* * * + + * * * + + * * * + + * * * + + * * * * * * * * * * * * * * * * * * * *	A A A A A A A A A A A A A A A A A A A	L L W W W W L W W L L	3 8 6 11 13 9 6 5 14 7 16 6 3 3 1 3 4 5 12 11 10 9 6 6 7 17 17 13 13 13 16 6 6 6 6 6 6 6 6 6 7 7 7 7 8 7 8 7 8 7	8 6 9 4 3 6 2 3 4 5 5 6 3 8 6 6 2 11 7 7 1 20 13 7 8 5 5 5 5 5 5 15 1 4 7 7 18

Greenville, S.C.; N6 - St. Petersburg, Fla.; A7 - Kinston, N.C.; N8 - Salem, 4-18-1997 9 16 Α L 4-19-1997 Α 4 17 Va.; N9 - Jacksonville, Fla.; N10 -* A L 4-20-1997 7 9 W⁽¹⁰⁾ 11 5-17-1997 + N6 W⁽¹²⁾ 11 10 4-17-1998 Н 4-18-1998 W 17 н 5-14-1999 Α * A 5-15-1999 4 7

4

6

9 0

3 4

0 3

2 12

10

* A

н Т * H W

> н w 8 4

Α W

н W 6

* Н

+ N6 W

* A7

* H

* H W

* Н

+ N8 W

* A

+ N9

* Н

+ N9

Α

Α

н L 4 5

н W 3

Α W 13 8

* A W

Α W 5 4

* H

+ N9

* H

3-13-2010⁽²⁾ * H W 12 6 3-14-2010 * H W

+ N10

* A * A L

+ N4 W 6 W⁽¹²⁾

* H

Н

Α W 7 4

* A

+ N4

* H

* A

Н

Α

Н W 10

Н L

н W

Α

Α W

н

н L

н 1 4 5

Α * A

Α

Α W * A W

Α

н w 14

* H L

* <u>H</u>

* - ACC regular-season game; + - ACC Tournament; N1 - Laurinburg, N.C.; N2 - Columbia, S.C.; N3 - Chapel

Hill, N.C.; N4 - Durham, N.C.; N5 -

W 10

* A W

Н * H

Α

* H L

5-5-2001⁽²⁾ * A L

+ N4 W

W

W 10

w 10 2

L(11) 2

W

W 2 1

W 9 6

W

W

W

W Α

W

L⁽⁷⁾

w 12

8

8

5

6

4 11

2 0

0 10

11

7 6

8 13

3 5

3

6

4

6 14

9 20

10 12

6

15

0 L

> 1 6

> 4 3

3 8

5 9

9 3

2 5

W⁽¹⁰⁾

6

5-16-1999

5-19-1999

4-7-2000

4-8-2000

4-9-2000

5-6-2001

4-5-2002

4-6-2002

4-7-2002

5-24-2002

3-28-2003

4-23-2004

4-24-2004

4-25-2004

5-28-2004

4-22-2005

4-23-2005

4-24-2005

5-27-2005

3-24-2006

3-25-2006

3-26-2006

5-28-2006

5-17-2007

5-18-2007

5-19-2007

3-21-2008

3-22-2008

3-23-2008

5-22-2008

5-14-2009

5-15-2009

5-16-2009

3-13-2010(1)

5-26-2010

3-25-2011

3-26-2011

3-27-2011

5-28-2011

4-13-2012

4-14-2012 4-15-2012

3-8-2013

3-9-2013

3-10-2013

5-22-2013

4-6-2014 4-7-2014

3-6-2015

3-7-2015 3-8-2015

5-6-2016

5-7-2016

5-8-2016

5-18-2017 5-19-2017

5-20-2017

3-16-2018

3-17-2018

3-18-2018

5-10-2019

5-11-2019

5-12-2019

4-2-2021

4-3-2021

4-4-2021

4-1-2022

4-2-2022

4-3-2022

3-29-2003⁽¹⁾ * A7

3-29-2003⁽²⁾ * A7

5-5-2001(1)

Greensboro, N	I.C.		o,a.,		•	
NORTI	Н	CAR	OLIN	ΙA		
Overall:			10	2-9	6-1	
at Clemson:						
at Doug Kings at North Carol						
at Neutral:						
ACC Regular-S						
ACC Tourname						
NCAA Tournar One-Run Gam						
Extra-Inning G						
Longest CU W						
Longest UNC Biggest CU W						
Biggest UNC \						
Date		Site		CU	Op	
4-6-1901		N1	L	0	14	
5-8-1901 3-29-1902		H N1	T ⁽⁸⁾	5	2	
4-5-1918		Н	L	1	2	
5-11-1940		Н	L	4	10	
4-9-1948		H	L	1	12	
4-27-1951 4-25-1952		А Н	L	3	<u>3</u>	
4-3-1953		A	ī	4	_ -	
4-30-1954	*	Н	W ⁽¹⁰⁾	4	3	
5-1-1954	*	H	L	8	10	
4-23-1955 5-7-1955	*	А Н	W L	4 8	3 11	
4-21-1956	*	A	ī	2	4	
4-30-1956	*	Н	L	9	18	
4-17-1957	*	A	L	1	2	
4-29-1957 4-9-1958	*	H	W	2	<u>3</u>	
4-25-1958	*	Α	L	1	2	
5-19-1958	٨	N2	W	4	1	
4-6-1959	*	Н	L W	3	6	
4-24-1959 5-18-1959	۸	A N2	W	2	1 7	
4-15-1960	*	Α	W	4	0	
5-9-1960	*	Н	L	3	6	
4-14-1961 4-28-1961	*	H A	L L	9 2	17 9	
	%	N3	W	7	4	
4-27-1962	*	Α	L	5	11	
5-11-1962	*	Н	W	11	4	
4-20-1963 5-11-1963	*	H A	W L	8 4	2 6	
4-18-1964	*	A	L	3	4	
5-9-1964	*	Н	L	5	12	
4-9-1965	*	H	W L(13)	6	5	
4-30-1965 4-15-1966	*	A	L(13)	3	<u>4</u> 6	
4-30-1966	*	Ĥ	L ⁽⁸⁾	3	5	
4-7-1967	*	Н	W	6	1	
5-8-1967	*	A	W	2	0	
4-13-1968 ⁽¹⁾ 4-13-1968 ⁽²⁾	*	H	L ⁽⁷⁾ W ⁽⁷⁾	1 4	2	
5-2-1968	*	Α	W ⁽¹⁰⁾	2	1	
4-5-1969	*	Н	L	5	10	
5-13-1969 ⁽¹⁾	*	A	L ⁽⁷⁾	2	5	
5-13-1969 ⁽²⁾ 4-11-1970 ⁽¹⁾	*	А Н	W ⁽⁷⁾	7 6	4 4	
4-11-1970 ⁽²⁾	*	н	W ⁽⁸⁾	5	0	
5-11-1970	*	Α	L	3	5	
4-10-1971(1)	*	N4 N4	L	1	2	
4-10-1971 ⁽²⁾ 4-1-1972 ⁽¹⁾	*	A A	W ⁽⁷⁾	8	3	
4-1-1972 ⁽²⁾	*	Α	L ⁽⁷⁾	1	3	
4-16-1972	*	Н	W ⁽¹²⁾	5	4	
4-3-1973	*	H	W ⁽⁸⁾	3	0	
4-14-1973 3-30-1974	*	H	W	3 18	- <u>1</u>	
4-12-1974	*	Α	W	3	2	
4-27-1974	+	N5	W	6	4	
4-11-1975 ⁽¹⁾	*	Н	W ⁽⁷⁾	6	2	
4-11-1975 ⁽²⁾ 4-25-1975	+	H A	W ⁽⁷⁾	5 2	2 7	
4-26-1975	+	A	W	7	6	
4-10-1976	*	Α	L ⁽¹⁰⁾	2	3	
4-11-1976	*	A	W ⁽¹²⁾	3	2	
4-9-1977 4-10-1977	*	H	W W	14 9	0 3	
3-24-1978	*	Α	1	1		

4-17-1978	*	Α	L ⁽¹²⁾	9	10
3-27-1979	*	Н	W	6	5
3-28-1979	*	Н	W	7	4
4-5-1980	*	Н	L	3	14
4-12-1980	*	A	L	3	4
4-26-1980	+	N5	W	12	3
3-21-1981	*	A	L	7	10
4-12-1981		H A	W	6 7	2 4
4-25-1981	+	A	W	7	5
4-26-1981 3-18-1982	*	A	L(10)	4	5
4-3-1982	*	Н	W	10	7
4-24-1982	+	A	i	0	3
4-22-1983	+	A	L	5	6
4-24-1983	+	Α	W	5	2
4-25-1983	+	Α	Ĺ	1	10
4-1-1984	*	H	L	1	3
4-8-1984	*	Α	W	5	1
4-21-1984	+	N4	L	6	7
4-5-1985	*	Н	W	3	2
4-13-1985	*	Α	L	3	10
4-18-1985	+	N6	W	3	2
4-13-1986	*	Α	L	8	9
4-19-1986	*	Н	W	6	2
4-5-1987	*	Н	W	11	5
4-25-1987	*	Α	L	3	4
4-26-1987	*	Α	W	14	8
5-14-1987	+	N7	W	9	4
4-1-1988	*	Н	W	5	2
4-2-1988	*	Н	W	8	5
5-8-1988		A	W	8	6
5-12-1988 5-14-1988 ⁽¹⁾	+	N7	L W	0 5	1 4
5-14-1988(2)	+	N7 N7	L	6	7
3-25-1989	*	A A	W	4	3
3-26-1989	*	A	L	0	3
4-23-1989	*	Н	Ĺ	3	4
5-15-1989	+	N7	W	5	4
5-16-1989	+	N7	W	12	4
5-22-1989	*	Α	W	7	0
4-6-1990	*	Α	L	8	10
4-7-1990	*	Α	L	3	9
4-8-1990	*	Α	L	10	11
5-14-1990	+	N7	L	1	3
4-5-1991	*	Н	W	15	6
T-J-1JJ1		п	44	13	U
4-6-1991	*	Н	W ⁽¹²⁾		5
	*				
4-6-1991		Н	W ⁽¹²⁾	6	5
4-6-1991 4-7-1991	*	H H	W ⁽¹²⁾ W	6	5
4-6-1991 4-7-1991 4-3 -1992 4-4 -1992 4-5 -1992	* * *	Н А А А	W(12) W W W W	6 6 10 7 12	5 2 4 1 5
4-6-1991 4-7-1991 4-3-1992 4-4-1992 4-5-1992 4-2-1993	* * * *	H A A A	W(12) W W W W W	6 6 10 7 12 7	5 2 4 1 5 2
4-6-1991 4-7-1991 4-3-1992 4-4-1992 4-5-1992 4-2-1993 4-3-1993	* * * * *	H A A A H H	W(12) W W W W L	6 6 10 7 12 7 5	5 2 4 1 5 2 10
4-6-1991 4-7-1991 4-3-1992 4-4-1992 4-5-1992 4-2-1993 4-3-1993 4-4-1993	* * * * * *	H A A A H H	W(12) W W W W L W	6 6 10 7 12 7 5 4	5 2 4 1 5 2 10 3
4-6-1991 4-7-1991 4-3-1992 4-4-1992 4-5-1992 4-2-1993 4-3-1993 5-18-1993	* * * * * +	H H A A A H H H N7	W(12) W W W W W L W	6 6 10 7 12 7 5 4 7	5 2 4 1 5 2 10 3 4
4-6-1991 4-7-1991 4-3-1992 4-4-1992 4-2-1993 4-3-1993 4-4-1993 5-18-1993 4-22-1994	* * * * * * + *	H H A A A H H H N7	W(12) W W W W W L W W W	6 6 10 7 12 7 5 4 7	5 2 4 1 5 2 10 3 4
4-6-1991 4-7-1991 4-3-1992 4-4-1992 4-2-1993 4-3-1993 4-4-1993 5-18-1993 4-22-1994 4-23-1994	* * * * * + * *	H A A A H H H N7	W(12) W W W W W L W W L	6 6 10 7 12 7 5 4 7	5 2 4 1 5 2 10 3 4
4-6-1991 4-7-1991 4-3-1992 4-4-1992 4-5-1992 4-2-1993 4-3-1993 4-4-1993 4-22-1994 4-23-1994 4-24-1994	* * * * * * + * * *	H A A A H H H N7 A A	W(12) W W W W W W L W W W	6 6 10 7 12 7 5 4 7 11 0 3	5 2 4 1 5 2 10 3 4 1 5 2
4-6-1991 4-7-1991 4-3-1992 4-4-1992 4-5-1992 4-2-1993 4-3-1993 4-22-1994 4-23-1994 4-23-1994 4-24-1994 3-31-1995	* * * * * + * * *	H A A A H H N7 A A A	W(12) W W W W W L W W W W W	6 6 10 7 12 7 5 4 7 11 0 3	5 2 4 1 5 2 10 3 4 1 5 2 2
4-6-1991 4-7-1991 4-3-1992 4-4-1992 4-2-1993 4-3-1993 4-4-1993 5-18-1993 4-22-1994 4-23-1994 4-24-1994 3-31-1995 4-1-1995	* * * * * * * * * * * * * * * * * * * *	H A A A H H N7 A A A H	W(12) W W W W L W W W W W W W W W W W	6 6 10 7 12 7 5 4 7 11 0 3 3 20	5 2 4 1 5 2 10 3 4 1 5 2 2 1
4-6-1991 4-7-1991 4-3-1992 4-4-1992 4-2-1993 4-3-1993 4-4-1993 4-22-1994 4-23-1994 4-24-1994 4-24-1994 4-1-1995 4-2-1995	* * * * * * * * * * * * * * * * * * * *	H H A A A A H H H H H H H H H H H H H H	W(12) W W W W L W W U W U U U U U U U U U U U	10 7 12 7 5 4 7 11 0 3 3 20 8	5 2 4 1 5 2 10 3 4 1 5 2 2 1 1 5 2 2 1 1 1 5 2 2 1 1 1 1 1
4-6-1991 4-7-1991 4-3-1992 4-4-1992 4-5-1992 4-2-1993 4-3-1993 4-22-1994 4-23-1994 4-24-1994 3-31-1995 5-18-1995 5-18-1995	* * * * * * * * * * * * * * * * * * * *	H A A A A H H A A A A A A A A A A A A A	W(12) W W W W L W W L W L W W L	10 7 12 7 5 4 7 11 0 3 3 20 8 6	5 2 4 1 5 2 10 3 4 1 5 2 2 1 11 4
4-6-1991 4-7-1991 4-3-1992 4-4-1992 4-5-1992 4-2-1993 4-3-1993 4-2-1994 4-22-1994 4-24-1994 3-31-1995 4-1-1995 5-18-1995 5-18-1995 6-12-1996	* * * * * * * * * * * * * * * * * * * *	H A A A A H H H H N7 A A A A A A A A A A A A A A A A A A	W(12) W W W W L W W L W W L W W W W U W W W W	6 6 10 7 12 7 5 4 7 11 0 3 3 20 8 6	5 2 4 1 5 2 10 3 4 1 5 2 2 1 11 4 1
4-6-1991 4-7-1991 4-3-1992 4-4-1992 4-2-1993 4-3-1993 4-21994 4-23-1994 4-23-1994 4-24-1994 3-31-1995 4-1-1995 5-18-1995 6-13-1996	* * * * * * * * * * * * * * * * * * * *	H H A A A A A A A A A A A A A A A A A A	W(12) W W W W L W W L W W L W W W U W W W W W	6 6 10 7 12 7 5 4 7 11 0 3 3 20 8 6	5 2 4 1 5 2 10 3 4 1 5 5 2 2 1 11 4 5 5
4-6-1991 4-7-1991 4-3-1992 4-4-1992 4-2-1993 4-3-1993 4-4-1993 4-22-1994 4-23-1994 4-23-1994 4-24-1994 5-18-1995 4-1-1995 4-1-1995 4-1-1996 4-13-1996 4-13-1996 4-14-1996	* * * * * * * * * * * * * * * * * * * *	H H A A A A A A A A A A A A A A A A A A	W (12)	6 6 10 7 12 7 5 4 7 11 0 3 3 20 8 6	5 2 4 1 5 2 10 3 4 1 5 2 2 1 11 4 1 5 2 2
4-6-1991 4-7-1991 4-3-1992 4-4-1992 4-2-1993 4-3-1993 4-4-1993 4-22-1994 4-23-1994 4-24-1994 3-31-1995 4-1-1995 5-18-1995 4-13-1996 4-13-1996 4-14-1996 5-4-1997	* * * * * * * * * * * * * * * * * * * *	H H A A A A A A A A A A A A A A A A A A	W(12) W W W W L W W L W W L W W W U W W W W W	6 6 10 7 12 7 5 4 7 11 0 3 3 20 8 6 11 7	5 2 4 1 5 2 10 3 4 1 5 5 2 2 1 11 4 5 5
4-6-1991 4-7-1991 4-3-1992 4-4-1992 4-5-1993 4-3-1993 4-2-1994 4-23-1994 4-24-1994 3-31-1995 4-1-1995 5-18-1995 4-12-1996 4-13-1996 4-13-1996 5-4-1997 5-5-1997	* * * * * * * * * * * * * * * * * * * *	H H A A A A A A A A A A A A A A A A A A	W(12) W W W W W L W W W U W W W W W W W W W W	6 6 10 7 12 7 5 4 7 11 0 3 3 20 8 6	5 2 4 1 5 2 10 3 4 1 5 2 2 1 11 4 1 5 2 2 2 2 2 2 2 2 2 2 2 2 2 2 2 2 2 2
4-6-1991 4-7-1991 4-3-1992 4-4-1992 4-2-1993 4-3-1993 4-4-1993 4-22-1994 4-23-1994 4-24-1994 3-31-1995 4-1-1995 5-18-1995 4-13-1996 4-13-1996 4-14-1996 5-4-1997	* * * * * * * * * * * * * * * * * * * *	H H A A A A A A A A A A A A A A A A A A	W(12) W W W W W L W W W U W W W W W W W W W W	6 6 10 7 12 7 5 4 7 7 11 0 3 20 8 6 11 7 7	5 2 4 1 5 2 10 3 4 4 1 5 2 2 1 11 4 2 2 10
4-6-1991 4-7-1991 4-3-1992 4-4-1992 4-2-1993 4-3-1993 4-2-1994 4-23-1994 4-23-1994 4-24-1994 3-31-1995 4-1-1995 4-12-1996 4-13-1996 4-14-1996 5-4-1997 5-6-1997	* * * * * * * * * * * * * * * * * * * *	H H A A A A A A A A A A A A A A A A A A	W(12) W W W W W W L W W W W W W W W W W W W	6 6 10 7 12 7 5 4 7 7 11 0 3 20 8 6 11 7 7 7	5 2 4 1 5 2 10 3 4 1 5 2 2 1 11 4 1 5 5 2 2 10 4
4-6-1991 4-7-1991 4-3-1992 4-4-1992 4-2-1993 4-4-1993 5-18-1993 4-22-1994 4-23-1994 4-24-1994 3-31-1995 4-1-1995 4-13-1996 4-14-1996 5-4-1997 5-5-1997 5-9-1998(1)	* * * * * * * * * * * * * * * * * * * *	H H A A A A A A A A A A A A A A A A A A	W(12) W W W W W W W W W	10 7 12 7 5 4 7 11 0 3 20 8 6 11 7 7 17 11 5	5 2 4 1 5 2 10 3 4 1 5 5 2 2 1 11 4 1 5 5 2 2 10 4 12
4-6-1991 4-7-1991 4-3-1992 4-4-1992 4-2-1993 4-3-1993 4-2-1994 4-23-1994 4-23-1994 4-24-1995 5-18-1995 4-12-1996 4-13-1996 4-14-1996 5-4-1997 5-5-1997 5-9-1998(1) 5-9-1998(1)	* * * * * * * * * * * * * * * * * * * *	H H A A A A A A A A A A A A A A A A A A	W(12) W W W W W W W W W	10 7 12 7 5 4 7 11 0 3 20 8 6 11 7 7 17 11 5 8	5 2 4 1 5 2 10 3 4 4 1 5 5 2 2 1 1 1 4 1 5 5 2 2 10 4 12 1
4-6-1991 4-7-1991 4-3-1992 4-4-1992 4-2-1993 4-3-1993 4-2-1994 4-23-1994 4-24-1994 3-31-1995 4-12-1995 4-12-1996 4-14-1996 5-4-1997 5-9-1998(1) 5-9-1998(1) 5-9-1998 5-10-1998 5-9-1999	* * * * * * * * * * * * * * * * * * * *	H H A A A A A A A A A A A A A A A A A A	W(12) W W W W L W W L W W U W U W W U W W W W	6 6 7 12 7 5 4 7 7 11 0 3 3 20 8 6 11 7 7 7 11 15 9 8 7	5 2 4 1 5 2 10 3 4 1 5 5 2 2 1 11 4 1 5 5 2 2 2 1 10 4 12 1 6 6 4 7
4-6-1991 4-7-1991 4-3-1992 4-4-1992 4-2-1993 4-3-1993 4-2-1994 4-23-1994 4-23-1994 4-24-1995 5-18-1995 4-1-1995 4-1-1996 4-14-1996 5-4-1997 5-9-1998 ⁽¹⁾ 5-9-1998 ⁽²⁾ 5-10-1999 5-10-1999	* * * * * * * * * * * * * * * * * * * *	H H A A A A A H H H H A A A A A N 4 H H H H H H H H H H H H H H H H H H	W(12) W W W W W L W W U W W U W W U W W W W W	6 6 7 12 7 5 4 7 11 0 3 20 8 6 11 7 7 7 17 11 5 9 8 7	5 2 4 1 5 2 2 10 3 4 1 1 5 5 2 2 2 1 10 4 1 2 1 6 6 4 4 7 4
4-6-1991 4-7-1991 4-3-1992 4-4-1992 4-2-1993 4-3-1993 4-4-1993 4-2-1994 4-23-1994 4-24-1994 3-31-1995 4-12-1996 4-13-1996 4-13-1996 4-13-1996 5-4-1997 5-5-1997 5-6-1997 5-9-1998(1) 5-9-1998(2) 5-10-1998 5-10-1999 5-10-1999 5-10-1999 5-11-1999	* * * * * * + * * * * * * * * * * * * *	H H A A A A A A A A A A A A A A A A A A	W(12) W W W W W L W W U W W U W W U W W W W W	6 6 10 7 12 7 5 4 7 11 0 3 3 20 8 6 6 11 7 7 7 17 11 5 9 8 6 7	5 2 4 1 5 2 10 3 4 1 1 5 2 2 1 11 4 1 1 5 5 2 2 10 4 12 1 6 6 4 7 7 4 7
4-6-1991 4-7-1991 4-3-1992 4-4-1992 4-2-1993 4-3-1993 4-4-1993 4-2-1994 4-23-1994 4-24-1994 3-31-1995 4-12-1996 4-13-1996 4-13-1996 4-13-1996 5-4-1997 5-5-1997 5-6-1997 5-9-1998(1) 5-9-1998(2) 5-10-1998 5-10-1998 5-10-1999 5-10-1999 5-10-1999 5-10-1999 5-10-1999 5-10-1999 5-10-1999 5-10-1999 5-10-1999 5-10-1999 5-10-1999 5-10-1999 5-10-1999 5-10-1999 5-10-1999 5-10-1999	* * * * * * * * * * * * * * * * * * * *	H H A A A A H H H A A A A A A H H H A A A A A A H H H A A A A A A A A A A A A A A A A A A A A	W(12) W W W W W U W W W W W U W W W W W W W	6 6 7 10 7 12 7 5 4 7 7 11 0 3 3 3 20 8 6 11 7 7 7 11 5 9 8 7 7 1 1 20 5 5 0	5 2 4 1 5 2 2 1 11 4 1 5 2 2 2 1 10 6 4 7 7 6
4-6-1991 4-7-1991 4-3-1992 4-4-1992 4-4-1993 4-3-1993 4-3-1994 4-23-1994 4-23-1994 4-23-1995 4-1-1995 4-1-1995 4-1-1996 4-13-1996 4-14-1996 5-4-1997 5-9-1998(1) 5-9-1998(1) 5-9-1998(1) 5-9-1998 5-10-1998 5-10-1998 5-10-1999 5-10-1999 5-11-1999 3-31-2000 4-1-2000	* * * * * * * * * * * * * * * * * * * *	H H A A A A H H H H A A A A A A A A A A	W(12) W W W W W W W W W	6 6 10 7 12 7 5 4 7 11 0 3 3 3 20 8 6 11 7 7 11 5 9 8 7 1 12 20 5 5 0 10	5 2 4 1 5 2 10 3 4 1 1 5 5 2 2 1 11 4 1 1 5 6 4 4 7 6 6 2
4-6-1991 4-7-1991 4-3-1992 4-4-1992 4-2-1993 4-3-1993 4-2-1994 4-23-1994 4-24-1994 3-3-1-1995 4-1-1995 4-13-1996 4-14-1996 5-4-1997 5-9-1998(1) 5-9-1998(1) 5-9-1998(1) 5-9-1999 5-10-1999 5-10-1999 5-11-1999 5-11-1999 5-11-1999 5-11-1999 5-11-1999 5-11-1999 5-11-1999 5-11-1999 5-11-1999 5-11-1999 5-11-1999 5-11-1999 5-11-1999 5-11-1999 5-11-1999 5-11-1999 5-11-1999 5-11-1999 5-11-1999 5-11-1999 5-11-1999 5-11-1999 5-11-1999	* * * * * * * * * * * * * * * * * * * *	H H A A A A A H H H A A A A A A A A A A	W(12) W W W W W W W W W	6 6 10 7 12 7 5 4 7 11 0 3 3 20 8 6 11 7 7 11 15 9 8 7 1 1 2 5 5 6 1 1 1 1 2 1 1 2 1 1 1 1 2 1 1 1 1 2 1 1 1 1 1 1 1 1 1 1 1 1 1 1 1 1 1 1 1 1	5 2 4 1 5 2 2 1 11 4 1 1 5 5 2 2 2 1 1 1 6 6 4 7 7 6 6 2 5 5
4-6-1991 4-7-1991 4-3-1992 4-4-1992 4-2-1993 4-3-1993 4-2-1994 4-23-1994 4-23-1994 4-24-1995 5-18-1995 5-18-1995 5-18-1996 4-14-1996 5-4-1997 5-5-1997 5-9-1998(2) 5-10-1998 5-13-1999 5-11-1999 5-11-1999 3-31-2000 4-1-2000	* * * * * * * * * * * * * * * * * * * *	H H A A A A H H H A A A A A H H H H A A A A A H H H H H A A A A A H H H H H A A A A A A H H H H H A A A A A A A A A A A A A A A A A A A A	W(12) W W W W W U W W W W U W W U W W W W W	6 6 7 10 7 12 7 7 5 4 7 7 11 0 3 3 3 20 8 6 11 7 7 7 11 5 9 8 7 7 1 20 5 5 5 0 10 2 6 6	5 2 4 1 5 2 10 3 4 1 1 5 2 2 2 1 11 4 1 5 5 2 2 2 1 10 4 7 6 6 4 7 6 5 5 3
4-6-1991 4-7-1991 4-3-1992 4-4-1992 4-2-1993 4-3-1993 4-4-1993 4-2-1994 4-23-1994 4-23-1994 4-24-1995 5-18-1995 5-18-1995 5-18-1995 5-18-1996 5-4-1997 5-5-1998 5-13-1998 5-13-1998 5-13-1998 5-19-1998 5-19-1998 5-11-1999 5-11-1999 5-11-1999 5-11-1999 4-2-2000 4-2-20000 4-2-20001	* * * * * * + * * * * * * * * * * * * *	H H A A A A H H H A A A A H H H H A A A A H H H H H A A A A H H H H A A A A H H H H A A A A A H H H H A A A A A H H H H A A A A A H H H H A A A A A A A A A A A A A A A A A A A A	W(12) W W W W W W W W W W W W W W W W W W W	6 6 6 10 7 12 7 5 4 4 7 7 11 0 3 3 20 8 6 11 7 7 7 11 5 9 8 7 7 1 1 20 5 5 0 10 2 6 10 10	5 2 4 1 5 2 2 10 3 4 4 1 5 5 2 2 2 1 10 6 4 7 7 6 6 2 5 3 9
4-6-1991 4-7-1991 4-3-1992 4-4-1992 4-4-1993 4-3-1993 4-3-1993 4-22-1994 4-23-1994 4-23-1995 4-12-1995 4-1-1995 4-13-1996 4-13-1996 4-14-1996 5-4-1997 5-9-1998(1) 5-9-1998(1) 5-9-1998(1) 5-9-1998 5-10-1998 5-10-1998 5-10-1998 5-10-1998 5-10-1998 5-10-1998 5-10-1998 5-10-1998 6-13-1998 6-13-1998 6-13-1998 6-13-1998 6-13-1998 6-13-1998 6-13-1998 6-13-1998 6-13-1998 6-13-1998 6-13-1998 6-13-1998 6-13-1998 6-13-1998 6-13-1998 6-13-1998 6-13-1998 6-13-1998 6-13-1998 6-13-1998 6-13-1998 6-13-1998 6-13-1998 6-13-1998 6-13-1998 6-13-1998 6-13-1998 6-13-1998 6-13-1998 6-13-1998	* * * * * * * * * * * * * * * * * * * *	H H A A A A H H H H A A A A H H H H H H	W(12) W W W W W U W W W U W W W U W W W U W W W U U W W W U U W W U U U U U U U U U U U U U U U U U U U U	6 6 6 10 7 12 7 5 4 7 7 11 0 3 3 20 8 6 11 7 7 17 11 5 9 8 7 7 1 1 20 5 5 6 10 0 0	5 2 4 1 5 5 2 2 1 1 1 4 1 5 5 2 2 1 1 1 4 1 5 5 2 2 1 1 1 1 6 6 4 7 7 6 6 2 5 3 3 9 4
4-6-1991 4-7-1991 4-3-1992 4-4-1992 4-4-1993 4-3-1993 4-4-1993 5-18-1993 4-22-1994 4-23-1994 4-24-1994 3-31-1995 4-1-1995 5-18-1995 4-12-1996 4-14-1996 5-4-1997 5-9-1998(1) 5-9-1998(1) 5-9-1998 5-10-1998 5-10-1998 5-11-1999 5-11-1999 5-11-1999 5-11-1999 5-11-1999 5-11-1999 5-11-1999 5-11-1999 5-11-1999 5-11-1999 5-11-1999 5-11-1999 5-11-1999 5-11-1999 5-11-1999 5-11-1999 5-11-1999 5-11-1999 5-11-1999 5-11-1999 5-11-1999 5-11-1999 5-11-1999 5-11-1999 5-11-1999 5-11-1999 5-11-1999 5-11-1999 5-11-1999 5-11-1999 5-11-1999 5-11-1999 5-11-1999 5-11-1999 5-11-1999 5-11-1999 5-11-1999 5-11-1999 5-11-1999 5-11-1999 5-11-1999 5-11-1999 5-11-1999 5-11-1999 5-11-1999 5-11-1999 5-11-1999 5-11-1999 5-11-1999 5-11-1999 5-11-1999 5-11-1999 5-11-1999 5-11-1999 5-11-1999	* * * * * * + * * * * * * * * * * * * *	H H A A A A H H H N A A A A H H H H A A A A	W(12) W W W W W U W W W W W U W W W W W W W	6 6 6 10 7 12 7 5 4 4 7 7 7 11 5 9 8 6 7 1 1 20 5 5 5 10 0 0 7	5 2 4 1 5 5 2 2 1 11 4 1 5 5 2 2 2 1 11 6 4 7 7 6 5 5 3 9 4 6 6
4-6-1991 4-7-1991 4-3-1992 4-4-1992 4-2-1993 4-3-1993 4-2-1994 4-23-1994 4-23-1994 4-24-1994 5-18-1995 4-1-1995 4-1-1995 4-1-1996 4-14-1996 5-4-1997 5-5-1997 5-9-1998(1) 5-9-1998(2) 5-10-1998 5-13-1999 5-10-1999 5-11-1999 5-11-1999 3-31-2000 4-27-2001 4-28-2001 4-29-2001 5-17-2001 4-12-2002	* * * * * * * + * * * * * * * * * * * *	H H A A A A H H H A A A A A H H H H A A A A A H H H H A A A A A A H H H H A A A A A A A A A A A A A A A A A A A A	W(12) W W W W W U W W W W W U W W W W W W W	6 6 7 10 7 12 7 5 4 7 7 7 11 5 9 8 6 7 7 1 1 20 5 5 5 10 0 0 7 7 11 1 1 1 1 1 1 1 1 1 1 1 1 1	5 2 4 1 5 5 2 2 1 11 4 1 5 5 2 2 2 1 12 1 6 4 7 7 6 2 5 5 3 9 4 6 6 7
4-6-1991 4-7-1991 4-3-1992 4-4-1992 4-2-1993 4-3-1993 4-2-1994 4-23-1994 4-23-1994 4-24-1995 5-18-1995 4-12-1996 4-13-1996 4-14-1996 5-4-1997 5-5-1997 5-9-1998(2) 5-10-1998 5-13-1999 5-11-1999 5-11-1999 5-11-1999 5-11-1999 5-11-1999 5-11-1999 5-11-1999 5-11-1999 5-11-1999 5-11-1999 5-11-1999 5-11-1999 5-11-1999 5-11-1999 5-11-1999 5-11-1999 5-11-1999 5-11-1999 5-11-1999 5-11-1999 5-11-1999 5-11-1999 5-11-1999 5-11-1999 5-11-1999 5-11-1999 5-11-1999 5-11-1999 5-11-1999 5-11-1999 5-11-1999 5-11-1999 5-11-1999 5-11-1999 5-11-1999 5-11-1999 5-11-1999 5-11-1999 5-11-1999 5-11-1999 5-11-1999 5-11-1999 5-11-1999 5-11-1999 5-11-1999 5-11-1999 5-11-1999 5-11-1999 5-11-1999 5-11-1999 5-11-1999 5-11-1999 5-11-1999	* * * * * * * + * * * * * * * * * * * *	H H A A A A H H H A A A A H H H H N S A A A A A A A A A A A A A A A A A A	W(12) W W W W W W W W W	6 6 7 12 7 5 4 7 7 11 0 3 3 20 8 6 11 7 7 17 11 5 9 8 7 7 12 20 5 5 0 10 0 0 7 7 11 4	5 2 4 1 5 5 2 2 1 11 4 1 5 5 2 2 1 11 6 4 4 7 7 6 5 5 3 9 4 6 6 7 2
4-6-1991 4-7-1991 4-3-1992 4-4-1992 4-4-1993 4-3-1993 4-3-1993 4-22-1994 4-23-1994 4-23-1995 4-1-1995 4-1-1995 4-1-1995 4-1-1996 4-13-1996 4-13-1996 4-14-1996 5-4-1997 5-9-1998(1) 5-9-1998(1) 5-9-1998(1) 5-9-1998 5-10-1998 5-10-1998 5-10-1999 5-10-1999 5-10-1999 5-10-1999 5-10-1999 4-12-2000 4-2-2000 4-2-2000 4-2-2000 4-2-2000 4-2-2001 4-2-2000 4-2-2001 4-2-2002 4-13-2002 4-13-2002 4-13-2002 4-13-2002 4-13-2002 4-13-2002	* * * * * * * + * * * * * * * * * * * *	H H A A A A H H H N 7 A A A A H H H H A A A A A H H H H H A A A A A A A A A A A A A A A A A A A A	W(12) W W W W W W W W W W W W W W W W W W W	6 6 6 10 7 12 7 5 4 7 7 11 0 3 3 3 20 8 6 11 7 7 11 5 9 8 7 1 1 20 5 5 0 10 0 2 6 6 10 0 7 7 11 4 5 5	5 2 4 1 5 5 2 10 3 4 1 1 5 5 2 2 1 1 1 4 1 5 5 2 2 1 1 1 6 6 4 7 7 6 6 2 5 5 3 9 4 6 6 7 7 2 1 2 1 2
4-6-1991 4-7-1991 4-3-1992 4-4-1992 4-4-1993 4-3-1993 4-2-1994 4-23-1994 4-24-1994 3-31-1995 4-1-1995 4-1-1995 4-1-1996 4-14-1996 5-4-1997 5-9-1998(1) 5-9-1998(1) 5-9-1998(1) 5-9-1998(1) 5-9-1998(1) 5-9-1998(1) 5-9-1998(1) 5-9-1998(1) 5-9-1998(1) 5-9-1998(1) 5-9-1998(1) 5-9-1998(1) 5-9-1998(1) 5-9-1998(1) 5-9-1998(1) 5-9-1998(1) 5-9-1998(1) 5-9-1998(1) 5-10-1998 5-10-1998 5-10-1998 5-10-1998 5-10-1998 5-10-1998 5-10-1998 5-10-1998 5-10-1998 5-10-1998 5-10-1998 5-10-1998 5-10-1998 5-10-1998 5-10-1998 5-10-1998 5-10-1998 5-10-1998 5-10-1998 5-10-1998 5-10-1998 5-10-1999 5-11-1999 5-11-1999 5-11-1999 5-11-1999 5-11-1999 5-11-1999 5-11-1999 5-11-1999 5-11-1999 5-11-1999 5-11-1999 5-11-1999 5-11-1999 5-11-1999 5-11-1999 5-11-1999 5-11-1999 5-11-1999 5-11-1999 5-11-1999 5-11-1999 5-11-1999 5-11-1999 5-11-1999 5-11-1999 5-11-1999 5-11-1999 5-11-1999	* * * * * * * + * * * * * * * + * * * *	H H A A A A H H H N A A A A H H H H A A A A	W(12) W W W W W U W W W U W W U W W W W W W	6 6 6 10 7 12 7 5 4 7 7 11 0 3 3 20 8 6 6 11 7 7 7 17 11 5 9 8 8 7 1 20 5 5 5 10 0 0 0 7 7 11 1 4 5 4	5 2 4 1 5 5 2 2 1 11 4 1 5 5 2 2 2 1 11 6 4 4 7 7 6 6 2 5 3 9 4 6 6 7 7 2 12 9
4-6-1991 4-7-1991 4-3-1992 4-4-1992 4-4-1993 4-3-1993 4-3-1993 4-22-1994 4-23-1994 4-23-1995 4-1-1995 4-1-1995 4-1-1995 4-1-1996 4-13-1996 4-13-1996 4-14-1996 5-4-1997 5-9-1998(1) 5-9-1998(1) 5-9-1998(1) 5-9-1998 5-10-1998 5-10-1998 5-10-1999 5-10-1999 5-10-1999 5-10-1999 5-10-1999 4-12-2000 4-2-2000 4-2-2000 4-2-2000 4-2-2000 4-2-2001 4-2-2000 4-2-2001 4-2-2002 4-13-2002 4-13-2002 4-13-2002 4-13-2002 4-13-2002 4-13-2002	* * * * * * * + * * * * * * * + * * * *	H H A A A A H H H N 7 A A A A H H H H A A A A A H H H H H A A A A A A A A A A A A A A A A A A A A	W(12) W W W W W W W W W W W W W W W W W W W	6 6 6 10 7 12 7 5 4 7 7 11 0 3 3 20 8 6 6 11 7 7 7 17 11 5 9 8 8 7 1 20 5 5 5 10 0 0 0 7 7 11 1 4 5 5 4	5 2 4 1 5 5 2 10 3 4 1 1 5 5 2 2 1 1 1 4 1 5 5 2 2 1 1 1 6 6 4 7 7 6 6 2 5 5 3 9 4 6 6 7 7 2 1 2 1 2

5-22-2003 + N9 L

A W

4-16-2004

6

	IJ					
4 17	0004	*			_	
	-2004	*	A A	L W ⁽¹⁰⁾	0 4	4
	-2004 -2004	+	N9	W	7	6
	-2004		N9		5	6
	-2004	+	Н	L	1	2
	-2005	*	Н	w	9	1
	-2005	*	Н.	w	7	3
	-2006	!	N10	L	0	2
	-2008	*	Н	L	2	8
4-12	-2008	*	Н	L	3	4
4-13	-2008	*	Н	L	4	8
3-6-2	2009	*	Α	W ⁽¹⁰⁾	5	4
3-7-2	2009	*	Α	L	2	5
3-8-2	2009	*	Α	L	8	9
5-23	-2009	+	N4	W ⁽¹¹⁾	4	3
4-23	-2010	*	Н	L	3	5
4-24	-2010	*	Н	W	10	6
4-25	-2010	*	Н	L	3	4
4-1-2	2011	*	Α	L	3	13
4-2-2	2011	*	Α	L	5	9
4-3-2	2011	*	Α	L	4	5
3-9-2	2012	*	Н	L	3	4
3-10	-2012	*	Н	L	3	6
3-11	-2012	*	Н	L ⁽¹¹⁾	5	6
3-30	-2013	*	Α	L	3	10
3-31	-2013	*	Α	L	2	6
4-1-2	2013	*	Α	W ⁽¹¹⁾	5	4
5-24	-2013	+	N4	L ⁽¹⁴⁾	7	12
4-3-2	2015	*	Н	W	5	2
	2015	*	Н	W ⁽¹¹⁾	5	4
	2015	*	Н	L	7	8
	-2015	+	N4	L	3	6
	-2017	*	Α	L	1	5
	-2017	*	Α	L	4	5
	-2017	*	Α	L ⁽¹⁰⁾	2	3
	2019(1)	*	Н	W	3	2
	2019(2)	*	Н	W	17	3
	-2019	*	Н	W	5	4
	-2021	*	Α	L	3	8
	-2021	*	Α	L	4	5
	-2021	*	Α	L	3	5
	-2022	+	N1	L	2	9
	CC regula				^ - A	
	offs; %					CC
	dings; +					! -
	ge World					
	N2 - G					
	i, N.C.; I					
	eigh, N.C					
	enville, S Salem, \					
119 -	Jaielli, \	va.;	INTO	- Omar	ıa, IV	cυ.
	NO	TR	ΕD	AME		
Over	all:		LD		13-	-13
OVCI	a				10	10

NO1	ΓR	E D	AME		
Overall:				13	-13
at Clemson:					6-7
at Doug Kings					
at Notre Dame	e:				6-6
at Neutral:					1-0
ACC Regular-S	Sea	son G	ames	12	-12
ACC Tournam					
NCAA Tournar	ner	nt Gar	nes:		0-1
One-Run Gam	es:				2-2
Extra-Inning G	an	nes:			1-1
Longest CU W	/in	Streal	k:	. 6(201	6-17
Longest UND	Wi	n Stre	eak:	. 5(202	1-22
Biggest CU W	in:			21-4	2018
Biggest UND	Wir	1:		11-3	2014
Date		Site	W-L	CU	Op
5-27-1994	\$	Н	L	1	8
5-9-2014	*	Α	L	1	2
5-10-2014	*	Α	W	8	(
5-11-2014	*	Α	L	3	11
3-14-2015(1)	*	Н	W	6	1
3-14-2015(2)	*	Н	L	6	11
3-15-2015	*	Н	L	1	5
5-19-2016	*	Α	W ⁽¹¹) 2	1
5-20-2016	*	Α	W	11	1
5-21-2016	*	Α	W	6	2
3-10-2017	*	Н	W	4	1
3-11-2017	*	Н	W	6	5
3-12-2017	*	Н	W	4	C
4-7-2018	*	Α	L	2	5
4-8-2018(1)	*	Α	W	6	3
4-8-2018(2)	*	Α	W	5	2
5-23-2018	+	N1	W ⁽⁷⁾	21	4
3-15-2019	*	Н	L	2	9
3-16-2019	*	Н	W	5	1
3-17-2019	*	Н	L ⁽¹⁰⁾	2	4
3-5-2021	*	Н	W	13	7

3-24-1978 * A L

3-6-2021	*	Н	L	1	3
3-7-2021	*	Н	L	2	3
4-8-2022	*	Α	L	1	4
4-9-2022	*	Α	L	1	8
4-10-2022	*	Α	L	3	9
* - ACC regu	lar-se	easor	n gam	e; + A	CC
Tournament.	1 - 2	VCA4	Reg	ional.	N 1

- Durham, N.C.

PRESE	SYTE	RIAI	N	
Overall:			66	
at Clemson:				
at Doug Kingsmat Presbyterian:				
at Neutral:				
One-Run Games				
Extra-Inning Gar				
Longest CU Win				
Longest PRE Wi Biggest CU Win:				
Biggest PRE Wir				
Date	Site	W-L	CU	Op
4-26-1906	N1	W	8	0
3-23-1907 4-12-1907	А Н	W	15	1 0
3-28-1908		W	8 7	
4-30-1910	Α	L	6	8
4-21-1911	Н	W	6	0
4-22-1911	H_	W	6	_2
5-3-1912 5-4-1912	A A	W	5	2
4-18-1913	Н	w	5	1
5-2-1913	Α	W	11	1
4-29-1914	Α	W	7	3
4-30-1914	<u>А</u>	W	6 8	2
4-27-1915 4-28-1915	Н	W	2	2
4-13-1917	A	L(13)	0	1
4-28-1919	Н	L	1	2
4-27-1920	Н	W	6	2
5-8-1920	<u>А</u>	W	5	
4-27-1921 5-7-1921	А	W	8	1
4-3-1922	Н	w	5	0
4-21-1922	Α	W	3	0
4-22-1922	Α	W	8	3
4-9-1923	<u>H</u>	W	17	
4-16-1924 5-8-1924	H N2	L W	4 4	7
4-17-1925	Н	w	3	
4-30-1925	N2	L	2	9
4-13-1926	Н	W ⁽¹⁰		6
4-28-1926 4-15-1927	N2 A	L W	12	<u>5</u> 4
4-13-1927	Ĥ	Ľ	6	7
4-16-1928	Н	W	11	1
4-26-1928	Н	W	6	0
4-24-1929	Н	W ⁽¹⁰		5
5-7-1929 5-1-1930	A A	W L	7	<u>1</u>
4-7-1932	A	W	7	$\frac{3}{1}$
4-21-1932(1)	Н	W	14	5
4-21-1932(2)	Н	W ⁽⁷⁾	14	1
4-22-1932 4-6-1933	H A	W ⁽¹⁰	12 13	11 7
4-7-1933	A	L	3	8
4-25-1933(1)	Н	W	15	11
4-25-1933(2)	Н	W ⁽⁷⁾	3	0
4-9-1934	A	W	15	8
4-25-1934 4-9-1935	H	W	10	2
5-1-1935	Α	W	6	3
4-17-1936	Н	W	10	8
4-28-1936	A	L ⁽⁷⁾	2	6
4-15-1937	A	W	5	4
5-6-1937 4-13-1938	A H	W	5 4	6
4-22-1938	Α	W	15	5
4-22-1939	Н	W	10	7
4-15-1940	Н	W	11	5
4-27-1940 4-5-1941	A H	L	12 10	1 14
4-28-1941	Н	W	22	0
4-20-1942	Α	L ⁽¹⁰⁾	11	12
4-17-1943	Н	W	13	12
4-28-1943	Α	L	4	7
4-13-1945 4-20-1945	A H	L L	7 2	8 12
4-20-1945	Н	Ĺ	6	12

4-19-1946	Н	W	8	5
4-3-1947	Α	W	8	2 2
4-23-1948	Н	W	9	2
5-5-1948	Α	W	2	<u>1</u>
4-1-1949	Α	W	4	3
4-9-1949	Н	L	5	19
4-1-1950	Α	W	15	2
4-11-1950	Н	W ⁽¹	0) 11	10
4-23-2008	N3	W	12	7
3-17-2009	Н	W	8	0
5-18-2010	Н	W	8	2
3-16-2011	N3	L	3	4
4-12-2011	Н	W	7	2
3-28-2012	Н	L	4	8
4-10-2013	Н	W	5	4
2-25-2014	Н	W	4	5
4-1-2015	Н	L	4	5
3-22-2016	Н	W	8	4
4-25-2018	Н	W	14	4
5-7-2019	Н	L	7	8
3-10-2020	Н	W	12	0
4-26-2022	Н	W	12	3
N1 - Greenwoo	d, S.C.	; N2 -	Laure	ens,
S.C.; N3 - Gre	enville,	S.C.		

SOUTH	CAR	OLII	A	
Overall:		18	5-14	3-2
at Clemson:			.102	
at Doug Kingsm				
at South Carolin				
at Neutral:				
ACC Regular-Se				
NCAA Tournam				
One-Run Game				
Extra-Inning Ga			8-1	
Longest CU Wir		······	o-1 12 ⁽¹⁹⁶	1-66)
Longest USC W				3-85)
Biggest CU Wir			. , 18-1	
Biggest USC W		3	3-16 ⁰	1997)
Date	Site	W-L	CU	Ор
5-12-1899	N1	W(8)	21	8
5-12-1900	A	W	5	 4
	A	W	12	4
5-11-1901 4-26-1902	A	W	3	1
3-30-1907		w	4	
4-29-1907		L	2	
	A H	L I		6 4
4-9-1908	<u>п</u>	t	0	-4
5-7-1909			4	
5-8-1909	A	W		2
5-12-1916	N2	L	0	4
5-13-1916	N2	W	7	5
4-2-1917	A	L	1	2
4-3-1917	A	W	18	2
4-16-1917	H	W	4	2
4-17-1917	H	W	6	_3
5-17-1918	Α	W	3	2
5-18-1918	Α	L(12)	2	3
4-25-1919	Н	L	1	2
4-26-1919	Н	W	8	2
5-16-1919	Α	W	4	0
5-17-1919	Α	W	1	0
4-16-1920	Α	W ⁽⁸⁾	14	9
4-17-1920	Α	W	14	5
5-11-1920	Н	W	5	3
5-12-1920	Н	L	5	8
5-5-1921	Н	W	5	0
4-26-1922	Н	W	3	1
5-13-1922	Α	L	4	8
4-17-1924	Н	W	6	0
5-10-1924	Α	W	8	7
4-24-1925	Н	W	6	2
5-2-1925	Α	L	7	8
4-17-1926	Α	L	0	3
4-8-1927	Н	W	4	3
4-13-1927	Α	L ⁽¹¹⁾	8	9
4-13-1928	Н	W	6	0
4-18-1928	Α	T ⁽¹¹⁾	3	3
4-1-1929	Н	L ⁽¹¹⁾	0	2
5-9-1929	Α	L	6	8
4-19-1930(1)	Н	W	4	1
4-19-1930(2)	Н	L	2	9
4-28-1930	Α	L	2	18
4-29-1930	Α	L ⁽¹⁰⁾	3	5
5-2-1931	Α	L	1	10
5-13-1931	Н	W	5	4
5-14-1931	Н	L	1	5
4-15-1932	Α	L	0	4
4-16-1932	Α	W	10	4
4-26-1932(1)	Н	W	13	9

U						
4-	26-1932 ⁽²	2)	н	L ⁽⁷⁾	2	5
5-	12-1932		Н	W	10	9
_	13-1932		Н	W	6	5
	30-1933		Α	L	4	5
	31-1933 17-1933		A	L	0	6
	12-1933		H	L	3 1	<u>4</u> 8
	2-1934		A	L	4	6
_	16-1935		H	W	5	4
5-9	9-1935		Α	L	0	2
	24-1936		Α	W	7	1
_	5-1936		H	L	5	6
	27-1937 8-1937		А Н	L L	3 4	4 5
_	3-1938		- <u></u> -	-	3	12
	10-1938		Α	L	0	3
4-2	27-1939		Н	W	9	7
5-	1-1939		Α	W ⁽¹⁰⁾	7	5
	11-1940		Α	W	7	6
	26-1940		Н.	W	_7	_1
	25-1941		Н	W	3	1
_	8-1941 24-1942		A H	W	3 6	<u>5</u>
	8-1942		А	W	9	5
_	27-1945		H	W	6	4
	4-1945		Α	L	7	11
5-	5-1945		Α	L	0	4
4-3	3-1946		Α	L	1	2
_	18-1946		Н	W	12	2
	11-1947		Α	W	4	1
	12-1947		A	W	17	8
	23-1947 24-1947		H	W	17 10	3 8
_	16-1948			L	4	- 7
	17-1948		н	w	11	2
	21-1948		Α	W	7	2
5-2	22-1948		Α	W	6	5
5-0	6-1949		Н	W ⁽¹¹⁾	6	5
	20-1949		Α	L	2	4
_	21-1949		Α	L	6	7
	5-1950		Α	W	14	5
	6-1950		A	L ₩ ⁽¹¹⁾	2	10
	15-1950 16-1950		H	W	8 18	7 9
_	9-1951		H.	W	8	-6
	10-1951		Н	W	11	1
	11-1951		N3	W	12	4
5-	12-1951		Α	W ⁽⁷⁾	16	5
	4-1952		N3	W	5	2
	5-1952		A	L	4	6
_	9-1952		Н.	W	3	
	13-1953 14-1953		H	W L	13 7	4 9
	8-1953		А	W	2	0
	9-1953		Α	L	4	13
	13-1954	*	Α	W	10	1
	4-1954	*	Н	W	2	0
	30-1955	*	Н	L	3	4
	11-1955	*	Α	L	2	9
	27-1956	*	A	W	5	1
	11-1956 27-1957	*	H A	L L	3	<u>12</u> 4
	14-1957	*	Ĥ	W	10	6
	21-1958	*	H	W	5	3
	9-1958	*	Α	W	9	2
4-3	3-1959	*	Α	W	11	0
	12-1959	*	Н	W	10	1
	23-1960	*	Н	W	12	10
	5-1960	*	A	L	1	
	18-1961 25-1961	*	H A	W	21 3	5 1
	24-1962	*	A	W	5	4
	8-1962	*	Н	w	27	17
	23-1963	*	Н	W	9	2
	14-1963	*	Α	W	5	1
4-2	28-1964	*	Α	W	4	2
	12-1964	*	Н	W	5	3
	4-1965	*	Н	W	18	1
	13-1965 26-1966	*	H	W	9	3 6
	26-1966 19-1966	*	A	W	8	2
_	11-1967	*	A	L	1	4
	18-1967	*	Н	w	8	1
	16-1968	*	Н	W	6	5
5-3	7-1968(1)	*	Α	W ⁽⁷⁾	1	0
	7-1968(2)	*	Α	L ⁽⁷⁾	3	4
	16-1969	*	A	T ⁽¹³⁾	4	4
	6-1969 ⁽¹⁾ 6-1969 ⁽²⁾	*	H	L ⁽⁷⁾ W ⁽⁷⁾	1 7	2

JUI			V		
4-14-1970(1)	*	Α	L ⁽⁷⁾	1	2
4-14-1970(2)	*	Α	W ⁽⁷⁾	2	1
5-5-1970	*	н	W	4	0
4-25-1971	*	Н	W	8	2
5-4-1971	*	Α	W	8	4
4-4-1972		Н	W	8	0
4-5-1972		Α	L	1	2
4-21-1972		N4	W	5	2
4-4-1973		Α	W	4	2
4-10-1973		Н	L	1	3
4-28-1973		N5	W	9	5
3-28-1974		Н	L	0	3
4-16-1975		Α	L	2	6
4-2-1976		Α	W	10	6
4-13-1976		Н	L	3	4
5-22-1976	\$	Α	W	10	4
3-28-1977		Н	L	1	2
4-12-1977(1)		Α	L ⁽⁷⁾	6	7
4-12-1977(2)		Α	L ⁽⁷⁾	2	
4-1-1978		Α	W	10	2
4-2-1978		Α	L	6	10
4-30-1978		H	W	11	4
3-24-1979		Α	W	3	1
3-25-1979		A	L	6	7
4-14-1979		Н	W	1	0
4-15-1979		H	W	6	3
4-15-1980		Н	W	9	3
4-16-1980		Н	W	4	3
5-10-1980		A A	L	1	6
5-11-1980	•		L	1	4
5-24-1980 5-25-1980	\$	H	W W	6	2
4-3-1981	\$	A	L	17	12 6
		A	L	7	12
4-4-1981 4-13-1981		H	W(11)	5	4
4-13-1981		Н	L	2	12
4-11-1982			W	4	1
4-11-1982		Н	L	4	5
5-16-1982		Α	Ĺ	5	11
5-17-1982		Α	Ĺ	1	4
3-4-1983		H	W	8	0
4-26-1983		н.	L ⁽¹⁰⁾	3	8
4-30-1983		Α	w	8	1
5-1-1983		Α	L	3	4
4-26-1985		A	L	2	14
4-27-1985		Α	L	6	11
4-28-1985		Α	L	5	6
5-14-1985		Н	L	6	12
5-15-1985		Н	L	6	8
5-16-1985		Н	L	3	8
4-25-1986		Н	W	16	5
4-26-1986		Н	W	9	5
4-27-1986		Н	L ⁽¹²⁾	4	9
5-3-1986		Α	W	14	11
5-4-1986		Α	L	0	5
5-5-1986		Α	W	7	6
4-20-1987		Н	W	5	3
4-21-1987		Н	W	7	3
5-2-1987		Α	W	5	3
5-3-1987		Α	W	8	7
4-22-1988		Н	w	7	6
4-23-1988		Н	L	7	11
4-24-1988		Н	W	8	5
4-30-1988 5-1-1988		A A	W L	5	2 7
3-1-1989		H	W	6 7	
4-1-1989		н	W	12	6
4-2-1989		Н	W	9	6
4-20-1989		Α	W	5	3
4-21-1989		Α	Ľ	3	8
4-22-1989		A	Ĺ	1	7
3-31-1990	_	N6	W	6	0
4-1-1990		Н	W ⁽¹¹⁾	6	5
4-2-1990		н	W	9	0
4-12-1990		Α	L	2	21
5-6-1990(1)		Α	L	4	5
5-6-1990(2)		Α	L ⁽⁷⁾	3	7
3-22-1991		Α	L	4	12
3-23-1991		Α	L	10	11
3-24-1991		Α	W	5	3
3-28-1991		Н	W ⁽⁷⁾	7	5
4-4-1991		Н	W	10	1
4-25-1991		Н	W	7	6
3-26-1992		Α	L	6	8
4-8-1992		Н	W	5	3
4-21-1992		Н	W	10	9
4-6-1993		Н	W	17	3
4-7-1993		Α	W	9	8

5-12-1993		Α	L	5	8
3-16-1994		Н	L	4	7
4-6-1994		Α	W	7	2
4-13-1994		Α	L ⁽¹⁷⁾	4	5
4-20-1994		H	L	3	4
3-28-1995		A	L	2	4
4-4-1995		Н	W	.7	2
4-12-1995		Н	W	11	1
4-26-1995		A	W	18	6
4-3-1996 4-10-1996		A H	W	4 11	2
4-10-1996		Н	W	8	0
4-17-1996		А	W	7	
4-23-1996 4-2-1997		H	L	3	11
4-2-1997		А	W	15	1
4-9-1997		Н	W	12	9
4-16-1997		А	L	16	38
4-1-1998		A	W	6	4
4-14-1999		A	W	8	7
4-21-1999		Н	w	5	4
4-12-2000		H	Ü	3	- 6
4-19-2000		Α	L(12)	8	9
3-3-2001		H	ī	8	21
3-4-2001		Α	W	7	4
4-18-2001		Α	L	3	9
4-25-2001		Н	Ĺ	1	2
3-2-2002		Α	W	9	7
3-3-2002		н	W ⁽¹⁰⁾	11	10
4-17-2002		Н	L	6	8
4-24-2002		Α	W	4	1
6-19-2002	!	N7	L	4	12
6-21-2002	!	N7	L	2	10
3-1-2003		Н	W	8	0
3-2-2003		Α	L	4	6
4-2-2003		Α	W	4	2
4-9-2003		Н	W	4	2
3-6-2004		Α	L	2	5
3-7-2004		Н	L ⁽¹⁰⁾	7	8
4-7-2004		Н	W	9	4
4-14-2004		Α	W	13	5
3-12-2005		Н	L	3	6
3-13-2005		Α	L	5	6
4-13-2005		Н	W	12	2
4-20-2005		Α	W	7	5
3-4-2006		Α	L	2	6
3-5-2006		Н	W	6	4
4-5-2006		Α	W	3	2
4-12-2006		Н	W	10	5
3-3-2007		Н	L	0	12
3-4-2007		Α	L	2	3
4-18-2007		A	L	2	4
4-25-2007		H	W	14	1.0
3-1-2008		A H	L	1	10
3-2-2008			L	1	5
4-9-2008		А Н	L	1	7 6
4-16-2008 2-28-2009		- H	ᆫ	0	3
4-7-2009		А			7
4-7-2009 4-8-2009		Н	L W	6 7	5
4-22-2009		А	W	12	2
3-5-2010		Н	W	4	3
3-6-2010		N6	L	5	7
3-7-2010		Α	W	19	6
6-25-2010	!	N7	L	1	5
6-26-2010	į	N7	L	3	4
3-4-2011	÷	A	L	3	- 6
3-6-2011		Н	w	10	5
3-8-2011		N6	L	4	5
3-2-2012		N1	L ⁽¹¹⁾	2	3
3-3-2012		Α	L	6	9
3-4-2012		н	W	6	5
6-2-2012	\$	Α	L(12)	4	5
6-3-2012	\$	Α	L	3	4
3-1-2013		Н	L	0	6
3-2-2013		N6	W	6	3
3-3-2013		Α	L	0	8
2-28-2014		Α	L	6	9
3-1-2014		N6	L	2	10
3-2-2014		Н	L	3	5
2-27-2015		Н	W	11	4
2-28-2015		N6	L	1	4
3-2-2015		Α	W	7	0
3-4-2016		A	L	1	8
3-5-2016		N6	W	5	0
3-6-2016		Н.	W	4	1
3-3-2017		H	L W	0	2
3-4-2017		N6	W W ⁽¹¹⁾	8	7
3-5-2017		Α		5	3
3-2-2018		Α	L	2	3

5-6-1969⁽²⁾ * H W⁽⁷⁾ 7

A W 9 8 **H W**⁽¹¹⁾ **8 7**

4-7-1993

4-21-1993

4-10-1987 4-11-1987

4-16-1987 * H

Α

13 11

3-3-2018	N6	W	5	1
3-4-2018	Н	W	8	7
3-1-2019	Н	L	4	5
3-2-2019	N6	W	11	5
3-3-2019	Α	L	3	14
2-28-2020	Α	W	7	1
2-29-2020	N8	L	5	8
3-1-2020	Н	W	5	2
2-27-2021	N6	L(11)	2	3
2-28-2021	Α	L	7	8
5-11-2021	Н	W	7	2
3-4-2022	Α	W	3	2
3-5-2022	N8	W	10	2
3-6-2022	Н	W	5	2
* - ACC regula	ır-seas	on ga	me;	\$ -

NCAA Regional; ! - College World Series; N1 - Charleston, S.C.; N2 - Anderson, S.C.; N3 - Orangeburg, S.C.; N4 - Sumter, S.C.; N5 - Spartanburg, S.C.; N6 - Greenville, S.C.; N7 - Omaha, Neb.; N8 - Columbia, S.C.

UCF

Overall:				5-3		
at Clemson:1-2						
at Doug Kingsmore Stadium: 1-2						
at UCF:3-0						
at Neutral:1-1						
One-Run Games:1-1						
Longest CU W	in Streal	k:	3	2008)		
Longest UCF	Win Stre	ak:	2	2004)		
Biggest CU W	in:		9-1	2008)		
Biggest UCF \	Nin:		5-0	2000)		
D. L.	014	14/ 1	. CU	On		
Date	Site	W-L		Op		
2-7-1998	N1	W	7	<u>6</u>		
2-7-1998	N1	W	7	6		
2-7-1998 1-30-2000	N1 N2	W L	7	6 5		
2-7-1998 1-30-2000 5-7-2004	N1 N2	W L W	7 0 8	5 5		
2-7-1998 1-30-2000 5-7-2004 5-8-2004	N1 N2 H	W L W L	7 0 8 4	5 5 7		
2-7-1998 1-30-2000 5-7-2004 5-8-2004 5-9-2004	N1 N2 H H	W L L L	7 0 8 4 2	5 5 7 3		
2-7-1998 1-30-2000 5-7-2004 5-8-2004 5-9-2004 5-15-2008	N1 N2 H H	W L L L	7 0 8 4 2	5 7 3		
2-7-1998 1-30-2000 5-7-2004 5-8-2004 5-9-2004 5-15-2008 5-16-2008	N1 N2 H H A A	W L L L W W	7 0 8 4 2 9 7 8	5 7 3 1 3 5		
2-7-1998 1-30-2000 5-7-2004 5-8-2004 5-9-2004 5-15-2008 5-16-2008 5-17-2008	N1 N2 H H H A A A	W L L L W W	7 0 8 4 2 9 7 8	5 7 3 1 3 5		

USC UPSTATE

Overall:				6-1
at Clemson:				5-1
at Doug Kingsm	ore St	adium	:	5-1
At Neutral:				1-0
One-Run Game				
Longest CU Win	Streak	: 3(20	009-13,2	21-22)
Longest SCU W	in Stre	ak:	1	2021)
Biggest CU Win	:		22-4	2010)
Biggest SCU W	in:		12-2	2021)
Date		W-L		Op
Date	Site	W-L	CU	Op
Date 3-18-2009	Site H	W-L W	CU 14	Ор 0
Date 3-18-2009 4-21-2010	Site H H	W-L W	CU 14 22	0p 0 4
Date 3-18-2009 4-21-2010 5-14-2013	Site H H H	W-L W W	22 8	0p 0 4 7
Date 3-18-2009 4-21-2010 5-14-2013 3-9-2021	Site H H H	W-L W W L	22 8 2	0p 0 4 7 12
Date 3-18-2009 4-21-2010 5-14-2013 3-9-2021 5-5-2021	H H H H	W-L W W L W	22 8 2 9	0p 0 4 7 12 2

VIRGINIA TECH

			-				
Overall:			49-2	6-2			
at Clemson:29-8-1							
at Doug Kingsmore Stadium: 23-3 $$							
at Virginia Tech	າ:		15-1	5-1			
at Neutral:5-3							
ACC Regular-Season Games:30-6							
ACC Tourname	nt Gam	ies:		0-2			
One-Run Game	es:			7-8			
Extra-Inning G	ames: .		3-	1-1			
Longest CU Wi							
Longest VAT W							
Biggest CU Win: 14-1 ⁽²⁰¹⁹⁾							
Biggest CU Win	n:	1	4-1	2019)			
Biggest CU Win Biggest VAT Win Date	n:		20-6				
Biggest VAT W	n:	2	20-6	1985)			
Biggest VAT Wi	n: Site	2 W-L	20-6° CU	1985) Op			
Biggest VAT Windows Date 4-5-1902	Site N1	W-L W ⁽⁷⁾	20-6° CU 9	1985) Op			
Biggest VAT Wi Date 4-5-1902 4-13-1916	Site N1	W-L W ⁽⁷⁾	20-6° CU 9	0p 0 0			
Date 4-5-1902 4-13-1916 4-14-1916	Site N1 H	W-L W ⁽⁷⁾ W	20-6° CU 9 11 3	0p 0 0 1 4			
Biggest VAT Wi Date 4-5-1902 4-13-1916 4-14-1916 5-1-1916	Site N1 H H	W-L W ⁽⁷⁾ W L L	9 11 3 7	0p 0 1 4 10			
Biggest VAT Wi Date 4-5-1902 4-13-1916 4-14-1916 5-1-1916 4-25-1923	Site N1 H H A	W-L W ⁽⁷⁾ W L L	20-6 ⁰ CU 9 11 3 7	0p 0 1 4 10 12			
Biggest VAT Wind Date 4-5-1902 4-13-1916 4-14-1916 5-1-1916 4-25-1923 5-8-1925	Site N1 H H A	W-L W(7) W L L L	9 11 3 7 4	0p 0 1 4 10 12			

5-24-1954	^	Α		1	7
3-21-1966		H	W	11	<u></u>
3-22-1966		Н	W	9	6
5-16-1967 ⁽¹⁾		A	W ⁽⁷⁾	6	1
5-16-1967(2)		A	L(7)	2	4
3-22-1968	_	- H	L(6)	2	6
			_		
3-23-1968		Н.	W	2	<u>1</u>
3-21-1969		Н	W W ⁽⁷⁾	5	
3-22-1969		Н		5	4
5-14-1969		Α	L	2	3
5-15-1969		A	L	1	8
3-18-1970		N3	W ⁽⁸⁾	5	4
3-19-1970		N3	W ⁽⁷⁾	6	3
5-13-1970		Α	L	5	14
5-14-1970		Α	L	0	1
5-15-1971		Α	W ⁽⁷⁾	6	4
3-17-1972		N3	W	6	4
3-18-1972		N3	L	3	4
5-7-1979		Α	L	8	12
5-3-1980		Н	L	2	4
5-4-1980		Н	W	8	0
3-17-1984		Н	L	3	7
3-18-1984		Н	W	6	2
3-19-1984		Н	W	8	0
3-15-1985		Α	T ⁽⁸⁾	4	4
3-16-1985		Α	L	7	14
3-17-1985		Α	L	6	20
3-8-1996		Н	W	8	4
3-9-1996		Н	W	6	2
3-10-1996		Н	W	4	0
5-8-2005	*	Α	L	7	11
5-9-2005	*	Α	W	7	0
5-10-2005	*	Α	W	6	2
4-28-2006	*	Н	W	11	2
4-29-2006	*	н	W	11	4
4-30-2006	*	Н	W	7	3
4-6-2007	*	A	W	6	3
4-7-2007	*	A	W	8	5
4-8-2007	*	A	W ⁽¹⁰⁾		2
4-25-2008	*	Н	W	13	5
4-26-2008	*	н	W	8	7
4-27-2008	*	н.	w	10	2
4-17-2009	*	A	L	2	_ <u></u>
4-17-2009	*	A	L	3	7
	*	A	W	8	
4-19-2009	*				1
3-19-2010	*	Н	W	3	0
3-20-2010(1)	*	Н	W	5	2
3-20-2010(2)		Н	W	13	8
5-28-2010	+	N2	L	8	9
5-14-2011(1)	*	Α	W	7	2
5-14-2011(2)	*	Α		8	3
5-15-2011	*	A	L	2	3
3-7-2014	*	Н	W	7	6
3-8-2014		Н	W	12	2
3-9-2014	*	H	W	11	4
3-20-2015		Α	W ⁽¹⁰⁾		0
3-21-2015	*	Α	W	15	8
3-22-2015	*	Α	L ⁽¹²⁾	3	4
4-7-2017	*	Н	W	12	1
4-8-2017	*	Н	W	6	3
4-9-2017	*	Н	W	8	3
3-29-2019	*	Α	W	6	4
3-30-2019	*	Α	W	14	1
3-31-2019	*	Α	W	12	9
3-19-2021	*	Н	W	8	2
3-20-2021	*	Н	L	3	11
3-21-2021	*	Н	W	4	2
5-26-2022	+	N4	L	6	18
* - ACC regula	r-se	eason	game	+ - F	ACC
			AA Dis		
play-in game					
Tournament g					
S C - N2 - G	roo	nehoi	n N (- N	3 -

Statesboro, Ga.; N4 - Charlotte, N.C. **WAKE FOREST**

S.C.; N2 - Greensboro, N.C.; N3 -

Overall:142-60-1	
at Clemson:72-23-1	
at Doug Kingsmore Stadium:60-12	
at Wake Forest:55-33	
at Neutral: 15-4	
ACC Regular-Season Games: 124-48-1	
ACC Tournament Games: 13-5	
One-Run Games:35-13	
Extra-Inning Games:11-3	
Longest CU Win Streak: 18(1984-90)	
Longest WFU Win Streak: 6(1921-52,98-99)	
Biggest CU Win: 26-1(2006)	
Biggest WFU Win:20-4(1962)	

Date		Site	W-L	CU	Ор
4-30-1901		Н	W	14	1
4-21-1903		Н	W	18	3
4-25-1913		Н	L	1	6
4-16-1918		H	W L		5
4-21-1921 5-26-1950		N1	L	2	14
5-5-1951		Н	L(10)	8	12
4-7-1952		Н	L	5	12
4-8-1952		Н	L	14	16
4-15-1952	*	A	L	7	11
4-15-1954 4-20-1954	*	A A	W	5 5	3
4-20-1954	*	A	L	4	11
5-6-1955	*	Н	Ĺ	11	15
4-14-1956	*	Н	T ^(4.5)	6	6
5-7-1956	*	Α	L ⁽⁸⁾	0	14
4-13-1957	*	Н	L	6	9
4-23-1957 4-17-1958	*	A 	W	12	<u>6</u> 8
4-17-1958	*	А	L	12	5
4-1-1959	*	H	w	4	3
4-25-1959	*	Α	W	6	5
5-16-1959	^	N2	W	4	2
5-2-1960(1)	*	Н	W	15	5
5-2-1960(2)	*	H	L ⁽⁷⁾	2	3
4-8-1961 5-5-1961	*	А	L L	0 3	5 4
4-20-1962	*	H	W	- 6	4
5-4-1962	*	Α	L	4	20
5-14-1962	%	N3	W	6	0
4-26-1963	*	Α	L	5	14
5-4-1963	*	H	L L ⁽¹¹⁾	8	14
4-25-1964 5-1-1964	*	A H	L(11)	3 0	4 3
4-24-1965	*	- <u>''</u>	w	9	
5-8-1965	*	Α	W	2	0
4-5-1966	*	Н	W	7	3
4-23-1966	*	Α	L	5	6
4-14-1967	*	A	W	8	2
4-6-1968 ⁽¹⁾ 4-6-1968 ⁽²⁾	*	H	W ⁽⁷⁾	11 9	0
5-10-1968	*	А	W ⁽¹⁰⁾		0
4-8-1969(1)	*	A	W ⁽⁷⁾	4	3
4-8-1969(2)	*	Α	L ⁽⁷⁾	0	11
5-9-1969	*	Н	W	7	6
4-4-1970(1)	*	Н	W ⁽⁷⁾	2	1
4-4-1970(2)	*	Н	W ⁽⁷⁾	5	0
5-15-1970 4-3-1971	*	A 	W	9 2	<u>5</u>
5-14-1971	*	А	W	9	1
4-8-1972(1)	*	Н	W ⁽⁷⁾	2	0
4-8-1972(2)	*	Н	W ⁽⁷⁾	4	3
5-5-1972	*	Α	L	8	9
3-27-1973	*	A	W	7	0
4-9-1973 4-20-1973	+	H N4	W	5	3
4-6-1974	*	A	W	7	0
4-20-1974	*	Н	w	12	3
4-19-1975	*	Α	W	7	2
4-20-1975	*	Α	W	6	1
4-26-1975	+	N4	W	15	
3-31-1976(1)		N5 N5	W	7 4	5 2
3-31-1976 ⁽²⁾ 4-23-1976	+	Н	W	2	0
3-19-1977	*	A	W	11	6
3-20-1977	*	Α	W	13	12
4-23-1977	+	Н	L	4	5
4-24-1977	+	Н	L	9	22
3-12-1978 3-13-1978	*	H	W	8 11	1 3
4-24-1978	+	Н	W	7	2
4-8-1979	*	Α	W ⁽¹⁶⁾	8	6
4-9-1979	*	Α	W	13	7
3-14-1980	*	Н	W ⁽¹⁰⁾		4
4-11-1980	*	A	L	4	5
4-22-1980 3-20-1981	+	N6 A	W L	<u>4</u>	<u>0</u> 7
4-5-1981	*	Н	₩ ⁽¹¹⁾		5
4-24-1981	+	N4	W ⁽¹⁰⁾		5
3-14-1982	*	Н	W	13	1
3-26-1983	*	Н	W	8	4
4-16-1983	*	A	L	2	7
4-6-1984	*	A H	W	13	1
4-14-1984 3-23-1985	*	A	W	9	3
3-24-1985	*	A	W	7	4
2 20 1006	*	- 11	VA/	7	1

4-16-1987	*	н	w	13	3
5-13-1987	+	N8	W	11	4
	*		W		-4
4-10-1988		Α		8	
4-16-1988	*	Н	W	11	7
4-17-1988	*	Н	W	8	5
3-19-1989	*	Α	W	11	0
3-20-1989	*	Α	W	6	2
	*				
4-9-1989		Н	W	6	3
3-9-1990	*	Н	W	10	4
3-10-1990	*	Н	L	1	3
3-11-1990	*	н	W	11	8
3-9-1991 ⁽¹⁾	*	Α	L ⁽⁷⁾	10	11
3-9-1991 ⁽²⁾	*	Α	$W^{(7)}$	13	7
3-10-1991	*	Α	W	11	5
5-12-1991	+	N8	W	7	2
3-7-1992(1)	*	Н	W ⁽⁷⁾	7	2
	*				
3-7-1992(2)		Н	W ⁽⁸⁾	2	1
3-8-1992	*	н	W	7	5
3-6-1993(1)	*	Α	L ⁽⁷⁾	1	3
3-6-1993(2)	*	Α	W ⁽⁷⁾	4	1
	*				
3-7-1993		Α	W	8	5
3-4-1994	*	Н	W	5	4
3-5-1994	*	н	W	5	4
3-6-1994	*	н	W	8	6
	*				
3-17-1995		Α	W	10	7
3-18-1995	*	Α	W	4	3
3-19-1995	*	Α	W	10	5
4-5-1996	*	Н	W	9	1
4-6-1996	*				
		Н	W	6	0
4-7-1996	*	Н	L	7	8
3-28-1997	*	Α	L	2	11
3-29-1997	*	Α	W	10	9
	*	Α	W	18	7
3-30-1997					
5-14-1997	+	N9	W	8	6
3-27-1998	*	Н	W	10	2
3-28-1998	*	н	w	6	5
	*				
3-29-1998		H	L	2	8
3-26-1999	*	Α	L	1	5
3-27-1999	*	Α	L	6	11
3-28-1999	*	Α	L	2	10
5-20-1999			Ĺ	3	6
	+	N7			
5-22-1999	+	N7	L	5	9
4-15-2000(1)	*	Н	W ⁽¹²⁾	6	5
4-15-2000(2)	*	н	W	5	4
	*	Н.	Ë	4	6
4-16-2000					
3-23-2001	*	Α	W ⁽¹²⁾	4	1
3-24-2001	*	Α	L	3	12
3-25-2001	*	Α	W	9	1
4-26-2002	*	H	L	2	4
4-27-2002	*	Н	W	5	3
4-28-2002	*	Н	W	4	0
5-25-2002	+	N9	W	8	6
5-15-2003	*	A	W	6	2
	*				
5-16-2003		Α	W	14	3
5-17-2003	*	Α	W	4	3
3-26-2004	*	Н	W	13	6
3-27-2004	*	Н	W	7	4
	*				
3-28-2004		H	W	6	5
5-13-2005	*	Α	W	4	1
5-14-2005	*	Α	W ⁽¹¹⁾	17	14
5-15-2005	*	Α	W	6	5
	*		w		
5-18-2006		Н		26	1
5-19-2006	*	Н	W	6	0
5-20-2006	*	Н	W	7	3
5-24-2006	+	N10	W ⁽⁷⁾	13	1
4-13-2007	*	A	W	6	2
4-14-2007	*	Α	L	5	6
4-15-2007	*	Α	W	5	4
5-25-2007	+	N10	L	2	3
3-8-2008	*	A	L	11	13
	*				
3-9-2008(1)		Α	L	3	5
3-9-2008(2)	*	Α	W	12	11
3-13-2009(1)	*	Н	W	4	1
3-13-2009(2)	*	Н	W	6	1
	*		W		
3-15-2009		H		7	3
5-14-2010	*	Α	L	5	9
5-15-2010	*	Α	W	17	5
		Α	L	2	11
5-16-2010	*		_	-	
5-16-2010	*		14/	2	^
4-22-2011	*	Н	w	2	0
4-22-2011 4-23-2011	* *	H	L	3	9
4-22-2011	*	Н			
4-22-2011 4-23-2011 4-24-2011	* *	H	L	3 10	9 4
4-22-2011 4-23-2011 4-24-2011 5-17-2012	* * *	H H H	W L	3 10 2	9 4 5
4-22-2011 4-23-2011 4-24-2011 5-17-2012 5-18-2012	* * * * *	H H A A	L W L L	3 10 2 1	9 4 5 2
4-22-2011 4-23-2011 4-24-2011 5-17-2012 5-18-2012 5-19-2012	* * * * * *	Н Н А А	L W L L	3 10 2 1 0	9 4 5 2 7
4-22-2011 4-23-2011 4-24-2011 5-17-2012 5-18-2012	* * * * * * *	H H A A	L W L L	3 10 2 1	9 4 5 2
4-22-2011 4-23-2011 4-24-2011 5-17-2012 5-18-2012 5-19-2012	* * * * * *	Н Н А А	L W L L	3 10 2 1 0	9 4 5 2 7
4-22-2011 4-23-2011 4-24-2011 5-17-2012 5-18-2012 5-19-2012 4-12-2013	* * * * * * *	H H A A A	L W L L	3 10 2 1 0 8	9 4 5 2 7 2

4-14-2013	*	Н	W ⁽¹¹⁾	6	4
3-14-2014	*	Α	L	3	4
3-15-2014(1)	*	Α	W	16	6
3-15-2014(2)	*	Α	W	7	4
3-27-2015	*	Н	L	2	8
3-28-2015	*	Н	L	3	7
3-29-2015	*	Н	W	6	2
3-11-2016	*	Α	L	4	6
3-12-2016	*	Α	W	6	5
3-13-2016	*	Α	W	13	8
5-28-2016	+	N7	W	5	4
4-21-2017	*	Н	W	8	7
4-22-2017(1)	*	Н	W	11	0
4-22-2017(2)	*	Н	L	3	8
4-20-2018	*	Α	W	7	5
4-21-2018	*	Α	W	4	3
4-22-2018	*	Α	W	9	4
5-16-2019	*	Н	W	4	3
5-17-2019	*	Н	W	10	9
5-18-2019	*	Н	L	5	14
4-23-2021	*	Н	W	5	2
4-25-2021(1)	*	Н	W	6	4
4-25-2021(2)	*	Н	W	3	2
4-15-2022	*	Α	W	1	0
4-16-2022	*	Α	L ⁽¹⁰⁾	9	12
4-17-2022	*	Α	W	10	8
* - ACC regula	r-s	eason	game;	^ - /	4CC
Playoffs; % -	n	ot co	unted	in /	ACC
standings; + -	AC	C Tou	ırname	nt; ľ	٧1 -
Greensboro, N	I.C	.; N2	- Thon	nasv	ille,
N.C.; N3 - Belr	no	nt, N.	C.; N4	- Ch	apel
Hill, N.C.; N5	- (Colum	bia, S.	C.; 1	۱6 -
Raleigh, N.C.;	N7	- Dui	rham, N	۱.C.;	N8
- Greenville, S.	C.;	N9 -	St. Pet	ersb	urg,
Fla.; N10 - Ja	cks	sonvil	le. Fla.		_

WINTHROP

Overall:			2	5-7
at Clemson:			2	0-6
at Doug Kingsm	ore St	adium	:2	0-6
at Winthrop:				
at Neutral:				
NCAA Tourname				
One-Run Games				
Extra-Inning Gar				
Laurant Oll Win	nes:		1 (198	4-1
Longest CU Win	Strea	K:	1 1 (1)	16 06)
Longest WIN Wi				
Biggest CU Win:			17-1	2006)
Biggest WIN Wir				2003)
Date	Site	W-L		Op
3-14-1981	Α	W	9	5
4-2-1981	Н	W	6	4
3-28-1982	Α	L	6	7
2-24-1983	Н	W	11	2
4-15-1984	Α	W	6	0
4-7-1985	Н	W	13	5
3-9-1986	Н	W	9	4
4-8-1991	Н	W ⁽⁵⁾	5	0
3-3-1992	Н	W	1	0
4-2-1992	N1	W ⁽¹¹	12	11
2-24-1993	Н	W	11	6
5-2-1993	Α	W	17	1
5-27-1995 \$	Н	W	9	5
5-7-1999	Н	W	14	2
4-4-2001	Н.	-ii	4	- 8
4-3-2002	Н.	w	- 6	4
3-4-2003		w	5	4
4-13-2004	-	W	9	5
3-9-2005	-ii	L	2	8
4-18-2006	- H		3	6
2-28-2007	- Н	L W	<u>3</u>	4
		W		-4
4-3-2012	Н.		11	
2-27-2013	H	L ⁽¹¹⁾	2	3
4-2-2014	H	W	4	2
3-3-2015	Н	L	4	5
3-9-2016	Н	W	4	3
3-29-2017	Н	W ⁽¹¹	_	5
2-27-2018	Н	W ⁽¹⁰	9	8
4-23-2019	Н	L	6	8
3-11-2020	Н	W ⁽¹¹	3	2
3-23-2022	Н	W	10	2
3-29-2022	Α	W	9	3
\$ - NCAA Regio	nal; I	۷1 - F	ort N	ЛiII,
S.C.				

Note: Bold denotes a Clemson home game.

3-29-1986 * H W 3-30-1986 * H W 22 2

RECORD BY DATE

0/11/0/11/1					
Day	W-L	Win %	Home	Away	Neutral
28	1-0	1.000			1-0
29	1-0	1.000			1-0
30	0-1	.000			0-1
31					
Totals	2.1	667	0.0	0.0	2.1

JANUARY

		FEBR	UARY		
Day	W-L	Win %	Home	Away	Neutral
1					
2					
3					
4					
5					
6	1-0	1.000			1-0
7	1-0	1.000			1-0
8	1-0	1.000			1-0
9					
10					
11					
12	3-0	1.000	3-0		
13	2-2	.500	2-2		
14	4-1	.800	4-1		
15	8-1	.889	7-1	1-0	
16	10-5	.667	9-3	1-2	
17	8-5	.615	5-4	3-0	0-1
18	15-1	.938	11-1	3-0	1-0
19	10-5	.667	8-3	1-2	1-0
20	14-2	.875	10-0	2-1	2-1
21	13-2	.867	10-0	1-2	2-0
22	14-2	.875	11-0	3-2	
23	20-5	.800	15-0	4-5	1-0
24	20-5	.800	17-2	3-1	0-2
25	25-2	.926	15-1	7-1	3-0
26	21-8	.724	14-2	7-4	0-2
27	16-6	.727	9-2	4-2	3-2
28	21-10	.677	12-4	5-5	4-1
29	4-2	.667	1-0	2-1	1-1
Totals	231-64	.783	163-26	47-28	21-10

	MAROU							
MARCH Day W-L Win % Home Away Neutral								
Day			Home	Away	Neutral 1-1			
1	18-10 19-12-1	.643	14-5 13-4	3-4	2-3			
2		.609		4-5-1				
3	22-11	.667	16-6	4-5	2-0			
4	21-10	.677	16-2	4-8	1-0			
5	26-6	.813	18-4	6-2	2-0			
6	27-7	.794	23-4	4-2	0-1			
_ 7	31-6	.838	28-4	2-2	1-0			
8	24-10	.706	22-4	1-5	1-1			
9	28-8	.778	21-6	6-2	1-0			
10	32-7	.821	28-3	4-4				
11	20-11	.645	19-6	0-4	1-1			
12	27-7	.794	23-2	4-5				
13	25-8	.758	19-5	6-3				
14	27-8	.771	18-3	7-5	2-0			
15	25-14-1	.638	14-8	11-3-1	0-3			
16	19-15	.559	13-3	5-9	1-3			
17	26-16	.619	12-5	11-10	3-1			
18	31-12	.721	14-3	13-8	4-1			
19	33-15	.688	13-3	17-11	3-1			
20	36-17	.679	16-3	17-13	3-1			
21	23-15-1	.603	11-3	11-11-1	1-1			
22	27-20-2	.571	15-7-1	12-11-1	0-2			
23	36-19	.655	21-7	12-12	3-0			
24	30-21-1	.587	22-10-1	8-11				
25	33-23-1	.588	18-13-1	13-10	2-0			
26	34-17-1	.663	25-8-1	7-8	2-1			
27	33-13	.717	22-7	10-5	1-1			
28	31-25-2	.552	24-11-2	6-13	1-1			
29	36-18	.667	28-10	7-7	1-1			
30	34-19	.642	25-10	9-9				
31	41-14	.745	25-4	13-10	3-0			
Totals	875-414-10	.677	596-173-6	237-217-4	42-24			

	APRIL						
Day	W-L	Win %	Home	Away	Neutral		
1	37-21	.638	23-12	14-9			
2	34-23	.596	23-11	10-11	1-1		
3	44-19-2	.692	30-8-1	12-11-1	2-0		
4	41-20	.672	26-9	14-9	1-2		
5	41-23	.641	29-12	11-11	1-0		
6	36-21-1	.629	22-11	14-8-1	0-2		
7	41-23-1	.638	23-10-1	16-13	2-0		
8	46-18	.719	29-7	16-11	1-0		
9	39-20	.661	28-7	11-13			
10	32-30	.516	20-12	12-15	0-3		
11	41-19	.683	26-9	15-9	0-1		


12	37-35	.514	18-15	17-19	2-1
13	34-27	.557	18-11	16-16	
14	43-22-1	.659	16-10-1	27-12	
15	49-24-1	.669	29-6	20-17-1	0-1
16	40-29-1	.579	24-7	16-22-1	
17	37-21	.638	28-6	8-15	1-0
18	34-22-2	.603	20-8	13-11-2	1-3
19	40-18	.690	22-7	17-11	1-0
20	37-23-1	.615	16-8	16-14-1	5-1
21	39-23-1	.627	21-10	14-11-1	4-2
22	37-24	.607	17-6	17-15	3-3
23	32-23	.582	20-12	11-9	1-2
24	37-23-2	.613	23-9-1	8-11-1	6-3
25	40-21-1	.653	26-11	12-10	2-0-1
26	48-21	.696	26-12	18-7	4-2
27	33-25	.569	19-8	11-14	3-3
28	20-22	.476	9-6	10-15	1-1
29	19-18	.514	9-5	9-12	1-1
30	26-17-1	.602	15-9-1	11-6	0-2
Totals	1114-675-15	.622	655-274-5	416-367-9	43-34-1

		N	IAY		
Day	W-L	Win %	Home	Away	Neutral
1	20-21	.488	8-10	11-9	1-2
2	26-13	.667	13-5	13-7	0-1
3	24-16	.600	8-10	16-5	0-1
4	28-17	.622	17-6	7-10	4-1
5	27-22-1	.550	18-8	8-14-1	1-0
6	33-25	.569	18-11	13-14	2-0
7	37-20	.649	21-9	14-11	2-0
8	40-29-1	.579	19-6-1	18-22	3-1
9	43-23	.652	20-7	19-15	4-1
10	29-20	.592	11-6	17-12	1-2
11	40-20-1	.664	17-9	17-11-1	6-0
12	30-20-1	.598	14-6-1	10-11	6-3
13	38-17	.691	18-4	12-11	8-2
14	26-27	.491	8-7	10-17	8-3
15	31-11	.738	6-1	20-7	5-3
16	23-18	.561	5-3	11-9	7-6
17	20-12	.625	6-1	8-7	6-4
18	17-11	.607	6-2	2-5	9-4
19	14-12	.538	4-2	5-5	5-5
20	15-10-1	.596	5-1	4-3	6-6-1
21	15-10	.600	4-1	4-4	7-5
22	14-13	.519	2-4	5-1	7-8
23	9-11	.450	2-2	0-2	7-7
24	9-8	.529	3-0	0-2	6-6
25	12-6	.667	4-0	2-0	6-6
26	14-8	.636	5-0	1-0	8-8
27	8-5	.615	3-1		5-4
28	9-7	.563	3-1	0-1	6-5
29	6-2	.750	1-0	1-0	4-2
30	2-5	.286	0-1		2-4
31	5-6	.455	3-0	0-1	2-5
Totals	664-445-5	.598	272-124-2	248-216-2	144-105-1

JUNE						
Day	W-L	Win %	Home	Away	Neutral	
1	6-4	.600	3-0	0-2	3-2	
2	5-6	.455	4-1	0-2	1-3	
3	10-5	.667	6-2	1-1	3-2	
4	10-2	.833	5-1	1-1	4-0	
5	7-8	.467	2-3	2-1	3-4	
6	2-5	.286	0-1	1-4	1-0	
7	3-2	.600	0-1	1-1	2-0	
8	1-2	.333	1-0	0-1	0-1	
9	5-2	.714	2-0	0-1	3-1	
10	1-1	.500	1-0		0-1	
11	3-1	.750		1-0	2-1	
12	1-2	.333	0-1	0-1	1-0	
13	2-3	.400	1-0	0-1	1-2	
14	5-4	.556	1-0		4-4	
15	0-2	.000			0-2	
16	2-1	.667			2-1	
17						
18	0-1	.000			0-1	
19	0-1	.000			0-1	
20	0-2	.000		0-1	0-1	
21	1-1	.500			1-1	
22	1-0	1.000			1-0	
23						
24						
25	0-1	.000			0-1	
26	0-1	.000			0-1	
Totals	65-57	.533	26-10	7-17	32-30	

Note: Bold denotes 2023 game date.

TO	P WINN	ING PERCENTAGE D	ATES
Rk	Date	W-L	Win %
1.	Feb. 18	15-1	.938
2.	Feb. 25	25-2	.926
3.	Feb. 20	14-2	.875
	Feb. 22	14-2	.875
5.	Feb. 21	13-2	.867
6.	March 7	31-6	.838
7.	June 4	10-2	.833
8.	March 10	32-7	.821
9.	March 5	26-6	.813
10.	Feb. 23	20-5	.800
	Feb. 24	20-5	.800
12.	March 6	27-7	.794
	March 12	27-7	.794
14.	March 9	28-8	.778
15.	March 14	27-8	.771
16.	March 13	25-8	.758
Note	: Minimum 1	0 games; bold denotes 2023 ga	me date.





2022 SEASON NOTES

ACC TOURNAMENT RECAP

- Clemson had an 0-2 record in the ACC Tournament at Charlotte, N.C., with games on May 24 and May 26.
- North Carolina defeated the Tigers 9-2 before Virginia Tech downed Clemson 18-6.
- The Tigers hit .200 with three homers and two doubles.
- The Tiger pitching staff had 23 strikeouts in 17.0 innings pitched.
- Camden Troyer went 2-for-5 with a homer and two RBIs in two games.

QUICK HITS

- A total of 27 of Clemson's 58 games were against teams that played in the 2022 NCAA Tournament.
- Clemson was 29-0 when leading entering the seventh inning, 29-0 when leading entering the eighth and 32-0 when leading entering the ninth.
- Clemson has won 75 games in a row when leading entering the ninth inning dating to its last loss against Duke on April 19, 2019.

SLUGGING TIGERS

- Clemson had a .482 slugging percentage in 2022, its highest mark since 2010 (.488).
- The Tigers totaled 100 home runs in 58 games, good for 1.7 homers per game, the second-highest mark in school history (1962, 2.0).
- · Clemson's 100 home runs were third most in a season in Tiger history.
- The long balls were a big reason Clemson averaged 7.6 runs per game, its highest figure since 2010.
- In the last 24 games, Clemson totaled 55 homers and a .538 slugging percentage.
- Clemson hit a season-high six homers at No. 10 Louisville on May 1. The Tigers hit exactly five homers in five other games.
- Clemson hit a home run in 43 of the 58 games. The Tigers were 6-9 in games in which they did not hit a
- Clemson hit a home run in 13 of the last 15 games and 21 of the last 24 games.
- Max Wagner led the team with 27 home runs, including 17 long balls and a 1.000 slugging percentage in the last 24 games.

FIELDING AT A HIGH LEVEL

- · Clemson committed just 57 errors in 58 games in 2022, good for a .973 fielding percentage.
- The .973 fielding percentage was third highest in a season in Tiger history.
- Nine of the 57 errors were committed by pitchers, meaning non-pitchers combined to commit just 48
- The predominant infield trio of Max Wagner (3B), Benjamin Blackwell (SS) and Blake Wright (2B) combined to commit just 26 errors.
- Clemson was 29-16 when committing less than two errors and 16-7 when not committing an error.
- The Tiger defense had 41 double plays.

TIGERS OPENED SEASON 14-0

- Clemson began the 2022 season by winning each of its first 14 games before falling at home to Northeastern 5-3 on March 13.
- It was Clemson's third-best start to a season, trailing only the 26-0 start in 1977 and 17-0 start in 1992.
- Clemson won its last game of the 2021 season, meaning it had a 15-game winning streak.
- The 15-game winning streak was tied for sixth longest in school history and was Clemson's longest since winning 17 games in a row in 2006.
- During the 14-0 stretch to start the season, Clemson allowed more than four runs only twice, five runs in a game and six runs in a game.
- · Clemson hit .302 with a .472 slugging percentage, .434 on-base percentage and .979 fielding percentage during the 14-0 stretch.

average during the 14-0 stretch, as the Tigers outscored their opponents 131-39.

TIGERS 5-0 VS. SEC TEAMS

- Clemson swept South Carolina in three games at three different sites by a combined score of 18-6.
- The Tigers rallied late to win 3-2 at Founders Park on March 4, then downed the Gamecocks 10-2 at Segra Park on March 5.
- Clemson completed the sweep with a 5-2 victory at Doug Kingsmore Stadium on March 6 in front of a Tiger-record crowd of 6,636.
- It marked Clemson's first sweep of the season series of three or more games against South Carolina since 1996, when Clemson swept 4-0.
- Head Coach Monte Lee improved to 13-8 against South Carolina as Clemson's head coach (2016-22).
- Bryar Hawkins won the Bob Bradley Award as Clemson's series MVP, as he hit the go-ahead, run-scoring single in the ninth inning on March 4.
- With its two-game season sweep of No. 10 Georgia by a combined score of 12-7, Clemson improved to 5-0 against SEC teams in 2022.
- Clemson was a combined 5-0 against South Carolina and Georgia by a combined score of 30-13.

THREE TIGERS NAMED ALL-ACC

- Max Wagner (3B) earned First-Team All-ACC honors, while Mack Anglin (SP) and Blake Wright (2B) were Second-Team All-ACC selections.
- It was the first time each was honored with an All-ACC

ALL-ACC ACADEMIC TIGERS

- Five Tigers were selected to the All-ACC Academic Team, tied for fifth most in the ACC.
- Mack Anglin was named to the team for the second time.
- Ryan Ammons, Benjamin Blackwell, Max Wagner and Blake Wright were first-time selections.
- To be eligible, a student-athlete must record a 3.0 GPA the previous semester and maintain a 3.0 cumulative GPA during his academic career.

TIGERS RECOGNIZED FOR APR SCORE

- Baseball was one of the Tiger programs in the top-10 percent of their sport in the eligibility, graduation and retention metric (2020-21).
- The APR numbers are four-year averages, which take into account the four most-recent academic years (2017-21) recorded by the NCAA.
- It was the sixth year in a row (2015-16, 2016-17, 2017-18, 2018-19, 2019-20, 2020-21) the program was lauded by the NCAA for its APR.

THREE TIGERS PICKED IN MLB DRAFT

- Three Tigers were selected in the 2022 MLB draft.
- Max Wagner (second round) was picked by the Baltimore Orioles on the first day of the draft.
- Mack Anglin (seventh round) was chosen by the Kansas City Royals on the second day of the draft.
- Geoffrey Gilbert (13th round) was picked by the New York Yankees on the third day of the draft.
- Monte Lee had 34 players drafted in his seven seasons as head coach at Clemson.
- Four of those 34 players were drafted twice, meaning a Tiger was drafted 38 times in Lee's tenure at Clemson.
- The 38 draft picks tied for 13th most in the nation and tied for third most in the ACC from 2016-22.
- Six more Tigers signed a free-agent contract as well.

2022 TIGER DRAFTEES

#	Player	Pos.	CI.	Rd	Pick	Team
29	Max Wagner	INF	So.	2	42	Orioles
32	Mack Anglin	RHP	*So.	7	205	Royals
23	Geoffrey Gilbert	LHP	*So.	13	400	Yankees

AMMONS CLOSED THE DEAL

- · Sophomore lefthander Ryan Ammons emerged as Clemson's closer in 2022 after pitching a combined 4.1 innings his first two seasons.
- He was 1-2 with a team-high eight saves, 4.61 ERA and 40 strikeouts in 27.1 innings pitched over 25 relief appearances.
- He held opponents to a .200 batting average.
- In the ninth inning, he allowed eight hits (.151 opponents' batting average), four runs (2.35 ERA) and two walks with 25 strikeouts.
- In his career, he is 1-2 with a 4.55 ERA and 49 strikeouts against 20 walks in 31.2 innings pitched over 34 relief appearances.
- He has a career .205 opponents' batting average.
- He has a 13.93 strikeouts-per-nine-innings-pitched mark in his career.

ANGLIN ANGLED IN THIRD SEASON

- Sophomore righthander Mack Anglin, who was in his third season at Clemson, was Clemson's Friday starter
- He was 6-6 with a 4.48 ERA, .227 opponents' batting average and 78 strikeouts in 76.1 innings pitched over 15 starts
- He pitched 5.0 hitless and scoreless innings against Indiana, then pitched 5.0 scoreless innings of one-hit ball versus Hartford.
- He pitched 5.0 scoreless innings of three-hit ball with eight strikeouts to earn the win against No. 22 NC State
- He pitched 6.0 scoreless innings of four-hit ball with six strikeouts in Clemson's 1-0 win over No. 23 Wake Forest on April 15.
- In his career, he was 8-13 with a 4.64 ERA and 164 strikeouts against 96 walks in 139.2 innings pitched over 32 appearances (26 starts).
- He had a career .235 opponents' batting average.
- He had a 10.57 strikeouts-per-nine-innings-pitched mark in his career, fifth highest in Clemson history.

BLACKWELL TRANSFERRED SUCCESS

- · Junior infielder Benjamin Blackwell was in his first season at Clemson after graduating from Dayton in
- He began as the No. 9 hitter in the lineup for the first quarter of the season, but batted in the leadoff spot for the rest of the season.
- He hit .327 with three homers, a triple, 10 doubles, 33 RBIs, 52 runs, a .428 on-base percentage and four steals in 58 games.
- He had a solid .951 fielding percentage as the starting shortstop, committing only 11 errors.
- He committed only five errors in the last 43 games and four errors in the last 34 games.
- He was the only Tiger to start every game at the same position (shortstop) in 2022.
- He hit .331 with a homer, eight doubles, 12 RBIs and 24 runs in 29 ACC regular-season games.
- He hit a team-high .391 with runners on base and team-high .429 with runners in scoring position.
- He had a 10-game hitting streak from March to April.
- He was 8-for-12 (667) with three runs, three walks and a .733 on-base percentage in three games against No. 22 NC State from April 1-3.

INGLE PROVIDED SPARK

- Sophomore utility player Cooper Ingle made a name for himself in 2022 as one of the team's best hitters after being a reserve in 2021.
- He hit .351 with eight homers, 13 doubles, 44 RBIs, 52 runs, 38 walks and a .449 on-base percentage in 54 games in 2022.
- He started at five positions, including 22 at catcher, 15 as the DH, nine in left field, six in right field and two at second base.
- . He only struck out 29 times in 211 at-bats.

2022 SEASON NOTES

- He threw out 12 of 31 basestealers.
- He hit safely in each of the first 14 games of the season.
- He reached base via a hit, walk or hit-by-pitch in 50 of his 54 games in 2022 and had a 22-game on-base streak.
- He suffered an arm injury against College of Charleston at Columbia, S.C. on May 10 and missed the next four games.
- In his career, he is hitting .330 with 13 doubles, eight homers, 47 RBIs, 52 runs and a .433 on-base percentage in 64 games (58 starts).

LINDLEY A STOPPER OUT OF BULLPEN

- Junior righthander Jackson Lindley emerged as one of the team's most reliable relievers in 2022 after he struggled in 2021.
- He was 6-0 with one save, a 4.28 ERA, .242 opponents' batting average and 40 strikeouts against 19 walks in 40.0 innings pitched in 2022.
- He led the team in appearances (31), all out of the bullpen.
- His 31 relief appearances and 31 appearances both tied for sixth most in a season in Clemson history.
- His six wins against no losses were the most without a loss in a season by a Tiger since 2006.
- He was 2-0 with one save, a 3.60 ERA, .244 opponents' batting average and 21 strikeouts in 20.0 innings pitched in ACC regular-season games.
- He only allowed nine earned runs in 33.0 innings pitched after the fourth inning, good for a 2.45 ERA.
- In his career, he is 9-0 with a save, 4.87 ERA and 65 strikeouts against 32 walks in 81.1 innings pitched over 49 outings (eight starts).

WAGNER MAXIMIZED HIS GAME

- Sophomore Max Wagner emerged in 2022 to become one of the nation's top hitters.
- He hit .369 with 27 homers, a triple, 15 doubles, 76 RBIs, 66 runs, a .496 on-base percentage and two steals in 58 games (54 starts).
- \bullet He was one of five finalists for the Dick Howser Trophy.
- He was one of 31 semifinalists for the Golden Spikes Award.
- He led the team in batting average, runs, doubles, homers, extra-base hits (43), RBIs, slugging % (.852), walks (45) and on-base %.
- He hit a home run every 7.5 at-bats in 2022, the best mark in Clemson history.
- His 27 home runs tied for most in a season in Tiger history and tied for third most in ACC history.
- His .852 slugging percentage was second in a season in Tiger history.
- His 43 extra-base hits tied for fifth most in a season in Tiger history.
- He had five two-homer games.
- He reached base via a hit, walk or hit-by-pitch in each of the last 42 games.
- He reached base via a hit, walk or hit-by-pitch in all 29 ACC regular-season games.
- \bullet He had a 12-game hitting streak from April to May.
- He had an 18-game run streak from April to May.
- In the last 24 games, he was 36-for-92 (.391) with 17 homers, five doubles, 43 RBIs, 34 runs and a 1.000 slugging percentage.
- He hit two homers at No. 6 Notre Dame on April 10.
- He hit a home run in five consecutive games from April 17-23 to tie a school record, as he hit seven homers during that stretch.
- He hit two homers against No. 9 Florida State in backto-back games, totaling four homers in the series.
- He went 3-for-5 with two homers and six RBIs in Clemson's 17-4 win over No. 22 Wofford on April 27.
- He went 4-for-5 with two homers, five RBIs and three runs at No. 10 Louisville on May 1.
- He earned ACC Player-of-the-Week honors and national player-of-the-week honors by Collegiate Baseball and NCBWA in late April.

- He totaled six homers, one double, 10 RBIs and eight runs in five games to earn the weekly honors.
- He earned ACC Player-of-the-Week honors and national player-of-the-week honors by Collegiate Baseball in early May.
- He became the first Tiger since 2012 (Richie Shaffer) to earn ACC weekly honors in back-to-back weeks.
- In his career, he hit .324 with 20 doubles, a triple, 29 homers, 85 RBIs and a .445 on-base percentage in 93 games (76 starts).
- He had a .704 slugging percentage in his career, second highest in Tiger history.

WAGNER ACC PLAYER-OF-THE-YEAR

- Max Wagner was named ACC Player-of-the-Year in a vote by the league head coaches.
- He became the 14th Tiger to earn ACC Player-of-the-Year honors and the first since Seth Beer in 2016.
- He also was named District IV co-player-of-the-year by NCBWA.

WAGNER NAMED ALL-AMERICAN

- Sophomore Max Wagner was named a unanimous firstteam All-American.
- He earned first-team All-America honors by ABCA, Baseball America, Collegiate Baseball, D1Baseball, NCBWA and Perfect Game.
- He became the 64th All-American in history and the 29th first-team All-American.

WRIGHT STUFF

- Sophomore infielder Blake Wright made occasional starts in 2022 until he exploded at the plate in early April.
- He hit .349 with 11 homers, nine doubles, 40 RBIs, 30 runs and a .397 on-base percentage in 44 games (39 starts) in 2022.
- He had a .981 fielding percentage at second base, committing only three errors in 158 chances.
- He hit a team-high .370 with seven homers, four doubles, 21 RBIs and 17 runs in 24 ACC regular-season games
- After starting the year 5-for-29 (.172) in his first 12 games, he was 53-for-137 (.387) with eight homers and 35 RBIs in his last 32 games.
- He had a 13-game RBI streak from April to May.
- \bullet He had a 14-game hitting streak from April to May.
- He hit safely in 23 of his last 25 games and 30 of his last 33 games.
- In his career, he is hitting .317 with 10 doubles, 12 homers, 45 RBIs, 33 runs and a .372 on-base percentage in 56 games (49 starts).

EIGHT TIGERS IN THE MAJORS IN 2022

- Jeremy Beasley, Seth Beer, Steven Duggar, Dominic Leone, Brad Miller, Spencer Strider and Eli White have all played in an MLB game in 2022.
- Chris Okey is the lone former Tiger to make his MLB debut in 2022.
- Every Tiger team from 1974 to 2020 had at least one future major leaguer on its roster.
- Clemson has had at least one former Tiger play in an MLB game each of the last 67 years (streak started in 1956).
- Clemson has had multiple former Tigers play in an MLB game each of the last 49 years (streak started in

FORMER TIGERS IN THE MAJOR LEAGUES IN 2022

Player	Pos.	CU Years	leam	MLB Years
Jeremy Beasley	RHP	2017	Blue Jays	2020-22
Seth Beer	1B	2016-18	Diamondbacks	2021,22
Steven Duggar	OF	2013-15	Giants	2018-22
Dominic Leone	RHP	2010-12	Giants	2014-22
Brad Miller	INF	2009-11	Rangers	2013-22
Chris Okey	С	2014-16	Reds	2022
Spencer Strider	RHP	2018-20	Braves	2021,22
Eli White	OF	2014-16	Rangers	2020-22

TIGER TIDBITS

CLEMSON'S RECORD	
In All Games	35-23
In Home Games	26-8
In Away Games	6-12
In Neutral Games	3-3
In All ACC Regular-Season Games	13-16
In Home ACC Regular-Season Games	10-5
In Away ACC Regular-Season Games	3-11
In All Non-ACC Regular-Season Games	22-5
In Home Non-ACC Regular-Season Games	16-3
In Away Non-ACC Regular-Season Games	3-1
In Neutral Non-ACC Regular-Season Games	3-1
In ACC Tournament Games	0-2
In February	7-C
In March	10-7
In April	11-9
In May	7-7
On Monday	0-0
On Tuesday	7-5
On Wednesday	4-0
On Thursday	1-1
On Friday	9-6
On Saturday	7-6
On Sunday	7-5
After a Loss	10-12
Against Top-25 Teams	13-15
Against Top-10 Teams	5-10
Against Top-5 Teams	0-1
In Day Games	21-13
In Night Games	14-10
Against Lefty Starters	5-7
Against Righty Starters	30-16
In 1-Run Games	5-1
In 2-Run Games	3-4
In 3-Run Games	5-7
When Scoring First	23-7
When Scoring in the 1st Inning	16-6
When Leading at the End of 6 Innings	29-0
When Trailing at the End of 6 Innings	4-21
When Tied at the End of 6 Innings	2-2
When Leading at the End of 7 Innings	29-0
When Trailing at the End of 7 Innings	2-23
When Tied at the End of 7 Innings	4-0
When Leading at the End of 8 Innings	32-0
When Trailing at the End of 8 Innings	0-23
When Tied at the End of 8 Innings	3-0
In Extra Innings	1-1
When Scoring 5 or More Runs	30-9
When Allowing Less Than 5 Runs	29-3
When Out-Hitting Opponents	26-5
When Clemson Hit a Home Run	29-14
When Clemson Committed 0 or 1 Error	29-16
In the Last 10 Games	4-6
On Grass Infields	33-14
On Artificial Surface Infields	2-9
	_

INNING-BY-INNING SCORING

 Team
 1
 2
 3
 4
 5
 6
 7
 8
 9
 Ex.

 Clemson
 44
 52
 50
 58
 55
 49
 45
 63
 23
 1

 Opponents
 45
 47
 38
 42
 37
 30
 37
 26
 15
 3

TIGER MULTIPLE HIT GAME LEADERS

#	Player	2	3	4	5+	Total
12	Cooper Ingle	17	6			23
29	Max Wagner	13	5	3		21
8	Blake Wright	18	2	1		21
4	Benjamin Blackwell	11	8	1		20
1	Tyler Corbitt	13	1	1		15
10	Bryar Hawkins	11	3			14
31	Caden Grice	8	5			13
3	Dylan Brewer	5	3			8
11	Chad Fairey	4	1			5
16	Will Taylor	5				5
	Totals	115	35	6	0	156

TIGER MULTIPLE RBI GAME LEADERS

#	Player	2	3	4	5+	Total
29	Max Wagner	12	2	2	4	20
10	Bryar Hawkins	6	5	1		12
12	Cooper Ingle	8	3		1	12
1	Tyler Corbitt	6	3	2		11
8	Blake Wright	9	1		1	11
31	Caden Grice	4	5		1	10
4	Benjamin Blackwell	6		1	1	8
3	Dylan Brewer	3	3			6
	Totals	65	23	7	9	104

2023 MEDIA GUIDE

2022 OVERALL STATS

#	Player	Avg	GP-GS	AB	R	Н	2B	3B	HR	RBI	ТВ	SIg%	ВВ	HP	SO	GDP	OB%	SF	SH	SB-SBA
29	Max Wagner	.369	58-54	203	66	75	15	1	27	76	173	.852	45	8	51	5	.496	2	1	2-3
12	Cooper Ingle	.351	54-54	211	52	74	13	0	8	44	111	.526	38	3	29	4	.449	4	0	1-1
8	Blake Wright	.349	44-39	166	30	58	9	0	11	40	100	.602	14	1	23	4	.397	3	1	0-1
4	Benjamin Blackwell	.327	58-58	223	52	73	10	1	3	33	94	.422	32	10	51	3	.428	4	1	4-5
1	Tyler Corbitt	.290	53-51	200	39	58	7	1	11	40	100	.500	12	4	44	1	.336	4	3	6-6
31	Caden Grice	.244	58-58	225	45	55	11	0	12	40	102	.453	36	5	97	2	.360	1	0	6-7
10	Bryar Hawkins	.242	58-58	207	38	50	8	1	9	43	87	.420	33	8	67	4	.361	4	0	2-2
3	Dylan Brewer	.208	46-39	154	29	32	8	0	4	24	52	.338	16	4	43	2	.295	2	2	7-8
								(Others											
24	Mac Starbuck	.500	11-1	8	4	4	0	1	0	2	6	.750	1	1	3	0	.600	0	0	0-0
5	Gavin Abrams	.333	2-0	3	0	1	0	0	0	2	1	.333	0	0	2	0	.333	0	0	0-0
16	Will Taylor	.260	13-13	50	14	13	0	0	1	4	16	.320	9	3	11	0	.397	1	0	1-1
11	Chad Fairey	.235	33-26	85	16	20	3	0	1	17	26	.306	20	3	29	1	.398	0	2	1-1
15	Reed Garris	.231	7-4	13	5	3	0	0	1	3	6	.462	2	2	4	1	.412	0	0	0-0
21	J.D. Brock	.220	27-12	41	9	9	2	0	0	0	11	.268	9	2	19	1	.385	0	0	0-1
9	Jonathan French	.217	44-37	138	26	30	5	0	8	22	59	.428	20	4	48	1	.333	0	2	0-0
43	Camden Troyer	.184	18-8	38	7	7	1	1	2	11	16	.421	5	2	7	2	.304	1	0	1-1
20	Spencer Rich	.167	12-2	12	2	2	1	0	0	0	3	.250	0	0	6	1	.167	0	0	1-1
13	David Lewis	.138	17-5	29	5	4	1	0	2	2	11	.379	3	2	14	1	.265	0	0	0-0
17	Billy Amick	.105	9-3	19	1	2	0	0	0	0	2	.105	0	0	11	0	.105	0	0	0-0
	CLEMSON	.281	58-58	2025	440	570	94	6	100	403	976	.482	295	62	559	33	.385	26	12	32-38
	OPPONENTS	.256	58-58	1965	320	503	97	8	62	291	802	.408	240	65	515	36	.353	22	14	55-78
LOB	Toom (499) Opp (454)	DDs turned	Toom (41)	Onn (27)	CI Too	m (0) 0r	on (1) I	IDD T	om (0)	Inglo 2	Mognor 2	Drower	1 Enirov	1 Ero	noh 1	Crico 1	Onn (2)			

.OB - Team (488), Opp (454). DPs turned - Team (41), Opp (37). CI - Team (0), Opp (1). IBB - Team (9), Ingle 3, Wagner 2, Brewer 1, Fairey 1, French 1, Grice 1, Opp (2).

#	Player	ERA	W-L	APP	GS	CG	SHO/CBO	SV	IP	Н	R	*ER	BB	SO	AB	O/BA	WP	HBP	BK
32	Mack Anglin	4.48	6-6	15	15	0	0/2	0	76.1	63	44	38	52	78	278	.227	9	7	0
								Othe	ers										
22	Ricky Williams	2.95	2-0	9	3	0	0/0	0	21.1	18	9	7	13	12	81	.222	3	4	0
31	Caden Grice	3.00	2-0	7	0	0	0/0	0	6.0	4	3	2	7	7	21	.190	1	0	0
26	Casey Tallent	3.86	1-0	15	1	0	0/0	0	23.1	21	12	10	12	22	86	.244	1	3	0
36	Ty Olenchuk	4.11	2-0	23	0	0	0/1	0	30.2	34	18	14	9	28	123	.276	2	0	0
25	Jackson Lindley	4.28	6-0	31	0	0	0/1	1	40.0	37	23	19	19	40	153	.242	3	6	0
42	Ryan Ammons	4.61	1-2	25	0	0	0/1	8	27.1	20	15	14	14	40	100	.200	3	3	0
41	Alex Edmondson	4.66	2-0	11	0	0	0/1	0	9.2	8	5	5	9	17	36	.222	5	4	0
30	Billy Barlow	4.84	2-4	17	15	0	0/2	0	57.2	55	40	31	22	57	224	.246	5	7	0
51	Rocco Reid	4.85	0-0	12	0	0	0/0	0	13.0	13	7	7	6	10	47	.277	2	2	0
39	P.J. Labriola	5.06	0-0	16	0	0	0/0	0	10.2	15	9	6	5	16	47	.319	2	2	0
56	Austin Gordon	5.14	1-0	17	0	0	0/0	2	28.0	25	19	16	9	31	109	.229	1	2	0
23	Geoffrey Gilbert	5.20	5-2	19	5	0	0/1	0	45.0	43	27	26	17	56	173	.249	3	5	0
35	Jay Dill	5.45	2-2	28	1	0	0/0	1	38.0	36	26	23	19	41	140	.257	7	8	1
44	Nick Clayton	5.97	0-1	12	9	0	0/0	0	31.2	40	25	21	15	23	133	.301	6	4	0
37	Nick Hoffmann	6.40	3-6	18	9	0	0/0	0	52.0	71	38	37	12	37	214	.332	0	8	0
	CLEMSON	4.86	35-23	58	58	0	3/3	12	510.2	503	320	276	240	515	1965	.256	53	65	1
	OPPONENTS	6.80	23-35	58	58	0	1/1	10	497.2	570	440	376	295	559	2025	.281	75	62	4

PB - Team (12), French 7, Ingle 5, Opp (20). Pickoffs - Team (4), Anglin 1, Dill 1, Hoffmann 1, Ingle 1, Opp (4). IBB - Team (2), Ammons 1, Labriola 1, Opp (9). * - Clemson had no team unearned runs

Note: **Bold** denotes returning player.

								FIEL
#	Player	GP-GS	С	PO	Α	Е	Fld %	DP
15	Reed Garris	7-4	53	50	3	0	1.000	0
11	Chad Fairey	33-26	26	26	0	0	1.000	0
21	J.D. Brock	27-12	20	19	1	0	1.000	0
32	Mack Anglin	15-15	17	6	11	0	1.000	0
24	Mac Starbuck	11-1	15	8	7	0	1.000	4
44	Nick Clayton	12-9	11	1	10	0	1.000	0
25	Jackson Lindley	31-0	9	3	6	0	1.000	1
36	Ty Olenchuk	23-0	6	3	3	0	1.000	0
22	Ricky Williams	9-3	6	3	3	0	1.000	0
42	Ryan Ammons	25-0	4	2	2	0	1.000	0
13	David Lewis	17-5	3	3	0	0	1.000	1
20	Spencer Rich	12-2	3	3	0	0	1.000	0
39	P.J. Labriola	16-0	2	1	1	0	1.000	0
41	Alex Edmondson	11-0	1	0	1	0	1.000	0
26	Casey Tallent	15-1	1	0	1	0	1.000	0
10	Bryar Hawkins	58-58	455	420	31	4	.991	36
12	Cooper Ingle	54-54	243	207	33	3	.988	2
9	Jonathan French	44-37	311	283	24	4	.987	1
8	Blake Wright	44-39	158	69	86	3	.981	23

וע	JING													
_	3	Dylan Brewer	46-39	85	83	0	2	.976	0					
_	31	Caden Grice	58-58	158	150	4	4	.975	3					
	1	Tyler Corbitt	53-51	94	52	39	3	.968	8					
	4	Benjamin Blackwell	58-58	224	64	149	11	.951	31					
7	43	Camden Troyer	18-8	19	18	0	1	.947	0					
-	29	Max Wagner	58-54	153	40	101	12	.922	5					
-	37	Nick Hoffmann	18-9	11	1	9	1	.909	0					
	16	Will Taylor	13-13	16	14	0	2	.875	0					
	35	Jay Dill	28-1	9	3	4	2	.778	0					
_	23	Geoffrey Gilbert	19-5	3	0	2	1	.667	0					
-	30	Billy Barlow	17-15	9	0	5	4	.556	0					
-	5	Gavin Abrams	2-0	0	0	0	0		0					
_	17	Billy Amick	9-3	0	0	0	0		0					
_	56	Austin Gordon	17-0	0	0	0	0		0					
-	51	Rocco Reid	12-0	0	0	0	0		0					
-		CLEMSON	58-58	2125	1532	536	57	.973	41					
		OPPONENTS	58-58	2055	1493	485	77	.963	37					

Note: **Bold** denotes returning player.

2022 RESULTS

35-23 OVERALL, 13-16 ACC REGULAR SEASON, 0-2 ACC TOURNAMENT, 26-8 HOME, 6-12 AWAY, 3-3 NEUTRAL, 21-13 DAY, 14-10 NIGHT, 5-1 ONE RUN, 1-1 EXTRA INNINGS, 13-15 TOP 25

Date	Opponent (Rank)	W-L	Score	Site	CU Rank	Clemson Pitcher	Opp. Pitcher	Time	CU R-H-E	Opp. R-H-E	Attendance
2-18	Indiana	W	9 - 0	Н		• Anglin (1-0)	Modugno (0-1)	3:09	9 - 9 - 0	0-3-2	5279
2-19	Indiana	W	19 - 4	Н		Gilbert (1-0)	Bothwell (0-1)	4:16	19 - 13 - 1	4 - 7 - 1	5695
2-20	Indiana	W ⁽¹⁰⁾	5 - 4	Н		Grice (1-0)	Tucker (0-1)	4:15	5 - 7 - 1	4-9-0	4430
2-22	College of Charleston	W	2 - 1	Н		Lindley (1-0)	• Pooser (1-1)	2:46	2 - 5 - 0	1 - 5 - 0	3965
2-25	Hartford	W	6 - 1	Н		• Anglin (2-0)	Blaisdell (0-1)	2:35	6 - 7 - 0	1 - 5 - 1	4636
2-26	Hartford ⁽¹⁾	W	13 - 3	Н		Olenchuk (1-0)	 Judenis (0-1) 	3:25	13 - 15 - 0	3 - 11 - 2	
2-26	Hartford ⁽²⁾	W	28 - 3	Н		• Hoffmann (1-0)	 Nowak (0-1) 	3:10	28 - 25 - 0	3 - 7 - 5	5190
3- 1	USC Upstate	W	8 - 5	Н		Edmondson (1-0)	Davis (1-2)	3:35	8 - 12 - 1	5 - 10 - 0	3851
3- 4	South Carolina	W	3 - 2	^A		Edmondson (2-0)	Gilreath (0-1)	3:08	3 - 8 - 1	2 - 4 - 1	8242
3- 5	South Carolina	W	10 - 2	N1		 Hoffmann (2-0) 	• Hall (0-1)	3:21	10 - 10 - 2	2 - 7 - 3	9070
3- 6	South Carolina	W	5 - 2	Н		Lindley (2-0)	Hunter (2-1)	3:03	5 - 6 - 0	2 - 10 - 3	6636
3- 9	Michigan State	W	4 - 2	^N2	18	Lindley (3-0)	Dunning (1-2)	3:20	4 - 5 - 3	2 - 6 - 3	4383
3-11	Northeastern	W	9 - 6	Н	18	• Anglin (3-0)	 Schlittler (1-3) 	3:02	9 - 9 - 2	6-5-0	3691
3-12	Northeastern	W	10 - 4	Н	18	 Hoffmann (3-0) 	 Keane (1-2) 	2:52	10 - 15 - 0	4 - 9 - 2	4315
3-13	Northeastern	L	3 - 5	Н	18	 Clayton (0-1) 	 Scotti (4-0) 	2:58	3 - 7 - 3	5 - 6 - 2	3720
3-15	Georgia State	L	1 - 6	^H	15	 Barlow (0-1) 	Treadway (3-0)	3:03	1 - 7 - 1	6 - 8 - 0	3819
3-18	* Miami (Fla.) (23)	L	4 - 11	^H	15	 Anglin (3-1) 	 Palmquist (4-1) 	3:29	4 - 8 - 2	11 - 10 - 0	3778
3-19	* Miami (Fla.) (23)	L	1 - 4	Н	15	 Hoffmann (3-1) 	 Ligon (3-1) 	3:10	1 - 4 - 0	4 - 9 - 2	4404
3-20	* Miami (Fla.) (23)	W	20 - 5	Н	15	Lindley (4-0)	• McFarlane (2-1)	3:19	20 - 20 - 1	5 - 7 - 3	3863
3-22	Coastal Carolina	L	7 - 16	^H	20	• Barlow (0-2)	Joyce (4-0)	3:38	7 - 10 - 2	16 - 14 - 2	3963
3-23	Winthrop	W	10 - 2	^H	20	• Williams (1-0)	Ohs (0-2)	3:03	10 - 12 - 0	2 - 3 - 2	3558
3-25	* Pittsburgh ⁽¹⁾	L	0 - 8	Α	20	 Anglin (3-2) 	 Gilbertson (3-2) 	2:41	0 - 6 - 2	8 - 11 - 2	
3-25	* Pittsburgh ⁽²⁾	L	7 - 10	Α	20	Hoffmann (3-2)	• Evans (3-1)	3:03	7 - 7 - 0	10 - 17 - 0	776
3-29	Winthrop	W	9 - 3	^A		Olenchuk (2-0)	Butcher (0-1)	2:58	9-9-1	3 - 7 - 2	1676
4- 1	* NC State (22)	W	14 - 3	^H		 Anglin (4-2) 	 Willadsen (1-2) 	3:24	14 - 16 - 0	3 - 7 - 2	4419
4- 2	* NC State (22)	L	2 - 5	^H		 Hoffmann (3-3) 	Silver (3-0)	2:59	2 - 7 - 1	5 - 10 - 0	4513
4- 3	* NC State (22)	L	7 - 9	Н		Ammons (0-1)	Lawson (2-1)	3:37	7 - 12 - 0	9 - 15 - 1	4296
4- 5	Georgia (10)	W	4 - 3	^H		• Barlow (1-2)	Bearden (1-1)	2:53	4 - 6 - 0	3 - 6 - 0	4078
4- 8	* Notre Dame (6)	L	1 - 4	Α		• Anglin (4-3)	 Bertrand (5-0) 	2:27	1 - 4 - 0	4 - 8 - 2	300
4- 9	* Notre Dame (6)	L	1 - 8	Α		 Hoffmann (3-4) 	 Temple (3-0) 	3:06	1 - 6 - 1	8 - 13 - 1	436
4-10	* Notre Dame (6)	L	3 - 9	A		Gilbert (1-1)	Kimball (3-0)	3:17	3 - 7 - 2	9 - 14 - 0	883
4-12	USC Upstate	W	11 - 2	^N2		Tallent (1-0)	• Payne (0-1)	3:07	11 - 14 - 1	2 - 6 - 0	2369
4-15	* Wake Forest (23)	W	1 - 0	^A		Gilbert (2-1)	Minacci (1-1)	2:45	1 - 5 - 0	0 - 4 - 1	1872
4-16	* Wake Forest (23)	L(10)	9 - 12	Α		Ammons (0-2)	Minacci (2-1)	3:37	9 - 15 - 0	12 - 12 - 0	2227
4-17	* Wake Forest (23)	W	10 - 8	A		Gilbert (3-1)	• McGraw (3-2)	3:19	10 - 13 - 0	8 - 14 - 0	1119
4-19	Georgia (10)	W	8 - 4	^A		Lindley (5-0)	Pearson (2-2)	3:16	8 - 8 - 0	4 - 6 - 1	3328
4-20	East Tennessee State	W	12 - 2	^H		Grice (2-0)	Stuart (3-2)	2:53	12 - 10 - 0	2 - 6 - 4	3798
4-22	* Florida State (9)	W	6 - 4	^H		Lindley (6-0)	Hare (1-1)	3:03	6 - 7 - 4	4 - 9 - 2	4405
4-23	* Florida State (9)	L	3 - 4	H		Hoffmann (3-5)	Whittaker (2-1)	2:52	3 - 7 - 1	4 - 8 - 1	4608
4-24	* Florida State (9)	W W	8 - 5 12 - 3	H ^H		Ammons (1-2)	Hare (1-2)	3:44 3:01	8 - 6 - 5 12 - 15 - 2	5 - 8 - 5 3 - 7 - 0	4110 3916
4-26	Presbyterian	W				• Williams (2-0)	• Klepper (0-6)				
4-27 4-29	Wofford (22)	W	17 - 4 2 - 7	H^A		Dill (1-0) • Anglin (4-4)	• Schwaner (0-1) • Poland (3-2)	3:40 2:52	17 - 17 - 1 2 - 6 - 1	4 - 9 - 4 7 - 10 - 0	3788 2722
4-29	* Louisville (10) * Louisville (10)	L	2 - 7 8 - 10	A		• Gilbert (3-2)	Kuehner (5-3)	3:26	8-11-1	10 - 9 - 0	2722
		L									
5- 1 5- 6	* Louisville (10) * Georgia Tech (21)	W	15 - 18 9 - 3	A ^H		Dill (1-1) • Anglin (5-4)	Schmeltz (1-0) • Medich (4-4)	3:44 2:49	15 - 15 - 4 9 - 12 - 1	18 - 16 - 0 3 - 6 - 2	2788 4029
5- 7	* Georgia Tech (21)	W	12 - 9	Н		Gordon (1-0)	• Grissom (2-5)	3:10	12 - 10 - 1	9-15-3	4342
5- 8	_	W	14 - 2	Н		Dill (2-1)	• Huff (3-4)	3:10	14 - 15 - 1	2-8-0	4001
5-10	* Georgia Tech (21) College of Charleston	L	5 - 7	^N1		Dill (2-1)	Good (8-4)	3:21	5-11-0	7- 9-2	2727
5-10	* Virginia ^v (9)	L	6 - 11	A		• Anglin (5-5)	Buchanan (3-1)	3:28	6 - 8 - 1	11 - 12 - 0	3456
5-15	* Virginia* (9)	W	8 - 2	A		-			8-12-1	2 - 8 - 4	3409
5-15	* Virginia ⁽²⁾ (9)	VV I	3 - 6	^A		Gilbert (4-2)Barlow (1-3)	 Savino (4-5) Kosanovich (4-0) 	3:13 3:16	3 - 10 - 0	6-6-1	3848
5-15	Coastal Carolina	<u>L</u>	2 - 17	^A		• Hoffmann (3-6)	• Potok (4-0)	3:16	2 - 7 - 2	17 - 14 - 1	3516
5-17	* Boston College	W	15 - 1	^H			• Mancini (4-4)	2:57	15 - 16 - 0	1-6-2	3749
5-19	* Boston College	W	6 - 2	^H H		Anglin (6-5)Gilbert (5-2)	• Mancini (4-4) • Leake (2-3)	2:57	6-6-1	2-4-0	3749
5-20	* Boston College	W	5 - 0	Н		• Barlow (2-3)	Schroeder (0-6)	3:03	5 - 7 - 0	0 - 2 - 0	4017
5-21	+ North Carolina	L	2 - 9	^N3		• Anglin (6-6)	• Carlson (2-2)	2:56	2 - 7 - 1	9-11-0	3582
5-24	+ Virginia Tech (2)	L	6 - 18	^N3		• Barlow (2-4)	Worley (1-0)	3:20	6-6-1	18 - 15 - 0	3049
	regular-season game: + - ACC T										

^{* -} ACC regular-season game; + - ACC Tournament; ^ - night game; • - decision came in a starting role; N1 - Columbia, S.C. (Segra Park); N2 - Greenville, S.C.; N3 - Charlotte, N.C.; Y - due to inclement weather, game was completed on May 14; Note: Pitchers in ALL CAPS denotes a complete game; **bold** denotes a Clemson home game; best ranking among Baseball America, Collegiate Baseball, D1Baseball, NCBWA, Perfect Game and USA Today polls listed; home attendance (33 dates): 140,283 (4,251 per date).

2022 ACC REGULAR-SEASON STATS

#	Player	Avg	GP-GS	AB	R	Н	2B	3B	HR	RBI	TB	SIg%	BB	HP	SO	GDP	OB%	SF	SH	SB-SBA
8	Blake Wright	.370	24-24	100	17	37	4	0	7	21	62	.620	6	1	13	3	.404	2	0	0-1
29	Max Wagner	.358	29-29	106	35	38	6	0	15	41	89	.840	22	4	26	4	.485	0	1	1-2
4	Benjamin Blackwell	.331	29-29	127	24	42	8	0	1	12	53	.417	10	3	32	2	.387	2	0	1-2
12	Cooper Ingle	.306	26-26	111	18	34	6	0	3	14	49	.441	10	1	18	1	.366	1	0	1-1
31	Caden Grice	.264	29-29	110	22	29	8	0	6	22	55	.500	15	2	47	1	.362	0	0	1-1
10	Bryar Hawkins	.238	29-29	101	17	24	5	1	6	19	49	.485	16	4	29	3	.364	0	0	1-1
1	Tyler Corbitt	.230	26-26	100	17	23	3	0	8	21	50	.500	5	2	25	0	.275	2	2	1-1
								(Others											
15	Reed Garris	.429	3-2	7	4	3	0	0	1	3	6	.857	2	1	3	1	.600	0	0	0-0
16	Will Taylor	.281	9-9	32	12	9	0	0	1	3	12	.375	8	3	7	0	.455	1	0	1-1
43	Camden Troyer	.235	7-4	17	2	4	0	1	1	6	9	.529	1	0	3	0	.263	1	0	1-1
11	Chad Fairey	.227	11-7	22	4	5	1	0	0	7	6	.273	3	1	8	0	.346	0	1	0-0
3	Dylan Brewer	.200	21-15	55	10	11	1	0	1	7	15	.273	6	2	14	2	.297	1	0	3-4
21	J.D. Brock	.174	11-6	23	4	4	0	0	0	0	4	.174	4	0	9	1	.296	0	0	0-0
9	Jonathan French	.162	23-19	68	10	11	3	0	3	9	23	.338	11	1	26	1	.288	0	1	0-0
20	Spencer Rich	.143	7-2	7	1	1	0	0	0	0	1	.143	0	0	4	0	.143	0	0	1-1
13	David Lewis	.136	13-4	22	3	3	1	0	1	1	7	.318	2	2	9	1	.269	0	0	0-0
24	Mac Starbuck	.000	2-0	1	0	0	0	0	0	0	0	.000	0	0	1	0	.000	0	0	0-0
17	Billy Amick	.000	2-1	5	0	0	0	0	0	0	0	.000	0	0	3	0	.000	0	0	0-0
	CLEMSON	.274	29-29	1014	200	278	46	2	54	186	490	.483	121	27	277	20	.363	10	5	12-16
	OPPONENTS	.279	29-29	996	180	278	57	5	36	162	453	.455	123	24	246	16	.367	15	7	29-40

LOB - Team (221), Opp (230). DPs turned - Team (18), Opp (21). CI - Team (0), Opp (0). IBB - Team (3), Wagner 2, Brewer 1, Opp (2).

#	Player	ERA	W-L	APP	GS	CG	SHO/CBO	SV	IP	Н	R	*ER	ВВ	so	AB	O/BA	WP	HBP	вк
32	Mack Anglin	5.08	3-5	10	10	0	0/1	0	51.1	50	33	29	35	49	193	.259	8	4	0
23	Geoffrey Gilbert	5.57	4-2	11	5	0	0/1	0	32.1	33	21	20	10	35	126	.262	2	4	0
								Othe	ers										
22	Ricky Williams	0.00	0-0	2	0	0	0/0	0	1.2	1	2	0	4	1	7	.143	2	0	0
56	Austin Gordon	3.44	1-0	10	0	0	0/0	2	18.1	14	9	7	2	22	69	.203	0	1	0
25	Jackson Lindley	3.60	2-0	13	0	0	0/1	1	20.0	19	10	8	9	21	78	.244	3	1	0
30	Billy Barlow	3.98	1-1	5	5	0	0/1	0	20.1	17	13	9	7	19	79	.215	4	2	0
26	Casey Tallent	4.32	0-0	6	0	0	0/0	0	8.1	9	5	4	5	6	30	.300	0	1	0
51	Rocco Reid	5.40	0-0	5	0	0	0/0	0	5.0	7	3	3	3	6	21	.333	0	0	0
44	Nick Clayton	5.54	0-0	5	4	0	0/0	0	13.0	16	10	8	9	10	55	.291	3	1	0
42	Ryan Ammons	6.57	1-2	11	0	0	0/1	3	12.1	12	10	9	9	19	48	.250	1	0	0
36	Ty Olenchuk	6.60	0-0	12	0	0	0/0	0	15.0	20	13	11	5	8	64	.313	0	0	0
39	P.J. Labriola	6.75	0-0	12	0	0	0/0	0	6.2	13	8	5	5	9	33	.394	1	0	0
31	Caden Grice	6.75	0-0	2	0	0	0/0	0	1.1	1	2	1	1	2	5	.200	0	0	0
35	Jay Dill	7.23	1-1	12	1	0	0/0	0	18.2	20	18	15	13	19	70	.286	4	4	1
37	Nick Hoffmann	7.57	0-5	10	4	0	0/0	0	27.1	46	23	23	6	20	118	.390	0	6	0
	CLEMSON	5.44	13-26	29	29	0	2/2	6	251.2	278	180	152	123	246	996	.279	28	24	1
	OPPONENTS	6.43	16-13	29	29	0	1/1	8	252.0	278	200	180	121	277	1014	.274	29	27	2

PB - Team (4), French 2, Ingle 2, Opp (8). Pickoffs - Team (2), Anglin 1, Dill 1, Opp (2). IBB - Team (2), Ammons 1, Labriola 1, Opp (3). * - Clemson had no team unearned runs

Note: **Bold** denotes returning player.

CAREER STATS OF 2023 PLAYERS

#	Player	Avg	GP-GS	AB	R	Н	2B	3B	HR	RBI	TB	SIg%	BB	HP	S0	GDP	OB%	SF	SH	SB-SBA
5	Gavin Abrams	.333	2-0	3	0	1	0	0	0	2	1	.333	0	0	2	0	.333	0	0	0-0
12	Cooper Ingle	.330	64-58	227	52	75	13	0	8	47	112	.493	41	3	33	4	.433	4	1	1-1
4	Benjamin Blackwell	.327	58-58	223	52	73	10	1	3	33	94	.422	32	10	51	3	.428	4	1	4-5
8	Blake Wright	.317	56-49	202	33	64	10	0	12	45	110	.545	19	1	31	4	.372	4	1	2-3
1	Tyler Corbitt	.290	53-51	200	39	58	7	1	11	40	100	.500	12	4	44	1	.336	4	3	6-6
31	Caden Grice	.277	109-109	411	85	114	20	1	27	93	217	.528	64	14	171	3	.390	3	0	8-10
16	Will Taylor	.260	13-13	50	14	13	0	0	1	4	16	.320	9	3	11	0	.397	1	0	1-1
15	Reed Garris	.231	7-4	13	5	3	0	0	1	3	6	.462	2	2	4	1	.412	0	0	0-0
24	Mac Starbuck	.229	25-9	35	9	8	2	1	0	2	12	.343	3	4	12	0	.357	0	1	2-2
11	Chad Fairey	.213	75-52	178	30	38	4	0	5	30	57	.320	44	4	61	1	.379	1	3	1-1
17	Billy Amick	.105	9-3	19	1	2	0	0	0	0	2	.105	0	0	11	0	.105	0	0	0-0

#	Player	ERA	W-L	APP	GS	CG	SHO/CBO	SV	IP	н	R	ER	BB	SO	AB	O/BA	WP	HBP	BK
26	Casey Tallent	3.86	1-0	15	1	0	0/0	0	23.1	21	12	10	12	22	86	.244	1	3	0
48	Rob Hughes	4.24	1-0	17	1	0	0/0	0	23.1	20	14	11	12	23	90	.222	2	1	0
44	Nick Clayton	4.50	7-3	36	10	0	0/2	1	78.0	79	47	39	31	71	306	.258	9	5	1
21	Ryan Ammons	4.61	1-2	25	0	0	0/1	8	27.1	20	15	14	14	40	117	.205	4	3	0
37	Nick Hoffmann	4.81	9-8	42	13	1	0/2	4	112.1	130	61	60	17	88	450	.289	1	10	0
30	Billy Barlow	4.84	2-4	17	15	0	0/2	0	57.2	55	40	31	22	57	224	.246	5	7	0
51	Rocco Reid	4.85	0-0	12	0	0	0/0	0	13.0	13	7	7	6	10	47	.277	2	2	0
36	Ty Olenchuk	4.86	3-4	31	6	0	0/1	0	53.2	58	33	29	15	46	213	.272	4	2	1
25	Jackson Lindley	4.87	9-0	49	8	0	0/2	1	81.1	89	54	44	32	65	325	.274	9	9	1
56	Austin Gordon	5.14	1-0	17	0	0	0/0	2	28.0	25	19	16	9	31	109	.229	1	2	0
35	Jay Dill	5.45	2-2	28	1	0	0/0	1	38.0	36	26	23	19	41	140	.257	7	8	1
31	Caden Grice	5.63	2-1	12	3	0	0/0	0	16.0	14	11	10	13	21	59	.237	1	1	1

Note: Only includes stats of players while at Clemson.

2022 ACC TOURNAMENT STATS

# Player	Avg	GP-GS	AB	F	₹	Н	2B	3B	HR	RBI	TB	SIg%	BB	HP	S0	GDP	OB%	SF	SH	SB-SBA
12 Cooper Ingle	.286	2-2	7		l	2	0	0	0	0	2	.286	1	0	1	0	.375	0	0	0-0
8 Blake Wright	.286	2-2	7	- 2	2	2	0	0	1	2	5	.714	1	0	0	0	.375	0	0	0-0
4 Benjamin Blackwell	.250	2-2	8	()	2	1	0	0	0	3	.375	1	0	0	0	.333	0	0	0-0
16 Will Taylor	.250	2-2	8		l	2	0	0	0	1	2	.250	1	0	1	0	.333	0	0	0-0
31 Caden Grice	.167	2-2	6	()	1	1	0	0	0	2	.333	2	0	3	0	.375	0	0	0-0
29 Max Wagner	.125	2-2	8		l	1	0	0	1	2	4	.500	1	0	5	0	.222	0	0	0-0
15 Reed Garris	.000	2-2	6		l	0	0	0	0	0	0	.000	0	1	1	0	.143	0	0	0-0
10 Bryar Hawkins	.000	2-2	6		l	0	0	0	0	1	0	.000	0	1	3	0	.125	1	0	0-0
								0	thers											
43 Camden Troyer	.400	2-1	5		l	2	0	0	1	2	5	1.000	0	0	0	0	.400	0	0	0-0
1 Tyler Corbitt	.333	1-1	3	()	1	0	0	0	0	1	.333	0	0	0	0	.333	0	0	0-0
11 Chad Fairey	.000	1-0	1	()	0	0	0	0	0	0	.000	0	0	0	0	.000	0	0	0-0
CLEMSON	.200	2-2	65	8	3	13	2	0	3	8	24	.369	7	2	14	0	.293	1	0	0-0
OPPONENTS	.333	2-2	78	27	7	26	5	1	7	24	54	.692	14	0	23	0	.430	1	0	3-3
LOB - Team (13), Opp (15)). DPs turned -	Team (0), 0	pp (0). IE	BB - Tear	n (0), C	Opp (0)).													
# Player	ERA	W-L	APP	GS	CG	SH	о/сво	SV		IP	Н	R	*ER	ВВ	SO	AE	O/BA	WP	НВ	Р ВК
23 Geoffrey Gilbert	6.75	0-0	1	Ω	Ω		0/0	0		22	3	2	2	1	F	10	300	0		0 0

#	Player	ERA	W-L	APP	GS	CG	SHO/CBO	SV	IP	Н	R	*ER	BB	SO	AB	O/BA	WP	HBP	BK
23	Geoffrey Gilbert	6.75	0-0	1	0	0	0/0	0	2.2	3	2	2	1	5	10	.300	0	0	0
30	Billy Barlow	10.13	0-1	1	1	0	0/0	0	2.2	4	5	3	3	3	13	.308	0	0	0
32	Mack Anglin	11.25	0-1	1	1	0	0/0	0	4.0	7	7	5	4	4	20	.350	0	0	0
42	Ryan Ammons	15.43	0-0	2	0	0	0/0	0	2.1	4	4	4	1	3	11	.364	1	0	0
56	Austin Gordon	31.50	0-0	2	0	0	0/0	0	2.0	6	7	7	2	4	12	.500	0	0	0
								Othe	rs										
36	Ty Olenchuk	0.00	0-0	1	0	0	0/0	0	1.0	0	0	0	0	2	3	.000	0	0	0
25	Jackson Lindley	6.75	0-0	2	0	0	0/0	0	1.1	0	1	1	3	2	4	.000	0	0	0
35	Jay Dill	9.00	0-0	1	0	0	0/0	0	1.0	2	1	1	0	0	5	.400	0	0	0
	CLEMSON	12.18	0-2	2	2	0	0/0	0	17.0	26	27	23	14	23	78	.333	1	0	0
	OPPONENTS	4.00	2-0	2	2	0	0/0	0	18.0	13	8	8	7	14	65	.200	0	2	0

PB - Team (0), Opp (0). Pickoffs - Team (0), Opp (0). IBB - Team (0), Opp (0). * - Clemson had no team unearned runs

Note: Bold denotes returning player.

At-Bats

2022 SUPERLATIVES

TEAM

52 vs. Hartford, 2-26(2) 28 vs. Hartford, 2-26(2) Runs +25 vs. Hartford, 2-26(2) Scoring Margin Runs in Inning 8 vs. Miami (Fla.), 3-20 (8th) Hits 25 vs. Hartford, 2-26(2) **Batting Average** .481 vs. Hartford, 2-26(2) RBIs 25 vs. Hartford, 2-26(2) **Doubles** 6 vs. Hartford, 2-26(2) Triples 1 vs. many (6) Home Runs 6 vs. Louisville, 5-1 Extra Base Hits 9 vs. many (4) Total Bases 39 vs. Hartford, 2-26(2) Slugging Percentage .923 vs. Louisville, 5-1 Walks By Clemson Batters 16 vs. Indiana, 2-19 Runners Left on Base 17 vs. Indiana, 2-19 Sacrifice Bunts vs. South Carolina, 3-6 Sacrifice Flies vs. many (3) Hit-By-Pitch 6 vs. Indiana, 2-19 Stolen Bases 5 vs. Northeastern, 3-11 Stolen Base Attempts vs. Northeastern, 3-11 Putouts 30 vs. Indiana*, 2-20 Assists 16 vs. Notre Dame, 4-8 16 vs. Wake Forest*, 4-16 **Double Plays Turned** vs. many (8) Errors 5 vs. Florida State, 4-24 Longest Game 4:16 vs. Indiana, 2-19 2:27 vs. Notre Dame, 4-8 Shortest Game **Innings Pitched** 10.0 vs Indiana*, 2-20 Strikeouts By Clemson Pitchers 17 vs. College of Charleston, 2-22 17 vs. Hartford, 2-26(2)

INDIVIDUAL

At-Bats 6 by many (7), many times (10) Runs 4 by many (3), many times (6) Hits 4 by many (4), many times (6) RBIs 6 by many (4) **Doubles** by may (4), many times (5) Triples 1 by many (6) Home Runs by many (5), many times (10) Extra Base Hits by Cooper Ingle vs. Louisville, 5-1 3 by Caden Grice vs. Georgia Tech, 5-7 **Total Bases** 10 by Max Wagner vs. Louisville, 5-1 10 by Caden Grice vs. Georgia Tech, 5-7 Walks By Clemson Batters by Chad Fairey vs. Indiana*, 2-20 by Cooper Ingle vs. many (2) by many (7), many times (12)

Sacrifice Bunts Sacrifice Flies by many (10), many times (26) Hit-By-Pitch by Max Wagner vs. Michigan State, 3-9 Stolen Bases by Tyler Corbitt vs. Northeastern, 3-11 Stolen Base Attempts by Tyler Corbitt vs. Northeastern, 3-11 Putouts by Jonathan French vs. College of Charleston, 2-22

Assists by Benjamin Blackwell vs. South Carolina, 3-5 by Benjamin Blackwell vs. Winthrop, 3-23 Errors

by many (3)

Innings Pitched 7.0 by Nick Hoffmann vs. Northeastern, 3-12

7.0 by Mack Anglin vs. many (2)

Strikeouts By Clemson Pitchers 9 by Mack Anglin vs. South Carolina, 3-4

^{* - 10-}inning game: Note: Bold denotes a Clemson home game.

2022 INDIVIDUAL GAME-BY-GAME BATTING STATS

		BLACKWELL	BREWER	BROCK	CORBITT	FAIREY	FRENCH	GRICE	HAWKINS	INGLE	LEWIS	TAYLOR	TROYER	WAGNER	WRIGHT
Date	Opponent	AB-R-H-RBI	AB-R-H-RBI	AB-R-H-RBI	AB-R-H-RBI	AB-R-H-RBI	AB-R-H-RBI	AB-R-H-RBI	AB-R-H-RBI	AB-R-H-RBI	AB-R-H-RBI	AB-R-H-RBI	AB-R-H-RBI	AB-R-H-RBI	AB-R-H-RBI
2-18	Indiana	•2-1-1-2	•4-1-1-0	•2-1-0-0	1-0-0-0	•3-1-1-1	•3-1-0-0	•5-3-3-0	•5-0-0-0	•4-1-2-2				0-0-0-1	•3-0-1-1
2-19	Indiana	•2-3-1-1	•4-2-1-3	•1-1-0-0	•3-2-1-0	•3-2-1-0		•4-0-1-3	•3-0-2-2	•3-2-2-3	1-0-0-0		0-1-0-1	2-2-1-2	•4-1-0-0
2-20	Indiana	•3-1-1-0	•6-1-2-0	0-0-0-0	1-0-1-1	•1-0-0-0		•3-1-2-3	•3-1-0-1	•5-1-1-0				•3-0-0-0	•5-0-0-0
2-22	College of Charleston	•3-0-0-0	•4-0-0-0		•3-0-0-0	•3-0-0-0	•3-0-1-0	•2-1-1-2	•4-1-0-0	•4-0-3-0				0-0-0-0	0-0-0-0
2-25	Hartford	•4-0-0-0	•3-0-0-0	•3-1-1-0	•4-2-2-1	•3-0-0-0	•3-1-1-0	•3-1-1-2	•2-1-1-2	•4-0-1-0				1-0-0-0	
2-26	Hartford ⁽¹⁾	•1-0-0-1	•4-0-1-1	1-0-1-0	•3-1-2-1	•5-2-3-5		•4-2-0-0	•3-2-2-3	•2-4-1-0	1-0-0-0		1-0-0-0	•4-1-3-1	•4-1-1-0
2-26	Hartford ⁽²⁾	•4-3-3-4	•5-2-3-1		•3-2-1-1	•2-1-1-0	•5-2-1-1	•5-3-2-0	•5-2-3-4	•5-4-3-6			2-1-1-2	•6-4-4-5	2-1-0-0
3- 1	USC Upstate	•2-2-1-0	•4-1-1-2		•5-1-2-0	•3-0-0-0	•4-1-2-1	•4-1-1-1	•5-1-2-3	•5-1-2-1				•3-0-1-0	0-0-0-0
3- 4	South Carolina	•4-1-1-0	•5-1-0-0		•4-0-2-0	•3-0-0-0	•4-1-1-1	•5-0-1-0	•4-0-2-1	•1-0-1-1				•5-0-0-0	0-0-0-0
3- 5	# South Carolina	•1-0-1-2	•3-0-0-1		•4-1-1-0	•4-2-1-2	•4-0-1-1	•5-1-0-0	•4-2-2-0	•4-2-2-0				•4-2-2-1	
3- 6	South Carolina	•1-0-0-1	•3-0-2-2		•4-0-0-0	•3-0-1-0	•3-1-1-1	•4-0-0-0	•4-1-1-0	•4-1-1-1				•2-2-0-0	
3- 9	^ Michigan State	•4-1-1-0	•3-1-0-0	0-0-0-0	•5-1-1-0	•2-0-0-0	•4-0-0-0	•4-1-1-1	•4-0-0-0	•4-0-1-0			1-0-0-0	•2-0-1-1	
3-11	Northeastern	•2-1-0-0	•5-2-3-1		•4-1-1-1	•3-0-0-0	•3-2-1-1	•3-1-1-0	•4-0-0-1	•3-1-1-2				•4-1-2-2	
3-12	Northeastern	•4-0-3-0	•6-1-1-1	0-0-0-0	•4-0-1-1	•4-0-2-1	•4-2-2-4	•5-1-1-1	•5-2-1-0	•5-2-3-2				•2-2-1-0	
3-13	Northeastern	•3-0-0-0	•4-0-0-0		•4-1-4-0	•4-0-0-0	•4-1-1-1	•4-0-0-0	•4-0-0-0	•3-0-0-1				•4-1-2-1	
3-15 3-18	Georgia State	•2-0-0-0 •4-1-2-0	•5-0-0-0 •2-0-0-0	1-1-1-0	•5-1-1-0 •3-0-0-0	1-0-0-0	•3-0-1-0 •3-0-0-0	•4-0-1-0 •3-0-1-0	•4-0-2-1 •3-0-1-0	•3-0-1-0 •5-0-1-0	1-0-0-0		1-0-0-1	•4-0-0-0 •2-0-0-1	•3-2-2-2
	* Miami (Fla.)					1-0-0-0	•3-0-0-0				1-0-0-0		1-0-0-1		
3-19 3-20	* Miami (Fla.) * Miami (Fla.)	•4-0-0-0 •6-2-4-5	•3-0-1-0 •4-3-2-3	•4-0-0-0 •4-2-2-0	•4-0-1-0 •6-2-2-4		•3-2-1-0	•2-0-0-0 •6-2-2-1	•3-0-0-0 •4-1-1-0	•4-0-1-0 •5-2-2-0	1-1-1-0		0-0-0-0	•4-1-1-0 •5-3-3-4	•4-0-0-0
3-20	Coastal Carolina	•4-1-2-2	•5-2-2-3	•3-0-0-0	•5-0-0-0		•3-2-1-0	•5-0-0-0	•4-1-1-0	•5-1-2-1	1-1-1-0		•3-1-0-0	•4-2-3-1	
3-23	Winthrop	•4-2-1-1	•5-0-1-1	•3-1-1-0	•4-3-3-2	1-0-1-0	•5-1-1-0	•5-1-1-0	•3-0-1-2	•1-2-1-2			1-0-0-0	•4-0-1-1	0-0-0-0
3-25	* Pittsburgh ⁽¹⁾	•4-0-1-0	•4-0-1-0	•3-0-0-0	•4-0-0-0	1-0-1-0	•3-0-0-0	•4-0-1-0	•4-0-1-0	•4-0-1-0			1-0-0-0	•3-0-1-0	0-0-0-0
3-25	* Pittsburgh ⁽²⁾	•5-1-1-1	•3-1-1-0	-5-0-0-0	•3-1-1-2	•4-1-2-2	•4-0-0-0	•4-0-0-0	•2-1-0-0	•4-1-1-1				•3-1-1-1	
3-29	Winthrop	•4-1-2-1	•5-0-0-0	0-0-0-0	•4-2-2-3	•5-1-2-0		•4-1-1-0	•5-1-0-0	•2-1-0-0				•4-1-1-1	•4-1-1-2
4- 1	* NC State	•3-3-3-0	•4-0-0-2	1-0-0-0	•5-1-1-2	•3-2-2-2		•4-1-3-2	•4-1-2-2	•4-2-2-1	0-0-0-0			•4-2-1-1	•5-2-2-1
4- 2	* NC State	•5-0-2-0	•4-0-0-0		•3-0-0-0	•2-0-0-0	1-0-0-0	•4-0-0-0	•3-0-0-0	•5-1-2-0				•3-0-1-1	•4-1-2-1
4- 3	* NC State	•4-0-3-0	•2-0-0-0		•5-1-2-1	•4-1-0-0	3-0-1-1	•4-1-0-1	•2-2-0-0	•4-0-2-0	1-0-0-0			•4-1-0-0	•5-1-4-3
4- 5	Georgia	•4-0-1-0	•3-0-0-0	0-0-0-0	•4-0-1-0		•1-0-0-0	•3-0-0-0	•1-0-0-0	•4-1-1-1				•3-1-1-2	•4-2-2-1
4- 8	* Notre Dame	•5-0-0-0			•4-0-0-0		•4-0-0-0	•3-1-2-0	•4-0-0-0	•3-0-0-0				•2-0-0-0	•4-0-1-0
4- 9	* Notre Dame	•4-0-1-1	•3-0-0-0		•3-0-0-0	0-0-0-0	•2-0-0-0	•3-1-1-0	•3-0-0-0	•5-0-1-0	1-0-0-0		1-0-0-0	•4-0-1-0	•4-0-2-0
4-10	* Notre Dame	•4-0-1-0		2-0-0-0	•4-1-1-1		•4-0-0-0	•2-0-1-0	•4-0-1-0	•4-0-1-0				•3-2-2-2	•4-0-0-0
4-12	^ USC Upstate	•4-4-3-1	0-0-0-0	•3-0-0-0	•5-0-1-1	•4-1-0-0		•5-1-2-0	•3-1-0-1	•5-2-2-2				•5-2-4-2	•5-0-2-2
4-15	* Wake Forest	•4-0-0-0	1-0-0-0	•3-0-1-0	•3-0-1-1	•1-0-0-0		•4-0-0-0	•3-0-0-0	•4-1-1-0				•3-0-0-0	•4-0-2-0
4-16	* Wake Forest	•6-2-2-0	1-0-0-0		•4-1-1-0		•4-1-3-2	•5-0-1-1	•4-2-2-3	•5-0-2-1	•5-1-1-0			•5-1-1-2	•5-1-2-0
4-17	* Wake Forest	•5-2-3-0			•5-2-2-2		•2-0-0-0	•5-2-2-3	•3-0-0-0	•5-0-2-0	•4-1-1-1			•4-2-2-4	•4-1-1-0
4-19	Georgia	•4-0-1-1		0-0-0-0	•5-1-1-0		•3-1-1-1	•4-1-1-3	•3-2-2-1	•4-0-0-0	•4-1-0-0			•3-2-1-1	•4-0-1-0
4-20	East Tennessee State	•5-2-0-0	•2-0-0-0	0-1-0-0	•2-1-1-0	0-0-0-0	•5-1-1-1	•3-1-0-1	•3-1-0-0	•4-2-3-1				•5-1-2-1	•5-2-3-6
4-22	* Florida State	•4-2-3-0	1-0-1-0	0-0-0-0	•4-0-1-0		•3-0-0-0	•3-0-0-0	•2-0-0-0	•4-1-0-0	•2-0-0-0			•4-2-2-5	•3-1-0-1
4-23	* Florida State	•3-0-0-0	1-0-0-0		•4-0-1-0		•3-0-0-0	•4-0-1-0	•4-0-0-0	•4-0-2-0	•4-0-0-0			•4-2-2-2	•3-1-1-1
4-24	* Florida State	•4-0-1-0	•3-1-1-0	0-0-0-0	•2-1-0-0	•3-0-0-1		•4-2-1-3	•3-1-0-0	•5-0-0-0				•3-1-1-1	•5-1-2-1
4-26	Presbyterian	•4-0-0-1	•4-2-3-1	0-0-0-0	•4-1-2-3	•2-1-1-1	1-0-0-0	•5-2-3-1	•3-2-1-0	•5-1-2-2			1-0-0-0	•3-2-1-1	•5-1-2-2
4-27	Wofford	•4-3-2-0	•4-2-0-0	2-0-2-0	•3-1-2-4	•4-1-1-0	1-0-1-0	•4-0-0-0	•5-0-1-1	•3-4-2-2	1-1-1-1			•5-3-3-6	•6-2-2-2
4-29	* Louisville	•3-0-1-0	•3-0-0-0	•3-0-0-0	•3-0-0-0		1-0-0-0	•4-0-0-0	•2-0-0-0	•4-1-1-0	1-0-0-0			•4-1-3-0	•4-0-1-2
4-30	* Louisville	•5-1-2-0	•3-0-0-0 1-0-0-0	-0.1.0.0	•3-1-1-3	-2.0.0.0	•3-1-1-0 2-0-0-0	•5-0-1-1 •3-1-2-1	•2-1-1-1	•5-1-1-0 •4-4-3-2	1-0-0-0			•3-2-2-2 •5-3-4-5	•5-1-2-1 •3-2-2-2
5- 1	* Louisville	•6-1-1-0 • 4-3-2-2	•4-1-1-0	•2-1-0-0	•5-2-2-2	•3-0-0-0	•4-1-1-2	•3-1-2-1 •3-1-0-0	•5-1-1-3 • 5-0-3-2	•4-4-3-2 • 5-1-2-1	0-0-0-0	•4-1-1-0		•5-3-4-5 • 3-1-0-0	•4-0-2-2
5- 6 5- 7	* Georgia Tech * Georgia Tech	•4-3-2-2	•4-1-1-0				•4-1-1-2	•4-2-3-6	•5-2-1-2	•4-0-0-0		•4-1-1-0		•4-1-0-0	•4-0-2-2
5- 8	_	•4-1-2-2	•3-1-1-1				•3-3-1-1	•4-2-3-0	•4-1-2-1	•5-1-2-3		•5-1-1-1	•5-1-2-3	•3-3-2-2	
5-10	* Georgia Tech # College of Charleston	•4-1-2-2 •5-2-3-1	•3-1-1-1				3-0-0-0	•4-2-2-0 •4-0-1-0	•3-0-1-0	•1-0-0-0		•6-1-2-0	•4-0-0-0	•4-1-2-3	•4-0-2-1
5-10	* Virginia ^v	•5-0-0-0	-3-1-0-0		•4-1-2-2		•3-1-1-1	•4-0-1-0	•3-0-1-0		1-0-0-0	•3-2-1-0	•3-0-0-0	•4-1-2-3	•4-0-2-1
5-15	* Virginia ⁽¹⁾	•5-1-2-0			•3-1-1-1		•4-0-0-0	•5-0-0-1	•5-1-3-0		1-0-0-0	•3-2-1-0	•4-0-0-1	•4-1-1-2	•5-1-3-1
5-15	* Virginia ⁽²⁾	•5-0-1-0			•4-0-0-0		•4-0-1-0	•3-1-1-0	•4-1-1-1			•5-0-2-0	•3-1-2-1	•4-0-1-0	•5-0-1-0
5-17	Coastal Carolina	•4-0-1-2			•4-0-1-0		•4-1-2-0	•3-0-0-0	•4-0-1-0			•4-0-0-0	•3-1-2-1	•3-0-0-0	•4-0-2-0
5-19	* Boston College	•5-1-2-1	1-0-0-0		•4-2-2-0	1-0-1-2	•1-0-0-0	•4-3-3-2	•4-1-2-3	•4-2-3-3		•3-2-0-0	-3-1-0-0	•4-3-2-2	•5-1-1-1
5-20	* Boston College	•3-0-0-0			•4-0-1-0		-1-0-0-0	•3-1-0-0	•4-1-1-1	•4-0-1-1		•2-2-0-0		•4-1-2-3	•4-0-0-0
5-21	* Boston College	•4-1-1-0			•4-0-0-0	0-0-0-0		•4-1-1-0	•3-0-0-0	•2-0-0-1		•3-0-0-1		•4-0-1-0	•4-0-2-1
5-24	+ North Carolina	•4-0-1-0			•3-0-1-0			•3-0-1-0	•3-0-0-1	•3-0-1-0		•5-0-2-1	1-0-0-0	•4-0-0-0	•3-1-1-0
5-26	+ Virginia Tech	•4-0-1-0				1-0-0-0		•3-0-0-0	•3-1-0-0	•4-1-1-0		•3-1-0-0	•4-1-2-2	•4-1-1-2	•4-1-1-2

^{5-26 +} Virginia Tech •4-0-1-0 ------- •3-0-0-0 •3-1-0-0 •4-1-1-0 ------ •3-1-0-0 •4-1-1-2 •4-1-1-2 •4-1-1-2 •4-1-1-2 •4-1-1-2 •4-1-1-2 •4-1-1-2 •4-1-1-2 •4-1-1-2 •4-1-1-2 •4-1-1-2 •4-1-1-2 •4-1-1-2 •4-1-1-2 •4-1-1-2 •4-1-1-2 •4-1-1-2 •4-1-1-2 •4-1-1-2 •4-1-1-2 •4-1-1-2 •4-1-1-2 •4-1-1-2 •4-1-1-2 •4-1-1-2 •4-1-1-2 •4-1-1-2 •4-1-1-2 •4-1-1-2 •4-1-1-2 •4-1-1-2 •4-1-1-2 •4-1-1-2 •4-1-1-2 •4-1-1-2 •4-1-1-2 •4-1-1-2 •4-1-1-2 •4-1-1-2 •4-1-1-2 •4-1-1-2 •4-1-1-2 •4-1-1-2 •4-1-1-2 •4-1-1-2 •4-1-1-2 •4-1-1-2 •4-1-1-2 •4-1-1-2 •4-1-1-2 •4-1-1-2 •4-1-1-2 •4-1-1-2 •4-1-1-2 •4-1-1-2 •4-1-1-2 •4-1-1-2 •4-1-1-2 •4-1-1-2 •4-1-1-2 •4-1-1-2 •4-1-1-2 •4-1-1-2 •4-1-1-2 •4-1-1-2 •4-1-1-2 •4-1-1-2 •4-1-1-2 •4-1-1-2 •4-1-1-2 •4-1-1-2 •4-1-1-2 •4-1-1-2 •4-1-1-2 •4-1-1-2 •4-1-1-2 •4-1-1-2 •4-1-1-2 •4-1-1-2 •4-1-1-2 •4-1-1-2 •4-1-1-2 •4-1-1-2 •4-1-1-2 •4-1-1-2 •4-1-1-2 •4-1-1-2 •4-1-1-2 •4-1-1-2 •4-1-1-2 •4-1-1-2 •4-1-1-2 •4-1-1-2 •4-1-1-2 •4-1-1-2 •4-1-1-2 •4-1-1-2 •4-1-1-2 •4-1-1-2 •4-1-1-2 •4-1-1-2 •4-1-1-2 •4-1-1-2 •4-1-1-2 •4-1-1-2 •4-1-1-2 •4-1-1-2 •4-1-1-2 •4-1-1-2 •4-1-1-2 •4-1-1-2 •4-1-1-2 •4-1-1-2 •4-1-1-2 •4-1-1-2 •4-1-1-2 •4-1-1-2 •4-1-1-2 •4-1-1-2 •4-1-1-2 •4-1-1-2 •4-1-1-2 •4-1-1-2 •4-1-1-2 •4-1-1-2 •4-1-1-2 •4-1-1-2 •4-1-1-2 •4-1-1-2 •4-1-1-2 •4-1-1-2 •4-1-1-2 •4-1-1-2 •4-1-1-2 •4-1-1-2 •4-1-1-2 •4-1-1-2 •4-1-1-2 •4-1-1-2 •4-1-1-2 •4-1-1-2 •4-1-1-2 •4-1-1-2 •4-1-1-2 •4-1-1-2 •4-1-1-2 •4-1-1-2 •4-1-1-2 •4-1-1-2 •4-1-1-2 •4-1-1-2 •4-1-1-2 •4-1-1-2 •4-1-1-2 •4-1-1-2 •4-1-1-2 •4-1-1-2 •4-1-1-2 •4-1-1-2 •4-1-1-2 •4-1-1-2 •4-1-1-2 •4-1-1-2 •4-1-1-2 •4-1-1-2 •4-1-1-2 •4-1-1-2 •4-1-1-2 •4-1-1-2 •4-1-1-2 •4-1-1-2 •4-1-1-2 •4-1-1-2 •4-1-1-2 •4-1-1-2 •4-1-1-2 •4-1-1-2 •4-1-1-2 •4-1-1-2 •4-1-1-2 •4-1-1-2 •4-1-1-2 •4-1-1-2 •4-1-1-2 •4-1-1-2 •4-1-1-2 •4-1-1-2 •4-1-1-2 •4-1-1-2 •4-1-1-2 •4-1-1-2 •4-1-1-2 •4-1-1-2 •4-1-1-2 •4-1-1-2 •4-1-1-2 •4-1-1-2 •4-1-1-2 •4-1-1-2 •4-1-1-2 •4-1-1-2 •4-1-1-2 •4-1-1-2 •4-1-1-2 •4-1-1-2 •4-1-1-2 •4-1-1-2 •4-1-1-2 •4-1-1-2 •4-1-1-2 •4-1-1-2 •4-1-1-2 •4-1-1-2 •4-1-1-2 •4-1-1-2 •4-1-1-2 •4-1-1-2 •4-1-1-2 •4-



CAREER INDIVIDUAL GAME-BY-GAME PITCHING STATS

#42 RYAN AMMONS, LHP

2020 • FR.

 Date
 Opponent
 IP
 H
 R
 ER
 BB
 SO
 Dec

 2-29
 & South Carolina
 ^0.1
 0
 0
 0
 0
 0

2021 • *FR.

Date	Opponent	IP	Н	R	ER	BB	SO	Dec
2-21	Cincinnati	0.2	2	0	0	0	0	
3- 5	* Notre Dame	0.0	2	1	1	1	0	
3-20	* Virginia Tech	1.0	0	0	0	1	2	
4-10	* Virginia	^0.2	0	0	0	0	2	
4-13	College of Charleston	0.1	0	1	1	1	1	
4-16	* Miami (Fla.)	0.2	0	0	0	2	2	
5-14	* Florida State	^0.1	0	0	0	1	1	
5-21	* Duke	0.1	0	0	0	0	1	

2022 • *SO.

		_						
Date	Opponent	IP	Н	R	ER	BB	S0	Dec
2-20	Indiana	0.0	1	1	1	1	0	
2-22	College of Charleston	^1.0	0	0	0	0	3	S
2-26	Hartford ⁽²⁾	^1.0	0	0	0	0	3	
3- 1	USC Upstate	^1.0	0	0	0	0	1	S
3- 4	South Carolina	^1.0	0	0	0	0	1	S
3- 6	South Carolina	^2.0	2	0	0	0	2	S
3- 9	# Michigan State	1.0	1	0	0	2	1	
3-13	Northeastern	^1.2	0	0	0	0	1	
3-20	* Miami (Fla.)	^1.0	1	0	0	0	1	
3-23	Winthrop	^1.0	0	0	0	0	1	
3-25	* Pittsburgh ⁽²⁾	^1.0	2	1	1	1	1	
4- 3	* NC State	1.1	4	4	4	3	1	L
4- 5	Georgia	^1.0	0	0	0	0	1	S
4-10	* Notre Dame	^1.1	3	2	2	1	2	
4-16	* Wake Forest	1.2	1	2	2	2	3	L
4-19	Georgia	^1.0	0	0	0	1	1	
4-22	* Florida State	^1.0	0	0	0	0	3	S
4-24	* Florida State	^1.1	0	0	0	2	2	W
5- 1	* Louisville	^1.0	1	1	0	0	2	
5- 7	* Georgia Tech	^0.1	0	0	0	0	0	S
5-10	& College of Charleston	^1.0	0	0	0	0	3	
5-15	* Virginia ⁽²⁾	^1.0	0	0	0	0	1	
5-21	* Boston College	^1.1	0	0	0	0	3	S
5-24	+ North Carolina	^0.1	0	0	0	0	0	
5-26	+ Virginia Tech	^2.0	4	4	4	1	3	

#32 MACK ANGLIN, RHP

2020 • FR.

Date	Opponent	IP	Н	R	ER	BB	SO	Dec
2-19	Furman	•3.0	1	2	1	4	7	
2-25	East Tennessee State	•2.2	6	2	2	4	3	
2-29	& South Carolina	0.0	3	2	2	0	0	
3- 4	College of Charleston	•1.1	2	4	4	3	1	L

2021 • *FR.

Date	Opponent	IP	Н	R	ER	ВВ	SO	Dec
2-21	Cincinnati	2.2	4	2	2	1	5	
2-27	# South Carolina	3.0	3	0	0	1	3	
3- 7	* Notre Dame	2.1	2	2	2	2	4	L
3-14	* North Carolina	3.2	0	0	0	0	5	
3-19	* Virginia Tech	•3.0	6	1	1	0	6	
4- 9	* Virginia	•6.0	1	0	0	0	6	W
4-16	* Miami (Fla.)	•3.2	5	6	6	6	3	L
4-23	* Wake Forest	•6.1	4	2	0	3	11	
4-30	* Louisville	•7.0	5	1	1	3	9	W
5- 7	* Georgia Tech	•4.0	4	6	3	8	4	L
5-14	* Florida State	•6.0	4	4	2	4	9	L
5-20	* Duke	•6.2	5	3	3	4	6	L
5-25	+ Louisville	2.0	5	5	5	1	4	L

2022 • *SO.

Date	Opponent	IP	Н	R	ER	BB	S0	Dec
2-18	Indiana	•5.0	0	0	0	2	8	W
2-25	Hartford	•5.0	1	0	0	3	6	W
3- 4	South Carolina	•6.0	2	2	2	4	9	
3-11	Northeastern	•5.0	3	2	2	4	2	W
3-18	* Miami (Fla.)	•3.0	4	6	6	5	3	L
3-25	* Pittsburgh ⁽¹⁾	•3.2	6	4	4	5	1	L
4- 1	* NC State	•5.0	3	0	0	3	8	W
4- 8	* Notre Dame	•6.2	7	3	2	3	4	L
4-15	* Wake Forest	•6.0	4	0	0	2	6	
4-22	* Florida State	•4.2	4	2	2	3	5	
4-29	* Louisville	•4.2	7	7	4	4	3	L
5- 6	* Georgia Tech	•7.0	5	3	3	1	8	W
5-13	* Virginia ^v	•3.2	5	7	7	6	4	L
5-19	* Boston College	•7.0	5	1	1	3	7	W
5-24	+ North Carolina	•4.0	7	7	5	4	4	L

#30 BILLY BARLOW, RHP

2022 • FR.

Date	Opponent	IP	Н	R	ER	ВВ	S0	Dec
2-18	Indiana	1.0	0	0	0	0	1	
2-22	College of Charleston	•4.1	3	1	1	2	7	
3- 1	USC Upstate	•4.1	5	2	2	1	4	
3- 9	# Michigan State	•6.0	2	1	0	2	4	
3-12	Northeastern	1.0	0	0	0	0	1	
3-15	Georgia State	•2.0	4	3	3	1	2	L
3-22	Coastal Carolina	•0.0	2	5	5	1	0	L
3-29	Winthrop	•4.0	6	3	2	0	4	
4- 5	Georgia	•5.0	3	1	1	1	5	W
4-12	# USC Upstate	•3.0	4	2	1	1	4	
4-19	Georgia	•4.0	5	4	4	3	3	
4-24	* Florida State	•3.2	4	3	1	2	5	
5- 1	* Louisville	•1.2	3	5	3	3	1	
5- 8	* Georgia Tech	•4.2	4	0	0	1	5	
5-15	* Virginia ⁽²⁾	•4.1	5	5	5	1	4	L
5-21	* Boston College	•6.0	1	0	0	0	4	W
5-26	+ Virginia Tech	•2.2	4	5	3	3	3	L

#44 NICK CLAYTON, RHP

2020 • FR.

Date	Opponent	IP	Н	R	ER	ВВ	S0	Dec
2-15	Liberty	^2.0	1	0	0	1	2	S
2-19	Furman	1.0	0	0	0	1	1	
2-22	Stony Brook	^2.0	2	0	0	0	3	W
2-25	East Tennessee State	0.2	1	0	0	0	0	
3- 4	College of Charleston	0.2	0	0	0	0	1	
3-11	Winthrop	2.1	0	1	0	2	1	

2021 • *FR.

Date	Opponent	IP	Н	R	ER	ВВ	S0	Dec
3- 2	East Tennessee State	2.1	2	2	2	0	5	W
3- 5	* Notre Dame	1.1	2	1	1	1	2	
3- 9	USC Upstate	1.1	0	0	0	0	0	
3-16	Georgia State	2.1	0	0	0	0	5	
3-21	* Virginia Tech	3.0	1	0	0	0	3	
3-23	% Georgia Southern	^1.1	1	1	1	1	2	W
3-26	* Boston College	0.2	1	0	0	1	1	
3-27	* Boston College(1)	^2.1	1	0	0	1	2	W
4- 2	* NC State	^4.0	2	0	0	2	4	W
4-10	* Virginia	1.2	4	2	2	0	0	L
4-11	* Virginia	^2.0	1	0	0	0	1	
4-17	* Miami (Fla.)	1.0	1	0	0	0	1	
4-20	Georgia	1.0	2	3	3	1	1	
4-25	* Wake Forest(1)	^1.1	1	1	1	0	1	W
5- 5	USC Upstate	4.0	2	0	0	0	2	W
5- 9	* Georgia Tech	4.2	5	4	3	1	8	L
5-16	* Florida State	•2.2	6	5	3	3	2	
5-20	* Duke	0.2	3	2	2	1	0	

2022 • *SO.

Date	Opponent	IP	Н	R	ER	ВВ	SO	Dec
2-19	Indiana	•1.2	5	4	4	1	0	
2-26	Hartford ⁽¹⁾	•4.0	6	2	2	1	6	
3- 6	South Carolina	•4.2	4	1	1	1	4	
3-13	Northeastern	•4.1	4	5	3	1	3	L
3-20	* Miami (Fla.)	•4.2	3	2	1	3	2	
3-29	Winthrop	1.0	0	0	0	1	0	
4- 3	* NC State	•3.1	7	4	4	0	4	
4-10	* Notre Dame	•3.0	2	1	0	5	2	
4-17	* Wake Forest	•1.0	3	3	3	0	1	
4-20	East Tennessee State	^1.0	1	0	0	0	0	
4-27	Wofford	•2.0	4	3	3	1	0	
4-29	* Louisville	^1.0	1	0	0	1	1	

#35 JAY DILL, RHP

2022 • FR.

Date	Opponent	IP	Н	ĸ	EK	RR	SU	Dec	
2-19	Indiana	1.0	1	0	0	0	2		
2-20	Indiana	2.0	2	0	0	0	2		
2-25	Hartford	1.0	0	0	0	0	2		
3- 1	USC Upstate	1.1	2	1	1	0	2		
3- 5	& South Carolina	1.0	0	0	0	0	2		
3- 6	South Carolina	0.1	0	0	0	0	1		
3- 9	# Michigan State	^1.0	1	0	0	0	1	S	
3-11	Northeastern	0.2	0	0	0	0	1		
3-13	Northeastern	0.2	2	0	0	0	1		
3-15	Georgia State	2.0	0	0	0	1	1		
3-19	* Miami (Fla.)	0.1	0	1	1	1	0		
3-22	Coastal Carolina	1.1	4	3	3	1	2		
3-25	* Pittsburgh ⁽²⁾	1.0	1	1	1	1	1		
4- 2	* NC State	1.0	0	0	0	1	0		

4- 3	* NC State	1.1	0	0	0	2	1	
4- 8	* Notre Dame	^1.1	1	1	1	1	1	
4-10	* Notre Dame	2.2	2	1	1	1	1	
4-16	* Wake Forest	•0.1	2	7	7	4	0	
4-19	Georgia	2.0	0	0	0	1	3	
4-22	* Florida State	1.2	3	1	0	0	4	
4-24	* Florida State	1.1	2	0	0	0	2	
4-27	Wofford	2.0	0	0	0	0	1	W
5- 1	* Louisville	3.0	6	4	2	1	3	L
5- 8	* Georgia Tech	2.0	2	1	1	1	3	W
5-10	& College of Charleston	1.0	2	1	1	0	1	L
5-15	* Virginia ⁽²⁾	2.2	1	1	1	0	3	
5-17	Coastal Carolina	1.0	0	2	2	3	0	
5-24	+ North Carolina	1.0	2	1	1	0	0	

#41 ALEX EDMONDSON, RHP

2021 • FR.

Date	Opponent	IP	Н	R	ER	ВВ	SO	Dec
3- 2	East Tennessee State	^0.1	1	0	0	0	0	
3-16	Georgia State	^0.1	0	0	0	1	1	
3-20	* Virginia Tech	^0.1	0	0	0	1	1	
4-16	* Miami (Fla.)	^0.2	2	3	3	1	1	
5-20	* Duke	^0.1	0	0	0	0	0	

2022 • SO.

Date	Opponent	IP	Н	R	ER	ВВ	S0	Dec
2-18	Indiana	^1.0	0	0	0	0	3	
2-20	Indiana	0.1	0	0	0	1	1	
2-22	College of Charleston	1.0	0	0	0	1	2	
2-26	Hartford ⁽²⁾	1.0	2	0	0	0	3	
3- 1	USC Upstate	1.0	1	2	2	2	1	W
3- 4	South Carolina	1.1	1	0	0	0	0	W
3- 6	South Carolina	0.1	2	1	1	2	0	
3-15	Georgia State	0.2	2	2	2	0	2	
4-20	East Tennessee State	1.0	0	0	0	1	0	
4-26	Presbyterian	^1.0	0	0	0	1	3	
5-17	Coastal Carolina	^1.0	0	0	0	1	2	

#23 GEOFFREY GILBERT, LHP

2020 • FR.

Date	Opponent	IP	Н	R	ER	ВВ	SO	Dec
2-14	Liberty	2.0	1	0	0	3	2	W
2-16	Liberty	1.0	0	0	0	0	2	
2-19	Furman	1.0	0	0	0	1	1	
2-21	Stony Brook	1.0	1	0	0	1	2	
2-28	South Carolina	^2.0	1	1	1	0	4	
3- 6	* Boston College	2.0	1	0	0	1	1	
3-8	* Boston College	3.0	3	0	0	0	1	
3-11	Winthrop	0.2	0	0	0	1	1	

2021 • *FR.

	2021		Λ.					
Date	Opponent	IP	Н	R	ER	BB	S0	Dec
2-20	Cincinnati	^2.0	2	0	0	0	4	S
2-27	# South Carolina	^2.1	4	1	1	1	6	L
3- 2	East Tennessee State	1.0	0	0	0	0	3	
3- 5	* Notre Dame	^2.0	1	0	0	0	3	
3- 7	* Notre Dame	3.0	2	0	0	0	0	
3-13	* North Carolina	^0.1	0	0	0	0	1	
3-14	* North Carolina	^1.0	1	0	0	0	2	
3-19	* Virginia Tech	^2.0	1	0	0	1	2	
3-21	* Virginia Tech	^2.0	3	1	1	0	3	W
3-23	% Georgia Southern	1.1	0	0	0	0	2	
3-26	* Boston College	^1.1	0	0	0	1	3	S
3-27	* Boston College(1)	1.0	2	1	0	1	0	
4- 3	* NC State	^1.2	0	0	0	0	0	S
4- 4	* NC State	^1.1	2	4	2	3	1	_ <u>L</u>
4-11	* Virginia	2.2	4	3	0	2	2	L
4-13	College of Charleston	1.1	2	0	0	0	3	
4-18	* Miami (Fla.)	^0.2	1	0	0	0	1	
4-20	Georgia	^2.1	6	2	2	1	2	L
4-23	* Wake Forest	1.0	0	0	0	1	2	W
4-25	* Wake Forest(1)	1.1	2	0	0	0	1	
5- 1	* Louisville	1.1	0	0	0	0	2	W
5- 2	* Louisville	3.0	0	0	0	0	1	
5- 5	USC Upstate	1.0	1	0	0	1	1	
5- 8	* Georgia Tech	^0.2	1	1	1	0	1	L
5- 9	* Georgia Tech	^0.1	0	0	0	0	1	
5-16	* Florida State	^1.0	2	2	2	3	1	
5-22	* Duke	2.2	2	1	1	0	0	L
5-25	+ Louisville	^2.2	4	1	1	0	4	

2022 • *SO.

Date	Opponent	IP	Н	R	ER	BB	S0	De
2-19	Indiana	2.0	1	0	0	1	4	٧
2-22	College of Charleston	1.2	1	0	0	1	4	

CAREER INDIVIDUAL GAME-BY-GAME PITCHING STATS

3- 1	USC Upstate	0.1	1	0	0	2	1	
3-19	* Miami (Fla.)	1.0	0	0	0	0	1	
3-23	Winthrop	1.0	1	2	2	1	2	
3-25	* Pittsburgh ⁽²⁾	1.1	1	1	1	0	1	
3-29	Winthrop	0.2	0	0	0	0	2	
4- 2	* NC State	3.0	3	2	2	0	6	
4- 5	Georgia	3.0	3	2	2	1	2	
4-10	* Notre Dame	0.2	4	4	4	0	1	L
4-15	* Wake Forest	^3.0	0	0	0	0	5	W
4-17	* Wake Forest	2.0	0	0	0	2	3	W
4-20	East Tennessee State	1.1	0	0	0	0	1	
4-23	* Florida State	•4.1	4	3	3	1	4	
4-30	* Louisville	•1.1	4	6	6	3	2	L
5- 7	* Georgia Tech	•4.0	6	1	1	2	3	
5-15	* Virginia ⁽¹⁾	•6.0	7	2	1	1	4	W
5-20	* Boston College	•5.2	4	2	2	1	5	W
5-26	+ Virginia Tech	2.2	3	2	2	1	5	

#56 AUSTIN GORDON, RHP

2022 • FR.										
Date	Opponent	IP	Н	R	ER	ВВ	S0	Dec		
2-19	Indiana	^1.0	0	0	0	1	2			
3-18	* Miami (Fla.)	1.0	2	1	0	0	0			
3-22	Coastal Carolina	^3.0	1	1	0	3	2			
3-25	* Pittsburgh ⁽¹⁾	^2.0	1	0	0	0	0			
4- 1	* NC State	^1.1	3	2	2	0	2			
4- 9	* Notre Dame	^0.1	0	0	0	0	1			
4-12	# USC Upstate	1.0	1	0	0	0	0			
4-23	* Florida State	^0.1	0	0	0	0	0			
4-24	* Florida State	1.0	1	0	0	1	2			
4-27	Wofford	1.0	0	0	0	0	0			
4-30	* Louisville	^3.0	3	2	2	0	3			
5- 7	* Georgia Tech	3.0	3	4	3	1	3	W		
5-10	& College of Charleston	1.2	3	2	2	1	1			
5-15	* Virginia ⁽¹⁾	^3.0	1	0	0	0	4	S		
5-20	* Boston College	^3.1	0	0	0	0	7	S		
5-24	+ North Carolina	0.2	2	1	1	0	1			
5-26	+ Virginia Tech	1.1	4	6	6	2	3	_		

#31 CADEN GRICE, 1B/OF/LHP

2021 • FR.

Date	Opponent	IP	Н	R	ER	BB	SO	Dec
2-21	Cincinnati	•2.0	3	2	2	3	2	
3- 9	USC Upstate	•1.0	6	5	5	0	1	L
4-20	Georgia	1.0	0	0	0	0	1	
4-30	* Louisville	1.0	0	1	1	2	2	
5-22	* Duke	•5.0	1	0	0	1	8	

2022 • SO.

Date	Opponent	IP	Н	R	ER	BB	SO	Dec
2-20	Indiana	^1.0	1	0	0	2	1	W
3- 9	# Michigan State	0.0	1	1	1	1	0	
3-18	* Miami (Fla.)	^1.0	0	0	0	0	2	
3-29	Winthrop	^1.0	0	0	0	2	2	
4-12	# USC Upstate	^1.0	1	0	0	0	0	
4-20	East Tennessee State	1.2	0	0	0	1	2	W
4-24	* Florida State	0.1	1	2	1	1	0	

#37 NICK HOFFMANN, RHP

2020 • FR.

Date	Opponent	IP	Н	R	ER	ВВ	SO	Dec
2-19	Furman	3.0	2	0	0	0	3	W
2-22	Stony Brook	0.2	0	0	0	0	0	
2-25	East Tennessee State	2.1	3	1	1	0	3	L
3- 4	College of Charleston	0.2	2	1	1	0	1	
3- 7	* Boston College	^2.1	2	0	0	0	2	
3-10	Presbyterian	1.0	1	0	0	0	2	
3-11	Winthrop	^1.0	0	0	0	0	0	W

2021 • *FR.

Date	Opponent	IP	Н	R	ER	ВВ	S0	Dec
2-21	Cincinnati	^2.1	0	0	0	0	0	W
3- 7	* Notre Dame	0.1	2	1	1	0	1	
3-12	* North Carolina	^3.0	4	2	2	0	2	
3-16	Georgia State	2.0	1	0	0	0	2	W
3-27	* Boston College(2)	•^9.0	6	2	2	0	7	W
4- 2	* NC State	•5.0	12	6	6	1	4	
4-11	* Virginia	•4.1	7	3	3	0	5	
4-18	* Miami (Fla.)	•5.0	3	2	2	1	1	
4-23	* Wake Forest	^1.2	1	0	0	0	3	S
4-25	* Wake Forest(2)	^3.1	0	0	0	0	0	W
5- 1	* Louisville	^1.0	1	0	0	0	0	S
5- 2	* Louisville	^1.0	1	0	0	0	1	



5- 5	USC Upstate	^2.0	1	0	0	0	4	S
5- 8	* Georgia Tech	1.2	3	1	1	0	4	
5-11	South Carolina	^1.2	1	0	0	0	1	S
5-16	* Florida State	4.1	4	2	2	3	3	L
5-26	+ Georgia Tech	1.2	2	2	2	0	2	

2022 • *SO.

Date	Opponent	IP	Н	R	ER	ВВ	S0	Dec
2-20	Indiana	•3.0	4	2	2	3	2	
2-26	Hartford ⁽²⁾	•5.0	3	2	2	1	6	W
3- 5	& South Carolina	•5.0	5	1	0	0	1	W
3-12	Northeastern	•7.0	7	4	4	1	4	W
3-19	* Miami (Fla.)	•5.2	8	2	2	0	6	L
3-25	* Pittsburgh ⁽²⁾	•2.2	9	6	6	1	2	L
4- 2	* NC State	•4.0	6	3	3	1	2	L
4- 9	* Notre Dame	•2.2	4	3	3	1	2	L
4-12	# USC Upstate	1.0	0	0	0	0	1	
4-16	* Wake Forest	6.1	7	2	2	1	3	
4-20	East Tennessee State	1.0	1	1	1	0	1	
4-23	* Florida State	2.1	4	1	1	0	4	L
4-27	Wofford	1.0	2	1	1	1	2	
4-29	* Louisville	0.1	1	0	0	0	1	
5- 1	* Louisville	1.1	3	3	3	0	0	
5- 7	* Georgia Tech	1.1	4	3	3	2	0	
5-13	* Virginia ^v	^0.2	0	0	0	0	0	
5-17	Coastal Carolina	•1.2	3	4	4	0	0	L

#48 ROB HUGHES, RHP

2021 • *SO.

Date	Opponent	IP	Н	R	ER	BB	SO	Dec
2-28	South Carolina	1.0	3	2	1	0	0	
3- 2	East Tennessee State	0.2	0	0	0	0	1	
3- 7	* Notre Dame	^0.2	0	0	0	1	0	
3-23	% Georgia Southern	1.2	1	1	0	1	2	
3-26	* Boston College	3.2	2	2	1	2	6	
3-30	Georgia	^2.2	1	0	0	0	4	
4- 3	* NC State	1.0	1	0	0	0	0	
4- 4	* NC State	3.1	5	2	2	0	0	
4-10	* Virginia	0.2	1	2	2	1	1	
4-13	College of Charleston	1.0	1	1	1	0	1	
4-17	* Miami (Fla.)	^1.0	0	0	0	1	3	
4-20	Georgia	•2.1	2	2	2	2	2	
4-25	* Wake Forest(1)	1.0	0	0	0	1	1	
5- 1	* Louisville	0.0	0	0	0	1	0	
5- 2	* Louisville	1.1	1	1	1	0	0	W
5-11	South Carolina	1.1	2	1	1	0	2	
5-14	* Florida State	0.0	0	0	0	2	0	

#39 P.J. LABRIOLA, LHP

2020 • FR.

Date	Opponent	IP	Н	R	ER	ВВ	SO Dec	:
3- 4	College of Charleston	0.1	2	3	3	1	0	-

2021 • *FR.

Date	Opponent	IP	Н	R	ER	ВВ	SO	Dec
4-20	Georgia	0.2	1	0	0	0	0	
4-30	* Louisville	^0.1	0	0	0	0	0	
5- 7	* Georgia Tech	^1.2	1	0	0	0	0	
5-11	South Carolina	0.2	1	0	0	0	1	W
5-14	* Florida State	1.2	3	4	4	1	4	
5-20	* Duke	1.1	0	0	0	0	1	
5-22	* Duke	1.0	2	2	2	1	1	
5-25	+ Louisville	1.1	5	4	4	0	1	

2022 • *SO.

Date	Opponent	IP	Н	R	ER	BB	SO	Dec
2-26	Hartford ⁽²⁾	1.0	1	1	1	0	3	
3- 9	# Michigan State	0.1	0	0	0	0	0	
3-18	* Miami (Fla.)	1.0	0	0	0	1	2	
3-19	* Miami (Fla.)	0.2	1	1	1	1	2	
3-22	Coastal Carolina	1.0	0	0	0	0	1	
3-25	* Pittsburgh ⁽²⁾	1.0	3	1	1	0	0	
4- 9	* Notre Dame	0.2	3	1	1	0	0	
4-16	* Wake Forest	0.2	1	0	0	0	0	
4-17	* Wake Forest	0.0	1	0	0	0	0	
4-22	* Florida State	0.1	0	0	0	0	1	
4-23	* Florida State	1.1	0	0	0	0	3	
4-24	* Florida State	0.1	0	0	0	0	0	
5- 1	* Louisville	0.0	1	3	0	1	0	
5- 7	* Georgia Tech	0.1	2	1	1	0	0	
5-13	* Virginia ^v	0.1	1	1	1	2	1	
5-17	Coastal Carolina	1.2	1	0	0	0	3	

#25 JACKSON LINDLEY, RHP

2019 • FR.

Date	Opponent	IP	Н	R	ER	ВВ	S0	Dec
2-24	VMI	^1.0	1	2	0	1	2	
2-26	East Tennessee State	1.0	0	0	0	0	1	
3- 5	# Furman	•4.2	5	1	1	3	3	
3-13	Coastal Carolina	•2.0	4	4	4	1	0	
3-16	* Notre Dame	0.2	2	1	1	1	0	
3-20	& College of Charleston	•3.0	3	1	1	1	1	
4-24	Tennessee Tech	•5.2	4	2	2	0	5	٧
5- 4	Gardner-Webb	1.1	2	0	0	1	0	

CAREER INDIVIDUAL GAME-BY-GAME PITCHING STATS

5- 8	The Citadel	•6.0	2	1	0	0	2	W
5-14	Coastal Carolina	•4.0	6	3	3	1	2	

n2		

Date	Opponent	IP	Н	R	ER	BB	S0	Dec
2-25	East Tennessee State	0.2	2	1	1	0	0	
3- 4	College of Charleston	^2.0	2	0	0	0	1	
3-10	Presbyterian	•5.0	3	0	0	0	5	W

2021 · *SO.

Date	Opponent	IP	Н	R	ER	BB	SO	Dec
3- 9	USC Upstate	^0.1	0	0	0	0	1	
3-20	* Virginia Tech	1.1	5	5	2	1	1	
3-26	* Boston College	•1.2	10	8	8	2	1	
4-13	College of Charleston	^0.2	1	2	2	0	0	
5-21	* Duke	^0 1	0	0	0	1	0	

2022 • *JR.

Date	Opponent	IP	Н	R	ER	BB	S0	Dec
2-20	Indiana	2.2	1	1	1	2	2	
2-22	College of Charleston	1.0	1	0	0	1	1	W
2-26	Hartford ⁽²⁾	1.0	1	0	0	0	2	
3- 1	USC Upstate	1.0	1	0	0	0	1	
3- 4	South Carolina	0.2	1	0	0	0	1	
3- 6	South Carolina	1.2	2	0	0	0	1	W
3- 9	# Michigan State	0.1	0	0	0	0	0	W
3-11	Northeastern	1.0	0	2	0	1	1	
3-13	Northeastern	2.1	0	0	0	0	2	
3-15	Georgia State	2.0	2	1	1	0	2	
3-19	* Miami (Fla.)	0.1	0	0	0	0	1	
3-20	* Miami (Fla.)	1.1	1	0	0	0	0	W
3-22	Coastal Carolina	0.2	4	5	5	2	0	
3-29	Winthrop	0.1	0	0	0	0	1	
4- 1	* NC State	1.0	1	1	1	1	1	
4- 3	* NC State	^2.0	3	1	1	1	2	

4-10 * No	otre Dame	0.1	3	1	0	0	1	
4-16 *W	ake Forest	0.1	0	0	0	0	0	
4-17 * W	ake Forest	^2.1	0	0	0	0	3	S
4-19 G	eorgia	2.0	1	0	0	0	2	W
4-22 * FI	orida State	1.1	2	1	0	0	1	W
4-24 *FI	orida State	1.0	0	0	0	0	0	
4-27 W	offord	^1.0	1	0	0	0	1	
4-30 * Lo	uisville	3.2	2	2	2	2	5	
5-8 *G	eorgia Tech	1.1	0	1	1	1	2	
5-10 & Co	llege of Charleston	1.0	2	1	1	1	0	
5-13 * Vi	rginia ^v	3.1	6	3	3	3	3	
5-17 Cd	astal Carolina	0.0	1	2	2	0	0	
5-21 * B	oston College	1.2	1	0	0	1	2	
5-24 + No	orth Carolina	1.0	0	0	0	0	2	
5-26 + Vi	rginia Tech	0.1	0	1	1	3	0	

#36 TY OLENCHUK, RHP

2021 • FR.

Date	Opponent	IP	Н	R	ER	ВВ	S0	Dec
2-20	Cincinnati	•4.2	2	0	0	0	3	W
2-28	South Carolina	•4.1	4	2	2	0	6	
3- 6	* Notre Dame	•4.0	3	2	2	2	3	L
3-13	* North Carolina	•3.0	7	5	5	1	1	L
3-20	* Virginia Tech	•1.2	3	2	2	1	0	L
4-13	College of Charleston	•4.0	5	4	4	2	2	L
5-21	* Duke	1.0	0	0	0	0	2	
5-26	+ Georgia Tech	^0.1	0	0	0	0	1	

2022 • 50

		2022 - 30	<i>,</i>					
Date	Opponent	IP	Н	R	ER	ВВ	S0	Dec
2-18	Indiana	2.0	3	0	0	1	0	
2-20	Indiana	1.0	0	0	0	0	1	
2 26	Hartford(1)	2.0	2	_	_	_	2	14/

۰ -	0.0 11.0 1:	0.0	-	-	-	-	_	
3- 5	& South Carolina	2.0	1	1	1	1	2	
3- 9	# Michigan State	0.1	1	0	0	0	1	
3-15	Georgia State	^1.0	0	0	0	0	3	
3-19	* Miami (Fla.)	^1.0	0	0	0	0	1	
3-20	* Miami (Fla.)	1.0	0	0	0	0	1	
3-23	Winthrop	1.0	0	0	0	0	1	_
3-25	* Pittsburgh ⁽¹⁾	2.1	4	4	2	1	2	
3-29	Winthrop	2.0	1	0	0	1	4	W
4- 2	* NC State	^1.0	1	0	0	1	1	_
4- 3	* NC State	1.0	1	0	0	0	1	
4- 9	* Notre Dame	3.1	6	4	4	2	0	
4-16	* Wake Forest	^0.1	1	1	1	0	1	_
4-17	* Wake Forest	1.0	5	4	4	0	0	
4-23	* Florida State	0.2	0	0	0	0	0	
4-27	Wofford	2.0	2	0	0	0	2	_
5- 1	* Louisville	0.1	1	0	0	0	0	
5- 6	* Georgia Tech	^2.0	1	0	0	0	1	
5-17	Coastal Carolina	0.1	4	4	2	1	1	_
5-19	* Boston College	1.0	0	0	0	1	0	_
5-24	+ North Carolina	1.0	0	0	0	0	2	_

#51 ROCCO REID, RHP

2022 • FR.

Date	Opponent	IP	Н	R	ER	ВВ	SO	Dec
2-19	Indiana	1.0	0	0	0	0	1	
2-26	Hartford ⁽¹⁾	^2.0	3	1	1	0	1	
3- 5	& South Carolina	^1.0	1	0	0	0	0	
3-11	Northeastern	^1.0	1	2	2	1	0	
3-18	* Miami (Fla.)	1.0	1	0	0	0	1	
3-20	* Miami (Fla.)	1.0	2	3	3	1	1	
3-23	Winthrop	1.0	0	0	0	0	0	
3-25	* Pittsburgh ⁽²⁾	1.0	1	0	0	1	2	
4-12	# USC Upstate	1.0	0	0	0	0	2	
5- 8	* Georgia Tech	^1.0	2	0	0	1	0	
5-17	Coastal Carolina	1.0	1	1	1	2	0	
5-19	* Boston College	^1.0	1	0	0	0	2	

#26 CASEY TALLENT, RHP

2022 • FR.

Date	Opponent	IP	н	R	ER	BB	S0	Dec
2-19	Indiana	2.1	0	0	0	1	1	
2-25	Hartford	1.0	1	0	0	2	2	
3-11	Northeastern	1.1	1	0	0	0	0	
3-15	Georgia State	1.1	0	0	0	0	2	
3-18	* Miami (Fla.)	1.0	2	2	2	2	1	
3-22	Coastal Carolina	3.0	3	2	2	0	5	
4- 1	* NC State	1.0	0	0	0	0	1	
4- 9	* Notre Dame	1.0	0	0	0	0	2	
4-12	# USC Upstate	2.0	0	0	0	0	3	W
4-17	* Wake Forest	2.2	5	1	1	1	1	
4-20	East Tennessee State	•2.1	3	1	0	1	2	
4-26	Presbyterian	1.1	2	1	1	1	1	
4-29	* Louisville	2.0	1	0	0	1	0	
5- 1	* Louisville	0.2	1	2	1	1	1	
5-17	Coastal Carolina	0.1	2	3	3	2	0	

#22 RICKY WILLIAMS, RHP

2021 • FR.

Date	Opponent	IP	Н	R	ER	BB	S0	Dec
3-16	Georgia State	•2.2	1	1	1	2	4	
3-20	* Virginia Tech	0.2	2	1	1	0	1	
5- 5	USC Upstate	0.0	1	0	0	0	0	
5- 7	* Georgia Tech	2.1	3	0	0	0	1	
5-14	* Florida State	0.0	1	0	0	0	0	
5 21	* Duko	1.1	_	_	_	- 1	2	

2022 • SO.

Date	Орропепт	IP	п	ĸ	EK	DD	30	Dec
2-25	Hartford	^2.0	3	1	1	0	3	
3-12	Northeastern	^1.0	2	0	0	1	0	
3-18	* Miami (Fla.)	1.0	1	2	0	1	0	
3-23	Winthrop	•5.0	2	0	0	1	3	W
4- 1	* NC State	0.2	0	0	0	3	1	
4-20	East Tennessee State	0.2	1	0	0	1	0	
4-26	Presbyterian	•6.2	5	2	2	2	1	W
5-10	& College of Charleston	•3.1	2	3	3	3	2	
5-17	Coastal Carolina	1.0	2	1	1	1	2	

* - ACC regular-season game; + - ACC Tournament; # - Greenville, S.C. (Fluor Field); % - North Augusta, S.C.; & - Columbia, S.C. (Segra Park); $^{\rm V}$ - due to inclement weather, game was completed on May 14; • - start; ^ - finished game; Note: Bold denotes a Clemson home game.



2022 SEASON REVIEW

he 2022 season was filled with ups and downs, and it ultimately ended prematurely in the ACC Tournament. The Tigers won their first 14 games of the season and had a 22-5 record in non-conference games, but a slow start on ACC weekends caused them to fall just short of an NCAA Tournament bid. The Tigers ended the season with a 35-23 overall record and 13-16 ACC mark.

The 2022 Tigers still realized several achievements, both team and individual. Clemson totaled 100 home runs, third most in school history and the most since 2002, and a .482 slugging percentage, its highest mark since 2010. Clemson's 1.7 homers per game were its second-highest mark in school history. The Tigers also averaged 7.6 runs per game, their highest figure since 2010. The Tiger defense had a .973 fielding percentage, the third-highest mark in school history, as well.

The Tigers put up some big offensive numbers against a tough schedule that included 27 of their 58 games against NCAA Tournament teams. Clemson also totaled 13 wins over top-25 ranked teams, its most since 2010, and was 5-0 against SEC teams by a combined score of 30-13.

A key in those victories was its ability to close out games, as Clemson was 29-0 when leading entering both the seventh and eighth innings and 32-0 when leading entering the ninth inning.

Max Wagner, a finalist for the Dick Howser Trophy, emerged as one of the nation's top hitters and third basemen by leading the team in batting average (.369), runs (66), doubles (15), homers (27), RBIs (76), slugging percentage (.852), walks (45) and onbase percentage (.496) on his way to earning unanimous first-team All-America, ACC Player-of-the-Year and First-Team All-ACC honors. His 27 long balls tied the school record and tied for third most in the nation, while his home run every 7.5 at-bats easily set the Tiger record. His .852 slugging percentage was second in

2022 STARTS BY POSITION

	PITCHER	
#	Player	GS
32	Mack Anglin	15
30	Billy Barlow	15
44	Nick Clayton	9
37	Nick Hoffmann	9
23	Geoffrey Gilbert	5
22	Ricky Williams	3
35	Jay Dill	1
26	Casey Tallent	1

CATCHER					
#	Player	GS			
9	Jonathan French	32			
12	Cooper Ingle	22			
15	Reed Garris	4			

	FIRST BASE	
#	Player	GS
10	Bryar Hawkins	54

SECOND BASE

31 Caden Grice

# Player	GS
8 Blake Wright	39
1 Tyler Corbitt	16
12 Cooper Ingle	2
24 Mac Starbuck	1

SHORTSTOP

#	Piayer	GS
4	Benjamin Blackwell	58

THIRD BASE

#	Player	GS
29	Max Wagner	54
10	Bryar Hawkins	4

POSITION

#	Player	GS
11	Chad Fairey	22
1	Tyler Corbitt	13
12	Cooper Ingle	9
16	Will Taylor	7
21	J.D. Brock	6
43	Camden Troyer	1

CENTER FIELD

#	Player	GS
3	Dylan Brewer	39
31	Caden Grice	14
21	J.D. Brock	3
20	Spencer Rich	2

RIGHT FIELD

#	Player	GS
31	Caden Grice	38
12	Cooper Ingle	6
43	Camden Troyer	5
16	Will Taylor	4
21	J.D. Brock	3
11	Chad Fairey	2

DESIGNATED HITTER

PESIGINALED IIII IEN				
#	Player	GS		
1	Tyler Corbitt	22		
12	Cooper Ingle	15		
9	Jonathan French	5		
13	David Lewis	5		
17	Billy Amick	3		
11	Chad Fairey	2		
31	Caden Grice	2		
16	Will Taylor	2		
43	Camden Trover	2		
-10	ournaon moyor	_		

Note: **Bold** denotes returning player; 59.0 percent of the starts return in 2023.

the nation, and he also had five two-homer games and reached base via a hit, walk or hit-by-pitch in each of the last 42 games.

Blake Wright, who won the Tiger Baseball Award as Clemson's best leader, emerged as a standout second baseman after coming off the bench during much of the first half of the year. The Third-Team All-ACC selection hit .349 with 11 homers and 40 RBIs along with a strong .981 fielding percentage. Cooper Ingle batted .351 with eight homers and 44 RBIs as a valuable utility player, and shortstop Benjamin Blackwell hit .327 with a solid .951 fielding percentage.

Mack Anglin, who won the Stowe Award as Clemson's most valuable pitcher, was a Third-Team All-ACC selection who was 6-6 with a 4.48 ERA as the Friday starter during the entire season. Ryan Ammons added a team-high eight saves to lead the bullpen, which was the strength of the pitching staff. Jackson Lindley rebounded as an effective reliever in 2022 with a 6-0 record and 4.28 ERA in a team-high 31 relief outings.

The Tigers jumped out to a 14-0 record, the thirdbest start to a season in school history and best since 1992. It started with a three-game sweep of Indiana at home by a combined score of 33-8. Bryar Hawkins' walkoff sacrifice fly in the 10th inning in the finale capped the sweep.

After a 2-1 midweek home win over College of Charleston, the Tigers swept Hartford at home by a combined score of 47-7, including 41-6 in a double-header on Feb. 26. In the finale, Clemson won 28-3, as the 28 runs were its most since 1979 and tied for second most in Tiger history. Clemson, who scored in every inning in which it batted for the seventh time in school history, won by 25 runs, tied for the third-highest scoring margin in school history.

Clemson outlasted USC Upstate 8-5 in a midweek home game, then the Tigers swept South Carolina in three games at three different sites by a combined score of 18-6.

In the opener at Founders Park, Jonathan French hit a tying home run in the eighth inning, then Hawkins, who won the Bob Bradley Award as Clemson's MVP of the series, hit the go-ahead, run-scoring single with two outs in the ninth inning in Clemson's 3-2 win. Nick Hoffmann led the Tigers to a 10-2 win at Segra Park in Columbia before Clemson completed the sweep at home with a 5-2 victory. It marked Clemson's first sweep of the season series of three or more games against its rival since 1996.

The Tigers continued their winning ways with a midweek 4-2 win over Michigan State in Greenville behind Billy Barlow's strong start before winning the first two

2022 INDIVIDUAL HONORS

#42 RYAN AMMONS • LHP • *SO.

All-ACC Academic selection

#32 MACK ANGLIN • RHP • *SO.

- Third-Team All-ACC selection
- Stowe Award (team most valuable pitcher)
- All-ACC Academic selection

#4 BENJAMIN BLACKWELL • INF • ^*JR.

All-ACC Academic selection

#10 BRYAR HAWKINS • INF • *JR.

• Bob Bradley Award winner (team MVP of South Carolina series)

#23 GEOFFREY GILBERT • LHP • *SO.

- NCBWA Stopper-of-the-Year Award Watch List
- · Strength & conditioning All-American by NSCA

#31 CADEN GRICE • 1B/OF/LHP • SO.

- · Golden Spikes Award Watch List
- John Olerud Two-Way Player-of-the-Week by College Baseball Foundation (2-22)


#29 MAX WAGNER • INF • SO.

- Dick Howser Trophy finalist
- Golden Spikes Award semifinalist
- First-team All-American by ABCA
- First-team All-American by Baseball America
- First-team All-American by Collegiate Baseball
- First-team All-American by D1Baseball
- First-team All-American by NCBWA
- First-team All-American by Perfect Game
- District IV co-player-of-the-year by NCBWA
- First-team All-Atlantic Region by ABCA
- ACC Player-of-the-Year
- First-Team All-ACC selection
- Frank Howard Award (bringing honor to Clemson athletics)
- Mitchell Award (team most valuable player)
- All-ACC Academic selection
- National player-of-the-week by Collegiate Baseball (4-25)
- National co-hitter-of-the-week by NCBWA (4-26)
- National player-of-the-week by Collegiate Baseball (5-2)
- ACC Player-of-the-Week (4-25)
- ACC Player-of-the-Week (5-2)

#8 BLAKE WRIGHT • INF • SO.

- Second-team All-Atlantic Region by ABCA
- Third-Team All-ACC selection
- Tiger Baseball Award (leadership)
- AII-ACC Academic selection

home games against Northeastern. But the Huskies clipped Clemson 5-3 on March 13 to end its 15-game winning streak, which included a win in its final game of the 2021 season. The 15-game winning streak was tied for sixth longest in Tiger history and was Clemson's longest since winning 17 games in a row in 2006.



2022 SEASON REVIEN

2022 FINAL POLLS								
BA	۱ (СВ	D1	NCBWA	PG	USA	School	W-L
1	l	1	1	1	1	1	Ole Miss	42-23
2	2	2	2	2	2	2	Oklahoma	45-24
4	•	3	4	3	3	3	Arkansas	46-21
3		4	3	4	4	4	Texas A&M	44-20
5		5	6	5	6	5	Notre Dame	41-17
7	7	8	5	7	7	6	Stanford	47-18
- 6	5	6	7	6	5	7	Auburn	43-22
ç)	7	8	8	8	8	Texas	47-22
8	3	9	9	9	9	9	Tennessee	57-9
11		11	10	10	11	10	Oregon State	48-18
10) :	10	11	13	10	11	Virginia Tech	45-14
17	7	13	13	14	13	12	East Carolina	46-21
16	5 :	15	15	11	12	13	Southern Mississippi	47-19
12	2	12	12	12	14	14	Louisville 4	2-21-1
13	3	14	14	15	15	15	North Carolina	42-22
15	5	16	16	16	16	16	UConn	50-16
19) 2	21	17	17		17	Oklahoma State	42-22
18	3		18	19	19	18	Maryland	48-14
21	1 :	17	19	18	18	19	Texas State	47-14
14	1 2	25	20	20	17	20	Miami (Fla.)	40-20
22	2		21	22	23	21	Florida	42-24
24	1 2	23	25	21	22	22	LSU	40-22
23	3 2	20	22		20	23	UCLA	40-24
	-			24		24	Vanderbilt	39-23
25	5 2	22	24	23	21	25	Texas Tech	39-22
	- :	18			24		UC Santa Barbara	44-14
20) :	19	23	25			TCU	38-22
	- 2	24					Arizona	39-25
	-				25		Gonzaga	37-19

Clemson lost its next three games, one against Georgia State and two against No. 23 Miami (Fla.) before salvaging the finale 20-5 against the Hurricanes behind a 20-hit performance. Then, Clemson split midweek home games against Coastal Carolina (7-16) and Winthrop (10-2).

The Tigers hit the road for a series at Pittsburgh, where it suffered two defeats in a shortened series due to cold temperatures, then they defeated Winthrop 9-3 in their first game in Rock Hill since 1993.

Anglin was masterful in a series-opening 14-3 home win over No. 22 NC State before the Wolfpack outlasted the Tigers in the final two games of the series. Clemson came back and defeated No. 19 Georgia 4-3 in a home midweek game behind another effective start by Bar-

Clemson suffered a three-game sweep at No. 6 Notre Dame, but then won six of its next seven games, starting with an 11-2 win over USC Upstate in Greenville to complete the season series sweep.

The Tigers found success on the road at No. 23 Wake Forest by winning two of three games. Clemson scored the only run of the game in the ninth inning in the

Gr Th str long balls during that stretch.

Clemson completed the season series sweep of No. 10 Georgia with an 8-4 win in Athens and then defeated East Tennessee State 12-2 before winning two of three home games over No. 9 Florida State. Wagner's grand slam on an 0-2 pitch in the eighth inning lifted Clemson to a 6-4 win in the opener. Wagner, who won the 2022 Mitchell Award as Clemson's most valuable player, hit two homers in each of the first two games of the series and later earned ACC Player-of-the-Week honors in back-to-back weeks, a first by a Tiger since

After midweek home wins over Presbyterian (12-3) and No. 22 Wofford (17-4), Clemson suffered a threegame sweep at No. 10 Louisville. But the Tigers responded by going 7-2 in their final nine ACC regularseason games.

After four days off for final exams, Clemson swept No. 21 Georgia Tech at home by a combined score of 35-14. limiting one of the nation's best offenses to only 29 hits in the series. The series marked the debut of Will Taylor, who provided a spark after suffering a football-season-ending injury in the fall. College of Charleston then defeated the Tigers 7-5 at Segra Park.

Virginia handed Clemson two losses in three games in Charlottesville, as Geoffrey Gilbert's start in the second game led the Tigers to an 8-2 victory. Clemson stayed on the road to play at Coastal Carolina, who defeated the Tigers 17-2.

The Tigers concluded the regular season with a three-game sweep of Boston College to clinch a spot in the ACC Tournament. Clemson outscored the Eagles 26-3 in the series thanks to three quality starts on the mound by Anglin, Gilbert and Barlow. It marked the fewest runs allowed by Clemson in an ACC series since

The Tigers headed to the ACC Tournament, which was held in Charlotte, N.C., needing to win at least one game to have a strong shot at an NCAA Tournament atlarge bid, but they went 0-2, losses to North Carolina and No. 2 Virginia Tech. Then on May 31, Clemson announced a change in leadership, as Monte Lee was not

Three Tigers were selected in the MLB draft after the season. Wagner was drafted in the second round (No. 42 overall) by the Baltimore Orioles, Anglin was picked in the seventh round (No. 205 overall) by the Kansas City Royals and Gilbert was chosen in the 13th round (No. 400 overall) by the New York Yankees.

serier, their me me memore, merading the sy edden
rice, in the 10-8 series-clinching win in the finale.
nat game started Wagner's streak of a homer in five
raight games to tie a school record, as he hit seven
raight games to the a school record, as he hit seven

	IIIVƏLILLAM	
Pos.	Player	Team
С	Kevin Parada	Georgia Tech
1B	Andrew Jenkins	Georgia Tech
2B	Chandler Simpson	Georgia Tech
SS	Tanner Schobel	Virginia Tech
3B	Max Wagner	Clemson
3B	Jake Gelof	Virginia
OF	Gavin Cross	Virginia Tech
OF	Jack Hurley	Virginia Tech
OF	Alex Tappen	Virginia
DH	Tommy White	NC State
SP	John Michael Bertrand	Notre Dame
SP	Drue Hackenberg	Virginia Tech
SP	Rhett Lowder	Wake Forest
SP	Parker Messick	Florida State
SP	Carson Palmquist	Miami (Fla.)
RP	Andrew Walters	Miami (Fla.)

2022 ALL-ACC TEAM

FIDST TEAM

SECOND TEAM

Pos.	Player	Team
С	Cade Hunter	Virginia Tech
С	Dalton Rushing	Louisville
1B	LuJames Groover	NC State
1B	CJ Kayfus	Miami (Fla.)
2B	Luke Gold	Boston College
SS	Danny Serretti	North Carolina
3B	Yohandy Morales	Miami (Fla.)
OF	Jacob Burke	Miami (Fla.)
OF	Tres Gonzalez	Georgia Tech
OF	Levi Usher	Louisville
DH	Tim Borden II	Georgia Tech
SP	Matt Gilbertson	Pittsburgh
SP	Brian Gursky	Virginia
SP	Bryce Hubbart	Florida State
SP	Jared Poland	Louisville
RP	Michael Prosecky	Louisville

THIRD TEAM

Pos.	Player	Team
С	Brendan Tinsman	Wake Forest
1B	Nick Kurtz	Wake Forest
2B	Blake Wright	Clemson
SS	Christian Knapczyk	Louisville
3B	Ben Metzinger	Louisville
OF	Nick Biddison	Virginia Tech
OF	Devonte Brown	NC State
OF	Ryan Cole	Notre Dame
OF	Vance Honeycutt	North Carolina
OF	Cameron Masterman	Louisville
OF	Stephen Reid	Georgia Tech
OF	Angel Zarate	North Carolina
DH	Jack Payton	Louisville
SP	Mack Anglin	Clemson
SP	Billy Corcoran	Pittsburgh
SP	Griffin Green	Virginia Tech
RP	Chris Villaman	NC State

ALL-FRESHMAN TEAM

Player	Pos.	Team
Alex Mooney	SS	Duke
Jaime Ferrer	OF	Florida State
Logan Beard	2B	Louisville
Karson Ligon	SP	Miami (Fla.)
Vance Honeycutt	OF	North Carolina
Tommy White	DH	NC State
Griff O'Ferrall	SS	Virginia
Casey Saucke	OF	Virginia
Carson DeMartini	3B	Virginia Tech
Drue Hackenberg	SP	Virginia Tech
Tommy Hawke	OF	Wake Forest

Player-of-the-Year	Max Wagner	Clemson
Pitcher-of-the-Year	Rhett Lowder	Wake Forest
Defensive Player-of-the-Year	Levi Usher	Louisville
Freshman-of-the-Year	Tommy White	NC State
Coach-of-the-Year	John Szefc	Virginia Tech

	2022 ACC SIANDINGS											
ATLANTIC DIVISION												
				ACC						Overall		
Rk	Team	W	L	Win %	Home	Away	W	L	Win %	Home	Away	Neutral
1.	* Louisville°	18	11	.617	12-3	6-8-1	42	21	.664	33-7	8-11-1	1-3
2.	* Notre Dame	16	11	.593	10-3	6-8	41	17	.707	17-3	13-9	11-5
3.	* Wake Forest ^o	15	14	.517	7-7-1	8-7	41	19	.680	26-7-1	13-10	2-2
4.	* Florida State	15	15	.500	9-6	6-9	34	25	.576	26-8	6-14	2-3
5.	NC State	14	15	.483	7-7	7-8	36	21	.632	22-10	10-10	4-1
6.	Clemson	13	16	.448	10-5	3-11	35	23	.603	26-8	6-12	3-3
7.	Boston College	5	25	.167	3-12	2-13	19	34	.358	10-14	9-19	0-1

COASTAL DIVISION

2022 ACC STANDINGS

ACC Overall Win % Win % Rk Team Home Away Home Away Virginia Tech 14 .679 763 33-11-6 2. * Miami (Fla.) 667 29-10 * Virginia 567 11-4 6-9 39 19 .672 29-5 13

11-8 7-11 3-3 4. * North Carolina^ 5-12 4-1 500 10-5 5-10 42 33-9 .656 500 9-6 36 24 .600 22-9 11-12 3-3 Georgia Tech 6-9 Pittsburgh 518 12-11 10-11 7-5 16 448 8-6 5-10 29 0-0 4-11 32 Duke 10 20 .333 .407 17-16

* - NCAA Tournament participant: ^ - ACC Tournament champion: ° - had one conference tie

Neutral

2022 SENIORS & PRO SIGNEES

#32 MACK ANGLIN

RHP • R-R • 6-4 • 220 • 3VL

Marengo, Ohio • Highland HS

Two-time AII-ACC Academic selection ... two-time ACC Academic Honor Roll member ... hard-throwing righthander who was primarily a weekday starter as a first-year freshman, then moved into the weekend rotation in 2021 and was the Friday starter in 2022 ... in 139.2 innings pitched over 32 appearances (26 starts) and three seasons, he had an 8-13 record and a 4.64 ERA while allowing 123 hits (.235 opponents' batting average) and 96 walks with 164 strikeouts ... fifth in Tiger history in strikeouts per nine innings pitched (10.57).

2022: Drafted in the seventh round (No. 205 overall pick) by the Kansas City Royals and signed in July ... Third-Team All-ACC selection ... won the Stowe Award, given to the team's most valuable pitcher ... All-ACC Academic selection ... had a 6-6 record and 4.48 ERA in 15 starts ... in 76.1 innings pitched, he allowed 63 hits (.227 opponents' batting average), five homers and 52 walks with 78 strikeouts ... sixth in the ACC in opponents' batting average and tied for ninth in starts on the mound ... led the team in innings pitched and strikeouts ... tied for the team lead in wins and starts on the mound ... pitched 5.0 hitless and scoreless innings in a starting role with eight strikeouts to earn the win against Indiana on Feb. 18 ... pitched 5.0 innings in a starting role, allowing one hit and no runs with six strikeouts to earn the win against Hartford on Feb. 25 ... pitched 6.0 innings in a starting role, allowing two hits and two runs with a team-season-high nine strikeouts at South Carolina on March 4 ... pitched 5.0 innings in a starting role, allowing three hits and no runs with eight strikeouts to earn the win against No. 22 NC State on April 1 ... pitched 6.2 innings in a starting role, allowing two earned runs with four strikeouts at No. 6 Notre Dame on April 8 ... pitched 6.0 innings in a starting role, allowing four hits, no runs and two walks with six strikeouts at No. 23 Wake Forest on April 15 ... pitched 7.0 innings in a starting role, allowing five hits, three runs and one walk with eight strikeouts to earn the win against No. 21 Georgia Tech on May 6 ... pitched 7.0 innings in a starting role, allowing five hits and one run with seven strikeouts to earn the win against Boston College on May 19.

2021: Drafted in the 13th round (No. 383 overall pick) by the Washington Nationals ... All-ACC Freshman selection ... All-ACC Academic selection ... ACC Academic Honor Roll member ... had a 2-6 record and 3.99 ERA in 13 appearances (eight starts) ... in 56.1 innings pitched, he allowed 48 hits (.227 opponents' batting average) and 33 walks with 75 strikeouts ... seventh in Tiger history in strikeouts-per-nine-innings pitched (11.98) ... led the team in strikeouts ... pitched 3.0 innings in relief, allowing no runs and one walk with three strikeouts against No. 16 South Carolina at Greenville, S.C. on Feb. 27 ... pitched 3.2 perfect innings in relief with five strikeouts at No. 18 North Carolina on March 14 ... pitched 6.0 innings in a starting role, allowing one hit, no runs and no walks with six strikeouts to earn his first career win against Virginia on April 9; did not allow a runner past first base ... pitched 6.1 innings in a starting role, allowing four hits and no earned runs with a team-season-high 11 strikeouts against Wake Forest on April 23: named ACC Pitcher-of-the-Week. Clemson's first since 2017 ... pitched 7.0 innings in a starting role, allowing five hits, one run and three walks with nine strikeouts to earn the win against No. 4 Louisville on April 30 ... pitched 6.0 innings in a starting role, allowing four hits and two earned runs with nine strikeouts at No. 10 Florida State on May 14 ... played for Wareham in the Cape Cod League in the summer, where he allowed no earned runs and three walks with 16 strikeouts in 12.2 innings pitched over three starts.

2020: ACC Academic Honor Roll member ... had an 0-1 record and 11.57 ERA in four appearances (three starts) ... in 7.0 innings pitched, he allowed 12 hits

(.353 opponents' batting average) and 11 walks with 11 strikeouts ... pitched 3.0 innings in a starting role, allowing one hit with seven strikeouts against Furman on Feb. 19; was his first career appearance ... played for Lexington County in the Coastal Plain League in the summer, where he was 1-2 with a 7.63 ERA and 25 strikeouts in 15.1 innings pitched over five appearances (four starts).

Before Clemson: All-American by Perfect Game ... Ohio Gatorade Player-of-the-Year ... three-time all-state selection ... scored over 1,000 career points in basketball ... lettered four times in baseball and four times in basketball at Highland High School, where he was coached by Donnie Kline.

Personal: His father, Bob, played football at Muskingum ... majoring in criminal justice ... born Robert Mack Anglin on July 5, 2000 in Columbus, Ohio.

ANGLIN'S OVERALL STATS

Year	ERA	W-L	G-S	SV	IP	Н	R	ER	BB	S0
2020	11.57	0-1	4-3	0	7.0	12	10	9	11	11
2021	3.99	2-6	13-8	0	56.1	48	32	25	33	75
2022	4.48	6-6	15-15	0	76.1	63	44	38	52	78
T-4-1-	4.64	0.12	22.26	^	120.2	100	0.0	72	0.0	1.04

#23 GEOFFREY GILBERT

LHP • L-L • 6-0 • 215 • 3VL

Charleston, S.C. • Bishop England HS

Three-time ACC Academic Honor Roll member ... one of Clemson's top relievers in his first two seasons, but moved into the weekend rotation late in the 2022 season ... in 102.0 innings pitched over 55 appearances (five starts) and three seasons, he had a 9-8 record, three saves and a 3.35 ERA while allowing 93 hits (.242 opponents' batting average) and 39 walks with 122 strikeouts ... fourth in Tiger history in strikeouts per nine innings pitched (10.76).

2022: Drafted in the 13th round (No. 400 overall pick) by the New York Yankees and signed in July ... NCBWA Stopper-of-the-Year Award Watch List member ... strength & conditioning All-American by NSCA ... ACC Academic Honor Roll member ... had a 5-2 record and 5.20 ERA in 19 appearances (five starts) ... in 45.0 innings pitched, he allowed 43 hits (.249 opponents' batting average) and 17 walks with 56 strikeouts ... held opponents to .146 with runners in scoring position and .170 with two outs ... pitched 2.0 innings in relief, allowing one hit and no runs with four strikeouts to earn the win against Indiana on Feb. 19 ... pitched 3.0 innings in relief, allowing no hits, no runs and no walks with five strikeouts to earn the win at No. 23 Wake Forest on April 15 ... pitched 2.0 hitless and scoreless innings in relief with three strikeouts to earn the win at No. 23 Wake Forest on April 17 ... pitched 4.0 innings in a starting role, allowing one run with three strikeouts against No. 21 Georgia Tech on May 7 ... pitched 6.0 innings in a starting role, allowing one earned run and one walk with four strikeouts to earn the win in the first game of a doubleheader at No. 9 Virginia on May 15 ... pitched 5.2 innings in a starting role, allowing four hits, two runs and one walk with five strikeouts to earn the win against Boston College on May 20.

2021: NCBWA Stopper-of-the-Year Award Watch List member ... All-ACC Academic selection ... ACC Academic Honor Roll member ... had a 3-6 record, three saves and a 2.23 ERA in 28 relief appearances ... in 44.1 innings pitched, he allowed 43 hits (.257 opponents' batting average), three homers and 15 walks with 52 strikeouts ... tied for fifth in the ACC in appearances ... led the team in ERA, appearances, games finished (16) and pickoffs (3) ... pitched 2.0 innings in relief, allowing no hits and no walks with four strikeouts to record his first career save against Cincinnati on Feb. 20 ... pitched 2.1 innings in relief with six strikeouts against No. 16 South Carolina at Greenville, S.C. on Feb. 27 ... pitched 2.0 innings in relief, allowing one hit, no runs and no walks with three strikeouts against Notre Dame on March 5 ...

pitched 3.0 innings in relief, allowing two hits, no runs and no walks against Notre Dame on March 7 ... pitched 2.0 innings in relief, allowing one hit and no runs with two strikeouts against No. 13 Virginia Tech on March 19 ... pitched 2.0 innings in relief, allowing no walks with three strikeouts to earn the win against No. 13 Virginia Tech on March 21 ... pitched 1.1 hitless and scoreless innings in relief with three strikeouts to record the save at Boston College on March 26 ... pitched 1.2 perfect innings in relief to record the save at NC State on April 3 ... pitched 2.2 innings in relief, allowing no earned runs with two strikeouts against Virginia on April 11 ... pitched a hitless and scoreless inning in relief with two strikeouts to earn the win against Wake Forest on April 23 ... pitched 1.1 innings in relief, allowing no runs and no walks with one strikeout in the first game of a doubleheader against Wake Forest on April 25 ... pitched 1.1 perfect innings in relief with two strikeouts to earn the win against No. 4 Louisville on May 1 ... pitched 3.0 perfect innings in relief with one strikeout against No. 4 Louisville on May 2 ... NCBWA Stopper-of-the-Year Watch List member in the preseason ... played for Wareham in the Cape Cod League in the summer, where he had 10 strikeouts in 8.1 innings pitched over three appearances (two starts).

2020: Freshman All-American by Collegiate Baseball ... ACC Academic Honor Roll member ... had a 1-0 record and an 0.71 ERA in eight relief appearances ... in 12.2 innings pitched, he allowed seven hits (.159 opponents' batting average) and seven walks with 14 strikeouts ... did not allow any of his eight inherited baserunners to score ... pitched 2.0 innings in relief, allowing one hit and no runs with two strikeouts to earn the win against Liberty on Feb. 14; was his first career appearance.

Before Clemson: All-American by Collegiate Baseball and USA Today as a junior and senior ... Mr. Baseball in South Carolina as a senior ... Gatorade Player-of-the-Year in South Carolina as a junior ... SCISA North/South All-Star ... led his team to the state title as a sophomore, junior and senior ... lettered six times in baseball and two times in swimming at Bishop England High School, where he was coached by Mike Darnell.

Personal: Graduated Aug. 12, 2022 with a degree in sociology ... born Geoffrey Eastham Gilbert on May 3, 2001 in Charleston, S.C.

GILBERT'S OVERALL STATS

Year	ERA	W-L	G-S	SV	IP	Н	R	ER	BB	SO
2020	0.71	1-0	8-0	0	12.2	7	1	1	7	14
2021	2.23	3-6	28-0	3	44.1	43	17	11	15	52
2022	5.20	5-2	19-5	0	45.0	43	27	26	17	56
Totals	3 35	9-8	55-5	3	102.0	93	45	38	39	122

#10 BRYAR HAWKINS

INF • R-R • 6-0 • 205 • 4VL

Cumming, Ga. • West Forsyth HS

Three-time ACC Academic Honor Roll member ... a career .273 hitter with a .424 slugging percentage and .364 on-base percentage in 162 games (148 starts) over four seasons ... had 23 doubles, four triples, 18 homers, 86 RBIs, 96 runs, 66 walks, 19 hit-by-pitches and seven steals ... a career .302 hitter with a .391 on-base percentage in 85 ACC regular-season games.

with 38 runs, eight doubles, a triple, nine homers, 43 RBIs, a .420 slugging percentage, .361 on-base percentage, 33 walks, eight hit-by-pitches and two steals in 58 games (58 starts, including 54 at first base and four at third base) ... one of three Tigers to start every game ... had 12 multiple-RBI games ... had a 12-game hitting streak from April to May ... went 2-for-3 with a double, two RBIs and two walks against Indiana on Feb. 19 ... hit a walkoff sacrifice fly in the 10th inning and had a run and two walks against Indiana on Feb. 20 ... went 1-for-2 with a homer, two RBIs and a walk against Hartford on Feb. 25 ... went 3-for-5 with a homer, four RBIs and two runs in the second game of a doubleheader against Hartford on Feb. 26; was 6-for-10 with two homers, nine

2022 SENIORS & PRO SIGNEES

RBIs, five runs and a .615 on-base percentage in the series ... went 2-for-5 with a three-run homer against USC Upstate on March 1 ... went 2-for-4 with an RBI, a walk and steal at South Carolina on March 4; hit the go-ahead, run-scoring single with two outs in the ninth inning ... went 2-for-4 with two runs and a hit-by-pitch against South Carolina at Columbia, S.C. (Segra Park) on March 5; received the Bob Bradley Award, as he was 5-for-12 (.417) with an RBI, three runs, a .500 on-base percentage and steal in the series ... went 1-for-2 with a homer and three walks at No. 10 Louisville on April 30 ... hit a three-run homer at No. 10 Louisville on May 1 ... went 3-for-5 with a double and two RBIs against No. 21 Georgia Tech on May 6 ... went 2-for-4 with a homer and walk against No. 21 Georgia Tech on May 8 ... hit a home run in the second game of a doubleheader at No. 9 Virginia on May 15 ... went 2-for-4 with a homer and three RBIs against Boston College on May 19 ... hit a homer against Boston College on May 20.

2021: ACC Academic Honor Roll member ... hit .315 with 20 runs, six doubles, a triple, homer, 11 RBIs, a .393 slugging percentage, .393 on-base percentage, 13 walks, five hit-by-pitches and two steals in 37 games (31 starts, including 20 at third base, nine at first base and two as the DH) ... hit a team-high .343 with five doubles, a triple, homer, 11 RBIs, nine runs, a .425 onbase percentage and a steal in 23 ACC regular-season games ... went 1-for-4 with three runs, a walk and steal at No. 16 South Carolina on Feb. 28 ... went 2-for-4 with a three-run triple against No. 13 Virginia Tech on March 19 ... went 3-for-5 with a grand slam and double against Duke on May 21 ... went 3-for-3 with a double, RBI and walk against Duke on May 22; was 6-for-10 with two doubles, a homer, five RBIs and a .667 on-base percentage in the series.

2020: ACC Academic Honor Roll member ... hit .286 with seven runs, a double, triple, homer, nine RBIs, a .408 slugging percentage, .309 on-base percentage, two walks, a hit-by-pitch and steal in 15 games (13 starts, including 10 at third base and three at first base) ... tied for 19th in the nation in sacrifice flies (3) ... tied for fourth in the ACC in sacrifice flies ... led the team in sacrifice flies ... tied for the team lead in triples ... did not commit an error in 44 chances, including 25 chances as a third-baseman ... had a pinch-hit, bases-loaded walk to score the go-ahead run in the eighth inning against Stony Brook on Feb. 23 ... hit a two-run homer against Boston College on March 7 ... went 3-for-4 with two RBIs and a run against Boston College on March 8.

2019: Hit .287 with 31 runs, eight doubles, a triple, seven homers, 23 RBIs, a .452 slugging percentage, .365 on-base percentage, 18 walks, five hit-by-pitches and two steals in 52 games (46 starts, including 30 at first base and 16 as the DH) ... hit .324 with six homers, four doubles, 13 RBIs, 25 runs, a .400 on-base percentage and two steals in 30 ACC regular-season games (28 starts) ... had 13 multiple-hit games ... had five two-hit games in a row from March 24-31 ... had an 11-game hitting streak in April ... hit a pinch-hit, three-run homer in the second game of a doubleheader against VMI on Feb. 23; was his first career game ... went 4-for-5 with a homer, three RBIs, three runs and a hit-by-pitch in the second game of a doubleheader against No. 3 North Carolina on March 9 ... went 2-for-4 with two RBIs, two runs and a walk at Virginia Tech on March 31; was 6-for-11 (545) with two doubles, four RBIs, six runs, three walks and a .643 on-base percentage in the series ... hit a homer against No. 8 Louisville on April 6 ... hit a homer at Florida State on April 13 ... had a triple and an RBI at Georgia on April 16; tied the school record with nine at-bats ... went 4-for-5 with two homers and a steal at No. 11 Georgia Tech on April 26 ... went 1-for-3 with a homer and walk against Wake Forest on May 16 ... went 2-for-3 with two runs, two walks and a steal against Wake Forest on May 17 ... went 3-for-3 with a double, run, walk and hit-by-pitch against Jacksonville State in the Oxford Regional on June 2.

Before Clemson: All-state selection ... region MVP as a junior ... lettered four times in baseball at West Forsyth High School, where he was coached by Mike Pruitt.

Personal: Graduated May 12, 2022 with a degree in sports communication ... born Robert Bryar Hawkins on June 9, 1999 in Cumming, Ga.

HAWKINS' OVERALL STATS

Year	AVG	G-S	AB	R	н	2B	3В	HR	RBI	OB%	SB
2019	.287	52-46	188	31	54	8	1	7	23	.365	2-2
2020	.286	15-13	49	7	14	1	1	1	9	.309	1-1
2021	.299	37-31	117	20	35	6	1	1	11	.393	2-2
2022	.242	58-58	207	38	50	8	1	9	43	.361	2-2
Totals	.273	162-148	561	96	153	23	4	18	86	.364	7-7

#29 MAX WAGNER

INF • R-R • 6-0 • 215 • 2VL Green Bay, Wis. • Preble HS

Two-time ACC Academic Honor Roll member ... was used as a late-inning defensive replacement at third base in 2021 and the same in the first five games of 2022, but emerged as one of the nation's best hitters in 2022 ... a career .324 hitter with a .704 slugging percentage and .445 on-base percentage in 93 games (76 starts) over two seasons ... had 20 doubles, a triple, 29 homers, 85 RBIs, 82 runs, 56 walks, eight hit-by-pitches and four steals ... second in Tiger history in slugging percentage.

2022: Drafted in the second round (No. 42 overall pick) by the Baltimore Orioles and signed in July ... Dick Howser Trophy finalist ... Golden Spikes Award semifinalist ... first-team All-American by ABCA, Baseball America, Collegiate Baseball, D1Baseball, NCBWA and Perfect Game ... District IV co-player-of-the-year by NCBWA ... first-team All-Atlantic Region by ABCA ... ACC Playerof-the-Year ... First-Team All-ACC selection ... won the Frank Howard Award, given to a Clemson student-athlete for bringing honor to the university ... won the Mitchell Award, given to the team's most valuable player ... All-ACC Academic selection ... ACC Academic Honor Roll member ... hit .369 with 66 runs. 15 doubles, a triple. 27 homers, 76 RBIs, an .852 slugging percentage, a .496 on-base percentage, 45 walks, eight hit-by-pitches and two steals in 58 games (54 starts at third base) ... tied for third in ACC history in homers ... first in Tiger history in at-bats per homer (7.5), tied for first in homers, second in slugging percentage and tied for fifth in extra-base hits (43) ... second in the nation in slugging percentage, tied for third in homers, tied for fourth in homers per game (0.47), 13th in RBIs per game (1.31), tied for 13th in RBIs, tied for 17th in total bases (173) and 18th in on-base percentage ... first in the ACC in homers, first in slugging percentage, first in OPS (1.348), third in on-base percentage, fourth in RBIs, fourth in total bases, sixth in batting average, tied for seventh in walks and tied for ninth in runs ... led the team in batting average, runs, hits (75), doubles, homers, extrabase hits, RBIs, total bases (173), slugging percentage, walks, on-base percentage, OPS, two-out RBIs (20), multiple-RBI games (20) and multiple-homer games (5) ... tied for the team lead in games and triples ... had five two-homer games ... had 21 multiple-hit games ... reached base in all 29 ACC regular-season games ... hit .427 with 23 homers and 60 RBIs after the third inning \dots had a 12-game hitting streak from April to May \dots had an 18-game run streak from April to May ... hit a homer in five consecutive games in April to tie a school record, as he hit seven homers during that stretch ... ended the season on a 42-game on-base streak ... named one of 15 national players-of-the-week by Collegiate Baseball, national co-hitter-of-the-week by NCBWA and ACC Player-of-the-Week on April 25 for his five games from April 19-24; was 8-for-19 (.421) with six homers, a double, 10 RBIs, eight runs and three walks in five games ... named one of 13 national players-of-the-week by Collegiate Baseball and ACC Player-of-the-Week on May 2 for his five games from April 26 to May 1; was 13-for-20 (.650) with four homers, two doubles, 14 RBIs, 11 runs and four walks in five games; became

weekly honors in back-to-back weeks ... went 1-for-2 with a homer, two RBIs, two runs and two walks off the bench against Indiana on Feb. 19 ... went 4-for-6 with a homer, double, five RBIs, four runs and a walk in the second game of a doubleheader against Hartford on Feb. 26: was 7-for-11 (.636) with a homer, two doubles, six RBIs, five runs and a .643 on-base percentage in the series ... went 2-for-4 with a double, RBI, two runs and a walk against South Carolina at Columbia, S.C. (Segra Park) on March 5 ... went 2-for-4 with a two-run homer against Northeastern on March 11 ... went 2-for-4 with a homer against Northeastern on March 13; was 5-for-10 with two homers, a double, three RBIs, four runs and a .615 on-base percentage in the series ... went 3-for-5 with a homer, four RBIs, three runs and a walk against No. 23 Miami (Fla.) on March 20 ... went 3-for-4 with a homer, double, two runs and a walk against Coastal Carolina on March 22 ... went 1-for-3 with a homer and walk in the second game of a doubleheader at Pittsburgh on March 25 ... hit a homer and sacrifice fly against No. 10 Georgia on April 5 ... went 2-for-3 with two homers and a walk at No. 6 Notre Dame on April 10 ... went 4-for-5 with a double, triple, two RBIs and two runs against USC Upstate at Greenville, S.C. on April 12 ...went 2-for-4 with a homer, double, four RBIs and two runs at No. 23 Wake Forest on April 17 ... went 1-for-3 with a homer, two runs and two walks at No. 10 Georgia on April 19 ... went 2-for-5 with a homer against East Tennessee State on April 20 ... hit two homers, including the go-ahead grand slam on an 0-2 pitch in the eighth inning, against No. 9 Florida State on April 22 ... hit two homers against No. 9 Florida State on April 23; hit four home runs and a double in the series ... went 3-for-5 with two homers, six RBIs and three runs against No. 22 Wofford on April 27 ... went 3-for-4 with a double and run at No. 10 Louisville on April 29 ... went 2-for-3 with a double, two RBIs, two runs and two walks at No. 10 Louisville on April 30 ... went 4-for-5 with two homers, five RBIs and three runs at No. 10 Louisville on May 1; was 9-for-12 with two homers, two doubles, seven RBIs and six runs in the series ... went 2-for-3 with a homer, two RBIs, three runs and two walks against No. 21 Georgia Tech on May 8 ... went 2-for-4 with a homer, three RBIs and two walks against College of Charleston at Columbia, S.C. on May 10 ... hit a two-run homer at No. 9 Virginia on May 13 ... went 2-for-4 with a homer, two RBIs, three runs, a walk and steal against Boston College on May 19 ... went 2-for-4 with a three-run homer against Boston College on May 20 ... hit a two-run homer against No. 2 Virginia Tech in the ACC Tournament on May 26.

the first Tiger since 2012 (Richie Shaffer) to win ACC

2021: ACC Academic Honor Roll member ... hit .214 with 16 runs, five doubles, two homers, nine RBIs, a .345 slugging percentage, .305 on-base percentage, 11 walks and two steals in 35 games (22 starts at third base) ... led the team in games off the bench (13) ... went 1-for-2 with a homer, two runs and two walks against East Tennessee State on March 2 ... went 1-for-4 with a three-run homer, two runs and a walk against Notre Dame on March 5 ... went 2-for-3 with two runs and a walk at NC State on April 4; was 5-for-10 with two doubles, five runs and two walks in the series ... played for Green Bay in the Northwoods League, where he hit .313 with five doubles, a triple, six homers, 19 RBIs and 28 runs in 31 games; Northwoods League AlI-Star Game selection.

Before Clemson: Wisconsin Gatorade Player-of-the-Year ... three-time conference player-of-the-year ... lettered multiple times in baseball and basketball at Preble High School, where he was coached by Andy Conard.

Personal: Majoring in sports communication ... born Maxwell Marvin David Wagner on Aug. 19, 2001 in Green Bay, Wis.

WAGNER'S OVERALL STATS

Year	AVG	G-S	AB	R	н	2B	3B	HR	RBI	0B%	SB
2021	.214	35-22	84	16	18	5	0	2	9	.305	2-2
2022	.369	58-54	203	66	75	15	1	27	76	.496	2-3
Totals	324	93-76	287	82	93	20	1	29	85	445	4-5


2022 HOME RUNS

#	Player ^(#)	Opponent (Date)	Inn.	Outs	н	^L/R
1.	Blackwell ⁽¹⁾	Indiana (2-18)	2	1	1	R
2.	Wagner ⁽¹⁾	Indiana (2-19)	7	0	1	R
3.	Grice ⁽¹⁾	Indiana (2-20)	3	2	2	R
4.	Grice ⁽²⁾	College of Charleston (2-22)	3	2	2	R
5.	Grice ⁽³⁾	Hartford (2-25)	3	2	2	R
6.	Hawkins ⁽¹⁾	Hartford (2-25)	4	0	1	R
7.	Fairey ⁽¹⁾	Hartford (2-26)(1)	6	1	2	R
8.	Hawkins ⁽²⁾	Hartford (2-26)(2)	2	2	3	R
9.	Wagner ⁽²⁾	Hartford (2-26)(2)	8	2	3	R
10.	Hawkins(3)	USC Upstate (3-1)	1	1	3	L
11.	French ⁽¹⁾	USC Upstate (3-1)	8	0	1	R
12.	Brewer ⁽¹⁾	USC Upstate (3-1)	8	0	2	L
13.	French ⁽²⁾	South Carolina (3-4)	8	2	1	R
14.	Ingle ⁽¹⁾	South Carolina (3-6)	8	0	1	R
15.	Wagner ⁽³⁾	Northeastern (3-11)	5	2	2	R
16.	French ⁽³⁾	Northeastern (3-11)	6	0	1	R
17.	Ingle ⁽²⁾	Northeastern (3-12)	5	0	1	R
18.	Grice ⁽⁴⁾	Northeastern (3-12)	7	1	1	R
19.	Wagner ⁽⁴⁾	Northeastern (3-13)	7	2	1	R
20.	French ⁽⁴⁾	Northeastern (3-13)	8	0	1	R
21.	Wright ⁽¹⁾	* Miami (Fla.) (3-18)	8	0	1	R
22.	Wright ⁽²⁾	* Miami (Fla.) (3-18)	9	1	1	R
23.	Blackwell ⁽²⁾	* Miami (Fla.) (3-20)	1	0	1	R
24.	Wagner ⁽⁵⁾	* Miami (Fla.) (3-20)	4	0	2	R
25.	Corbitt ⁽¹⁾	* Miami (Fla.) (3-20)	5	1	2	R
26.	Brewer ⁽²⁾	* Miami (Fla.) (3-20)	8	1	2	R
27.	Corbitt ⁽²⁾	* Miami (Fla.) (3-20)	8	2	2	L
28.	Blackwell ⁽³⁾	Coastal Carolina (3-22)	3	1	2	R
29.	Brewer ⁽³⁾	Coastal Carolina (3-22)	4	1	2	R
30.	Brewer ⁽⁴⁾	Coastal Carolina (3-22)	6	0	1	R
31.	Wagner ⁽⁶⁾	Coastal Carolina (3-22)	7	2	1	R
32.	Ingle ⁽³⁾	Coastal Carolina (3-22)	9	0	1	R
33.	Ingle ⁽⁴⁾	* Pittsburgh (3-25)(2)	1	2	1	R
34.	Corbitt ⁽³⁾	* Pittsburgh (3-25)(2)	7	2	2	R
35.	Wagner ⁽⁷⁾	* Pittsburgh (3-25)(2)	8	0	1	R

36.	Wright ⁽³⁾	Winthrop (3-29)	2	1	2	L
	Corbitt ⁽⁴⁾	Winthrop (3-29)	5	0	3	F
38.	Wright ⁽⁴⁾	* NC State (4-2)	2	1	1	F
39.	Wright ⁽⁵⁾	* NC State (4-3)	4	0	2	F
40.	Ingle ⁽⁵⁾	Georgia (4-5)	1	1	1	F
41.	Wright ⁽⁶⁾	Georgia (4-5)	1	1	1	F
42.	Wagner ⁽⁸⁾	Georgia (4-5)	6	0	1	L
43.	Wagner ⁽⁹⁾	* Notre Dame (4-10)	4	0	1	F
44.	Wagner ⁽¹⁰⁾	* Notre Dame (4-10)	6	1	1	F
45.	Corbitt ⁽⁵⁾	* Notre Dame (4-10)	6	1	1	F
46.	Grice ⁽⁵⁾	* Wake Forest (4-17)	2	1	1	F
47.	Lewis ⁽¹⁾	* Wake Forest (4-17)	2	2	1	F
48.	Corbitt ⁽⁶⁾	* Wake Forest (4-17)	6	0	2	F
49.	Wagner ⁽¹¹⁾	* Wake Forest (4-17)	7	2	3	L
50.	Grice ⁽⁶⁾	* Wake Forest (4-17)	7	2	2	L
51.	French ⁽⁵⁾	Georgia (4-19)	3	0	1	F
52.	Grice ⁽⁷⁾	Georgia (4-19)	4	1	3	L
53.	Wagner ⁽¹²⁾	Georgia (4-19)	7	1	1	F
54.	Wagner ⁽¹³⁾	East Tennessee State (4-20)	2	0	1	F
	Wright ⁽⁷⁾	East Tennessee State (4-20)	3	1	3	L
	Wagner ⁽¹⁴⁾	* Florida State (4-22)	4	1	1	L
	Wagner ⁽¹⁵⁾	* Florida State (4-22)	8	1	4	F
	Wright ⁽⁸⁾	* Florida State (4-23)	1	2	1	L
59.	Wagner ⁽¹⁶⁾	* Florida State (4-23)	1	2	1	L
60.	Wagner ⁽¹⁷⁾	* Florida State (4-23)	6	0	1	L
61.	Grice ⁽⁸⁾	* Florida State (4-24)	2	0	3	F
62.	Grice ⁽⁹⁾	Presbyterian (4-26)	3	0	1	L
	Corbitt ⁽⁷⁾	Presbyterian (4-26)	5	1	2	F
64.	Ingle ⁽⁶⁾	Wofford (4-27)	2	2	2	F
	Corbitt ⁽⁸⁾	Wofford (4-27)	4	1	2	F
66.	Wagner ⁽¹⁸⁾	Wofford (4-27)	5	1	3	F
67.	Wagner ⁽¹⁹⁾	Wofford (4-27)	7	1	1	L
68.	Lewis ⁽²⁾	Wofford (4-27)	8	1	1	L
	Hawkins ⁽⁴⁾	* Louisville (4-30)	2	1	1	F
_	Corbitt ⁽⁹⁾	* Louisville (4-30)	9	0	2	L
71.	Wright ⁽⁹⁾	* Louisville (5-1)	2	0	1	F

72.	Wagner ⁽²⁰⁾	* Louisville (5-1)	3	1	3	L
73.	Ingle ⁽⁷⁾	* Louisville (5-1)	5	0	2	R
74.	Corbitt(10)	* Louisville (5-1)	5	1	2	R
75.	Wagner ⁽²¹⁾	* Louisville (5-1)	9	0	2	R
76.	Hawkins ⁽⁵⁾	* Louisville (5-1)	9	0	3	R
77.	French ⁽⁶⁾	* Georgia Tech (5-6)	5	2	2	R
78.	Grice ⁽¹⁰⁾	* Georgia Tech (5-7)	5	1	2	R
79.	Grice ⁽¹¹⁾	* Georgia Tech (5-7)	6	2	3	R
80.	French ⁽⁷⁾	* Georgia Tech (5-8)	2	0	1	R
81.	Ingle ⁽⁸⁾	* Georgia Tech (5-8)	2	2	3	R
82.	Wagner ⁽²²⁾	* Georgia Tech (5-8)	4	0	2	R
83.	Hawkins ⁽⁶⁾	* Georgia Tech (5-8)	4	1	1	R
84.	Troyer ⁽¹⁾	* Georgia Tech (5-8)	5	1	1	R
85.	Wagner ⁽²³⁾	& College of Charleston (5-10)	6	1	2	R
86.	Corbitt(11)	* Virginia ^v (5-13)	1	2	2	L
87.	French ⁽⁸⁾	* Virginia ^v (5-13)	2	0	1	L
88.	Wagner ⁽²⁴⁾	* Virginia ^v (5-13)	5	0	2	R
89.	Wright ⁽¹⁰⁾	* Virginia (5-15) ⁽¹⁾	6	1	1	R
90.	Taylor ⁽¹⁾	* Virginia (5-15) ⁽¹⁾	8	1	1	R
91.	Hawkins ⁽⁷⁾	* Virginia (5-15) ⁽²⁾	9	0	1	R
92.	Grice ⁽¹²⁾	* Boston College (5-19)	3	0	1	R
93.	Wagner ⁽²⁵⁾	* Boston College (5-19)	5	1	1	R
94.	Hawkins ⁽⁸⁾	* Boston College (5-19)	6	0	2	R
95.	Hawkins ⁽⁹⁾	* Boston College (5-20)	4	2	1	R
96.	Wagner ⁽²⁶⁾	* Boston College (5-20)	7	2	3	R
97.	Garris ⁽¹⁾	* Boston College (5-21)	8	0	2	L
98.	Wright ⁽¹¹⁾	+ Virginia Tech (5-26)	2	0	2	R
99.	Wagner ⁽²⁷⁾	+ Virginia Tech (5-26)	3	1	2	R
	Troyer ⁽²⁾	+ Virginia Tech (5-26)	4	0	2	R
*	ACC regular-	season game; & - Columbia,	S.C.	(Seg	ra Pa	rk)

* - ACC regular-season game; & - Columbia, S.C. (Segra Park); + - ACC Tournament at Charlotte, N.C.; Y - due to inclement weather, game was completed on May 14; A - pitcher throws; H -1...solo, 2...2-run, 3...3-run, 4...grand slam; Note: **Bold** denotes a Clemson home game.



PRO SIGNEES

Year			Organization
1954	Doug Kingsmore, OF	FA	Orioles
1958	Billy O'Dell, P Bud Spiers, SS	FA FA	Orioles Athletics
1959	Larry Bagwell, 3B	FA	Senators
1505	Doug Hoffman, OF	FA	Senators
	Harold Stowe, P	FA	Yankees
1960	Ty Cline, OF	FA	Indians
1962		FA	Yankees
1963	Gene Harbeson, P	FA	Giants
	Johnny Jones, OF	FA	Braves
	Elmo Lam, SS	FA	Phillies
1965	Tommy Chapman, P	9	Phillies
	Jack McCall, SS	*12	Orioles
	Rusty Adkins, OF	*14	Astros
1966	Jack McCall, SS	15	Angels
	George Sutton, OF	*39	Mets
	Rusty Adkins, SS	*\$7 *\$7	Tigers
	Charlie Watson, P Charlie Watson, P	*#6	Indians Athletics
1967	Garry Helms, SS	12	Pirates
1507	Eddie Barbary, C	FA	Pirates
	Mike McCall, 3B	FA	Phillies
		*#\$7	Athletics
	Charlie Watson, P	#\$7	Senators
1968	Nelson Gibson, P	24	Pilots
	Bill James, P	FA	Indians
	John Curtis, P	\$1	Red So
1970	Don Russell, 3B	\$1	Astros
1971	Johnny Severs, OF	\$4	Met
1972	Craig White, OF	*6	Angels
	Rusty Gerhardt, P	12	Padre
1973	Craig White, OF	12	Yankees
	Lindsay Graham, P	26	Rangers
1074	Ken Bagwell, 2B	#3	White So
1974	Steve Cline, P	6	Giants
	Richard Haynes, P	8	Astros
1975	Lin Hamilton, C	10 \$1	Padre: Athletic:
1976	Denny Walling, OF Kurt Seibert, SS	3	Cub
1370	Chuck Porter, P	7	Angel
	Bob Mahony, P	FA	Orioles
1977	Dave Caldwell, OF	4	Oriole
	Ron Musselman, P	5	Mariner
	Bill Foley, C	6	Brewer
	Billy Wingo, 2B	FA	Braves
1978	Pete Peltz, 3B	9	Indians
	Robert Bonnette, SS	*20	Indians
1979	Mike Sullivan, P	1	Reds
	Brian Snyder, P	7	Mariner
	Bill Schroeder, C	8	Brewer
	Tony Masone, OF	10	Red
	Len Bradley, P Dave Buffamoyer, C	*10 13	Indian: Yankee:
	Todd Freeman, 3B	FA	Brewer
	Pete Khoury, OF	FA	Yankee
	Tim Teufel, 2B	*\$3	White So:
1980	Mike Brown, P	2	Red So
	Tim Teufel, 2B	2	Twin
	Len Bradley, P	5	White So:
	Neil Simons, OF	14	Astro
	Billy Weems, OF	20	Astro
	Bobby Kenyon, P	25	Dodger
	Robbie Allen, SS	\$1	Dodger
	Robbie Allen, SS	*#4	Dodger
1981	· ,	3	Blue Jay
	Greg Guin, 1B	12	Cardinal
1982	Danny Sheaffer, C	#1	Red So
1902	Jimmy Key, P Mark Davidson, OF	3 11	Blue Jay: Twin:
	Jeff Gilbert, P	*32	Giant
	Coe Brier, C	FA	Twin
	Ricky Hester, OF	*\$4	Indian
1983	Jeff Gilbert, P	10	Brewer
	Ricky Hester, SS	25	Ranger
	Scott Parrish, P	*26	Dodger
1984	Brooks Shumake, 3B	5	Red
	Scott Powers, SS	17	Brave
	Scott Parrish, P	21	Athletic
	Tim Rice, P	22	Cub
1985	John Pawlowski, P	6	White So
	Jim McCollom, C	9	Angel
	George Stone, P	18	White So:
	Tommy Smith, 1B	23	Giant
100=		1	Brewer
1987	Bill Spiers, SS		D -
1987	Bert Heffernan, C	*9	
1987	Bert Heffernan, C Chuck Baldwin, 2B	*9 11	Indian
1987	Bert Heffernan, C	*9	Rangers Indians Blue Jays Mariners

		1/1/	UUI
1988	Bert Heffernan, C	9	Brewers
	Jerry Brooks, 3B	12	Dodgers
	Mike Pomeranz, P	13	Twins
	Brian Barnes, P Randy Mazey, OF	*25 28	Orioles Indians
	Burke Fairey, OF	FA	Cubs
	Phillip Lowery, P	FA	Braves
1989	Mike Milchin, P	2	Cardinals
	Brian Barnes, P Mike Couture, C	4 *12	Expos
	Alan Botkin, P	23	Angels Cardinals
	Henry Threadgill, 2B	34	Angels
	Rusty Charpia, SS	38	Brewers
1990	Tim Parker, P Brian Kowitz, OF	3 9	Cubs Braves
	Ron Frazier, P	12	Yankees
	Brian Faw, P	17	Yankees
	David Tripp, P	25	Athletics
	Mike Couture, C Tim Rigsby, SS	28 FA	Brewers Indians
1991	Joe DeBerry, 1B	3	Reds
	Jim Crowley, 2B	11	Red Sox
	Todd Stefan, SS	FA	Cubs
1992	Scott Miller, P	3 5	Athletics Reds
	Jason Angel, P Paxton Briley, P	5	Angels
	Ted Corbin, SS	21	Twins
	Kevin Northrup, OF	31	Expos
	Aaron Jersild, P	43	Blue Jays
1993	Mike Lockhart, C Keith Williams, OF	FA 7	Indians Giants
1333	Billy McMillon, OF	8	Marlins
	Chris Carter, C	30	Brewers
1004	Chad Phillips, P	*41	Marlins
1994	Andy Taulbee, P Mike Hampton, 3B	2	Giants Reds
	Scott Winchester, P	*16	Tigers
	Mike Holtz, P	17	Angels
1995	David Miller, 1B	1	Indians
	Shane Monahan, OF Seth Brizek, SS	2 8	Mariners Mariners
	Mark Watson, P	*8	Marlins
	Jason Dawsey, P	10	Brewers
	Jason Dawscy, i	10	DICWCIS
	Jeff Sauve, P	11	Red Sox
1006	Jeff Sauve, P Scott Winchester, P	11 14	Red Sox Indians
1996	Jeff Sauve, P Scott Winchester, P Kris Benson, P	11	Red Sox Indians Pirates
1996	Jeff Sauve, P Scott Winchester, P Kris Benson, P Billy Koch, P David Shepard, P	11 14	Red Sox Indians
1996	Jeff Sauve, P Scott Winchester, P Kris Benson, P Billy Koch, P David Shepard, P Ken Vining, P	11 14 1 1 3 4	Red Sox Indians Pirates Blue Jays Reds Giants
1996	Jeff Sauve, P Scott Winchester, P Kris Benson, P Billy Koch, P David Shepard, P Ken Vining, P Brian Matz, P	11 14 1 1 3 4 9	Red Sox Indians Pirates Blue Jays Reds Giants Expos
1996	Jeff Sauve, P Scott Winchester, P Kris Benson, P Billy Koch, P David Shepard, P Ken Vining, P Brian Matz, P Paul Galloway, 3B	11 14 1 1 3 4 9 14	Red Sox Indians Pirates Blue Jays Reds Giants Expos Giants
	Jeff Sauve, P Scott Winchester, P Kris Benson, P Billy Koch, P David Shepard, P Ken Vining, P Brian Matz, P	11 14 1 1 3 4 9 14 17 *40	Red Sox Indians Pirates Blue Jays Reds Giants Expos Giants Rockies Athletics
1996 1997	Jeff Sauve, P Scott Winchester, P Kris Benson, P Billy Koch, P David Shepard, P Ken Vining, P Brian Matz, P Paul Galloway, 3B Doug Livingston, 2B	11 14 1 1 3 4 9 14 17	Red Sox Indians Pirates Blue Jays Reds Giants Expos Giants Rockies Athletics Twins
1997	Jeff Sauve, P Scott Winchester, P Kris Benson, P Billy Koch, P David Shepard, P Ken Vining, P Brian Matz, P Paul Galloway, 3B Doug Livingston, 2B Gary Burnham, OF Matthew LeCroy, C Gary Burnham, OF	11 14 1 3 4 9 14 17 *40 ^\$ 22	Red Sox Indians Pirates Blue Jays Reds Giants Expos Giants Rockies Athletics Twins
	Jeff Sauve, P Scott Winchester, P Kris Benson, P Billy Koch, P David Shepard, P Ken Vining, P Brian Matz, P Paul Galloway, 3B Doug Livingston, 2B Gary Burnham, OF Matth Padgett, OF	11 14 1 1 3 4 9 14 17 *40 ^S 22	Red Sox Indians Pirates Blue Jays Reds Giants Expos Giants Rockies Athletics Twins Phillies
1997 1998	Jeff Sauve, P Scott Winchester, P Kris Benson, P Billy Koch, P David Shepard, P Ken Vining, P Brian Matz, P Paul Galloway, 3B Doug Livingston, 2B Gary Burnham, OF Matthew LeCroy, C Gary Burnham, OF Matt Padgett, OF Matt White, P Scott Clackum, P	11 14 1 3 4 9 14 17 *40 ^\$ 22	Red Sox Indians Pirates Blue Jays Reds Giants Expos Giants Rockies Athletics Twins
1997	Jeff Sauve, P Scott Winchester, P Kris Benson, P Billy Koch, P David Shepard, P Ken Vining, P Brian Matz, P Paul Galloway, 3B Doug Livingston, 2B Gary Burnham, OF Matthew LeCroy, C Gary Burnham, OF Matt Padgett, OF Matt White, P Scott Clackum, P Mike Paradis, P	11 14 1 3 4 9 14 17 *40 ^\$ 22 5 15 FA	Red Sox Indians Pirates Blue Jays Reds Giants Expos Giants Rockies Athletics Twins Phillies Marlins Indians Marlins Orioles
1997 1998	Jeff Sauve, P Scott Winchester, P Kris Benson, P Billy Koch, P David Shepard, P Ken Vining, P Brian Matz, P Paul Galloway, 3B Doug Livingston, 2B Gary Burnham, OF Matthew LeCroy, C Gary Burnham, OF Matt Padgett, OF Matt White, P Scott Clackum, P Mike Paradis, P Chris Heck, P	11 14 1 1 3 4 9 14 17 *40 *S 22 5 15 FA	Red Sox Indians Pirates Blue Jays Reds Giants Expos Giants Rockies Athletics Twins Phillies Marlins Indians Marlins Orioles Padres
1997 1998	Jeff Sauve, P Scott Winchester, P Kris Benson, P Billy Koch, P David Shepard, P Ken Vining, P Brian Matz, P Paul Galloway, 3B Doug Livingston, 2B Gary Burnham, OF Matthew LeCroy, C Gary Burnham, OF Matt Padgett, OF Matt White, P Scott Clackum, P Mike Paradis, P Chris Heck, P Brian Adams, P	11 14 1 1 3 4 9 14 17 *40 *5 22 5 15 FA 1 5	Red Sox Indians Pirates Blue Jays Reds Giants Expos Giants Rockies Athletics Twins Phillies Marlins Indians Marlins Orioles
1997 1998	Jeff Sauve, P Scott Winchester, P Kris Benson, P Billy Koch, P David Shepard, P Ken Vining, P Brian Matz, P Paul Galloway, 3B Doug Livingston, 2B Gary Burnham, OF Matthew LeCroy, C Gary Burnham, OF Matt Padgett, OF Matt White, P Scott Clackum, P Mike Paradis, P Chris Heck, P	11 14 1 1 3 4 9 14 17 *40 *S 22 5 15 FA	Red Sox Indians Pirates Blue Jays Reds Giants Expos Giants Rockies Athletics Twins Phillies Marlins Indians Marlins Orioles Padres Padres
1997 1998 1999	Jeff Sauve, P Scott Winchester, P Kris Benson, P Billy Koch, P David Shepard, P Ken Vining, P Brian Matz, P Paul Galloway, 3B Doug Livingston, 2B Gary Burnham, OF Matthew LeCroy, C Gary Burnham, OF Matt Padgett, OF Matt Padgett, OF Matt White, P Scott Clackum, P Mike Paradis, P Chris Heck, P Brian Adams, P Doug Roper, SS/P Ryan Mottl, P Kurt Bultmann, 2B	11 14 1 3 4 9 14 17 *40 *5 5 FA 1 5 *11 26 *27 34	Red Sox Indians Pirates Blue Jays Reds Giants Expos Giants Rockies Athletics Twins Phillies Marlins Indians Marlins Orioles Padres Padres Blue Jays Rangers Pirates
1997 1998	Jeff Sauve, P Scott Winchester, P Kris Benson, P Billy Koch, P David Shepard, P Ken Vining, P Brian Matz, P Paul Galloway, 3B Doug Livingston, 2B Gary Burnham, OF Matthew LeCroy, C Gary Burnham, OF Matt Padgett, OF Matt White, P Scott Clackum, P Mike Paradis, P Chris Heck, P Brian Adams, P Doug Roper, SS/P Ryan Mottl, P Kurt Bultmann, 2B Patrick Boyd, OF	11 14 1 3 4 9 14 17 *40 *5 5 FA 1 5 *11 26 *27 34 *4	Red Sox Indians Pirates Blue Jays Reds Giants Expos Giants Rockies Athletics Twins Phillies Marlins Indians Marlins Orioles Padres Padres Blue Jays Rangers Pirates
1997 1998 1999	Jeff Sauve, P Scott Winchester, P Kris Benson, P Billy Koch, P David Shepard, P Ken Vining, P Brian Matz, P Paul Galloway, 3B Doug Livingston, 2B Gary Burnham, OF Matthew LeCroy, C Gary Burnham, OF Matt Padgett, OF Matt White, P Scott Clackum, P Mike Paradis, P Chris Heck, P Brian Adams, P Doug Roper, SS/P Ryan Mottl, P Kurt Bultmann, 2B Patrick Boyd, OF Ryan Mottl, P	11 14 1 3 4 4 9 14 17 *40	Red Sox Indians Pirates Blue Jays Reds Giants Expos Giants Rockies Athletics Twins Phillies Marlins Indians Marlins Orioles Padres Padres Blue Jays Rangers Pirates Pirates Reds
1997 1998 1999	Jeff Sauve, P Scott Winchester, P Kris Benson, P Billy Koch, P David Shepard, P Ken Vining, P Brian Matz, P Paul Galloway, 3B Doug Livingston, 2B Gary Burnham, OF Matthew LeCroy, C Gary Burnham, OF Matt Padgett, OF Matt White, P Scott Clackum, P Mike Paradis, P Chris Heck, P Brian Adams, P Doug Roper, SS/P Ryan Mottl, P Kurt Bultmann, 2B Patrick Boyd, OF	11 14 1 3 4 9 14 17 *40 *5 5 FA 1 5 *11 26 *27 34 *4	Red Sox Indians Pirates Blue Jays Reds Giants Expos Giants Rockies Athletics Twins Phillies Marlins Indians Marlins Orioles Padres Padres Blue Jays Rangers Pirates
1997 1998 1999	Jeff Sauve, P Scott Winchester, P Kris Benson, P Billy Koch, P David Shepard, P Ken Vining, P Brian Matz, P Paul Galloway, 3B Doug Livingston, 2B Gary Burnham, OF Matthew LeCroy, C Gary Burnham, OF Matt Padgett, OF Matt White, P Scott Clackum, P Mike Paradis, P Chris Heck, P Brian Adams, P Doug Roper, SS/P Ryan Mottl, P Kurt Bultmann, 2B Patrick Boyd, OF Ryan Mottl, P Scott Berney, P Mike Calitri, INF Justin Lombardi, P	11 14 1 1 3 4 9 14 17 *40 *S 22 5 15 FA 1 26 *27 34 *4 6 18 18 18 18 18 18 18 18 18 18	Red Sox Indians Pirates Blue Jays Reds Giants Expos Giants Rockies Athletics Twins Phillies Marlins Indians Marlins Orioles Padres Padres Plue Jays Rangers Pirates Reds Rockies Reds Marlins
1997 1998 1999	Jeff Sauve, P Scott Winchester, P Kris Benson, P Billy Koch, P David Shepard, P Ken Vining, P Brian Matz, P Paul Galloway, 3B Doug Livingston, 2B Gary Burnham, OF Matthew LeCroy, C Gary Burnham, OF Matt Padgett, OF Matt White, P Scott Clackum, P Mike Paradis, P Chris Heck, P Brian Adams, P Doug Roper, SS/P Ryan Mottl, P Kurt Bultmann, 2B Patrick Boyd, OF Ryan Mottl, P Scott Berney, P Mike Calitri, INF Justin Lombardi, P Henrí Stanley, OF	11 14 1 1 3 4 9 14 17 *40 °S 22 5 15 FA 1 26 *27 34 *4 6 18 FA FA FA FA FA	Red Sox Indians Pirates Blue Jays Reds Giants Expos Giants Rockies Athletics Twins Indians Marlins Orioles Padres Padres Blue Jays Rangers Pirates Pirates Reds Rockies Reds Rockies Reds Marlins Astros
1997 1998 1999	Jeff Sauve, P Scott Winchester, P Kris Benson, P Billy Koch, P David Shepard, P Ken Vining, P Brian Matz, P Paul Galloway, 3B Doug Livingston, 2B Gary Burnham, OF Matthew LeCroy, C Gary Burnham, OF Matt Padgett, OF Matt White, P Scott Clackum, P Mike Paradis, P Chris Heck, P Brian Adams, P Doug Roper, SS/P Ryan Mottl, P Kurt Bultmann, 2B Patrick Boyd, OF Ryan Mottl, P Scott Berney, P Mike Calitri, INF Justin Lombardi, P Henrí Stanley, OF Justin Singleton, OF/INF	11 14 1 1 3 4 9 14 17 *40 *S 22 5 15 FA 1 26 *27 34 *4 6 18 18 18 18 18 18 18 18 18 18	Red Sox Indians Pirates Blue Jays Reds Giants Expos Giants Rockies Athletics Twins Phillies Marlins Indians Marlins Orioles Padres Padres Plue Jays Rangers Pirates Reds Rockies Reds Marlins
1997 1998 1999	Jeff Sauve, P Scott Winchester, P Kris Benson, P Billy Koch, P David Shepard, P Ken Vining, P Brian Matz, P Paul Galloway, 3B Doug Livingston, 2B Gary Burnham, OF Matthew LeCroy, C Gary Burnham, OF Matt Padgett, OF Matt White, P Scott Clackum, P Mike Paradis, P Chris Heck, P Brian Adams, P Doug Roper, SS/P Ryan Mottl, P Kurt Bultmann, 2B Patrick Boyd, OF Ryan Mottl, P Scott Berney, P Mike Calitri, INF Justin Lombardi, P Henrí Stanley, OF	11 14 1 1 3 4 9 14 17 **40 **5 5 5 **11 26 **27 **4 6 18 FA FA FA FA FA FA FA	Red Sox Indians Pirates Blue Jays Reds Giants Expos Giants Rockies Athletics Twins Phillies Marlins Indians Marlins Orioles Padres Padres Blue Jays Rangers Pirates Reds Rockies Reds Rockies Reds Marlins Astros Blue Jays
1997 1998 1999	Jeff Sauve, P Scott Winchester, P Kris Benson, P Billy Koch, P David Shepard, P Ken Vining, P Brian Matz, P Paul Galloway, 3B Doug Livingston, 2B Gary Burnham, OF Matthew LeCroy, C Gary Burnham, OF Mattew LeCroy, C Gary Burnham, OF Matt Padgett, OF Matt White, P Scott Clackum, P Mike Paradis, P Chris Heck, P Brian Adams, P Doug Roper, SS/P Ryan Mottl, P Kurt Bultmann, 2B Patrick Boyd, OF Ryan Mottl, P Scott Berney, P Mike Calitri, INF Justin Lombardi, P Henrí Stanley, OF Justin Singleton, OF/INF Josh Cram, P Patrick Boyd, OF Khalil Greene, SS	11 14 9 9 14 17 *40 ^\$\$ 22 15 FA 1 266 *27 4 6 18 FA FA FA FA 4 7 7 *14	Red Sox Indians Pirates Blue Jays Reds Giants Expos Giants Rockies Athletics Twins Indians Marlins Orioles Padres Blue Jays Rangers Pirates Reds Rockies Reds Rockies Reds Rockies Reds Grants Reds Marlins Astros Blue Jays Giants
1997 1998 1999	Jeff Sauve, P Scott Winchester, P Kris Benson, P Billy Koch, P David Shepard, P Ken Vining, P Brian Matz, P Paul Galloway, 3B Doug Livingston, 2B Gary Burnham, OF Matthew LeCroy, C Gary Burnham, OF Matte Padgett, OF Matt Padgett, OF Matt Paradis, P Chris Heck, P Brian Adams, P Doug Roper, SS/P Ryan Mottl, P Kurt Bultmann, 2B Patrick Boyd, OF Ryan Mottl, P Scott Berney, P Mike Calitri, INF Justin Lombardi, P Henrí Stanley, OF Justin Singleton, OF/INF Josh Cram, P Patrick Boyd, OF Khalil Greene, SS Steve Reba, P	11 14 1 3 4 9 14 17 *40	Red Sox Indians Pirates Blue Jays Reds Giants Expos Giants Rockies Athletics Twins Phillies Marlins Indians Marlins Orioles Padres Blue Jays Rangers Pirates Reds Rockies Reds Reds Marlins Astros Blue Jays Giants Rangers Cubs Athletics
1997 1998 1999	Jeff Sauve, P Scott Winchester, P Kris Benson, P Billy Koch, P David Shepard, P Ken Vining, P Brian Matz, P Paul Galloway, 3B Doug Livingston, 2B Gary Burnham, OF Matthew LeCroy, C Gary Burnham, OF Matt Padgett, OF Matt Padgett, OF Matt White, P Scott Clackum, P Mike Paradis, P Chris Heck, P Brian Adams, P Doug Roper, SS/P Ryan Mottl, P Kurt Bultmann, 2B Patrick Boyd, OF Ryan Mottl, P Scott Berney, P Mike Calitri, INF Justin Lombardi, P Henrí Stanley, OF Justin Singleton, OF/INF Josh Cram, P Patrick Boyd, OF Khalil Greene, SS Steve Reba, P Nick Glaser, P	11 14 9 9 14 17 *40 ^\$\$ 22 15 FA 1 266 *27 4 6 18 FA FA FA FA 4 7 7 *14	Red Sox Indians Pirates Blue Jays Reds Giants Expos Giants Rockies Athletics Twins Phillies Marlins Indians Marlins Orioles Padres Blue Jays Rangers Pirates Reds Rockies Reds Marlins Astros Blue Jays Giants Rangers Cubs Athletics
1997 1998 1999	Jeff Sauve, P Scott Winchester, P Kris Benson, P Billy Koch, P David Shepard, P Ken Vining, P Brian Matz, P Paul Galloway, 3B Doug Livingston, 2B Gary Burnham, OF Matthew LeCroy, C Gary Burnham, OF Matte Padgett, OF Matt Padgett, OF Matt Paradis, P Chris Heck, P Brian Adams, P Doug Roper, SS/P Ryan Mottl, P Kurt Bultmann, 2B Patrick Boyd, OF Ryan Mottl, P Scott Berney, P Mike Calitri, INF Justin Lombardi, P Henrí Stanley, OF Justin Singleton, OF/INF Josh Cram, P Patrick Boyd, OF Khalil Greene, SS Steve Reba, P	11 14 1 3 4 9 14 17 *40	Red Sox Indians Pirates Blue Jays Reds Giants Expos Giants Rockies Athletics Twins Phillies Marlins Indians Marlins Orioles Padres Blue Jays Rangers Pirates Reds Rockies Reds Reds Marlins Astros Blue Jays Giants Rangers Cubs Athletics
1997 1998 1999 2000	Jeff Sauve, P Scott Winchester, P Kris Benson, P Billy Koch, P David Shepard, P Ken Vining, P Brian Matz, P Paul Galloway, 3B Doug Livingston, 2B Gary Burnham, OF Matthew LeCroy, C Gary Burnham, OF Matthew LeCroy, C Gary Burnham, OF Matt Padgett, OF Matt White, P Scott Clackum, P Mike Paradis, P Chris Heck, P Brian Adams, P Doug Roper, SS/P Ryan Mottl, P Kurt Bultmann, 2B Patrick Boyd, OF Ryan Mottl, P Scott Berney, P Mike Calitri, INF Justin Lombardi, P Henrí Stanley, OF Justin Singleton, OF/INF Josh Cram, P Patrick Boyd, OF Khalil Greene, SS Steve Reba, P Nick Glaser, P Ryan Riley, 2B Khalil Greene, SS Michael Johnson, 1B	11 14 1 3 4 9 9 14 17 *40 *5 15 FA 1 26 6 *27 34 4 6 18 FA	Red Sox Indians Pirates Blue Jays Reds Giants Expos Giants Rockies Athletics Twins Phillies Marlins Indians Marlins Orioles Padres Padres Blue Jays Rangers Pirates Reds Rockies Reds Marlins Astros Blue Jays Giants Astros Blue Jays Cubs Athletics Phillies Rays Rangers Cubs Athletics Phillies Rays Padres Padres
1997 1998 1999 2000	Jeff Sauve, P Scott Winchester, P Kris Benson, P Billy Koch, P David Shepard, P Ken Vining, P Brian Matz, P Paul Galloway, 3B Doug Livingston, 2B Gary Burnham, OF Matthew LeCroy, C Gary Burnham, OF Matthew LeCroy, C Gary Burnham, OF Matt Padgett, OF Matt White, P Scott Clackum, P Mike Paradis, P Chris Heck, P Brian Adams, P Doug Roper, SS/P Ryan Mottl, P Kurt Bultmann, 2B Patrick Boyd, OF Ryan Mottl, P Scott Berney, P Mike Calitri, INF Justin Lombardi, P Henrí Stanley, OF Justin Singleton, OF/INF Josh Cram, P Patrick Boyd, OF Khalil Greene, SS Steve Reba, P Nick Glaser, P Ryan Riley, 2B Khalil Greene, SS Michael Johnson, 1B Jeff Baker, 3B	11 14 1 3 4 9 14 17 *40	Red Sox Indians Pirates Blue Jays Reds Giants Expos Giants Rockies Athletics Twins Phillies Marlins Indians Marlins Orioles Padres Blue Jays Rangers Pirates Reds Rockies Reds Marlins Astros Blue Jays Giants Rangers Cubs Athletics Phillies Rays Rangers Cubs Athletics Phillies Rays Rayers Padres Reds Rockies Reds Marlins
1997 1998 1999 2000	Jeff Sauve, P Scott Winchester, P Kris Benson, P Billy Koch, P David Shepard, P Ken Vining, P Brian Matz, P Paul Galloway, 3B Doug Livingston, 2B Gary Burnham, OF Matthew LeCroy, C Gary Burnham, OF Matt Padgett, OF Matt Padgett, OF Matt White, P Scott Clackum, P Mike Paradis, P Chris Heck, P Brian Adams, P Doug Roper, SS/P Ryan Mottl, P Kurt Bultmann, 2B Patrick Boyd, OF Ryan Mottl, P Scott Berney, P Mike Calitri, INF Justin Lombardi, P Henrí Stanley, OF Justin Singleton, OF/INF Josh Cram, P Patrick Boyd, OF Khalil Greene, SS Steve Reba, P Nick Glaser, P Ryan Riley, 2B Khalil Greene, SS Michael Johnson, 1B Jeff Baker, 3B B.J. LaMura, P	11 14 1 3 4 9 14 17 *40	Red Sox Indians Pirates Blue Jays Reds Giants Expos Giants Rockies Athletics Twins Phillies Marlins Orioles Padres Blue Jays Rangers Pirates Reds Rockies Reds Marlins Astros Blue Jays Giants Rangers Cubs Athletics Padres Phillies Rays Pirates Reds Marlins Astros Blue Jays Giants Rangers Cubs Athletics Phillies Rays Padres Padres Rockies Reds Athletics Rockies Reds Athletics Rockies Rockies Rockies Rockies Rockies Rockies
1997 1998 1999 2000	Jeff Sauve, P Scott Winchester, P Kris Benson, P Billy Koch, P David Shepard, P Ken Vining, P Brian Matz, P Paul Galloway, 3B Doug Livingston, 2B Gary Burnham, OF Matthew LeCroy, C Gary Burnham, OF Matthew LeCroy, C Gary Burnham, OF Matt Padgett, OF Matt White, P Scott Clackum, P Mike Paradis, P Chris Heck, P Brian Adams, P Doug Roper, SS/P Ryan Mottl, P Kurt Bultmann, 2B Patrick Boyd, OF Ryan Mottl, P Scott Berney, P Mike Calitri, INF Justin Lombardi, P Henrí Stanley, OF Justin Singleton, OF/INF Josh Cram, P Patrick Boyd, OF Khalil Greene, SS Steve Reba, P Nick Glaser, P Ryan Riley, 2B Khalil Greene, SS Michael Johnson, 1B Jeff Baker, 3B	11 14 1 3 4 9 14 17 *40	Red Sox Indians Pirates Blue Jays Reds Giants Expos Giants Rockies Athletics Twins Phillies Marlins Indians Marlins Orioles Padres Blue Jays Rangers Pirates Reds Rockies Reds Marlins Astros Blue Jays Giants Rangers Cubs Athletics Phillies Rays Rangers Cubs Athletics Phillies Rays Rayers Padres Reds Rockies Reds Marlins
1997 1998 1999 2000	Jeff Sauve, P Scott Winchester, P Kris Benson, P Billy Koch, P David Shepard, P Ken Vining, P Brian Matz, P Paul Galloway, 3B Doug Livingston, 2B Gary Burnham, OF Matthew LeCroy, C Gary Burnham, OF Matthew LeCroy, C Gary Burnham, OF Matt Padgett, OF Matt White, P Scott Clackum, P Mike Paradis, P Chris Heck, P Brian Adams, P Doug Roper, SS/P Ryan Mottl, P Kurt Bultmann, 2B Patrick Boyd, OF Ryan Mottl, P Scott Berney, P Mike Calitri, INF Justin Lombardi, P Henrí Stanley, OF Justin Singleton, OF/INF Josh Cram, P Patrick Boyd, OF Khalil Greene, SS Steve Reba, P Nick Glaser, P Ryan Riley, 2B Khalil Greene, SS Michael Johnson, 1B Jeff Baker, 3B B.J. LaMura, P Matt Henrie, P Jarrod Schmidt, OF Steve Reba, P	11 14 1 3 4 9 14 17 *40	Red Sox Indians Pirates Blue Jays Reds Giants Expos Giants Rockies Athletics Twins Phillies Marlins Indians Marlins Orioles Padres Blue Jays Rangers Pirates Reds Rockies Reds Marlins Astros Blue Jays Giants Rangers Cubs Athletics Phillies Rays Cubs Athletics Phillies Rays Cubs Athletics Phillies Rays Cubs Athletics Cubs Athletics Cubs Athletics Cubs Athletics Cubs Cubs Cubs Cubs Cubs Cubs Cubs Cub
1997 1998 1999 2000	Jeff Sauve, P Scott Winchester, P Kris Benson, P Billy Koch, P David Shepard, P Ken Vining, P Brian Matz, P Paul Galloway, 3B Doug Livingston, 2B Gary Burnham, OF Matthew LeCroy, C Gary Burnham, OF Matthew LeCroy, C Gary Burnham, OF Matt Padgett, OF Matt White, P Scott Clackum, P Mike Paradis, P Chris Heck, P Brian Adams, P Doug Roper, SS/P Ryan Mottl, P Scott Berney, P Mike Calitri, INF Justin Lombardi, P Henrí Stanley, OF Justin Singleton, OF/INF Josh Cram, P Patrick Boyd, OF Khalil Greene, SS Steve Reba, P Nick Glaser, P Ryan Riley, 2B Khalil Greene, SS Michael Johnson, 1B Jeff Baker, 3B B.J. LaMura, P Matt Henrie, P Jarrod Schmidt, OF	11 14 1 3 4 9 9 14 17 *40	Red Sox Indians Pirates Blue Jays Reds Giants Expos Giants Rockies Athletics Twins Phillies Marlins Indians Marlins Orioles Padres Padres Blue Jays Rangers Reds Rockies Reds Marlins Astros Blue Jays Giants Astros Blue Jays Giants Rangers Cubs Athletics Phillies Rays Padres Rays Padres Rockies Rockies Rockies Rockies Rochies Rochies Rochies Rockies Rockies Rochies Rockies

2003	Steven Jackson, P	*32	Indians
	Kyle Frank, OF	FA	Yankees
	,		
	Paul Harrelson, P	FA	Rockies
	Steve Pyzik, C	FA	Braves
	David Slevin, 2B	FA	Yankees
2004	Tyler Lumsden, P	^S	White Sox
	Collin Mahoney, P/C	4	Tigers
		4	
	Lou Santangelo, C		Astros
	Brad McCann, 3B	6	Marlins
	Steven Jackson, P	10	Diamondbacks
	Patrick Hogan, P	14	Marlins
	Garrick Evans, OF	*25	Royals
			-
	Zane Green, OF	44	Cubs
	Tony Sipp, OF/P	45	Indians
	Russell Triplett, SS	FA	Mets
2005			
2005	Kris Harvey, DH/P	2	Marlins
	Robert Rohrbaugh, P	7	Mariners
	Jeff Hahn, P	35	Tigers
			_
	Adrian Casanova, C	*44	Tigers
	Drew Fiorenza, P	*45	Indians
2006		1	
2000	Tyler Colvin, OF		Cubs
	Jason Berken, P	6	Orioles
	Josh Cribb, P	8	Royals
	Steve Richard, P	8	Mariners
	Andy D'Alessio, 1B	*10	Dodgers
			_
	Stephen Faris, P	12	Padres
	Drew Fiorenza, P	15	Mariners
	Herman Demmink, 3B	28	Phillies
	Marquez Smith, INF	*35	Cubs
	Adrian Casanova, C	40	Tigers
000=			
2007	Daniel Moskos, P	1	Pirates
	David Kopp, P	2	Cardinals
	Brad Chalk, OF	2	Padres
			Padres
	Alan Farina, P	3	Blue Jays
	,	3	Mets
	Stephen Clyne, P		
	Marquez Smith, INF	8	Cubs
	Taylor Harbin, 2B/SS	8	Diamondbacks
	Doug Hogan, C	*16	Indians
	Andy D'Alessio, 1B	19	Giants
	-		
	P.J. Zocchi, P	36	Indians
	Stan Widmann, SS	*39	Athletics
2008	D.J. Mitchell, P/OF	10	Yankees
2000			
	Doug Hogan, C	18	Rangers
	Ryan Hinson, P	*31	Pirates
		3	Daakiaa
2009			
2009	Ben Paulsen, 1B		Rockies
2009	Chris Dwyer, P	4	Royals
2009	Chris Dwyer, P	4	Royals
2009	Chris Dwyer, P Ryan Hinson, P	4 10	Royals Padres
2009	Chris Dwyer, P	4	Royals Padres Yankees
2009	Chris Dwyer, P Ryan Hinson, P Graham Stoneburner, P	4 10	Royals Padres
2009	Chris Dwyer, P Ryan Hinson, P Graham Stoneburner, P Trey Delk, P	4 10 14 29	Royals Padres Yankees White Sox
2009	Chris Dwyer, P Ryan Hinson, P Graham Stoneburner, P Trey Delk, P Mike Freeman, INF	4 10 14 29 *36	Royals Padres Yankees White Sox Diamondbacks
2009	Chris Dwyer, P Ryan Hinson, P Graham Stoneburner, P Trey Delk, P	4 10 14 29	Royals Padres Yankees White Sox
2009	Chris Dwyer, P Ryan Hinson, P Graham Stoneburner, P Trey Delk, P Mike Freeman, INF Matt Sanders, INF	4 10 14 29 *36 41	Royals Padres Yankees White Sox Diamondbacks Rockies
2009	Chris Dwyer, P Ryan Hinson, P Graham Stoneburner, P Trey Delk, P Mike Freeman, INF Matt Sanders, INF Clinton McKinney, P	4 10 14 29 *36 41 48	Royals Padres Yankees White Sox Diamondbacks Rockies Rockies
	Chris Dwyer, P Ryan Hinson, P Graham Stoneburner, P Trey Delk, P Mike Freeman, INF Matt Sanders, INF Clinton McKinney, P Addison Johnson, OF	4 10 14 29 *36 41 48 *48	Royals Padres Yankees White Sox Diamondbacks Rockies Rockies Athletics
2009	Chris Dwyer, P Ryan Hinson, P Graham Stoneburner, P Trey Delk, P Mike Freeman, INF Matt Sanders, INF Clinton McKinney, P Addison Johnson, OF	4 10 14 29 *36 41 48	Royals Padres Yankees White Sox Diamondbacks Rockies Rockies
	Chris Dwyer, P Ryan Hinson, P Graham Stoneburner, P Trey Delk, P Mike Freeman, INF Matt Sanders, INF Clinton McKinney, P Addison Johnson, OF Kyle Parker, OF/1B	4 10 14 29 *36 41 48 *48	Royals Padres Yankees White Sox Diamondbacks Rockies Rockies Athletics Rockies
	Chris Dwyer, P Ryan Hinson, P Graham Stoneburner, P Trey Delk, P Mike Freeman, INF Matt Sanders, INF Clinton McKinney, P Addison Johnson, OF Kyle Parker, OF/1B Mike Freeman, 2B	4 10 14 29 *36 41 48 *48	Royals Padres Yankees White Sox Diamondbacks Rockies Rockies Athletics Rockies Diamondbacks
	Chris Dwyer, P Ryan Hinson, P Graham Stoneburner, P Trey Delk, P Mike Freeman, INF Matt Sanders, INF Clinton McKinney, P Addison Johnson, OF Kyle Parker, OF/1B	4 10 14 29 *36 41 48 *48	Royals Padres Yankees White Sox Diamondbacks Rockies Rockies Athletics Rockies
	Chris Dwyer, P Ryan Hinson, P Graham Stoneburner, P Trey Delk, P Mike Freeman, INF Matt Sanders, INF Clinton McKinney, P Addison Johnson, OF Kyle Parker, OF/1B Mike Freeman, 2B John Hinson, INF	4 10 14 29 *36 41 48 *48 1 11	Royals Padres Yankees White Sox Diamondbacks Rockies Rockies Athletics Rockies Diamondbacks Phillies
	Chris Dwyer, P Ryan Hinson, P Graham Stoneburner, P Trey Delk, P Mike Freeman, INF Matt Sanders, INF Clinton McKinney, P Addison Johnson, OF Kyle Parker, OF/1B Mike Freeman, 2B John Hinson, INF Jeff Schaus, OF	4 10 14 29 *36 41 48 *48 1 11 *13	Royals Padres Yankees White Sox Diamondbacks Rockies Rockies Athletics Rockies Diamondbacks Phillies Indians
	Chris Dwyer, P Ryan Hinson, P Graham Stoneburner, P Trey Delk, P Mike Freeman, INF Matt Sanders, INF Clinton McKinney, P Addison Johnson, OF Kyle Parker, OF/18 Mike Freeman, 2B John Hinson, INF Jeff Schaus, OF Casey Harman, P	10 14 29 *36 41 48 *48 1 11 *13 *27 29	Royals Padres Yankees White Sox Diamondbacks Rockies Rockies Athletics Rockies Diamondbacks Phillies Indians Cubs
	Chris Dwyer, P Ryan Hinson, P Graham Stoneburner, P Trey Delk, P Mike Freeman, INF Matt Sanders, INF Clinton McKinney, P Addison Johnson, OF Kyle Parker, OF/18 Mike Freeman, 2B John Hinson, INF Jeff Schaus, OF Casey Harman, P	4 10 14 29 *36 41 48 *48 1 11 *13	Royals Padres Yankees White Sox Diamondbacks Rockies Rockies Athletics Rockies Diamondbacks Phillies Indians Cubs
2010	Chris Dwyer, P Ryan Hinson, P Graham Stoneburner, P Trey Delk, P Mike Freeman, INF Matt Sanders, INF Clinton McKinney, P Addison Johnson, OF Kyle Parker, OF/1B Mike Freeman, 2B John Hinson, INF Jeff Schaus, OF Casey Harman, P John Nester, C/1B	4 10 14 29 *36 41 48 *48 1 11 *13 *27 29 39	Royals Padres Yankees White Sox Diamondbacks Rockies Athletics Rockies Diamondbacks Phillies Indians Cubs Athletics
	Chris Dwyer, P Ryan Hinson, P Graham Stoneburner, P Trey Delk, P Mike Freeman, INF Matt Sanders, INF Clinton McKinney, P Addison Johnson, OF Kyle Parker, OF/1B Mike Freeman, 2B John Hinson, INF Jeff Schaus, OF Casey Harman, P John Nester, C/1B Brad Miller, SS	4 10 14 29 *36 41 48 *48 1 11 *13 *27 29 39	Royals Padres Padres Yankees White Sox Diamondbacks Rockies Athletics Rockies Diamondbacks Phillies Indians Cubs Athletics Mariners
2010	Chris Dwyer, P Ryan Hinson, P Graham Stoneburner, P Trey Delk, P Mike Freeman, INF Matt Sanders, INF Clinton McKinney, P Addison Johnson, OF Kyle Parker, OF/1B Mike Freeman, 2B John Hinson, INF Jeff Schaus, OF Casey Harman, P John Nester, C/1B Brad Miller, SS Will Lamb, OF/P/1B	4 10 14 29 *36 41 48 *48 1 11 *13 *27 29 39	Royals Padres Yankees White Sox Diamondbacks Rockies Athletics Rockies Diamondbacks Phillies Indians Cubs Athletics Mariners Rangers
2010	Chris Dwyer, P Ryan Hinson, P Graham Stoneburner, P Trey Delk, P Mike Freeman, INF Matt Sanders, INF Clinton McKinney, P Addison Johnson, OF Kyle Parker, OF/1B Mike Freeman, 2B John Hinson, INF Jeff Schaus, OF Casey Harman, P John Nester, C/1B Brad Miller, SS	4 10 14 29 *36 41 48 *48 1 11 *13 *27 29 39	Royals Padres Padres Yankees White Sox Diamondbacks Rockies Athletics Rockies Diamondbacks Phillies Indians Cubs Athletics Mariners
2010	Chris Dwyer, P Ryan Hinson, P Graham Stoneburner, P Trey Delk, P Mike Freeman, INF Matt Sanders, INF Clinton McKinney, P Addison Johnson, OF Kyle Parker, OF/1B Mike Freeman, 2B John Hinson, INF Jeff Schaus, OF Casey Harman, P John Nester, C/1B Brad Miller, SS Will Lamb, OF/P/1B John Hinson, 3B/2B	10 14 29 *36 41 48 *48 11 *13 *27 29 39 2 2	Royals Padres Yankees White Sox Diamondbacks Rockies Rockies Athletics Diamondbacks Phillies Indians Cubs Athletics Mariners Rangers Astros
2010	Chris Dwyer, P Ryan Hinson, P Graham Stoneburner, P Trey Delk, P Mike Freeman, INF Matt Sanders, INF Clinton McKinney, P Addison Johnson, OF Kyle Parker, OF/1B Mike Freeman, 2B John Hinson, INF Jeff Schaus, OF Casey Harman, P John Nester, C/1B Brad Miller, SS Will Lamb, OF/P/1B John Hinson, 3B/2B Jeff Schaus, OF	4 10 14 29 *36 41 48 *48 1 11 *13 *27 29 39 2 13 16	Royals Padres Padres Yankees White Sox Diamondbacks Rockies Rockies Rockies Phillies Diamondbacks Phillies Indians Cubs Athletics Mariners Rangers Astros Dodgers
2010	Chris Dwyer, P Ryan Hinson, P Graham Stoneburner, P Trey Delk, P Mike Freeman, INF Matt Sanders, INF Clinton McKinney, P Addison Johnson, OF Kyle Parker, OF/1B Mike Freeman, 2B John Hinson, INF Jeff Schaus, OF Casey Harman, P John Nester, C/1B Brad Miller, SS Will Lamb, OF/P/1B John Hinson, 3B/2B	10 14 29 *36 41 48 *48 11 *13 *27 29 39 2 2	Royals Padres Yankees White Sox Diamondbacks Rockies Rockies Athletics Diamondbacks Phillies Indians Cubs Athletics Mariners Rangers Astros
2010	Chris Dwyer, P Ryan Hinson, P Graham Stoneburner, P Trey Delk, P Mike Freeman, INF Matt Sanders, INF Clinton McKinney, P Addison Johnson, OF Kyle Parker, OF/1B Mike Freeman, 2B John Hinson, INF Jeff Schaus, OF Casey Harman, P John Nester, C/1B Brad Miller, SS Will Lamb, OF/P/1B John Hinson, 3B/2B Jeff Schaus, OF Kevin Brady, P	4 10 14 29 *36 41 48 *48 1 11 *13 *27 29 39 2 2 13 16 *17	Royals Padres Padres Yankees White Sox Diamondbacks Rockies Rockies Athletics Rockies Diamondbacks Phillies Indians Cubs Athletics Mariners Rangers Astros Dodgers Indians
2010	Chris Dwyer, P Ryan Hinson, P Graham Stoneburner, P Trey Delk, P Mike Freeman, INF Matt Sanders, INF Clinton McKinney, P Addison Johnson, OF Kyle Parker, OF/1B Mike Freeman, 2B John Hinson, INF Jeff Schaus, OF Casey Harman, P John Nester, C/1B Brad Miller, SS Will Lamb, OF/P/1B John Hinson, 3B/2B Jeff Schaus, OF Kevin Brady, P Joseph Moorefield, P	4 10 14 29 *36 41 48 *48 11 *13 *27 29 39 2 13 16 *17 *26	Royals Padres Yankees White Sox Diamondbacks Rockies Ackies Athletics Diamondbacks Phillies Indians Cubs Athletics Mariners Rangers Astros Dodgers Indians Royals
2010	Chris Dwyer, P Ryan Hinson, P Graham Stoneburner, P Trey Delk, P Mike Freeman, INF Matt Sanders, INF Clinton McKinney, P Addison Johnson, OF Kyle Parker, OF/1B Mike Freeman, 2B John Hinson, INF Jeff Schaus, OF Casey Harman, P John Nester, C/1B Brad Miller, SS Will Lamb, OF/P/1B John Hinson, 3B/2B John Hinson, SP/P/1B John Hinson, SP/P/1B John Hinson, SB/2B Jeff Schaus, OF Kevin Brady, P Joseph Moorefield, P Chris Epps, OF	4 10 14 29 *36 41 48 *48 11 11 *13 *27 29 39 2 13 16 *17 *26 45	Royals Padres Yankees White Sox Diamondbacks Rockies Athletics Rockies Diamondbacks Phillies Indians Cubs Athletics Mariners Rangers Astros Dodgers Indians Royals Astros
2010	Chris Dwyer, P Ryan Hinson, P Graham Stoneburner, P Trey Delk, P Mike Freeman, INF Matt Sanders, INF Clinton McKinney, P Addison Johnson, OF Kyle Parker, OF/1B Mike Freeman, 2B John Hinson, INF Jeff Schaus, OF Casey Harman, P John Nester, C/1B Brad Miller, SS Will Lamb, OF/P/1B John Hinson, 3B/2B Jeff Schaus, OF Kevin Brady, P Joseph Moorefield, P	4 10 14 29 *36 41 48 *48 11 *13 *27 29 39 2 13 16 *17 *26	Royals Padres Yankees White Sox Diamondbacks Rockies Ackies Athletics Diamondbacks Phillies Indians Cubs Athletics Mariners Rangers Astros Dodgers Indians Royals
2010	Chris Dwyer, P Ryan Hinson, P Graham Stoneburner, P Trey Delk, P Mike Freeman, INF Matt Sanders, INF Clinton McKinney, P Addison Johnson, OF Kyle Parker, OF/1B Mike Freeman, 2B John Hinson, INF Jeff Schaus, OF Casey Harman, P John Nester, C/1B Brad Miller, SS Will Lamb, OF/P/1B John Hinson, 3B/2B Jeff Schaus, OF Kevin Brady, P Joseph Moorefield, P Chris Epps, OF Scott Weismann, P	4 10 14 29 *36 41 48 *48 11 *13 *27 29 39 2 2 13 16 *17 *26 45 46	Royals Padres Padres Yankees White Sox Diamondbacks Rockies Rockies Rockies Phillies Indians Cubs Athletics Mariners Rangers Astros Dodgers Indians Royals Astros Cubs
2010	Chris Dwyer, P Ryan Hinson, P Graham Stoneburner, P Trey Delk, P Mike Freeman, INF Matt Sanders, INF Clinton McKinney, P Addison Johnson, OF Kyle Parker, OF/1B Mike Freeman, 2B John Hinson, INF Jeff Schaus, OF Casey Harman, P John Nester, C/1B Brad Miller, SS Will Lamb, OF/P/1B John Hinson, 3B/2B Jeff Schaus, OF Kevin Brady, P Joseph Moorefield, P Chris Epps, OF Scott Weismann, P Richie Shaffer, 3B/1B	4 10 14 29 *36 41 48 *48 11 *13 *27 29 39 2 2 13 16 *17 *26 45 46 1	Royals Padres Padres Yankees White Sox Diamondbacks Rockies Rockies Rockies Phillies Diamondbacks Phillies Indians Cubs Athletics Mariners Rangers Astros Dodgers Indians Royals Astros Cubs Rays
2010	Chris Dwyer, P Ryan Hinson, P Graham Stoneburner, P Trey Delk, P Mike Freeman, INF Matt Sanders, INF Clinton McKinney, P Addison Johnson, OF Kyle Parker, OF/1B Mike Freeman, 2B John Hinson, INF Jeff Schaus, OF Casey Harman, P John Nester, C/1B Brad Miller, SS Will Lamb, OF/P/1B John Hinson, 3B/2B Jeff Schaus, OF Kevin Brady, P Joseph Moorefield, P Chris Epps, OF Scott Weismann, P Richie Shaffer, 3B/1B Spencer Kieboom, C	4 10 14 29 *36 41 48 *48 11 *13 *27 29 39 2 2 13 16 *17 *26 45 46	Royals Padres Yankees White Sox Diamondbacks Rockies Athletics Rockies Diamondbacks Phillies Indians Cubs Athletics Mariners Rangers Astros Dodgers Indians Royals Astros Cubs Rays Nationals
2010	Chris Dwyer, P Ryan Hinson, P Graham Stoneburner, P Trey Delk, P Mike Freeman, INF Matt Sanders, INF Clinton McKinney, P Addison Johnson, OF Kyle Parker, OF/1B Mike Freeman, 2B John Hinson, INF Jeff Schaus, OF Casey Harman, P John Nester, C/1B Brad Miller, SS Will Lamb, OF/P/1B John Hinson, 3B/2B Jeff Schaus, OF Kevin Brady, P Joseph Moorefield, P Chris Epps, OF Scott Weismann, P Richie Shaffer, 3B/1B Spencer Kieboom, C	4 10 14 29 *36 41 48 *48 11 *13 *27 29 39 2 2 13 16 *17 *26 45 46 1	Royals Padres Padres Yankees White Sox Diamondbacks Rockies Rockies Rockies Phillies Diamondbacks Phillies Indians Cubs Athletics Mariners Rangers Astros Dodgers Indians Royals Astros Cubs Rays
2010	Chris Dwyer, P Ryan Hinson, P Graham Stoneburner, P Trey Delk, P Mike Freeman, INF Matt Sanders, INF Clinton McKinney, P Addison Johnson, OF Kyle Parker, OF/1B Mike Freeman, 2B John Hinson, INF Jeff Schaus, OF Casey Harman, P Brad Miller, SS Will Lamb, OF/P/1B John Nester, C/1B Brad Miller, SS Will Lamb, OF/P/1B John Hinson, 3B/2B Jeff Schaus, OF Kevin Brady, P Joseph Moorefield, P Chris Epps, OF Scott Weismann, P Richie Shaffer, 3B/1B Spencer Kieboom, C Kevin Brady, P	4 10 14 29 *36 41 48 *48 11 *13 *27 29 39 2 13 16 7 *26 45 46 1 5 10	Royals Padres Yankees White Sox Diamondbacks Rockies Athletics Diamondbacks Phillies Indians Cubs Athletics Mariners Rangers Astros Dodgers Indians Royals Astros Cubs Rays Rays Rays Rays Rays Phillies
2010	Chris Dwyer, P Ryan Hinson, P Graham Stoneburner, P Trey Delk, P Mike Freeman, INF Matt Sanders, INF Clinton McKinney, P Addison Johnson, OF Kyle Parker, OF/1B Mike Freeman, 2B John Hinson, INF Jeff Schaus, OF Casey Harman, P John Nester, C/1B Brad Miller, SS Will Lamb, OF/P/1B John Hinson, 3B/2B Jeff Schaus, OF Kevin Brady, P Joseph Moorefield, P Chris Epps, OF Scott Weismann, P Richie Shaffer, 3B/1B Spencer Kieboom, C Kevin Brady, P Dominic Leone, P	4 10 14 29 *36 41 48 *48 11 11 *13 39 39 2 2 13 16 45 45 46 1 5 10 16	Royals Padres Yankees White Sox Diamondbacks Rockies Athletics Rockies Diamondbacks Phillies Indians Cubs Athletics Mariners Rangers Astros Dodgers Indians Royals Astros Cubs Rays Nationals Phillies Mariners
2010	Chris Dwyer, P Ryan Hinson, P Graham Stoneburner, P Trey Delk, P Mike Freeman, INF Matt Sanders, INF Clinton McKinney, P Addison Johnson, OF Kyle Parker, OF/1B Mike Freeman, 2B John Hinson, INF Jeff Schaus, OF Casey Harman, P Brad Miller, SS Will Lamb, OF/P/1B John Nester, C/1B Brad Miller, SS Will Lamb, OF/P/1B John Hinson, 3B/2B Jeff Schaus, OF Kevin Brady, P Joseph Moorefield, P Chris Epps, OF Scott Weismann, P Richie Shaffer, 3B/1B Spencer Kieboom, C Kevin Brady, P	4 10 14 29 *36 41 48 *48 11 *13 *27 29 39 2 13 16 7 *26 45 46 1 5 10	Royals Padres Yankees White Sox Diamondbacks Rockies Athletics Diamondbacks Phillies Indians Cubs Mariners Rangers Astros Dodgers Indians Royals Astros Cubs Royals Astros Phillies Royals Astros Phillies Rays Rays Rays Nationals Phillies
2010	Chris Dwyer, P Ryan Hinson, P Graham Stoneburner, P Trey Delk, P Mike Freeman, INF Matt Sanders, INF Clinton McKinney, P Addison Johnson, OF Kyle Parker, OF/1B Mike Freeman, 2B John Hinson, INF Jeff Schaus, OF Casey Harman, P John Nester, C/1B Brad Miller, SS Will Lamb, OF/P/1B John Hinson, 3B/2B Jeff Schaus, OF Kevin Brady, P Joseph Moorefield, P Chris Epps, OF Scott Weismann, P Richie Shaffer, 3B/1B Spencer Kieboom, C Kevin Brady, P Dominic Leone, P Jason Stolz, INF	4 10 14 29 *36 41 48 *48 11 3 *27 29 39 2 2 13 16 45 45 46 15 5 10 16 17	Royals Padres Padres Padres Vankees Rockies Rockies Rockies Rockies Phillies Diamondbacks Phillies Indians Cubs Athletics Mariners Rangers Astros Dodgers Indians Royals Astros Cubs Rays Nationals Phillies Mariners Rays Rays Rays Rays Nationals
2010	Chris Dwyer, P Ryan Hinson, P Graham Stoneburner, P Trey Delk, P Mike Freeman, INF Matt Sanders, INF Clinton McKinney, P Addison Johnson, OF Kyle Parker, OF/1B Mike Freeman, 2B John Hinson, INF Jeff Schaus, OF Casey Harman, P John Nester, C/1B Brad Miller, SS Will Lamb, OF/P/1B John Hinson, 3B/2B Jeff Schaus, OF Kevin Brady, P Joseph Moorefield, P Chris Epps, OF Scott Weismann, P Richie Shaffer, 3B/1B Spencer Kieboom, C Kevin Brady, P Dominic Leone, P Jason Stolz, INF Phil Pohl, C/1B/OF	4 10 14 29 *36 41 48 *48 11 11 *13 29 39 2 2 13 16 45 45 46 1 5 10 16 17 28	Royals Padres Padres Padres Padres Pankees Rockies Rockies Rockies Rockies Phillies Indians Cubs Athletics Mariners Rangers Astros Dodgers Indians Royals Astros Phillies Royals Astros Cubs Royals Astros Cubs Rays Rays Nationals Phillies Mariners Rockies Athletics
2010	Chris Dwyer, P Ryan Hinson, P Graham Stoneburner, P Trey Delk, P Mike Freeman, INF Matt Sanders, INF Clinton McKinney, P Addison Johnson, OF Kyle Parker, OF/1B Mike Freeman, 2B John Hinson, INF Jeff Schaus, OF Casey Harman, P John Nester, C/1B Brad Miller, SS Will Lamb, OF/P/1B John Hinson, 3B/2B Jeff Schaus, OF Kevin Brady, P Joseph Moorefield, P Chris Epps, OF Scott Weismann, P Richie Shaffer, 3B/1B Spencer Kieboom, C Kevin Brady, P Dominic Leone, P Jason Stolz, INF	4 10 14 29 *36 41 48 *48 11 3 *27 29 39 2 2 13 16 45 45 46 15 5 10 16 17	Royals Padres Padres Padres Vankees Rockies Rockies Rockies Rockies Phillies Diamondbacks Phillies Indians Cubs Athletics Mariners Rangers Astros Dodgers Indians Royals Astros Cubs Rays Nationals Phillies Mariners Rays Rays Rays Rays Nationals
2010	Chris Dwyer, P Ryan Hinson, P Graham Stoneburner, P Trey Delk, P Mike Freeman, INF Matt Sanders, INF Clinton McKinney, P Addison Johnson, OF Kyle Parker, OF/1B Mike Freeman, 2B John Hinson, INF Jeff Schaus, OF Casey Harman, P John Nester, C/1B Brad Miller, SS Will Lamb, OF/P/1B John Hinson, 3B/2B Jeff Schaus, OF Kevin Brady, P Joseph Moorefield, P Chris Epps, OF Scott Weismann, P Richie Shaffer, 3B/1B Spencer Kieboom, C Kevin Brady, P Dominic Leone, P Jason Stolz, INF Phil Pohl, C/1B/OF Scott Firth, P	4 10 14 29 *36 41 48 *48 11 *13 *27 29 39 2 2 13 16 45 45 46 1 5 10 16 17 28 *32	Royals Padres Yankees White Sox Diamondbacks Rockies Athletics Rockies Diamondbacks Phillies Indians Cubs Athletics Mariners Rangers Astros Dodgers Indians Royals Astros Cubs Rays Nationals Phillies Mariners Ray Nationals Phillies Mariners Rockies
2010	Chris Dwyer, P Ryan Hinson, P Graham Stoneburner, P Trey Delk, P Mike Freeman, INF Matt Sanders, INF Clinton McKinney, P Addison Johnson, OF Kyle Parker, OF/1B Mike Freeman, 2B John Hinson, INF Jeff Schaus, OF Casey Harman, P John Nester, C/1B Brad Miller, SS Will Lamb, OF/P/1B John Hinson, 3B/2B Jeff Schaus, OF Kevin Brady, P Joseph Moorefield, P Chris Epps, OF Scott Weismann, P Richie Shaffer, 3B/1B Spencer Kieboom, C Kevin Brady, P Jason Stolz, INF Phil Pohl, C/1B/OF Scott Firth, P David Haselden, P	4 10 14 29 *36 41 48 *48 1 11 \$1 27 29 39 2 2 13 16 45 45 46 45 10 16 17 28 \$1 28 \$1 28 \$1 28 \$1 28 \$1 28 \$1 28 \$1 28 \$1 28 \$1 28 \$1 28 \$1 28 \$1 28 \$1 28 \$1 28 \$1 28 \$1 28 \$1 28 \$1 28 \$1 28 \$1 28 \$1 28 \$1 28 \$1 28 \$1 28 \$1 28 \$1 28 \$1 28 \$1 28 \$1 28 \$1 28 \$1 28 \$1 28 \$1 28 \$1 28 \$1 28 \$1 28 \$1 28 \$1 28 \$1 28 \$1 28 \$1 28 \$1 28 \$1 28 \$1 28 \$1 28 \$1 28 \$1 28 \$1 28 \$1 28 \$1 28 \$1 28 \$1 28 \$1 28 \$1 28 \$1 28 \$1 28 \$1 28 \$1 28 \$1 28 \$1 28 \$1 28 \$1 28 \$1 28 \$1 28 \$1 28 \$1 28 \$1 28 \$1 28 \$1 28 \$1 28 \$1 28 \$1 28 \$1 28 \$1 28 \$1 28 \$1 28 \$1 28 \$1 28 \$1 28 \$1 28 \$1 28 \$1 28 \$1 28 \$1 28 \$1 28 \$1 28 \$1 28 \$1 28 \$1 28 \$1 28 \$1 28 \$1 28 \$1 28 \$1 28 \$1 28 \$1 28 \$1 28 \$1 28 \$1 28 \$1 28 \$1 28 \$1 28 \$1 28 \$1 28 \$1 28 \$1 28 \$1 28 \$1 28 \$1 28 \$1 28 \$1 28 \$1 28 \$1 28 \$1 28 \$1 28 \$1 28 \$1 28 \$1 28 \$1 28 \$1 28 \$1 28 \$1 28 \$1 28 \$1 28 \$1 28 \$1 28 \$1 28 \$1 28 \$1 28 \$1 28 \$1 28 \$1 28 \$1 28 \$1 28 \$1 28 \$1 28 \$1 28 \$1 28 \$1 28 \$1 28 \$1 28 \$1 28 \$1 28 \$1 28 \$1 28 \$1 28 \$1 28 \$1 28 \$1 28 \$1 28 \$1 28 \$1 28 \$1 28 \$1 28 \$1 28 \$1 28 \$1 28 \$1 28 \$1 28 \$1 28 \$1 28 \$1 28 \$1 28 \$1 28 \$1 28 \$1 28 \$1 28 \$1 28 \$1 28 \$1 28 \$1 28 \$1 28 \$1 28 \$1 28 \$1 28 \$1 28 \$1 28 \$1 28 \$1 28 \$1 28 \$1 28 \$1 28 \$1 28 \$1 28 \$1 28 \$1 28 \$1 28 \$1 28 \$1 28 \$1 28 \$1 28 \$1 28 \$1 28 \$1 28 \$1 28 \$1 28 \$1 28 \$1 28 \$1 28 \$1 28 \$1 28 \$1 28 \$1 28 \$1 28 \$1 28 \$1 28 \$1 28 \$1 28 \$1 28 \$1 28 \$1 28 \$1 28 \$1 28 \$1 28 \$1 28 \$1 28 \$1 28 \$1 28 \$1 28 \$1 28 \$1 28 \$1 28 \$1 28 \$1 28 \$1 28 \$1 28 \$1 28 \$1 28 \$1 28 \$1 28 \$1 28 \$1 28 \$1 28 \$1 28 \$1 28 \$1 28 \$1 28 \$1 28 \$1 28 \$1 28 \$1 28 \$1 28 \$1 28 \$1 28 \$1 28 \$1 28 \$1 28 \$1 28 \$1 28 \$1 28 \$1 28 \$1 28 \$1 28 \$1 28 \$1 28 \$1 28 \$1 28 \$1 28 \$1 28 \$1 28 \$1 28 \$1 28 \$1 28 \$1 28 \$1 28 \$1 28 \$1 28 \$1 28 \$1 28 \$1 28 \$1 28 \$1 28 \$1 28 \$1 28 \$1 28 \$1 28 \$1 28 \$1 28 \$1 28 \$1 28 \$1 28 \$1 28 \$1 28 \$1 28 \$1 28 \$1 28 \$1 28 \$1 28 \$1 28 \$1 28 \$1 28 \$1 28 \$1 28 \$1 28 \$1 28 \$1 28 \$1 28 \$1 28 \$1 28 \$1 28 \$1 28 \$1 28 \$1 28 \$1 28 \$1 28 \$1 28 \$1 28 \$1 28 \$1 28 \$1 28 \$1 28 \$1 28 \$1 28 \$1 28 \$1 28 \$1 28 \$1 28 \$1 28 \$1 28 \$1 28 \$1 28 \$1 28 \$1 28 \$1 28 \$1 28 \$1 28 \$1 28 \$1 28 \$1	Royals Padres Yankees White Sox Diamondbacks Rockies Athletics Diamondbacks Phillies Indians Cubs Mariners Rangers Astros Dodgers Indians Royals Astros Cubs Rays Rays Rays Nationals Phillies Mariners Rockies Chilies Mariners Royals Astros Cubs Rays Nationals Phillies Mariners Rockies Athletics Phillies White Sox
2010 2011 2012	Chris Dwyer, P Ryan Hinson, P Graham Stoneburner, P Trey Delk, P Mike Freeman, INF Matt Sanders, INF Clinton McKinney, P Addison Johnson, OF Kyle Parker, OF/1B Mike Freeman, 2B John Hinson, INF Jeff Schaus, OF Casey Harman, P John Nester, C/1B Brad Miller, SS Will Lamb, OF/P/1B John Hinson, 3B/2B Jeff Schaus, OF Kevin Brady, P Joseph Moorefield, P Chris Epps, OF Scott Weismann, P Richie Shaffer, 3B/1B Spencer Kieboom, C Kevin Brady, P Dominic Leone, P Jason Stolz, INF Phil Pohl, C/1B/OF Scott Firth, P David Haselden, P Scott Firth, P	4 10 14 48 *48 1 11 *13 *27 29 39 16 45 45 46 17 28 *32 FA 19	Royals Padres Yankees White Sox Diamondbacks Rockies Rockies Rockies Rockies Phillies Indians Cubs Athletics Mariners Rangers Astros Dodgers Indians Royals Astros Cubs Rays Nationals Phillies Mariners Rockies Athletics Royals
2010	Chris Dwyer, P Ryan Hinson, P Graham Stoneburner, P Trey Delk, P Mike Freeman, INF Matt Sanders, INF Clinton McKinney, P Addison Johnson, OF Kyle Parker, OF/1B Mike Freeman, 2B John Hinson, INF Jeff Schaus, OF Casey Harman, P John Nester, C/1B Brad Miller, SS Will Lamb, OF/P/1B John Hinson, 3B/2B Jeff Schaus, OF Kevin Brady, P Joseph Moorefield, P Chris Epps, OF Scott Weismann, P Richie Shaffer, 3B/1B Spencer Kieboom, C Kevin Brady, P Jason Stolz, INF Phil Pohl, C/1B/OF Scott Firth, P David Haselden, P	4 10 14 29 *36 41 48 *48 1 11 \$1 27 29 39 2 2 13 16 45 45 46 45 10 16 17 28 \$1 28 \$1 28 \$1 28 \$1 28 \$1 28 \$1 28 \$1 28 \$1 28 \$1 28 \$1 28 \$1 28 \$1 28 \$1 28 \$1 28 \$1 28 \$1 28 \$1 28 \$1 28 \$1 28 \$1 28 \$1 28 \$1 28 \$1 28 \$1 28 \$1 28 \$1 28 \$1 28 \$1 28 \$1 28 \$1 28 \$1 28 \$1 28 \$1 28 \$1 28 \$1 28 \$1 28 \$1 28 \$1 28 \$1 28 \$1 28 \$1 28 \$1 28 \$1 28 \$1 28 \$1 28 \$1 28 \$1 28 \$1 28 \$1 28 \$1 28 \$1 28 \$1 28 \$1 28 \$1 28 \$1 28 \$1 28 \$1 28 \$1 28 \$1 28 \$1 28 \$1 28 \$1 28 \$1 28 \$1 28 \$1 28 \$1 28 \$1 28 \$1 28 \$1 28 \$1 28 \$1 28 \$1 28 \$1 28 \$1 28 \$1 28 \$1 28 \$1 28 \$1 28 \$1 28 \$1 28 \$1 28 \$1 28 \$1 28 \$1 28 \$1 28 \$1 28 \$1 28 \$1 28 \$1 28 \$1 28 \$1 28 \$1 28 \$1 28 \$1 28 \$1 28 \$1 28 \$1 28 \$1 28 \$1 28 \$1 28 \$1 28 \$1 28 \$1 28 \$1 28 \$1 28 \$1 28 \$1 28 \$1 28 \$1 28 \$1 28 \$1 28 \$1 28 \$1 28 \$1 28 \$1 28 \$1 28 \$1 28 \$1 28 \$1 28 \$1 28 \$1 28 \$1 28 \$1 28 \$1 28 \$1 28 \$1 28 \$1 28 \$1 28 \$1 28 \$1 28 \$1 28 \$1 28 \$1 28 \$1 28 \$1 28 \$1 28 \$1 28 \$1 28 \$1 28 \$1 28 \$1 28 \$1 28 \$1 28 \$1 28 \$1 28 \$1 28 \$1 28 \$1 28 \$1 28 \$1 28 \$1 28 \$1 28 \$1 28 \$1 28 \$1 28 \$1 28 \$1 28 \$1 28 \$1 28 \$1 28 \$1 28 \$1 28 \$1 28 \$1 28 \$1 28 \$1 28 \$1 28 \$1 28 \$1 28 \$1 28 \$1 28 \$1 28 \$1 28 \$1 28 \$1 28 \$1 28 \$1 28 \$1 28 \$1 28 \$1 28 \$1 28 \$1 28 \$1 28 \$1 28 \$1 28 \$1 28 \$1 28 \$1 28 \$1 28 \$1 28 \$1 28 \$1 28 \$1 28 \$1 28 \$1 28 \$1 28 \$1 28 \$1 28 \$1 28 \$1 28 \$1 28 \$1 28 \$1 28 \$1 28 \$1 28 \$1 28 \$1 28 \$1 28 \$1 28 \$1 28 \$1 28 \$1 28 \$1 28 \$1 28 \$1 28 \$1 28 \$1 28 \$1 28 \$1 28 \$1 28 \$1 28 \$1 28 \$1 28 \$1 28 \$1 28 \$1 28 \$1 28 \$1 28 \$1 28 \$1 28 \$1 28 \$1 28 \$1 28 \$1 28 \$1 28 \$1 28 \$1 28 \$1 28 \$1 28 \$1 28 \$1 28 \$1 28 \$1 28 \$1 28 \$1 28 \$1 28 \$1 28 \$1 28 \$1 28 \$1 28 \$1 28 \$1 28 \$1 28 \$1 28 \$1 28 \$1 28 \$1 28 \$1 28 \$1 28 \$1 28 \$1 28 \$1 28 \$1 28 \$1 28 \$1 28 \$1 28 \$1 28 \$1 28 \$1 28 \$1 28 \$1 28 \$1 28 \$1 28 \$1 28 \$1 28 \$1 28 \$1 28 \$1 28 \$1 28 \$1 28 \$1 28 \$1 28 \$1 28 \$1 28 \$1 28 \$1 28 \$1 28 \$1 28 \$1 28 \$1 28 \$1 28 \$1 28 \$1 28 \$1 28 \$1 28 \$1 28 \$1 28 \$1 28 \$1 28 \$1 28 \$1 28 \$1 28 \$1 28 \$1 28 \$1 28 \$1 28 \$1 28 \$1 28 \$1 28 \$1 28 \$1 28 \$1 28 \$1 28 \$1 28 \$1 28 \$1 28 \$1 28 \$1 28 \$1 28 \$1 28 \$1 28 \$1 28 \$1 28 \$1 28 \$1 28 \$1 28 \$1 28 \$1 28 \$1	Royals Padres Yankees White Sox Diamondbacks Rockies Athletics Diamondbacks Phillies Indians Cubs Mariners Rangers Astros Dodgers Indians Royals Astros Cubs Rays Rays Rays Nationals Phillies Mariners Rockies Chilies Mariners Royals Astros Cubs Rays Nationals Phillies Mariners Rockies Athletics Phillies White Sox
2010 2011 2012	Chris Dwyer, P Ryan Hinson, P Graham Stoneburner, P Trey Delk, P Mike Freeman, INF Matt Sanders, INF Clinton McKinney, P Addison Johnson, OF Kyle Parker, OF/1B Mike Freeman, 2B John Hinson, INF Jeff Schaus, OF Casey Harman, P John Nester, C/1B Brad Miller, SS Will Lamb, OF/P/1B John Hinson, 3B/2B Jeff Schaus, OF Kevin Brady, P Joseph Moorefield, P Chris Epps, OF Scott Weismann, P Richie Shaffer, 3B/1B Spencer Kieboom, C Kevin Brady, P Jason Stolz, INF Phil Pohl, C/1B/OF Scott Firth, P David Haselden, P Scott Firth, P David Haselden, P Scott Firth, P Daniel Gossett, P	4 10 29 *36 41 48 *48 1 11 *13 *27 29 39 2 16 45 16 5 10 16 17 28 *32 FA 19 2	Royals Padres Padres Yankees White Sox Diamondbacks Rockies Rockies Rockies Phillies Indians Cubs Athletics Mariners Rangers Indians Royals Astros Dodgers Indians Royals Astros Phillies Rays Nationals Phillies Mariners Rockies Athletics Mariners Rockies Athletics Phillies Marines Rockies Athletics Phillies Marines Rockies Athletics Phillies Marines Rockies Athletics Phillies Mhite Sox Rockies Athletics
2010 2011 2012	Chris Dwyer, P Ryan Hinson, P Graham Stoneburner, P Trey Delk, P Mike Freeman, INF Matt Sanders, INF Clinton McKinney, P Addison Johnson, OF Kyle Parker, OF/1B Mike Freeman, 2B John Hinson, INF Jeff Schaus, OF Casey Harman, P John Nester, C/1B Brad Miller, SS Will Lamb, OF/P/1B John Hinson, 3B/2B Jeff Schaus, OF Kevin Brady, P Joseph Moorefield, P Chris Epps, OF Scott Weismann, P Richie Shaffer, 3B/1B Spencer Kieboom, C Kevin Brady, P Dominic Leone, P Jason Stolz, INF Phil Pohl, C/1B/OF Scott Firth, P David Haselden, P Scott Firth, P Daniel Gossett, P Steve Wilkerson, INF	4 10 14 48 *48 *48 11 11 11 *13 39 2 2 13 16 45 45 46 17 28 *32 FA 19 2 8	Royals Padres Padres Yankees Mhite Sox Diamondbacks Rockies Rockies Athletics Rockies Diamondbacks Phillies Indians Cubs Athletics Mariners Rangers Astros Dodgers Indians Royals Astros Cubs Rays Nationals Phillies Mariners Rockies Athletics Phillies Athletics Orioles
2010 2011 2012	Chris Dwyer, P Ryan Hinson, P Graham Stoneburner, P Trey Delk, P Mike Freeman, INF Matt Sanders, INF Clinton McKinney, P Addison Johnson, OF Kyle Parker, OF/1B Mike Freeman, 2B John Hinson, INF Jeff Schaus, OF Casey Harman, P John Nester, C/1B Brad Miller, SS Will Lamb, OF/P/1B John Hinson, 3B/2B Jeff Schaus, OF Kevin Brady, P Joseph Moorefield, P Chris Epps, OF Scott Weismann, P Richie Shaffer, 3B/1B Spencer Kieboom, C Kevin Brady, P Jason Stolz, INF Phil Pohl, C/1B/OF Scott Firth, P David Haselden, P Scott Firth, P David Haselden, P Scott Firth, P Daniel Gossett, P	4 10 29 *36 41 48 *48 1 11 *13 *27 29 39 2 16 45 16 5 10 16 17 28 *32 FA 19 2	Royals Padres Padres Yankees White Sox Diamondbacks Rockies Rockies Rockies Phillies Indians Cubs Athletics Mariners Rangers Indians Royals Astros Dodgers Indians Royals Astros Phillies Rays Nationals Phillies Mariners Rockies Athletics Mariners Rockies Athletics Phillies Marines Rockies Athletics Phillies Marines Rockies Athletics Phillies Marines Rockies Athletics Phillies Mhite Sox Rockies Athletics
2010 2011 2012	Chris Dwyer, P Ryan Hinson, P Graham Stoneburner, P Trey Delk, P Mike Freeman, INF Matt Sanders, INF Clinton McKinney, P Addison Johnson, OF Kyle Parker, OF/1B Mike Freeman, 1NF Jeff Schaus, OF Casey Harman, P John Nester, C/1B Brad Miller, SS Will Lamb, OF/P/1B John Hinson, 3B/2B Jeff Schaus, OF Kevin Brady, P Joseph Moorefield, P Chris Epps, OF Scott Weismann, P Richie Shaffer, 3B/1B Spencer Kieboom, C Kevin Brady, P Dominic Leone, P Jason Stolz, INF Phil Pohl, C/1B/OF Scott Firth, P Daniel Gossett, P Steve Wilkerson, INF Matt Campbell, P	4 10 14 48 *48 *13 *27 29 2 13 11 *26 45 46 17 5 10 16 17 28 *32 FA 9	Royals Padres Yankees White Sox Diamondbacks Rockies Athletics Rockies Diamondbacks Phillies Indians Cubs Athletics Mariners Rangers Astros Dodgers Indians Royals Astros Cubs Rays Nationals Phillies Mariners Rockies Mariners Rockies Cubs Cubs Cubs Cubs Cubs Rays Nationals Phillies Mariners Rockies Athletics Athletics Orioles Dodgers
2010 2011 2012	Chris Dwyer, P Ryan Hinson, P Graham Stoneburner, P Trey Delk, P Mike Freeman, INF Matt Sanders, INF Clinton McKinney, P Addison Johnson, OF Kyle Parker, OF/1B Mike Freeman, 2B John Hinson, INF Jeff Schaus, OF Casey Harman, P John Nester, C/1B Brad Miller, SS Will Lamb, OF/P/1B John Hinson, 3B/2B Jeff Schaus, OF Kevin Brady, P Joseph Moorefield, P Chris Epps, OF Scott Weismann, P Richie Shaffer, 3B/1B Spencer Kieboom, C Kevin Brady, P Dominic Leone, P Jason Stolz, INF Phil Pohl, C/1B/OF Scott Firth, P David Haselden, P Scott Firth, P Scott Firth, P Steve Wilkerson, INF Matt Campbell, P Garrett Boulware, C	4 10 29 *36 41 48 *48 11 11 13 *29 39 22 13 16 45 46 17 28 *32 18 19 19 16	Royals Padres Yankees White Sox Diamondbacks Rockies Rockies Rockies Rockies Phillies Indians Cubs Athletics Mariners Royals Astros Cubs Rays Nationals Phillies Mariners Rockies Athletics Orioles Athletics Rokies Athletics Rokies Athletics Rokies Athletics Rokies Athletics Rokies Athletics Rokies Rokies Athletics Rokies Rokies Athletics Rokies Rokies Rokies Rokies Rokies Rokies Rokies
2010 2011 2012	Chris Dwyer, P Ryan Hinson, P Graham Stoneburner, P Trey Delk, P Mike Freeman, INF Matt Sanders, INF Clinton McKinney, P Addison Johnson, OF Kyle Parker, OF/1B Mike Freeman, 1NF Jeff Schaus, OF Casey Harman, P John Nester, C/1B Brad Miller, SS Will Lamb, OF/P/1B John Hinson, 3B/2B Jeff Schaus, OF Kevin Brady, P Joseph Moorefield, P Chris Epps, OF Scott Weismann, P Richie Shaffer, 3B/1B Spencer Kieboom, C Kevin Brady, P Dominic Leone, P Jason Stolz, INF Phil Pohl, C/1B/OF Scott Firth, P Daniel Gossett, P Steve Wilkerson, INF Matt Campbell, P	4 10 29 *36 41 48 *48 1 11 *13 *27 29 39 2 2 13 16 45 45 45 45 45 45 10 16 17 28 *32 FA 19 16 21	Royals Padres Yankees White Sox Diamondbacks Rockies Athletics Rockies Diamondbacks Phillies Indians Cubs Athletics Mariners Rangers Astros Dodgers Indians Royals Astros Cubs Rays Nationals Phillies Mariners Rockies Mariners Rockies Cubs Cubs Cubs Cubs Cubs Rays Nationals Phillies Mariners Rockies Athletics Athletics Orioles Dodgers
2010 2011 2012	Chris Dwyer, P Ryan Hinson, P Graham Stoneburner, P Trey Delk, P Mike Freeman, INF Matt Sanders, INF Clinton McKinney, P Addison Johnson, OF Kyle Parker, OF/1B Mike Freeman, 2B John Hinson, INF Jeff Schaus, OF Casey Harman, P John Nester, C/1B Brad Miller, SS Will Lamb, OF/P/1B John Hinson, 3B/2B Jeff Schaus, OF Kevin Brady, P Joseph Moorefield, P Chris Epps, OF Scott Weismann, P Richie Shaffer, 3B/1B Spencer Kieboom, C Kevin Brady, P Jason Stolz, INF Phil Pohl, C/1B/OF Scott Firth, P David Haselden, P Scott Firth, P Daniel Gossett, P Steve Wilkerson, INF Matt Campbell, P Garrett Boulware, C Jay Baum, INF/OF	4 10 29 *36 41 48 *48 11 11 13 *29 39 22 13 16 45 46 17 28 *32 18 19 19 16	Royals Padres Padres Padres Padres Padres Padres Padres Padres Rockies Rockies Rockies Rockies Rockies Phillies Indians Cubs Athletics Mariners Rangers Astros Dodgers Indians Royals Phillies Mariners Rockies Athletics Mationals Phillies Mariners Rockies Athletics Phillies Mariners
2010 2011 2012 2013 2014	Chris Dwyer, P Ryan Hinson, P Graham Stoneburner, P Trey Delk, P Mike Freeman, INF Matt Sanders, INF Clinton McKinney, P Addison Johnson, OF Kyle Parker, OF/1B Mike Freeman, 2B John Hinson, INF Jeff Schaus, OF Casey Harman, P John Nester, C/1B Brad Miller, SS Will Lamb, OF/P/1B John Hinson, 3B/2B Jeff Schaus, OF Kevin Brady, P Joseph Moorefield, P Chris Epps, OF Scott Weismann, P Richie Shaffer, 3B/1B Spencer Kieboom, C Kevin Brady, P Dominic Leone, P Jason Stolz, INF Phil Pohl, C/1B/OF Scott Firth, P David Haselden, P Scott Firth, P David Haselden, P Scott Firth, P Daniel Gossett, P Steve Wilkerson, INF Matt Campbell, P Garrett Boulware, C Jay Baum, INF/OF Matthew Crownover, P	4 10 14 48 *48 *48 11 11 *13 *27 29 39 2 13 16 45 45 46 45 10 16 17 28 *32 FA 19 16 21 *21	Royals Padres Padres Padres Padres Padres Pankees Rockies Rockies Rockies Rockies Phillies Indians Cubs Athletics Mariners Rangers Astros Dodgers Indians Royals Astros Rockies Royals Astros Cubs Rays Nationals Phillies Mariners Rockies Athletics Phillies Mariners Rockies Athletics Orioles Dodgers Rods Rods Athletics Orioles Dodgers Reds Mariners Giants
2010 2011 2012	Chris Dwyer, P Ryan Hinson, P Graham Stoneburner, P Trey Delk, P Mike Freeman, INF Matt Sanders, INF Clinton McKinney, P Addison Johnson, OF Kyle Parker, OF/1B Mike Freeman, 2B John Hinson, INF Jeff Schaus, OF Casey Harman, P Gasey Harman, P John Nester, C/1B Brad Miller, SS Will Lamb, OF/P/1B John Hinson, 3B/2B Jeff Schaus, OF Kevin Brady, P Joseph Moorefield, P Chris Epps, OF Scott Weismann, P Richie Shaffer, 3B/1B Spencer Kieboom, C Kevin Brady, P Dominic Leone, P Jason Stolz, INF Phil Pohl, C/1B/OF Scott Firth, P David Haselden, P Scott Firth, P Daniel Gossett, P Steve Wilkerson, INF Matt Campbell, P Garrett Boulware, C Jay Baum, INF/OF Matthew Crownover, P Zack Erwin, P	4 10 14 48 *48 *48 11 11 *13 *27 29 2 13 39 46 45 46 45 45 46 45 10 16 72 8 8 9 16 21 *21 4	Royals Padres Yankees White Sox Diamondbacks Rockies Athletics Rockies Diamondbacks Phillies Indians Cubs Athletics Mariners Rangers Astros Dodgers Indians Royals Astros Cubs Rays Nationals Phillies Mariners Rockies Athletics Mariners Rockies Athletics Chillies Mariners Rockies Athletics Phillies Mariners Athletics Chillies Mariners Rockies Athletics Chillies Mariners Athletics Orioles Dodgers Reds Mariners Giants White Sox
2010 2011 2012 2013 2014	Chris Dwyer, P Ryan Hinson, P Graham Stoneburner, P Trey Delk, P Mike Freeman, INF Matt Sanders, INF Clinton McKinney, P Addison Johnson, OF Kyle Parker, OF/1B Mike Freeman, 2B John Hinson, INF Jeff Schaus, OF Casey Harman, P John Nester, C/1B Brad Miller, SS Will Lamb, OF/P/1B John Hinson, 3B/2B Jeff Schaus, OF Kevin Brady, P Joseph Moorefield, P Chris Epps, OF Scott Weismann, P Richie Shaffer, 3B/1B Spencer Kieboom, C Kevin Brady, P Dominic Leone, P Jason Stolz, INF Phil Pohl, C/1B/OF Scott Firth, P David Haselden, P Scott Firth, P David Haselden, P Scott Firth, P Daniel Gossett, P Steve Wilkerson, INF Matt Campbell, P Garrett Boulware, C Jay Baum, INF/OF Matthew Crownover, P	4 10 14 48 *48 *48 11 11 *13 *27 29 39 2 13 16 45 45 46 45 10 16 17 28 *32 FA 19 16 21 *21	Royals Padres Padres Padres Padres Padres Pankees Rockies Rockies Rockies Rockies Phillies Indians Cubs Athletics Mariners Rangers Astros Dodgers Indians Royals Astros Rockies Royals Astros Cubs Rays Nationals Phillies Mariners Rockies Athletics Phillies Mariners Rockies Athletics Orioles Dodgers Rods Rods Athletics Orioles Dodgers Reds Mariners Giants
2010 2011 2012 2013 2014	Chris Dwyer, P Ryan Hinson, P Graham Stoneburner, P Trey Delk, P Mike Freeman, INF Matt Sanders, INF Clinton McKinney, P Addison Johnson, OF Kyle Parker, OF/1B Mike Freeman, 2B John Hinson, INF Jeff Schaus, OF Casey Harman, P John Nester, C/1B Brad Miller, SS Will Lamb, OF/P/1B John Hinson, 3B/2B Jeff Schaus, OF Kevin Brady, P Joseph Moorefield, P Chris Epps, OF Scott Weismann, P Richie Shaffer, 3B/1B Spencer Kieboom, C Kevin Brady, P Dominic Leone, P Jason Stolz, INF Phil Pohl, C/1B/OF Scott Firth, P David Haselden, P Scott Firth, P Scott	4 10 14 29 *36 41 48 *48 1 11 *13 *27 29 39 16 45 46 17 28 8 9 16 21 *21 4 4	Royals Padres Padres Padres Padres Padres Padres Padres Padres Padres Rockies Rockies Rockies Rockies Phillies Indians Cubs Athletics Mariners Royals Astros Cubs Rays Nationals Phillies Mariners Rockies Athletics Orioles Phillies White Sox Rodgers Reds Mariners Rockies Athletics Phillies White Sox Rockies Athletics Orioles Dodgers Reds Mariners Rockies Athletics Orioles Orioles Dodgers Reds Mariners Rockies Athletics Orioles Orioles Dodgers Reds Mariners Rockies Athletics Orioles
2010 2011 2012 2013 2014	Chris Dwyer, P Ryan Hinson, P Graham Stoneburner, P Trey Delk, P Mike Freeman, INF Matt Sanders, INF Clinton McKinney, P Addison Johnson, OF Kyle Parker, OF/1B Mike Freeman, 2B John Hinson, INF Jeff Schaus, OF Casey Harman, P John Nester, C/1B Brad Miller, SS Will Lamb, OF/P/1B John Hinson, 3B/2B Jeff Schaus, OF Kevin Brady, P Joseph Moorefield, P Chris Epps, OF Scott Weismann, P Richie Shaffer, 3B/1B Spencer Kieboom, C Kevin Brady, P Dominic Leone, P Jason Stolz, INF Phil Pohl, C/1B/OF Scott Firth, P Daniel Gossett, P Scott Firth, P Daniel Gossett, P Steve Wilkerson, INF Matt Campbell, P Garrett Boulware, C Jay Baum, INF/OF Matthew Crownover, P Zack Erwin, P Tyler Krieger, INF Steven Duggar, OF	4 10 14 29 *36 41 48 *48 1 11 *13 *27 39 2 2 13 16 45 45 46 45 17 28 *32 8 8 9 16 21 *21 4 4 4 6	Royals Padres Yankees White Sox Diamondbacks Rockies Rockies Rockies Rockies Phillies Indians Cubs Athletics Mariners Rangers Astros Dodgers Indians Royals Astros Cubs Rays Nationals Phillies Mariners Rockies Athletics Mariners Rockies Athletics Orioles Dodgers Athletics Orioles Cubs Cubs Rockies Athletics Orioles Cubs Cubs Cubs Cubs Cubs Cubs Cubs Cub
2010 2011 2012 2013 2014	Chris Dwyer, P Ryan Hinson, P Graham Stoneburner, P Trey Delk, P Mike Freeman, INF Matt Sanders, INF Clinton McKinney, P Addison Johnson, OF Kyle Parker, OF/1B Mike Freeman, 2B John Hinson, INF Jeff Schaus, OF Casey Harman, P John Nester, C/1B Brad Miller, SS Will Lamb, OF/P/1B John Hinson, 3B/2B Jeff Schaus, OF Kevin Brady, P Joseph Moorefield, P Chris Epps, OF Scott Weismann, P Richie Shaffer, 3B/1B Spencer Kieboom, C Kevin Brady, P Dominic Leone, P Jason Stolz, INF Phil Pohl, C/1B/OF Scott Firth, P David Haselden, P Scott Firth, P Scott	4 10 14 29 *36 41 48 *48 1 11 *13 *27 29 39 16 45 46 17 28 8 9 16 21 *21 4 4	Royals Padres Padres Padres Padres Padres Padres Padres Padres Padres Rockies Rockies Rockies Rockies Phillies Indians Cubs Athletics Mariners Royals Astros Cubs Rays Nationals Phillies Mariners Rockies Athletics Orioles Phillies White Sox Rodgers Reds Mariners Rockies Athletics Phillies White Sox Rockies Athletics Orioles Dodgers Reds Mariners Rockies Athletics Orioles Orioles Dodgers Reds Mariners Rockies Athletics Orioles Orioles Dodgers Reds Mariners Rockies Athletics Orioles
2010 2011 2012 2013 2014	Chris Dwyer, P Ryan Hinson, P Graham Stoneburner, P Trey Delk, P Mike Freeman, INF Matt Sanders, INF Clinton McKinney, P Addison Johnson, OF Kyle Parker, OF/1B Mike Freeman, 2B John Hinson, INF Jeff Schaus, OF Casey Harman, P John Nester, C/1B Brad Miller, SS Will Lamb, OF/P/1B John Hinson, 3B/2B Jeff Schaus, OF Kevin Brady, P Joseph Moorefield, P Chris Epps, OF Scott Weismann, P Richie Shaffer, 3B/1B Spencer Kieboom, C Kevin Brady, P Jason Stolz, INF Phil Pohl, C/1B/OF Scott Firth, P David Haselden, P Scott Firth, P David Haselden, P Scott Firth, P David Haselden, P Steve Wilkerson, INF Matt Campbell, P Garrett Boulware, C Jay Baum, INF/OF Matthew Crownover, P Zack Erwin, P Tyler Krieger, INF Steven Duggar, OF Matthew Crownover, P	4 10 29 *36 41 48 *48 *11 11 *13 *27 29 39 2 2 11 5 5 10 16 17 28 *32 FA 9 16 21 *21 4 4 4 6 6 6	Royals Padres Padres Padres Padres Padres Padres Padres Padres Rockies Rockies Rockies Rockies Roteis Biamondbacks Phillies Indians Royals Astros Dodgers Indians Royals Astros Phillies Mariners Rackies Athletics Mariners Rockies Athletics Phillies Mariners Rockies Athletics Phillies White Sox Rockies Athletics Orioles Dodgers Athletics Orioles Dodgers Indians Royals Rockies Rockies Rockies Athletics Phillies White Sox Rockies Athletics Orioles Dodgers Reds Mariners Reds Mariners Reds Mariners Reds Mariners Reds Mariners Reds Mariners Riants White Sox Indians
2010 2011 2012 2013 2014	Chris Dwyer, P Ryan Hinson, P Graham Stoneburner, P Trey Delk, P Mike Freeman, INF Matt Sanders, INF Clinton McKinney, P Addison Johnson, OF Kyle Parker, OF/1B Mike Freeman, 2B John Hinson, INF Jeff Schaus, OF Casey Harman, P John Nester, C/1B Brad Miller, SS Will Lamb, OF/P/1B John Hinson, 3B/2B Jeff Schaus, OF Kevin Brady, P Joseph Moorefield, P Chris Epps, OF Scott Weismann, P Richie Shaffer, 3B/1B Spencer Kieboom, C Kevin Brady, P Dominic Leone, P Jason Stolz, INF Phil Pohl, C/1B/OF Scott Firth, P David Haselden, P Scott Firth, P Daniel Gossett, P Steve Wilkerson, INF Matt Campbell, P Garrett Boulware, C Jay Baum, INF/OF Matthew Crownover, P Zack Erwin, P Tyler Krieger, INF Steven Duggar, OF Matthew Crownover, P Brody Koerner, P	4 10 14 48 *48 *48 11 11 *13 *27 29 39 16 45 45 46 45 17 44 4 4 4 4 4 4 4 4 4 4 4 4 4 4 4 4 4	Royals Padres Yankees Yankees Rockies Rockies Rockies Rockies Rockies Phillies Indians Cubs Athletics Mariners Rangers Astros Dodgers Indians Royals Astros Rockies Rockies Astros Cubs Rays Nationals Phillies Mariners Rockies Athletics Phillies Mariners Rockies Athletics Phillies White Sox Rockies Athletics Orioles Dodgers Reds Mariners Giants White Sox Indians
2010 2011 2012 2013 2014	Chris Dwyer, P Ryan Hinson, P Graham Stoneburner, P Trey Delk, P Mike Freeman, INF Matt Sanders, INF Clinton McKinney, P Addison Johnson, OF Kyle Parker, OF/1B Mike Freeman, 2B John Hinson, INF Jeff Schaus, OF Casey Harman, P John Nester, C/1B Brad Miller, SS Will Lamb, OF/P/1B John Hinson, 3B/2B Jeff Schaus, OF Kevin Brady, P Joseph Moorefield, P Chris Epps, OF Scott Weismann, P Richie Shaffer, 3B/1B Spencer Kieboom, C Kevin Brady, P Jason Stolz, INF Phil Pohl, C/1B/OF Scott Firth, P David Haselden, P Scott Firth, P David Haselden, P Scott Firth, P David Haselden, P Steve Wilkerson, INF Matt Campbell, P Garrett Boulware, C Jay Baum, INF/OF Matthew Crownover, P Zack Erwin, P Tyler Krieger, INF Steven Duggar, OF Matthew Crownover, P	4 10 29 *36 41 48 *48 *11 11 *13 *27 29 39 2 2 11 5 5 10 16 17 28 *32 FA 9 16 21 *21 4 4 4 6 6 6	Royals Padres Padres Padres Padres Padres Padres Padres Padres Rockies Rockies Rockies Rockies Roteis Biamondbacks Phillies Indians Royals Astros Dodgers Indians Royals Astros Phillies Mariners Rackies Athletics Mariners Rockies Athletics Phillies Mariners Rockies Athletics Phillies White Sox Rockies Athletics Orioles Dodgers Athletics Orioles Dodgers Indians Royals Rockies Rockies Rockies Athletics Phillies White Sox Rockies Athletics Orioles Dodgers Reds Mariners Reds Mariners Reds Mariners Reds Mariners Reds Mariners Reds Mariners Riants White Sox Indians

FIRST-ROUND DRAFT PICKS

Year	Player, Pos.	Team
1979	Mike Sullivan, RHP	Reds
1987	Bill Spiers, SS	Brewers
1995	David Miller, 1B	Indians
1996	Kris Benson, RHP	Pirates
	Billy Koch, RHP	Blue Jays
1999	Mike Paradis, RHP	Orioles
2002	Khalil Greene, SS	Padres
2006	Tyler Colvin, OF	Cubs
2007	Daniel Moskos, LHP	Pirates
2010	Kyle Parker, OF	Rockies
2012	Richie Shaffer, 3B/1B	Rays
2018	Seth Beer, OF	Astros
2019	Logan Davidson, SS	Athletics

HIGHEST DRAFT PICKS

Year	Player, Pos.	Pick	Team
1996	Kris Benson, RHP	1	Pirates
1996	Billy Koch, RHP	4	Blue Jays
2007	Daniel Moskos, LHP	4	Pirates
1987	Bill Spiers, SS	13	Brewers
1999	Mike Paradis, RHP	13	Orioles
2002	Khalil Greene, SS	13	Padres
2006	Tyler Colvin, OF	13	Cubs
1979	Mike Sullivan, RHP	22	Reds
1995	David Miller, 1B	23	Indians

Note: Major league players in **bold**.

2016	Chris Okey, C	2	Reds
	Alex Bostic, P	10	Giants
	Eli White, INF	11	Athletics
	Weston Wilson, INF	17	Brewers
	Clate Schmidt, P	20	Tigers
	Pat Krall, P	*28	Cardinals
2017	Charlie Barnes, P	4	Twins
	Chase Pinder, OF	7	Cardinals
	Alex Eubanks, P	14	Rangers
	Paul Campbell, P	21	Rays
	Pat Krall, P	28	Athletics
	Jeremy Beasley, P	30	Angels
	Chris Williams, C	*31	Rays
	Ryan Miller, P	*31	Braves
	Reed Rohlman, OF	35	Royals
	Tyler Jackson, P	FA	Mariners
2018	Seth Beer, OF	1	Astros
	Ryley Gilliam, P	5	Mets
	Ryan Miller, P	6	Diamondbacks
	Chris Williams, 1B	8	Twins
	Jake Higginbotham, P	11	Braves
	Drew Wharton, OF	30	Cubs
	Mitchell Miller, P	*31	Angels
2019	Logan Davidson, SS	1	Athletics
	Kyle Wilkie, C	12	Pirates
	Owen Griffith, P	20	Twins
	Grayson Byrd, INF/OF	24	Cubs
	Brooks Crawford, P	29	Giants
	Luke Sommerfeld, P	FA	Tigers
2020	Sam Weatherly, P	3	Rockies
	Spencer Strider, P	4	Braves
	Sheldon Reed, P	FA	Cubs
	Carson Spiers, P	FA	Reds
2021	James Parker, INF	8	Mariners
	Keyshawn Askew, P	10	Mets
	Mack Anglin, P	*13	Nationals
	Davis Sharpe, P/1B	13	Indians
	Carter Raffield, P	14	Reds
	Adam Hackenberg, C	18	White Sox
	Kier Meredith, OF	FA	Red Sox
	Bryce Teodosio, OF	FA	Angels
2022	Max Wagner, INF	2	Orioles
	Mack Anglin, P	7	Royals
	Geoffrey Gilbert, P	13	Yankees
* - did	not sign; \$ - secondary	phas	e; # - drafted
in lan	uary: A - sunnlemental	nick	hetween first

* - did not sign; \$ - secondary phase; # - drafted in January; ^ - supplemental pick between first and second rounds; Note: No draft prior to 1965; the 2020 draft only had five rounds; major league players in **bold**.

Eli White, INF

DOUG KINGSMORE STADIUM

oug Kingsmore Stadium, the home of Tiger baseball since 1970, has seen many changes and improvements over the years, but it has not lost its aesthetic beauty and unique feel on the west side of the Clemson University campus.

Former Clemson baseball star and Board of Trustees Emeritus Doug Kingsmore gave the athletic department a \$1 million gift towards renovation of Clemson's baseball stadium, formerly known as Tiger Field. During the 2002 and 2003 offseasons, Doug Kingsmore Stadium underwent radical renovations, as over \$5 million was spent. Since then, many other renovations have been performed to keep Doug Kingsmore Stadium among the best in the country. D1Baseball tabbed it as the No. 6 ballpark in the country and No. 1 in the ACC in September 2016.

Kingsmore played for the Tigers for three seasons (1952-54). An All-ACC and All-District III outfielder in 1954, he became the first Tiger in history to hit 10 home runs in a season. He did that in 1954 while playing just 24 games. He led the ACC in home runs and runs (25) that year, and he led the Tigers in batting average (.371), slugging percentage (.742) and RBIs (27).

Kingsmore played three years of professional baseball in the Baltimore Oriole organization before beginning a successful business career. He served three terms on the Clemson University Board of Trustees and became trustee emeritus when his elected term expired in 2002.

Clemson was No. 13 in the nation and No. 2 in the ACC in average attendance (4,251) in 2022. It marked the Tigers' 29th straight top-20 finish in the nation.

This outstanding fan support from the Clemson community and upstate of South Carolina has contributed to the Tigers' outstanding home-field record. Clemson has played at Doug Kingsmore Stadium for 53 years and has a winning percentage of 78 percent (1268-361). That includes a 423-148 record (.741) in ACC regular-season contests. The Tigers have had a winning record in all 53 seasons at Doug Kingsmore Stadium as well.

The school record for consecutive victories at Doug Kingsmore Stadium (26) was set over the 1990 and 1991 seasons. Clemson won its last home game in 1990, then won its first 25 home games in 1991. The streak lasted from May 10, 1990 until April 28, 1991, when Georgia Tech ended the streak with an 11-6 win.

Clemson then won its next 21 home games, giving the Tigers 47 home wins in a 48-home game stretch from 1990-92.

Nine times during the 1994 season, an opposing top-20 team tasted defeat at Doug Kingsmore Stadium. and four times a team ranked in the top three lost to the Tigers. Seven wins against top-20 teams, including three victories over a top-10 Florida State squad, were recorded at home in the 1996 season.

In 2000, the Tigers had an 8-3 record against top-25 foes at home. After Clemson won three games against No. 2 Florida State, Head Coach Mike Martin opined on how tough it is to play at Doug Kingsmore Stadium.

"If you had told me in 1992 that we were going to go to a place where we'd be 2-13 over the next eight years, I would have gone to the administration and suggested we join another conference," Martin told Tallahassee Democrat. "Clemson is a very tough place to play...the toughest place to play of any place I've ever competed in all my years of college baseball. The good news is it's 727 days before we have to go back to Clemson."

Martin echoed those sentiments after his top-ranked Seminoles salvaged the series with their only win in the finale at Doug Kingsmore Stadium in 2012.

"That was one of the biggest wins of the year for us. I don't care what anyone says...this is the toughest place that I have had to play a baseball game in all of my years of coaching."

Doug Kingsmore Stadium has seen steady improvement since its first season in 1970 and is now one of the top facilities in the country. Evidence of its high rating among facilities across the nation has been demonstrated in recent years, when Doug Kingsmore Stadium was named as a site for a regional and/or a super regional in 1994, 1995, 1996, 1998, 2000, 2001, 2002, 2005, 2006, 2009, 2010, 2011, 2016, 2017 and 2018,

The renovations began during the summer of 2002, which has kept Clemson's ballpark among the country's best. The stadium has a brick façade that surrounds every entrance. A green roof that covers much more of the stands and a press box that is twice as large adds to the comfort of fans attending the game and the media covering it. The press box, which is accessible by elevator, includes four large booths for broadcasting

2022 ATTENDANCE LEADERS

Rk	School	Dates	Total	Avg.
1.	Arkansas	35	363,153	10,376
2.	LSU	35	362,759	10,365
3.	Mississippi State	31	318,971	10,289
4.	Ole Miss	31	309,949	9998
5.	Texas	34	235,220	6918
6.	South Carolina	33	215,212	6522
7.	Texas A&M	34	199,691	5873
8.	Oklahoma State	32	178,566	5580
9.	Florida	36	189,461	5263
10.	Nebraska	24	120,661	5028
11.	Southern Mississippi	37	176,311	4765
12.	Florida State	31	140,464	4531
13.	Clemson	33	140,283	4251
14.	Tennessee	42	177,657	4230
15.	Louisiana	27	111,228	4120

and a separate media center that accommodates up to 18 media members.

There is also a patio area outside the press box that is above the existing stands along the first and third-base lines. The area is used for receptions and other events throughout the year.

Two ticket booths, concession stands with an adjoining picnic area and enlarged restrooms make the facility easily accessible and fan-friendly. A grand stairway leading from the McFadden Building parking lot to the stadium's main entrance is an added feature from a convenience and aesthetic aspect.

The players also realize improvements, as four batting cages were constructed and recently enclosed with a pitching lab beyond the right-field fence. The dugouts were almost doubled in length and width.

Prior to the 2005 season, PawVision, the videoboard that was used in the football stadium, was moved to Doug Kingsmore Stadium. Prior to the 2008 season, new lights were installed, then a practice facility with field turf was built behind the batting cages in 2009. Additional chairback seats were also added behind the right-field fence.

Before the 2010 season, the Thomas F. Chapman Grandstands were built behind the left-field fence, adding 1,000 seats. Chapman, who was a two-time All-ACC

RECORD VS. OPPONENTS AT DOUG KINGSMORE STADIUM

Opponent(First-Last Game)	W-L	Win %
Alabama(1983-10)	5-4	.556
App State(1973-14)	17-2	.895
Arkansas ⁽²⁰⁰²⁾	2-1	.667
Auburn ⁽¹⁹⁸⁷⁻⁰⁴⁾	10-5	.667
Austin Peay(2018)	2-1	.667
Ball State(1984)	1-2	.333
Belmont Abbey(1970-71)	3-0	1.000
Boston College(2007-22)	22-5	.815
California ⁽¹⁹⁹⁷⁾	1-2	.333
Campbell(1982-90)	3-1	.750
Central Michigan ⁽¹⁹⁷³⁾	0-1	.000
Charleston Southern(1976-18)	17-1	.944
Charlotte(1985-19)	9-2	.818
Cincinnati(2011-21)	4-0	1.000
Coastal Carolina(1988-22)	34-7	.829
College of Charleston(2001-22)	17-4	.810
Columbus ⁽¹⁹⁹¹⁾	2-0	1.000
Davidson(1986-11)	3-0	1.000
Dayton ⁽²⁰¹⁰⁾	1-0	1.000
DBU ⁽²⁰¹⁸⁾	3-0	1.000
Duke ⁽¹⁹⁷⁰⁻²¹⁾	49-13	.790
East Carolina(1979-02)	9-2	.818
East Tennessee State(1971-22)	19-5	.792
Eastern Kentucky ⁽¹⁹⁹²⁾	2-0	1.000
Eastern Michigan(2011-14)	4-2	.667
Elon(2000-17)	16-6	.727
Erskine(1977-84)	4-0	1.000
FIU ⁽¹⁹⁸⁵⁾	1-1	.500
Florida Atlantic(1998)	1-1	.500
Florida Gulf Coast(2010)	3-1	.750
Florida State(1971-22)	35-20	.636
Francis Marion(1976-86)	4-1	.800
Furman(1983-20)	35-5	.875

Gardner-Webb ⁽¹⁹⁷⁵⁻¹⁹⁾	10-0	1.000
George Mason ⁽¹⁹⁹⁵⁻⁰⁷⁾	8-1	.889
George Washington ⁽¹⁹⁷⁰⁾	1-0	1.000
Georgia ⁽¹⁹⁷⁰⁻²²⁾	38-17	.691
Georgia Regents(1984-91)	2-0	1.000
Georgia Southern(1971-15)	30-12	.714
Georgia State(2021-22)	1-1	.500
Georgia Tech(1970-22)	44-19	.698
Hartford ⁽²⁰²²⁾	3-0	1.000
High Point(1976-14)	9-0	1.000
Holy Cross ⁽²⁰¹²⁾	1-0	1.000
Howard ⁽¹⁹⁷⁸⁻⁸²⁾	10-0	1.000
Illinois(1986-00)	3-0	1.000
Indiana ⁽²⁰²²⁾	3-0	1.000
Jacksonville(1995)	1-0	1.000
James Madison(1976-16)	20-0	1.000
Kansas ⁽²⁰⁰⁶⁾	2-1	.667
Kansas State(1999)	3-0	1.000
Kennesaw State(2018)	1-0	1.000
Kentucky ⁽¹⁹⁸⁵⁻⁹⁷⁾	4-1	.800
Lewis ⁽¹⁹⁷⁷⁻⁷⁸⁾	6-0	1.000
Liberty ⁽¹⁹⁸⁸⁻²⁰⁾	5-3	.625
Louisville(1970-21)	12-6	.667
Maine(1996-16)	20-2	.909
Maryland ⁽¹⁹⁷⁰⁻¹³⁾	57-4	.934
Marshall ⁽¹⁹⁷⁵⁻⁹⁰⁾	15-1	.938
Memphis ⁽²⁰⁰⁷⁾	2-1	.667
Mercer ⁽¹⁹⁷⁴⁻⁰⁸⁾	9-1	.900
Miami (Fla.)(1989-22)	13-14	.481
Miami (Ohio)(2010)	1-0	1.000
Michigan State(2009)	1-0	1.000
Middle Tennessee(2000)	2-0	1.000
Mississippi State(2000-06)	3-0	1.000
Morehead State(1997-18)	6-0	1.000

Navy ⁽¹⁹⁹⁵⁾	1-0	1.000
NC State(1970-22)	47-24	.662
Nevada ⁽²⁰¹⁷⁾	2-1	.667
New Hampshire(1994)	1-0	1.000
New York Tech(2001)	3-0	1.000
Newberry ⁽¹⁹⁷⁷⁾	0-1	.000
North Carolina(1970-19)	42-18	.700
North Carolina A&T(2005)	1-0	1.000
Northeastern ⁽²⁰²²⁾	2-1	.667
Notre Dame(1994-21)	6-7	.462
Ohio(1970-01)	14-7	.667
Ohio State(1980-88)	9-3	.750
Oklahoma State(2009-16)	2-3	.400
Old Dominion(1983-03)	27-5	.844
Oral Roberts(2005-06)	3-0	1.000
Pacific ⁽²⁰⁰⁷⁾	3-0	1.000
		CC7
Pittsburgh ⁽²⁰¹⁶⁾	2-1	.667
Presbyterian(2009-22)	2-1 9-3	.750
Presbyterian ⁽²⁰⁰⁹⁻²²⁾ Purdue ⁽²⁰⁰²⁾	9-3 3-0	. 750
Presbyterian ⁽²⁰⁰⁹⁻²²⁾ Purdue ⁽²⁰⁰²⁾ Richmond ⁽²⁰⁰¹⁾	9-3	.750
Presbyterian(2009-22) Purdue(2002) Richmond(2001) Rider(1970)	9-3 3-0	.750 1.000 .667 1.000
Presbyterian(2009-22) Purdue(2002) Richmond(2001) Rider(1970) Sacred Heart(2011)	9-3 3-0 2-1	. 750 1.000 .667
Presbyterian(2009-22) Purdue(2002) Richmond(2001) Rider(1970) Sacred Heart(2011) Saint John's(1975-18)	9-3 3-0 2-1 2-0 1-0 2-0	.750 1.000 .667 1.000 1.000
Presbyterian(2009-22) Purdue(2002) Richmond(2001) Rider(1970) Sacred Heart(2011) Saint John's(1975-18) Seton Hall(1989-01)	9-3 3-0 2-1 2-0 1-0 2-0 5-0	.750 1.000 .667 1.000 1.000 1.000
Presbyterian(2009-22) Purdue(2002) Richmond(2001) Rider(1970) Sacred Heart(2011) Saint John's(1975-18) Seton Hall(1989-01) Siena(1996)	9-3 3-0 2-1 2-0 1-0 2-0	.750 1.000 .667 1.000 1.000
Presbyterian(2009-22) Purdue(2002) Ridenmond(2001) Rider(1970) Sacred Heart(2011) Saint John's(1975-18) Seton Hall(1989-01) Siena(1996) South Alabama(1987-19)	9-3 3-0 2-1 2-0 1-0 2-0 5-0 2-0 6-4	.750 1.000 .667 1.000 1.000 1.000 1.000 1.000
Presbyterian(2009-22) Purdue(2002) Richmond(2001) Rider(1970) Sacred Heart(2011) Saint John's(1975-18) Seton Hall(1989-01) Siena(1996) South Alabama(1987-19) South Carolina(1970-22)	9-3 3-0 2-1 2-0 1-0 2-0 5-0 2-0	.750 1.000 .667 1.000 1.000 1.000 1.000 1.000 .600
Presbyterian(2009-22) Purdue(2002) Richmond(2001) Rider(1970) Sacred Heart(2011) Saint John's(1975-18) Seton Hall(1989-01) Siena(1996) South Alabama(1987-19) South Carolina(1970-22) South Florida(1996)	9-3 3-0 2-1 2-0 1-0 2-0 5-0 2-0 6-4	.750 1.000 .667 1.000 1.000 1.000 1.000 1.000
Presbyterian(2009-22) Purdue(2002) Richmond(2001) Rider(1970) Sacred Heart(2011) Saint John's(1975-18) Seton Hall(1989-01) Siena(1996) South Alabama(1987-19) South Carolina(1970-22) South Florida(1996) Southern California(1998)	9-3 3-0 2-1 2-0 1-0 2-0 5-0 2-0 6-4 55-29 1-2 0-1	.750 1.000 .667 1.000 1.000 1.000 1.000 600 .655 .333
Presbyterian(2009-22) Purdue(2002) Richmond(2001) Rider(1970) Sacred Heart(2011) Saint John's(1975-18) Seton Hall(1989-01) Siena(1996) South Alabama(1987-19) South Carolina(1970-22) South Florida(1996) Southern California(1998) Stetson(1998)	9-3 3-0 2-1 2-0 1-0 2-0 5-0 2-0 6-4 55-29	.750 1.000 .667 1.000 1.000 1.000 1.000 1.000 .600 .655
Presbyterian(2009-22) Purdue(2002) Richmond(2001) Rider(1970) Sacred Heart(2011) Saint John's(1975-18) Seton Hall(1989-01) Siena(1996) South Alabama(1987-19) South Carolina(1970-22) South Florida(1996) Southern California(1998) Stetson(1998) Stony Brook(2020)	9-3 3-0 2-1 2-0 1-0 2-0 5-0 2-0 6-4 55-29 1-2 0-1 3-0 3-0	.750 1.000 .667 1.000 1.000 1.000 1.000 .600 .655 .333 .000 1.000
Presbyterian(2009-22) Purdue(2002) Richmond(2001) Rider(1970) Sacred Heart(2011) Saint John's(1975-18) Seton Hall(1989-01) Siena(1996) South Alabama(1987-19) South Carolina(1970-22) South Florida(1996) Southern California(1998) Stetson(1998) Stetson(1998) Stony Brook(2020) Tampa(1992)	9-3 3-0 2-1 2-0 1-0 2-0 5-0 2-0 6-4 55-29 1-2 0-1 3-0 3-0	.750 1.000 .667 1.000 1.000 1.000 1.000 .600 .655 .333 .000 1.000 1.000
Presbyterian(2009-22) Purdue(2002) Richmond(2001) Rider(1970) Sacred Heart(2011) Saint John's(1975-18) Seton Hall(1989-01) Siena(1996) South Alabama(1987-19) South Carolina(1970-22) South Florida(1996) Southern California(1998) Stetson(1998) Stony Brook(2020)	9-3 3-0 2-1 2-0 1-0 2-0 5-0 2-0 6-4 55-29 1-2 0-1 3-0 3-0	.750 1.000 .667 1.000 1.000 1.000 1.000 .600 .655 .333 .000 1.000

The Citadel(1982-19)	14-2	.875
Toledo ⁽¹⁹⁷⁶⁻⁷⁷⁾	5-3	.625
JAB ⁽²⁰¹²⁾	2-1	.667
JC Irvine ⁽²⁰⁰⁵⁾	3-0	1.000
JCF ⁽²⁰⁰⁴⁾	1-2	.333
JConn ⁽²⁰¹¹⁾	0-2	.000
JNC Asheville(1998-09)	4-0	1.000
JNC Greensboro(2008-17)	4-0	1.000
JNCW ⁽¹⁹⁷⁶⁻⁰⁹⁾	21-3	.875
JNLV ⁽²⁰⁰⁰⁻¹⁴⁾	3-1	.750
JSC Aiken(1985)	1-0	1.000
USC Upstate(2009-22)	5-1	.833
/aldosta State(1987)	2-0	1.000
/anderbilt(1986-18)	2-5	.286
Vermont(1970)	1-0	1.000
/irginia ⁽¹⁹⁷⁰⁻²¹⁾	44-16	.733
/irginia Tech(1980-21)	23-3	.885
/MI ⁽²⁰¹⁹⁾	3-0	1.000
Nake Forest(1970-21)	60-12	.833
West Virginia(1972-15)	7-2	.778
Western Carolina(1974-18)	46-5	.902
Western Michigan(1973)	1-1	.500
Wichita State(1981)	0-1	.000
William & Mary(2000-18)	8-1	.889
Winthrop ⁽¹⁹⁸¹⁻²²⁾	20-6	.769
Wofford ⁽¹⁹⁹⁹⁻²²⁾	15-0	1.000
Wright State(2010-17)	7-2	.778
Yale ⁽²⁰¹⁷⁾	2-0	1.000
Totals	1268-361	.778
Note: Bold denotes 2023	opponent so	heduled

to play at Doug Kingsmore Stadium.

OUG KINGSMORE STADIUM

pitcher at Clemson (1963-65), gave \$2 million to the university, \$1 million of which went to the grandstands.

Before the 2013 season, chairback seats were added in the main grandstand, replacing the bleacher seats. The videoboard was upgraded as well. After the 2013 season, the playing surfaced was re-leveled and an upgraded drainage system was installed that can handle multiple inches of rain per hour without pooling of water. Home plate was moved out 10 feet, creating more space behind home plate and shorter distances to the outfield fence.

In 2015, the stadium continued with upgrades, including a new three-story building behind the first-base dugout. It houses a state-of-the-art clubhouse, coaches offices and a player lounge among other amenities. Premium seating was also added behind home plate. In 2016, a berm was created behind the third-base stands and is a favorite among young Tiger fans.

Prior to the 2020 season, the hitting facility was renovated to include state-of-the-art electronics as well as make it fully enclosed for use throughout the winter.

The stadium is located in the middle of Clemson's athletic facilities. It is across the street from Littlejohn Coliseum, home of Tiger basketball, and Memorial

Stadium, home of Clemson football. It is also located between Jervey Athletic Center, home of the administration, and McWhorter Stadium, home of Tiger softball.

Doug Kingsmore Stadium has over 4,500 permanent seats, but is capable of holding 6,272 fans thanks to a hill area down the left-field line that is popular with the Clemson student-body. The stadium attendance record was set on March 6, 2022, when 6,636 fans saw Clemson defeat South Carolina 5-2 and finish the series

The park features a terrace in the outfield adjacent to the fence, similar to the old Crosley Field in Cincinnati, Ohio, which ironically was torn down the year Doug Kingsmore Stadium was built. Bill Wilhelm, Clemson's longtime coach who was the skipper when the field was built, liked the look and practicality of a field with grass all the way around the outfield instead of gravel or dirt.

Former MLB catcher Jason Varitek, who played at Georgia Tech in the 1990s, said Doug Kingsmore Stadium was his favorite venue to play at.

"They had rowdy fans. And the fans are right on the action. They were closer to the on-deck circle than we were.'



Win % Win % Overall Year 1970 1.000 10-0 20-1 .952 1971 .857 17-6 739 6-1 1972 .800 4-1 .800 12-3 1973 750 533 3-1 8-7 .813 1974 .857 6-1 13 - 31975 7-1 875 18-2 900 1976 4-0 1.000 15-4789 1977 4-0 1 000 23-4 852 1978 6-0 1 000 24-2 923 1979 5-0 1.000 .895 1980 6-2 750 25-6 806 1981 7-0 1 000 17-9 654 1982 .875 21-7 750 1983 4-1 800 16-5 762 1984 6-2 750 21-10 .677 1985 5-0 1.000 640 16-9 1986 6-2 .750 23-7 767 1987 .800 30-6 .833 8-2 1988 11-0 1.000 30-2 938 1989 .844 .875 27-5 1990 8-2 .800 26-5 .839 969 1991 1992 10-2 .833 27-4 871 1993 400 23-8 742 1994 917 28-5 848 1995 917 971 1996 9-3 750 34-8 810 1997 818 28-5 848 9-2 818 33-6 1999 9-3 750 25-7 781 2000 833 37-5 881 27-8 2001 10-2 833 7-5 583 2002 36-9 .800 2003 9-3 750 27-6 .818 10-2 2004 833 23-9 719 2005 11-4 733 25-7 781 2006 1.000 15-0 36-5 .878 2007 9-6 .694 .600 25 - 112008 6-9 400 18-13 581 2009 11-4 733 31-9 775 2010 29-9 763 12-3 800 2011 9-6 600 28-9 757 2012 8-7 533 21-14 600 2013 667 26-9 743 2014 7-8 467 22-12 .647 2015 7-7 500 16-14 533 2016 667 26-9 743 2017 10-5 667 29-11 725 2018 9-6 28-9 600 2019 8-7 533 21-12 636 3-0 1.000 .867 2020 13-2 10-8 556 17-11 607

YEAR-BY-YEAR RECORDS

.741 **CLEMSON VS. ACC AT DOUG KINGSMORE STADIUM**

.667

1268-361

10-5

423-148

Team	W-L	Win %
Boston College	22-5	.815
Duke	48-13	.787
Florida State	29-16	.644
Georgia Tech	38-17	.691
Louisville	6-6	.500
Maryland	55-4	.932
Miami (Fla.)	10-11	.476
North Carolina	42-18	.600
NC State	44-24	.647
Notre Dame	6-6	.500
Pittsburgh	2-1	.667
South Carolina	2-0	1.000
Virginia	44-16	.733
Virginia Tech	17-1	.944
Wake Forest	58-10	.853
Totals	423-148	.741

Note: Only includes regular-season games and record against opponents as members of the ACC; bold denotes 2023 ACC opponent at Doug Kingsmore Stadium

SINGLE-SEASON ATTENDANCE BESTS

Rk	Year	Dates	Total	Avg
1.	2018	34	169,450	4984
2.	2007	34	163,537	4810
3.	2013	31	147,296	4751
4.	2006	39	184,946	4742
5.	2019	30	142,042	4735

765

.778

MAJOR LEAGUE TIGERS

JEFF BAKER • INF • 2000-02

Year	Team(s)	AVG	G	AB	R	Н	2B	3B	HR	RBI	SB
2005	COL	.211	12	38	6	8	4	0	1	4	0
2006	COL	.368	18	57	13	21	7	2	5	21	2
2007	COL	.222	85	144	17	32	2	2	4	12	0
2008	COL	.268	104	299	55	80	22	1	12	48	4
2009	COL,CHC	.288	81	226	27	65	15	2	4	24	1
2010	CHC	.272	79	206	29	56	13	2	4	21	1
2011	CHC	.269	81	201	20	54	12	1	3	23	0
2012	CHC,DET,ATL	.239	68	153	17	38	10	1	4	21	4
2013	TEX	.279	74	154	21	43	8	0	11	21	1
2014	MIA	.264	90	208	27	55	10	4	3	28	1
2015	MIA	.208	41	72	11	15	3	0	3	8	0
Totals	6	264	748	1793	244	474	108	15	54	235	14

BRIAN BARNES • LHP • 1986-89

Year	Team(s)	ERA	W-L	G-S	SV	IP	Н	ER	BB	SO
1990	MON	2.89	1-1	4-4	0	28.0	25	9	7	23
1991	MON	4.22	5-8	28-27	0	160.0	135	75	84	117
1992	MON	2.97	6-6	21-17	0	100.0	77	33	46	65
1993	MON	4.41	2-6	52-8	3	100.0	105	49	48	60
1994	CLE,LAD	5.89	0-1	11-0	0	18.1	22	12	19	10
Totals	3	3.94	14-22	116-56	3	406.1	364	178	204	275

CHARLIE BARNES • LHP • 2015-17

Year	Team(s)	ERA	W-L	G-S	SV	IP	н	ER	вв	SO
2021	MIN	5.92	0-3	9-8	0	38.0	46	25	16	20

JEREMY BEASLEY • RHP • 2017

Year	Team(s)	ERA	W-L	G-S	SV	IP	н	ER	вв	SO
2020	ARI	0.00	0-0	1-0	0	0.1	2	0	0	1
2021	TOR	7.71	0-1	8-0	0	9.1	7	8	9	13
2022	TOR	4.80	0-0	9-0	0	15.0	14	8	5	19
Totals	2	5.84	0-1	18-0	0	24.2	23	16	14	33

SETH BEER • OF/1B • 2016-18

Year	Team(s)	AVG	G	AB	R	н	2B	3В	HR	RBI	SB
2021	ARI	.444	5	9	4	4	1	0	1	3	0
2022	ARI	.189	38	111	4	21	3	0	1	9	0
Totals	1	.208	43	120	8	25	4	0	2	12	0

KRIS BENSON • RHP • 1994-96

icai	icaiii(s)	LIVA	44-F	u-3	34		- 11	LIV	טט	30
1999	PIT	4.07	11-14	31-31	0	196.2	184	89	83	139
2000	PIT	3.85	10-12	32-32	0	217.2	206	93	86	184
2002	PIT	4.70	9-6	25-25	0	130.1	152	68	50	79
2003	PIT	4.97	5-9	18-18	0	105.0	127	58	36	68
2004	PIT,NYM	4.31	12-12	31-31	0	200.1	202	96	61	134
2005	NYM	4.13	10-8	28-28	0	174.1	171	80	49	95

2010	ARI	5.14	1-1	3-3	0	14.0	18	8	6	8	
2009	TEX	8.46	1-1	8-2	0	22.1	33	21	12	11	
2006	BAL	4.82	11-12	30-30	0	183.0	199	98	58	88	

JASON BERKEN • RHP • 2003,04,06

Year	Team(s)	ERA	W-L	G-S	SV	IP	Н	ER	BB	SO
2009	BAL	6.54	6-12	24-24	0	119.2	164	87	44	66
2010	BAL	3.03	3-3	41-0	0	62.1	64	21	19	45
2011	BAL	5.36	1-2	40-0	0	47.0	63	28	21	41
2012	BAL,CHC	5.49	0-3	5-4	0	19.2	29	12	7	11
Totale	2	5 36	10.20	110.28	_	2/18/2	330	1/12	01	163

JERRY BROOKS • 3B • 1986-88

Year	Team(s)	AVG	G	AB	R	Н	2B	3B	HR	RBI	SB
1993	LAD	.222	9	9	2	2	1	0	1	1	0
1996	FLA	.400	8	5	2	2	0	1	0	3	0
Totals	2	286	17	14	4	4	1	- 1	1	4	

MIKE BROWN • RHP • 1978-80

icui	icuiii(3)	LIVA	****	u-J	٠.				טט	50
1982	BOS	0.00	1-0	3-0	0	6.0	7	0	1	4
1983	BOS	4.67	6-6	19-18	0	104.0	110	54	43	35
1984	BOS	6.85	1-8	15-11	0	67.0	104	51	19	32
1985	BOS	21.60	0-0	2-1	0	3.1	9	8	3	3
1986	BOS,SEA	5.79	4-6	21-12	0	73.0	91	47	36	41
1987	SEA	54.00	0-0	1-0	0	0.1	3	2	0	0
Totals	2	5.75	12-20	61-42	0	253.2	324	162	102	115

PAUL CAMPBELL • RHP • 2015-17

Year	Team(s)	ERA	W-L	G-S	SV	IP	Н	ER	BB	SO
2021	MIA	6.41	2-3	16-1	0	26.2	32	19	10	26

TY CLINE • OF • 1959,60

Year	leam(s)	AVG	G	AB	R	н	2B	38	HR	KBI	SB
1960	CLE	.308	7	26	2	8	1	1	0	2	0
1961	CLE	.209	12	43	9	9	2	1	0	1	1
1962	CLE	.248	118	375	53	93	15	5	2	28	5
1963	MLN	.236	72	174	17	41	2	1	0	10	2
1964	MLN	.302	101	116	22	35	4	2	1	13	0
1965	MLN	.191	123	220	27	42	5	3	0	10	2
1966	CHC,ATL	.273	49	88	15	24	0	0	0	8	3
1967	ATL,SFG	.254	74	130	18	33	5	5	0	4	2
1968	SFG	.223	116	291	37	65	6	3	1	28	0
1969	MON	.239	101	209	26	50	5	3	2	12	4
1970	MON,CIN	.277	50	65	13	18	7	1	0	8	1
1971	CIN	.196	69	97	12	19	1	0	0	1	2
Totals	6	.238	892	1834	251	437	53	25	6	125	22

CAD COLES • OF • 1904

 Year
 Team(s)
 AVG
 G
 AB
 R
 H
 2B
 3B
 HR
 RBI
 SB

 1914
 KCP
 .253
 78
 194
 17
 49
 7
 3
 1
 25
 6

TYLER COLVIN • OF/1B • 2004-06

Year	Team(s)	AVG	G	AB	R	Н	2B	3B	HR	RBI	SB
2009	CHC	.176	6	17	1	3	0	0	0	2	0
2010	CHC	.254	135	358	60	91	18	5	20	56	6
2011	CHC	.150	80	206	17	31	8	3	6	20	0
2012	COL	.290	136	420	62	122	27	10	18	72	7
2013	COL	.160	27	75	8	12	0	0	3	10	0
2014	SFG	.223	57	139	16	31	10	3	2	18	1
Totals	3	.239	441	1215	164	290	63	21	49	178	14

JOHN CURTIS • LHP • 1968


Year	Team(s)	ERA	W-L	G-S	SV	IP	Н	ER	BB	S0
1970	BOS	11.57	0-0	1-0	0	2.1	4	3	1	1
1971	BOS	3.12	2-2	5-3	0	26.0	30	9	6	19
1972	BOS	3.73	11-8	26-21	0	154.1	161	64	50	106
1973	BOS	3.58	13-13	35-30	0	221.1	225	88	83	101
1974	STL	3.78	10-14	33-29	1	195.0	199	82	83	89
1975	STL	3.44	8-9	39-18	1	146.2	151	56	65	67
1976	STL	4.50	6-11	37-15	1	134.0	139	67	65	52
1977	SFG	5.49	3-3	43-9	1	77.0	95	47	48	47
1978	SFG	3.71	4-3	46-0	1	63.0	60	26	29	38
1979	SFG	4.18	10-9	27-18	0	120.2	121	56	42	85
1980	SDP	3.51	10-8	30-27	0	187.0	184	73	67	71
1981	SDP	5.13	2-6	28-8	0	66.2	70	38	30	31
1982	SDP,CAL	4.28	8-7	34-18	1	128.1	137	61	49	64
1983	CAL	3.80	1-2	37-3	5	90.0	89	38	40	36
1984	CAL	4.40	1-2	17-0	0	28.2	30	14	11	18
Totals	5	3.96	89-97	438-199	11	1641.0	1695	722	669	825

MARK DAVIDSON • OF • 1982

ear/	Team(s)	AVG	G	AB	R	Н	2B	3В	HR	RBI	SB
1986	MIN	.118	36	68	5	8	3	0	0	2	2
1987	MIN	.267	102	150	32	40	4	1	1	14	9
1988	MIN	.217	100	106	22	23	7	0	1	10	3
1989	HOU	.200	33	65	7	13	2	1	1	5	1
1990	HOU	.292	57	130	12	38	5	1	1	11	0
1991	HOU	.190	85	142	10	27	6	0	2	15	0
Totals	2	.225	413	661	88	149	27	3	6	57	15

STEVEN DUGGAR • OF • 2013-15

Year	Team(s)	AVG	G	AB	R	Н	2B	3B	HR	RBI	SB
2018	SFG	.255	41	141	20	36	11	1	2	17	5
2019	SFG	.234	73	261	26	61	12	2	4	28	1
2020	SFG	.176	21	34	3	6	2	0	0	3	1
2021	SFG	.257	107	268	45	69	14	5	8	35	7



MAJOR LEAGUE TIGERS

2022	SFG,TEX,LAA	.153	29	72	7	11	3	1	0	4	5	ı
Totals	3	.236	271	776	101	183	42	9	14	87	19	

CHRIS DWYER • LHP • 2009

Year	Team(s)	ERA	W-L	G-S	SV	IP	Н	ER	BB	SO
2013	KCR	0.00	0-0	2-0	0	3.0	2	0	1	2

MIKE FREEMAN • INF • 2008-10

Icai	icaiii(s)	AVG	u	AD	11		20	JD	1111	IVDI	JD
2016	ARI,SEA	.227	21	22	1	5	1	0	0	1	0
2017	SEA,LAD,CHC	.100	35	60	6	6	2	0	1	1	0
2018	CHC		1	0	0	0	0	0	0	0	0
2019	CLE	.277	75	177	27	49	8	0	4	24	1
2020	CLE	.237	24	38	5	9	3	0	0	3	0
2021	CIN	.186	37	59	6	11	0	0	0	3	1
Totals	6	.225	193	356	45	80	14	0	5	32	2

Year	Team(s)	ERA	W-L	G-S	SV	IP	Н	ER	вв	SO
2017	SEA	9.00	0-0	1-0	0	1.0	3	1	0	0
2019	CLE	9.00	0-0	1-0	0	2.0	2	2	0	0
2021	CIN	0.00	0-0	1-0	0	0.1	0	0	0	1
Totals	3	2 1A	0.0	3.0	Λ.	2 1	5	3	Λ.	1

RUSTY GERHARDT • LHP • 1969-72

Year	Team(s)	ERA	W-L	G-S	SV	IP	Н	ER	ВВ	SO	
1974	SDP	7.07	2-1	23-1	1	35.2	11	28	17	22	

DANIEL GOSSETT • RHP • 2012-14

Year	Team(s)	ERA	W-L	G-S	S۷	IP	н	ER	BB	SO
2017	OAK	6.11	4-11	18-18	0	91.1	116	62	31	72
2018	OAK	5.18	0-3	5-5	0	24.1	25	14	8	12
Totals	1	5.91	4-14	23-23	0	115.2	141	76	39	84

KHALIL GREENE • SS • 1999-02

Year	Team(s)	AVG	G	AB	R	н	2B	3В	HR	RBI	SB
2003	SDP	.215	20	65	8	14	4	1	2	6	0
2004	SDP	.273	139	484	67	132	31	4	15	65	4
2005	SDP	.250	121	436	51	109	30	2	15	70	5
2006	SDP	.245	121	412	56	101	26	2	15	55	5
2007	SDP	.254	153	611	89	155	44	3	27	97	4
2008	SDP	.213	105	389	30	83	15	2	10	35	5
2009	STL	.200	77	170	21	34	7	0	6	24	2
Totals	2	.245	736	2567	322	628	157	14	90	352	25

BERT HEFFERNAN • C • 1985-88

Year	Team(s)	AVG	G	AB	R	Н	2B	3B	HR	RBI	SB
1992	SEA	.091	8	11	0	1	1	0	0	1	0

MIKE HOLTZ • LHP • 1991-94

Year	Team(s)	ERA	W-L	G-S	S۷	IP	н	ER	BB	SO	
1996	CAL	2.45	3-3	30-0	0	29.1	21	8	19	31	
1997	ANA	3.32	3-4	66-0	2	43.1	38	16	15	40	
1998	ANA	4.75	2-2	53-0	1	30.1	38	16	15	29	
1999	ANA	8.06	2-3	28-0	0	22.1	26	20	15	17	
2000	ANA	5.05	3-4	61-0	0	41.0	37	23	18	40	
2001	ANA	4.86	1-2	63-0	0	37.0	40	20	15	38	
2002	OAK,SDP	5.40	2-2	49-0	0	35.0	42	21	30	26	
2006	BOS	16.20	0-0	3-0	0	1.2	3	3	4	2	
Totals	4	4.76	16-20	353-0	3	240.0	245	127	131	223	

STEVEN JACKSON • RHP • 2001-04

Year	Team(s)	ERA	W-L	G-S	SV	IP	Н	ER	BB	SO
2009	PIT	3.14	2-3	40-0	0	43.0	38	15	22	21
2010	PIT	8.74	0-1	11-0	0	11.1	17	11	6	7
Totals	1	4 31	2-4	51-0	0	54.1	55	31	28	28

JIMMY KEY • LHP • 1980-82

rear	ream(s)	EKA	W-L	G-5	SV	IP	н	EK	BB	50
1984	TOR	4.65	4-5	63-0	10	62.0	70	32	32	44
1985	TOR	3.00	14-6	35-32	0	212.2	188	71	50	85
1986	TOR	3.57	14-11	36-35	0	232.0	222	92	74	141
1987	TOR	2.76	17-8	36-36	0	261.0	210	80	66	161
1988	TOR	3.29	12-5	21-21	0	131.1	127	48	30	65
1989	TOR	3.88	13-14	33-33	0	216.0	226	93	27	118
1990	TOR	4.25	13-7	27-27	0	154.2	169	73	22	88
1991	TOR	3.05	16-12	33-33	0	209.1	207	71	44	125
1992	TOR	3.53	13-13	33-33	0	216.2	205	85	59	117
1993	NYY	3.00	18-6	34-34	0	236.2	219	79	43	173
1994	NYY	3.27	17-4	25-25	0	168.0	177	61	52	97
1995	NYY	5.64	1-2	5-5	0	30.1	40	19	6	14
1996	NYY	4.68	12-11	30-30	0	169.1	171	88	58	116
1997	BAL	3.43	16-10	34-34	0	212.1	210	81	82	141
1998	BAL	4.20	6-3	25-11	0	79.1	77	37	23	53
Totals	3	3.51	186-117	470-389	10	2591.2	2518	1010	668	1538

SPENCER KIEBOOM • C • 2010-12

Year	Team(s)	AVG	G	AB	R	Н	2B	3B	HR	RBI	SB
2016	WSN		1	0	1	0	0	0	0	0	0
2018	WSN	.232	52	125	16	29	5	0	2	13	0
T-4-1-	- 1	222	E2	105	17	20		_	_	12	_

BILLY KOCH • RHP • 1994-96

rear	ream(s)	EKA	W-L	G-5	51	IP	п	EK	DD	30
1999	TOR	3.39	0-5	56-0	31	63.2	55	24	30	57
2000	TOR	2.63	9-3	68-0	33	78.2	78	23	18	60
2001	TOR	4.80	2-5	69-0	36	69.1	69	37	33	55
2002	OAK	3.27	11-4	84-0	44	93.2	73	34	46	93
2003	CHW	5.77	5-5	55-0	11	53.0	59	34	28	42
2004	CHW,FLA	4.41	2-3	47-0	8	49.0	45	24	36	50
Totals	4	3.89	29-25	379-0	163	407.1	379	176	191	357

BRODY KOERNER • RHP • 2013-15

Year	Team(s)	ERA	W-L	G-S	SV	IP	Н	ER	BB	SO
2021	NYY	3.00	0-0	2-0	0	3.0	2	1	2	1

BRIAN KOWITZ • OF • 1988-90

Year	Team(s)	AVG	G	AB	R	Н	2B	3B	HR	RBI	SB
1995	ATL	.167	10	24	3	4	1	0	0	3	0

JOE LANDRUM • RHP • 1946.47

Year	Team(s)	ERA	W-L	G-S	SV	IP	Н	ER	BB	SO
1950	BRO	8.10	0-0	7-0	1	6.2	12	6	1	5
1952	BRO	5.21	1-3	9-5	0	38.0	46	22	10	17
Totale	1	5.64	1.3	16-5	1	11 2	5.9	28	11	22

MATTHEW LeCROY • C/1B • 1995-97

icai	icuiii(3)	AIG	u	70			20	JD		I(D)	JD
2000	MIN	.174	56	167	18	29	10	0	5	17	0
2001	MIN	.425	15	40	6	17	5	0	3	12	0
2002	MIN	.260	63	181	19	47	11	1	7	27	0
2003	MIN	.287	107	345	39	99	19	0	17	64	0
2004	MIN	.269	88	264	25	71	14	0	9	39	0
2005	MIN	.260	101	304	33	79	5	0	17	50	0
2006	WSN	.239	39	67	5	16	3	0	2	9	0
2007	MIN	.150	7	20	1	3	1	0	0	0	0
Totals	2	.260	476	1388	146	361	68	1	60	218	0

DOMINIC LEONE • RHP • 2010-12

Year	Team(s)	ERA	W-L	G-S	SV	IP	н	ER	ВВ	SO
2014	SEA	2.17	8-2	57-0	0	66.1	52	16	25	70
2015	SEA,ARI	8.40	0-5	13-0	0	15.0	19	14	9	9
2016	ARI	6.33	0-1	25-0	0	27.0	45	19	12	23
2017	TOR	2.56	3-0	65-0	1	70.1	51	20	23	81
2018	STL	4.50	1-2	29-0	0	24.0	27	12	8	26
2019	STL	5.53	1-0	40-0	1	40.2	39	25	22	46
2020	CLE	8.38	0-0	12-0	0	9.2	14	9	5	16
2021	SFG	1.51	4-5	57-4	2	53.2	37	9	22	50
2022	SFG	4.01	4-5	55-0	3	49.1	55	22	24	52
Totals	6	3.69	21-20	353-4	7	356.0	339	146	150	373

JOHN McMAKIN • LHP • 1900.01

١	Year	Team(s)	ERA	W-L	G-S	SV	IP	Н	ER	BB	SO
-	1902	BRO	3.09	2-2	4-4	0	32.0	34	11	11	6

NORM McMILLAN • 3B • 1915-17

rear	ream(s)	AVG	G	AB	ĸ	н	ZB	38	нк	KBI	28
1922	NYY	.256	33	78	7	20	1	2	0	13	4
1923	BOS	.253	131	459	37	116	24	5	0	42	13
1924	SLB	.279	76	201	25	56	12	2	0	27	6
1928	CHC	.220	49	123	11	27	2	2	1	12	0
1929	CHC	.271	124	495	77	134	35	5	5	55	13
Totals	4	.260	413	1356	157	353	74	16	6	149	36

BILLY McMILLON • OF • 1991-93

Year	Team(s)	AVG	G	AB	R	Н	2B	3B	HR	RBI	SB
1996	FLA	.216	28	51	4	11	0	0	0	4	0
1997	FLA,PHI	.256	37	90	10	23	5	1	2	14	2
2000	DET	.301	46	123	20	37	7	1	4	24	1
2001	DET,OAK	.217	40	92	7	20	8	1	1	14	1
2003	OAK	.268	66	153	15	41	11	0	6	26	0
2004	OAK	.185	52	92	10	17	4	0	3	11	0
Totals	4	248	269	601	66	149	35	3	16	93	4

MIKE MILCHIN • LHP • 1986-89

Year	Team(s)	ERA	W-L	G-S	SV	IP	Н	ER	BB	SO
1006	MINI DAI	7 44	2 1	20.0	0	22.2	4.4	27	17	20

BRAD MILLER • INF • 2009-11

Year	Team(s)	AVG	G	AB	R	Н	2B	3В	HR	RBI	SB
2013	SEA	.265	76	306	41	81	11	6	8	36	5
2014	SEA	.221	123	367	47	81	15	4	10	36	4
2015	SEA	.258	144	438	44	113	22	4	11	46	13
2016	TBR	.243	152	548	73	133	29	6	30	81	6
2017	TBR	.201	110	338	43	68	13	3	9	40	5
2018	TBR,MIL	.248	75	230	21	57	13	2	7	29	0
2019	CLE,PHI	.260	79	154	26	40	6	1	13	25	2
2020	STL	.232	48	142	21	33	8	1	7	25	1
2021	PHI	.227	140	331	53	75	9	3	20	49	3
2022	TEX	.212	81	222	20	47	3	0	7	32	4
Totals	7	.237	1028	3076	389	728	129	30	122	399	43

D.J. MITCHELL • RHP • 2006-08

Year	Team(s)	ERA	W-L	G-S	SV	IP	Н	ER	BB	SO
2012	NIVV	2.00	0.0	4.0	0	4.0	7	2	2	

SHANE MONAHAN • OF • 1993-95

10	cai	realii(s)	AVG	u	AD	- r	п	20	30	пк	KDI	SD
1	998	SEA	.242	62	211	17	51	8	1	4	28	1
1	999	SEA	.133	16	15	3	2	0	0	0	0	0
To	otals	1	.235	78	226	20	53	8	1	4	28	1

DANIEL MOSKOS • LHP • 2005-07

Year	Team(s)	ERA	W-L	G-S	SV	IP	Н	ER	BB	SO
2011	PIT	2.96	1-1	31-0	0	24.1	29	8	9	11

RON MUSSELMAN • RHP • 1976,77

	Year	Team(s)	ERA	W-L	G-S	SV	IP	н	ER	ВВ	SO
l	1982	SEA	3.45	1-0	12-0	0	15.2	18	6	6	9
l	1984	TOR	2.11	0-2	11-0	1	21.1	18	5	10	9
l	1985	TOR	4.47	3-0	25-4	0	52.1	59	26	24	29
ı	Totals	2	3 73	4-2	48-4	1	89 1	95	37	40	47

BILLY O'DELL • LHP • 1952-54

Year	Team(s)	ERA	W-L	G-S	SV	IP	Н	ER	ВВ	SO
1954	BAL	2.76	1-1	7-2	0	16.1	15	5	5	6
1956	BAL	1.13	0-0	4-1	0	8.0	6	1	6	6
1957	BAL	2.69	4-10	35-15	4	140.1	107	42	39	97
1958	BAL	2.97	14-11	41-25	8	221.1	201	73	51	137
1959	BAL	2.93	10-12	38-24	1	199.1	163	65	67	88
1960	SFG	3.20	8-13	43-24	2	202.2	198	72	72	145
1961	SFG	3.59	7-5	46-14	2	130.1	132	52	33	110

Totals	4	3.29	105-100	479-199	50	1817.0	1697	665	556	1133
1967	PIT	5.82	5-6	27-11	0	86.2	88	56	41	34
1966	ATL,PIT	2.64	5-5	61-2	10	112.2	118	33	41	67
1965	MLN	2.18	10-6	62-1	19	111.1	87	27	30	78
1964	SFG	5.40	8-7	36-8	3	85.0	82	51	35	54
1963	SFG	3.16	14-10	36-33	1	222.1	218	78	70	116
1962	SFG	3.53	19-14	43-39	0	280.2	282	110	66	195

CHRIS OKEY • C • 2014-16

Year	Team(s)	AVG	G	AB	R	Н	2B	3B	HR	RBI	SB
2022	CIN	167	7	12	3	2	Ω	Ω	Ω	Ω	0

KYLE PARKER • OF/1B • 2008-10

Year	Team(s)	AVG	G	AB	R	Н	2B	3В	HR	RBI	SB
2014	COL	.192	18	26	1	5	1	0	0	1	0
2015	COL	.179	46	106	10	19	3	1	3	11	1
Totals	1	182	64	132	11	24	4	1	3	12	

BEN PAULSEN • 1B • 2007-09

Year	Team(s)	AVG	G	AB	R	Н	2B	3B	HR	RBI	SB
2014	COL	.317	31	63	8	20	4	0	4	10	0
2015	COL	.277	116	325	42	90	19	4	11	49	1
2016	COL	.217	39	92	8	20	5	0	1	11	0
Totals	1	.271	186	480	58	130	28	4	16	70	

JOHN PAWLOWSKI • RHP • 1983-85

Year	Team(s)	ERA	W-L	G-S	SV	IP	Н	ER	BB	S0
1987	CHW	4.91	0-0	2-0	0	3.2	7	2	3	2
1988	CHW	8.36	1-0	6-0	0	14.0	20	13	3	10
Totale	1	7.64	1.0	8.0	Λ.	17 2	27	15	6	12

CHUCK PORTER • RHP • 1974-76

Year	Team(s)	ERA	W-L	G-S	SV	IP	Н	ER	BB	SO
1981	MIL	4.15	0-0	3-0	0	4.1	6	2	1	1
1982	MIL	4.91	0-0	3-0	0	3.2	3	2	1	3
1983	MIL	4.50	7-9	25-21	0	134.0	162	67	38	76
1984	MIL	3.87	6-4	17-12	0	81.1	92	35	12	48
1985	MIL	1.98	0-0	6-1	0	13.2	15	3	2	8
Totals	1	4 14	13-13	54-34	0	237.0	278	109	54	136

FLINT RHEM • RHP • 1922-24

Year	Team(s)	ERA	W-L	G-S	SV	IP	Н	ER	BB	SO
1924	STL	4.45	2-2	6-3	1	32.1	31	16	17	20
1925	STL	4.92	8-13	30-24	1	170.0	204	93	58	66
1926	STL	3.21	20-7	34-34	0	258.0	241	92	75	72
1927	STL	4.41	10-12	27-26	0	169.1	189	83	54	51
1928	STL	4.14	11-8	28-22	3	169.2	199	78	71	47
1930	STL	4.45	12-8	26-19	0	139.2	173	69	37	47
1931	STL	3.56	11-10	33-26	1	207.1	214	82	60	72
1932	STL,PHI	3.58	15-9	32-26	1	218.2	225	87	59	53
1933	PHI	6.62	5-14	28-19	2	125.0	182	92	33	27
1934	STL,BSN	3.69	9-8	30-21	1	168.1	190	69	45	62
1935	BSN	5.36	0-5	10-6	0	40.1	61	24	11	10
1936	STL	6.75	2-1	10-4	0	26.2	49	20	9	7
Totals	3	4.20	105-97	294-230	10	1725.1	1958	805	529	534

BILL SCHROEDER • C • 1977-79

Year	Team(s)	AVG	G	AB	R	Н	2B	3B	HR	RBI	SB
1983	MIL	.178	23	73	7	13	2	1	3	7	0
1984	MIL	.257	61	210	29	54	6	0	14	25	0
1985	MIL	.242	53	194	18	47	8	0	8	25	0
1986	MIL	.212	64	217	32	46	14	0	7	19	1
1987	MIL	.332	75	250	35	83	12	0	14	42	5
1988	MIL	.156	41	122	9	19	2	0	5	10	0
1989	CAL	.203	41	138	16	28	2	0	6	15	0
1990	CAL	.224	18	58	7	13	3	0	4	9	0
Totals	2	.240	376	1262	153	303	49	1	61	152	6

KURT SEIBERT • SS • 1974-76

 Team(s)
 AVG
 G
 AB
 R
 H
 2B
 3B
 HR
 RBI
 SB

 CHC
 .000
 7
 2
 2
 0
 0
 0
 0
 0
 0

RICHIE SHAFFER • INF • 2010-12

Year	Team(s)	AVG	G	AB	R	Н	2B	3B	HR	RBI	SB
2015	TBR	.189	31	74	11	14	3	0	4	6	0
2016	TBR	.250	20	48	5	12	6	0	1	4	0
Totals	1	.213	51	122	16	26	9	0	5	10	0

DANNY SHEAFFER • C/INF/OF • 1980 G AB R

Team(s) AVG

1987	BOS	.121	25	66	5	8	1	0	1	5	0
1989	CLE	.063	7	16	1	1	0	0	0	0	0
1993	COL	.278	82	216	26	60	9	1	4	32	2
1994	COL	.218	44	110	11	24	4	0	1	12	0
1995	STL	.231	76	208	24	48	10	1	5	30	0
1996	STL	.227	79	198	10	45	9	3	2	20	3
1997	STL	.250	76	132	10	33	5	0	0	11	1
Totals	- 1	222	200	0.46	07	210	20		12	110	-

TONY SIPP • LHP • 2004

Year	Team(s)	ERA	W-L	G-S	S۷	IP	н	ER	BB	SO
2009	CLE	2.93	2-0	46-0	0	40.0	27	13	25	48
2010	CLE	4.14	2-2	70-0	1	63.0	48	29	39	69
2011	CLE	3.03	6-3	69-0	0	62.1	45	21	24	57
2012	CLE	4.42	1-2	63-0	1	55.0	47	27	23	51
2013	ARI	4.78	3-2	56-0	0	37.2	35	20	22	42
2014	HOU	3.38	4-3	56-0	4	50.2	28	19	17	63
2015	HOU	1.99	3-4	60-0	0	54.1	41	12	15	62
2016	HOU	4.95	1-2	60-0	1	43.2	52	24	18	40
2017	HOU	5.79	0-1	46-0	0	37.1	36	24	16	39
2018	HOU	1.86	3-1	54-0	0	38.2	27	8	13	42
2019	WSN	4.71	1-2	36-0	0	21.0	19	11	9	18
Totals	4	3.72	26-22	616-0	7	503.2	405	208	221	531

VET SITTON • RHP • 1904,05

rear	ieam(s)	EKA	W-L	G-5	51	IP	н	EK	BB	50
1909	CLE	2.88	3-2	14-5	0	50.0	50	16	16	16

MAJOR LEAGUE TIGERS



BRIAN SNYDER • LHP • 1977-79

Year	Team(s)	ERA	W-L	G-S	SV	IP	н	ER	BB	SO
1985	SEA	6.37	1-2	15-6	1	35.1	44	25	19	23
1989	OAK	27.00	0-0	2-0	0	0.2	2	2	2	1
Totals	2	6.75	1-2	17-6	1	36.0	46	27	21	24

BILL SPIERS • INF • 1985-87

Year	leam(s)	AVG	G	AB	R	н	2B	38	HR	KBI	SB	П
1989	MIL	.255	114	345	44	88	9	3	4	33	10	ı
1990	MIL	.242	112	363	44	88	15	3	2	36	11	ı
1991	MIL	.283	133	414	71	117	13	6	8	54	14	ı
1992	MIL	.313	12	16	2	5	2	0	0	2	1	ı
1993	MIL	.238	113	340	43	81	8	4	2	36	9	ı
1994	MIL	.252	73	214	27	54	10	1	0	17	7	ı
1995	NYM	.208	63	72	5	15	2	1	0	11	0	ı
1996	HOU	.252	122	218	27	55	10	1	6	26	7	ı
1997	HOU	.320	132	291	51	93	27	4	4	48	10	ı
1998	HOU	.273	123	384	66	105	27	4	4	43	11	ı
1999	HOU	.288	127	393	56	113	18	5	4	39	10	ı
2000	HOU	.301	124	355	41	107	17	3	3	43	7	ı
2001	HOU	.333	4	3	0	1	0	0	0	0	0	ı
Totals	3	.271	1252	3408	477	922	158	35	37	388	97	ı

HAROLD STOWE • LHP • 1957-59

Icai	icaiii(s)	LIVA	44-F	u-3	34		• • • • • • • • • • • • • • • • • • • •	LI	ъъ	30	
1960	NYY	9.00	0-0	1-0	0	1.0	0	1	1	0	

SPENCER STRIDER • RHP • 2018,20

rear	realii(s)	ERA	AA-L	u-3	31	IF	п	ER	DD	30
2021	ATL	3.86	1-0	2-0	0	2.1	2	1	1	0
2022	ATL	2.67	11-5	31-20	0	131.2	86	39	45	202
Totals	1	2.69	12-5	33-20	0	134.0	88	40	46	202

TIM TEUFEL • INF • 1979,80

Year	ream(s)	AVG	G	AB	ĸ	н	28	38	нк	KBI	SB
1983	MIN	.308	21	78	11	24	7	1	3	6	0
1984	MIN	.262	157	568	76	149	30	3	14	61	1
1985	MIN	.260	138	434	58	113	24	3	10	50	4
1986	NYM	.247	93	279	35	69	20	1	4	31	1
1987	NYM	.308	97	299	55	92	29	0	14	61	3
1988	NYM	.234	90	273	35	64	20	0	4	31	0
1989	NYM	.256	83	219	27	56	7	2	2	15	1
1990	NYM	.246	80	175	28	43	11	0	10	24	0
1991	NYM,SDP	.217	117	341	41	74	16	0	12	44	9
1992	SDP	.224	101	246	23	55	10	0	6	25	2
1993	SDP	.250	96	200	26	50	11	2	7	31	2
Totals	3	.254	1073	3112	415	789	185	12	86	379	23

KEN VINING • LHP • 1994-96

						1007	-50			
Year	Team(s)	ERA	W-L	G-S	SV	IP	Н	ER	BB	SO
2001	CHW	17.55	0-0	8-0	0	6.2	15	13	7	- 3

DENNY WALLING • 1B/3B • 1975

Year	Team(s)	AVG	G	AB	R	н	2B	3В	HR	RBI	SB
1975	OAK	.125	6	8	0	1	1	0	0	2	0
1976	OAK	.273	3	11	1	3	0	0	0	0	0
1977	HOU	.286	6	21	1	6	0	1	0	6	0
1978	HOU	.251	120	247	30	62	11	3	3	36	9
1979	HOU	.327	82	147	21	48	8	4	3	31	3
1980	HOU	.299	100	284	30	85	6	5	3	29	4
1981	HOU	.234	65	158	23	37	6	0	5	23	2
1982	HOU	.205	85	146	22	30	4	1	1	14	4
1983	HOU	.296	100	135	24	40	5	3	3	19	2
1984	HOU	.281	87	249	37	70	11	5	3	31	7
1985	HOU	.270	119	345	44	93	20	1	7	45	5
1986	HOU	.312	130	382	54	119	23	1	13	58	1
1987	HOU	.283	110	325	45	92	21	4	5	33	5
1988	HOU,STL	.239	84	234	22	56	13	2	1	21	2
1989	STL	.304	69	79	9	24	7	0	1	11	0
1990	STL	.220	78	127	7	28	5	0	1	19	0
1991	TEX	.091	24	44	1	4	1	0	0	2	0
1992	HOU	.333	3	3	1	1	0	0	0	0	0
Totals	4	.271	1271	2945	372	799	142	30	49	380	44

MARK WATSON • LHP • 1994,95

rear	realii(s)	ERA	AA-L	u-3	34	II.	п	ER	DD	30
2000	CLE	8.53	0-1	6-0	0	6.1	12	6	2	4
2002	SEA	18.00	1-0	3-0	0	4.0	8	8	4	1
2003	CIN	4.50	0-0	2-0	0	2.0	2	1	1	2
Totals	3	10.95	1-1	11-0	0	12.1	22	15	7	7

ELI WHITE • OF/INF • 2014-16

Year	Team(s)	AVG	G	AB	R	н	2B	3В	HR	RBI	SB
2020	TEX	.188	19	48	5	9	2	0	0	3	1
2021	TEX	.177	64	198	26	35	6	1	6	15	4
2022	TEX	.200	47	105	16	21	2	0	3	10	12
Totals	1	.185	130	351	47	65	10	1	9	28	17

MATT WHITE • LHP • 1996-98

Year	leam(s)	ERA	W-L	G-S	SV	IP	н	ER	BB	80
2003	BOS,SEA	22.24	0-1	6-0	0	5.2	13	14	5	0
2005	WSN	9.00	0-1	1-1	0	4.0	4	4	3	3
Totals	3	16.76	0-2	7-1	0	9.2	17	18	8	3

STEVE WILKERSON • INF • 2011-14

Year	Team(s)	AVG	G	AB	R	н	2B	3В	HR	RBI	SB
2018	BAL	.174	16	46	2	8	3	0	0	3	1
2019	BAL	.225	117	329	41	74	18	2	10	35	3
2021	BAL	.167	30	72	5	12	3	0	0	2	2
Totals	1	.210	163	447	48	94	24	2	10	40	6

Year	Team(s)	ERA	W-L	G-S	SV	IP	Н	ER	BB	SO
2019	BAL	6.75	0-0	4-0	1	5.1	6	4	0	1
2021	BAL	9.00	0-0	1-0	0	1.0	2	1	0	0
Totals	1	7.11	0-0	5-0	1	6.1	8	5	0	1

MAJOR LEAGUE BESTS

SEASONS								
Rk Player	Years	Seasons						
1. Denny Walling	1975-92	18						
2. John Curtis	1970-84	15						
Jimmy Key	1984-98	15						
4. Billy O'Dell	1954,56-67	13						
Bill Spiers	1989-01	13						

CAREER HITS

Rk Player	Years (Seasons)	Hits
1. Bill Spiers	1989-01 (13)	922
2. Denny Walling	1975-92 (18)	799
3. Tim Teufel	1983-93 (11)	789
4. Brad Miller	2013-22 (10)	728
5 Khalil Greene	2003-09 (7)	628

CAREER HOME RUNS

Rk Player	Years (Seasons)	Home Runs
1. Brad Miller	2013-22 (10)	122
2. Khalil Greene	2003-09 (7)	90
3. Tim Teufel	1983-93 (11)	86
4. Bill Schroeder	1983-90 (8)	61
5 Matthow LoCroy	2000 07 (8)	60

CAREER WINS

Rk Player	Years (Seasons)	Wins
1. Jimmy Key	1984-98 (15)	186
2. Flint Rhem	1924-28,30-36 (12)	105
Billy O'Dell	1954,56-67 (13)	105
4. John Curtis	1970-84 (15)	89
5. Kris Benson	1999,00,02-06,09,10 (9)	70

CAREER STRIKEOUTS

Rk Player	Years (Seasons) St	rikeouts
1. Jimmy Key	1984-98 (15)	1538
2. Billy O'Dell	1954,56-67 (13)	1133
3. John Curtis	1970-84 (15)	825
4. Kris Benson	1999,00,02-06,09,10 (9)	806
5. Flint Rhem	1924-28,30-36 (12)	534

LED LEAGUE IN STATISTICAL CATEGORY

Year	Player	Team (League)	Cat.	Stat
1926	Flint Rhem	Cardinals (NL)	Wins	20
1958	Billy O'Dell	Orioles (AL)	K/BB	2.69
	Billy O'Dell	Orioles (AL)	HR/9 IP	0.53
1987	Jimmy Key	Blue Jays (AL)	ERA	2.76
	Jimmy Key	Blue Jays (AL)	Opp. BA	.221
	Jimmy Key	Blue Jays (AL)	Opp. OB %	.273
1993	Jimmy Key	Yankees (AL)	Win %	.750
1994	Jimmy Key	Yankees (AL)	Wins	17

ALL-STAR GAME SELECTIONS

Year	Player	Pos.	Team (League)
1958	Billy O'Dell	LHP	Orioles (AL)
1959	Billy O'Dell	LHP	Orioles (AL)
1985	Jimmy Key	LHP	Blue Jays (AL)
1991	Jimmy Key	LHP	Blue Jays (AL)
1993	Jimmy Key	LHP	Yankees (AL)
199/	limmy Koy	LHP	Yankees (AL)

WORLD SERIES PARTICIPANTS

Year	Player	Pos.	Team (League)
1922	Norm McMillan	3B	Yankees (AL)
1926	* Flint Rhem	RHP	Cardinals (NL)
1928	Flint Rhem	RHP	Cardinals (NL)
1929	Norm McMillan	3B	Cubs (NL)
1930	Flint Rhem	RHP	Cardinals (NL)
1931	* Flint Rhem	RHP	Cardinals (NL)
1962	Billy O'Dell	LHP	Giants (NL)
1970	Ty Cline	OF	Reds (NL)
1986	* Tim Teufel	2B	Mets (NL)
1987	* Mark Davidson	OF	Twins (AL)
1992	* Jimmy Key	LHP	Blue Jays (AL)
1996	* Jimmy Key	LHP	Yankees (AL)
2007	Jeff Baker	OF/INF	Rockies (NL)
* - Worl	d Series champion		

KEITH WILLIAMS • OF • 1991-93

 Year
 Team(s)
 AVG
 G
 AB
 R
 H
 2B
 3B
 HR
 RBI
 SB

 1996
 SFG
 .250
 9
 20
 0
 5
 0
 0
 0
 0
 0
 0
 0

SCOTT WINCHESTER • RHP • 1993-95

rear	ream(s)	ERA	W-L	G-5	S۷	IP	н	EK	BB	50
1997	CIN	6.00	0-0	5-0	0	6.0	9	4	2	3
1998	CIN	5.81	3-6	16-16	0	79.0	101	51	27	40
2000	CIN	3.68	0-0	5-0	0	7.1	10	3	2	3
2001	CIN	4.50	0-2	12-1	0	24.0	29	12	4	9
Totals	1	5.42	3-8	38-17	0	116.1	149	70	35	55

HISTORY & RECORDS



TIGER TITLES

ACC REGULAR-SEASON TITLES (22)				
Year	ACC	Overall		
1954	8-4	14-10		
1958	12-3	22-8		
1959	11-5	24-8		
1967	11-2	29-9		
1973	10-2	24-16		
1974	10-1	23-15		
1975	10-2	33-10		
1976	10-2	36-15		
1977	9-1	42-10		
1978	10-2	39-14		
1979	10-1	40-15		
1981	10-4	34-24		
1982	10-2	37-22		
1984	12-2	38-17		
1985	9-4	36-30-1		
1988	18-2	54-14		
1991	18-3	60-10		
1992	19-5	50-14		
1994	20-4	57-18		
1995	20-4	54-14		
2006	24-6	53-16		
2018	22-8	47-16		

ACC TOURNAMENT TITLES (10)

Teal	ACCI	Overall
1976	3-0	36-15
1978	3-0	39-14
1980	4-0	38-21
1981	5-1	34-24
1989	5-0	50-20
1991	5-0	60-10
1993	5-1	45-20
1994	4-1	57-18
2006	4-1	53-16
2016	4-0	44-20

NCAA REGIONAL TITLES (18)

rear	Regional	Overali
1947	3-1	24-5
1958	4-1	22-8
1959	3-0	24-8
1976	3-0	36-15
1977	3-1	42-10
1980	3-0	38-21
1991	4-0	60-10
1995	4-0	54-14
1996	4-0	51-17
1999	4-1	42-27
2000	3-0	51-18
2001	3-0	41-22
2002	3-0	54-17
2005	3-0	43-23
2006	3-0	53-16
2007	3-0	41-23
2009	4-1	44-22
2010	3-1	45-25

NCAA SUPER REGIONAL TITLES (4)

Icai	JIL	Ovciali
2000	2-0	51-18
2002	2-1	54-17
2006	2-0	53-16
2010	2-1	45-25

CWS APPEARANCES (12)

Year	CWS	Overall
1958	1-2	22-8
1959	1-2	24-8
1976	1-2	36-15
1977	1-2	42-10
1980	0-2	38-21
1991	0-2	60-10
1995	0-2	54-14
1996	2-2	51-17
2000	1-2	51-18
2002	2-2	54-17
2006	1-2	53-16
2010	2-2	45-25

TEAM RECORDS

BATTING

AT-BATS

vs. NC State, 4-6-1979 (9th) Inning: 22 Game: 73 vs. Fordham, 5-26-1988

Both Teams: 135 vs. Fordham, 5-26-1988 (Clemson 70,

Fordham 65)

Season: 2 639 1994

HITS

Inning: 12 at NC State, 4-6-1979 (9th) 12 vs. Maryland, 3-21-1998 (3rd) Game: 29 vs. Auburn, 5-8-1982

Both Teams: vs. Auburn, 5-8-1982 (Clemson 29,

Auburn 19) 874 1991 Season:

DOUBLES

Game: vs. Coastal Carolina, 2-18-1989 vs. Auburn, 5-8-1982 (Clemson 7, Auburn 5) **Both Teams:**

Season: 189 1991

TRIPLES Game: vs. Duke, 4-6-1986

vs. Howard, 4-8-1978 (Clemson 4, Howard 3) **Both Teams:**

Season:

HOME RUNS

5 vs. South Carolina, 5-8-1962 (6th) Inning: 8 vs. South Carolina, 5-8-1962 Game:

11 vs. South Carolina, 5-8-1962 (Clemson **Both Teams:**

8. South Carolina 3) vs. Vanderbilt, 6-3-2018 (Vanderbilt 9,

Clemson 2)

11 vs. Louisville, 5-25-2021 (Louisville 7, Clemson 4)

112 2002

Season:

RBIs

Game: 37 at NC State, 4-6-1979

Both Teams: 52 vs. South Carolina, 4-23-1997 (South

Carolina 36, Clemson 16)

Season: 622 1991

BATTING AVERAGE

.523 vs. Georgia Southern, 3-12-2002 (23-Game: for-44)

vs. Davidson, 5-17-2011 (23-for-44)

.341 1991 (874-for-2562) Season:

TOTAL BASES

vs. South Carolina, 5-8-1962 (12 1B, 6 Game:

vs. South Carolina, 5-8-1962 (22 1B, 11 **Both Teams:**

2B, 2 3B, 11 HR)

1.462 Season:

Inning: 19 vs. Maryland, 3-21-1998 (3rd) Game:

41 at NC State, 4-6-1979 vs. South Carolina, 4-23-1997 (South

Both Teams: Carolina 38, Clemson 16)

698 1991 Season:

HIGHEST RUN MARGIN

+32 at NC State, 4-6-1979 (41-9) Game:

+385 1991 (698-313) Season:

Per Game: +5.5 1991

LOWEST RUN MARGIN

Game: -23 at Georgia, 4-4-1939 (4-27)

Season: -70 1956 (102-172)

Per Game: -3.5 1956

STOLEN BASES

Game: 12 vs. The Citadel, 4-21-1950

Season: 188 1988 Per Game: 2.8 1978

WINNING CTDEAKS

	WINNING STREADS								
Rk	WS	First Opponent	Score	Date	Ended By	Score	Date		
1.	26	Columbus ⁽¹⁾	12-2	2-26-1977	South Carolina	1-2	3-28-1977		
2.	25	UT Arlington	18-0	2-18-1995	South Carolina	2-4	3-28-1995		
3.	21	Ohio State(2)	4-3	3-26-1988	South Carolina	7-11	4-23-1988		
4.	17	Eastern Kentucky ⁽¹⁾	7-0	2-16-1992	Maryland	9-10	3-15-1992		
	17	Boston College(2)	4-1	4-22-2006	+ Georgia Tech(1)	7-8	5-27-2006		
6.	15	Charlotte	23-6	2-24-1988	% Brigham Young	2-9	3-15-1988		
	15	Maine	7-3	2-23-1996	Duke ⁽¹⁾	4-7	3-16-1996		
	15	^ Georgia Tech	11-5	5-26-2021	Northeastern	3-5	3-13-2022		
9.	14	Seton Hall	7-5	3-28-1989	Maryland ⁽¹⁾	4-5	4-16-1989		
	14	Winthrop	5-4	3-4-2003	Western Carolina	5-9	3-25-2003		
+ - Ja	cksonvil	le, Fla.: % - Fresno, Calif.:	: ^ - Charlo	tte. N.C.					

PITCHING

INNINGS PITCHED

Game: 19.1 vs. Georgia, 4-16-2019 Season:

689.0 1994

HITS ALLOWED

0 vs. many Game: Season: 93 1953

Per 9 IP: 5.62 1953 (93 H, 149.0 IP)

RUNS ALLOWED

0 vs. many Game: 51 2020 Season: Per Game: 2.71 1967

EARNED RUNS ALLOWED

Game: 0 vs. many 39 1953 Season: Per Game: 2.05 1967

STRIKEOUTS

Game: 24 vs. Georgia, 4-16-2019 Season: 663 1996

Per 9 IP: 10.85 2020

WALKS ALLOWED

Game: 0 vs. many Season: 58 1957 Per 9 IP: 2.26 2017

FIELDING

ERRORS

Game: vs. Georgia, 4-6-1946 Both Teams: 18 vs. Georgia, 4-6-1946

Season:

FIELDING PERCENTAGE

Game: 1.000 vs. many

.975 2018 (60 errors, 2,370 chances) Season:

DOUBLE PLAYS

6 vs. New Orleans, 5-21-1989 Game:

vs. Georgia, 4-5-1995

vs. UNCW, 2-27-1988 (Clemson 4, UNCW **Both Teams:** 4)

Season: 81 1995 81 2010

TRIPLE PLAYS

Game: 1 vs. many 1 1955, 1971, 1995 Season:

MISCELLANEOUS SINGLE-SEASON RECORDS

75 1994 Consecutive Games Scoring a Run: 232 4-24-1984 to 5-4-1986

Wins: 60 1991

Consecutive Wins: 26 1977 Winning Percentage: 85.7 1991 (60-10)

Slugging Percentage: .571 1991 (1,462 TB, 2,562 AB)

Runners Left on Base: 610 1999 Complete Games: 1976 27 Pitching Shutouts: 11 1977

2.16 1967 (78 ER, 335.0 IP) 3.93 2017 (562 K, 143 BB) Strikeout-to-Walk Ratio:



			INDIV		UAL REC
		BATTING	HITTING	НОМЕ	RUN FROM BOTH SIDES OF T
			Inning:	1	Logan Davidson vs. Notre Dame (4th),
		GAMES	Game:		Logan Davidson vs. Pittsburgh, 5-1
Season:	75	Seth Brizek, 1994			Logan Davidson vs. Notre Dame, 5
	75	Mike Hampton, 1994	Season:		Logan Davidson, 2018
	75	Shane Monahan, 1994	Career:	2	Logan Davidson, 2017-19
Career:	272	Khalil Greene, 1999-02			
				_	EXTRA BASE HITS
		AT-BATS	Game:		Joey Taylor vs. South Carolina, 5-8-1962
Game:	9	Tony Masone at NC State, 4-6-1979	Season:		Khalil Greene, 2002 (33 2B, 1 3E
		Bert Heffernan vs. Fordham, 5-26-19		154	Khalil Greene, 1999-02 (95 2B, 7
		Grayson Byrd vs. Georgia, 4-16-2019			RBIs
		Bryar Hawkins vs. Georgia, 4-16-201		1.0	
Season:		Shane Monahan, 1994	Game:		Ray Mathews vs. Furman, 5-1-195
Career:	1,069	Khalil Greene, 1999-02			Neil Simons at NC State, 4-7-197 Jerry Brooks vs. Charlotte, 2-24-19
		LUTC	Season:		Khalil Greene, 2002
		HITS			Khalil Greene, 2002 Khalil Greene, 1999-02
Inning:		Robert Bonnette at NC State (9th), 4	7-13/3	2/6	Kildili Greene, 1999-02
Game:		Joey Taylor vs. South Carolina, 5-8-19	162		BATTING AVERAGE
		Neil Simons vs. Georgia, 2-27-1980	Season:	485	Dude Buchanan, 1941 (33 H, 68 AB)
		Greg Guin at Georgia, 4-8-1981			Khalil Greene, 2002 (134 H, 285 AB) (r
	ь	Bob Paulling vs. Georgia Tech, 4-17-	1903		(10411, 2007, 10411, 2007, 1041)

Hitting Streak:	41	Rusty Adkins, 1965,66
Season:	137	Shane Monahan, 1994
Career:	403	Khalil Greene, 1999-02
		DOUBLES

Consecutive:

Game:	3	Joey Taylor vs. South Carolina, 5-8-1962
	3	Pat Fitzsimmons vs. Wake Forest, 4-26-1975
	3	Dave Caldwell vs. Arizona State, 6-10-1977
	3	Tim Teufel vs. Western Carolina, 2-28-1980
	3	Bert Heffernan vs. Auburn, 3-25-1987
	3	Mike Couture at Coastal Carolina, 2-18-1989
	3	Mike Lockhart vs. Davidson, 4-3-1989
	3	Khalil Greene at Arkansas, 5-29-1999
	3	Khalil Greene at North Carolina, 4-1-2000
	3	Russell Triplett at Old Dominion, 3-20-2001

6 Bert Heffernan vs. Auburn, 3-25-1987

6 Jerry Brooks vs. Charlotte, 2-24-1988

6 Chad Phillips vs. Maryland, 3-15-1992

6 Brad McCann vs. College of Charleston, 5-12-2004

9 Bob Paulling vs. Georgia Tech (6) & Virginia (3), 4-17,20-1983

3 Tyler Colvin vs. Florida State, 5-3-2004 3 Tyler Colvin at NC State, 4-24-2005 3 Taylor Harbin vs. Miami (Fla.), 5-21-2005 3 Marquez Smith vs. Florida State, 5-12-2006 3 Richie Shaffer vs. Holy Cross, 3-7-2012 3 Reed Rohlman vs. Florida State, 5-16-2015

3 Khalil Greene vs. South Carolina, 3-3-2002

Season: 33 Khalil Greene, 2002 Career: 95 Khalil Greene, 1999-02

TRIPLES Game: 2 many

Season: 11 Bill Spiers, 1987 21 Shane Monahan, 1993-95 Career:

HOME RUNS Inning: 2 Brooks Shumake vs. Maryland (1st), 4-15-1982 2 Chuck Baldwin vs. Maryland (1st), 3-27-1986 2 Kyle Frank at Maryland (2nd), 4-20-2003 2 Wilson Boyd vs. Mercer (3rd), 2-24-2008 2 Logan Davidson vs. Notre Dame (4th), 5-23-2018 3 Ray Mathews vs. Furman, 5-1-1950 Game: 3 Bill Barnett vs. Furman, 4-22-1953

> 3 Neil Simons at NC State 4-7-1979 3 Bob Paulling at Georgia, 4-6-1983 3 Steve Baucom at Charlotte, 3-31-1987 3 Chuck Baldwin at Maryland, 5-5-1987 3 Shane Monahan at NC State, 4-11-1993 3 Jeff Baker vs. Winthrop, 4-3-2002 3 Taylor Harbin at NC State, 4-23-2005 3 Kyle Parker at Wake Forest, 3-9-2008(2) 3 John Hinson vs. USC Upstate, 4-21-2010

3 Grayson Byrd vs. Charleston Southern, 3-13-2018

3 Jack McCall vs. Georgia Tech. 4-14-1964

3 Denny Walling at Wake Forest, 4-19-1975

3 Caden Grice vs. Louisville, 4-20-2021 5 Matthew LeCroy, 4-7 to 4-13, 1996 Consecutive Games:

5 Michael Johnson, 5-18 to 6-1, 2001 5 Khalil Greene, 3-12 to 3-17, 2002 5 Max Wagner, 4-17 to 4-23, 2022 27 Khalil Greene, 2002

27 Max Wagner, 2022 59 Jeff Baker, 2000-02 Career: 59 Andy D'Alessio, 2004-07

), 5-23-2018 17-2018 5-23-2018

2 (3 2B, 2 HR) B. 27 HR) 3B, 52 HR)

> 50 79 988

(min. 50 AB) B) (min. 100 AB) .470 Khalil Greene, 2002 (134 H, 285 AB) (min. 150 AB) .421 Denny Walling, 1975 (59 H, 140 AB) (min. 100 AB) Career: .402 Dude Buchanan, 1939-41 (74 H, 184 AB) (min. 150 AB)

.394 Shane Monahan, 1993-95 (337 H, 856 AB) (min. 500 AB) .394 Shane Monahan, 1993-95 (337 H, 856 AB) (min, 700 AB)

SLUGGING PERCENTAGE .877 Khalil Greene, 2002 (250 TB, 285 AB) (min. 50 AB)

Season:

Game:

Season:

Career:

Game:

Season:

Career:

Game:

Game:

.877 Khalil Greene, 2002 (250 TB, 285 AB) (min, 100 AB) .877 Khalil Greene, 2002 (250 TB, 285 AB) (min. 150 AB) Career: .807 Denny Walling, 1975 (113 TB, 140 AB) (min. 100 AB) .668 Tim Teufel, 1979.80 (244 TB, 365 AB) (min, 300 AB) .648 Seth Beer, 2016-18 (419 TB, 647 AB) (min. 500 AB)

TOTAL BASES

16 Taylor Harbin at NC State, 4-23-2005 (1 1B, 1 3B, 3 HR) Game: Season: 250 Khalil Greene, 2002 (73 1B, 33 2B, 1 3B, 27 HR) Career: 668 Khalil Greene, 1999-02 (249 1B, 95 2B, 7 3B, 52 HR)

RUNS

7 Dave Buffamoyer at NC State, 4-6-1979 Game: 97 Shane Monahan, 1994 Season: 285 Bert Heffernan, 1982-85 Career:

STOLEN BASES

5 Fred Knoebel vs. Furman, 4-26-1950 5 Mike Couture vs. NC State, 5-6-1989 47 Henry Threadgill, 1989

47 Kevin Northrup, 1992 85 Henry Threadgill, 1986-89 85 Mike Couture, 1987-90

SACRIFICE BUNTS

2 many Game: 21 Brad Chalk, 2006 Season: 40 Brad Chalk 2005-07 Career:

> **SACRIFICE FLIES** 2 many

11 Keith Williams, 1993 20 Matthew LeCroy, 1995-97 20 Khalil Greene, 1999-02

HIT-BY-PITCH

3 Khalil Greene vs. New York Tech, 3-30-2001 3 Bo Majkowski vs. Boston College, 5-21-2019 21 Khalil Greene, 2001

Season: 58 Khalil Greene, 1999-02 Career:

WALKS

5 many 64 Jason Harris, 1999 Season: 64 Henrí Stanley, 1999 64 Seth Beer, 2017 207 Bert Heffernan, 1985-88 Career:

WALKS PER AT-BAT

Season: 1/2.93 Brian Ellis, 1998 1/3.59 Seth Beer, 2016-18 Career:

PITCHING

GAMES 33 Scott Winchester, 1995 Season: 33 Nick Glaser, 2000 33 Daniel Moskos, 2006 33 Alex Frederick, 2010

Career:

Season:

Career:

Game:

STARTS

98 Matt Additon, 1997-00

19 Brian Barnes, 1988 19 Brian Barnes, 1989 19 Jason Dawsey, 1995 19 Kris Benson, 1996 19 Ryan Mottl, 2000 19 Steve Reba, 2002 19 Casey Harman, 2010 68 Ryan Mottl, 1997-00

COMPLETE GAMES

Season: 11 Chuck Porter, 1976 Career: 26 Rusty Gerhardt, 1969-72

SHUTOUTS

4 Ron Musselman, 1976 Season: 4 Kris Benson, 1996 6 Ron Musselman, 1976,77 Career:

WINS

16 Brian Barnes, 1989 Season: 15 Kris Benson, 1995-96 Consecutive: 12 Chuck Porter, 1976 12 Ron Musselman, 1977 12 Jason Angel, 1991 Career: 44 Brian Barnes 1986-89

WINNING PERCENTAGE

100.0 Chuck Porter, 1976 (12-0) Season: Career: 94.4 Mike Kimbrell, 1988-91 (17-1)

INNINGS PITCHED

Game: 16.0 Chuck Porter vs. Virginia, 4-19-1974(1) Season: 156.0 Kris Benson, 1996 Career:

475.1 Brian Barnes, 1986-89

ERA

Season: 0.59 Scott Winchester, 1995 (3 ER, 45.2 IP) 1.51 Billy O'Dell, 1952-54 (37 ER, 219.2 IP) Career:

STRIKEOUTS

21 Flint Rhem vs. Furman, 4-30-1923 21 Billy O'Dell vs. South Carolina, 4-4-1952 20 Joe Hazle at The Citadel, 4-18-1947 18 Billy O'Dell vs. Furman, 4-23-1952 18 Brian Barnes vs. App State, 3-6-1988 18 Brian Barnes vs. Old Dominion, 3-7-1989 17 Harold Stowe vs. Florida, 6-9-1958 17 Damon Vincent vs. Wake Forest, 5-14-1962

17 Brian Barnes vs. South Carolina, 3-31-1989 17 Brian Barnes vs. Wake Forest, 3-19-1989 17 Kris Benson vs. Virginia Tech, 3-10-1996

208 Brian Barnes, 1989 Season: 513 Brian Barnes, 1986-89 Career:

STRIKEOUTS PER NINE INNINGS PITCHED 21.0 Billy O'Dell vs. South Carolina, 4-4-1952

Game:

13.4 Billy O'Dell, 1953 (108 K, 72.1 IP) Season: 12.3 Billy O'Dell, 1952-54 (300 K, 219.2 IP) Career:

STRIKEOUT-TO-WALK RATIO

Season: 38.00 Mat Clark, 2021 (38 K, 1 BB) 5.18 Nick Hoffmann, 2020-22 (88 K. 17 BB) Career:

HITS PER NINE INNINGS PITCHED

Season: 3.11 Billy O'Dell, 1953 (25 H, 72.1 IP) Career: 5.29 Billy O'Dell, 1952-54 (129 H, 219.2 IP)

WALKS PER NINE INNINGS PITCHED

0.23 Mat Clark, 2021 (1 BB, 40.0 IP) Season: Career: 1.36 Nick Hoffmann, 2020-22 (17 BB, 112.1 IP)

SAVES

15 Nick Glaser, 2000 Season: 34 Scott Winchester, 1993-95 Career:

BATTERS FACED

Season: 606 Kris Benson, 1996 Career: 2,052 Brian Barnes, 1986-89





YEARLY BATTING & FIELDING STATS

No. Color	Year	W-L-T	G	AB	R	Н	2B	3B	HR	ТВ	RBI	SH	SF	НР	SB	ВВ	so	ВА	SIg%	PO	Α	Е	DP	Fld %
1941 1940 185																								
1942 1942 1942 1942 1942 1942 1942 1942 1942 1944 1944 1944 1944 1944 1944 1944 1944 1944 1944 1944 1944 1944 1944 1944 1944 1944 1944 1944 1944 1944 1944 1944 1944 1944 1944 1944 1944 1944 1944 1944 1944 1944 1944 1944 1944 1944 1944 1944 1944 1944 1944 1944 1944 1944 1944 1944 1944 1944 1944 1944 1944 1944 1944 1944 1944 1944 1944 1944 1944 1944 1944 1944 1944 1944 1944 1944 1944 1944 1944 1944 1944 1944 1944 1944 1944 1944 1944 1944 1944 1944 1944 1944 1944 1944 1944 1944 1944 1944 1944 1944 1944 1944 1944 1944 1944 1944 1944 1944 1944 1944 1944 1944 1944 1944 1944 1944 1944 1944 1944 1944 1944 1944 1944 1944 1944 1944 1944 1944 1944 1944 1944 1944 1944 1944 1944 1944 1944 1944 1944 1944 1944 1944 1944 1944 1944 1944 1944 1944 1944 1944 1944 1944 1944 1944 1944 1944 1944 1944 1944 1944 1944 1944 1944 1944 1944 1944 1944 1944 1944 1944 1944 1944 1944 1944 1944 1944 1944 1944 1944 1944 1944 1944 1944 1944 1944 1944 1944 1944 1944 1944 1944 1944 1944 1944 1944 1944 1944 1944 1944 1944 1944 1944 1944 1944 1944 1944 1944 1944 1944 1944 1944 1944 1944 1944 1944 1944 1944 1944 1944 1944 1944 1944 1944 1944 1944 1944 1944 1944 1944 1944 1944 1944 1944 1944 1944 1944 1944 1944 1944 1944 1944 1944 1944 1944 1944 1944 1944 1944 1944 1944 1944 1944 1944 1944 1944 1944 1944 1944 1944 1944 1944 1944 1944 1944 1944 1944 1944 1944 1944 1944 1944 1944 1944 1944 1944 1944 1944 1944 1944 1944 1944 1944 1944 1944 1944 1944 1944 1944 1944 1944 1944 1944	1940	11-2- 2	15	499		139			5	194					16			.279	.389	401	177	56	8	
1940 12-90 15 15 17 189 189 189 12 11 14 254 50 328 395 397 189 84 84 94 94 94 94 94																								
1945 1946 1946 1946 1946 1946 1946 1946 1946 1946 1946 1946 1946 1946 1946 1946 1946 1946 1946 1946 1946 1946 1946 1946 1946 1946 1946 1946 1946 1946 1946 1946 1946 1946 1946 1946 1946 1946 1946 1946 1946 1946 1946 1946 1946 1946 1946 1946 1946 1946 1946 1946 1946 1946 1946 1946 1946 1946 1946 1946 1946 1946 1946 1946 1946 1946 1946 1946 1946 1946 1946 1946 1946 1946 1946 1946 1946 1946 1946 1946 1946 1946 1946 1946 1946 1946 1946 1946 1946 1946 1946 1946 1946 1946 1946 1946 1946 1946 1946 1946 1946 1946 1946 1946 1946 1946 1946 1946 1946 1946 1946 1946 1946 1946 1946 1946 1946 1946 1946 1946 1946 1946 1946 1946 1946 1946 1946 1946 1946 1946 1946 1946 1946 1946 1946 1946 1946 1946 1946 1946 1946 1946 1946 1946 1946 1946 1946 1946 1946 1946 1946 1946 1946 1946 1946 1946 1946 1946 1946 1946 1946 1946 1946 1946 1946 1946 1946 1946 1946 1946 1946 1946 1946 1946 1946 1946 1946 1946 1946 1946 1946 1946 1946 1946 1946 1946 1946 1946 1946 1946 1946 1946 1946 1946 1946 1946 1946 1946 1946 1946 1946 1946 1946 1946 1946 1946 1946 1946 1946 1946 1946 1946 1946 1946 1946 1946 1946 1946 1946 1946 1946 1946 1946 1946 1946 1946 1946 1946 1946 1946 1946 1946 1946 1946 1946 1946 1946 1946 1946 1946 1946 1946 1946 1946 1946 1946 1946 1946 1946 1946 1946 1946 1946 1946 1946 1946 1946 1946 1946 1946 1946 1946 1946 1946 1946 1946 1946 1946 1946 1946 1946 1946 1946 1946 1946 1946 1946 1946 1946 1946 1946 1946 1946 1946 1946 1946 1946 1946 1946 1946 1946 1946																								
1846		12 0 0	10	JIL	100	100				204		N	o Team -					.020	.430	337	100	-10		.52-
1847 1845 1869 1849 1859 1849 1859 1849 1859 1849 1859 1849 1859 1849 1849 1849 1849 1849 1849 1849 1849 1849 1849 1849 1849 1849 1849 1849 1849 1849 1849 1849 1849 1849 1849 1849 1849 1849 1849 1849 1849 1849 1849 1849 1849 1849 1849 1849 1849 1849 1849 1849 1849 1849 1849 1849 1849 1849 1849 1849 1849 1849 1849 1849 1849 1849 1849 1849 1849 1849 1849 1849 1849 1849 1849 1849 1849 1849 1849 1849 1849 1849 1849 1849 1849 1849 1849 1849 1849 1849 1849 1849 1849 1849 1849 1849 1849 1849 1849 1849 1849 1849 1849 1849 1849 1849 1849 1849 1849 1849 1849 1849 1849 1849 1849 1849 1849 1849 1849 1849 1849 1849 1849 1849 1849 1849 1849 1849 1849 1849 1849 1849 1849 1849 1849 1849 1849 1849 1849 1849 1849 1849 1849 1849 1849 1849 1849 1849 1849 1849 1849 1849 1849 1849 1849 1849 1849 1849 1849 1849 1849 1849 1849 1849 1849 1849 1849 1849 1849 1849 1849 1849 1849 1849 1849 1849 1849 1849 1849 1849 1849 1849 1849 1849 1849 1849 1849 1849 1849 1849 1849 1849 1849 1849 1849 1849 1849 1849 1849 1849 1849 1849 1849 1849 1849 1849 1849 1849 1849 1849 1849 1849 1849 1849 1849 1849 1849 1849 1849 1849 1849 1849 1849 1849 1849 1849 1849 1849 1849 1849 1849 1849 1849 1849 1849 1849 1849 1849 1849 1849 1849 1849 1849 1849 1849 1849 1849 1849 1849 1849 1849 1849 1849 1849 1849 1849 1849 1849 1849 1849 1849 1849 1849 1849 1849 1849 1849 1849 1849 1849 1849 1849 1849 1849 1849 1849 1849 1849 1849 1849 1849 1849 1849 1849 1849 1849 1849 1849 1849 1849 1849 1849																								
1968 1-1-1-1-2 27 988 148 241 33 9 20 395 134 13 77 144 249 386 79 140 140 141 140 140 140 140 140 140 140 140 140 140 140 140 140 140 140 140 140 140 140 140 140 140 140 140 140 140 140 140 140 140 140 140 140 140 140 140 140 140 140 140 140 140 140 140 140 140 140 140 140 140 140 140 140 140 140 140 140 140 140 140 140 140 140 140 140 140 140 140 140 140 140 140 140 140 140 140 140 140 140 140 140 140 140 140 140 140 140 140 140 140 140 140 140 140 140 140 140 140 140 140 140 140 140 140 140 140 140 140 140 140 140 140 140 140 140 140 140 140 140 140 140 140 140 140 140 140 140 140 140 140 140 140 140 140 140 140 140 140 140 140 140 140 140 140 140 140 140 140 140 140 140 140 140 140 140 140 140 140 140 140 140 140 140 140 140 140 140 140 140 140 140 140 140 140 140 140 140 140 140 140 140 140 140 140 140 140 140 140 140 140 140 140 140 140 140 140 140 140 140 140 140 140 140 140 140 140 140 140 140 140 140 140 140 140 140 140 140 140 140 140 140 140 140 140 140 140 140 140 140 140 140 140 140 140 140 140 140 140 140 140 140 140 140 140 140 140 140 140 140 140 140 140 140 140 140 140 140 140 140 140 140 140 140 140 140 140 140 140 140 140 140 140 140 140 140 140 140 140 140 140 140 140 140 140 140 140 140 140 140 140 140 140 140 140 140 140 140 140 140 140 140 140 140 140 140 140 140 140 140 140 140 140 140 140 1																								
1949 11-20																								
1965																								
1965 101/20 22 669 185 191 37 5 10 286 33 2	1950	20-11-0	31	1162	277	340	45		32	507	235				92			.293	.436			83		
1955 11-60 12 588 11 183 30 5 13 234 94 10 6 15 56 98 268 300 440 10 10 7 5 918																								
1944 14-100																								
1955 1-1-10 18 627 100 176 28 6 13 256 89 5																								
1955 23-64 18																								
1958 29-80 30 1057 211 780 47 10 13 365 818 18 12 18 133 170 173 374 785 131 71 18 940 1900 1910 1910 1910 1910 1910 1910 1910 1910 1910 1910 1910 1910 1910 1910 1910 1910 1910 1910 1910 1910 1910 1910 1910 1910 1910 1910 1910 1910 1910 1910 1910 1910 1910 1910 1910 1910 1910 1910 1910 1910 1910 1910 1910 1910 1910 1910 1910 1910 1910 1910 1910 1910 1910 1910 1910 1910 1910 1910 1910 1910 1910 1910 1910 1910 1910 1910 1910 1910 1910 1910 1910 1910 1910 1910 1910 1910 1910 1910 1910 1910 1910 1910 1910 1910 1910 1910 1910 1910 1910 1910 1910 1910 1910 1910 1910 1910 1910 1910 1910 1910 1910 1910 1910 1910 1910 1910 1910 1910 1910 1910 1910 1910 1910 1910 1910 1910 1910 1910 1910 1910 1910 1910 1910 1910 1910 1910 1910 1910 1910 1910 1910 1910 1910 1910 1910 1910 1910 1910 1910 1910 1910 1910 1910 1910 1910 1910 1910 1910 1910 1910 1910 1910 1910 1910 1910 1910 1910 1910 1910 1910 1910 1910 1910 1910 1910 1910 1910 1910 1910 1910 1910 1910 1910 1910 1910 1910 1910 1910 1910 1910 1910 1910 1910 1910 1910 1910 1910 1910 1910 1910 1910 1910 1910 1910 1910 1910 1910 1910 1910 1910 1910 1910 1910 1910 1910 1910 1910 1910 1910 1910 1910 1910 1910 1910 1910 1910 1910 1910 1910 1910 1910 1910 1910 1910 1910 1910 1910 1910 1910 1910 1910 1910 1910 1910 1910 1910 1910 1910 1910 1910 1910 1910 1910 1910 1910 1910 1910 1910 1910 1910 1910 1910 1910 1910 1910 1910 1910 1910 1910 1910 1910 1910 1910 1910 1910 1910 1910 1910 1910 1910 1910 1																								
1995 1914 192 22 786 192 192 392 28 22 17 453 186 12 15 12 45 191 173 273 303 860 308 70 21 3910 1951 1951 1951 1951 1951 1952 1952 1952 1952 1952 1952 1952 1952 1952 1952 1952 1952 1952 1952 1952 1952 1952 1952 1952 1952 1952 1952 1952 1952 1952 1952 1952 1952 1952 1952 1952 1952 1952 1952 1952 1952 1952 1952 1952 1952 1952 1952 1952 1952 1952 1952 1952 1952 1952 1952 1952 1952 1952 1952 1952 1952 1952 1952 1952 1952 1952 1952 1952 1952 1952 1952 1952 1952 1952 1952 1952 1952 1952 1952 1952 1952 1952 1952 1952 1952 1952 1952 1952 1952 1952 1952 1952 1952 1952 1952 1952 1952 1952 1952 1952 1952 1952 1952 1952 1952 1952 1952 1952 1952 1952 1952 1952 1952 1952 1952 1952 1952 1952 1952 1952 1952 1952 1952 1952 1952 1952 1952 1952 1952 1952 1952 1952 1952 1952 1952 1952 1952 1952 1952 1952 1952 1952 1952 1952 1952 1952 1952 1952 1952 1952 1952 1952 1952 1952 1952 1952 1952 1952 1952 1952 1952 1952 1952 1952 1952 1952 1952 1952 1952 1952 1952 1952 1952 1952 1952 1952 1952 1952 1952 1952 1952 1952 1952 1952 1952 1952 1952 1952 1952 1952 1952 1952 1952 1952 1952 1952 1952 1952 1952 1952 1952 1952 1952 1952 1952 1952 1952 1952 1952 1952 1952 1952 1952 1952 1952 1952 1952 1952 1952 1952 1952 1952 1952 1952 1952 1952 1952 1952 1952 1952 1952 1952 1952 1952 1952 1952 1952 1952 1952 1952 1952 1952 1952 1952 1952 1952 1952 1952 1952 1952 1952 1952 1952 1952 1952 1952 1952 1952 1952 1952 1952 1952 1952 1952 1952 1952 1952 1952 1952 1952 1952																								
1960 11-10-1																								
1966 171-80 29																								
1964 131-10 26 993 185 269 34 14		12-11-0										4								577				
1964 181-136 26 903 174 791 34 15 26 393 151 6 11 15 13 126 170 778 435 692 306 48 12 994 995 995 995 995 995 995 995 995 995 995 995 995 995 995 995 995 995 995 995 995 995 995 995 995 995 995 995 995 995 995 995 995 995 995 995 995 995 995 995 995 995 995 995 995 995 995 995 995 995 995 995 995 995 995 995 995 995 995 995 995 995 995 995 995 995 995 995 995 995 995 995 995 995 995 995 995 995 995 995 995 995 995 995 995 995 995 995 995 995 995 995 995 995 995 995 995 995 995 995 995 995 995 995 995 995 995 995 995 995 995 995 995 995 995 995 995 995 995 995 995 995 995 995 995 995 995 995 995 995 995 995 995 995 995 995 995 995 995 995 995 995 995 995 995 995 995 995 995 995 995 995 995 995 995 995 995 995 995 995 995 995 995 995 995 995 995 995 995 995 995 995 995 995 995 995 995 995 995 995 995 995 995 995 995 995 995 995 995 995 995 995 995 995 995 995 995 995 995 995 995 995 995 995 995 995 995 995 995 995 995 995 995 995 995 995 995 995 995 995 995 995 995 995 995 995 995 995 995 995 995 995 995 995 995 995 995 995 995 995 995 995 995 995 995 995 995 995 995 995 995 995 995 995 995 995 995 995 995 995 995 995 995 995 995 995 995 995 995 995 995 995 995 995 995 995 995 995 995 995 995 995 995 995 995 995 995 995 995 995 995 995 995 995 995 995 995 995 995 995 995 995 995 995 995 995 995 995 995 995 995 995 995 995 995 995 995 995 995																								
1845 1845 1850 290 1048 100 288 51 16 28 459 166 289 24 122 166 289 446 771 299 62 22 945 945 945 945 945 945 945 945 945 945 945 945 945 945 945 945 945 945 945 945 945 945 945 945 945 945 945 945 945 945 945 945 945 945 945 945 945 945 945 945 945 945 945 945 945 945 945 945 945 945 945 945 945 945 945 945 945 945 945 945 945 945 945 945 945 945 945 945 945 945 945 945 945 945 945 945 945 945 945 945 945 945 945 945 945 945 945 945 945 945 945 945 945 945 945 945 945 945 945 945 945 945 945 945 945 945 945 945 945 945 945 945 945 945 945 945 945 945 945 945 945 945 945 945 945 945 945 945 945 945 945 945 945 945 945 945 945 945 945 945 945 945 945 945 945 945 945 945 945 945 945 945 945 945 945 945 945 945 945 945 945 945 945 945 945 945 945 945 945 945 945 945 945 945 945 945 945 945 945 945 945 945 945 945 945 945 945 945 945 945 945 945 945 945 945 945 945 945 945 945 945 945 945 945 945 945 945 945 945 945 945 945 945 945 945 945 945 945 945 945 945 945 945 945 945 945 945 945 945 945 945 945 945 945 945 945 945 945 945 945 945 945 945 945 945 945 945 945 945 945 945 945 945 945 945 945 945 945 945 945 945 945 945 945 945 945 945 945 945 945 945 945 945 945 945 945 945 945 945 945 945 945 945 945 945 945 945 945 945 945 945 945 945 945 945 945 945 945 945 945 945 945 945 945 945 945 945 945 945 945 945 945 945 945 945 945 945 945 945 945																								
1968 271-104 141 1243 1898 291 391 391 391 391 391 391 391 391 391 391 391 391 391 391 391 391 391 391 391 391 391 391 391 391 391 391 391 391 391 391 391 391 391 391 391 391 391 391 391 391 391 391 391 391 391 391 391 391 391 391 391 391 391 391 391 391 391 391 391 391 391 391 391 391 391 391 391 391 391 391 391 391 391 391 391 391 391 391 391 391 391 391 391 391 391 391 391 391 391 391 391 391 391 391 391 391 391 391 391 391 391 391 391 391 391 391 391 391 391 391 391 391 391 391 391 391 391 391 391 391 391 391 391 391 391 391 391 391 391 391 391 391 391 391 391 391 391 391 391 391 391 391 391 391 391 391 391 391 391 391 391 391 391 391 391 391 391 391 391 391 391 391 391 391 391 391 391 391 391 391 391 391 391 391 391 391 391 391 391 391 391 391 391 391 391 391 391 391 391 391 391 391 391 391 391 391 391 391 391 391 391 391 391 391 391 391 391 391 391 391 391 391 391 391 391 391 391 391 391 391 391 391 391 391 391 391 391 391 391 391 391 391 391 391 391 391 391 391 391 391 391 391 391 391 391 391 391 391 391 391 391 391 391 391 391 391 391 391 391 391 391 391 391 391 391 391 391 391 391 391 391 391 391 391 391 391 391 391 391 391 391 391 391 391 391 391 391 391 391 391 391 391 391 391 391 391 391 391 391 391 391 391 391 391 391 391 391 391 391 391 391 391 391 391 391 391 391 391 391 391 391 391 391 391 391 391 391 391 391 391 391 391 391 391																								
1968 27:14-0	1966	20-7- 2	29	1048	264	336	49	18	35	526	230	2	15	13	36	159	169	.321	.502	764	309	47	30	.958
\$\frac{9}{1909} \ \frac{9}{2} \ \frac{1}{2} \ \frac{1}{2																								
1970 32-16-0																								
1974 23-15-0 38 1355 254 393 72 16 26 575 228 10 18 18 31 203 163 290 424 1018 480 87 45 345 345 345 345 345 345 345 345 345 345 345 345 345 345 345 345 345 345 345 345 345 345 345 345 345 345 345 345 345 345 345 345 345 345 345 345 345 345 345 345 345 345 345 345 345 345 345 345 345 345 345 345 345 345 345 345 345 345 345 345 345 345 345 345 345 345 345 345 345 345 345 345 345 345 345 345 345 345 345 345 345 345 345 345 345 345 345 345 345 345 345 345 345 345 345 345 345 345 345 345 345 345 345 345 345 345 345 345 345 345 345 345 345 345 345 345 345 345 345 345 345 345 345 345 345 345 345 345 345 345 345 345 345 345 345 345 345 345 345 345 345 345 345 345 345 345 345 345 345 345 345 345 345 345 345 345 345 345 345 345 345 345 345 345 345 345 345 345 345 345 345 345 345 345 345 345 345 345 345 345 345 345 345 345 345 345 345 345 345 345 345 345 345 345 345 345 345 345 345 345 345 345 345 345 345 345 345 345 345 345 345 345 345 345 345 345 345 345 345 345 345 345 345 345 345 345 345 345 345 345 345 345 345 345 345 345 345 345 345 345 345 345 345 345 345 345 345 345 345 345 345 345 345 345 345 345 345 345 345 345 345 345 345 345 345 345 345 345 345 345 345 345 345 345 345 345 345 345 345 345 345 345 345 345 345 345 345 345 345 345 345 345 345 345 345 345 345 345 345 345 345 345 345 345 345 345 345 345 345 345 345 345 345 345 345 345 345 345 3																								
1975 33-10-0 43 1422 306 405 75 14 32 604 627 6 21 16 88 226 209 285 425 1095 417 61 32 961																								
1976 36-150 51 1802 327 496 79 28 39 748 288 16 27 32 50 267 240 275 415 1394 602 68 68 967 977 420 0.52 1304 583 686 0.95 0.95 0.95 0.95 0.95 0.95 0.95 0.95 0.95 0.95 0.95 0.95 0.95 0.95 0.95 0.95 0.95 0.95 0.95 0.95 0.95 0.95 0.95 0.95 0.95 0.95 0.95 0.95 0.95 0.95 0.95 0.95 0.95 0.95 0.95 0.95 0.95 0.95 0.95 0.95 0.95 0.95 0.95 0.95 0.95 0.95 0.95 0.95 0.95 0.95 0.95 0.95 0.95 0.95 0.95 0.95 0.95 0.95 0.95 0.95 0.95 0.95 0.95 0.95 0.95 0.95 0.95 0.95 0.95 0.95 0.95 0.95 0.95 0.95 0.95 0.95 0.95 0.95 0.95 0.95 0.95 0.95 0.95 0.95 0.95 0.95 0.95 0.95 0.95 0.95 0.95 0.95 0.95 0.95 0.95 0.95 0.95 0.95 0.95 0.95 0.95 0.95 0.95 0.95 0.95 0.95 0.95 0.95 0.95 0.95 0.95 0.95 0.95 0.95 0.95 0.95 0.95 0.95 0.95 0.95 0.95 0.95 0.95 0.95 0.95 0.95 0.95 0.95 0.95 0.95 0.95 0.95 0.95 0.95 0.95 0.95 0.95 0.95 0.95 0.95 0.95 0.95 0.95 0.95 0.95 0.95 0.95 0.95 0.95 0.95 0.95 0.95 0.95 0.95 0.95 0.95 0.95 0.95 0.95 0.95 0.95 0.95 0.95 0.95 0.95 0.95 0.95 0.95 0.95 0.95 0.95 0.95 0.95 0.95 0.95 0.95 0.95 0.95 0.95 0.95 0.95 0.95 0.95 0.95 0.95 0.95 0.95 0.95 0.95 0.95 0.95 0.95 0.95 0.95 0.95 0.95 0.95 0.95 0.95 0.95 0.95 0.95 0.95 0.95 0.95 0.95 0.95 0.95 0.95 0.95 0.95 0.95 0.95 0.95 0.95 0.95 0.95 0.95 0.95 0.95 0.95 0.95 0.95 0.95 0.95 0.95 0.95 0.95 0.95 0.95 0.95 0.95 0.95 0.95 0.95 0.95 0.95 0.95 0.95 0.95 0.95 0.95 0.95 0.95 0.95 0.95 0.95 0.95 0.95 0.95 0.95 0.95 0.95 0.95 0.95 0.95 0.95 0.95 0.95 0.95 0.95 0.95 0.95 0.95 0.95 0.95 0.95																								
1977 42-10-0 52 1776 403 548 99 22 43 820 345 20 24 15 75 507 222 3.09 4.62 1340 583 66 60 967 1979 40-15-0 56 1906 457 586 104 20 82 976 412 20 22 11 102 293 233 307 512 1415 552 104 31 950 1980 38-1-0 59 1996 345 581 104 104 546 861 348 13 17 233 17 289 233 307 512 1415 552 104 31 950 598 34 581 104 19 46 861 348 13 17 23 117 289 136 291 431 1540 688 866 49 965 1981 34-24-0 58 2098 405 601 129 18 57 937 365 11 28 12 73 290 325 327 447 1550 701 107 48 955 1983 30-20-1 51 1756 331 505 88 14 44 753 294 11 17 17 92 243 294 284 249 1320 613 85 53 958 1984 381-7 55 1866 384 539 862 048 809 342 15 25 21 78 297 331 229 346 442 573 90 61 598 1986 34-24-0 63 2384 550 771 140 33 66 1174 516 6 33 294 41 15 41 41 41 41 41 4																								
1979 40-15-0 55 1906 457 586 104 20 82 976 412 20 22 11 102 293 233 307 512 1415 552 104 31 990 1980 384-21 581 104 19 46 861 348 13 17 23 117 287 290 325 287 447 1550 701 107 48 955 1981 34:24-0 58 2098 405 601 129 18 57 937 365 11 28 12 73 290 325 287 447 1550 701 107 48 955 1982 37:24-0 59 2133 382 637 291 86 44 753 294 11 17 17 92 243 294 294 294 294 294 294 294 294 294 294 294 294 294 294 294 294 294 294 294 294 294 294 294 294 294 294 294 294 294 294 294 294 294 294 294 294 294 294 294 294 294 294 294 294 294 294 294 294 294 294 294 294 294 294 294 294 294 294 294 294 294 294 294 294 294 294 294 294 294 294 294 294 294 294 294 294 294 294 294 294 294 294 294 294 294 294 294 294 294 294 294 294 294 294 294 294 294 294 294 294 294 294 294 294 294 294 294 294 294 294 294 294 294 294 294 294 294 294 294 294 294 294 294 294 294 294 294 294 294 294 294 294 294 294 294 294 294 294 294 294 294 294 294 294 294 294 294 294 294 294 294 294 294 294 294 294 294 294 294 294 294 294 294 294 294 294 294 294 294 294 294 294 294 294 294 294 294 294 294 294 294 294 294 294 294 294 294 294 294 294 294 294 294 294 294 294 294 294 294 294 294 294 294 294 294 294 294 294 294 294 294 294 294 294 294 294 294 294 294 294 294 294 294 294 294 294 294 294 294 294 294 294 294 294 294 294 294 294 294 294 294 294 294 294 294 294 294 294 294 294 294 294 294 294 294 2	1977	42-10-0	52	1776	403	548	99	22	43	820	345	20	24	15	75	307	222	.309	.462	1340	583	66	60	.967
1980 38.210 59 1996 398 581 104 19 46 861 348 13 17 23 117 287 196 291 431 1540 688 106 49 9.95																								
1981 34-244 58 2098 405 601 129 18 57 937 365 11 28 12 73 290 325 287 447 1590 701 107 48 955 958 3193 30-201 51 1756 331 365 88 14 44 753 294 11 17 17 92 243 294 288 429 1320 613 85 53 958 98 204 88 89 342 15 26 21 78 89 369 308 485 473 1320 613 85 53 958 98 204 88 89 342 15 26 21 78 89 369 308 485 473 1320 613 85 53 958 98 204 88 89 342 15 26 21 78 89 369 308 485 470 477 133 60 588 48 49 48 32 48 48 49 48 48 48 48 48																								
1982 37.220 59 2133 482 637 129 18 64 994 415 5 52 16 103 334 302 2.99 466 1599 730 101 54 5988 3988 3930 539 588 14 44 753 294 11 77 79 22 43 429 428 429 130 613 85 53 588 18 44 753 294 11 77 79 27 43 294 288 429 1320 613 85 53 588 18 44 753 294 11 17 79 29 43 294 288 429 1320 613 85 53 588 18 44 753 294 18 17 79 79 29 331 290 436 1425 673 90 61 599 99 99 99 99 99 99																								
1985 38-17-0 55 1866 384 539 86 20 48 809 342 15 26 21 78 297 331 290 436 1425 673 90 61 999 9996 63 234 63 234 63 234 63 234 63 234 63 234 63 234 63 234 63 234 234 234 234 234 234 234 234 234 234 234 234 234 234 234 234 234 234 234 234 234 234 234 234 234 234 234 234 234 234 234 234 234 234 234 234 234 234 234 234 234 234 234 234 234 234 234 234 234 234 234 234 234 234 234 234 234 234 234 234 234 234 234 234 234 234 234 234 234 234 234 234 234 234 234 234 234 234 234 234 234 234 234 234 234 234 234 234 234 234 234 234 234 234 234 234 234 234 234 234 234 234 234 234 234 234 234 234 234 234 234 234 234 234 234 234 234 234 234 234 234 234 234 234 234 234 234 234 234 234 234 234 234 234 234 234 234 234 234 234 234 234 234 234 234 234 234 234 234 234 234 234 234 234 234 234 234 234 234 234 234 234 234 234 234 234 234 234 234 234 234 234 234 234 234 234 234 234 234 234 234 234 234 234 234 234 234 234 234 234 234 234 234 234 234 234 234 234 234 234 234 234 234 234 234 234 234 234 234 234 234 234 234 234 234 234 234 234 234 234 234 234 234 234 234 234 234 234 234 234 234 234 234 234 234 234 234 234 234 234 234 234 234 234 234 234 234 234 234 234 234 234 234 234 234 234 234 234 234 234 234 234 234 234 234 234 234 234 234 234 234 234 234 234 234 234 234 234 234 234 234 234 234 234 234 234 234 234 234 234 234 234 234 234 234 234 234 234 234 234 234																								
1986 36-30-1 67 2333 489 719 131 25 77 1131 418 15 39 45 114 298 369 309 308 485 1704 777 135 60 348 348 348 348 348 348 348 348 348 348 348 348 348 348 348 348 348 348 348 348 348 348 348 348 348 348 348 348 348 348 348 348 348 348 348 348 348 348 348 348 348 348 348 348 348 348 348 348 348 348 348 348 348 348 348 348 348 348 348 348 348 348 348 348 348 348 348 348 348 348 348 348 348 348 348 348 348 348 348 348 348 348 348 348 348 348 348 348 348 348 348 348 348 348 348 348 348 348 348 348 348 348 348 348 348 348 348 348 348 348 348 348 348 348 348 348 348 348 348 348 348 348 348 348 348 348 348 348 348 348 348 348 348 348 348 348 348 348 348 348 348 348 348 348 348 348 348 348 348 348 348 348 348 348 348 348 348 348 348 348 348 348 348 348 348 348 348 348 348 348 348 348 348 348 348 348 348 348 348 348 348 348 348 348 348 348 348 348 348 348 348 348 348 348 348 348 348 348 348 348 348 348 348 348 348 348 348 348 348 348 348 348 348 348 348 348 348 348 348 348 348 348 348 348 348 348 348 348 348 348 348 348 348 348 348 348 348 348 348 348 348 348 348 348 348 348 348 348 348 348 348 348 348 348 348 348 348 348 348 348 348 348 348 348 348 348 348 348 348 348 348 348 348 348 348 348 348 348 348 348 348 348 348 348 348 348 348 348 348 348 348 348 348 348 348 348 348 348 348 348 348 348 348 348 348 348 348 348 348 348 348 348 348 348 348 348 348																								
1986 42-21-0 63 2384 580 771 146 39 80 1235 490 4 32 19 129 323 301 323 3518 1696 780 113 70 966 1987 1441 164 69 2408 580 770 140 33 66 1174 1516 6 8 299 129 323 316 337 320 488 1769 787 96 74 498 64 146 148 148 148 148 148 148 148 148 148 148 148 148 148 148 148 148 148 148 148 148 148 148 148 148 148 148 148 148 148 148 148 148 148 148 148 148 148 148 148 148 148 148 148 148 148 148 148 148 148 148 148 148 148 148 148 148 148 148 148 148 148 148 148 148 148 148 148 148 148 148 148 148 148 148 148 148 148 148 148 148 148 148 148 148 148 148 148 148 148 148 148 148 148 148 148 148 148 148 148 148 148 148 148 148 148 148 148 148 148 148 148 148 148 148 148 148 148 148 148 148 148 148 148 148 148 148 148 148 148 148 148 148 148 148 148 148 148 148 148 148 148 148 148 148 148 148 148 148 148 148 148 148 148 148 148 148 148 148 148 148 148 148 148 148 148 148 148 148 148 148 148 148 148 148 148 148 148 148 148 148 148 148 148 148 148 148 148 148 148 148 148 148 148 148 148 148 148 148 148 148 148 148 148 148 148 148 148 148 148 148 148 148 148 148 148 148 148 148 148 148 148 148 148 148 148 148 148 148 148 148 148 148 148 148 148 148 148 148 148 148 148 148 148 148 148 148 148 148 148 148 148 148 148 148 148 148 148 148 148 148 148 148 148 148 148 148 148 148 148 148 148 148 148 148 148 148 148 148 148 148 148 148 148 148 148 148 148 1																								
1987 54-141 69 2408 680 770 140 33 66 1174 516 6 38 29 123 318 337 320 488 1169 787 96 74 956 56 963 988 95 260 70 2406 503 679 143 26 57 100 48 24 24 24 24 24 24 24																								
1999 50:20-0 70 2406 503 679 143 26 57 1046 453 14 38 41 163 397 446 282 435 1875 702 109 59 959 1990 43:23 66 228 524 524 696 120 27 75 1095 459 16 37 42 19 310 319 304 479 1709 697 99 46 946 940 94 982 945 946 940 94 948 948 948 948 948 948 948 948 948 948 948 948 948 948 948 948 948 948 948 948 948 948 948 948 948 948 948 948 948 948 948 948 948 948 948 948 948 948 948 948 948 948 948 948 948 948 948 948 948 948 948 948 948 948 948 948 948 948 948 948 948 948 948 948 948 948 948 948 948 948 948 948 948 948 948 948 948 948 948 948 948 948 948 948 948 948 948 948 948 948 948 948 948 948 948 948 948 948 948 948 948 948 948 948 948 948 948 948 948 948 948 948 948 948 948 948 948 948 948 948 948 948 948 948 948 948 948 948 948 948 948 948 948 948 948 948 948 948 948 948 948 948 948 948 948 948 948 948 948 948 948 948 948 948 948 948 948 948 948 948 948 948 948 948 948 948 948 948 948 948 948 948 948 948 948 948 948 948 948 948 948 948 948 948 948 948 948 948 948 948 948 948 948 948 948 948 948 948 948 948 948 948 948 948 948 948 948 948 948 948 948 948 948 948 948 948 948 948 948 948 948 948 948 948 948 948 948 948 948 948 948 948 948 948 948 948 948 948 948 948 948 948 948 948 948 948 948 948 948 948 948 948 948 948 948 948 948 948 948 948 948 948 948 948 948 948 948 948 948 948 948 948 948 948 948 948 948 948 948 948 948 948 948 948 948 948																								
1991 691-00 70 2552 698 874 189 33 11 1462 622 23 46 40 40 43 42 455 341 571 1847 790 177 61 958 958 1992 50-14-0 64 2240 481 687 135 27 35 981 411 27 27 38 131 303 307 307 438 1701 717 89 56 964 994 982 45 455 441 571 1847 790 117 61 958 958 958 958 958 958 958 958 958 958 958 958 958 958 958 958 958 958 958 958 958 958 958 958 958 958 958 958 958 958 958 958 958 958 958 958 958 958 958 958 958 958 958 958 958 958 958 958 958 958 958 958 958 958 958 958 958 958 958 958 958 958 958 958 958 958 958 958 958 958 958 958 958 958 958 958 958 958 958 958 958 958 958 958 958 958 958 958 958 958 958 958 958 958 958 958 958 958 958 958 958 958 958 958 958 958 958 958 958 958 958 958 958 958 958 958 958 958 958 958 958 958 958 958 958 958 958 958 958 958 958 958 958 958 958 958 958 958 958 958 958 958 958 958 958 958 958 958 958 958 958 958 958 958 958 958 958 958 958 958 958 958 958 958 958 958 958 958 958 958 958 958 958 958 958 958 958 958 958 958 958 958 958 958 958 958 958 958 958 958 958 958 958 958 958 958 958 958 958 958 958 958 958 958 958 958 958 958 958 958 958 958 958 958 958 958 958 958 958 958 958 958 958 958 958 958 958 958 958 958 958 958 958 958 958 958 958 958 958 958 958 958 958 958 958 958 958 958 958 958 958 958 958 958 958 958 958 958 958 958 958 958 958 958 958 958 958 958 958 958 958 958 958 958 958 958 958 958 958 958 958 958																								
1992 50-10-0 70 2562 698 874 189 33 111 1462 622 23 46 40 94 382 455 341 571 1847 790 117 61 958 1992 50-140 64 2240 481 687 135 27 35 981 411 27 27 36 311 30 307 307 307 307 438 170 717 718 956 5964 1994 57-180 75 2639 482 719 143 29 54 1082 419 20 41 49 71 258 355 3.12 470 1723 713 113 58 956 1994 57-180 75 2639 482 719 143 29 54 1082 419 20 41 49 71 258 355 3.12 470 1723 713 113 58 956 1994 57-180 75 2639 245 177 64 1050 427 36 37 54 63 364 452 2.94 453 1847 748 95 51 964 1996 51-170 68 2320 473 682 145 17 64 1050 427 36 37 54 63 364 452 2.94 453 1847 748 95 51 965 1997 412-30 64 2310 555 572 141 11 95 1173 509 18 28 59 51 369 426 3.14 508 1705 697 100 56 960 1998 43-160 59 2102 529 686 133 16 64 1043 473 36 30 36 82 388 407 3.26 496 1889 703 83 41 965 960 960 960 960 960 960 960 960 960 960 960 960 960 960 960 960 960 960 960 960 960 960 960 960 960 960 960 960 960 960 960 960 960 960 960 960 960 960 960 960 960 960 960 960 960 960 960 960 960 960 960 960 960 960 960 960 960 960 960 960 960 960 960 960 960 960 960 960 960 960 960 960 960 960 960 960 960 960 960 960 960 960 960 960 960 960 960 960 960 960 960 960 960 960 960 960 960 960 960 960 960 960 960 960 960 960 960 960 960 960 960 960 960 960 960 960 960 960 960 960 960 960 960 960 960 960 960 960 960 960 960 960 960 960 960 960 960 960 960 960 960 960 960 960 960 960 960 960 960																								
1993 45-20-0 65 2302 482 719 143 29 54 1082 411 27 27 38 131 303 307 307 438 1701 717 89 56 964 994 5718-0 75 2639 514 774 145 27 48 1117 411 28 40 67 115 386 394 2293 423 2067 818 117 60 961 965 964 965 964 965 964 965 964 965 964 965 964 965 964 965 964 965 965 964 965 965 964 965 965 964 965 965 965 965 965 965 965 965 965 965 965 965 965 965 965 965 965 965 965 965 965 965 965 965 965 965 965 965 965 965 965 965 965 965 965 965 965 965 965 965 965 965 965 965 965 965 965 965 965 965 965 965 965 965 965 965 965 965 965 965 965 965 965 965 965 965 965 965 965 965 965 965 965 965 965 965 965 965 965 965 965 965 965 965 965 965 965 965 965 965 965 965 965 965 965 965 965 965 965 965 965 965 965 965 965 965 965 965 965 965 965 965 965 965 965 965 965 965 965 965 965 965 965 965 965 965 965 965 965 965 965 965 965 965 965 965 965 965 965 965 965 965 965 965 965 965 965 965 965 965 965 965 965 965 965 965 965 965 965 965 965 965 965 965 965 965 965 965 965 965 965 965 965 965 965 965 965 965 965 965 965 965 965 965 965 965 965 965 965 965 965 965 965 965 965 965 965 965 965 965 965 965 965 965 965 965 965 965 965 965 965 965 965 965 965 965 965 965 965 965 965 965 965 965 965 965 965 965 965 965 965 965 965 965 965 965 965 965 965 965 965 965 965 965 965 965 965 965 965 965 965 965 965 965 965 965 965 965 965 965 965 965 965 965 965 965 965 965																								
1995 57-18-0 75 2639 514 774 145 27 48 1117 411 28 40 67 115 386 394 293 4.23 2067 818 117 60 961 1995 54-14-0 68 2320 473 682 145 17 64 1050 427 36 37 54 63 364 452 2.94 4.53 1847 748 95 51 964 1996 1997 41-23-0 64 2310 565 725 141 11 95 1173 509 18 28 59 51 369 426 314 508 1705 697 100 56 960 1998 43-16-0 59 2102 529 686 133 16 64 1043 473 36 30 36 82 388 407 326 496 1589 703 83 41 965 1999 42-27-0 69 2436 612 746 69 11 72 1153 550 36 31 47 121 463 507 3.06 4.73 1843 778 100 75 963 2000 51-18-0 69 2387 516 725 141 28 37 1033 458 47 26 65 112 319 432 304 433 1852 801 86 62 969 2001 41-22 63 2276 486 694 183 11 85 1109 499 38 28 69 97 239 379 305 487 1691 179 79 55 968 2002 54-17-0 71 2535 581 821 57 18 112 1350 522 26 23 67 91 322 447 324 533 1907 826 82 78 991 2003 39-26-0 65 2308 446 688 149 10 73 1076 402 25 19 40 77 254 442 2.98 466 1741 729 98 61 962 2005 43-23-0 66 2343 461 714 137 13 76 1105 420 62 24 34 42 214 411 309 345 345 345 345 345 345 345 345 345 345 345 345 345 345 345 345 345 345 345 345 345 345 345 345 345 345 345 345 345 345 345 345 345 345 345 345 345 345 345 345 345 345 345 345 345 345 345 345 345 345 345 345 345 345 345 345 345 345 345 345 345 345 345 345 345 345 345 345 345 345 345 345 345 345 345 345 345 345 345 345 345 345 345 345 345 345 345 345 345 345 345 345 345 345 345 345 345 345 345 345 345 345 345 345 345 345																								
1996 54-14-0 68 2419 570 767 143 31 75 1197 481 35 31 57 88 344 405 317 495 1830 751 96 81 964																								
1996 51.17-0 68 2320 473 682 145 17 64 1050 427 36 37 54 63 364 452 294 453 1847 748 95 51 965 1998 43-16-0 59 2102 529 686 133 16 64 1043 473 36 30 36 82 388 407 326 496 1589 703 83 41 965 1999 42-27-0 69 2436 612 746 169 11 72 1153 550 36 31 47 121 463 507 306 473 1843 778 100 75 963 960 180 62 180 180 180 180 180 180 180 180 180 180 180 180 180 180 180 180 180 180 180 180 180 180 180 180 180 180 180 180 180 180 180 180 180 180 180 180 180 180 180 180 180 180 180 180 180 180 180 180 180 180 180 180 180 180 180 180 180 180 180 180 180 180 180 180 180 180 180 180 180 180 180 180 180 180 180 180 180 180 180 180 180 180 180 180 180 180 180 180 180 180 180 180 180 180 180 180 180 180 180 180 180 180 180 180 180 180 180 180 180 180 180 180 180 180 180 180 180 180 180 180 180 180 180 180 180 180 180 180 180 180 180 180 180 180 180 180 180 180 180 180 180 180 180 180 180 180 180 180 180 180 180 180 180 180 180 180 180 180 180 180 180 180 180 180 180 180 180 180 180 180 180 180 180 180 180 180 180 180 180 180 180 180 180 180 180 180 180 180 180 180 180 180 180 180 180 180 180 180 180 180 180 180 180 180 180 180 180 180 180 180 180 180 180 180 180 180 180 180 180 180 180 180 180 180 180 180 180 180 180 180 180 180 180 180 180 180 180 180 180 180 180 180 180 180 180 180 180 180 180 180 180 180 180 180 180 180 180 180 180 180 180 180 180 180 180 180																								
1998 41-23-0 64 2310 565 725 141 11 95 1173 509 18 28 59 51 369 426 .314 .508 1705 697 100 56 .960 1998 43-16-0 59 2102 529 686 133 16 64 1043 473 36 30 36 82 388 407 .326 .496 1589 703 83 41 .965 .963 .996 .996 .996 .996 .996 .996 .996 .996 .996 .996 .996 .996 .996 .996 .996 .996 .996 .996 .996 .996 .996 .996 .996 .996 .996 .996 .996 .996 .996 .996 .996 .996 .996 .996 .996 .996 .996 .996 .996 .996 .996 .996 .996 .996 .996 .996 .996 .996 .996 .996 .996 .996 .996 .996 .996 .996 .996 .996 .996 .996 .996 .996 .996 .996 .996 .996 .996 .996 .996 .996 .996 .996 .996 .996 .996 .996 .996 .996 .996 .996 .996 .996 .996 .996 .996 .996 .996 .996 .996 .996 .996 .996 .996 .996 .996 .996 .996 .996 .996 .996 .996 .996 .996 .996 .996 .996 .996 .996 .996 .996 .996 .996 .996 .996 .996 .996 .996 .996 .996 .996 .996 .996 .996 .996 .996 .996 .996 .996 .996 .996 .996 .996 .996 .996 .996 .996 .996 .996 .996 .996 .996 .996 .996 .996 .996 .996 .996 .996 .996 .996 .996 .996 .996 .996 .996 .996 .996 .996 .996 .996 .996 .996 .996 .996 .996 .996 .996 .996 .996 .996 .996 .996 .996 .996 .996 .996 .996 .996 .996 .996 .996 .996 .996 .996 .996 .996 .996 .996 .996 .996 .996 .996 .996 .996 .996 .996 .996 .996 .996 .996 .996 .996 .996 .996 .996 .996 .996 .996 .996 .996 .996 .996 .996 .996 .996 .996 .996 .996 .996 .996 .996 .996 .996 .996 .996 .996 .996 .996 .996 .996 .996 .996 .996 .996 .996 .996 .996 .996 .996 .996 .996 .996 .996 .996 .996 .996 .996 .996 .996 .																								
1999																								
2000 51-18-0 69 2387 516 725 141 28 37 1033 458 47 26 65 112 319 432 .304 .433 1852 801 86 62 .969 2001 41-22-0 63 2276 486 694 138 11 85 1109 439 38 28 69 79 239 379 .305 .487 1691 719 79 55 .968 2002 54-17-0 71 2535 581 821 157 18 118 18 19 107 1107 26 24 43 35 243 411 .309 .444 1626 755 76 68 .969 2005 43-23-0 66 2343 461 714 137 13 76 1105 420 62 24 34 42 214 411 .305 481 53 <td></td> <td></td> <td></td> <td></td> <td>529</td> <td>686</td> <td></td> <td></td> <td></td> <td></td> <td></td> <td></td> <td></td> <td></td> <td></td> <td>388</td> <td></td> <td></td> <td></td> <td></td> <td></td> <td></td> <td></td> <td></td>					529	686										388								
2001 41-22-0 63 2276 486 694 138 11 85 1109 439 38 28 69 97 239 379 .305 .487 1691 719 79 55 .968 2003 39-20-0 61 2178 408 67 12 12 44 1626 75 76 89 97 2004 39-20-0 65 2308 446 688 149 10 73 1076 402 25 19 40 77 254 442 .298 .466 1741 73 10 6 105 20 50 472 1763 813 84 65 .968 2005 53-16-0 69 2390 485 725 143 20 80 1118 447 50 22 50 107 .293 .450 1717 738 74 57 .971 2007																								
2002 54-17-0 71 2535 581 821 157 18 112 1350 522 26 23 67 91 322 447 .324 .533 1907 826 82 78 .971 2003 39-2c-0 65 2308 446 688 149 10 73 1076 402 25 19 40 77 254 441 .309 .444 1626 755 76 68 .969 2005 43-23-0 66 2343 461 714 137 13 76 1105 420 62 24 34 42 214 411 .305 .472 1763 813 84 65 .968 2005 43-23-0 66 2339 485 725 143 20 80 1148 447 50 22 50 107 259 374 .303 .480 182 447 .32																								
2003 39-22-0 61 2178 408 672 122 5 54 966 375 26 24 43 35 243 411 .309 .444 1626 755 76 68 .969 2004 39-26-0 65 2308 446 688 149 10 73 1076 402 25 19 40 77 254 442 .298 .466 1741 729 98 61 .962 2005 43-23-0 66 2343 461 714 137 13 76 1105 420 62 24 34 42 214 411 .303 .480 1845 734 73 76 66 995 360 56 17 42 62 252 407 .293 .450 1717 738 74 57 .971 2007 41-23-0 64 2210 394 647 110																								
2005 43-23-0 66 2343 461 714 137 13 76 1105 420 62 24 34 42 214 411 .305 .472 1763 813 84 65 .968 2006 53-16-0 69 2390 485 725 143 20 80 1148 447 50 22 50 107 259 374 .303 .480 1845 734 73 66 .972 2007 41-23-0 64 2210 394 647 110 20 66 995 360 56 17 42 62 252 407 .293 .450 1717 738 74 57 97 2009 34-20-0 66 2295 453 687 122 16 65 1036 421 41 32 37 81 312 417 .298 84 1965 588 78		39-22-0																						
2006 53-16-0 69 2390 485 725 143 20 80 1148 447 50 22 50 107 259 374 .303 .480 1845 734 73 66 .972 2007 41-23-0 64 2210 394 647 110 20 66 995 360 56 17 42 62 252 407 .293 .450 1717 738 74 57 .971 2008 31-27-1 59 2029 364 578 107 10 62 891 333 36 20 34 56 246 436 .285 .439 1555 588 78 54 .965 2010 45-25-0 70 2496 600 764 145 15 59 1128 547 19 42 60 106 375 488 336 48 172 10 48																								
2007 41-23-0 64 2210 394 647 110 20 66 995 360 56 17 42 62 252 407 .293 .450 1717 738 74 57 .971 2008 31-27-1 59 2029 364 578 107 10 62 891 333 36 20 34 56 246 436 .285 .439 1555 588 78 54 .965 2010 45-25-0 66 2295 453 687 122 16 65 1036 421 41 32 37 81 312 417 .299 .451 1783 657 84 69 .967 2010 45-25-0 70 2496 600 764 145 15 93 1218 421 41 32 37 81 .460 167 566 70 52 .970																								
2008 31-27-1 59 2029 364 578 107 10 62 891 333 36 20 34 56 246 436 .285 .439 1555 588 78 54 .965 2009 44-22-0 66 2295 453 687 122 16 65 1036 421 41 32 37 81 312 417 .299 .451 1783 657 84 69 .967 2010 45-25-0 70 2496 600 764 145 15 93 1218 547 19 42 60 106 375 488 .306 .488 1878 712 100 81 .967 2011 43-20-0 63 2158 494 687 127 17 48 892 401 46 28 45 106 304 376 .318 .460 167 298 26 </td <td></td>																								
2010 45-25-0 70 2496 600 764 145 15 93 1218 547 19 42 60 106 375 488 .306 .488 1878 712 100 81 .963 2011 43-20-0 63 2158 449 687 127 17 48 992 401 46 28 45 106 304 376 .318 .460 1675 566 70 52 .970 2012 35-28-0 63 2209 357 594 102 15 44 858 326 31 26 52 68 270 399 .269 .388 1726 683 66 62 .973 2014 36-25-0 61 2086 337 572 116 12 28 796 303 27 32 30 89 241 336 .274 .382 1644 611 89 </td <td></td>																								
2011 43-20-0 63 2158 449 687 127 17 48 992 401 46 28 45 106 304 376 .318 .460 1675 566 70 52 .970 2012 35-28-0 63 2209 357 594 102 15 44 858 326 31 26 52 68 270 399 .269 .388 1726 683 66 62 .973 2013 40-22-0 62 2124 340 586 85 15 22 767 298 26 30 35 111 257 387 .276 .361 1689 707 70 55 .972 2014 36-25-0 61 2086 37 572 116 12 28 796 303 27 32 30 89 241 336 .274 .382 .402 1647 600 <td>2009</td> <td>44-22-0</td> <td>66</td> <td>2295</td> <td>453</td> <td>687</td> <td>122</td> <td>16</td> <td>65</td> <td>1036</td> <td>421</td> <td>41</td> <td>32</td> <td>37</td> <td>81</td> <td>312</td> <td>417</td> <td>.299</td> <td>.451</td> <td>1783</td> <td>657</td> <td>84</td> <td>69</td> <td>.967</td>	2009	44-22-0	66	2295	453	687	122	16	65	1036	421	41	32	37	81	312	417	.299	.451	1783	657	84	69	.967
2012 35-28-0 63 2209 357 594 102 15 44 858 326 31 26 52 68 270 399 .269 .388 1726 683 66 62 .973 2013 40-22-0 62 2124 340 586 85 15 22 767 298 26 30 35 111 257 387 .276 .361 1689 707 70 55 .972 2014 36-25-0 61 2086 337 572 116 12 28 796 303 27 32 30 89 241 336 .274 .382 1644 611 89 39 .962 2015 32-29-0 61 2125 386 611 112 13 35 854 343 31 30 45 64 274 439 .288 .402 1647 600 99																								
2013 40-22-0 62 2124 340 586 85 15 22 767 298 26 30 35 111 257 387 .276 .361 1689 707 70 55 .972 2014 36-25-0 61 2086 337 572 116 12 28 796 303 27 32 30 89 241 336 .274 .382 1644 611 89 39 .962 2015 32-29-0 61 2125 386 611 112 13 35 854 343 31 30 45 64 274 439 .288 .402 1647 600 95 38 .950 2017 42-21-0 63 2156 387 609 119 7 73 961 348 32 32 60 50 302 440 .282 .446 1709 619 71																								
2014 36-25-0 61 2086 337 572 116 12 28 796 303 27 32 30 89 241 336 .274 .382 1644 611 89 39 .962 2015 32-29-0 61 2125 386 611 112 13 35 854 343 31 30 45 64 274 439 .288 .402 1647 600 95 38 .959 2016 44-20-0 64 2185 461 597 106 10 75 948 419 27 31 72 58 359 449 .273 .434 1725 646 99 48 .960 2018 47-16-0 63 2166 406 539 95 2 98 932 375 27 22 58 52 350 540 .451 1715 595 60 40																								
2015 32-29-0 61 2125 386 611 112 13 35 854 343 31 30 45 64 274 439 .288 .402 1647 600 95 38 .959 2016 44-20-0 64 2185 461 597 106 10 75 948 419 27 31 72 58 359 449 .273 .434 1725 646 99 48 .960 2017 42-21-0 63 2156 387 609 119 7 73 961 348 32 32 60 50 302 440 .282 .446 1709 619 71 43 .970 2018 47-16-0 63 2066 406 539 95 2 98 932 375 27 22 58 52 350 540 .261 .451 1715 595 60																								
2017 42-21-0 63 2156 387 609 119 7 73 961 348 32 32 60 50 302 440 .282 .446 1709 619 71 43 .970 2018 47-16-0 63 2066 406 539 95 2 98 932 375 27 22 58 52 350 540 .261 .451 1715 595 60 40 .975 2019 35-26-0 61 2132 396 567 116 6 82 941 369 9 24 62 91 287 550 .266 .441 1666 597 65 52 .972 2020^0 14-3-0 17 546 81 144 28 2 10 206 72 5 8 18 26 72 115 .264 .377 466 130 23 8	2015	32-29-0	61	2125	386	611	112	13	35			31	30	45	64	274	439	.288	.402	1647	600		38	.959
2018 47-16-0 63 206e 40e 539 95 2 98 932 375 27 22 58 52 350 540 .261 .451 1715 595 60 40 .975 2019 35-26-0 61 2132 396 567 116 6 82 941 369 9 24 62 91 287 550 .266 .441 1666 597 65 52 .972 2020^{\tag{2}} 14-3-0 17 546 81 144 28 2 10 206 72 5 8 18 26 72 115 .264 .377 468 130 23 8 .968 2021 25-27-0 52 1747 306 449 77 9 67 745 281 22 12 80 34 216 521 .482 1532 536 57 41 <																								
2019 35-26-0 61 2132 396 567 116 6 82 941 369 9 24 62 91 287 550 .266 .441 1666 597 65 52 .972 2020^ 14-3-0 17 546 81 144 28 2 10 206 72 5 8 18 26 72 115 .264 .377 468 130 23 8 .963 2021 25-27-0 52 1747 306 449 77 9 67 745 281 22 12 80 34 216 521 .257 .426 1376 423 60 27 .968 2022 35-23-0 58 2025 440 570 94 6 100 976 403 12 26 62 32 295 559 .281 .482 1532 536 57 41<																								
2020^ 14-3-0 17 546 81 144 28 2 10 206 72 5 8 18 26 72 115 .264 .377 468 130 23 8 .963 2021 25-27-0 52 1747 306 449 77 9 67 745 281 22 12 80 34 216 521 .257 .426 1376 423 60 27 .968 2022 35-23-0 58 2025 440 570 94 6 100 976 403 12 26 62 32 295 559 .281 .482 1532 536 57 41 .973																								
2022 35-23-0 58 2025 440 570 94 6 100 976 403 12 26 62 32 295 559 .281 .482 1532 536 57 41 .973																								
																				1532	536	5/	41	.9/3

^{^ -} season suspended March 12 and later canceled due to a coronavirus (COVID-19) pandemic; Note: Bolded figure denotes Clemson single-season high.

YEARLY PITCHING STATS

Year	W-L-T	Saves	CG	SHO	IP	Н	H/9 IP	R	ER	ERA	S0	SO/9 IP	ВВ	SO/BB
1953	11-6-0		7	3	149.0	93	5.62	79	39	2.36	159	9.60	77	2.06
1954 1955	7-11-0		14 9	3 0	207.0 160.0	183	7.96	112	67	2.91	178 113	7.96 6.62	83 75	2.14
1956	4-14-0		8	0	163.0	182	10.05	94	94	5.20	97	5.36	113	0.86
1957	6-12-0		9	1	155.0	157	9.12	91	75	4.35	91	5.28	58	1.57
1958	22-8-0		13	0	265.0	255	8.66	146	109	3.69	223	7.57	130	1.72
1959 1960	24-8-0 11-10-1		9 4	2	286.2 194.0	195 196	6.12 9.14	111 118	76 85	2.39 3.94	276 116	8.67 5.38	122 84	2.26 1.38
1961	12-11-0		10	1	194.0	187	8.76	134	100	4.68	129	6.04	126	1.02
1962	17-8-0		10	1	215.0	220	9.21	143	111	4.65	140	5.86	123	1.14
1963	15-9-0		5	0	231.1	226	8.79	161	113	4.40	181	7.04	138	1.31
1964	13-13-0		11	1	230.2	222	8.66	144	98	3.82	159	6.20	109	1.46
1965 1966	18-10- 2 20-7- 2		11 5	2	257.0 254.2	220 216	7.70 7.63	125 142	88 107	3.08	238	8.33 7.17	131 157	1.82
1967	29-9-0		8	7	335.0	244	6.56	103	78	2.16	268	7.17	135	1.29
1968	27-14-0		15	6	325.1	258	6.34	140	89	2.46	238	6.58	131	1.82
1969	27-12- 2		14	2	368.0	332	8.12	232	176	4.30	293	7.17	227	1.29
1970	36-12-0		17	5	381.2	297	7.00	161	120	2.83	288	6.79	197	1.46
1971	27-14-0		12	4	356.0	295	7.46	154	117	2.96	307	7.76	142	2.16
1972 1973	19-14-0 24-16-0	8	12	<u>8</u>	275.2 329.0	230 262	7.51 7.17	114 167	89 126	2.91 3.45	184 242	6.00	126 168	1.46
1974	23-15-0	4	12	5	339.1	293	7.77	156	111	2.94	183	4.85	166	1.10
1975	33-10-0	13	14	4	365.0	277	6.83	133	100	2.47	253	6.24	183	1.38
1976	36-15-0	9	27	7	464.2	401	7.77	213	163	3.16	303	5.87	177	1.71
1977	42-10-0	13	19	11	446.2	409	8.24	209	166	3.34	309	6.23	210	1.47
1978 1979	39-14-0 40-15-0	10 10	20 14	5 5	433.1 471.2	405 437	8.41 8.34	215 255	166 184	3.45 3.51	307 353	6.38	166 203	1.85
1980	38-21-0	12	15	9	513.1	442	7.75	254	197	3.45	340	5.96	219	1.55
1981	34-24-0	9	15	4	516.2	537	9.35	328	265	4.62	255	4.44	237	1.08
1982	37-22-0	10	16	5	519.2	530	9.18	281	220	3.81	284	4.92	219	1.30
1983	30-20-1	11	4	5	440.0	387	7.92	223	170	3.48	251	5.13	221	1.14
1984	38-17-0	9	14	6	475.0	418	7.92	209	158	2.99	289	5.48	192	1.51
1985 1986	36- 30 -1 42-21-0	10 12	18	4 1	567.2 565.1	639 568	10.13 9.04	426 374	329 300	5.18 4.78	337 299	5.34 4.76	317 317	1.06 0.94
1987	54-14-1	16	17	6	589.2	570	8.67	315	248	3.79	399	6.09	290	1.38
1988	54-14-0	19	12	3	598.1	545	8.20	307	246	3.70	489	7.36	261	1.87
1989	50-20-0	17	12	6	625.0	531	7.65	293	224	3.22	626	9.01	297	2.11
1990	43-23-0	10	11	4	569.0	537	8.49	320	260	4.11	480	7.59	267	1.80
1991 1992	60 -10-0 50-14-0	12 14	9	8	615.2 567.1	577 484	7.68	313 222	251 180	3.67 2.86	480 463	7.01 7.34	262 221	1.83 2.10
1993	45-20-0	15	4	1	574.1	603	9.45	332	265	4.15	450	7.05	223	2.02
1994	57-18-0	18	3	3	689.0	649	8.48	346	265	3.46	626	8.18	249	2.51
1995	54-14-0	17	4	8	610.0	504	7.43	287	219	3.23	591	8.72	242	2.44
1996	51-17-0	10	12	10	615.2	494	7.22	254	207	3.03	663	9.69	210	3.16
1997 1998	41-23-0 43-16-0	12 12	5 2	3	568.1 531.0	701 501	11.10 8.49	475 302	401 252	6.35 4.27	474 465	7.51 7.88	295 222	2.09
1999	42-27-0	9	1	1	614.1	726	10.64	480	397	5.82	538	7.88	318	1.69
2000	51-18-0	21	3	6	617.1	618	9.01	323	274	3.99	438	6.39	257	1.70
2001	41-22-0	10	3	5	563.2	584	9.34	319	259	4.14	482	7.71	212	2.27
2002	54-17-0	26	1	4	635.2	652	9.23	350	296	4.19	520	7.36	236	2.20
2003	39-22-0 39-26-0	11 15	1	<u>5</u> 3	542.0 580.1	567 592	9.42 9.18	325 330	255 283	4.23 4.39	410 525	6.81 8.14	210	1.95 2.38
2004	43-23-0	9	6	4	587.2	608	9.31	298	257	3.94	500	7.66	223	2.24
2006	53-16-0	17	2	6	615.0	558	8.17	277	223	3.26	550	8.05	211	2.61
2007	41-23-0	12	1	4	572.1	575	9.04	292	237	3.73	525	8.26	229	2.29
2008	31-27-1	12	2	2	518.1	593	10.30	341	274	4.76	441	7.66	178	2.48
2009	44-22-0 45-25-0	13 14	1	2	594.1 626.0	569 684	9.83	279 385	243 326	3.68 4.69	548 486	8.30 6.99	203	2.70
2010	43-20-0	16	1	7	558.1	496	8.00	247	206	3.32	486	7.83	183	2.11
2012	35-28-0	13	0	1	575.1	588	9.20	289	249	3.90	460	7.20	248	1.85
2013	40-22-0	15	1	8	563.0	560	8.95	259	201	3.21	407	6.51	202	2.01
2014	36-25-0	13	4	4	548.0	502	8.24	285	240	3.94	496	8.15	237	2.09
2015 2016	32-29-0 44-20-0	11 11	2	3	549.0 575.0	536 599	8.79 9.38	303 344	247 283	4.05 4.43	497 468	7.33	200 216	2.49
2016	42-21-0	11	3	9	569.2	563	8.89	276	283	3.59	562	8.88	143	3.93
2018	47-16-0	21	0	2	571.2	514	8.09	264	232	3.65	520	8.19	236	2.20
2019	35-26-0	15	0	1	555.1	516	8.36	319	276	4.47	521	8.44	235	2.22
2020^	14-3-0	5	0	4	156.0	122	8.04	51	45	2.60	188	10.85	72	2.61
2021	25-27-0	9 12	0	3	458.2	481 503	9.44	295 320	255 276	5.00 4.86	499 515	9.79 9.08	179 240	2.79
2022 ^ - season	35-23-0				510.2		8.86					9.08 season best for ra		2.15

^{^ -} season suspended March 12 and later canceled due to a coronavirus (COVID-19) pandemic; Note: Bolded figure denotes Clemson single-season high (single-season best for ratios).



SEASON BESTS

	BATTING								
	GAMES								
Rk	Player	Year	G						
1.	Seth Brizek	1994	75						
	Mike Hampton	1994	75						
	Shane Monahan	1994	75						
4.	David Miller	1994	71						
	Andy Monin	1994	71						
	Khalil Greene	2002	71						
	Michael Johnson	2002	71						
8.	Kyle Frank	2002	70						
	Jeff Schaus	2010	70						
١٥.	Steve Baucom	1987	69						
	Mike Couture	1989	69						
	Henry Threadgill	1989	69						
	Eric Macrina	1991	69						
	Khalil Greene	1999	69						
	Jason Harris	1999	69						
	Henrí Stanley	1999	69						
	Patrick Boyd	2000	69						
	Khalil Greene	2000	69						
	Casey Stone	2000	69						
	Adrian Casanova	2006	69						
	Tyler Colvin	2006	69						
	Andy D'Alessio	2006	69						
	Herman Demmink	2006	69						
	Mike Freeman	2010	69						
	Brad Miller	2010	69						

	AT-BATS		
Rk Player	Year	G	AB
1. Shane Monahan	1994	75	330
2. Mike Freeman	2010	69	299
3. Chuck Baldwin	1986	63	289
4. David Miller	1994	71	288
5. Seth Brizek	1994	75	287
Mike Hampton	1994	75	287
7. Khalil Greene	2002	71	285
8. Jerry Brooks	1988	68	284
Kyle Frank	2002	70	284
Jeff Schaus	2010	70	284

		HITS		
Rk	Player	Year	G	Hits
1.	Shane Monahan	1994	75	137
2.	Khalil Greene	2002	71	134
3.	Mike Hampton	1994	75	109
4.	Chuck Baldwin	1986	63	107
5.	Jerry Brooks	1988	68	106
	Shane Monahan	1995	67	106
7.	Gary Burnham	1997	64	104
8.	David Miller	1995	68	103
	Casey Stone	2001	62	103
10.	Brian Kowitz	1990	66	102

MULTIPLE-HIT GAMES

RK Player	Year	G	MHG
1. Shane Monahan	1994	75	46
2. Khalil Greene	2002	71	42

	Chuck Baldwin	1986	63	37
	4. Mike Hampton	1994	75	34
	David Miller	1995	68	34
	6. Shane Monahan	1995	68	33
	7. Khalil Greene	1999	69	31
	8. Jerry Brooks	1988	68	30
	Mike Milchin	1988	68	30
	Brian Kowitz	1990	66	30
	Gary Burnham	1997	64	30
	Patrick Boyd	1999	62	30
_	Casey Stone	2001	60	30

		SINGLES		
Rk	Player	Year	G	1B
1.	Shane Monahan	1994	75	94
2.	Casey Stone	2000	69	82
	Casey Stone	2001	60	82
4.	Mike Hampton	1994	75	73
	Khalil Greene	2002	71	73
6.	David Miller	1994	71	72
	Eric DeMoura	1997	63	72
8.	Brian Kowitz	1990	66	71
	Brad Chalk	2006	68	71
10.	David Miller	1995	68	70
	Kyle Frank	2002	70	70

	DOUBLES		
Rk Player	Year	G	2B
 Khalil Greene 	2002	71	33
2. Kurt Bultmann	1997	60	31
3. Taylor Harbin	2005	66	28
4. Gary Burnham	1995	66	27
Billy McMillon	1991	65	26
6. Gary Burnham	1996	68	24
Khalil Greene	2000	69	24
Mike Freeman	2010	69	24
9. Chuck Baldwin	1986	63	23
Kevin Northrup	1992	64	23
Shane Monahan	1994	75	23
Gary Burnham	1997	64	23
Kurt Bultmann	1999	68	23

	TRIPLES		
Rk Player	Year	G	3B
1. Bill Spiers	1987	64	11
2. David Miller	1995	68	10
3. Kevin Northrup	1991	67	9
Shane Monahan	1994	75	9
5. Don Russell	1969	46	8
Dave Caldwell	1976	50	8
Shawn Satterfield	1992	55	8
Thomas Brittle	2012	58	8
9. Rusty Adkins	1967	38	7
Shane Monahan	1993	65	7
Ryan Riley	2000	55	7

	HOME RUNS					
Rk	Player	Year	G	HR		
1.	Khalil Greene	2002	71	27		
	Max Wagner	2022	58	27		

HITTING STREAKS									
Rk Player	HS	Avg	AB	R	н	RBI	Streak Start		Streak End
 Rusty Adkins 	41	.438	169	49	74	28	4-10-1965	to	5-17-1966
2. Brian Kowitz	37	.430	142	45	61	43	5-27-1989	to	4-10-1990
3. Khalil Greene	34	.519	135	48	70	48	4-16-2002	to	6-14-2002
4. Kyle Wilkie	29	.419	117	25	49	25	(1)4-14-2018	to	6-3-2018
5. Tyler Colvin	26	.435	115	27	50	36	4-22-2006	to	6-16-2006
Seth Beer	26	.452	93	29	42	37	2-20-2016	to	4-8-2016
7. Will Lamb	25	.379	95	16	36	17	3-27-2011	to	(1)5-14-2011
8. Chuck Baldwin	24	.436	101	31	44	30	4-17-1987	to	5-21-1987
Doug Hogan	24	.394	99	14	39	25	5-11-2007	to	3-8-2008
10. Mike Milchin	22	.371	89	14	33	19	4-17-1988	to	5-26-1988
Tim Rigsby	22	.380	97	26	37	27	4-11-1990	to	5-19-1990
Shane Monahan	22	.534	88	35	47	31	5-28-1994	to	3-19-1995
Jerome Robinson	22	.425	80	17	34	23	3-8-1996	to	4-7-1996
Matthew LeCroy	22	.420	81	19	34	26	5-25-1996	to	3-8-1997
David Slevin	22	.371	97	16	36	20	4-20-2003	to	5-31-2003
Brad McCann	22	.410	100	17	41	21	4-25-2003	to	2-28-2004
Thomas Brittle	22	.381	105	23	40	27	4-3-2012	to	5-8-2012
18. Jeff Miller	21	.353	85	21	30	19	5-9-1991	to	2-29-1992
19. Jerry Brooks	20	.341	82	22	28	20	3-24-1988	to	5-19-1988
Khalil Greene	20	.458	83	20	38	25	4-21-2000	to	5-26-2000
Michael Johnson	20	.436	78	23	34	34	3-1-2002	to	3-30-2002
Brad Miller	20	.410	83	25	34	22	5-11-2010	to	6-25-2010
Reed Rohlman	20	.513	78	17	40	19	3-26-2017	to	4-28-2017

Jeff Baker	2002	68	25
Michael Johnson	2002	71	25
Kris Harvey	2005	65	25
6. Eric Macrina	1991	69	24
Matthew LeCroy	1997	64	24
8. Jeff Baker	2001	60	23
Andy D'Alessio	2006	69	23
10. Seth Beer	2018	63	22

HOME R	RUNS PE	R AT-BAT
--------	---------	----------

Rk	Player	Year	AB	HR	Ratio
1.	Max Wagner	2022	203	27	1/7.5
2.	Doug Kingsmore	1954	89	10	1/8.9
3.	George Sutton	1965	106	11	1/9.6
4.	Matthew LeCroy	1997	237	24	1/9.9
5.	Kris Harvey	2005	249	25	1/10.0
6.	Jeff Baker	2001	233	23	1/10.1
7.	Seth Beer	2018	226	22	1/10.3
8.	Eric Macrina	1990	189	18	1/10.5
9.	Michael Johnson	2002	263	25	1/10.5
10.	Khalil Greene	2002	285	27	1/10.6

Note: Minimum 10 home runs.

EXTRA BASE HITS

Rk Player	Year	G	EBH
1. Khalil Greene	2002	71	61
2. Kurt Bultmann	1997	60	48
Michael Johnson	2002	71	45
4. Jim McCollom	1985	64	44
5. Eric Macrina	1991	69	43
Shane Monahan	1994	75	43
Max Wagner	2022	58	43
8. Taylor Harbin	2005	66	42
9. Keith Williams	1993	65	41
10. Chuck Baldwin	1986	63	40
Billy McMillon	1991	65	40
Gary Burnham	1997	64	40
Patrick Boyd	1999	62	40
Tyler Colvin	2006	69	40

		RBI
Rk	Player	Ye
1	Missill Ossesses	200

1. Khalil Greene	2002	71	91
2. Jeff Baker	2002	68	87
Jeff Schaus	2010	70	87
4. Andy D'Alessio	2006	69	85
5. Eric Macrina	1991	69	84
6. Gary Burnham	1997	64	82
7. Michael Johnson	2002	71	81
8. Jerry Brooks	1988	68	80
9. Keith Williams	1993	65	79
Matthew LeCrov	1997	64	79

RBI

BATTING AVERAGE

Rk Player	Year	AB	Hits	Avg.
1. Dude Buchanan	1941	68	33	.485
2. Khalil Greene	2002	285	134	.470
3. Homer Coker	1943	52	24	.462
4. Rusty Adkins	1965	126	56	.444
5. Johnny Jones	1962	82	36	.439
6. Hank Sullivan	1943	63	27	.429
7. Wyman Morris	1953	64	27	.422
8. Denny Walling	1975	140	59	.421
9. Shane Monahan	1994	330	137	.415

Note: Minimum 50 at-bats.

SLUGGING PERCENTAGE

Rk Player	Year	AB	TB	SIg %
1. Khalil Greene	2002	285	250	.877
2. Max Wagner	2022	203	173	.852
3. Dude Buchanan	1941	68	55	.809
4. Denny Walling	1975	140	113	.807
5. Joey Taylor	1962	64	49	.766
6. Homer Coker	1943	52	39	.750
7. Michael Johnson	2002	263	197	.749
8. Jim McCollom	1985	251	188	.749
9. Doug Kingsmore	1954	89	66	.742
10. Jeff Baker	2001	233	172	.738

Note: Minimum 50 at-bats.

TOTAL BASES

IOIAL BAGES					
	Rk	Player	Year	G	TE
	1.	Khalil Greene	2002	71	250
	2.	Shane Monahan	1994	75	21
	3.	Michael Johnson	2002	71	197
	4.	Jim McCollom	1985	64	188
	5.	Chuck Baldwin	1986	63	180
	6.	Jerry Brooks	1988	68	179
		Eric Macrina	1991	69	179

SEASON BESTS

CYCLES

CLEMSON

- Fred Knoebel at South Carolina on May 5, 1950. Walk in 1st, triple in 2nd, single in 4th, home run in 5th, double in 7th, hit-by-pitch in 8th. Clemson won 14-5.
- Steve Tucker at Georgia Tech on Apr. 22, 1975. Double in 1st, on by error in 2nd, triple in 4th, home run in 6th, single in 7th, single in 9th. Clemson won 18-3.
- Keith Williams at Furman on Apr. 20, 1993. Home run in 1st, double in 3rd, single in 6th, triple in 9th. Clemson won 17-2
- Shane Monahan at Hawaii Hilo on Mar. 19, 1994. Triple in 1st, single in 2nd, home run in 6th, double in 8th, single in 9th. Clemson won 13-5.
- Gary Burnham at UT Arlington on Feb. 18, 1995. Double in 1st, triple in 3rd, walk in 5th, strikeout in 6th, homer in 7th, single in 9th. Clemson won 18-0.

OPPONENTS

- Dick Steed of Georgia Tech in Atlanta, Ga. on Apr. 13, 1971. Triple in 1st, double in 2nd, strikeout in 4th, home run in 6th, single in 8th. Georgia Tech won 8-4.
- Chris Pittaro of North Carolina in Chapel Hill, N.C. on Mar. 21, 1981. Double in 1st, single in 2nd, home run in 3rd, triple in 6th, groundout to second base in 7th. North Carolina won 10-7.

8. Jeff Baker	2002	68	177
9. Keith Williams	1993	65	176
Gary Burnham	1997	64	176

	RUNS		
Rk Player	Year	G	Runs
1. Shane Monahan	1994	75	97
2. Bert Heffernan	1988	68	93
Khalil Greene	2002	71	93
4. Brian Kowitz	1990	66	87
5. Henrí Stanley	1999	69	85
Kyle Parker	2010	67	85
7. Mike Hampton	1994	75	84
8. Gary Burnham	1997	64	83
9. Shane Monahan	1995	67	82
10. Jim Crowley	1991	68	79
David Miller	1995	68	79

STOLEN BASES

Rk	Player	Year	G	SB
1.	Henry Threadgill	1989	69	47
	Kevin Northrup	1992	64	47
3.	Mike Hampton	1994	75	39
4.	Bill Spiers	1986	62	35
5.	Randy Mazey	1988	66	34
	Mike Couture	1989	69	34
	Brian Kowitz	1990	66	34
8.	Mike Couture	1988	62	32
	Henry Threadgill	1988	66	32
10.	Billy Weems	1980	59	30
	Brooks Shumake	1983	50	30
	Sam Hall	2019	61	30

SACRIFICE BUNTS

Rk Player	Year	G	Sac.	
 Brad Chalk 	2006	68	21	
2. Brad Chalk	2005	64	15	
3. Casey Stone	2000	69	14	
4. J.D. Burgess	2007	55	13	
Adrian Casanova	2005	66	12	
6. Steve Pyzik	2001	52	11	
7. Jason Stolz	2011	63	10	
8. Doug Livingston	1995	68	9	
Ryan Riley	2001	62	9	
Adrian Casanova	2006	69	9	

SACRIFICE FLIES

Rk Player	Year	G	SF
1. Keith Williams	1993	65	11
2. Jim McCollom	1985	64	9
Matthew LeCroy	1996	67	9
4. Chuck Baldwin	1986	63	8
Mike Milchin	1988	66	8
Jim Crowley	1991	68	8
Keith Williams	1992	62	8
Garrett Boulware	2014	61	8
Steven Duggar	2015	61	8

HIT-BY-PITCH

КK	Player	Year	G	HBP
1.	Khalil Greene	2001	63	21
2.	Kier Meredith	2021	47	19
3.	Mike Hampton	1994	75	17
	Gary Burnham	1995	66	17
5.	Khalil Greene	2000	69	15
	Seth Beer	2016	62	15
7.	Mike Couture	1988	62	14
	Seth Beer	2017	63	14
9.	Reed Rohlman	2017	62	13
	Seth Beer	2018	63	13

WALKS

Rk Player	Year	G	BB
1. Jason Harris	1999	69	64
Henrí Stanley	1999	69	64
Seth Beer	2017	63	64
4. Michael Johnson	2003	58	63
Richie Shaffer	2012	63	63
Bert Heffernan	1988	68	62
Seth Beer	2016	62	62
8. Gary Burnham	1996	68	61
9. Kyle Parker	2010	67	56
10. Bert Heffernan	1986	61	55
Mike Couture	1989	69	55

WALKS PER AT-BAT

Rk Player	Year	AB/BB	Ratio
1. Brian Ellis	1998	123/42	1/2.93
2. Michael Johnson	2003	198/63	1/3.14
3. Doug Hoffman	1959	105/33	1/3.18
4. Kurt Seibert	1976	160/50	1/3.20
5. Seth Beer	2016	203/62	1/3.27
6. Chris Epps	2008	101/30	1/3.37
7. Steve Nilsson	1978	160/47	1/3.40
8. Seth Beer	2017	218/64	1/3.41
9. Johnny Severs	1971	153/44	1/3.48
10. Gary Burnham	1996	223/61	1/3.66
Note: Minimum 100 at-bats.		-	

STRIKEOUTS PER AT-BAT

Rk Player	Year	AB/K	Ratio
1. Rusty Adkins	1965	126/0	0/126.0
2. Casey Stone	2001	263/9	1/29.2
3. Randy Bray	1969	167/6	1/27.8
4. Neil Simons	1980	274/10	1/27.4
5. Ellis Dantzler	1966	108/4	1/27.0
6. Jimmy Key	1980	103/4	1/25.8
7. Pete Ayoub	1963	102/4	1/25.5
8. Billy Weems	1980	229/10	1/22.9
9. Greg Guin	1981	204/9	1/22.7
10. Elmo Lam	1963	103/5	1/20.6
Note: Minimum 100 at-bats.			

PITCHING APPEARANCES

Rk Player	Year	App.
Scott Winchester	1995	33
Nick Glaser	2000	33
Daniel Moskos	2006	33
Alex Frederick	2010	33
5. Aaron Jersild	1992	32
6. Stephen Clyne	2007	31
Jackson Lindley	2022	31
8. Andy Taulbee	1993	30

2008

2019

30

30

STARTS

Matt Vaughn

Carson Spiers

Rk Player	Year	Starts
1. Brian Barnes	1988	19
Brian Barnes	1989	19
Jason Dawsey	1995	19
Kris Benson	1996	19
Ryan Mottl	2000	19
Steve Reba	2002	19
Casey Harman	2010	19
8. Andy Taulbee	1994	18
Matt Henrie	2002	18
Jason Berken	2006	18
Stephen Faris	2006	18
David Kopp	2007	18
Scott Weismann	2010	18

RELIEF APPEARANCES

Rk Playe	er	Year	r RA
1. Scot	t Winchester	1995	33
Nick	Glaser	2000	33
Dani	el Moskos	2006	33
4. Aaro	n Jersild	1992	32
Alex	Frederick	2010	32
6. Step	hen Clyne	2007	31
Jack	son Lindley	2022	31
8. Carso	on Spiers	2019	30
9. Matt	Vaughn	2008	3 29
Carso	on Spiers	2018	3 29

COMPLETE GAMES

Rk Player	Year	CG
1. Chuck Porter	1976	11
2. Billy O'Dell	1954	9
George Stone	1985	9
Brian Barnes	1989	9
5. Harold Stowe	1958	8
Rusty Gerhardt	1970	8
Ron Musselman	1977	8
8. Dave Van Volkenburg	1969	7
Steve Cline	1974	7
Jeff Gilbert	1981	7
Jimmy Key	1982	7
Kris Benson	1996	7

SHUTOUTS

Rk Player	Year	SHO
1. Ron Musselman	1976	4
Kris Benson	1996	4
3. Billy O'Dell	1954	3
Lindsay Graham	1972	3
Chuck Porter	1976	3
Tommy Qualters	1977	3
Tim Parker	1990	3

WINS

Rk	Player	Year	Wins
1.	Brian Barnes	1989	16
2.	Harold Stowe	1958	14
	Jason Angel	1991	14
	Kris Benson	1996	14
5.	Brian Barnes	1988	13
	Matt Henrie	2002	13
	Steve Reba	2002	13
8.	Chuck Porter	1976	1.2
	Ron Musselman	1977	12
	Brian Barnes	1987	12
	Chad Phillips	1993	1.2
	Andy Taulbee	1994	12
	Steve Reba	2001	12
14.	Rusty Gerhardt	1971	11
	Scott Miller	1992	11
	Jason Dawsey	1995	11
17.	Mike Sullivan	1979	10
	Andy Taulbee	1993	10
	Billy Koch	1996	10
	Ken Vining	1996	10
	Ryan Mottl	1997	10
	Ryan Mottl	2000	10
	Daniel Gossett	2013	10
	Matthew Crownover	2015	10
	Pat Krall	2016	10

WINNING PERCENTAGE

Rk I	Player	Year	W-L	Win %
1. (Chuck Porter	1976	12-0	100.0
	Mike Kimbrell	1991	11-0	100.0
	Mike Sullivan	1979	10-0	100.0
	Jarrod Schmidt	2000	9-0	100.0
	Josh Cribb	2006	9-0	100.0
	Aaron Jersild	1991	8-0	100.0
	Mike Holtz	1992	8-0	100.0
	Len Bradley	1979	7-0	100.0
	Tommy Qualters	1977	6-0	100.0
	Kris Harvey	2004	6-0	100.0
	P.J. Zocchi	2006	6-0	100.0
	Jackson Lindley	2022	6-0	100.0
	Phillip Lowery	1987	5-0	100.0
	Doug Marchal	1987	5-0	100.0
	Jeff Sauve	1995	5-0	100.0
	D.J. Mitchell	2007	5-0	100.0
17. \$	Scott Miller	1992	11-1	91.7
18. I	Bill Parmer	1967	9-1	90.0
	Tyler Jackson	2017	9-1	90.0
N	A41 1 C 1 1 1 1			

Note: Minimum five decisions.

SEASON BESTS

INNINGS PITCHED

Rk Player	Year	IP
1. Kris Benson	1996	156.0
2. Brian Barnes	1989	146.0
3. Brian Barnes	1988	137.2
4. Jason Dawsey	1995	129.1
5. George Stone	1985	127.1
6. Harold Stowe	1958	126.2
7. Casey Harman	2010	121.0
8. Brian Barnes	1987	120.2
9. Chuck Porter	1976	119.0
10. Ron Musselman	1977	117.1

	ERA			
Rk Player	Year	IP	ER	ERA
Scott Winchester	1995	45.2	3	0.59
2. Billy O'Dell	1954	91.1	8	0.79
3. Joe Landrum	1946	104.0	12	1.04
Scott Clackum	1998	40.2	5	1.11
5. Jay Bevis	1970	40.1	5	1.12
Bill Parmer	1967	71.0	9	1.14
7. Brian Snyder	1977	60.1	8	1.19
8. Mike Holtz	1992	57.1	8	1.26
9. Jerome Santivasci	1989	66.0	10	1.36
10. Billy O'Dell	1953	72.1	11	1.37

Note: Minimum 40 innings pitched.

STRIKEOUTS

Rk	Player	Year	K
1.	Brian Barnes	1989	208

Kris Benson	1996	204
3. Billy Koch	1996	152
4. Brian Barnes	1988	140
5. Ken Vining	1996	135
6. Jason Dawsey	1995	133
7. Harold Stowe	1958	126
8. Harold Stowe	1959	117
9. Charlie Barnes	2017	113
10 Brian Barnes	1987	112

STRIKEOUTS PER NINE INNINGS PITCHED

RK	Player	Year	K	IP	K/9 IP
1.	Billy O'Dell	1953	108	72.1	13.44
2.	Billy O'Dell	1952	81	56.0	13.02
3.	Brian Barnes	1989	208	146.0	12.82
4.	Spencer Strider	2018	70	51.0	12.35
5.	Billy Koch	1996	152	111.2	12.25
6.	Patrick Hogan	2004	60	44.2	12.09
7.	Mack Anglin	2021	75	56.1	11.98
8.	Kris Benson	1996	204	156.0	11.77
9.	Billy Koch	1995	111	87.0	11.48
10.	Mike Milchin	1989	54	42.2	11.39
B. 1	- M:: 40 :	Control of the format			

Note: Minimum 40 innings pitched.

STRIKEOUT-TO-WALK RATIO

Rk Player	Year	K	BB	K/BB
1. Mat Clark	2021	38	1	38.00
2. Nick Hoffmann	2021	40	5	8.00
3. Kris Benson	1996	204	27	7.56
4. Alex Eubanks	2017	104	15	6.93

	NO-HIT	TFRS	
	NO IIII	ILINO	
Date	Pitcher(s)	Opponent	Score
4-15-1913	Doc Ezell	Erskine	5-0
4-29-1916	Elmer Long	at VMI	2-0
4-17-1924	Lefty Smith	South Carolina	6-0
3-29-1946	Joe Landrum	Erskine	6-0
5-8-1953	Billy O'Dell	at South Carolina	2-0
5-6-1967	Nelson Gibson	at Georgia Tech	3-0
	Charlie Watson		
4-17-1971	Dave Van Volkenburg	# Florida State(1)	11-0
3-16-1973	Lindsay Graham	^ Maryland	3-0
4-17-1976	Ron Musselman	Virginia	9-0
3-17-1977	Brian Snyder	at UNCW	8-0
3-10-1980	Mike Brown	*# UNCW(1)	2-0
3-5-1982	Jeff Gilbert	Western Carolina	5-0
3-6-1984	Scott Parrish	# The Citadel(2)	6-0
3-18-2009	Justin Sarratt	USC Upstate	14-0
	Scott Weismann		
	Kyle Deese		
	Tomas Cruz		
	Matt Vaughn		
* - perfect game; # - seven-inning game; ^ - eight-inning			
game; Note:	Home games in bo	ld.	

5. Tyler Jackson	2017	68	10	6.80
6. Keyshawn Askew	2021	69	11	6.27
	0045		4.0	

7.	Zack Erwin	2015	92	16	5.75
8.	Casey Harman	2009	89	16	5.56
9.	Joe Landrum	1947	98	18	5.44
10.	Phillip Lowery	1987	37	7	5.29
	Ionathan Mever	2013	37	7	5 29

Note: Minimum 40 innings pitched.

HITS PER NINE INNINGS PITCHED

Player	Year	Hits	IP	H/9 IP
Billy O'Dell	1953	25	72.1	3.11
Jay Bevis	1970	17	40.1	3.79
Rusty Gerhardt	1970	47	100.1	4.22
Scott Winchester	1995	23	45.2	4.53
Carson Spiers	2018	22	43.1	4.57
Scott Clackum	1998	21	40.2	4.65
Steve Cline	1973	35	59.1	5.31
Brian Snyder	1977	36	60.1	5.37
Brian Barnes	1989	89	146.0	5.49
Billy O'Dell	1954	56	91.1	5.52
	Billy O'Dell Jay Bevis Rusty Gerhardt Scott Winchester Carson Spiers Scott Clackum Steve Cline Brian Snyder Brian Barnes	Billy O'Dell 1953 Jay Bevis 1970 Rusty Gerhardt 1970 Scott Winchester 1995 Carson Spiers 2018 Scott Clackum 1998 Steve Cline 1973 Brian Snyder 1977 Brian Barnes 1989	Billy O'Dell 1953 25 Jay Bevis 1970 17 Rusty Gerhardt 1970 47 Scott Winchester 1995 23 Carson Spiers 2018 22 Scott Clackum 1998 21 Steve Cline 1973 35 Brian Snyder 1977 36 Brian Barnes 1989 89	Billy O'Dell 1953 25 72.1 Jay Bevis 1970 17 40.1 Rusty Gerhardt 1970 47 100.1 Scott Winchester 1995 23 45.2 Carson Spiers 2018 22 43.1 Scott Clackum 1998 21 40.2 Steve Cline 1973 35 59.1 Brian Snyder 1977 36 60.1 Brian Barnes 1989 89 146.0

Note: Minimum 40 innings pitched.

WALKS PER NINE INNINGS PITCHED

Rk Player	Year	BB	IP	BB/9 IP
1. Mat Clark	2021	1	40.0	0.23
2. Nick Hoffmann	2021	5	49.1	0.91
Tyler Jackson	2017	10	83.1	1.08
4. Phillip Lowery	1987	7	53.2	1.17
5. Justin Sarratt	2008	6	45.2	1.18
6. Alex Eubanks	2017	15	105.2	1.28
7. Jonathan Meyer	2013	7	46.2	1.35
Zack Erwin	2015	16	106.2	1.35
9. Jimmy Roller	1960	11	71.2	1.38
10. Kris Benson	1996	27	156.0	1.56

Note: Minimum 40 innings pitched.

SAVES

Rk Player	Year	Saves
1. Nick Glaser	2000	15
2. Scott Winchester	1995	14
3. Matt Vaughn	2008	11
Ryley Gilliam	2018	11
Carson Spiers	2019	11
6. Scott Winchester	1993	10
Scott Winchester	1994	10
Patrick Hogan	2004	10
Daniel Moskos	2006	10
10. Scott Clackum	1998	9

BATTERS FACED

Rk	Player	Year	BF
1.	Kris Benson	1996	606
2.	Brian Barnes	1989	602
3.	Brian Barnes	1988	598
4.	George Stone	1984	569
5.	Jason Dawsey	1995	529
6.	Brian Barnes	1987	523
7.	Casey Harman	2010	518
8.	Andy Taulbee	1994	489
9.	Jimmy Key	1982	485
10.	Ron Musselman	1977	483



BATTING

BATTING AVERAGE			
Year	Player, Pos.	- BA	
1939	Ed Irick, 3B	.358	
1940	Francis Coakley, OF	.391	
1941 1942	Dude Buchanan, 1B Charlie Mimms, 3B	. 485	
1943	Homer Coker, OF	.462	
1944	No Team		
1945	H.H. Tyler, 2B	.282	
1946	Dewey Quinn, 3B	.365	
1947 1948	Lynwood McMakin, 2B Frank Gillespie, 3B	.348	
1949	Ken Culberson, SS	.355	
1950	Doug Angley, OF	.381	
1951	Ray Mathews, OF	.375	
1952 1953	Fred Knoebel, OF Wyman Morris, 3B	.366	
1954	Doug Kingsmore, OF	.371	
1955	Lonnie Shealy, 2B	.357	
1956	Don Shealy, OF/P	.348	
1957 1958	Don Shealy, OF/P Bailey Hendley, OF/P	.313	
1959	Ty Cline, OF/P	.326	
1960	Bailey Hendley, OF/P	.364	
1961	Pete Ayoub, 2B	.349	
1962 1963	Johnny Jones, OF Mike Bohonak, OF	.439	
1963	Stan Ayers, C	.316	
1965	Rusty Adkins, OF	*.444	
1966	Ellis Dantzler, 1B	.380	
1967	Garry Helms, SS	.372	
1968 1969	Randy Bray, SS Calvin Weeks, 2B/OF	.329	
1970	Randy Bray, SS	.285	
1971	Craig White, OF	.380	
1972	Lin Hamilton, C	.318	
1973	Craig White, OF	.336	
1974 1975	Lin Hamilton, C Denny Walling, OF	.346 *.421	
1976	Steve Tucker, OF	.350	
1977	Neil Simons, OF	.376	
1978	Billy Weems, OF	.333	
1979 1980	Neil Simons, OF Tim Teufel, 2B	.355	
1981	Greg Guin, 1B	.387	
1982	Jimmy Key, P/OF	.359	
1983	Bob Paulling, 1B	.407	
1984 1985	Chuck Baldwin, 2B Jim McCollom, 1B	.356	
1986	Chuck Baldwin, 1B	.370	
1987	Mark Biegert, OF	.356	
1988	Jerry Brooks, 3B	.373	
1989	Henry Threadgill, 2B	.329	
1990 1991	Brian Kowitz, OF Billy McMillon, OF	.403 *.391	
1992	Kevin Northrup, OF	.382	
1993	Billy McMillon, OF	.377	
1994	Shane Monahan, OF	.415	
1995 1996	Shane Monahan, OF Jason Embler, 1B	.388	
1997	Gary Burnham, OF	.391	
1998	Matt Padgett, OF	.376	
1999	Patrick Boyd, OF	.390	
2000	Khalil Greene, 3B	.364	
2001 2002	Casey Stone, OF Khalil Greene, SS	.376 *.470	
2003	Brad McCann, 3B	.347	
2004	Brad McCann, 3B	.379	
2005	Brad Chalk, OF	.350	
2006	Tyler Colvin, OF Brad Chalk, OF	.356	
2007	Mike Freeman, 2B	.332	
2009	Ben Paulsen, 1B	.367	
2010	Brad Miller, SS	.357	
2011	Brad Miller, SS	*.395	
2012 2013	Richie Shaffer, 3B Shane Kennedy, 3B	.336	
2013	Tyler Krieger, SS	.338	
2015	Reed Rohlman, OF	.356	
2016	Seth Beer, OF	.369	
2017	Reed Rohlman, OF	.361	
2018 2019	Kyle Wilkie, C Grayson Byrd, INF/OF	.324	
2020°	Kier Meredith, OF	.364	
2021	James Parker, SS	.324	
2022	Max Wagner, 3B	.369	

AT-BATS			
Year	Player, Pos.	AB	
1939 1940	Ed Irick, 3B Francis Coakley, OF	67 64	
1941	Dude Buchanan, 1B	68	
1942	Herb Jessen, 1B	71	
1943 1944	Frank Gillespie, 1B No Team	61	
1945	Bull Cagle, OF	49	
1946	Dewey Quinn, 3B	85	
1947 1948	Homer Coker, OF Ken Culberson, SS	122 120	
1949	Ken Culberson, SS	110	
1950	Ken Culberson, SS	137	
1951 1952	Dick Hendley, C Roy Coker, 2B	93 87	
1953	Roy Coker, 2B	73	
1954	Roy Coker, 2B	105	
1955	Lonnie Shealy, 2B	70	
1956 1957	Bill Barnett, OF Butch Coker, C	76 74	
1958	Bud Spiers, SS	130	
1959	Ty Cline, OF/P	135	
1960	Ty Cline, OF	89	
1961	Dave Lynn, C Elmo Lam, SS	89 91	
1962	Elmo Lam, SS	107	
1963	Elmo Lam, SS	103	
1964 1965	Ben Marsella, 2B	*126	
1966	Rusty Adkins, OF Rusty Adkins, 2B	121	
1967	Rusty Adkins, 2B	*149	
1968	Randy Bray, SS	*146	
1969	Randy Bray, SS	*167	
1970 1971	Randy Bray, SS Calvin Weeks, SS	*160	
1972	Kenny Bagwell, 2B	135	
1973	Richard Haynes, 2B	*138	
1974 1975	Mike Pulaski, OF Kurt Seibert, SS	*158 *153	
1976	Robert Bonnette, 3B	*207	
1977	Robert Bonnette, SS	*216	
1978	Tony Masone, OF	186	
1979 1980	Tony Masone, OF Billy Weems, OF	*224 229	
1981	Mike Mahoney, OF	*222	
1982	Frank Russ, 2B	*237	
1983 1984	Bob Paulling, 1B	199	
1984	Brooks Shumake, OF Chuck Baldwin, SS	*252	
1986	Chuck Baldwin, 1B	*289	
1987	Steve Baucom, 3B	*268	
1988 1989	Jerry Brooks, 3B Henry Threadgill, 2B	*284 *283	
1990	Brian Kowitz, OF	253	
1991	Eric Macrina, DH	260	
1992	Kevin Northrup, OF	249	
1993 1994	Keith Williams, OF Shane Monahan, OF	255 *330	
1995	Shane Monahan, OF	*273	
1996	Paul Galloway, 3B	252	
1997	Jason Embler, 1B Patrick Boyd, OF	*269 241	
1998 1999	Khalil Greene, 3B	274	
2000	Jeff Baker, SS	275	
2001	Casey Stone, OF	274	
2002	Khalil Greene, SS Brad McCann, 3B	285 251	
2003	Brad McCann, 3B	253	
	Lou Santangelo, C	253	
2005	Taylor Harbin, 2B	274	
2006 2007	Tyler Colvin, OF Taylor Harbin, SS	281 253	
2008	Wilson Boyd, OF	233	
2009	Mike Freeman, 2B	268	
2010	Mike Freeman, 2B	*299	
2011 2012	John Hinson, 3B Steve Wilkerson, 2B	245 258	
2013	Steven Duggar, OF	250	
2014	Tyler Slaton, OF	241	
2015	Tyler Krieger, DH	236	
2016	Reed Rohlman, OF Chase Pinder, OF	236 255	
2017	Logan Davidson, SS	241	
2018	Logan Davidson, SS	250	
2019 2020°	Grayson Byrd, INF/OF Kier Meredith, OF	250 66	
2020	James Parker, SS	210	
2022	Caden Grice OF/1B	225	

2022 Caden Grice, OF/1B

	DUNG	
Year	RUNS Player, Pos.	R
1939	Teddy Boselli, SS	15
1940 1941	Dude Buchanan, 1B Dude Buchanan, 1B	21
1941	Don Belk, OF	16
	Bob Berry, SS	16
1943	Homer Coker, OF	25
1944 1945	No Team H.H. Tyler, 2B	16
1946	June Pruitt, 1B	20
1947	Lynwood McMakin, 2B	39
1948 1949	Ray Mathews, OF Ken Culberson, SS	23 33
1950	Fred Knoebel, OF	45
1951	Roby Crouch, 1B	29
1952 1953	Roy Coker, 2B	26
1953	Roy Coker, 2B Doug Kingsmore, OF	17 *25
1955	Lonnie Shealy, 2B	13
1956	Bill Barnett, OF	16
1957	Don Shealy, OF/P Doug Hoffman, OF	16 11
1958	Larry Bagwell, 3B	*34
1959	Ty Cline, OF/P	*34
1960	Ty Cline, OF	26
1961 1962	Elmo Lam, SS Johnny Jones, OF	27 28
1963	Johnny Jones, OF	22
	Nicky Lomax, OF	22
1964 1965	Buddy Nixon, 1B Rusty Adkins, OF	*30
1303	Jack McCall, SS	*30
1966	Rusty Adkins, 2B	*39
1967	Rusty Adkins, 2B	*40
1968 1969	Don Russell, 3B Don Russell, 3B	26 *43
1970	Don Russell, 3B	33
1971	Johnny Severs, OF	*37
1972 1973	Kenny Bagwell, 2B Richard Haynes, 2B	*29
1973	Craig White, OF	*29
1974	Smiley Sanders, OF	*41
1975	Kurt Seibert, SS	*48
1976 1977	Kurt Seibert, SS Neil Simons, OF	50
1978	Steve Nilsson, 1B	*49
1979	Dave Buffamoyer, C	*66
1980 1981	Billy Weems, OF Mike Mahoney, OF	58 54
1982	Mark Davidson, OF	*58
1983	Jim McCollom, C	50
1984 1985	Brooks Shumake, OF Bert Heffernan, C	60 60
1986	Bill Spiers, SS	*73
1987	Bert Heffernan, C	68
1988	Bert Heffernan, C	*93
1989 1990	Brian Kowitz, OF Brian Kowitz, OF	*87
1991	Jim Crowley, 2B	79
1992	Kevin Northrup, OF	67
1993 1994	Billy McMillon, OF Shane Monahan, OF	64 * ^97
1995	Shane Monahan, OF	*82
1996	Gary Burnham, OF	62
1997	Doug Livingston, 2B Gary Burnham, OF	62 83
1998	Patrick Boyd, OF	66
1999	Henrí Stanley, OF	85
2000	Casey Stone, OF	65
2001	Jeff Baker, 3B Khalil Greene, SS	*^93
2003	Michael Johnson, 1B	54
0004	Russell Triplett, SS	54
2004 2005	Brad McCann, 3B Taylor Harbin, 2B	64 64
2006	Brad Chalk, OF	67
2007	Marquez Smith, 3B	54
2008	Mike Freeman, 2B Ben Paulsen, 1B	46 46
2009	Mike Freeman, 2B	60
	Jeff Schaus, OF	60
2010	Kyle Parker, OF	85
2011	John Hinson, 3B Richie Shaffer, 1B	62 62
2012	Richie Shaffer, 3B	49
001-	Steve Wilkerson, 2B	49
2013	Shane Kennedy, 3B Tyler Krieger, SS	47

2015	Steven Duggar, OF	5	ć
2016	Chase Pinder, OF	6	7
2017	Chase Pinder, OF	5	2
2018	Seth Beer, OF	6	4
2019	Sam Hall, OF/INF	5	9
2020°	Dylan Brewer, OF/1B	1	ī
2021	Caden Grice, 1B	4	J
2022	Max Wagner, 3B	6	ô

2022	Max Wagner, 3B	ы
	HITS	
Year	Player, Pos.	H
1939	Ed Irick, 3B	2
1940	Francis Coakley, OF	2
1941	Dude Buchanan, 1B	33
1942	Homer Coker, OF	24
1943	Homer Coker, OF	24
1944	No Team	4 -
1945	J.A. Timmerman, SS	1 1 3
1046	H.H. Tyler, 2B	1
1946 1947	Dewey Quinn, 3B	38
1947	Dewey Quinn, OF	3
1949	Jimmy Jones, 1B Ken Culberson, SS	39
1950	Doug Angley, OF	5
1951	Ray Mathews, OF	33
1952	Fred Knoebel, OF	30
1953	Wyman Morris, 3B	2
1954	Roy Coker, 2B	33
	Doug Kingsmore, OF	33
1955	Lonnie Shealy, 2B	2
1956	Don Shealy, OF/P	23
1957	Butch Coker, C	20
	Don Shealy, OF/P	20
1958	Bud Spiers, SS	42
1959	Ty Cline, OF/P	44
1960	Dave Lynn, C	32
1961	Pete Ayoub, 2B	29
1962	Johnny Jones, OF	39
1963	Johnny Jones, OF	33
1964	Ben Marsella, 2B	33
1965	Rusty Adkins, OF	*50
1966	Rusty Adkins, 2B	44
1967	Rusty Adkins, 2B	*50
1968	Randy Bray, SS	*48
1969	Calvin Weeks, 2B/OF	*5
1970	Randy Bray, SS	4
1971	Craig White, OF	*49
1972	Kenny Bagwell, 2B	40
1973	Craig White, OF	*44
1974	Mike Pulaski, OF	*48
1975	Denny Walling, OF	*59
1976	Steve Tucker, OF	*69
1977	Neil Simons, OF	*74
1978 1979	Tony Masone, OF	6: 74
1980	Tony Masone, OF Billy Weems, OF	7:
1981	Greg Guin, 1B	*79
1982	Mark Davidson, OF	*7!
1983	Bob Paulling, 1B	*8
1984	Jim McCollom, DH	7
1985	Jim McCollom, 1B	*98
1986	Chuck Baldwin, 1B	*10
1987	Steve Baucom, 3B	93
1988	Jerry Brooks, 3B	*10
1989	Henry Threadgill, 2B	*93
1990	Brian Kowitz, OF	*102
1991	Jim Crowley, 2B	*98
1992	Kevin Northrup, OF	*9
1993	Shane Monahan, 1B	*94
1994	Shane Monahan, OF	*106
1995	Shane Monahan, OF	
1996 1997	Jason Embler, 1B	104
1998	Gary Burnham, OF Matt Padgett, OF	88
1999	Khalil Greene, 3B	98
2000	Khalil Greene, 3B	98
2001	Casey Stone, OF	103
2002	Khalil Greene, SS	*^134
2003	Brad McCann, 3B	8
2004	Brad McCann, 3B	96
2005	Taylor Harbin, 2B	94
2006	Tyler Colvin, OF	100
2007	Marquez Smith, 3B	84
2008	Wilson Boyd, OF	70
0000	Ben Paulsen, 1B	70
2009	Ben Paulsen, 1B	9!
2010	Mike Freeman, 2B John Hinson, 3B	99

2011 John Hinson, 3B

49

2012	Richie Shaffer, 3B	78
2013	Steven Duggar, OF	75
2014	Tyler Krieger, SS	74
2015	Reed Rohlman, OF	84
2016	Chris Okey, C	81
2017	Reed Rohlman, OF	82
2018	Logan Davidson, SS	73
2019	Grayson Byrd, INF/OF	79
2020°	Kier Meredith, OF	24
2021	James Parker, SS	68
2022	Max Wagner 3R	75

DOLIDI EC

	DOUBLES	
Year	Player, Pos.	21
1939	Ed Irick, 3B	(
1940	Francis Coakley, OF	4
1941	Dude Buchanan, 1B	
1942	Bob Berry, SS	4
	Homer Coker, OF	4
1943	Homer Coker, OF	4
	Jay Good, 3B	4
1944	No Team	
1945	Bull Cagle, OF	-
1946	Dewey Quinn, OF	
1947	Frank Gillespie, 1B	
1040	Dewey Quinn, OF	-
1948	Jimmy Jones, 1B	
1949	Luke Deanhardt, 1B	- 8
1950	Doug Angley, OF	
1951	Gene Aughtry, 2B	
1952	Jim Evans, SS	3
1953	Wyman Morris, 3B	
1954	Roy Coker, 2B	
1955	Roger Gaines, OF	- (
1956	Bill Barnett, OF	
1957	Don Shealy, OF/P	*8
1958	Larry Bagwell, 3B	*8
1050	Fred DeBerry, 1B	*
1959	Ty Cline, OF/P	
1960	Toby Bradshaw, 2B	-
1961	Elmo Lam, SS	- (
1962	Gene Harbeson, C	
1963	Pete Ayoub, 2B	
1964	Buddy Nixon, 1B	1.0
1965	Rusty Adkins, OF	10
1000	Tony Jackson, 2B	10
1966	Jack McCall, SS	*12
1967	Ron Zupa, 1B	10
1968	Randy Bray, SS	*8
1969	Randy Bray, SS	9
1070	Craig White, OF	
1970	Calvin Weeks, SS	44:
1971	Craig White, OF	*1
1972	Kenny Bagwell, 2B	
1973	Craig White, OF	*10
1974	Smiley Sanders, OF	*1
1975	Steve Tucker, OF	^1.
1976	Steve Tucker, OF	*16
1977	Bill Foley, C	*14
1070	Robert Bonnette, SS	*14
1978	Tony Masone, OF	*18
1979	Robert Bonnette, 3B	14
1000	Tim Teufel, 2B	14
1980	Tim Teufel, 2B	10
1981	Craig Roberson, 3B	*20
1982 1983	Jimmy Key, P/OF	*2
	Jim McCollom, C	15
1984	Brooks Shumake, OF	*19
1985	Jim McCollom, 1B	*23
1986	Chuck Baldwin, 1B	^2.
1987	Steve Baucom, 3B	2
1988	Jerry Brooks, 3B	2
1000	Randy Mazey, OF	2
1989	Mike Milchin, 1B	19
1990	Brian Kowitz, OF	*2
1991	Billy McMillon, OF	20
1992	Kevin Northrup, OF	23
1993	Billy McMillon, OF	*2
1994	Shane Monahan, OF	23
1995	Gary Burnham, OF	*2
1996	Gary Burnham, OF	24
1997	Kurt Bultmann, SS	*3
1998	Jason Harris, 1B	20
1999	Kurt Bultmann, 2B	23
2000	Khalil Greene, 3B	24
2001	Khalil Greene, SS	18
2002	Khalil Greene, SS	*^3:
2003	Brad McCann, 3B	2
2004	Brad McCann, 3B	20

2014 Tyler Krieger, SS

2005	Taylor Harbin, 2B	*28
2006	Tyler Colvin, OF	*22
2007	Taylor Harbin, SS	19
2008	Ben Paulsen, 1B	18
2009	Ben Paulsen, 1B	18
2010	Mike Freeman, 2B	24
2011	Phil Pohl, DH	22
2012	Richie Shaffer, 3B	21
2013	Steve Wilkerson, 2B	16
2014	Tyler Krieger, SS	18
	Steve Wilkerson, 2B	18
2015	Reed Rohlman, OF	17
2016	Reed Rohlman, OF	21
2017	Reed Rohlman, OF	*21
2018	Logan Davidson, SS	18
2019	Logan Davidson, SS	18
2020°	Elijah Henderson, OF/INF	7
2021	James Parker, SS	13
2022	Max Wagner, 3B	15

2021	Max Wagner, 3B	15
2022	Wax Wagner, 3D	13
	TRIPLES	
V		20
Year 1939	Player, Pos.	3B
1940	Frank Horton, 2B	3
1940	Joe Blalock, OF	
1941	Dude Buchanan, 1B	<u>3</u>
	Dude Buchanan, 1B	3
1942	Don Belk, OF	
1943	Leo Fisher, 2B	2
1944	J.C. Herring, OF	2
1944	No Team	
1945	Bull Cagle, OF	1
	H.N. Lindsay, C/OF	1
	H.H. Tyler, 2B	1
1946	Dewey Quinn, 3B	<u>5</u>
1947	Homer Coker, OF	
	Frank Gillespie, 1B	2
	Dewey Quinn, OF	3
1948	Luke Deanhardt, 1B	
	Gene Moore, C	3
1949	Gene Aughtry, 2B	2
	Tom Castles, OF	2
	H.S. Joyce, P	2
	Gene Moore, C	2
1950	Doug Angley, OF	4
1951	Dick Hendley, C	3
	Fred Knoebel, OF	3
1952	Roy Coker, 2B	1
1302	Roger Gaines, OF	1
	Fred Knoebel, OF	1
		1
	Joe Murray, 1B	1
1052	Billy O'Dell, P	
1953	Roy Coker, 2B	2
1054	Wyman Morris, 3B	2
1954	Roy Coker, 2B	4
1955	Bill Barnett, OF	3
1956	Bill Barnett, OF	3
1957	Carol Brown, OF	1
	Butch Coker, C	1
	Doug Hoffman, OF	1
	Don Shealy, OF/P	1
	Larry Wilson, 1B	1
1958	Bud Spiers, SS	3
1959	Doug Hoffman, OF	*5
1960	Ty Cline, OF	*5
1961	Elmo Lam, SS	3
1962	Johnny Jones, OF	2
	Buddy Nixon, 1B	2
1963	Dave Ellisor, 3B	*4
1964	Buddy Nixon, 1B	*4
1965	Rusty Adkins, OF	4
1500	George Sutton, OF	4
1966	Rusty Adkins, 2B	*6
1967	Rusty Adkins, 2B	*^7
1968	Don Russell, 3B	*5
1900		*5
1000	Keith Waters, OF	
1969	Don Russell, 3B	*8
1970	Eddie Dixon, 1B	*5
	Don Russell, 3B	*5
	Johnny Severs, OF	*5
	Craig White, OF	*5
1971	Johnny Severs, OF	*6
	Dave Van Volkenburg, 1B/P	*6
1972	Dave Van Volkenburg, 1B/P	3
1973	Craig White, OF	*3
1974	Lin Hamilton, C	*4
1975	Dave Caldwell, OF	*4
1976	Dave Caldwell, OF	*8
1977	Neil Simons, OF	*6
1978	Tony Masone, OF	4
	- '	

	Billy Weems, OF	4
1979	Dave Buffamoyer, C	4
1980	Neil Simons, OF	4
	Billy Weems, OF	4
1981	Scott Powers, SS	4
1982 1983	Ricky Hester, OF	*5
1963	Dave Lemaster, OF Jim McCollom, C	4
1984	Scott Powers, SS	4
1985	Jim McCollom, 1B	4
	Steve Williams, C	4
1986	Steve Baucom, 3B	6
1987	Bill Spiers, SS	*11
1988	Bert Heffernan, C	6
1989	Henry Threadgill, 2B	*6
1990	Brian Kowitz, OF	*6
1001	Jeff Miller, INF	*6
1991 1992	Kevin Northrup, OF	*9 *8
1993	Shawn Satterfield, OF Shane Monahan, 1B	7
1994	Shane Monahan, OF	9
1995	David Miller, 1B	*10
1996	Jerome Robinson, OF	6
1997	Nathan Broome, OF	2
	Gary Burnham, OF	2
	Brian Holstad, 2B	2
	Henrí Stanley, OF	2
1998	Jason Harris, 1B	2
	Peter Nystrom, OF	2
	Doug Roper, SS	2
	Justin Singleton, 3B	
1999	Kurt Bultmann, 2B	2
	Henrí Stanley, OF	2
2000	Ryan Riley, 2B	*7
2001	Jeff Baker, 3B	2
	Chad Coder, OF	2
	Casey Stone, OF	2
2002	L.J. DeMaino, OF	5
2003	Herman Demmink, 2B	1
	Garrick Evans, OF	1
	Ryan Hub, OF	1
	Brad McCann, 3B	1
	Steve Pyzik, C	1
2004	Tony Sipp, OF	4
2005	Taylor Harbin, 2B	4
2006	Tyler Colvin, OF	5
2007	Addison Johnson, OF	5
2008	Doug Hogan, C	3
2009	Mike Freeman, 2B	5
2010	Brad Miller, SS	4
2011	Will Lamb, OF	*8
2012	Thomas Brittle, OF	4
2013 2014	Shane Kennedy, 3B Steven Duggar, OF	3
2014	Tyler Slaton, OF	3
2015	Tyler Slaton, OF	5
2016	Weston Wilson, 2B	3
2017	Weston Jackson, OF	2
2018	Kier Meredith, OF	1
10	Drew Wharton, OF	1
2019	Grayson Byrd, INF/OF	2
	Logan Davidson, SS	2
2020°	Sam Hall, INF/OF	1
	Bryar Hawkins, INF	1
2021	Kier Meredith, OF	4
2022	Benjamin Blackwell, SS	1
	Tyler Corbitt, 2B/OF	1
	Bryar Hawkins, 1B	1
	Mac Starbuck, INF	1
	Camden Troyer, OF	1
	Max Wagner, 3B	1
	HOME BUILD	
	HOME RUNS	

	HOME RUNS	
Year	Player, Pos.	HR
1939	George Brodie, OF	4
1940	Dude Buchanan, 1B	3
1941	Joe Blalock, OF	3
	Dude Buchanan, 1B	3
	Pop Locklair, OF	3
	Ace Parker, C	3
1942	Don Belk, OF	3
1943	Hank Sullivan, C	4
1944	No Team	
1945	Bull Cagle, OF	2
1946	Charlie Mimms, 3B/OF	2 3
1947	Lynwood McMakin, 2B	3
	Dewey Quinn, OF	3
	Hale Sherard, 3B	3
1948	Frank Gillesnie 3B	5

		LI LLA	U
í	1949	Frank Gillespie, 3B	9
	1950		6
		Fred Knoebel, OF	6
	10F1	Ray Mathews, OF	6 5
	1951 1952	Ray Mathews, OF Fred Knoebel, OF	7
	1953	<u>'</u>	4
	1954		*10
	1955	Bill Barnett, OF Charlie Blackston, SS	2
		Jim O'Quinn, OF	2
		Dick Swetenburg, 1B	2
	1956 1957	Bill Barnett, OF Bud Spiers, SS	<u>4</u> 3
	1958		4
	1959	Doug Hoffman, OF	*4
	1960 1961		*8
	1962		6
		Buddy Nixon, 1B	6
	1963 1964		6
	1964	Ben Marsella, 2B George Sutton, OF	6 6
	1965	Jack McCall, SS	.8
	1966		*11
	1967 1968		*6
	1300	Don Russell, 3B	4
		Ron Zupa, 1B	4
	1969 1970		*8 7
	1971	Craig White, OF	4
	1972	Smiley Sanders, OF	6
	1973 1974		*8
	1975	Denny Walling, OF	*13
	1976	Dave Caldwell, OF	*9
	1977	Bill Foley, C	*9
	1977		10
	1979		13
		Neil Simons, OF	13
	1980	Tim Teufel, 2B Tim Teufel, 2B	*11
	1981	Craig Roberson, 3B	12
	1982		11
	1983 1984		10
	1985	<u></u>	21
	1986		16
	1987	Ray Williams, OF Chuck Baldwin, 1B	16 9
		Steve Baucom, 3B	9
	1000	Mike Milchin, 1B	9
	1988 1989		17 10
	1505	Jim Crowley, 3B	10
	1990		18
	1991 1992	Eric Macrina, DH Keith Williams, OF	*24
	1993		19
	1994	Mike Hampton, 3B	11
	1995	Shane Monahan, OF Matthew LeCroy, C	11
	1996		14
	1997	Matthew LeCroy, C	24
	1998 1999		14 17
	2000		11
	2001	Jeff Baker, 3B	23
	2002 2003		* 27
	2003		18
	2005	Kris Harvey, DH	*25
	2006		*23
	2007 2008		17 14
	2009	Ben Paulsen, 1B	13
	2010	Jeff Schaus, OF	13
	2010 2011	Kyle Parker, OF Richie Shaffer, 1B	20 13
	2012	Richie Shaffer, 3B	10
	2013		8
	2014		12
	2016	Seth Beer, OF	*18
10		0 11 0 05	4.0
	2017 2018		*22

2020	Davis Sharne 1B	4
2020	Davis Sharpe, 1B Caden Grice, 1B	15
2022		*27
.,	RBIs	
Year 1939	Player, Pos.	RBI
1939	George Brodie, OF Francis Coakley, OF	9 12
1941	Dude Buchanan, 1B	24
1942	Don Belk, OF	18
1943	Frank Gillespie, 1B	16
	Hank Sullivan, C	16
1944	No Team	
1945 1946	Bull Cagle, OF Dewey Quinn, 3B	5 15
1947	Dewey Quinn, OF	24
1347	Jack McCall, SS	25
1948	Jimmy Jones, 1B	19
1949	Frank Gillespie, 3B	33
1950	Ken Culberson, SS	36
1951 1952	Dick Hendley, C Fred Knoebel, OF	25 29
1952	Wyman Morris, 3B	19
1954	Doug Kingsmore, OF	27
1955	Jim O'Quinn, C	13
1956	Bill Barnett, OF	19
1957	Don Shealy, OF/P	13
1958	Bud Spiers, SS	*34
1959 1960	Larry Bagwell, 3B Dave Lynn, C	*27
1961	Dave Lynn, C	21
1962	Buddy Nixon, 1B	30
1963	Johnny Jones, OF	22
1964	Ben Marsella, 2B	29
1965	Rusty Adkins, OF	25
1966	George Sutton, OF	*39
1967 1968	Rusty Adkins, 2B Randy Bray, SS	23
1969	Craig White, OF	*40
1970	Craig White, OF	28
1971	Craig White, OF	28
1972	Smiley Sanders, OF	21
1973	Craig White, OF	*31
1974	Smiley Sanders, OF	*30
1975	Denny Walling, OF	*^60
1975 1976	Denny Walling, OF Dave Caldwell, OF	*^60 *49
1975	Denny Walling, OF Dave Caldwell, OF Robert Bonnette, SS	*^60
1975 1976	Denny Walling, OF Dave Caldwell, OF Robert Bonnette, SS Bill Foley, C Tony Masone, OF	*^60 *49 *51 *51 *49
1975 1976 1977 1978 1979	Denny Walling, OF Dave Caldwell, OF Robert Bonnette, SS Bill Foley, C Tony Masone, OF Tony Masone, OF	*^60 *49 *51 *51 *49 *61
1975 1976 1977 1978 1979 1980	Denny Walling, OF Dave Caldwell, OF Robert Bonnette, SS Bill Foley, C Tony Masone, OF Tiny Masone, OF Tim Teufel, 2B	*^60 *49 *51 *51 *49 *61 *66
1975 1976 1977 1978 1979 1980 1981	Denny Walling, OF Dave Caldwell, OF Robert Bonnette, SS Bill Foley, C Tony Masone, OF Tony Masone, OF Tim Teufel, 2B Craig Roberson, 3B	*^60 *49 *51 *51 *49 *61 *66
1975 1976 1977 1978 1979 1980 1981 1982	Denny Walling, OF Dave Caldwell, OF Robert Bonnette, SS Bill Foley, C Tony Masone, OF Tony Masone, OF Tim Teufel, 2B Craig Roberson, 3B Mark Davidson, OF	*^60 *49 *51 *51 *49 *61 *66 57
1975 1976 1977 1978 1979 1980 1981 1982 1983	Denny Walling, OF Dave Caldwell, OF Robert Bonnette, SS Bill Foley, C Tony Masone, OF Tony Masone, OF Tim Teufel, 2B Craig Roberson, 3B Mark Davidson, OF Bob Paulling, 1B	*^60 *49 *51 *51 *49 *61 *66 57 50
1975 1976 1977 1978 1979 1980 1981 1982	Denny Walling, OF Dave Caldwell, OF Robert Bonnette, SS Bill Foley, C Tony Masone, OF Tony Masone, OF Tim Teufel, 2B Craig Roberson, 3B Mark Davidson, OF Bob Paulling, 1B Jim McCollom, DH	*^60 *49 *51 *51 *49 *61 *66 57
1975 1976 1977 1978 1979 1980 1981 1982 1983 1984	Denny Walling, OF Dave Caldwell, OF Robert Bonnette, SS Bill Foley, C Tony Masone, OF Tony Masone, OF Tim Teufel, 2B Craig Roberson, 3B Mark Davidson, OF Bob Paulling, 1B	*^60 *49 *51 *51 *49 *61 *66 57 50 55 54 76
1975 1976 1977 1978 1979 1980 1981 1982 1983 1984 1985 1986	Denny Walling, OF Dave Caldwell, OF Robert Bonnette, SS Bill Foley, C Tony Masone, OF Tony Masone, OF Tim Teufel, 2B Craig Roberson, 3B Mark Davidson, OF Bob Paulling, 1B Jim McCollom, DH Jim McCollom, 1B Chuck Baldwin, 1B Steve Baucom, 3B	*^60 *49 *51 *51 *49 *61 *66 57 50 55 54 76 73
1975 1976 1977 1978 1979 1980 1981 1982 1983 1984 1985 1986 1987 1988	Denny Walling, OF Dave Caldwell, OF Robert Bonnette, SS Bill Foley, C Tony Masone, OF Tony Masone, OF Tim Teufel, 2B Craig Roberson, 3B Mark Davidson, OF Bob Paulling, 1B Jim McCollom, DH Jim McCollom, DH Jim McCollom, 1B Chuck Baldwin, 1B Steve Baucom, 3B Jerry Brooks, 3B	*^60 *49 *51 *51 *49 *61 *66 57 50 55 54 76 73 69 80
1975 1976 1977 1978 1979 1980 1981 1982 1983 1984 1985 1986 1987 1988 1989	Denny Walling, OF Dave Caldwell, OF Robert Bonnette, SS Bill Foley, C Tony Masone, OF Tony Masone, OF Tim Teufel, 2B Craig Roberson, 3B Mark Davidson, OF Bob Paulling, 1B Jim McCollom, DH Jim McCollom, 1B Chuck Baldwin, 1B Steve Baucom, 3B Jerry Brooks, 3B Jim Crowley, 3B	*^60 *49 *51 *51 *49 *61 *66 57 50 55 54 76 73 69 80 60
1975 1976 1977 1978 1979 1980 1981 1982 1983 1984 1985 1986 1987 1988	Denny Walling, OF Dave Caldwell, OF Robert Bonnette, SS Bill Foley, C Tony Masone, OF Tony Masone, OF Tim Teufel, 2B Craig Roberson, 3B Mark Davidson, OF Bob Paulling, 1B Jim McCollom, DH Jim McCollom, 1B Chuck Baldwin, 1B Steve Baucom, 3B Jerry Brooks, 3B Jim Crowley, 3B Joe DeBerry, 1B	*^60 *49 *51 *51 *49 *61 *66 57 50 55 54 76 73 69 80 60
1975 1976 1977 1978 1979 1980 1981 1982 1983 1984 1985 1986 1987 1988 1989	Denny Walling, OF Dave Caldwell, OF Robert Bonnette, SS Bill Foley, C Tony Masone, OF Tony Masone, OF Tim Teufel, 2B Craig Roberson, 3B Mark Davidson, OF Bob Paulling, 1B Jim McCollom, DH Jim McCollom, DH Jim McCollom, 1B Chuck Baldwin, 1B Steve Baucom, 3B Jerry Brooks, 3B Jim Crowley, 3B Joe DeBerry, 1B Eric Macrina, DH Keith Williams, OF	*^60 *49 *51 *51 *49 *61 *66 57 50 55 54 76 73 69 80 60 70 84
1975 1976 1977 1978 1979 1980 1981 1982 1983 1984 1985 1986 1987 1988 1989 1990	Denny Walling, OF Dave Caldwell, OF Robert Bonnette, SS Bill Foley, C Tony Masone, OF Tony Masone, OF Tim Teufel, 2B Craig Roberson, 3B Mark Davidson, OF Bob Paulling, 1B Jim McCollom, DH Jim McCollom, DH Jim McCollom, 1B Chuck Baldwin, 1B Steve Baucom, 3B Jerry Brooks, 3B Jim Crowley, 3B Joe DeBerry, 1B Eric Macrina, DH Keith Williams, OF	*^60 *49 *51 *51 *49 *61 *66 57 50 55 54 76 73 69 80 60
1975 1976 1977 1978 1979 1980 1981 1982 1983 1984 1985 1986 1987 1988 1989 1990 1991 1992 1993	Denny Walling, OF Dave Caldwell, OF Robert Bonnette, SS Bill Foley, C Tony Masone, OF Tony Masone, OF Tim Teufel, 2B Craig Roberson, 3B Mark Davidson, OF Bob Paulling, 1B Jim McCollom, DH Jim McCollom, 1B Chuck Baldwin, 1B Steve Baucom, 3B Jerry Brooks, 3B Jim Crowley, 3B Joe DeBerry, 1B Eric Macrina, DH Keith Williams, OF Keith Williams, OF	*^60 *49 *51 *51 *49 *61 *66 57 50 55 54 76 69 80 60 70 84 87 70
1975 1976 1977 1978 1979 1980 1981 1982 1983 1984 1985 1986 1989 1990 1991 1992 1993 1994 1995	Denny Walling, OF Dave Caldwell, OF Robert Bonnette, SS Bill Foley, C Tony Masone, OF Tony Masone, OF Tim Teufel, 2B Craig Roberson, 3B Mark Davidson, OF Bob Paulling, 1B Jim McCollom, DH Jim McCollom, 1B Chuck Baldwin, 1B Steve Baucom, 3B Jerry Brooks, 3B Jim Crowley, 3B Joe DeBerry, 1B Eric Macrina, DH Keith Williams, OF Keith Williams, OF Mike Hampton, 3B David Miller, 1B	*^60 *49 *51 *51 *49 *61 *66 57 55 54 76 73 69 80 60 70 84 68 77 70 78
1975 1976 1977 1978 1979 1980 1981 1982 1983 1984 1985 1986 1987 1988 1989 1990 1991 1992 1993	Denny Walling, OF Dave Caldwell, OF Robert Bonnette, SS Bill Foley, C Tony Masone, OF Tony Masone, OF Tim Teufel, 2B Craig Roberson, 3B Mark Davidson, OF Bob Paulling, 1B Jim McCollom, DH Jim McCollom, DH Jim McCollom, 1B Chuck Baldwin, 1B Steve Baucom, 3B Jerry Brooks, 3B Jim Crowley, 3B Jim Crowley, 3B Joe DeBerry, 1B Eric Macrina, DH Keith Williams, OF Keith Williams, OF Mike Hampton, 3B David Miller, 1B Jason Embler, 1B	***60 **49 **51 **51 **66 57 50 55 54 76 73 69 80 70 84 688 79 79 78 57
1975 1976 1977 1978 1979 1980 1981 1982 1983 1984 1985 1986 1987 1990 1990 1990 1991 1992 1993 1994 1995	Denny Walling, OF Dave Caldwell, OF Robert Bonnette, SS Bill Foley, C Tony Masone, OF Tony Masone, OF Tony Masone, OF Tim Teufel, 2B Craig Roberson, 3B Mark Davidson, OF Bob Paulling, 1B Jim McCollom, DH Jim McCollom, DH Jim McCollom, 1B Chuck Baldwin, 1B Steve Baucom, 3B Jerry Brooks, 3B Jim Crowley, 3B Joe DeBerry, 1B Eric Macrina, DH Keith Williams, OF Keith Williams, OF Keith Williams, OF Mike Hampton, 3B David Miller, 1B Jason Embler, 1B Matthew LeCroy, C	****\(\frac{*49}{*51}\) **51 **49 **51 **49 **61 **66 57 50 55 54 76 69 80 60 70 78 84 68 57 75 57
1975 1976 1977 1978 1979 1980 1981 1982 1983 1984 1985 1986 1988 1990 1991 1992 1993 1994 1995 1996	Denny Walling, OF Dave Caldwell, OF Robert Bonnette, SS Bill Foley, C Tony Masone, OF Tony Masone, OF Tim Teufel, 2B Craig Roberson, 3B Mark Davidson, OF Bob Paulling, 1B Jim McCollom, DH Jim McCollom, DH Jim McCollom, 1B Chuck Baldwin, 1B Steve Baucom, 3B Jerry Brooks, 3B Jim Crowley, 3B Joe DeBerry, 1B Eric Macrina, DH Keith Williams, OF Keith Williams, OF Mike Hampton, 3B David Miller, 1B Jason Embler, 1B Matthew LeCroy, C Gary Burnham, OF	***60 **49 **51 **49 **51 **49 **61 **66 57 50 555 54 **76 60 80 60 70 78 84 77 78 87
1975 1976 1977 1978 1979 1980 1981 1982 1983 1984 1985 1986 1987 1990 1990 1990 1991 1992 1993 1994 1995	Denny Walling, OF Dave Caldwell, OF Robert Bonnette, SS Bill Foley, C Tony Masone, OF Tony Masone, OF Tim Teufel, 2B Craig Roberson, 3B Mark Davidson, OF Bob Paulling, 1B Jim McCollom, 1B Chuck Baldwin, 1B Steve Baucom, 3B Jerry Brooks, 3B Jim Crowley, 3B Joe DeBerry, 1B Eric Macrina, DH Keith Williams, OF Keith Williams, OF Keith Williams, OF Mike Hampton, 3B David Miller, 1B Jason Embler, 1B Matthew LeCroy, C Gary Burnham, OF Patrick Boyd, OF	***60 **49 **51 **49 **51 **49 **61 **66 57 55 54 **76 76 80 60 70 84 68 79 70 78 57 57 57 57 57 57 57 57 59 59
1975 1976 1977 1978 1979 1980 1981 1982 1983 1984 1985 1986 1988 1990 1991 1992 1993 1994 1995 1996	Denny Walling, OF Dave Caldwell, OF Robert Bonnette, SS Bill Foley, C Tony Masone, OF Tony Masone, OF Tim Teufel, 2B Craig Roberson, 3B Mark Davidson, OF Bob Paulling, 1B Jim McCollom, DH Jim McCollom, DH Jim McCollom, 1B Chuck Baldwin, 1B Steve Baucom, 3B Jerry Brooks, 3B Jim Crowley, 3B Joe DeBerry, 1B Eric Macrina, DH Keith Williams, OF Keith Williams, OF Mike Hampton, 3B David Miller, 1B Jason Embler, 1B Matthew LeCroy, C Gary Burnham, OF	***60 **49 **51 **49 **51 **49 **61 **66 57 50 555 54 **76 60 80 60 70 78 84 77 78 87
1975 1976 1977 1978 1979 1980 1981 1982 1983 1984 1985 1986 1987 1992 1993 1994 1995 1995 1996	Denny Walling, OF Dave Caldwell, OF Robert Bonnette, SS Bill Foley, C Tony Masone, OF Tony Masone, OF Tony Masone, OF Tony Masone, OF Tim Teufel, 2B Craig Roberson, 3B Mark Davidson, OF Bob Paulling, 1B Jim McCollom, DH Jim McCollom, DH Jim McCollom, DH Jim McCollom, 1B Chuck Baldwin, 1B Steve Baucom, 3B Jerry Brooks, 3B Jim Crowley, 3B Jerry Brooks, 3B Jim Crowley, 3B Joe DeBerry, 1B Eric Macrina, DH Keith Williams, OF Keith Williams, OF Keith Williams, OF Mike Hampton, 3B David Miller, 1B Jason Embler, 1B Matthew LeCroy, C Gary Burnham, OF Patrick Boyd, OF Jason Harris, 1B Kurt Buttmann, 2B Jeff Baker, SS	***\(\frac{0}{49}\) *\(\frac{49}{51}\) *\(\frac{61}{10}\) *\(\frac{61}{10}\) *\(\frac{66}{57}\) *\(\frac{65}{50}\) *\(\frac{66}{50}\) *\(\frac{60}{50}\) *\(\frac{60}
1975 1976 1977 1978 1979 1980 1981 1982 1983 1984 1985 1986 1987 1990 1991 1992 1993 1994 1995 1996	Denny Walling, OF Dave Caldwell, OF Robert Bonnette, SS Bill Foley, C Tony Masone, OF Tony Masone, OF Tim Teufel, 2B Craig Roberson, 3B Mark Davidson, OF Bob Paulling, 1B Jim McCollom, 1B Chuck Baldwin, 1B Steve Baucom, 3B Jerry Brooks, 3B Jim Crowley, 3B Joe DeBerry, 1B Eric Macrina, DH Keith Williams, OF Keith Williams, OF Keith Williams, OF Mike Hampton, 3B David Miller, 1B Jason Embler, 1B Matthew LeCroy, C Gary Burnham, OF Patrick Boyd, OF Jason Harris, 1B Kurt Bultmann, 2B Jeff Baker, SS Khalil Greene, 3B	***60 **49 **51 **49 **61 **66 57 55 54 **66 80 60 70 84 **79 70 78 87 57 57 59 59 59 64 64
1975 1976 1977 1978 1979 1980 1981 1982 1983 1984 1986 1987 1998 1990 1991 1992 1993 1994 1995 1996 1997 2000	Denny Walling, OF Dave Caldwell, OF Robert Bonnette, SS Bill Foley, C Tony Masone, OF Tony Masone, OF Tony Masone, OF Tim Teufel, 2B Craig Roberson, 3B Mark Davidson, OF Bob Paulling, 1B Jim McCollom, DH Jim McCollom, DH Jim McCollom, 1B Steve Baucom, 3B Jerry Brooks, 3B Jim Crowley, 3B Joe DeBerry, 1B Eric Macrina, DH Keith Williams, OF Keith Williams, OF Keith Williams, OF Mike Hampton, 3B David Miller, 1B Jason Embler, 1B Matthew LeCroy, C Gary Burnham, OF Patrick Boyd, OF Jason Harris, 1B Kurt Bultmann, 2B Jeff Baker, SS Khalil Greene, 3B Jeff Baker, 3B	*^60 *49 *51 *49 *51 *49 *61 *66 55 54 76 80 60 60 77 84 68 87 79 77 82 69 60 60 78 84 68 68 79 79 70 68 60 70 70 88 60 70 70 88 60 70 70 88 60 70 70 88 60 70 70 88 60 60 70 70 88 60 60 70 70 88 60 60 70 70 80 60 60 70 70 80 60 60 70 70 80 60 60 70 70 80 60 60 70 70 80 60 60 70 70 80 60 60 70 70 80 60 60 70 70 80 60 60 70 70 80 60 60 70 70 80 60 60 60 70 70 80 60 60 60 60 60 60 60 60 60 60 60 60 60
1975 1976 1977 1978 1979 1980 1981 1982 1983 1984 1985 1986 1987 1992 1993 1994 1995 1996 1997 1998 1999 2000	Denny Walling, OF Dave Caldwell, OF Robert Bonnette, SS Bill Foley, C Tony Masone, OF Tony Masone, OF Tony Masone, OF Tim Teufel, 2B Craig Roberson, 3B Mark Davidson, OF Bob Paulling, 1B Jim McCollom, DH Jim McCollom, DH Jim McCollom, 1B Chuck Baldwin, 1B Steve Baucom, 3B Jerry Brooks, 3B Jim Crowley, 3B Joe DeBerry, 1B Eric Macrina, DH Keith Williams, OF Keith Williams, OF Mike Hampton, 3B David Miller, 1B Jason Embler, 1B Matthew LeCroy, C Gary Burnham, OF Patrick Boyd, OF Jason Harris, 1B Kurt Bultmann, 2B Jeff Baker, SS Khalil Greene, 3B Jeff Baker, 3B Khalil Greene, SS	****60 **49 **51 **49 **51 **49 **61 **66 57 **50 55 54 **69 80 60 70 84 68 79 70 82 57 78 82 59 72 64 64 75 91
1975 1976 1977 1978 1979 1980 1981 1982 1983 1984 1985 1986 1997 1990 1990 1991 1992 1993 1994 1995 1996 1997 1998 1999 2000	Denny Walling, OF Dave Caldwell, OF Robert Bonnette, SS Bill Foley, C Tony Masone, OF Tony Masone, OF Tony Masone, OF Tim Teufel, 2B Craig Roberson, 3B Mark Davidson, OF Bob Paulling, 1B Jim McCollom, DH Jim McCollom, DH Jim McCollom, 1B Chuck Baldwin, 1B Steve Baucom, 3B Jerry Brooks, 3B Jim Crowley, 3B Jerry Brooks, 3B Jim Crowley, 3B Jeric Macrina, DH Keith Williams, OF Keith Williams, OF Keith Williams, OF Mike Hampton, 3B David Miller, 1B Jason Embler, 1B Matthew LeCroy, C Gary Burnham, OF Patrick Boyd, OF Jason Harris, 1B Kurt Bultmann, 2B Jeff Baker, SS Khalil Greene, SS Brad McCann, 3B	***60 **49 **51 **49 **61 **66 57 50 55 54 76 69 80 60 70 78 84 68 87 57 57 82 59 79 64 64 64 64 67 67
1975 1976 1977 1978 1979 1980 1981 1982 1983 1984 1985 1986 1997 1999 1990 1991 1996 1997 1998 1990 2000 2001 2002 2003 2004	Denny Walling, OF Dave Caldwell, OF Robert Bonnette, SS Bill Foley, C Tony Masone, OF Tony Masone, OF Tony Masone, OF Tony Masone, OF Tim Teufel, 2B Craig Roberson, 3B Mark Davidson, OF Bob Paulling, 1B Jim McCollom, DH Jim McCollom, DH Jim McCollom, DH Jim McCollom, 1B Chuck Baldwin, 1B Steve Baucom, 3B Jerry Brooks, 3B Jim Crowley, 3B Jerry Brooks, 3B Jim Crowley, 3B Joe DeBerry, 1B Eric Macrina, DH Keith Williams, OF Keith Williams, OF Keith Williams, OF Mike Hampton, 3B David Miller, 1B Jason Embler, 1B Matthew LeCroy, C Gary Burnham, OF Patrick Boyd, OF Jason Harris, 1B Kurt Bultmann, 2B Jeff Baker, SS Khalil Greene, 3B Jeff Baker, 3B RKhalil Greene, SS Brad McCann, 3B Brad McCann, 3B	****60 **49 **51 **49 **51 **49 **61 **66 57 **50 55 54 **69 80 60 70 84 68 79 70 82 57 78 82 59 72 64 64 75 91
1975 1976 1977 1978 1979 1980 1981 1982 1983 1984 1985 1986 1997 1990 1990 1991 1992 1993 1994 1995 1996 1997 1998 1999 2000	Denny Walling, OF Dave Caldwell, OF Robert Bonnette, SS Bill Foley, C Tony Masone, OF Tony Masone, OF Tony Masone, OF Tim Teufel, 2B Craig Roberson, 3B Mark Davidson, OF Bob Paulling, 1B Jim McCollom, DH Jim McCollom, DH Jim McCollom, 1B Chuck Baldwin, 1B Steve Baucom, 3B Jerry Brooks, 3B Jim Crowley, 3B Jerry Brooks, 3B Jim Crowley, 3B Jeric Macrina, DH Keith Williams, OF Keith Williams, OF Keith Williams, OF Mike Hampton, 3B David Miller, 1B Jason Embler, 1B Matthew LeCroy, C Gary Burnham, OF Patrick Boyd, OF Jason Harris, 1B Kurt Bultmann, 2B Jeff Baker, SS Khalil Greene, SS Brad McCann, 3B	***\(\frac{*49}{*49}\) **51 **49 **51 **49 **61 **66 577 50 55 54 **69 80 60 70 84 68 79 70 82 57 78 82 69 60 70 84 68 77 87 87 87 87 87 87 87 87 88 69 80 80 80 80 80 80 80 80 80 80 80 80 80
1975 1976 1977 1978 1979 1980 1981 1982 1983 1984 1985 1986 1997 1992 1993 1994 1995 1996 1997 1998 2000 2001 2002 2003 2004 2005 2006 2006 2007	Denny Walling, OF Dave Caldwell, OF Robert Bonnette, SS Bill Foley, C Tony Masone, OF Tony Masone, OF Tony Masone, OF Tim Teufel, 2B Craig Roberson, 3B Mark Davidson, OF Bob Paulling, 1B Jim McCollom, DH Jim McCollom, DH Jim McCollom, 1B Chuck Baldwin, 1B Steve Baucom, 3B Jerry Brooks, 3B Jim Crowley, 3B Jerry Brooks, 3B Jim Crowley, 3B Jeric Macrina, DH Keith Williams, OF Keith Williams, OF Mike Hampton, 3B David Miller, 1B Jason Embler, 1B Matthew LeCroy, C Gary Burnham, OF Patrick Boyd, OF Jason Harris, 1B Kurt Bultmann, 2B Jeff Baker, SS Khalil Greene, SS Brad McCann, 3B Taylor Harbin, SS	***60 **49 **51 **49 **51 **49 **61 **66 57 50 55 54 76 80 80 60 70 84 68 79 70 82 59 72 64 64 64 76 65 70 67 65 67 68 68 60
1975 1976 1977 1978 1979 1980 1981 1982 1983 1984 1985 1986 1997 1992 1993 1994 1995 1996 1997 1998 2000 2001 2002 2003 2004 2005 2006 2007 2008	Denny Walling, OF Dave Caldwell, OF Robert Bonnette, SS Bill Foley, C Tony Masone, OF Tony Masone, OF Tony Masone, OF Tony Masone, OF Tim Teufel, 2B Craig Roberson, 3B Mark Davidson, OF Bob Paulling, 1B Jim McCollom, DH Jim McCollom, DH Jim McCollom, DH Jim McCollom, DH Jim McCollom, B Jim Growley, 3B Jery Brooks, 3B Jery Brooks, 3B Jery Brooks, 3B Jim Crowley, 3B Joe DeBerry, 1B Eric Macrina, DH Keith Williams, OF Keith Williams, OF Keith Williams, OF Mike Hampton, 3B David Miller, 1B Jason Embler, 1B Matthew LeCroy, C Gary Burnham, OF Patrick Boyd, OF Jason Harris, 1B Kurt Buttmann, 2B Jeff Baker, SS Khalil Greene, SS Khalil Greene, SS Brad McCann, 3B Brad McCann, 3B Brad McCann, 3B Brad McCann, 3B Taylor Harbin, SS Doug Hogan, C	***60 **49 **51 **49 **51 **49 **61 **66 57 50 55 54 76 69 80 60 70 78 82 59 79 64 64 64 75 76 67 67 67 68 69 60 60 60 60 60 60 60 60 60 60 60 60 60
1975 1976 1977 1988 1982 1983 1984 1985 1986 1987 1990 1991 1992 1993 2000 2001 2002 2003 2004 2006 2007 2008 2008 2009	Denny Walling, OF Dave Caldwell, OF Robert Bonnette, SS Bill Foley, C Tony Masone, OF Tony Masone, OF Tim Teufel, 2B Craig Roberson, 3B Mark Davidson, OF Bob Paulling, 1B Jim McCollom, DH Jim McCollom, DH Jim McCollom, 1B Steve Baucom, 3B Jerry Brooks, 3B Jim Crowley, 3B Joe DeBerry, 1B Eric Macrina, DH Keith Williams, OF Keith Williams, OF Keith Williams, OF Mike Hampton, 3B David Miller, 1B Jason Embler, 1B Matthew LeCroy, C Gary Burnham, OF Patrick Boyd, OF Jason Harris, 1B Kurt Bultmann, 2B Jeff Baker, SS Khalil Greene, 3B Jeff Baker, 3B Khalil Greene, SS Brad McCann, 3B Kris Harvey, DH Andy D'Alessio, 1B Taylor Harbin, SS Doug Hogan, C Ben Paulsen, 1B	***60 **49 **51 **49 **51 **49 **61 **66 557 50 555 54 76 80 60 70 844 688 79 70 77 87 89 59 79 70 64 64 67 75 67 70 **85 62 61 61
1975 1976 1977 1978 1979 1980 1981 1982 1983 1984 1985 1986 1987 1995 1990 2000 2001 2002 2003 2004 2006 2007 2008 2009 2009 2009 2010	Denny Walling, OF Dave Caldwell, OF Robert Bonnette, SS Bill Foley, C Tony Masone, OF Tony Masone, OF Tony Masone, OF Tim Teufel, 2B Craig Roberson, 3B Mark Davidson, OF Bob Paulling, 1B Jim McCollom, DH Jim McCollom, DH Jim McCollom, 1B Chuck Baldwin, 1B Steve Baucom, 3B Jerry Brooks, 3B Jim Crowley, 3B Joe DeBerry, 1B Eric Macrina, DH Keith Williams, OF Keith Williams, OF Mike Hampton, 3B David Miller, 1B Jason Embler, 1B Matthew LeCroy, C Gary Burnham, OF Patrick Boyd, OF Jason Harris, 1B Kurt Bultmann, 2B Jeff Baker, SS Khalil Greene, 3B Jeff Baker, 3B Khalil Greene, SS Brad McCann, 3B Gen Paulsen, 1B Jeff Schaus, OF	***\(\frac{*0}{49}\) *\(\frac{*49}{51}\) *\(\frac{*49}{61}\) *\(\frac{*61}{57}\) *\(\frac{50}{55}\) *\(\frac{54}{69}\) *\(\frac{60}{57}\) *\(\frac{60}\) *\(\frac{60}{57}\) *\(\frac{60}{57}\) *\(\frac{60}{57}\) *\(\frac{60}
1975 1976 1977 1978 1979 1980 1981 1982 1983 1984 1985 1986 1997 1998 1990 2000 2001 2002 2003 2004 2005 2006 2007 2008 2009 2001 2010 2011	Denny Walling, OF Dave Caldwell, OF Robert Bonnette, SS Bill Foley, C Tony Masone, OF Tony Masone, OF Tony Masone, OF Tim Teufel, 2B Craig Roberson, 3B Mark Davidson, OF Bob Paulling, 1B Jim McCollom, DH Jim McCollom, DH Jim McCollom, DH Jim McCollom, 1B Chuck Baldwin, 1B Steve Baucom, 3B Jerry Brooks, 3B Jerry Brooks, 3B Jim Crowley, 3B Joe DeBerry, 1B Eric Macrina, DH Keith Williams, OF Keith Williams, OF Mike Hampton, 3B David Miller, 1B Jason Embler, 1B Matthew LeCroy, C Gary Burnham, OF Patrick Boyd, OF Jason Harris, 1B Kurt Bultmann, 2B Jeff Baker, SS Khalil Greene, 3B Jeff Baker, 3B Khalil Greene, 3B Brad McCann, 3B Taylor Harbin, SS Doug Hogan, C Ben Paulsen, 1B Jeff Schaus, OF Richie Shaffer, 1B	***\(\frac{*49}{*51}\) **\(\frac{*49}{*51}\) **\(\frac{*49}{*51}\) **\(\frac{*49}{*51}\) **\(\frac{*49}{*51}\) **\(\frac{*49}{*51}\) **\(\frac{*49}{*51}\) **\(\frac{*49}{*51}\) **\(\frac{*49}{*55}\)
1975 1976 1977 1978 1979 1980 1981 1982 1983 1984 1985 1986 1987 1995 1990 2000 2001 2002 2003 2004 2006 2007 2008 2009 2009 2009 2010	Denny Walling, OF Dave Caldwell, OF Robert Bonnette, SS Bill Foley, C Tony Masone, OF Tony Masone, OF Tony Masone, OF Tim Teufel, 2B Craig Roberson, 3B Mark Davidson, OF Bob Paulling, 1B Jim McCollom, DH Jim McCollom, DH Jim McCollom, 1B Chuck Baldwin, 1B Steve Baucom, 3B Jerry Brooks, 3B Jim Crowley, 3B Joe DeBerry, 1B Eric Macrina, DH Keith Williams, OF Keith Williams, OF Mike Hampton, 3B David Miller, 1B Jason Embler, 1B Matthew LeCroy, C Gary Burnham, OF Patrick Boyd, OF Jason Harris, 1B Kurt Bultmann, 2B Jeff Baker, SS Khalil Greene, 3B Jeff Baker, 3B Khalil Greene, SS Brad McCann, 3B Gen Paulsen, 1B Jeff Schaus, OF	***\(\frac{*0}{49}\) *\(\frac{*49}{51}\) *\(\frac{*49}{61}\) *\(\frac{*61}{57}\) *\(\frac{50}{55}\) *\(\frac{54}{69}\) *\(\frac{60}{57}\) *\(\frac{60}\) *\(\frac{60}{57}\) *\(\frac{60}{57}\) *\(\frac{60}{57}\) *\(\frac{60}

2016	Chris Okey, C	*74
2017	Seth Beer, OF	53
2018	Chris Williams, 1B	*72
2019	Grayson Byrd, INF/OF	59
2020°	Adam Hackenberg, C	15
2021	Caden Grice, 1B	53
2022	Max Wagner, 3B	76

2022	Max Wagner, 3B	76
	TOTAL BASES	
Year	Player, Pos.	ТВ
1939 1940	Ed Irick, 3B Dude Buchanan, 1B	37 38
1940	Dude Buchanan, 1B	55
1942	Don Belk, OF	38
1943	Homer Coker, OF	39
1944	Hank Sullivan, C	39
1944	No Team Bull Cagle, OF	21
1946	Dewey Quinn, 3B	50
1947	Dewey Quinn, OF	58
1948	Gene Moore, C	48
1949 1950	Frank Gillespie, 3B Doug Angley, OF	66 77
1951	Ray Mathews, OF	52
1952	Fred Knoebel, OF	59
1953	Wyman Morris, 3B	46
1954	Doug Kingsmore, OF	66
1955 1956	Bill Barnett, OF Bill Barnett, OF	36 44
1957	Don Shealy, OF/P	27
	Bud Spiers, SS	27
1958	Bud Spiers, SS	65
1959	Ty Cline, OF/P	60
1960 1961	Dave Lynn, C Dave Lynn, C	63 46
1962	Johnny Jones, OF	60
1963	Johnny Jones, OF	57
1964	Ben Marsella, 2B	62
1965	Rusty Adkins, OF	83
1966	Rusty Adkins, 2B George Sutton, OF	67 67
1967	Rusty Adkins, 2B	89
1968	Randy Bray, SS	68
1969	Don Russell, 3B	90
1070	Craig White, OF	90
1970 1971	Craig White, OF Craig White, OF	77 74
1972	Richard Haynes, 2B	55
1973	Craig White, OF	84
1974	Smiley Sanders, OF	78
1975	Denny Walling, OF	113
1976 1977	Dave Caldwell, OF Bill Foley, C	119 124
1978	Tony Masone, OF	111
1979	Tony Masone, OF	129
1980	Billy Weems, OF	117
1981	Craig Roberson, 3B	126
1982 1983	Mark Davidson, OF Bob Paulling, 1B	119 121
1984	Jim McCollom, DH	121
1985	Jim McCollom, 1B	*188
1986	Chuck Baldwin, 1B Steve Baucom, 3B	180
1987		143
1988 1989	Jerry Brooks, 3B Henry Threadgill, 2B	179 135
1990	Brian Kowitz, OF	145
1991	Eric Macrina, DH	*179
1992	Kevin Northrup, OF	149
1993	Keith Williams, OF	176
1994 1995	Shane Monahan, OF Shane Monahan, OF	*174
1996	Matthew LeCroy, C	137
1997	Gary Burnham, OF	176
1998	Matt Padgett, OF	146
1999 2000	Patrick Boyd, OF Khalil Greene, 3B	171 143
2001	Jeff Baker, 3B	172
2002	Khalil Greene, SS	*^250
2003	Brad McCann, 3B	137
2004	Brad McCann, 3B	164
2005 2006	Kris Harvey, DH Tyler Colvin, OF	171 171
2006	Doug Hogan, C	142
2008	Ben Paulsen, 1B	129
2009	Ben Paulsen, 1B	160
2010	Kyle Parker, OF	162
2011	Richie Shaffer, 1B Richie Shaffer, 3B	128 133
2012	Garrett Boulware, C	108

2014 Steve Wilkerson, 2B 2015 Reed Rohlman, OF

2014	Steve Wilkerson, 2B	103
2015	Chris Okey, C	128
2016	Chris Okey, C	146
2017	Seth Beer, OF	132
2018	Seth Beer, OF	*145
2019	Grayson Byrd, INF/OF	147
2020°	Kier Meredith, OF	30
2021	Caden Grice, 1B	115
2022	Max Wagner, 3B	173

2022	Max Wagner, 3B	1/3
SLU	GGING PERCENT	TAGE
Year	Player, Pos.	SIg %
1939	George Brodie, OF	.615
1940	Dude Buchanan, 1B	.691
1941	Dude Buchanan, 1B	.809
1942	Don Belk, OF	.594
1943	Homer Coker, OF	.750
1944	No Team	400
1945	Bull Cagle, OF	.429
1946 1947	Dewey Quinn, 3B Dewey Quinn, OF	.588
1948	Frank Gillespie, 3B	.648
1949	Frank Gillespie, 3B	.641
1950	Doug Angley, OF	.597
1951	Ray Mathews, OF	.591
1952	Fred Knoebel, OF	.720
1953	Wyman Morris, 3B	.703
1954	Doug Kingsmore, OF	.742
1955	Bill Barnett, OF	.581
1956	Bill Barnett, OF	.579
1957	Don Shealy, OF/P	.422
1958	Bud Spiers, SS	.500
1959	Doug Hoffman, OF	.552
1960	Dave Lynn, C	.708
1961	Dave Lynn, C	.639
1962	Joey Taylor, OF	.766
1963	Johnny Jones, OF	.570
1964	George Sutton, OF	.576
1965	Jack McCall, SS	.670
1966	George Sutton, OF	.632
1967	Rusty Adkins, 2B	.597
1968	Randy Bray, SS	.466
1969	Craig White, OF	.577
1970 1971	Craig White, OF	.538
	Craig White, OF	.574
1972 1973	Richard Haynes, 2B	.641
1974	Craig White, OF Steve Tucker, OF	.541
1975	Denny Walling, OF	.807
1976	Dave Caldwell, OF	.607
1977	Bill Foley, C	.611
1978	Tony Masone, OF	.597
1979	Tim Teufel, 2B	.650
1980	Tim Teufel, 2B	.690
1981	Craig Roberson, 3B	.581
1982	Dave Lemaster, C/OF	.582
1983	Jim McCollom, C	.611
1984	Jim McCollom, DH	.596
1985	Jim McCollom, 1B	.749
1986	Chuck Baldwin, 1B	.623
1987	Chuck Baldwin, 1B	.565
1988	Mike Couture, OF	.647
1989	Jim Crowley, 3B	.509
1990	Eric Macrina, DH	.693
1991	Billy McMillon, OF	.708
1992	Billy McMillon, 1B	.602
1993	Keith Williams, OF	.690
1994	Shane Monahan, OF	.639
1995	Shane Monahan, OF	.637
1996 1997	Jason Embler, 1B	.563
	Matthew LeCroy, C	.722
1998 1999	Matt Padgett, OF Patrick Boyd, OF	.695
2000	Khalil Greene, 3B	.532
2001	Jeff Baker, 3B	.738
2002	Khalil Greene, SS	*.877
2003	Michael Johnson, 1B	.576
2004	Brad McCann, 3B	.648
2005	Kris Harvey, DH	.687
2006	Andy D'Alessio, 1B	.648
2007	Andy D'Alessio, 1B	.634
2008	Ben Paulsen, 1B	.571
2009	Ben Paulsen, 1B	.618
2010	Kyle Parker, OF	.656
2011	Richie Shaffer, 1B	.577
2012	Richie Shaffer, 3B	.573
2013	Garrett Boulware, C	.476
2014	Steve Wilkerson, 2B	.502
2015	Chris Okey, C	.545

2016	Seth Beer, OF	.700
2017	Seth Beer, OF	.606
2018	Seth Beer, OF	*.642
2019	Grayson Byrd, INF/OF	.588
2020°	Davis Sharpe, 1B	.622
2021	Caden Grice, 1B	.618
2022	Max Wagner 3B	* 852

	WALKS	
Year	Player, Pos.	ВВ
1942	Winston Holliday, P	12
1943 1944	Unavailable No Team	
1945	H.H. Tyler, 2B	14
1946	June Pruitt, 1B	27
1947	Lynwood McMakin, 2B	30
1948 1949	Leo Fisher, 2B Unavailable	14
1950	Unavailable	
1951	Roby Crouch, 1B	20
1952	Joe Murray, 1B	17
1953 1954	Doug Kingsmore, OF Dick Swetenburg, 1B	10 22
1955	Jim O'Quinn, C	9
1956	Unavailable	
1957	Doug Hoffman, OF	17
1958 1959	Bailey Hendley, OF/P Doug Hoffman, OF	33
1960	Bailey Hendley, OF/P	18
1961	Dave Lynn, C	22
1962	Johnny Jones, OF	21
1963 1964	Johnny Jones, OF Jack McCall, SS	19 20
1965	George Sutton, OF	22
1966	Jack McCall, SS	27
1967	Rusty Adkins, 2B	27
1968 1969	Don Russell, 3B Don Russell, 3B	30 42
1970	Don Russell, 3B	35
1971	Johnny Severs, OF	44
1972	Dave Van Volkenburg, 1B/P	27
1973	Smiley Sanders, OF	23
1974 1975	Lin Hamilton, C Kurt Seibert, SS	32 39
1976	Kurt Seibert, SS	50
1977	Steve Nilsson, 1B	45
1978 1979	Steve Nilsson, 1B	47 49
1980	Neil Simons, OF Neil Simons, OF	51
1981	Glenn Gallagher, OF	34
1982	Craig Roberson, 3B	48
1983 1984	Frank Russ, 2B Brooks Shumake, OF	36 42
1985	Bert Heffernan, C	45
1986	Bert Heffernan, C	55
1987	Bert Heffernan, C	45
1988 1989	Bert Heffernan, C Mike Couture, C	*62 55
1990	Brian Kowitz, OF	44
1991	Todd Stefan, SS	45
1992	Kevin Northrup, OF	51
1993 1994	Billy McMillon, OF Mike Hampton, 3B	<u>47</u> 47
1995	Gary Burnham, OF	46
1996	Gary Burnham, OF	61
1997	Matthew LeCroy, C	53
1998 1999	Patrick Boyd, OF Jason Harris, 1B	44 64
1333	Henrí Stanley, OF	64
2000	Patrick Boyd, OF	44
2001	Michael Johnson, 1B	43
2002	Michael Johnson, 1B Michael Johnson, 1B	*63
2003	Brad McCann, 3B	36
2005	Brad Chalk, OF	34
2006	Brad Chalk, OF	41
2007 2008	Andy D'Alessio, 1B Jeff Schaus, OF	33
2009	Brad Miller, SS	53
2010	Kyle Parker, OF	56
2011	Richie Shaffer, 1B	44
2012	Richie Shaffer, 3B	63 37
2013 2014	Shane Kennedy, 3B Tyler Slaton, OF	37 42
2015	Steven Duggar, OF	54
2016	Seth Beer, OF	62
2017	Seth Beer, OF	64
2018 2019	Seth Beer, OF Logan Davidson, SS	54 45
	5	

2	020°	Dylan Brewer, OF/1B	14
2	021	Dylan Brewer, OF/1B	29
2	022	Max Wagner, 3B	45
		CTOLEN DACEC	

1939 Teddy Boselli, SS 1940 Ace Parker, C

STOLEN BASES Year Player, Pos.

SB

4 7

1940	Ace Parker, C	4
1941	Joe Blalock, OF	7
1942	Joe Blalock, OF	10
1943	Homer Coker, C	8
	Hank Sullivan, C	8
1944	No Team	
1945	H.H.Tyler, 2B	6
1946	J.M. Looper, OF	4
	Sanford Quinn, OF	4
1947	Lynwood McMakin, 2B	6
	Dan Stroud, OF	6
1948		10
1940	J.R. Brown, OF	
	Ray Mathews, OF	10
1949	Frank Gillespie, 3B	5
1950	Fred Knoebel, OF	26
1951	Roby Crouch, 1B	14
1952	Billy O'Dell, P	3
1953		6
	Bill Barnett, OF	
1954	Wyman Morris, 3B	10
1955	Bill Barnett, OF	2
	Charlie Blackston, SS	2
	Jim Coleman, OF	2
1956	Bill Barnett, OF	4
		2
1957	Doug Hoffman, OF	
	Don Shealy, OF/P	2
1958	Larry Bagwell, 3B	4
	Doug Hoffman, OF	4
1959	Doug Hoffman, OF	11
1960		12
	Ty Cline, OF	
1961	Harry Pavilack, 3B	3
1962	Dave Ellisor, 3B	9
1963	Dave Ellisor, 3B	9
1964	Jack McCall, SS	3
1965		12
	Rusty Adkins, OF	
1966	Rusty Adkins, 2B	9
1967	Rusty Adkins, 2B	*17
1968	Keith Waters, OF	12
1969	Johnny Severs, OF	10
1970	Don Russell, 3B	9
1370		9
1071	Johnny Severs, OF	
1971	Johnny Severs, OF	17
1972	Charlie Ing, OF	7
1973	John Adeimy, SS	3
	Richard Haynes, 2B	3
	Craig White, OF	3
1974		4
19/4	Lin Hamilton, C	
	Charlie Ing, OF	4
	Mike Mahoney, OF	4
	Kurt Seibert, SS	4
1975	Billy Wingo, 2B	*22
1976	Kurt Seibert, SS	*13
1977	Steve Nilsson, 1B	*15
1978	Billy Weems, OF	*26
1979	Dave Buffamoyer, C	21
1980	Billy Weems, OF	*30
1981	Mike Mahoney, OF	12
		21
1982	Brooks Shumake, OF/3B	
1983	Brooks Shumake, SS	30
1984	Daniel Clause 1 CF	
1005	Brooks Shumake, OF	20
1985	Ray Williams, OF	20 16
1985		20
1986	Ray Williams, OF Bill Spiers, SS	20 16 35
1986 1987	Ray Williams, OF Bill Spiers, SS Ray Williams, OF	20 16 35 24
1986 1987 1988	Ray Williams, OF Bill Spiers, SS Ray Williams, OF Randy Mazey, OF	20 16 35 24 34
1986 1987 1988 1989	Ray Williams, OF Bill Spiers, SS Ray Williams, OF Randy Mazey, OF Henry Threadgill, 2B	20 16 35 24 34 *47
1986 1987 1988 1989 1990	Ray Williams, OF Bill Spiers, SS Ray Williams, OF Randy Mazey, OF Henry Threadgill, 2B Brian Kowitz, OF	20 16 35 24 34 *47 *34
1986 1987 1988 1989	Ray Williams, OF Bill Spiers, SS Ray Williams, OF Randy Mazey, OF Henry Threadgill, 2B Brian Kowitz, OF Kevin Northrup, OF	20 16 35 24 34 *47 *34 21
1986 1987 1988 1989 1990	Ray Williams, OF Bill Spiers, SS Ray Williams, OF Randy Mazey, OF Henry Threadgill, 2B Brian Kowitz, OF Kevin Northrup, OF	20 16 35 24 34 *47 *34
1986 1987 1988 1989 1990 1991 1992	Ray Williams, OF Bill Spiers, SS Ray Williams, OF Randy Mazey, OF Henry Threadgill, 2B Brian Kowitz, OF Kevin Northrup, OF	20 16 35 24 34 *47 *34 21
1986 1987 1988 1989 1990 1991 1992 1993	Ray Williams, OF Bill Spiers, SS Ray Williams, OF Randy Mazey, OF Henry Threadgill, 2B Brian Kowitz, OF Kevin Northrup, OF Kevin Northrup, OF Shane Monahan, 1B	20 16 35 24 34 *47 *34 21 *47
1986 1987 1988 1989 1990 1991 1992 1993 1994	Ray Williams, OF Bill Spiers, SS Ray Williams, OF Randy Mazey, OF Henry Threadgill, 2B Brian Kowitz, OF Kevin Northrup, OF Kevin Northrup, OF Shane Monahan, 1B Mike Hampton, 3B	20 16 35 24 34 *47 *34 21 *47 17 *39
1986 1987 1988 1989 1990 1991 1992 1993 1994 1995	Ray Williams, OF Bill Spiers, SS Ray Williams, OF Randy Mazey, OF Henry Threadgill, 2B Brian Kowitz, OF Kevin Northrup, OF Kevin Northrup, OF Shane Monahan, 1B Mike Hampton, 3B David Miller, 1B	20 16 35 24 34 *47 *34 21 *47 17 *39 27
1986 1987 1988 1989 1990 1991 1992 1993 1994 1995 1996	Ray Williams, OF Bill Spiers, SS Ray Williams, OF Randy Mazey, OF Henry Threadgill, 2B Brian Kowitz, OF Kevin Northrup, OF Kevin Northrup, OF Shane Monahan, 1B Mike Hampton, 3B David Miller, 1B	20 16 35 24 *47 *34 21 *47 17 *39 27 24
1986 1987 1988 1989 1990 1991 1992 1993 1994 1995	Ray Williams, OF Bill Spiers, SS Ray Williams, OF Randy Mazey, OF Henry Threadgill, 2B Brian Kowitz, OF Kevin Northrup, OF Kevin Northrup, OF Shane Monahan, 1B Mike Hampton, 3B David Miller, 1B	20 16 35 24 34 *47 *34 21 *47 17 *39 27
1986 1987 1988 1989 1990 1991 1992 1993 1994 1995 1996 1997	Ray Williams, OF Bill Spiers, SS Ray Williams, OF Randy Mazey, OF Henry Threadgill, 2B Brian Kowitz, OF Kevin Northrup, OF Kevin Northrup, OF Shane Monahan, 1B Mike Hampton, 3B David Miller, 1B Doug Livingston, 2B Brian Holstad, 2B	20 16 35 24 34 *47 *34 21 *47 17 *39 27 24 11
1986 1987 1988 1989 1990 1991 1992 1993 1994 1995 1996	Ray Williams, OF Bill Spiers, SS Ray Williams, OF Randy Mazey, OF Henry Threadgill, 2B Brian Kowitz, OF Kevin Northrup, OF Kevin Northrup, OF Shane Monahan, 1B Mike Hampton, 3B David Miller, 1B Doug Livingston, 2B Brian Holstad, 2B	20 16 35 24 34 *47 *34 21 *47 17 *39 27 24 11 15
1986 1987 1988 1989 1990 1991 1992 1993 1994 1995 1996 1997 1998	Ray Williams, OF Bill Spiers, SS Ray Williams, OF Randy Mazey, OF Henry Threadgill, 2B Brian Kowitz, OF Kevin Northrup, OF Kevin Northrup, OF Shane Monahan, 1B Mike Hampton, 3B David Miller, 1B Doug Livingston, 2B Brian Holstad, 2B Brian Holstad, 3B Doug Roper, SS	20 16 35 24 *47 *34 21 *47 17 *39 27 24 11 15 15
1986 1987 1988 1989 1990 1991 1992 1993 1994 1995 1996 1997 1998	Ray Williams, OF Bill Spiers, SS Ray Williams, OF Randy Mazey, OF Henry Threadgill, 2B Brian Kowitz, OF Kevin Northrup, OF Kevin Northrup, OF Shane Monahan, 1B Mike Hampton, 3B David Miller, 1B Doug Livingston, 2B Brian Holstad, 2B Brian Holstad, 3B Doug Roper, SS Henrí Stanley, OF	20 16 35 24 *47 *34 21 *47 17 *39 27 24 11 15 15 27
1986 1987 1988 1999 1990 1991 1992 1993 1994 1995 1996 1997 1998	Ray Williams, OF Bill Spiers, SS Ray Williams, OF Randy Mazey, OF Henry Threadgill, 2B Brian Kowitz, OF Kevin Northrup, OF Kevin Northrup, OF Shane Monahan, 1B Mike Hampton, 3B David Miller, 1B Doug Livingston, 2B Brian Holstad, 2B Brian Holstad, 3B Doug Roper, SS Henrí Stanley, OF Casey Stone, OF	20 16 35 24 *47 *34 21 *47 17 *39 27 24 11 15 15 27 25
1986 1987 1988 1989 1990 1991 1992 1993 1994 1995 1996 1997 1998	Ray Williams, OF Bill Spiers, SS Ray Williams, OF Randy Mazey, OF Henry Threadgill, 2B Brian Kowitz, OF Kevin Northrup, OF Kevin Northrup, OF Shane Monahan, 1B Mike Hampton, 3B David Miller, 1B Doug Livingston, 2B Brian Holstad, 2B Brian Holstad, 3B Doug Roper, SS Henrí Stanley, OF	20 16 35 24 *47 *34 21 *47 17 *39 27 24 11 15 15 27
1986 1987 1988 1999 1990 1991 1992 1993 1994 1995 1996 1997 1998	Ray Williams, OF Bill Spiers, SS Ray Williams, OF Randy Mazey, OF Henry Threadgill, 2B Brian Kowitz, OF Kevin Northrup, OF Kevin Northrup, OF Shane Monahan, 1B Mike Hampton, 3B David Miller, 1B Doug Livingston, 2B Brian Holstad, 2B Brian Holstad, 3B Doug Roper, SS Henrí Stanley, OF Casey Stone, OF	20 16 35 24 *47 *34 21 *47 17 *39 27 24 11 15 15 27 25
1986 1987 1988 1999 1990 1991 1992 1993 1994 1995 1996 1997 1998	Ray Williams, OF Bill Spiers, SS Ray Williams, OF Randy Mazey, OF Henry Threadgill, 2B Brian Kowitz, OF Kevin Northrup, OF Kevin Northrup, OF Shane Monahan, 1B Mike Hampton, 3B David Miller, 1B Doug Livingston, 2B Brian Holstad, 2B Brian Holstad, 3B Doug Roper, SS Henri Stanley, OF Casey Stone, OF Casey Stone, OF Jeff Baker, 3B	20 16 35 24 34 *47 *34 21 17 *39 27 24 11 15 15 27 25 25 17
1986 1987 1988 1989 1990 1991 1992 1993 1994 1995 1996 1997 1998 1999 2000 2001 2002	Ray Williams, OF Bill Spiers, SS Ray Williams, OF Randy Mazey, OF Henry Threadgill, 2B Brian Kowitz, OF Kevin Northrup, OF Kevin Northrup, OF Shane Monahan, 1B Mike Hampton, 3B David Miller, 1B Doug Livingston, 2B Brian Holstad, 2B Brian Holstad, 3B Doug Roper, SS Henrí Stanley, OF Casey Stone, OF Casey Stone, OF Lydra Stanley, OF Casey Stone, OF Lydra Stanley, OF Casey Stone, OF Lydra Stanley, OF Lydra S	20 16 35 24 34 *47 *34 21 *47 17 27 24 11 15 15 27 25 25 17 17
1986 1987 1988 1989 1990 1991 1992 1993 1994 1995 1996 1997 1998 2000 2001 2002	Ray Williams, OF Bill Spiers, SS Ray Williams, OF Randy Mazey, OF Henry Threadgill, 2B Brian Kowitz, OF Kevin Northrup, OF Kevin Northrup, OF Shane Monahan, 1B Mike Hampton, 3B David Miller, 1B Doug Livingston, 2B Brian Holstad, 2B Brian Holstad, 3B Doug Roper, SS Henrí Stanley, OF Casey Stone, OF Casey Stone, OF Jeff Baker, 3B Khalil Greene, SS Garrick Evans, OF	20 16 35 24 34 *47 *34 21 *47 17 *39 27 24 11 15 15 27 25 25 25 17 17 8
1986 1987 1988 1989 1990 1991 1992 1993 1994 1995 1996 1997 1998 1999 2000 2001 2002	Ray Williams, OF Bill Spiers, SS Ray Williams, OF Randy Mazey, OF Henry Threadgill, 2B Brian Kowitz, OF Kevin Northrup, OF Kevin Northrup, OF Shane Monahan, 1B Mike Hampton, 3B David Miller, 1B Doug Livingston, 2B Brian Holstad, 2B Brian Holstad, 3B Doug Roper, SS Henrí Stanley, OF Casey Stone, OF Casey Stone, OF Lydra Stanley, OF Casey Stone, OF Lydra Stanley, OF Casey Stone, OF Lydra Stanley, OF Lydra S	20 16 35 24 34 *47 *34 21 *47 17 27 24 11 15 15 27 25 25 17 17

2006	Tyler Colvin, OF	23
2007	Taylor Harbin, SS	14
2008	Stan Widmann, SS	14
2009	Brad Miller, SS	16
2010	John Hinson, 3B	25
2011	John Hinson, 3B	23
2012	Thomas Brittle, OF	15
2013	Shane Kennedy, 3B	22
2014	Steven Duggar, OF	25
2015	Tyler Krieger, DH	14
2016	Eli White, SS	24
2017	Chase Pinder, OF	13
2018	Logan Davidson, SS	10
2019	Sam Hall, OF/INF	*30
2020°	Dylan Brewer, OF/1B	3
	Elijah Henderson, OF/INF	3 3 3
	Kier Meredith, OF	3
	James Parker, INF	3
	Bryce Teodosio, OF	3
2021	Dylan Brewer, OF/1B	6
	Kier Meredith, OF	6
	Bryce Teodosio, OF	6
2022	Dylan Brewer, OF	7

PITCHING

	iiioiiiia	
	ERA	
Year	Player (Throws)	ERA
1953	Billy O'Dell (L)	1.36
1954	Billy O'Dell (L)	0.79
1955	Unavailable	
1956	Johnny Drake (R)	2.56
1957	Harold Stowe (L)	3.58
1958	Harold Stowe (L)	2.34
1959	Harold Stowe (L)	1.57
1960	Jimmy Roller (R)	2.76
1961	Gene Harbeson (R)	3.31
1962	Tommy Lyon (L)	3.62
1963	Greg Casey (R)	2.66
1964	Bob Lowell (R)	2.41
1965	Tommy Chapman (L)	1.80
1966	Charlie Watson (R)	3.43
1967	Bill Parmer (R)	1.14
1968	John Curtis (L)	1.80
1969	Jay Bevis (R)	*1.59
1970	Jay Bevis (R)	1.12
1971	Rusty Gerhardt (L)	2.17
1972	Rusty Gerhardt (L)	2.22
1973 1974	Steve Cline (R)	2.12
1974	Steve Cline (R)	1.84
1976	Randy Quintrell (L) Ron Musselman (R)	2.11
1977	Brian Snyder (L)	*1.19
1978	Tommy Qualters (L)	*0.79
1979	Mike Sullivan (R)	*1.98
1980	Bill Duke (R)	*2.24
1981	Jeff Gilbert (R)	3.25
1982	Jimmy Key (L)	3.25 2.79
1983	Jeff Gilbert (R)	2.25
1984	Scott Parrish (R)	2.20
1985	George Stone (R)	3.89
1986	Oliver Whitaker (L)	3.12
1987	Alan Botkin (L)	2.54
1988	Jerome Santivasci (R)	1.98
1989	Jerome Santivasci (R)	1.36
1990	Tim Parker (R)	2.97 *2.33
1991	Jason Angel (R)	*2.33
1992	Mike Holtz (L)	1.26
1993	Scott Winchester (R)	2.61
1994	Mike Holtz (L)	1.66
1995	Scott Winchester (R)	0.59
1996	Kris Benson (R)	*2.02 4.73
1997	Ryan Mottl (R)	4.73
1998	Scott Clackum (R)	1.11
1999	Chris Heck (L)	2.23
2000	Nick Glaser (R)	2.45
2001	Steve Reba (R)	2.58
2002	Matt Henrie (R)	3.12
2003	Jason Berken (R)	3.19
2004	Jason Berken (R)	2.53
2005	Stephen Faris (R)	2.60
2006 2007	Stephen Faris (R)	2.36
2007	Stephen Clyne (R)	2.58
2008	Matt Vaughn (R)	3.10
2010	Tomas Cruz (R) Alex Frederick (R)	3.33
2010	David Haselden (R)	2.23
2011	Scott Firth (R)	2.09
2012	OCOLL I II III (IV)	2.03

2013	Matthew Crownover (L) 2.19
2014	Daniel Gossett (R)	1.93
2015	Matthew Crownover (L	.) 1.82
2016	Pat Krall (L)	*1.67
2017	Charlie Barnes (L)	3.20
2018	Carson Spiers (R)	2.08
2019	Davis Sharpe (R)	3.20
2020°	Carson Spiers (R)	#0.00
2021	Geoffrey Gilbert (L)	2.23
2022	Jackson Lindley (R)	4.28
# - no	Tiger pitched 40.0	innings,
therefo	re only Tigers with 10.0) innings
pitched	d qualified.	

WINS

Year Player (Throws)

Year	Player (Throws)	W
1952	Billy O'Dell (L)	5
1953	Billy O'Dell (L)	6
1954	Billy O'Dell (L)	*8
1955	Leonard Humphries (R)	3
1956		4
	Johnny Drake (R)	
1957	Harold Stowe (L)	3
1958	Harold Stowe (L)	*^14
1959	Harold Stowe (L)	7
1960	Jimmy Roller (R)	5
1961	Damon Vincent (R)	5
		*7
1962	Tommy Lyon (L)	
1963	Greg Casey (R)	4
1964	Tommy Chapman (L)	6
1965	Bill Parmer (R)	5
	Charlie Watson (R)	5
1066		6
1966	Charlie Watson (R)	
1967	Bill Parmer (R)	*9
1968	Nelson Gibson (R)	7
1969	Dave Van Volkenburg (L)) 9
1970	Rusty Gerhardt (L)	*9
1971	Rusty Gerhardt (L)	*11
		7
1972	Rusty Gerhardt (L)	
1973	Steve Cline (R)	*7
1974	Steve Cline (R)	*9
1975	Chuck Porter (R)	*8
1976	Chuck Porter (R)	*12
		*12
1977	Ron Musselman (R)	
1978	Mike Brown (R)	9
1979	Mike Sullivan (R)	*10
1980	Mike Brown (R)	9
1981	Jeff Gilbert (R)	8
1301		8
4000	Scott Parrish (R)	
1982	Jeff Gilbert (R)	*9
	Jimmy Key (L)	*9
1983	Scott Parrish (R)	6
	Tim Rice (L)	6
1984	Scott Parrish (R)	7
1304		
	John Pawlowski (R)	7
	George Stone (R)	7
1985	John Pawlowski (R)	9
	George Stone (R)	9
1986	Bill Steele (R)	9
1987	Brian Barnes (L)	*12
1988	Brian Barnes (L)	*13
1989	Brian Barnes (L)	*16
1990	Dave Tripp (R)	8
1991	Jason Angel (R)	*14
1992	Scott Miller (R)	11
1993	Chad Phillips (L)	12
1994	Andy Taulbee (R)	12
1995	Jason Dawsey (L)	11
1996	Kris Benson (R)	14
1997	Ryan Mottl (R)	10
1998	Ryan Mottl (R)	9
1999	Matt Additon (R)	6
	Thomas Boozer (L)	6
	Chris Heck (L)	6
	Mike Paradis (R)	6
2000	Ryan Mottl (R)	10
2000		12
	Steve Reba (R)	
2002	Matt Henrie (R)	13
l	Steve Reba (R)	13
2003	Tyler Lumsden (L)	8
2004	Kris Harvey (R)	6
2005	Josh Cribb (R)	8
2000		
0000	Robert Rohrbaugh (L)	8
2006	Jason Berken (R)	9
	Josh Cribb (R)	9
	Stephen Faris (R)	9
2007	Alan Farina (R)	6
	Ryan Hinson (L)	6
	•	
	David Kopp (R)	6
2008	D.J. Mitchell (R)	6

	Graham Stoneburner (R)	6
2009	Casey Harman (L)	7
	Graham Stoneburner (R)	7
2010	Scott Weismann (R)	9
2011	Justin Sarratt (R)	7
2012	Dominic Leone (R)	7
	Kevin Pohle (R)	7
2013	Daniel Gossett (R)	10
2014	Matthew Crownover (L)	8
2015	Matthew Crownover (L)	*10
2016	Pat Krall (L)	10
2017	Tyler Jackson (R)	9
2018	Brooks Crawford (R)	*8
2019	Mat Clark (L)	9
2020°	Carson Spiers (R)	3
2021	Nick Clayton (R)	6
2022	Mack Anglin (R)	6
	Jackson Lindley (R)	6

	APPEARANCES	
Year	Player (Throws)	App.
1952	Billy O'Dell (L)	10
1953	Billy O'Dell (L)	11
1954	Billy O'Dell (L)	14
1955	Leonard Humphries (R)	7
1956	Leonard Humphries (R)	9
1957 1958	Harold Stowe (L) Harold Stowe (L)	9 *^21
1959	Harold Stowe (L)	19
1960	Jimmy Roller (R)	14
1961	Gene Harbeson (R)	12
1962	Tommy Lyon (L)	13
1963	Tommy Lyon (L)	14
1964	Tommy Chapman (L)	12
1965	Charlie Watson (R)	14
1966	Charlie Watson (R)	15
1967 1968	Pete Myers (R)	16 13
1969	Tom Hudgins (R) Jay Bevis (R)	16
1970	Jay Bevis (R)	20
1971	Jay Bevis (R)	16
	Rusty Gerhardt (L)	16
1972	Jay Bevis (R)	17
1973	Jimmy Baker (R)	18
1974	Larry Meekins (R)	18
1975	Larry Meekins (R)	14
1076	Chuck Porter (R)	14
1976	Chuck Porter (R)	15
1977	Randy Quintrell (L) Ron Musselman (R)	15 17
1978	Dave Woessner (R)	20
1979	Mike Sullivan (R)	17
1980	Billy Trapp (R)	28
1981	Jimmy Key (L)	18
1982	Lee Wiles (R)	22
1983	Lynn Martin (R)	24
1984	John Pawlowski (R)	22
1985 1986	John Burnett (L) Mike Huggins (R)	*22 22
1987	Phillip Lowery (R)	23
1988	Brian Barnes (L)	22
	Mike Milchin (L)	22
	Jerome Santivasci (R)	22
1989	Jerome Santivasci (R)	27
1990	Ron Frazier (R)	24
1991	Eric Bradford (R)	25
1992 1993	Aaron Jersild (L) Andy Taulbee (R)	32 30
1994	Scott Winchester (R)	28
1995	Scott Winchester (R)	33
1996	David Shepard (R)	27
1997	Matt Additon (R)	24
	Scott Clackum (R)	24
1998	Scott Clackum (R)	23
1999	Matt Additon (R)	26
2000	Nick Glaser (R) Josh Cram(R)	33
2001	Tyler Lumsden (L)	28 27
2003	Robert Rohrbaugh (L)	26
2003	Patrick Hogan (R)	24
2005	Jeff Hahn (R)	25
2006	Daniel Moskos (L)	33
2007	Stephen Clyne (R)	31
2008	Matt Vaughn (R)	30
2009	Ryan Hinson (L)	28
2010	Alex Frederick (R) Alex Frederick (R)	27
2011 2012	Scott Firth (R)	27 24
2012	Jonathan Meyer (R)	24
	-,-,-,-,-,-,-,-,-,-,-,-,-,-,-,-,-,-,-,-,	

2013	Matt Campbell (R)	24
	Kyle Schnell (R)	24
2014	Drew Moyer (R)	28
2015	Pat Krall (L)	27
2016	Pat Krall (L)	29
2017	Ryley Gilliam (R)	27
2018	Carson Spiers (R)	29
2019	Carson Spiers (R)	30
2020°	Carson Spiers (R)	9
2021	Geoffrey Gilbert (L)	28
2022	Jackson Lindley (R)	31

	STARTS	
Year		Starts
1952	Billy O'Dell (L)	7
1953 1954	Billy O'Dell (L)	<u>8</u> 11
1955	Billy O'Dell (L) Leonard Humphries (R)	6
1956	Leonard Humphries (R)	7
1957	Harold Stowe (L)	7
1958	Harold Stowe (L)	15
1959	Harold Stowe (L)	<u>9</u> 7
1960 1961	Dave Sprouse (R) Damon Vincent (R)	10
1962	Tommy Lyon (L)	9
	Dave Olson (R)	9
1963	Damon Vincent (R)	6
1964	Tommy Chapman (L)	11
1965 1966	Tommy Chapman (L) Bill Parmer (R)	9
1967	Bill Parmer (R)	10
1968	Tom Hudgins (R)	10
1969	Rusty Gerhardt (L)	15
1970	Rusty Gerhardt (L)	14
1971 1972	Rusty Gerhardt (L) Rusty Gerhardt (L)	14 12
1973	Steve Cline (R)	9
1974	Steve Cline (R)	13
1975	Chuck Porter (R)	13
1976	Ron Musselman (R)	14
1977	Chuck Porter (R)	14 15
1978	Ron Musselman (R) Mike Sullivan (R)	13
1979	Brian Snyder (L)	14
1980	Mike Brown (R)	15
	Jimmy Key (L)	15
1981	Jimmy Key (L)	15
1982 1983	Jimmy Key (L) Scott Parrish (R)	16 12
1984	George Stone (R)	11
1985	John Pawlowski (R)	17
	George Stone (R)	17
1986	Bill Steele (R)	16
1987 1988	Brian Barnes (L) Brian Barnes (L)	17 * 19
1989	Brian Barnes (L)	19
1990	Tim Parker (R)	17
1991	Jason Angel (R)	16
1992 1993	Jason Angel (R)	17 15
1993	Chad Phillips (L) Jeff Sauve (R)	15
1994	Andy Taulbee (R)	18
1995	Jason Dawsey (L)	19
1996	Kris Benson (R)	19
1997	Ryan Mottl (R)	16 16
1998 1999	Ryan Mottl (R) Ryan Mottl (R)	17
2000	Ryan Mottl (R)	19
2001	Steve Reba (R)	17
2002	Steve Reba (R)	19
2003	Tyler Lumsden (L)	16
2004	Kris Harvey (R) Tyler Lumsden (L)	14 14
2005	Robert Rohrbaugh (L)	16
2006	Jason Berken (R)	18
	Stephen Faris (R)	18
2007	David Kopp (R)	*18
2008	D.J. Mitchell (R) Graham Stoneburner (R)	14
2009	Chris Dwyer (L)	*17
2010	Casey Harman (L)	*19
2011	Justin Sarratt (R)	13
2012	Dominic Leone (R)	16
2013 2014	Daniel Gossett (R) Matthew Crownover (L)	16 16
2014	Matthew Crownover (L)	16
_010	Zach Erwin (L)	16
2016	Charlie Barnes (L)	16
2017	Charlie Barnes (L)	16

	Alex Eubanks (R)	16
	Pat Krall (L)	16
2018	Brooks Crawford (R)	16
	Jake Higginbotham (L)	16
2019	Davis Sharpe (R)	14
2020°	Davis Sharpe (R)	4
	Spencer Strider (R)	4
	Sam Weatherly (L)	4
2021	Keyshawn Askew (L)	11
2022	Mack Anglin (R)	15
	Billy Barlow (R)	15

2021	Keyshawn Askew (L)	11	
2022	Mack Anglin (R)	15	
	Billy Barlow (R)	15	ľ
	LIEF APPEARANC		١.
Year	Player (Throws)	RA	١.
1952	Gerald Dempsey (R)	3	
	Charlie Hall (R) Robby Saylors (L)	3 3	
1953	Bubba Free (R)	4	
1954		3	
1554	Billy O'Dell (L)	3	
1955	Bill Toth (R)	5	
1956	Bill Toth (R)	7	ľ
1957	Frank Elrod (L)	4	
1958		8	١.
	Harold Stowe (L)	10	
1960	Jimmy Roller (R)	9	
	Jimmy Roller (R)	8	
1962	Bill Burnette (R) Tommy Lyon (L)	9 10	
1964		9	
	Charlie Watson (R)	11	
1966	Bill James (R)	9	
1967	Pete Myers (R)	11	
1968	Alan Demarest (R)	9	ľ
1969	Jay Bevis (R)	15	١.
	Jay Bevis (R)	20	
	Jay Bevis (R)	16	١.
1972	Jay Bevis (R)	16	
	Jimmy Baker (R) Larry Meekins (R)	17 18	
1975	Tommy Qualters (R)	13	
1976		9	
	Dave Woessner (R)	14	
1978	Dave Woessner (R)	19	
1979		12	
	Dave Woessner (R)	12	
1980	Billy Trapp (R)	28	١.
1981		15	١.
	Lee Wiles (R)	22	
1983 1984	Lynn Martin (R) John Pawlowski (R)	24 18	
1985		*22	
1986	Mike Huggins (R)	22	
1987	Phillip Lowery (R)	21	
	Mike Milchin (L)	22	'
	Jerome Santivasci (R)	22	
1989	Jerome Santivasci (R)	27	
	Eric Bradford (R)		
1991	Eric Bradford (R)	25	١.
1992	Aaron Jersild (L)	32	
1993	Scott Winchester (R)	26 28	
1994	Scott Winchester (R) Scott Winchester (R)	33	
1996	David Shepard (R)	27	
1997	Matt Additon (R)	24	
_	Scott Clackum (R)	24	ľ
1998	Scott Clackum (R)	23	
1999	Matt Additon (R)	21	
2000	Nick Glaser (R)	33	
2001	Josh Cram (R)	28	
2002	Thomas Boozer (L)	26	
2003	Robert Rohrbaugh (L)	25 24	
2004	Patrick Hogan (R) Jeff Hahn (R)	23	
2006	Daniel Moskos (L)	33	
2007	Stephen Clyne (R)	31	
2008	Matt Vaughn (R)	29	
2009	Ryan Hinson (L)	26	
2010	Casey Harman (L)	32	ľ
2011	Alex Frederick (R)	25	
2012	Scott Firth (R)	24	
2013	Matt Campell (R)	24	
2014	Kyle Schnell (R)	24	
2014	Drew Moyer (R)	28 27	
2015 2016	Pat Krall (L) Pat Krall (L)	26	1
2010	Ryley Gilliam (R)	27	
2018	Carson Spiers (R)	29	

2020°	Carson Spiers (R)	9
2021	Geoffrey Gilbert (L)	28
2022	Jackson Lindley (R)	31

С	OMPLETE GAMES	
Year	Player (Throws)	CG
1952	Billy O'Dell (L)	4
1953	Billy O'Dell (L)	6
1954	Billy O'Dell (L)	9
1955	George Compton (R)	3 3
1956	Johnny Drake (R)	
1957	Harold Stowe (L)	4
1958 1959	Harold Stowe (L)	8 4
1960	Harold Stowe (L) Bailey Hendley (R)	2
1300	Jimmy Roller (R)	2
1961	Gene Harbeson (R)	_ <u>-</u>
1501	Damon Vincent (R)	4
1962	Tommy Lyon (L)	
1963	Greg Casey (R)	5 2
	Tommy Chapman (L)	2
1964	Tommy Chapman (L)	6
1965	Tommy Chapman (L)	5
1966	Charlie Watson (R)	3
1967	Laval Johnson (L)	2
	Pete Myers (R)	2
	Bill Parmer (R)	2
	Charlie Watson (R)	2
1968	Bill James (R)	4
1969	Dave Van Volkenburg (L)	7
1970	Rusty Gerhardt (L)	*8
1971 1972	Rusty Gerhardt (L) Rusty Gerhardt (L)	*6 6
1973	Steve Cline (R)	3
1973	Lindsay Graham (R)	3
1974	Steve Cline (R)	*7
1975	Randy Quintrell (L)	5
1976	Chuck Porter (R)	*11
1977	Ron Musselman (R)	*8
1978	Mike Brown (R)	6
1979	Mike Sullivan (R)	5
1980	Mike Brown (R)	5
1981	Jeff Gilbert (R)	7
1982	Jimmy Key (L)	5 7 *7 2
1983	Jeff Gilbert (R)	
1984	Scott Parrish (R)	5
1985	George Stone (R)	8
1986	Bill Steele (R)	2
1987	Brian Barnes (L)	5
1988	Alan Botkin (L)	<u>5</u>
1989	Brian Barnes (L) Brian Barnes (L)	*9
1990	Tim Parker (R)	- 5
1991	Jason Angel (R)	5 3
1992	Scott Miller (R)	2
1993	Jason Dawsey (L)	2 2 1
1994	Kris Benson (R)	1
	Jason Dawsey (L)	1
	Billy Koch (R)	1
1995	Jason Dawsey (L)	4
1996	Kris Benson (R)	7
1997	Ryan Mottl (R)	2
	Matt White (L)	2
1998	Ryan Mottl (R)	1
	Matt White (L)	1
1999	Ryan Mottl (R)	1
2000	Ryan Mottl (R)	2
2001	Steve Reba (R)	
2002	Steve Reba (R) Tyler Lumsden (L)	1
2003	Robert Rohrbaugh (L)	$\frac{1}{1}$
2005	Josh Cribb (R)	*3
2000	Stephen Faris (R)	*3
2006	Josh Cribb (R)	1
2000	Stephen Faris (R)	1
2007	David Kopp (R)	1
2008	D.J. Mitchell (R)	1
	Graham Stoneburner (R)	1
2009	Chris Dwyer (L)	1
2010	Casey Harman (L)	1
2011	Jonathan Meyer (R)	1
2012	No Complete Games	
2013	Daniel Gossett (R)	1
2014	Daniel Gossett (R)	2
2015	Brody Koerner (R)	1
2016	Alex Eubanks (R)	1

Pat Krall (L) 2017 Alex Eubanks (R) 2018 No Complete Games

2019	No Complete Games	
2020°	No Complete Games	
2021	Nick Hoffmann (R)	1
2022	No Complete Games	

	SHUTOUTS	
Year	Player (Throws)	SHO
1947	Joe Hazle (R)	1
1948	Nig Griffith (R)	1
1949	Bob Gaddis (R)	1
1950	Bill Ford (R)	1
1951	Bob Hughes (L) No Individual Shutouts	
1952	No Individual Shutouts	
1953	Billy O'Dell (L)	2
1954	Billy O'Dell (L)	3
1955	No Individual Shutouts	
1956	No Individual Shutouts	
1957	Don Shealy (R)	1
1958 1959	No Individual Shutouts Bailey Hendley (R)	1
1333	Harold Stowe (L)	1
1960	Jimmy Roller (R)	1
1961	No Individual Shutouts	
1962	Damon Vincent (R)	1
1963	No Individual Shutouts	
1964	Greg Casey (R)	1
1965 1966	Tommy Chapman (L) Charles Watson (R)	<u>2</u>
1967	Laval Johnson (L)	1
1507	Pete Myers (R)	1
	Bill Parmer (R)	1
1968	John Curtis (L)	1
	Alan Demarest (R)	1
	Nelson Gibson (R)	1
	Tom Hudgins (R)	1
1969	Bill James (R) Rusty Gerhardt (L)	1
1909	Tom Hudgins (R)	1
1970	Rusty Gerhardt (L)	1
	Dave Van Volkenburg (L)	
1971	Dave Van Volkenburg (L)	
1972	Lindsay Graham (R)	*3
1973	Lindsay Graham (R)	2
1974	Ty Cline (L)	2
1975 1976	Randy Quintrell (L) Ron Musselman (R)	* 4
1977	Tommy Qualters (R)	*3
1978	Mike Brown (R)	*2
	Mike Sullivan (R)	*2
1979	Mike Sullivan (R)	*2
1980	Mike Brown (R)	*2
1981	Bill Duke (R)	*2
1901	Jeff Gilbert (R) Jimmy Key (L)	1
	Scott Parrish (R)	1
1982	Jeff Gilbert (R)	2
1983	Scott Parrish (R)	*1
1984	Scott Parrish (R)	*2
1985	John Pawlowski (R)	2
1986	No Individual Shutouts	2
1987	Alan Botkin (L)	2
1988	Oliver Whitaker (L) Alan Botkin (L)	1
1500	David Tripp (R)	1
1989	Brian Barnes (L)	1
	Ron Frazier (R)	1
1990	Tim Parker (R)	3
1991	Jason Angel (R)	*2
1992	Scott Miller (R) No Individual Shutouts	*2
1993	No Individual Shutouts	
1994	No Individual Shutouts	
1995	Jason Dawsey (L)	2
1996	Kris Benson (R)	*4
1997	No Individual Shutouts	
1998	No Individual Shutouts	
1999	No Individual Shutouts	1
2000 2001	Ryan Mottl (R) Steve Reba (R)	1
2001	No Individual Shutouts	
2003	Tyler Lumsden (L)	1
2004	No Individual Shutouts	
2005	Josh Cribb (R)	*2
2006	No Individual Shutouts	
2007	No Individual Shutouts	
2008	Graham Stoneburner (R)	*1
2009 2010	No Individual Shutouts No Individual Shutouts	
2010	marviduai Silutouts	

2019 Carson Spiers (R)

29

*2

2011	No Individual Shutouts	
2012	No Individual Shutouts	
2013	Daniel Gossett (R)	1
2014	Daniel Gossett (R)	*2
2015	Brody Koerner (R)	*1
2016	No Individual Shutouts	
2017	Alex Eubanks (R)	*2
2018	No Individual Shutouts	
2019	No Individual Shutouts	
2020°	No Individual Shutouts	
2021	No Individual Shutouts	
2022	No Individual Shutouts	

SAVES

	SAVES	_
Year	Player (Throws)	Svs
1969	Jay Bevis (R)	6
1970	Jay Bevis (R)	5
1971	Jay Bevis (R)	4
1972	Jay Bevis (R)	5
1973	Jimmy Baker (R)	3
	Lindsay Graham (R)	3
1974	Larry Meekins (R)	3
1975	Tommy Qualters (R)	6
1976	Houston Matthews (R)	4
1977	Dave Woessner (R)	_ 5
		6
1978	Dave Woessner (R)	
1979	Len Bradley (R)	
1980	Len Bradley (R)	5 7 2
1981	Lynn Martin (R)	
	Tim Rice (L)	2
1982	Roger Hackett (L)	2
	David Hess (R)	2
	Lee Wiles (R)	2
1983	Lynn Martin (R)	4
1984	John Pawlowski (R)	4
1985	John Burnett (L)	*4
1986	Chuck Baldwin (R)	5
1987	Doug Marchal (R)	5
1988	Mike Milchin (L)	8
1989	Jerome Santivasci (R)	6
1990	Ron Frazier (R)	4
1991	Eric Bradford (R)	2
	Mike Holtz (L)	2
	Scott Miller (R)	2
	Chad Phillips (L)	2
1992	Aaron Jersild (L)	7
1993	Scott Winchester (R)	10
1994	Scott Winchester (R)	10
1995	Scott Winchester (R)	*14
1996	David Shepard (R)	5
1997	Matt Additon (R)	<u>5</u>
1998	Scott Clackum (R)	*9
1999	Chris Heck (L)	<u>5</u>
2000	Nick Glaser (R)	*15
2001	Josh Cram (R)	6
2001	Paul Harrelson (R)	8
2002		6
	Paul Harrelson (R)	
2004	Patrick Hogan (R)	*10
2005	Jeff Hahn (R)	
2006	Daniel Moskos (L)	10
2007	Daniel Moskos (L)	6
2008	Matt Vaughn (R)	11
2009	Tomas Cruz (R)	4
	Matt Vaughn (R)	4
2010	Alex Frederick (R)	4
2011	Scott Weismann (R)	7
2012	Scott Firth (R)	3 7
2013	Matt Campbell (R)	7
2014	Matt Campbell (R)	8
2015	Taylor Vetzel (R)	4
2016	Pat Krall (L)	5
2017	Ryley Gilliam (R)	4
2018	Ryley Gilliam (R)	*11
2019	Carson Spiers (R)	11
2020°	Carson Spiers (R)	4
2021	Nick Hoffmann (R)	4
2022	Ryan Ammons (L)	8

INNINGS PITCHED

Year	Player (Throws)	IP
1952	Billy O'Dell (L)	56.0
1953	Billy O'Dell (L)	72.1
1954	Billy O'Dell (L)	91.1
1955	Leonard Humphries (R)	42.0
1956	Johnny Drake (R)	45.2
1957	Harold Stowe (L)	55.1
1958	Harold Stowe (L) *^	126.2
1959	Harold Stowe (L)	97.1
1960	Jimmy Roller (R)	71.2

1961	Damon Vincent (R)	61.1
1962	Tommy Lyon (L)	82.0
1963	Damon Vincent (R)	44.1
1964	Tommy Chapman (L)	89.1
1965	Tommy Chapman (L)	85.0
1966	Charlie Watson (R)	65.2
1967	Bill Parmer (R)	71.0
1968	Nelson Gibson (R)	62.0
1969	Dave Van Volkenburg (L	
1970	Rusty Gerhardt (L)	*100.1
1971	Rusty Gerhardt (L)	*108.0
1972	Rusty Gerhardt (L)	*85.0
1973	Lindsay Graham (R)	60.2
1974	Steve Cline (R)	*102.2
1975	Chuck Porter (R)	*81.1
1976	Chuck Porter (R)	*119.0
1977	Ron Musselman (R)	*117.1
1978	Mike Brown (R)	83.1
1979	Mike Sullivan (R)	*91.0
1980	Jimmy Key (L)	*111.1
1981	Jeff Gilbert (R)	102.1
1982	Jimmy Key (L)	*116.0
1983	Scott Parrish (R)	62.2
1984	George Stone (R)	80.2
1985	George Stone (R)	127.1
1986	Bill Steele (R)	109.1
1987	Brian Barnes (L)	120.2
1988	Brian Barnes (L)	*137.2
1989	Brian Barnes (L)	*146.0
1990	Tim Parker (R)	97.0
1991	Jason Angel (R)	108.0
1992	Jason Angel (R)	105.1
1993	Andy Taulbee (R)	97.1
1994	Andy Taulbee (R)	114.2
1995	Jason Dawsey (L)	129.1
1996	Kris Benson (R)	*156.0
1997	Ryan Mottl (R)	106.2
1998	Ryan Mottl (R)	101.0
1999	Ryan Mottl (R)	99.2
2000	Ryan Mottl (R)	107.0
2001	Steve Reba (R)	108.0

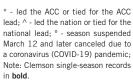
2002	Matt Henrie (R)	112.2
	Steve Reba (R)	112.2
2003	Tyler Lumsden (L)	86.0
2004	Tyler Lumsden (L)	81.1
2005	Josh Cribb (R)	109.1
2006	Stephen Faris (R)	103.0
2007	David Kopp (R)	99.2
2008	D.J. Mitchell (R)	98.2
2009	Casey Harman (L)	86.2
2010	Casey Harman (L)	*121.0
2011	Justin Sarratt (R)	80.2
2012	Dominic Leone (R)	84.0
2013	Daniel Gossett (R)	98.1
2014	Daniel Gossett (R)	107.1
2015	Matthew Crownover (L)	109.0
2016	Charlie Barnes (L)	94.2
2017	Alex Eubanks (R)	105.2
2018	Brooks Crawford (R)	80.2
2019	Davis Sharpe (R)	84.1
2020°	Sam Weatherly (L)	22.2
2021	Keyshawn Askew (L)	57.0
2022	Mack Anglin (R)	76.1

BATTERS FACED			
Year	Player (Throws)	BF	
1960	Jimmy Roller (R)	289	
1961	Damon Vincent (R)	286	
1962	Tommy Lyon (L)	346	
1963	Tommy Lyon (L)	198	
1964	Tommy Chapman (L)	394	
1965	Tommy Chapman (L)	364	
1966	Charlie Watson (R)	276	
1967	Bill Parmer (R)	290	
1968	Nelson Gibson (R)	257	
1969	Dave Van Volkenburg (L)	407	
1970	Rusty Gerhardt (L)	410	
1971	Rusty Gerhardt (L)	424	
1972	Lindsay Graham (R)	276	
1973	Steve Cline (R)	257	
1974	Steve Cline (R)	417	
1975	Chuck Porter (R)	361	


1976	Chuck Porter (R)	474
1977	Ron Musselman (R)	483
1978	Brian Snyder (L)	370
1979	Brian Snyder (L)	397
1980	Jimmy Key (L)	454
1981	Jeff Gilbert (R)	429
1982	Jimmy Key (L)	485
1983	Scott Parrish (R)	273
1984	George Stone (R)	327
1985	George Stone (R)	569
1986	Bill Steele (R)	483
1987	Brian Barnes (L)	523
1988	Brian Barnes (L)	598
1989	Brian Barnes (L)	*602
1990	Tim Parker (R)	417
1991	Jason Angel (R)	443
1992	Jason Angel (R)	454
1993	Andy Taulbee (R)	419
1994	Andy Taulbee (R)	489
1995	Jason Dawsey (L)	529
1996	Kris Benson (R)	*606
1997	Ryan Mottl (R)	479
1998	Ryan Mottl (R)	44
1999	Ryan Mottl (R)	480
2000	Ryan Mottl (R)	45
2001	Steve Reba (R)	434
2002	Steve Reba (R)	437
2003	Tyler Lumsden (L)	373
2004	Tyler Lumsden (L)	358
2005	Josh Cribb (R)	469
2006	Stephen Faris (R)	408
2007	David Kopp (R)	429
2008	D.J. Mitchell (R)	428
2009	Chris Dwyer (L)	375
	Casey Harman (L)	375
2010	Casey Harman (L)	*518
2011	Justin Sarratt (R)	328
2012	Dominic Leone (R)	372
2013	Daniel Gossett (R)	420
2014		
2015	Daniel Gossett (R)	433

2016	Charlie Barnes (L)	425
2017	Alex Eubanks (R)	438
2018	Jake Higginbotham (L)	343
2019	Davis Sharpe (R)	351
2020°	Sam Weatherly (L)	94
2021	Keyshawn Askew (L)	260
2022	Mack Anglin (R)	345

	STRIKEOUTS	
Year	Player (Throws)	K
1952	Billy O'Dell (L)	81
1953	Billy O'Dell (L)	108
1954 1955	Billy O'Dell (L)	*111
1956	Leonard Humphries (R) Johnny Drake (R)	49
1957	Harold Stowe (L)	36
1958	Harold Stowe (L)	*126
1959	Harold Stowe (L)	*117
1960	Bailey Hendley (R)	39
1961	Damon Vincent (R)	62
1962	Tommy Lyon (L)	52
1963	Damon Vincent (R)	48
1964 1965	Tommy Chapman (L)	*83 100
1966	Tommy Chapman (L) Charlie Watson (R)	72
1967	Charlie Watson (R)	71
1968	Bill James (R)	45
1969	Rusty Gerhardt (L)	*99
1970	Rusty Gerhardt (L)	*111
1971	Rusty Gerhardt (L)	*111
1972	Rusty Gerhardt (L)	61
1973	Steve Cline (R)	68
1974	Steve Cline (R)	*69
1975	Chuck Porter (R)	67
1976 1977	Ron Musselman (R) Ron Musselman (R)	78 *107
1978	Mike Sullivan (R)	63
1979	Mike Sullivan (R)	79
1980	Mike Brown (R)	77
1981	Jeff Gilbert (R)	58
1982	Jimmy Key (L)	94
1983	Tim Rice (L)	42
1984	George Stone (R)	57
1985	George Stone (R)	93
1000		
1986	Brian Barnes (L)	53
1987	Brian Barnes (L)	*112
1987 1988	Brian Barnes (L) Brian Barnes (L)	*112 *140
1987 1988 1989	Brian Barnes (L) Brian Barnes (L)	*112 *140 *^208
1987 1988 1989 1990	Brian Barnes (L) Brian Barnes (L) Brian Barnes (L) Tim Parker (R)	*112 *140 *^208 90
1987 1988 1989	Brian Barnes (L) Brian Barnes (L) Brian Barnes (L) Tim Parker (R) Mike Kimbrell (R) Jason Angel (R)	*112 *140 *^208
1987 1988 1989 1990 1991	Brian Barnes (L) Brian Barnes (L) Brian Barnes (L) Tim Parker (R) Mike Kimbrell (R)	*112 *140 *^208 90 74
1987 1988 1989 1990 1991 1992 1993 1994	Brian Barnes (L) Brian Barnes (L) Brian Barnes (L) Tim Parker (R) Mike Kimbrell (R) Jason Angel (R) Andy Taulbee (R) Andy Taulbee (R)	*112 *140 *^208 90 74 76 85 103
1987 1988 1989 1990 1991 1992 1993 1994 1995	Brian Barnes (L) Brian Barnes (L) Brian Barnes (L) Tim Parker (R) Mike Kimbrell (R) Jason Angel (R) Andy Taulbee (R) Andy Taulbee (R) Jason Dawsey (L)	*112 *140 *^208 90 74 76 85 103 *133
1987 1988 1989 1990 1991 1992 1993 1994 1995 1996	Brian Barnes (L) Brian Barnes (L) Brian Barnes (L) Tim Parker (R) Mike Kimbrell (R) Jason Angel (R) Andy Taulbee (R) Andy Taulbee (R) Jason Dawsey (L) Kris Benson (R)	*112 *140 *^208 90 74 76 85 103 *133 *204
1987 1988 1989 1990 1991 1992 1993 1994 1995 1996 1997	Brian Barnes (L) Brian Barnes (L) Brian Barnes (L) Tim Parker (R) Mike Kimbrell (R) Jason Angel (R) Andy Taulbee (R) Jason Dawsey (L) Kris Benson (R) Ryan Mottl (R)	*112 *140 *^208 90 74 76 85 103 *133 *204
1987 1988 1989 1990 1991 1992 1993 1994 1995 1996 1997 1998	Brian Barnes (L) Brian Barnes (L) Brian Barnes (L) Tim Parker (R) Mike Kimbrell (R) Jason Angel (R) Andy Taulbee (R) Jason Dawsey (L) Kris Benson (R) Ryan Mottl (R) Ryan Mottl (R)	*112 *140 *^208 90 74 76 85 103 *133 *204 99
1987 1988 1989 1990 1991 1992 1993 1994 1995 1996 1997 1998 1999	Brian Barnes (L) Brian Barnes (L) Brian Barnes (L) Brian Barnes (L) Tim Parker (R) Mike Kimbrell (R) Jason Angel (R) Andy Taulbee (R) Andy Taulbee (R) Jason Dawsey (L) Kris Benson (R) Ryan Mottl (R) Ryan Mottl (R) Mike Paradis (R)	*112 *140 *^208 90 74 76 85 103 *133 *204 99
1987 1988 1999 1990 1991 1992 1993 1994 1995 1996 1997 1998 1999 2000	Brian Barnes (L) Brian Barnes (L) Brian Barnes (L) Tim Parker (R) Mike Kimbrell (R) Jason Angel (R) Andy Taulbee (R) Andy Taulbee (R) Jason Dawsey (L) Kris Benson (R) Ryan Mottl (R) Ryan Mottl (R) Mike Paradis (R) Ryan Mottl (R)	*112 *140 *^208 90 74 76 85 103 *133 *204 99 96 87 81
1987 1988 1999 1990 1991 1992 1993 1994 1995 1996 1997 1998 1999 2000 2001	Brian Barnes (L) Brian Barnes (L) Brian Barnes (L) Tim Parker (R) Mike Kimbrell (R) Jason Angel (R) Andy Taulbee (R) Andy Taulbee (R) Jason Dawsey (L) Kris Benson (R) Ryan Mottl (R) Mike Paradis (R) Ryan Mottl (R) Steve Reba (R)	*112 *140 *^208 90 74 76 85 103 *133 *204 99 96 87 81 103
1987 1988 1999 1990 1991 1992 1993 1994 1995 1996 1997 1998 1999 2000	Brian Barnes (L) Brian Barnes (L) Brian Barnes (L) Tim Parker (R) Mike Kimbrell (R) Jason Angel (R) Andy Taulbee (R) Andy Taulbee (R) Jason Dawsey (L) Kris Benson (R) Ryan Mottl (R) Ryan Mottl (R) Mike Paradis (R) Ryan Mottl (R) Steve Reba (R)	*112 *140 *^208 90 74 76 85 103 *133 *204 99 96 87 81
1987 1988 1989 1990 1991 1992 1993 1994 1995 1996 1997 1998 1999 2000 2001 2002	Brian Barnes (L) Brian Barnes (L) Brian Barnes (L) Tim Parker (R) Mike Kimbrell (R) Jason Angel (R) Andy Taulbee (R) Andy Taulbee (R) Jason Dawsey (L) Kris Benson (R) Ryan Mottl (R) Ryan Mottl (R) Mike Paradis (R) Ryan Mottl (R) Steve Reba (R) Steve Reba (R) Tyler Lumsden (L) Tyler Lumsden (L)	*112 *140 *^208 90 74 76 85 103 *133 *204 99 96 87 81 103
1987 1988 1990 1991 1992 1993 1994 1995 1996 1997 1998 1999 2000 2001 2002 2003	Brian Barnes (L) Brian Barnes (L) Brian Barnes (L) Tim Parker (R) Mike Kimbrell (R) Jason Angel (R) Andy Taulbee (R) Andy Taulbee (R) Jason Dawsey (L) Kris Benson (R) Ryan Mottl (R) Ryan Mottl (R) Mike Paradis (R) Ryan Mottl (R) Steve Reba (R) Steve Reba (R) Tyler Lumsden (L) Tyler Lumsden (L)	*112 *140 * ^208 90 74 76 85 103 *133 *204 99 96 87 81 103 82 72
1987 1988 1989 1990 1991 1992 1993 1994 1995 1996 1997 1998 1999 2000 2001 2002 2003 2004 2005 2006	Brian Barnes (L) Brian Barnes (L) Brian Barnes (L) Tim Parker (R) Mike Kimbrell (R) Jason Angel (R) Andy Taulbee (R) Andy Taulbee (R) Jason Dawsey (L) Kris Benson (R) Ryan Mottl (R) Mike Paradis (R) Ryan Mottl (R) Steve Reba (R) Steve Reba (R) Tyler Lumsden (L) Josh Cribb (R) Stephen Faris (R)	*112 *1400 *100 *1100 *1100 *1100 *1100 *1100 *1100 *1100 *1100 *1100 *1100 *1100 *1100 *1100 *1100 *1100 *1100 *1100 *1100 *1100 *1100 *1100 *1100 *1100 *1100 *1100 *1100 *1100 *1100 *1100 *1100 *1100 *1100 *1100 *1100 *1100 *1100 *1100 *1100 *1100 *1100 *1100 *1100 *1100 *1100 *1100 *1100 *1100 *1100 *1100 *1100 *1100 *1100 *1100 *1100 *1100 *1100 *1100 *1100 *1100 *1100 *1100 *1100 *1100 *1100 *1100 *1100 *1100 *1100 *1100 *1100 *1100 *1100 *1100 *1100 *1100 *1100 *1100 *1100 *1100 *1100 *1100 *1100 *1100 *1100 *1100 *1100 *1100 *1100 *1100 *1100 *1100 *1100 *1100 *1100 *1100 *1100 *1100 *1100 *1100 *1100 *1100 *1100 *1100 *1100 *1100 *1100 *1100 *1100 *1100 *1100 *1100 *1100 *1100 *1100 *1100 *1100 *1100 *1100 *1100 *1100 *1100 *1100 *1100 *1100 *1100 *1100 *1100 *1100 *1100 *1100 *1100 *1100 *1100 *1100 *1100 *1100 *1100 *1100 *1100 *1100 *1100 *1100 *1100 *1100 *1100 *1100 *1100 *1100 *1100 *1100 *1100 *1100 *1100 *1100 *1100 *1100 *1100 *1100 *1100 *1100 *1100 *1100 *1100 *1100 *1100 *1100 *1100 *1100 *1100 *1100 *1100 *1100 *1100 *1100 *1100 *1100 *1100 *1100 *1100 *1100 *1100 *1100 *1100 *1100 *1100 *1100 *1100 *1100 *1100 *1100 *1100 *1100 *1100 *1100 *1100 *1100 *1100 *1100 *1100 *1100 *1100 *1100 *1100 *1100 *1100 *1100 *1100 *1100 *1100 *1100 *1100 *1100 *1100 *1100 *1100 *1100 *1100 *1100 *1100 *1100 *1100 *1100 *1100 *1100 *1100 *1100 *1100 *1100 *1100 *1100 *1100 *1100 *1100 *1100 *1100 *1100 *1100 *1100 *1100 *1100 *1100 *1100 *1100 *1100 *1100 *1100 *1100 *1100 *1100 *1100 *1100 *1100 *1100 *1100 *1100 *1100 *1100 *1100 *1100 *1100 *1100 *1100 *1100 *1100 *1100 *1100 *1100 *1100 *1100 *1100 *1100 *1100 *1100 *1100 *1100 *1100 *1100 *1100 *1100 *1100 *1100 *1100 *1100 *1100 *1100 *1100 *1100 *1100 *1100 *1100 *1100 *1100 *1100 *1100 *1100 *1100 *1100 *1100 *1100 *1100 *1100 *1100 *1100 *1100 *1100 *1100 *1100 *1100 *1100 *1100 *1100 *1100 *1100 *1100 *1100 *1100 *1100 *1100 *1100 *1100 *1100 *1100 *1100 *1100 *1100 *1100 *1100 *1100 *1100 *1100 *1100 *1100 *1100 *1100 *1100 *1100 *1100 *1100 *1
1987 1988 1989 1990 1991 1992 1993 1994 1995 1996 1997 2000 2001 2002 2003 2004 2005 2006 2007	Brian Barnes (L) Brian Barnes (L) Brian Barnes (L) Brian Barnes (L) Tim Parker (R) Mike Kimbrell (R) Jason Angel (R) Andy Taulbee (R) Andy Taulbee (R) Jason Dawsey (L) Kris Benson (R) Ryan Mottl (R) Ryan Mottl (R) Mike Paradis (R) Ryan Mottl (R) Steve Reba (R) Steve Reba (R) Tyler Lumsden (L) Tyler Lumsden (L) Josh Cribb (R) Stephen Faris (R) Daniel Moskos (L)	*112 *140 *190 *110 *110 *110 *110 *110 *110 *11
1987 1988 1999 1991 1992 1993 1994 1995 1996 1997 2000 2001 2002 2003 2004 2006 2007 2008	Brian Barnes (L) Brian Barnes (L) Brian Barnes (L) Tim Parker (R) Mike Kimbrell (R) Jason Angel (R) Andy Taulbee (R) Andy Taulbee (R) Jason Dawsey (L) Kris Benson (R) Ryan Mottl (R) Ryan Mottl (R) Ryan Mottl (R) Steve Reba (R) Steve Reba (R) Tyler Lumsden (L) Tyler Lumsden (L) Josh Cribb (R) Stephen Faris (R) Daniel Moskos (L) D.J. Mitchell (R)	*112 *1400 *100 *1100 *1100 *1100 *1100 *1100 *1100 *1100 *1100 *1100 *1100 *1100 *1100 *1100 *1100 *1100 *1100 *1100 *1100 *1100 *1100 *1100 *1100 *1100 *1100 *1100 *1100 *1100 *1100 *1100 *1100 *1100 *1100 *1100 *1100 *1100 *1100 *1100 *1100 *1100 *1100 *1100 *1100 *1100 *1100 *1100 *1100 *1100 *1100 *1100 *1100 *1100 *1100 *1100 *1100 *1100 *1100 *1100 *1100 *1100 *1100 *1100 *1100 *1100 *1100 *1100 *1100 *1100 *1100 *1100 *1100 *1100 *1100 *1100 *1100 *1100 *1100 *1100 *1100 *1100 *1100 *1100 *1100 *1100 *1100 *1100 *1100 *1100 *1100 *1100 *1100 *1100 *1100 *1100 *1100 *1100 *1100 *1100 *1100 *1100 *1100 *1100 *1100 *1100 *1100 *1100 *1100 *1100 *1100 *1100 *1100 *1100 *1100 *1100 *1100 *1100 *1100 *1100 *1100 *1100 *1100 *1100 *1100 *1100 *1100 *1100 *1100 *1100 *1100 *1100 *1100 *1100 *1100 *1100 *1100 *1100 *1100 *1100 *1100 *1100 *1100 *1100 *1100 *1100 *1100 *1100 *1100 *1100 *1100 *1100 *1100 *1100 *1100 *1100 *1100 *1100 *1100 *1100 *1100 *1100 *1100 *1100 *1100 *1100 *1100 *1100 *1100 *1100 *1100 *1100 *1100 *1100 *1100 *1100 *1100 *1100 *1100 *1100 *1100 *1100 *1100 *1100 *1100 *1100 *1100 *1100 *1100 *1100 *1100 *1100 *1100 *1100 *1100 *1100 *1100 *1100 *1100 *1100 *1100 *1100 *1100 *1100 *1100 *1100 *1100 *1100 *1100 *1100 *1100 *1100 *1100 *1100 *1100 *1100 *1100 *1100 *1100 *1100 *1100 *1100 *1100 *1100 *1100 *1100 *1100 *1100 *1100 *1100 *1100 *1100 *1100 *1100 *1100 *1100 *1100 *1100 *1100 *1100 *1100 *1100 *1100 *1100 *1100 *1100 *1100 *1100 *1100 *1100 *1100 *1100 *1100 *1100 *1100 *1100 *1100 *1100 *1100 *1100 *1100 *1100 *1100 *1100 *1100 *1100 *1100 *1100 *1100 *1100 *1100 *1100 *1100 *1100 *1100 *1100 *1100 *1100 *1100 *1100 *1100 *1100 *1100 *1100 *1100 *1100 *1100 *1100 *1100 *1100 *1100 *1100 *1100 *1100 *1100 *1100 *1100 *1100 *1100 *1100 *1100 *1100 *1100 *1100 *1100 *1100 *1100 *1100 *1100 *1100 *1100 *1100 *1100 *1100 *1100 *1100 *1100 *1100 *1100 *1100 *1100 *1100 *1100 *1100 *1100 *1100 *1100 *1100 *1100 *1100 *1100 *1100 *1100 *1100 *1100 *1100 *1100 *1100 *1100 *1100 *1100 *1
1987 1988 1999 1990 1991 1992 1993 1994 1995 1996 1997 1998 2000 2001 2002 2003 2004 2005 2006 2007 2008 2009	Brian Barnes (L) Brian Barnes (L) Brian Barnes (L) Brian Barnes (L) Tim Parker (R) Mike Kimbrell (R) Jason Angel (R) Andy Taulbee (R) Jason Dawsey (L) Kris Benson (R) Ryan Mottl (R) Ryan Mottl (R) Mike Paradis (R) Ryan Mottl (R) Steve Reba (R) Steve Reba (R) Tyler Lumsden (L) Josh Cribb (R) Stephen Faris (R) Daniel Moskos (L) D.J. Mitchell (R) Chris Dwyer (L)	*112 *1400 *100 *1100 *1100 *1100 *1100 *1100 *1100 *1100 *1100 *1100 *1100 *1100 *1100 *1100 *1100 *1100 *1100 *1100 *1100 *1100 *1100 *1100 *1100 *1100 *1100 *1100 *1100 *1100 *1100 *1100 *1100 *1100 *1100 *1100 *1100 *1100 *1100 *1100 *1100 *1100 *1100 *1100 *1100 *1100 *1100 *1100 *1100 *1100 *1100 *1100 *1100 *1100 *1100 *1100 *1100 *1100 *1100 *1100 *1100 *1100 *1100 *1100 *1100 *1100 *1100 *1100 *1100 *1100 *1100 *1100 *1100 *1100 *1100 *1100 *1100 *1100 *1100 *1100 *1100 *1100 *1100 *1100 *1100 *1100 *1100 *1100 *1100 *1100 *1100 *1100 *1100 *1100 *1100 *1100 *1100 *1100 *1100 *1100 *1100 *1100 *1100 *1100 *1100 *1100 *1100 *1100 *1100 *1100 *1100 *1100 *1100 *1100 *1100 *1100 *1100 *1100 *1100 *1100 *1100 *1100 *1100 *1100 *1100 *1100 *1100 *1100 *1100 *1100 *1100 *1100 *1100 *1100 *1100 *1100 *1100 *1100 *1100 *1100 *1100 *1100 *1100 *1100 *1100 *1100 *1100 *1100 *1100 *1100 *1100 *1100 *1100 *1100 *1100 *1100 *1100 *1100 *1100 *1100 *1100 *1100 *1100 *1100 *1100 *1100 *1100 *1100 *1100 *1100 *1100 *1100 *1100 *1100 *1100 *1100 *1100 *1100 *1100 *1100 *1100 *1100 *1100 *1100 *1100 *1100 *1100 *1100 *1100 *1100 *1100 *1100 *1100 *1100 *1100 *1100 *1100 *1100 *1100 *1100 *1100 *1100 *1100 *1100 *1100 *1100 *1100 *1100 *1100 *1100 *1100 *1100 *1100 *1100 *1100 *1100 *1100 *1100 *1100 *1100 *1100 *1100 *1100 *1100 *1100 *1100 *1100 *1100 *1100 *1100 *1100 *1100 *1100 *1100 *1100 *1100 *1100 *1100 *1100 *1100 *1100 *1100 *1100 *1100 *1100 *1100 *1100 *1100 *1100 *1100 *1100 *1100 *1100 *1100 *1100 *1100 *1100 *1100 *1100 *1100 *1100 *1100 *1100 *1100 *1100 *1100 *1100 *1100 *1100 *1100 *1100 *1100 *1100 *1100 *1100 *1100 *1100 *1100 *1100 *1100 *1100 *1100 *1100 *1100 *1100 *1100 *1100 *1100 *1100 *1100 *1100 *1100 *1100 *1100 *1100 *1100 *1100 *1100 *1100 *1100 *1100 *1100 *1100 *1100 *1100 *1100 *1100 *1100 *1100 *1100 *1100 *1100 *1100 *1100 *1100 *1100 *1100 *1100 *1100 *1100 *1100 *1100 *1100 *1100 *1100 *1100 *1100 *1100 *1100 *1100 *1100 *1100 *1100 *1100 *1100 *1100 *1100 *1100 *1100 *1100 *1100 *1
1987 1988 1999 1990 1991 1992 1993 1994 1995 1996 1997 2000 2001 2002 2003 2004 2005 2006 2006 2008 2009 2009 2010	Brian Barnes (L) Brian Barnes (L) Brian Barnes (L) Brian Barnes (L) Tim Parker (R) Mike Kimbrell (R) Jason Angel (R) Andy Taulbee (R) Jason Dawsey (L) Kris Benson (R) Ryan Mottl (R) Ryan Mottl (R) Mike Paradis (R) Ryan Mottl (R) Steve Reba (R) Steve Reba (R) Tyler Lumsden (L) Tyler Lumsden (L) Josh Cribb (R) Stephen Faris (R) Daniel Moskos (L) D.J. Mitchell (R) Chris Dwyer (L) Casey Harman (L)	*112 *140 900 744 766 85 103 *133 *204 99 96 87 81 103 82 72 88 89 97 76 81 103 82 76 85 85 85 85 85 85 85 85 85 85
1987 1988 1989 1990 1991 1992 1993 1994 1995 1996 1997 1998 2000 2001 2002 2003 2004 2006 2007 2008 2009 2009 2009 2009 2009 2009 2009	Brian Barnes (L) Brian Barnes (L) Brian Barnes (L) Brian Barnes (L) Tim Parker (R) Mike Kimbrell (R) Jason Angel (R) Andy Taulbee (R) Andy Taulbee (R) Jason Dawsey (L) Kris Benson (R) Ryan Mottl (R) Ryan Mottl (R) Mike Paradis (R) Ryan Mottl (R) Steve Reba (R) Steve Reba (R) Tyler Lumsden (L) Josh Cribb (R) Stephen Faris (R) Daniel Moskos (L) D.J. Mitchell (R) Chris Dwyer (L) Casey Harman (L) Dominic Leone (R)	*112 *1400 *1100 *1100 *1100 *1100 *1100 *1100 *1100 *1100 *1100 *1100 *1100 *1100 *1100 *1100 *1100 *1100 *1100 *1100 *1100 *1100 *1100 *1100 *1100 *1100 *1100 *1100 *1100 *1100 *1100 *1100 *1100 *1100 *1100 *1100 *1100 *1100 *1100 *1100 *1100 *1100 *1100 *1100 *1100 *1100 *1100 *1100 *1100 *1100 *1100 *1100 *1100 *1100 *1100 *1100 *1100 *1100 *1100 *1100 *1100 *1100 *1100 *1100 *1100 *1100 *1100 *1100 *1100 *1100 *1100 *1100 *1100 *1100 *1100 *1100 *1100 *1100 *1100 *1100 *1100 *1100 *1100 *1100 *1100 *1100 *1100 *1100 *1100 *1100 *1100 *1100 *1100 *1100 *1100 *1100 *1100 *1100 *1100 *1100 *1100 *1100 *1100 *1100 *1100 *1100 *1100 *1100 *1100 *1100 *1100 *1100 *1100 *1100 *1100 *1100 *1100 *1100 *1100 *1100 *1100 *1100 *1100 *1100 *1100 *1100 *1100 *1100 *1100 *1100 *1100 *1100 *1100 *1100 *1100 *1100 *1100 *1100 *1100 *1100 *1100 *1100 *1100 *1100 *1100 *1100 *1100 *1100 *1100 *1100 *1100 *1100 *1100 *1100 *1100 *1100 *1100 *1100 *1100 *1100 *1100 *1100 *1100 *1100 *1100 *1100 *1100 *1100 *1100 *1100 *1100 *1100 *1100 *1100 *1100 *1100 *1100 *1100 *1100 *1100 *1100 *1100 *1100 *1100 *1100 *1100 *1100 *1100 *1100 *1100 *1100 *1100 *1100 *1100 *1100 *1100 *1100 *1100 *1100 *1100 *1100 *1100 *1100 *1100 *1100 *1100 *1100 *1100 *1100 *1100 *1100 *1100 *1100 *1100 *1100 *1100 *1100 *1100 *1100 *1100 *1100 *1100 *1100 *1100 *1100 *1100 *1100 *1100 *1100 *1100 *1100 *1100 *1100 *1100 *1100 *1100 *1100 *1100 *1100 *1100 *1100 *1100 *1100 *1100 *1100 *1100 *1100 *1100 *1100 *1100 *1100 *1100 *1100 *1100 *1100 *1100 *1100 *1100 *1100 *1100 *1100 *1100 *1100 *1100 *1100 *1100 *1100 *1100 *1100 *1100 *1100 *1100 *1100 *1100 *1100 *1100 *1100 *1100 *1100 *1100 *1100 *1100 *1100 *1100 *1100 *1100 *1100 *1100 *1100 *1100 *1100 *1100 *1100 *1100 *1100 *1100 *1100 *1100 *1100 *1100 *1100 *1100 *1100 *1100 *1100 *1100 *1100 *1100 *1100 *1100 *1100 *1100 *1100 *1100 *1100 *1100 *1100 *1100 *1100 *1100 *1100 *1100 *1100 *1100 *1100 *1100 *1100 *1100 *1100 *1100 *1100 *1100 *1100 *1100 *1100 *1100 *1100 *1100 *1100 *1100 *1100 *
1987 1988 1989 1990 1991 1992 1993 1994 1995 1996 1997 2000 2001 2002 2003 2004 2005 2006 2006 2007 2008 2010 2011 2011 2012 2011 2011 2012 2011 2012 2011 2012 2012 2012 2012 2012 2012 2012 2012 2012 2012 2012 2012 2012 2012 2012 2012 2012 2012 2012 2012 2012 2012 2012 2012 2012 2012 2012 2012 2012 2012 2012 2012 2012 2012 2012 2012 2012 2012 2012 2012 2012 2012 2012 2012 2012 2012 2012 2012 2012 2012 2012 2012 2012 2012 2012 2012 2012 2012 2012 2012 2012 2012 2012 2012 2012 2012 2012 2012 2012 2012 2012 2012 2012 2012 2012 2012 2012 2012 2012 2012 2012 2012 2012 2012 2012 2012 2012 2012 2012 2012 2012 2012 2012 2012 2012 2012 2012 2012 2012 2012 2012 2012 2012 2012 2012 2012 2012 2012 2012 2012 2012 2012 2012 2012 2012 2012 2012 2012 2012 2012 2012 2012 2012 2012 2012 2012 2012 2012 2012 2012 2012 2012 2012 2012 2012 2012 2012 2012 2012 2012 2012 2012 2012 2012 2012 2012 2012 2012 2012 2012 2012 2012 2012 2012 2012 2012 2012 2012 2012 2012 2012 2012 2012 2012 2012 2012 2012 2012 2012 2012 2012 2012 2012 2012 2012 2012 2012 2012 2012 2012 2012 2012 2012 2012 2012 2012 2012 2012 2012 2012 2012 2012 2012 2012 2012 2012 2012 2012 2012 2012 2012 2012 2012 2012 2012 2012 2012 2012 2012 2012 2012 2012 2012 2012 2012 2012 2012 2012 2012 2012 2012 2012 2012 2012 2012 2012 2012 2012 2012 2012 2012 2012 2012 2012 2012 2012 2012 2012 2012 2012 2012 2012 2012 2012 2012 2012 2012 2012 2012 2012 2012 2012 2012 2012 2012 2012 2012 2012 2012 2012 2012	Brian Barnes (L) Brian Barnes (L) Brian Barnes (L) Tim Parker (R) Mike Kimbrell (R) Jason Angel (R) Andy Taulbee (R) Andy Taulbee (R) Jason Dawsey (L) Kris Benson (R) Ryan Mottl (R) Ryan Mottl (R) Ryan Mottl (R) Steve Reba (R) Steve Reba (R) Tyler Lumsden (L) Tyler Lumsden (L) Josh Cribb (R) Stephen Faris (R) Daniel Moskos (L) D.J. Mitchell (R) Crasey Harman (L) Dominic Leone (R) Dominic Leone (R) Daniel Gossett (R)	*112 *1400 *1100 *1100 *1100 *1100 *1100 *1100 *1100 *1100 *1100 *1100 *1100 *1100 *1100 *1100 *1100 *1100 *1100 *1100 *1100 *1100 *1100 *1100 *1100 *1100 *1100 *1100 *1100 *1100 *1100 *1100 *1100 *1100 *1100 *1100 *1100 *1100 *1100 *1100 *1100 *1100 *1100 *1100 *1100 *1100 *1100 *1100 *1100 *1100 *1100 *1100 *1100 *1100 *1100 *1100 *1100 *1100 *1100 *1100 *1100 *1100 *1100 *1100 *1100 *1100 *1100 *1100 *1100 *1100 *1100 *1100 *1100 *1100 *1100 *1100 *1100 *1100 *1100 *1100 *1100 *1100 *1100 *1100 *1100 *1100 *1100 *1100 *1100 *1100 *1100 *1100 *1100 *1100 *1100 *1100 *1100 *1100 *1100 *1100 *1100 *1100 *1100 *1100 *1100 *1100 *1100 *1100 *1100 *1100 *1100 *1100 *1100 *1100 *1100 *1100 *1100 *1100 *1100 *1100 *1100 *1100 *1100 *1100 *1100 *1100 *1100 *1100 *1100 *1100 *1100 *1100 *1100 *1100 *1100 *1100 *1100 *1100 *1100 *1100 *1100 *1100 *1100 *1100 *1100 *1100 *1100 *1100 *1100 *1100 *1100 *1100 *1100 *1100 *1100 *1100 *1100 *1100 *1100 *1100 *1100 *1100 *1100 *1100 *1100 *1100 *1100 *1100 *1100 *1100 *1100 *1100 *1100 *1100 *1100 *1100 *1100 *1100 *1100 *1100 *1100 *1100 *1100 *1100 *1100 *1100 *1100 *1100 *1100 *1100 *1100 *1100 *1100 *1100 *1100 *1100 *1100 *1100 *1100 *1100 *1100 *1100 *1100 *1100 *1100 *1100 *1100 *1100 *1100 *1100 *1100 *1100 *1100 *1100 *1100 *1100 *1100 *1100 *1100 *1100 *1100 *1100 *1100 *1100 *1100 *1100 *1100 *1100 *1100 *1100 *1100 *1100 *1100 *1100 *1100 *1100 *1100 *1100 *1100 *1100 *1100 *1100 *1100 *1100 *1100 *1100 *1100 *1100 *1100 *1100 *1100 *1100 *1100 *1100 *1100 *1100 *1100 *1100 *1100 *1100 *1100 *1100 *1100 *1100 *1100 *1100 *1100 *1100 *1100 *1100 *1100 *1100 *1100 *1100 *1100 *1100 *1100 *1100 *1100 *1100 *1100 *1100 *1100 *1100 *1100 *1100 *1100 *1100 *1100 *1100 *1100 *1100 *1100 *1100 *1100 *1100 *1100 *1100 *1100 *1100 *1100 *1100 *1100 *1100 *1100 *1100 *1100 *1100 *1100 *1100 *1100 *1100 *1100 *1100 *1100 *1100 *1100 *1100 *1100 *1100 *1100 *1100 *1100 *1100 *1100 *1100 *1100 *1100 *1100 *1100 *1100 *1100 *1100 *1100 *1100 *1100 *1100 *1100 *1100 *1100 *1100 *
1987 1988 1989 1990 1991 1992 1993 1994 1995 1996 1997 1998 2000 2001 2002 2004 2005 2006 2007 2008 2009 2010 2010 2012 2012 2012 2012 2013	Brian Barnes (L) Brian Barnes (L) Brian Barnes (L) Brian Barnes (L) Tim Parker (R) Mike Kimbrell (R) Jason Angel (R) Andy Taulbee (R) Andy Taulbee (R) Jason Dawsey (L) Kris Benson (R) Ryan Mottl (R) Ryan Mottl (R) Ryan Mottl (R) Steve Reba (R) Steve Reba (R) Tyler Lumsden (L) Josh Cribb (R) Stephen Faris (R) Daniel Moskos (L) D.J. Mitchell (R) Cris Dwyer (L) Dominic Leone (R) Daniel Gossett (R) Daniel Gossett (R)	*112 *1400 *1100 *1100 *1100 *1100 *1100 *1100 *1100 *1100 *1100 *1100 *1100 *1100 *1100 *1100 *1100 *1100 *1100 *1100 *1100 *1100 *1100 *1100 *1100 *1100 *1100 *1100 *1100 *1100 *1100 *1100 *1100 *1100 *1100 *1100 *1100 *1100 *1100 *1100 *1100 *1100 *1100 *1100 *1100 *1100 *1100 *1100 *1100 *1100 *1100 *1100 *1100 *1100 *1100 *1100 *1100 *1100 *1100 *1100 *1100 *1100 *1100 *1100 *1100 *1100 *1100 *1100 *1100 *1100 *1100 *1100 *1100 *1100 *1100 *1100 *1100 *1100 *1100 *1100 *1100 *1100 *1100 *1100 *1100 *1100 *1100 *1100 *1100 *1100 *1100 *1100 *1100 *1100 *1100 *1100 *1100 *1100 *1100 *1100 *1100 *1100 *1100 *1100 *1100 *1100 *1100 *1100 *1100 *1100 *1100 *1100 *1100 *1100 *1100 *1100 *1100 *1100 *1100 *1100 *1100 *1100 *1100 *1100 *1100 *1100 *1100 *1100 *1100 *1100 *1100 *1100 *1100 *1100 *1100 *1100 *1100 *1100 *1100 *1100 *1100 *1100 *1100 *1100 *1100 *1100 *1100 *1100 *1100 *1100 *1100 *1100 *1100 *1100 *1100 *1100 *1100 *1100 *1100 *1100 *1100 *1100 *1100 *1100 *1100 *1100 *1100 *1100 *1100 *1100 *1100 *1100 *1100 *1100 *1100 *1100 *1100 *1100 *1100 *1100 *1100 *1100 *1100 *1100 *1100 *1100 *1100 *1100 *1100 *1100 *1100 *1100 *1100 *1100 *1100 *1100 *1100 *1100 *1100 *1100 *1100 *1100 *1100 *1100 *1100 *1100 *1100 *1100 *1100 *1100 *1100 *1100 *1100 *1100 *1100 *1100 *1100 *1100 *1100 *1100 *1100 *1100 *1100 *1100 *1100 *1100 *1100 *1100 *1100 *1100 *1100 *1100 *1100 *1100 *1100 *1100 *1100 *1100 *1100 *1100 *1100 *1100 *1100 *1100 *1100 *1100 *1100 *1100 *1100 *1100 *1100 *1100 *1100 *1100 *1100 *1100 *1100 *1100 *1100 *1100 *1100 *1100 *1100 *1100 *1100 *1100 *1100 *1100 *1100 *1100 *1100 *1100 *1100 *1100 *1100 *1100 *1100 *1100 *1100 *1100 *1100 *1100 *1100 *1100 *1100 *1100 *1100 *1100 *1100 *1100 *1100 *1100 *1100 *1100 *1100 *1100 *1100 *1100 *1100 *1100 *1100 *1100 *1100 *1100 *1100 *1100 *1100 *1100 *1100 *1100 *1100 *1100 *1100 *1100 *1100 *1100 *1100 *1100 *1100 *1100 *1100 *1100 *1100 *1100 *1100 *1100 *1100 *1100 *1100 *1100 *1100 *1100 *1100 *1100 *1100 *1100 *1100 *1100 *1100 *1100 *1100 *
1987 1988 1989 1990 1991 1992 1993 1994 1995 1996 1997 2000 2001 2002 2003 2004 2005 2006 2006 2007 2008 2010 2011 2011 2012 2011 2011 2012 2011 2012 2011 2012 2012 2012 2012 2012 2012 2012 2012 2012 2012 2012 2012 2012 2012 2012 2012 2012 2012 2012 2012 2012 2012 2012 2012 2012 2012 2012 2012 2012 2012 2012 2012 2012 2012 2012 2012 2012 2012 2012 2012 2012 2012 2012 2012 2012 2012 2012 2012 2012 2012 2012 2012 2012 2012 2012 2012 2012 2012 2012 2012 2012 2012 2012 2012 2012 2012 2012 2012 2012 2012 2012 2012 2012 2012 2012 2012 2012 2012 2012 2012 2012 2012 2012 2012 2012 2012 2012 2012 2012 2012 2012 2012 2012 2012 2012 2012 2012 2012 2012 2012 2012 2012 2012 2012 2012 2012 2012 2012 2012 2012 2012 2012 2012 2012 2012 2012 2012 2012 2012 2012 2012 2012 2012 2012 2012 2012 2012 2012 2012 2012 2012 2012 2012 2012 2012 2012 2012 2012 2012 2012 2012 2012 2012 2012 2012 2012 2012 2012 2012 2012 2012 2012 2012 2012 2012 2012 2012 2012 2012 2012 2012 2012 2012 2012 2012 2012 2012 2012 2012 2012 2012 2012 2012 2012 2012 2012 2012 2012 2012 2012 2012 2012 2012 2012 2012 2012 2012 2012 2012 2012 2012 2012 2012 2012 2012 2012 2012 2012 2012 2012 2012 2012 2012 2012 2012 2012 2012 2012 2012 2012 2012 2012 2012 2012 2012 2012 2012 2012 2012 2012 2012 2012 2012 2012 2012 2012 2012 2012 2012 2012 2012 2012 2012 2012 2012 2012 2012 2012 2012 2012 2012 2012 2012 2012 2012 2012 2012 2012 2012 2012 2012 2012 2012 2012 2012 2012 2012 2012 2012 2012 2012	Brian Barnes (L) Brian Barnes (L) Brian Barnes (L) Tim Parker (R) Mike Kimbrell (R) Jason Angel (R) Andy Taulbee (R) Andy Taulbee (R) Jason Dawsey (L) Kris Benson (R) Ryan Mottl (R) Ryan Mottl (R) Ryan Mottl (R) Steve Reba (R) Steve Reba (R) Tyler Lumsden (L) Tyler Lumsden (L) Josh Cribb (R) Stephen Faris (R) Daniel Moskos (L) D.J. Mitchell (R) Crasey Harman (L) Dominic Leone (R) Dominic Leone (R) Daniel Gossett (R)	*112 *1400 *1100 *1100 *1100 *1100 *1100 *1100 *1100 *1100 *1100 *1100 *1100 *1100 *1100 *1100 *1100 *1100 *1100 *1100 *1100 *1100 *1100 *1100 *1100 *1100 *1100 *1100 *1100 *1100 *1100 *1100 *1100 *1100 *1100 *1100 *1100 *1100 *1100 *1100 *1100 *1100 *1100 *1100 *1100 *1100 *1100 *1100 *1100 *1100 *1100 *1100 *1100 *1100 *1100 *1100 *1100 *1100 *1100 *1100 *1100 *1100 *1100 *1100 *1100 *1100 *1100 *1100 *1100 *1100 *1100 *1100 *1100 *1100 *1100 *1100 *1100 *1100 *1100 *1100 *1100 *1100 *1100 *1100 *1100 *1100 *1100 *1100 *1100 *1100 *1100 *1100 *1100 *1100 *1100 *1100 *1100 *1100 *1100 *1100 *1100 *1100 *1100 *1100 *1100 *1100 *1100 *1100 *1100 *1100 *1100 *1100 *1100 *1100 *1100 *1100 *1100 *1100 *1100 *1100 *1100 *1100 *1100 *1100 *1100 *1100 *1100 *1100 *1100 *1100 *1100 *1100 *1100 *1100 *1100 *1100 *1100 *1100 *1100 *1100 *1100 *1100 *1100 *1100 *1100 *1100 *1100 *1100 *1100 *1100 *1100 *1100 *1100 *1100 *1100 *1100 *1100 *1100 *1100 *1100 *1100 *1100 *1100 *1100 *1100 *1100 *1100 *1100 *1100 *1100 *1100 *1100 *1100 *1100 *1100 *1100 *1100 *1100 *1100 *1100 *1100 *1100 *1100 *1100 *1100 *1100 *1100 *1100 *1100 *1100 *1100 *1100 *1100 *1100 *1100 *1100 *1100 *1100 *1100 *1100 *1100 *1100 *1100 *1100 *1100 *1100 *1100 *1100 *1100 *1100 *1100 *1100 *1100 *1100 *1100 *1100 *1100 *1100 *1100 *1100 *1100 *1100 *1100 *1100 *1100 *1100 *1100 *1100 *1100 *1100 *1100 *1100 *1100 *1100 *1100 *1100 *1100 *1100 *1100 *1100 *1100 *1100 *1100 *1100 *1100 *1100 *1100 *1100 *1100 *1100 *1100 *1100 *1100 *1100 *1100 *1100 *1100 *1100 *1100 *1100 *1100 *1100 *1100 *1100 *1100 *1100 *1100 *1100 *1100 *1100 *1100 *1100 *1100 *1100 *1100 *1100 *1100 *1100 *1100 *1100 *1100 *1100 *1100 *1100 *1100 *1100 *1100 *1100 *1100 *1100 *1100 *1100 *1100 *1100 *1100 *1100 *1100 *1100 *1100 *1100 *1100 *1100 *1100 *1100 *1100 *1100 *1100 *1100 *1100 *1100 *1100 *1100 *1100 *1100 *1100 *1100 *1100 *1100 *1100 *1100 *1100 *1100 *1100 *1100 *1100 *1100 *1100 *1100 *1100 *1100 *1100 *1100 *1100 *1100 *1100 *1100 *1100 *1100 *1100 *1100 *1100 *
1987 1988 1989 1990 1991 1992 1993 1996 1997 1996 1997 2002 2003 2004 2005 2006 2007 2008 2009 2010 2011 2012 2013 2014 2015 2016 2016 2016 2016 2016 2016 2016 2016 2016 2016 2016 2016 2016 2016 2016 2016 2016 2016 2016 2016 2016 2016 2016 2016 2016 2016 2016 2016 2016 2016 2016 2016 2016 2016 2016 2016 2016 2016 2016 2016 2016 2016 2016 2016 2016 2016 2016 2016 2016 2016 2016 2016 2016 2016 2016 2016 2016 2016 2016 2016 2016 2016 2016 2016 2016 2016 2016 2016 2016 2016 2016 2016 2016 2016 2016 2016 2016 2016 2016 2016 2016 2016 2016 2016 2016 2016 2016 2016 2016 2016 2016 2016 2016 2016 2016 2016 2016 2016 2016 2016 2016 2016 2016 2016 2016 2016 2016 2016 2016 2016 2016 2016 2016 2016 2016 2016 2016 2016 2016 2016 2016 2016 2016 2016 2016 2016 2016 2016 2016 2016 2016 2016 2016 2016 2016 2016 2016 2016 2016 2016 2016 2016 2016 2016 2016 2016 2016 2016 2016 2016 2016 2016 2016 2016 2016 2016 2016 2016 2016 2016 2016 2016 2016 2016 2016 2016 2016 2016 2016 2016 2016 2016 2016 2016 2016 2016 2016 2016 2016 2016 2016 2016 2016 2016 2016 2016 2016 2016 2016 2016 2016 2016 2016 2016 2016 2016 2016 2016 2016 2016 2016 2016 2016 2016 2016 2016 2016 2016 2016 2016 2016 2016 2016 2016 2016 2016 2016 2016 2016 2016 2016 2016 2016 2016 2016 2016 2016 2016 2016 2016 2016 2016 2016 2016 2016 2016 2016 2016 2016 2016 2016 2016 2016 2016 2016 2016 2016 2016 2016 2016 2016 2016 2016 2016 2016 2016 2016 2016 2016 2016 2016 2016 2016 2016 2016 2016 2016	Brian Barnes (L) Brian Barnes (L) Brian Barnes (L) Tim Parker (R) Mike Kimbrell (R) Jason Angel (R) Andy Taulbee (R) Andy Taulbee (R) Jason Dawsey (L) Kris Benson (R) Ryan Mottl (R) Ryan Mottl (R) Ryan Mottl (R) Steve Reba (R) Steve Reba (R) Tyler Lumsden (L) Tyler Lumsden (L) Josh Cribb (R) Stephen Faris (R) Daniel Moskos (L) D.J. Mitchell (R) Casey Harman (L) Dominic Leone (R) Daniel Gossett (R) Daniel Gossett (R) Daniel Gossett (R) Daniel Gossett (R) Matthew Crownover (L) Charlie Barnes (L)	*112 *1400 *1100 *1100 *1100 *1100 *1100 *1100 *1100 *1100 *1100 *1100 *1100 *1100 *1100 *1100 *1100 *1100 *1100 *1100 *1100 *1100 *1100 *1100 *1100 *1100 *1100 *1100 *1100 *1100 *1100 *1100 *1100 *1100 *1100 *1100 *1100 *1100 *1100 *1100 *1100 *1100 *1100 *1100 *1100 *1100 *1100 *1100 *1100 *1100 *1100 *1100 *1100 *1100 *1100 *1100 *1100 *1100 *1100 *1100 *1100 *1100 *1100 *1100 *1100 *1100 *1100 *1100 *1100 *1100 *1100 *1100 *1100 *1100 *1100 *1100 *1100 *1100 *1100 *1100 *1100 *1100 *1100 *1100 *1100 *1100 *1100 *1100 *1100 *1100 *1100 *1100 *1100 *1100 *1100 *1100 *1100 *1100 *1100 *1100 *1100 *1100 *1100 *1100 *1100 *1100 *1100 *1100 *1100 *1100 *1100 *1100 *1100 *1100 *1100 *1100 *1100 *1100 *1100 *1100 *1100 *1100 *1100 *1100 *1100 *1100 *1100 *1100 *1100 *1100 *1100 *1100 *1100 *1100 *1100 *1100 *1100 *1100 *1100 *1100 *1100 *1100 *1100 *1100 *1100 *1100 *1100 *1100 *1100 *1100 *1100 *1100 *1100 *1100 *1100 *1100 *1100 *1100 *1100 *1100 *1100 *1100 *1100 *1100 *1100 *1100 *1100 *1100 *1100 *1100 *1100 *1100 *1100 *1100 *1100 *1100 *1100 *1100 *1100 *1100 *1100 *1100 *1100 *1100 *1100 *1100 *1100 *1100 *1100 *1100 *1100 *1100 *1100 *1100 *1100 *1100 *1100 *1100 *1100 *1100 *1100 *1100 *1100 *1100 *1100 *1100 *1100 *1100 *1100 *1100 *1100 *1100 *1100 *1100 *1100 *1100 *1100 *1100 *1100 *1100 *1100 *1100 *1100 *1100 *1100 *1100 *1100 *1100 *1100 *1100 *1100 *1100 *1100 *1100 *1100 *1100 *1100 *1100 *1100 *1100 *1100 *1100 *1100 *1100 *1100 *1100 *1100 *1100 *1100 *1100 *1100 *1100 *1100 *1100 *1100 *1100 *1100 *1100 *1100 *1100 *1100 *1100 *1100 *1100 *1100 *1100 *1100 *1100 *1100 *1100 *1100 *1100 *1100 *1100 *1100 *1100 *1100 *1100 *1100 *1100 *1100 *1100 *1100 *1100 *1100 *1100 *1100 *1100 *1100 *1100 *1100 *1100 *1100 *1100 *1100 *1100 *1100 *1100 *1100 *1100 *1100 *1100 *1100 *1100 *1100 *1100 *1100 *1100 *1100 *1100 *1100 *1100 *1100 *1100 *1100 *1100 *1100 *1100 *1100 *1100 *1100 *1100 *1100 *1100 *1100 *1100 *1100 *1100 *1100 *1100 *1100 *1100 *1100 *1100 *1100 *1100 *1100 *1100 *1100 *1100 *1100 *
1987 1988 1989 1990 1991 1992 1993 1994 1995 1996 1997 2000 2001 2002 2003 2004 2005 2006 2007 2008 2010 2011 2012 2013 2014 2015 2016 2017 2016 2017 2016 2017 2016 2017 2016 2017 2016 2017 2016 2017 2016 2017 2016 2017 2016 2017 2016 2017 2016 2017 2016 2017 2016 2017 2016 2017 2016 2017 2016 2017 2016 2017 2016 2017 2016 2017 2016 2017 2016 2017 2016 2017 2016 2017 2016 2017 2016 2017 2016 2017 2016 2017 2016 2017 2016 2017 2016 2017 2016 2017 2016 2017 2016 2017 2016 2017 2016 2017 2016 2017 2016 2017 2016 2017 2016 2017 2016 2017 2016 2017 2016 2017 2016 2017 2016 2017 2016 2017 2016 2017 2016 2017 2016 2017 2016 2017 2016 2017 2016 2017 2016 2017 2016 2017 2016 2017 2016 2017 2016 2017 2016 2017 2016 2017 2016 2017 2016 2017 2016 2017 2016 2017 2016 2017 2016 2017 2016 2017 2016 2017 2016 2017 2016 2017 2017 2017 2017 2017 2017 2017 2017 2017 2017 2017 2017 2017 2017 2017 2017 2017 2017 2017 2017 2017 2017 2017 2017 2017 2017 2017 2017 2017 2017 2017 2017 2017 2017 2017 2017 2017 2017 2017 2017 2017 2017 2017 2017 2017 2017 2017 2017 2017 2017 2017 2017 2017 2017 2017 2017 2017 2017 2017 2017 2017 2017 2017 2017 2017 2017 2017 2017 2017 2017 2017 2017 2017 2017 2017 2017 2017 2017 2017 2017 2017 2017 2017 2017 2017 2017 2017 2017 2017 2017 2017 2017 2017 2017 2017 2017 2017 2017 2017 2017 2017 2017 2017 2017 2017 2017 2017 2017 2017 2017 2017 2017 2017 2017 2017 2017 2017 2017 2017 2017 2017 2017 2017 2017 2017 2017 2017 2017 2017	Brian Barnes (L) Brian Barnes (L) Brian Barnes (L) Tim Parker (R) Mike Kimbrell (R) Jason Angel (R) Andy Taulbee (R) Andy Taulbee (R) Jason Dawsey (L) Kris Benson (R) Ryan Mottl (R) Ryan Mottl (R) Ryan Mottl (R) Steve Reba (R) Steve Reba (R) Tyler Lumsden (L) Josh Cribb (R) Stephen Faris (R) Daniel Moskos (L) D.J. Mitchell (R) Chris Dwyer (L) Dominic Leone (R) Daniel Gossett (R) Daniel Gossett (R) Daniel Gossett (R) Matthew Crownover (L) Charlie Barnes (L) Charlie Barnes (L)	*112***1408** *1408** *7408** 900** 744** 766** 855** 103** *133** *204** 996** 877** 811** 103** 822** 888** 977** 8106** 95** 105** 72** 877** 911** 107** 1088** 844** 113**
1987 1988 1989 1990 1991 1992 1993 1994 1995 1996 1997 1998 2000 2001 2002 2008 2009 2010 2011 2012 2013 2014 2015 2016 2017 2018 2018 2018 2019 2011 2011 2011 2011 2011 2011 2011 2011 2011 2011 2011 2011 2011 2011 2011 2011 2011 2011 2011 2011 2011 2011 2011 2011 2011 2011 2011 2011 2011 2011 2011 2011 2011 2011 2011 2011 2011 2011 2011 2011 2011 2011 2011 2011 2011 2011 2011 2011 2011 2011 2011 2011 2011 2011 2011 2011 2011 2011 2011 2011 2011 2011 2011 2011 2011 2011 2011 2011 2011 2011 2011 2011 2011 2011 2011 2011 2011 2011 2011 2011 2011 2011 2011 2011 2011 2011 2011 2011 2011 2011 2011 2011 2011 2011 2011 2011 2011 2011 2011 2011 2011 2011 2011 2011 2011 2011 2011 2011 2011 2011 2011 2011 2011 2011 2011 2011 2011 2011 2011 2011 2011 2011 2011 2011 2011 2011 2011 2011 2011 2011 2011 2011 2011 2011 2011 2011 2011 2011 2011 2011 2011 2011 2011 2011 2011 2011 2011 2011 2011 2011 2011 2011 2011 2011 2011 2011 2011 2011 2011 2011 2011 2011 2011 2011 2011 2011 2011 2011 2011 2011 2011 2011 2011 2011 2011 2011 2011 2011 2011 2011 2011 2011 2011 2011 2011 2011 2011 2011 2011 2011 2011 2011 2011 2011 2011 2011 2011 2011 2011 2011 2011 2011 2011 2011 2011 2011 2011 2011 2011 2011 2011 2011 2011 2011 2011 2011 2011 2011 2011 2011 2011 2011 2011 2011 2011 2011 2011 2011 2011 2011 2011 2011 2011 2011 2011 2011 2011 2011 2011 2011 2011 2011 2011 2011 2011 2011 2011 2011 2011 2011 2011 2011 2011 2011 2011 2011 2011 2011 2011 2011 2011 2011 2011	Brian Barnes (L) Brian Barnes (L) Brian Barnes (L) Brian Barnes (L) Tim Parker (R) Mike Kimbrell (R) Jason Angel (R) Andy Taulbee (R) Jason Dawsey (L) Kris Benson (R) Ryan Mottl (R) Ryan Mottl (R) Mike Paradis (R) Ryan Mottl (R) Steve Reba (R) Tyler Lumsden (L) Josh Cribb (R) Stephen Faris (R) Daniel Moskos (L) D.J. Mitchell (R) Chris Dwyer (L) Casey Harman (L) Dominic Leone (R) Daniel Gossett (R) Daniel Gossett (R) Matthew Crownover (L) Charlie Barnes (L) Charlie Barnes (L) Spencer Strider (R)	*112**1408**1103**1103**1103**1103**1103**1103**1103**1103**1103**1103**1103**1103**1103**1103**1103**1103**1103**1103**1103**1103**1105**1105**1105**1105**1105**1105**1105**1105**1105**1105**1105**1105**1105**1105**1105**1105**1105**1105**1105**1105**1105**1105**1105**1105**1105**1105**1105**1105**1105**1105**1105**1105**1105**1105**1105**1105**1105**1105**1105**1105**1105**1105**1105**1105**1105**1105**1105**1105**1105**1105**1105**1105**1105**1105**1105**1105**1105**1105**1105**1105**1105**1105**1105**1105**1105**1105**1105**1105**1105**1105**1105**1105**1105**1105**1105**1105**1105**1105**1105**1105**1105**1105**1105**1105**1105**1105**1105**1105**1105**1105**1105**1105**1105**1105**1105**1105**1105**1105**1105**1105**1105**1105**1105**1105**1105**1105**1105**1105**1105**1105**1105**1105**1105**1105**1105**1105**1105**1105**1105**1105**1105**1105**1105**1105**1105**1105**1105**1105**1105**1105**1105**1105**1105**1105**1105**1105**1105**1105**1105**1105**1105**1105**1105**1105**1105**1105**1105**1105**1105**1105**1105**1105**1105**1105**1105**1105**1105**1105**1105**1105**1105**1105**1105**1105**1105**1105**1105**1105**1105**1105**1105**1105**1105**1105**1105**1105**1105**1105**1105**1105**1105**1105**1105**1105**1105**1105**1105**1105**1105**1105**1105**1105**1105**1105**1105**1105**1105**1105**1105**1105**1105**1105**1105**1105**1105**1105**1105**1105**1105**1105**1105**1105**1105**1105**1105**1105**1105**1105**1105**1105**1105**1105**1105**1105**1105**1105**1105**1105**1105**1105**1105**1105**1105**1105**1105**1105**1105**1105**1105**1105**1105**1105**1105**1105**1105**1105**1105**1105**1105**1105**1105**1105**1105**1105**1105**1105**1105**1105**1105**1105**1105**1105**1105**1105**1105**1105**1105**1105**1105**1105**1105**1105**1105**1105**1105**1105**1105**1105**1105**1105**1105**1105**1105**1105**1105**1105**1105**1105**1105**1105**1105**1105**1105**1105**1105**1105**1105**1105**1105**1105**1105**1105**1105**1105**1105**1105**1105**1105**1105**1105**1105**1105**1105**1105**1105**1105**1105**1105**1105**
1987 1988 1989 1990 1991 1992 1993 1994 1995 1996 1997 1998 2000 2001 2002 2003 2004 2005 2006 2007 2011 2012 2013 2014 2015 2016 2017 2018 2019 2019 2019 2019 2019 2019 2019 2019 2019 2019 2019 2019 2019 2019 2019 2019 2019 2019 2019 2019 2019 2019 2019 2019 2019 2019 2019 2019 2019 2019 2019 2019 2019 2019 2019 2019 2019 2019 2019 2019 2019 2019 2019 2019 2019 2019 2019 2019 2019 2019 2019 2019 2019 2019 2019 2019 2019 2019 2019 2019 2019 2019 2019 2019 2019 2019 2019 2019 2019 2019 2019 2019 2019 2019 2019 2019 2019 2019 2019 2019 2019 2019 2019 2019 2019 2019 2019 2019 2019 2019 2019 2019 2019 2019 2019 2019 2019 2019 2019 2019 2019 2019 2019 2019 2019 2019 2019 2019 2019 2019 2019 2019 2019 2019 2019 2019 2019 2019 2019 2019 2019 2019 2019 2019 2019 2019 2019 2019 2019 2019 2019 2019 2019 2019 2019 2019 2019 2019 2019 2019 2019 2019 2019 2019 2019 2019 2019 2019 2019 2019 2019 2019 2019 2019 2019 2019 2019 2019 2019 2019 2019 2019 2019 2019 2019 2019 2019 2019 2019 2019 2019 2019 2019 2019 2019 2019 2019 2019 2019 2019 2019 2019 2019 2019 2019 2019 2019 2019 2019 2019 2019 2019 2019 2019 2019 2019 2019 2019 2019 2019 2019 2019 2019 2019 2019 2019 2019 2019 2019 2019 2019 2019 2019 2019 2019 2019 2019 2019 2019 2019 2019 2019 2019 2019 2019 2019 2019 2019 2019 2019 2019 2019 2019 2019 2019 2019 2019 2019 2019 2019 2019 2019 2019 2019 2019 2019 2019 2019 2019 2019 2019 2019 2019 2019 2019 2019 2019 2019 2019 2019 2019 2019 2019 2019	Brian Barnes (L) Brian Barnes (L) Brian Barnes (L) Brian Barnes (L) Tim Parker (R) Mike Kimbrell (R) Jason Angel (R) Andy Taulbee (R) Jason Dawsey (L) Kris Benson (R) Ryan Mottl (R) Ryan Mottl (R) Ryan Mottl (R) Mike Paradis (R) Ryan Mottl (R) Steve Reba (R) Steve Reba (R) Steve Reba (R) Tyler Lumsden (L) Josh Cribb (R) Stephen Faris (R) Daniel Moskos (L) D.J. Mitchell (R) Chris Dwyer (L) Casey Harman (L) Dominic Leone (R) Daniel Gossett (R) Daniel Gossett (R) Daniel Gossett (R) Daniel Gossett (R) Matthew Crownover (L) Charlie Barnes (L) Charlie Barnes (L) Spencer Strider (R) Davis Sharpe (R)	*112 *1400 *1140 *1140 *1140 *1140 *1140 *1140 *1140 *1140 *1140 *1140 *1140 *1140 *1140 *1140 *1140 *1140 *1140 *1140 *1140 *1140 *1140 *1140 *1140 *1140 *1140 *1140 *1140 *1140 *1140 *1140 *1140 *1140 *1140 *1140 *1140 *1140 *1140 *1140 *1140 *1140 *1140 *1140 *1140 *1140 *1140 *1140 *1140 *1140 *1140 *1140 *1140 *1140 *1140 *1140 *1140 *1140 *1140 *1140 *1140 *1140 *1140 *1140 *1140 *1140 *1140 *1140 *1140 *1140 *1140 *1140 *1140 *1140 *1140 *1140 *1140 *1140 *1140 *1140 *1140 *1140 *1140 *1140 *1140 *1140 *1140 *1140 *1140 *1140 *1140 *1140 *1140 *1140 *1140 *1140 *1140 *1140 *1140 *1140 *1140 *1140 *1140 *1140 *1140 *1140 *1140 *1140 *1140 *1140 *1140 *1140 *1140 *1140 *1140 *1140 *1140 *1140 *1140 *1140 *1140 *1140 *1140 *1140 *1140 *1140 *1140 *1140 *1140 *1140 *1140 *1140 *1140 *1140 *1140 *1140 *1140 *1140 *1140 *1140 *1140 *1140 *1140 *1140 *1140 *1140 *1140 *1140 *1140 *1140 *1140 *1140 *1140 *1140 *1140 *1140 *1140 *1140 *1140 *1140 *1140 *1140 *1140 *1140 *1140 *1140 *1140 *1140 *1140 *1140 *1140 *1140 *1140 *1140 *1140 *1140 *1140 *1140 *1140 *1140 *1140 *1140 *1140 *1140 *1140 *1140 *1140 *1140 *1140 *1140 *1140 *1140 *1140 *1140 *1140 *1140 *1140 *1140 *1140 *1140 *1140 *1140 *1140 *1140 *1140 *1140 *1140 *1140 *1140 *1140 *1140 *1140 *1140 *1140 *1140 *1140 *1140 *1140 *1140 *1140 *1140 *1140 *1140 *1140 *1140 *1140 *1140 *1140 *1140 *1140 *1140 *1140 *1140 *1140 *1140 *1140 *1140 *1140 *1140 *1140 *1140 *1140 *1140 *1140 *1140 *1140 *1140 *1140 *1140 *1140 *1140 *1140 *1140 *1140 *1140 *1140 *1140 *1140 *1140 *1140 *1140 *1140 *1140 *1140 *1140 *1140 *1140 *1140 *1140 *1140 *1140 *1140 *1140 *1140 *1140 *1140 *1140 *1140 *1140 *1140 *1140 *1140 *1140 *1140 *1140 *1140 *1140 *1140 *1140 *1140 *1140 *1140 *1140 *1140 *1140 *1140 *1140 *1140 *1140 *1140 *1140 *1140 *1140 *1140 *1140 *1140 *1140 *1140 *1140 *1140 *1140 *1140 *1140 *1140 *1140 *1140 *1140 *1140 *1140 *1140 *1140 *1140 *1140 *1140 *1140 *1140 *1140 *1140 *1140 *1140 *1140 *1140 *1140 *1140 *1140 *1140 *1140 *1140 *1140 *1140 *1140 *
1987 1988 1989 1990 1991 1992 1993 1994 1995 1996 1997 1998 1996 1997 1998 1996 1997 1998 1996 1997 1998 1996 1997 1998 1997 1998 1997 1998 1997 1998 1997 1998 1997 1998 1997 1998 1997 1998 1997 1998 1997 1998 1997 1998 1997 1998 1998 1998 1998 1998 1998 1998 1998 1998 1998 1998 1998 1998 1998 1998 1998 1998 1998 1998 1998 1998 1998 1998 1998 1998 1998 1998 1998 1998 1998 1998 1998 1998 1998 1998 1998 1998 1998 1998 1998 1998 1998 1998 1998 1998 1998 1998 1998 1998 1998 1998 1998 1998 1998 1998 1998 1998 1998 1998 1998 1998 1998 1998 1998 1998 1998 1998 1998 1998 1998 1998 1998 1998 1998 1998 1998 1998 1998 1998 1998 1998 1998 1998 1998 1998 1998 1998 1998 1998 1998 1998 1998 1998 1998 1998 1998 1998 1998 1998 1998 1998 1998 1998 1998 1998 1998 1998 1998 1998 1998 1998 1998 1998 1998 1998 1998 1998 1998 1998 1998 1998 1998 1998 1998 1998 1998 1998 1998 1998 1998 1998 1998 1998 1998 1998 1998 1998 1998 1998 1998 1998 1998 1998 1998 1998 1998 1998 1998 1998 1998 1998 1998 1998 1998 1998 1998 1998 1998 1998 1998 1998 1998 1998 1998 1998 1998 1998 1998 1998 1998 1998 1998 1998 1998 1998 1998 1998 1998 1998 1998 1998 1998 1998 1998 1998 1998 1998 1998 1998 1998 1998 1998 1998 1998 1998 1998 1998 1998 1998 1998 1998 1998 1998 1998 1998 1998 1998 1998 1998 1998 1998 1998 1998 1998 1998 1998 1998 1998 1998 1998 1998 1998 1998 1998 1998 1998 1998 1998 1998 1998 1998 1998 1998 1998 1998 1998 1998 1998 1998 1998 1998 1998 1998 1998 1998 1998 1998	Brian Barnes (L) Brian Barnes (L) Brian Barnes (L) Tim Parker (R) Mike Kimbrell (R) Jason Angel (R) Andy Taulbee (R) Andy Taulbee (R) Jason Dawsey (L) Kris Benson (R) Ryan Mottl (R) Ryan Mottl (R) Ryan Mottl (R) Steve Reba (R) Steve Reba (R) Tyler Lumsden (L) Tyler Lumsden (L) Josh Cribb (R) Stephen Faris (R) Daniel Moskos (L) D.J. Mitchell (R) Chris Dwyer (L) Casey Harman (L) Daniel Gossett (R) Daniel Barnes (L) Charlie Barnes (L) Spencer Strider (R) Dawis Sharpe (R) Sam Weatherly (L)	*112 *1400 *1100 *1100 *1100 *1100 *1100 *1100 *1100 *1100 *1100 *1100 *1100 *1100 *1100 *1100 *1100 *1100 *1100 *1100 *1100 *1100 *1100 *1100 *1100 *1100 *1100 *1100 *1100 *1100 *1100 *1100 *1100 *1100 *1100 *1100 *1100 *1100 *1100 *1100 *1100 *1100 *1100 *1100 *1100 *1100 *1100 *1100 *1100 *1100 *1100 *1100 *1100 *1100 *1100 *1100 *1100 *1100 *1100 *1100 *1100 *1100 *1100 *1100 *1100 *1100 *1100 *1100 *1100 *1100 *1100 *1100 *1100 *1100 *1100 *1100 *1100 *1100 *1100 *1100 *1100 *1100 *1100 *1100 *1100 *1100 *1100 *1100 *1100 *1100 *1100 *1100 *1100 *1100 *1100 *1100 *1100 *1100 *1100 *1100 *1100 *1100 *1100 *1100 *1100 *1100 *1100 *1100 *1100 *1100 *1100 *1100 *1100 *1100 *1100 *1100 *1100 *1100 *1100 *1100 *1100 *1100 *1100 *1100 *1100 *1100 *1100 *1100 *1100 *1100 *1100 *1100 *1100 *1100 *1100 *1100 *1100 *1100 *1100 *1100 *1100 *1100 *1100 *1100 *1100 *1100 *1100 *1100 *1100 *1100 *1100 *1100 *1100 *1100 *1100 *1100 *1100 *1100 *1100 *1100 *1100 *1100 *1100 *1100 *1100 *1100 *1100 *1100 *1100 *1100 *1100 *1100 *1100 *1100 *1100 *1100 *1100 *1100 *1100 *1100 *1100 *1100 *1100 *1100 *1100 *1100 *1100 *1100 *1100 *1100 *1100 *1100 *1100 *1100 *1100 *1100 *1100 *1100 *1100 *1100 *1100 *1100 *1100 *1100 *1100 *1100 *1100 *1100 *1100 *1100 *1100 *1100 *1100 *1100 *1100 *1100 *1100 *1100 *1100 *1100 *1100 *1100 *1100 *1100 *1100 *1100 *1100 *1100 *1100 *1100 *1100 *1100 *1100 *1100 *1100 *1100 *1100 *1100 *1100 *1100 *1100 *1100 *1100 *1100 *1100 *1100 *1100 *1100 *1100 *1100 *1100 *1100 *1100 *1100 *1100 *1100 *1100 *1100 *1100 *1100 *1100 *1100 *1100 *1100 *1100 *1100 *1100 *1100 *1100 *1100 *1100 *1100 *1100 *1100 *1100 *1100 *1100 *1100 *1100 *1100 *1100 *1100 *1100 *1100 *1100 *1100 *1100 *1100 *1100 *1100 *1100 *1100 *1100 *1100 *1100 *1100 *1100 *1100 *1100 *1100 *1100 *1100 *1100 *1100 *1100 *1100 *1100 *1100 *1100 *1100 *1100 *1100 *1100 *1100 *1100 *1100 *1100 *1100 *1100 *1100 *1100 *1100 *1100 *1100 *1100 *1100 *1100 *1100 *1100 *1100 *1100 *1100 *1100 *1100 *1100 *1100 *1100 *1100 *1100 *1100 *1100 *
1987 1988 1989 1990 1991 1992 1993 1994 1995 1996 1997 1998 2000 2001 2002 2003 2004 2005 2006 2007 2011 2012 2013 2014 2015 2016 2017 2018 2019 2019 2019 2019 2019 2019 2019 2019 2019 2019 2019 2019 2019 2019 2019 2019 2019 2019 2019 2019 2019 2019 2019 2019 2019 2019 2019 2019 2019 2019 2019 2019 2019 2019 2019 2019 2019 2019 2019 2019 2019 2019 2019 2019 2019 2019 2019 2019 2019 2019 2019 2019 2019 2019 2019 2019 2019 2019 2019 2019 2019 2019 2019 2019 2019 2019 2019 2019 2019 2019 2019 2019 2019 2019 2019 2019 2019 2019 2019 2019 2019 2019 2019 2019 2019 2019 2019 2019 2019 2019 2019 2019 2019 2019 2019 2019 2019 2019 2019 2019 2019 2019 2019 2019 2019 2019 2019 2019 2019 2019 2019 2019 2019 2019 2019 2019 2019 2019 2019 2019 2019 2019 2019 2019 2019 2019 2019 2019 2019 2019 2019 2019 2019 2019 2019 2019 2019 2019 2019 2019 2019 2019 2019 2019 2019 2019 2019 2019 2019 2019 2019 2019 2019 2019 2019 2019 2019 2019 2019 2019 2019 2019 2019 2019 2019 2019 2019 2019 2019 2019 2019 2019 2019 2019 2019 2019 2019 2019 2019 2019 2019 2019 2019 2019 2019 2019 2019 2019 2019 2019 2019 2019 2019 2019 2019 2019 2019 2019 2019 2019 2019 2019 2019 2019 2019 2019 2019 2019 2019 2019 2019 2019 2019 2019 2019 2019 2019 2019 2019 2019 2019 2019 2019 2019 2019 2019 2019 2019 2019 2019 2019 2019 2019 2019 2019 2019 2019 2019 2019 2019 2019 2019 2019 2019 2019 2019 2019 2019 2019 2019 2019 2019 2019 2019 2019 2019 2019 2019 2019 2019 2019 2019 2019 2019	Brian Barnes (L) Brian Barnes (L) Brian Barnes (L) Brian Barnes (L) Tim Parker (R) Mike Kimbrell (R) Jason Angel (R) Andy Taulbee (R) Jason Dawsey (L) Kris Benson (R) Ryan Mottl (R) Ryan Mottl (R) Ryan Mottl (R) Mike Paradis (R) Ryan Mottl (R) Steve Reba (R) Steve Reba (R) Steve Reba (R) Tyler Lumsden (L) Josh Cribb (R) Stephen Faris (R) Daniel Moskos (L) D.J. Mitchell (R) Chris Dwyer (L) Casey Harman (L) Dominic Leone (R) Daniel Gossett (R) Daniel Gossett (R) Daniel Gossett (R) Daniel Gossett (R) Matthew Crownover (L) Charlie Barnes (L) Charlie Barnes (L) Spencer Strider (R) Davis Sharpe (R)	*112 *1400 *1140 *1140 *1140 *1140 *1140 *1140 *1140 *1140 *1140 *1140 *1140 *1140 *1140 *1140 *1140 *1140 *1140 *1140 *1140 *1140 *1140 *1140 *1140 *1140 *1140 *1140 *1140 *1140 *1140 *1140 *1140 *1140 *1140 *1140 *1140 *1140 *1140 *1140 *1140 *1140 *1140 *1140 *1140 *1140 *1140 *1140 *1140 *1140 *1140 *1140 *1140 *1140 *1140 *1140 *1140 *1140 *1140 *1140 *1140 *1140 *1140 *1140 *1140 *1140 *1140 *1140 *1140 *1140 *1140 *1140 *1140 *1140 *1140 *1140 *1140 *1140 *1140 *1140 *1140 *1140 *1140 *1140 *1140 *1140 *1140 *1140 *1140 *1140 *1140 *1140 *1140 *1140 *1140 *1140 *1140 *1140 *1140 *1140 *1140 *1140 *1140 *1140 *1140 *1140 *1140 *1140 *1140 *1140 *1140 *1140 *1140 *1140 *1140 *1140 *1140 *1140 *1140 *1140 *1140 *1140 *1140 *1140 *1140 *1140 *1140 *1140 *1140 *1140 *1140 *1140 *1140 *1140 *1140 *1140 *1140 *1140 *1140 *1140 *1140 *1140 *1140 *1140 *1140 *1140 *1140 *1140 *1140 *1140 *1140 *1140 *1140 *1140 *1140 *1140 *1140 *1140 *1140 *1140 *1140 *1140 *1140 *1140 *1140 *1140 *1140 *1140 *1140 *1140 *1140 *1140 *1140 *1140 *1140 *1140 *1140 *1140 *1140 *1140 *1140 *1140 *1140 *1140 *1140 *1140 *1140 *1140 *1140 *1140 *1140 *1140 *1140 *1140 *1140 *1140 *1140 *1140 *1140 *1140 *1140 *1140 *1140 *1140 *1140 *1140 *1140 *1140 *1140 *1140 *1140 *1140 *1140 *1140 *1140 *1140 *1140 *1140 *1140 *1140 *1140 *1140 *1140 *1140 *1140 *1140 *1140 *1140 *1140 *1140 *1140 *1140 *1140 *1140 *1140 *1140 *1140 *1140 *1140 *1140 *1140 *1140 *1140 *1140 *1140 *1140 *1140 *1140 *1140 *1140 *1140 *1140 *1140 *1140 *1140 *1140 *1140 *1140 *1140 *1140 *1140 *1140 *1140 *1140 *1140 *1140 *1140 *1140 *1140 *1140 *1140 *1140 *1140 *1140 *1140 *1140 *1140 *1140 *1140 *1140 *1140 *1140 *1140 *1140 *1140 *1140 *1140 *1140 *1140 *1140 *1140 *1140 *1140 *1140 *1140 *1140 *1140 *1140 *1140 *1140 *1140 *1140 *1140 *1140 *1140 *1140 *1140 *1140 *1140 *1140 *1140 *1140 *1140 *1140 *1140 *1140 *1140 *1140 *1140 *1140 *1140 *1140 *1140 *1140 *1140 *1140 *1140 *1140 *1140 *1140 *1140 *1140 *1140 *1140 *1140 *1140 *1140 *1140 *1140 *1140 *1140 *



2023 MEDIA GUIDE



CAREER LEADERS

BATTING GAMES			
1. Kha	alil Greene	1999-02	272
2. Ber	t Heffernan	1985-88	259
3. Jef	f Schaus	2008-11	258
4. And	dy D'Alessio	2004-07	253
5. Kui	t Bultmann	1996-99	249
6. Jim	Crowley	1988-91	247
7. Wil	son Boyd	2007-10	238
8. Mic	chael Johnson	2000-03	235
9. Her	man Demmink	2003-06	232
10. Hei	nrí Stanley	1997-00	231

AT-BATS				
Rk Player	Year(s)	AB		
1. Khalil Greene	1999-02	1069		
2. Bert Heffernan	1985-88	993		
Jeff Schaus	2008-11	973		
4. Kurt Bultmann	1996-99	953		
Chuck Baldwin	1984-87	935		
6. Shane Monahan	1993-95	856		
7. Andy D'Alessio	2004-07	853		
8. Wilson Boyd	2007-10	837		
9. Jim McCollom	1982-85	830		
10. Jim Crowley	1988-91	826		

HITS				
Rk Player	Year(s)	Hits		
1. Khalil Greene	1999-02	403		
2. Shane Monahan	1993-95	337		
3. Bert Heffernan	1985-88	335		
4. Chuck Baldwin	1984-87	311		
Jeff Schaus	2008-11	311		
6. Kurt Bultmann	1996-99	306		
7. Jim McCollom	1982-85	285		
8. Michael Johnson	2000-03	275		
9. Jim Crowley	1988-91	271		
10. Neil Simons	1977-80	270		
Gary Burnham	1994-97	270		

	DOUBLES	
Rk Player	Year(s)	2B
1. Khalil Greene	1999-02	95
2. Kurt Bultmann	1996-99	82
3. Gary Burnham	1994-97	77
4. Taylor Harbin	2004-07	67
Bert Heffernan	1985-88	63
6. Chuck Baldwin	1984-87	62
7. Jeff Schaus	2008-11	61
8. Shane Monahan	1993-95	60
9. Reed Rohlman	2015-17	59
10. Jim Crowley	1988-91	57
Patrick Boyd	1998-01	57

	TRIPLES	
Rk Player	Year(s)	3B
1. Shane Monahan	1993-95	21
2. Don Russell	1968-70	18
3. Rusty Adkins	1965-67	17
Bill Spiers	1985-87	17
Jeff Miller	1990-93	15
David Miller	1993-95	15
7. Ray Mathews	1948-51	14
Fred Knoebel	1950-52	14
Johnny Severs	1969-71	14
Neil Simons	1977-80	14
Bert Heffernan	1985-88	14

HOME RUNS			
Rk Player	Year(s)	HR	
1. Jeff Baker	2000-02	59	
Andy D'Alessio	2004-07	59	
3. Michael Johnson	2000-03	58	
4. Seth Beer	2016-18	56	
5. Matthew LeCroy	1995-97	53	
6. Jim McCollom	1982-85	52	
Khalil Greene	1999-02	52	
8. Eric Macrina	1988-91	51	
9. Kyle Parker	2008-10	46	
10. Jim Crowley	1988-91	43	
Kurt Bultmann	1996-99	43	

KRIS				
Rk Player	Year(s)	RBI		
1. Khalil Greene	1999-02	276		
2. Jeff Baker	2000-02	226		
3. Jim McCollom	1982-85	218		
4. Andy D'Alessio	2004-07	217		
Kurt Bultmann	1996-99	214		
6. Michael Johnson	2000-03	213		
7. Jeff Schaus	2008-11	211		
8. Gary Burnham	1994-97	209		
9. Matthew LeCroy	1995-97	208		
10. Jim Crowley	1988-91	197		

BATTING AVERAGE				
Rk Player	Year(s)	Hits-AB	Avg.	
1. Denny Walling	1975	59-140	.421	
2. Dude Buchanan	1939-41	74-184	.402	
3. Shane Monahan	1993-95	337-856	.394	
4. Billy McMillon	1991-93	201-527	.381	
Herb Jessen	1942,43	38-100	.380	
6. Rusty Adkins	1965-67	150-396	.379	
7. Khalil Greene	1999-02	403-1069	.377	
8. Ted Corbin	1992	74-199	.372	
9. Tim Teufel	1979,80	134-365	.367	
10. Brad McCann	2003,04	183-504	.363	
Note: Minimum 100 at-bats.				

SLUGGING PERCENTAGE				
Rk Player	Year(s)	AB	TB	SIg %
1. Denny Walling	1975	140	113	.807
2. Max Wagner	2021,22	287	202	.704
3. Dave Lynn	1958,60,61	163	113	.693
4. Tim Teufel	1979,80	365	244	.668
5. Dude Buchanan	1939-41	184	121	.658
6. Seth Beer	2016-18	647	419	.647
7. Michael Johnson	2000-03	800	509	.636
8. Jim McCollom	1982-85	830	521	.628
9. Jeff Baker	2000-02	773	484	.626
10. Shane Monahan	1993-95	856	535	.625
Note: Minimum 100 at-bats.				

TOTAL BASES			
Rk	Player	Year(s)	TB
1.	Khalil Greene	1999-02	668
2.	Shane Monahan	1993-95	535
3.	Kurt Bultmann	1996-99	525
4.	Jim McCollom	1982-85	521
5.	Michael Johnson	2000-03	509
6.	Bert Heffernan	1985-88	507
7.	Andy D'Alessio	2004-07	498
8.	Jeff Baker	2000-02	484
9.	Jeff Schaus	2008-11	477
10.	Chuck Baldwin	1984-87	476

RUNS			
Rk Player	Year(s)	Runs	
Bert Heffernan	1985-88	285	
2. Khalil Greene	1999-02	265	
3. Shane Monahan	1993-95	235	
4. Kurt Bultmann	1996-99	233	
5. Gary Burnham	1994-97	215	
6. Jeff Schaus	2008-11	213	
7. Jim McCollom	1982-85	203	
8. Michael Johnson	2000-03	201	
9. Jim Crowley	1988-91	199	
10. Patrick Boyd	1998-01	196	

STOLEN BASES			
Rk Player	Year(s)	SB	
1. Henry Threadgill	1986-89	85	
Mike Couture	1987-90	85	
3. Kevin Northrup	1989-92	83	
4. Brian Kowitz	1988-90	76	
5. Brooks Shumake	1982-84	71	
6. Ray Williams	1984-87	70	
7. Billy Weems	1977-80	68	
8. Randy Mazey	1985-88	65	
9. Shane Monahan	1993-95	61	
10. Bill Spiers	1985-87	60	

WALKS			
Rk Player	Year(s)	ВВ	
Bert Heffernan	1985-88	207	
2. Neil Simons	1977-80	180	
Seth Beer	2016-18	180	
4. Michael Johnson	2000-03	169	
5. Gary Burnham	1994-97	157	
6. Jeff Schaus	2008-11	148	
7. Henrí Stanley	1997-00	144	
8. Khalil Greene	1999-02	143	
Brad Miller	2009-11	143	
10. Chris Epps	2008-11	142	

	WA	LKS PER AT	-BAT	
Rk	Player	Year(s)	AB/BB	Ratio
1.	Seth Beer	2016-18	647/180	1/3.59
2.	Kurt Seibert	1974-76	408/106	1/3.85
3.	Don Russell	1968-70	415/107	1/3.88
4.	Chad Fairey	2019,20,22	178/44	1/4.05
5.	Chris Epps	2008-11	596/142	1/4.20
6.	Brian Ellis	1997-00	583/138	1/4.22
7.	Johnny Severs	1969-71	373/86	1/4.34
8.	Dave Buffamoyer	1978,79	287/66	1/4.35
9.	Neil Simons	1977-80	805/180	1/4.47
10.	Steve Nilsson	1976-78	507/112	1/4.53
Note	Minimum 100 at	-hats		

	STRIK	EOUTS PER	AT-BAT	
Rk	Player	Year(s)	AB/K	Ratio
1.	Rusty Adkins	1965-67	396/16	1/24.75
2.	Neil Simons	1977-80	805/43	1/18.72
3.	Billy Weems	1977-80	674/39	1/17.28
4.	Randy Bray	1968-70	457/27	1/16.93
5.	Casey Stone	1998-01	736/46	1/16.00
6.	Mike Eydenberg	1993,94	296/19	1/15.58
7.	Joe Taylor	1992,93	394/27	1/14.54
8.	Mike Mahoney	1973-75,81	323/23	1/14.04
9.	Steve Tucker	1973-76	502/37	1/13.57
10.	Taylor Harbin	2005-07	781/66	1/11.83
Not	o. Minimum 100 a	t_hate		

CAREER LEADERS

	PITCHING			
	APPEARANCES			
Rk	Player	Year(s)	App.	
1.	Matt Additon	1997-00	98	
2.	Patrick Andrews	2012-14,16,17	89	
3.	Thomas Boozer	1999-02	88	
	Jeff Hahn	2002-05	88	
5.	Scott Winchester	1993-95	87	
6.	Jonathan Meyer	2010-13	86	
7.	Ryan Hinson	2006-09	85	
8.	Daniel Moskos	2005-07	81	
	Matt Vaughn	2006-09	81	
10.	Justin Sarratt	2007-11	80	

	STARTS	
Rk Player	Year(s)	Starts
1. Ryan Mottl	1997-00	68
2. Brian Barnes	1986-89	65
Rusty Gerhardt	1969-72	55
4. Kris Benson	1994-96	47
5. Jimmy Key	1980-82	46
Matthew Crownover	2013-15	46
7. Oliver Whitaker	1984-87	45
Steve Reba	1999-02	45
9. Billy Koch	1994-96	44
10. Alan Botkin	1986-89	43

RELIEF APPEARANCES			
Rk Player	Year(s)	RA	
1. Matt Additon	1997-00	93	
2. Patrick Andrews	2012-14,16,17	88	
Scott Winchester	1993-95	87	
4. Thomas Boozer	1999-02	79	
5. Matt Vaughn	2006-09	78	
Matt Campbell	2011-14	78	
7. Jeff Hahn	2002-05	77	
8. Paul Harrelson	2000-03	75	
9. Patrick Hogan	2001-04	71	
Daniel Moskos	2005-07	71	
Carson Spiers	2017-20	71	

COMPL	ETE GAMES	
Rk Player	Year(s)	CG
Rusty Gerhardt	1969-72	26
2. Brian Barnes	1986-89	21
3. Billy O'Dell	1952-54	19
4. Harold Stowe	1957-59	16
Dave Van Volkenburg	1969-72	16
Chuck Porter	1974-76	16
7. Ron Musselman	1976,77	14
Mike Brown	1978-80	14
Jimmy Key	1980-82	14
10. Tommy Chapman	1963-65	13
Jeff Gilbert	1981-83	13

SH	IUTOUTS	
Rk Player	Year(s)	SHO
1. Ron Musselman	1976,77	6
2. Billy O'Dell	1952-54	5
Rusty Gerhardt	1969-72	5
Lindsay Graham	1970-73	5
Mike Brown	1978-80	5
6. Chuck Porter	1974-76	4
Mike Sullivan	1977-79	4
Kris Benson	1994-96	4
9. Dave Van Volkenburg	1969-72	3
Tommy Qualters	1975-78	3
Brian Snyder	1977-79	3
Jeff Gilbert	1981-83	3
John Pawlowski	1983-85	3
Alan Botkin	1986-89	3
Tim Parker	1987,88,90	3
Daniel Gossett	2012-14	3

•	WINS	
Rk Player	Year(s)	Wins
1. Brian Barnes	1986-89	44
2. Rusty Gerhardt	1969-72	34
3. Ryan Mottl	1997-00	33
Steve Reba	1999-02	33
5. Kris Benson	1994-96	29
6. Andy Taulbee	1992-94	27
7. Jason Angel	1990-92	25
Matthew Crownover	2013-15	25
9. Harold Stowe	1957-59	24
Chuck Porter	1974-76	24

WINNING FERCENTAGE							
Rk Player	Year(s)	W-L	Win %				
 Mike Kimbrell 	1988-91	17-1	94.4				
2. Scott Parrish	1981,83,84	21-3	87.5				
3. Mike Sullivan	1977-79	20-3	87.0				
4. Bill Parmer	1965-67	18-3	85.7				
Jarrod Schmidt	2000-02	18-3	85.7				
6. Chad Phillips	1990-93	17-3	85.0				
Ken Vining	1994-96	17-3	85.0				
8. Scott Miller	1991,92	19-4	82.6				
9. Brian Barnes	1986-89	44-10	81.5				
10. Jeff Gilbert	1981-83	21-5	80.8				

10 1	- ff O:11t		1001.02
10. J	eff Gilbert		1981-83
Note:	Minimum	15	decisions.

INNINGS PITCHED						
Rk Player	Year(s)	IP				
1. Brian Barnes	1986-89	475.1				
2. Ryan Mottl	1997-00	414.1				
Rusty Gerhardt	1969-72	384.1				
4. Kris Benson	1994-96	319.2				
5. Steve Reba	1999-02	319.1				
6. Jimmy Key	1980-82	318.2				
7. Jason Dawsey	1993-95	304.1				
8. Oliver Whitaker	1984-87	299.1				
9. Daniel Gossett	2012-14	282.2				
10. Josh Cribb	2003-06	282.1				

ERA						
Rk Player	Year(s)	ERA				
1. Billy O'Dell	1952-54	1.51				
2. Scott Winchester	1993-95	1.70				
3. Steve Cline	1973,74	1.94				
4. Jay Bevis	1969-72	2.13				
5. Matthew Crownover	2013-15	2.30				
6. Harold Stowe	1957-59	2.32				
7. Rusty Gerhardt	1969-72	2.39				
8. Chuck Porter	1974-76	2.43				
9. Carson Spiers	2017-20	2.47				
10. Bill Parmer	1965-67	2.59				
Note: Minimum 100 innings	pitched.					

STRIKEOUTS					
Rk Player	Year(s)	K			
1. Brian Barnes	1986-89	513			
2. Rusty Gerhardt	1969-72	382			
3. Ryan Mottl	1997-00	360			
4. Kris Benson	1994-96	356			
5. Billy Koch	1994-96	338			
6. Billy O'Dell	1952-54	300			
7. Daniel Gossett	2012-14	285			
8. Harold Stowe	1957-59	279			
9. Jason Dawsey	1993-95	276			
10. Steve Reba	1999-02	263			

STRIKEOUTS PER	R NINE INNINGS P	ITCHED
Rk Player	Year(s)	K/9 IP
1. Billy O'Dell	1952-54	12.29
2. Matt Campbell	2011-14	11.10
3. Billy Koch	1994-96	11.00
4. Geoffrey Gilbert	2020-22	10.76
5. Mack Anglin	2020-22	10.57
6. Ryley Gilliam	2016-18	10.35
7. Ken Vining	1994-96	10.35
8. Kris Benson	1994-96	10.02
9. Kevin Brady	2009-12	9.87
10. Davis Sharpe	2019-21	9.87
Note: Minimum 100 innin	gs pitched.	

Rk	Player	Year(s)	K/BE
1.	Nick Hoffmann	2020-22	5.18
2.	Alex Eubanks	2016,17	4.83
3.	Kris Benson	1994-96	4.5
4.	Mat Clark	2018-21	4.35
5.	Charlie Barnes	2015-17	4.07
6.	Casey Harman	2008-10	3.97
7.	Kevin Brady	2009-12	3.89
8.	Josh Cribb	2003-06	3.62
9.	Billy O'Dell	1952-54	3.63
10.	Jacob Hennessy	2017-19	3.42

HITS PER NINE INNINGS PITCHED

Rk	Player	Year(s)	H/9 IP
1.	Billy O'Dell	1952-54	5.29
2.	Matt Campbell	2011-14	5.47
3.	Carson Spiers	2017-20	5.76
4.	Rusty Gerhardt	1969-72	5.95
5.	Scott Winchester	1993-95	6.04
6.	Jay Bevis	1969-72	6.22
7.	Steve Cline	1973,74	6.33
8.	Charlie Watson	1965-67	6.58
9.	Ryley Gilliam	2016-18	6.64
10.	Chuck Porter	1974-76	6.80

Note: Minimum 100 innings pitched.

WALKS PER NINE INNINGS PITCHED

Rk Player	Year(s)	BB/9 IP
1. Nick Hoffmann	2020-22	1.36
2. Phillip Lowery	1986-88	1.71
3. Alex Eubanks	2016,17	1.73
4. Mat Clark	2018-21	1.91
5. Justin Sarratt	2007-11	1.91
6. Stephen Faris	2004-06	2.08
7. Scott Berney	2000	2.12
8. Jimmy Roller	1959-61	2.13
9. Casey Harman	2008-10	2.15
10. Jacob Hennessy	2017-19	2.20
	14 1 1	

Note: Minimum 100 innings pitched.

SAVES


Rk Player	Year(s)	Saves				
Scott Winchester	1993-95	34				
2. Jay Bevis	1969-72	20				
3. Matt Campbell	2011-14	19				
Carson Spiers	2017-20	19				
5. Patrick Hogan	2001-04	18				
6. Nick Glaser	2000,01	16				
Daniel Moskos	2005-07	16				
Matt Vaughn	2006-09	16				
9. Ryley Gilliam	2016-18	15				
10. Dave Woessner	1977-79	14				
Paul Harrelson	2000-03	14				

BATTERS FACED

Rk Player	Year(s)	BF
1. Brian Barnes	1986-89	2052
2. Ryan Mottl	1997-00	1851
3. Rusty Gerhardt	1969-72	1473
4. Steve Reba	1999-02	1395
5. Oliver Whitaker	1984-87	1371
6. Jimmy Key	1980-82	1349
7. Kris Benson	1994-96	1317
8. Jason Dawsey	1993-95	1281
9. Bill Steele	1985-87	1228
10. Alan Botkin	1986-89	1201

Player	Year(s)	Avg	G-S	AB	R	H 15	2B	3B	HR	RBI	SB
Abbott, Gus	1956-58 2022	.278	NA-NA 2-0	54 3	10	15 1	4 0	0 0	2 0	10 2	0-NA 0-0
Abrams, Gavin Adams, Mark	1970-73	.229	29-NA	35	3	8	0	2	1	5	0-NA
Adeimy, John	1970-73	.229	37-34	121	16	36	1	2	1	15	3-NA
Adkins, Rusty	1965-67	.379	97-97	396	109	150	22	17	11	66	38-NA
Amick, Billy	2022	.105	9-3	19	1	2	0	0	0	0	0-0
Anderson, Alan	1969	1.000	3-NA	2	2	2	1	0	0	2	0-NA
Anderson, Jack	1969	.258	23-NA	66	14	17	0	1	1	6	4-NA
Anderson, Jim	1990,91	.254	101-75	264	55	67	15	0	9	40	1-4
Andrade Jr., Jorge	2005	.208	19-4	24	4	5	1	0	1	5	0-0
Antonokas, George	1969	.250	2-NA	4	0	1	0	0	0	0	0-NA
Allen, Robbie	1978-80	.267	143-NA	484	100	129	19	6	11	73	19-28
Armstrong, Terry	1971-74	.249	77-NA	185	23	46	7	0	0	23	2-NA
Attanasio, Dominic	2011,12	.275	62-22	120	22	33	3	1	1	17	5-8
Ayers, Stan	1962-64	.293	62-NA	188	32	55	3	1	4	31	4-NA
Ayoub, Pete	1961-63	.318	70-69	261	51	83	17	3	2	53	1-NA
Bach, Woody	1968	.167	20-NA	30	5	5	0	0	0	1	1-NA
Bagwell, Kenny	1970,72 1957-59	.278	65-NA NA-80	237 324	40 67	66 86	14	<u>0</u> 5	3	22 52	3-NA 8-NA
Bagwell, Larry Baker, Jeff	2000-02	.334	196-194	773	191	258	41	4	59	226	26-37
Baker, Jimmy	1970,72,73	.167	23-NA	18	1	3	0	0	0	1	0-NA
Baldwin, Chuck	1984-87	.333	228-NA	935	177	311	62	8	29	184	16-23
Ballentine, Tim	1975	.500	4-NA	4	1	2	1	0	0	0	0-NA
Barbary, Eddie	1965-67	.278	95-91	334	55	93	11	3	4	38	5-NA
Barnes, Brian	1987	.000	20-NA	2	0	0	0	0	0	1	0-0
Barnett, Bill	1954-56	.287	NA-59	230	47	66	9	6	6	35	13-NA
Barrett, Joe	1984	.286	10-NA	14	2	4	0	0	0	2	0-0
Batson, Glenn	2015,16	.177	61-23	96	9	17	7	0	1	16	1-1
Baucom, Steve	1984-87	.331	206-NA	698	131	231	49	12	14	139	17-20
Baum, Jay	2012-14	.253	167-144	510	69	129	24	5	1	48	25-41
Beasley, David	1976	.000	10-NA	4	0	0	0	0	0	0	1-NA
Beasley, Rick	1971	.191	18-NA	47	3	9	0	0	0	3	1-NA
Beer, Seth	2016-18	.321	188-188	647	172	208	41	1	56	177	4-5
Belk, Greg	1972,74-76	.210	70-NA	205	37	43	7	1	5	24	9-NA
Bevis, Jay	1969-72	.280	83-NA	25	10	7	0	0	0	1	0-NA
Biegert, Mark	1984-87	.312	174-NA	372	95	116	21	5	5	71	15-15
Blackston Charlin	1973 1954,55	.000	14-NA 24-NA	<u>4</u> 56	11	12	2	0	2	0 8	0-NA 2-NA
Blackston, Charlie Blackwell, Benjamin	2022	.327	58-58	223	52	73	10	1	3	33	4-5
Blakeney, Reid	1959,60	.208	22-NA	24	6	5	1	0	0	4	0-NA
Blanton, Bo	1982	.333	7-NA	9	2	3	0	0	0	4	0-0
Boettcher, Donny	1970	.143	6-NA	7	0	1	0	0	0	0	0-NA
Bohonak, Mike	1963,64	.312	36-31	125	23	39	7	1	2	17	4-NA
Bonekat, Bill	1967-69	.150	20-NA	20	1	3	0	0	0	3	0-NA
Bonnette, Robert	1976-79	.305	211-208	813	173	248	51	9	18	174	28-NA
Borgert, Derek	1996-99	.319	159-79	342	64	109	23	0	7	72	1-2
Boulware, Garrett	2012-14	.295	150-138	508	88	150	30	1	12	82	5-7
Bowen, Bryce	2018	.000	1-0	1	0	0	0	0	0	0	0-0
Boyd, Patrick	1998-01	.341	191-190	760	196	259	57	6	28	178	49-63
Boyd, Roger	1960	.158	18-NA	19	3	3	1	0	0	3	2-NA
Boyd, Wilson	2007-10	.306	238-215	837	163	256	48	7	21	166	14-26
Bradford, Jeff	1971-73	.161	26-NA	31	9	5	0	0	1	7	0-NA
Bradley, Jimmy	1967,68	.254	31-NA	59		15	1	0	0		1-NA
Bradley, Kevin	2013 1960	.179	37-7 22-22	56 79	5 8	10 24	7	1	0	6 15	1-2 1-NA
Bradshaw, Toby Bray, Randy	1968-70	.304	128-115	457	75	138	22	1	5	64	17-NA
Brewer, Dylan	2020-22	.212	111-102	377	75	80	20	0	15	61	16-18
Brier, Coe	1981,82	.252	80-64	218	25	55	14	1	7	36	6-6
Brittle, Thomas	2012,13	.282	119-117	444	87	125	14	9	4	62	34-42
Brizek, Seth	1993-95	.260	180-165	654	113	170	31	1	19	99	16-26
Brock, J.D.	2021,22	.212	38-14	52	11	11	2	0	0	2	0-1
Brooks, Jerry	1986-88	.349	177-159	647	150	226	44	5	30	158	8-11
Broome, Nathan	1996,97	.308	91-52	198	39	61	7	2	3	33	7-7
Brown, Carol	1955-57	.181	NA-NA	105	16	19	1	2	0	5	0-NA
Brown, Joe	1954	.250	13-NA	28	4	7	0	0	1	5	2-NA
Brown, Mike	1979,80	.000	36-NA	1	1	0	0	0	0	0	0-0
Browning, Skip	1998		13-11	0	0	0	0	0	0	0	0-0
Bryant, K.J.	2016,17	.241	65-33	112	27	27	3	1	2	10	4-4
Bryant, Russell	1970,71	.200	15-NA	15	1	3	1	0	0	0	O-NA
Bryant, Tim	1959,60	.257	36-NA	74	12	19	1	0	1	10	0-NA
Buffamoyer, Dave	1978,79	.317	85-NA	287	84	91	13	5	12	52	32-40
Bultmann, Kurt Bunnell, David	1996-99 2007	.321	249-241 29-14	953 47	233	306 11	82 3	0	43	214	13-20 0-0
Burg, Alex	2006,07	.202	72-26	129	17	26	6	0	1	17	2-2
Burgess, J.D.	2007,08	.225	93-61	209	34	47	7	1	1	21	2-3
Burnette, Bill	1961,62	.222	13-NA	9	4	2	0	0	1	2	0-NA
Burnette, Zack	1958-60	.240	NA-80	288	42	69	7	2	2	36	4-NA
Burnham, Gary	1994-97	.340	213-213	795	215	270	77	10	29	209	10-22
Byrd, Grayson	2017-19	.287	166-154	581	94	167	24	3	26	105	10-22
Caldwell, Dave	1975-77	.298	127-122	483	103	144	30	12	18	106	10-NA
Calitri, Mike	1998-00	.291	92-45	189	45	55	14	2	8	51	1-2
Campana, Jackson	2013,16	.154	13-2	13	1	2	1	0	0	2	0-0
Cantrell, Jim	1955	.000	5-NA	5	1	0	0	0	0	0	0-NA
Carraway, Doug	1965,66	.308	8-NA	13	2	4	1	0	0	0	0-NA
Carter, Chris	1992,93	.294	44-13	51	14	15	2	0	2	8	2-2
Casanova, Adrian	2005,06	.244	135-131	373	56	91	15	2	9	61	1-2
Casey, Greg	1963,64	.194	22-NA	36	3	7	1	0	0	3	0-NA
Castelli, Bill	1979,80	.282	70-NA	163	26	46	12	3	3	34	6-6

Player	Year(s)	Avg	G-S	AB	R	Н	2B	3B	HR	RBI	SB
Caughman, Kevin	2010-12	.091	16-0	11	0	1	1	0	0	1	0-0
Chalk, Brad	2005-07	.356	177-167	599	139	213	26	6	0	49	32-40
Chapman, Tommy	1963-65	.275	44-NA	91	11	25	6	1	0	7	0-NA
Charpia, Bo	1999		1-0	0	0	0	0	0	0	0	0-0
Charpia, Rusty	1986,88,89	.288	172-NA	548	122	158	28	6	7	81	25-32
Chastain, Billy	1988	.171	29-NA	41	7	7	1	0	2	8	0-0
Cleveland, Andrew	2012	.000	2-0	1	0	0	0	0	0	0	0-0
Cline, Steve	1973	.222	10-NA	18	3	4	0	1	0	3	0-NA
Cline, Ty	1959,60	.335	53-45	224	60	75	12	8	1	36	22-NA
Coder, Chad	2001,02	.280	96-65	275	61	77	20	2	6	36	21-24
Cohen, Earl	1966,67	.375	15-NA	8	1	3	1	0	0	2	0-NA
Coker, Butch	1957-59	.261	NA-70	261	29	68	4	5	2	44	1-NA
Coker, Roy	1954	.314	23-23	105	17	33	5	4	0	13	1-NA
Coleman, Jim	1955	.423	11-NA	26	7	11	1	0	1	4	2-NA
Colvin, Tyler	2004-06	.315	186-165	667	136	210	54	7	20	142	39-47
Compton, George	1955,56	.179	NA-NA	28	2	5	0	0	0	0	0-NA
Cooper, Matt	2018-20	.231	20-5	26	1	6	1	0	0	4	1-2
Corbin, Ted	1992	.372	55-55	199	51	74	14	2	0	20	10-13
Corbitt, Tyler	2022	.290	53-51	200	39	58	7	1	11	40	6-6
Cordileone, Lou	1959	.250	16-NA	48	10	12	1	0	2	10	3-NA
Cositore, Vince	1972	.000	1-NA	1	0	0	0	0	0	0	0-NA
Costigan, Joe	2011-14	.250	86-19	112	17	28	9	1	0	18	0-0
Couture, Mike	1987-90	.299	202-NA	616	159	184	36	7	32	151	85-107
Cowart, Lawton	1964-66	.287	75-NA	254	56	73	7	2	12	50	4-NA
Cox, Andrew	2014-17	.246	186-144	552	69	136	20	1	8	62	14-22
Cox, Jay	2011	.182	8-0	11	0	2	1	0	0	2	0-0
Crews, Jerry	1956	.750	NA-NA	4	0	3	0	0	0	2	0-NA
Crocker, Barry	1954	.306	24-21	98	18	30	4	2	2	16	3-NA
Cromwell, Patrick	2017,18	.219	91-74	270	42	59	6	0	9	31	2-4
Crosland, Ben	1954,55	.211	11-NA	19	5	4	2	0	0	4	0-NA
Crowley, Jim	1988-91	.328	247-NA	826	199	271	57	1	43	197	23-31
Currier, Steve	1985		18-NA	0	0	0	0	0	0	0	0-1
Curtis, John	1968	.258	14-NA	31	5	8	0	1	1	5	1-NA
D'Alessio, Andy	2004-07	.309	253-239	853	169	264	51	3	59	217	11-17
Daniels, Fred	1990-92	.249	93-NA	189	41	47	10	2	0	30	7-11



Player	Year(s)	Avg	G-S	AB	R	H	2B	3B	HR	RBI	SB
Dantzler, Ellis	1964-66	.341	62-NA	220	40	75	11	6	5	144	8-NA 37-46
Davidson, Logan	2017-19	.290	187-187	728	171	211	45	2	42	142	
Davidson, Mark Davis, Billy	1982 1983	.336	59-58 33-23	223 83	58 12	75 20	16 5		8	50 11	18-18 4-7
Dawsey, Jason	1993-95	.259	143-71	139	33	36	5	1	1	14	3-3
DeBerry, Fred	1957-59	.287	NA-70	254	53	73	11	2	1	44	7-NA
DeBerry, Joe	1989-91	.336	188-170	655	152	220	35	6	35	159	15-21
DeMaino, L.J.	2002	.291	49-30	127	32	37	3	5	0	15	12-14
Demarest, Alan	1968-70	.273	38-NA	44	6	12	4	1	0	6	0-NA
Demmink, Herman	2003-06	.311	232-207	821	168	255	46	7	13	116	30-44
DeMoura, Eric	1994-97	.295	185-132	550	110	162	20	1	4	82	16-21
Dempsey, Bob	1959	.261	18-NA	46	10	12	2	1	1	10	1-NA
Diehl, Keith	1986	.333	13-NA	21	3	7	1	0	0	1	0-0
Dillon, Scott	1985,86	.306	124-123	447	85	137	24	3	8	78	25-31
Dinneen, John	1966,67	.150	20-NA	20	8	3	0	1	0	1	1-NA
Dixon, Eddie	1969,70	.284	60-NA	169	32	48	9	8	2	29	2-NA
Donathan, Drew	2018,20	.238	13-5	21	0	5	0	0	0	2	0-0
Douglass, Jesse	1999	.000	7-0	7	0	0	0	0	0	0	0-0
Drake, Johnny	1956	.217	NA-NA	23	4	5	1	1	2	8	O-NA
DuBose, Scott	1979	.240	14-NA	25	4	6	1	0	1	4	2-2
Duffie, Will	1994-96	.283	177-131	491	92	139	28	4	10	92	3-5
Duggar, Steven	2013-15	.299	184-184	715	140	214	33	6	8	109	50-65
Dukes, Mike	1958	.000	NA-NA	1	0	0	0	0	0	0	O-NA
Dunlap, Gene	1966	.185	14-NA	27	6	5	1	0	1	8	1-NA
Dunster, Mike	2011-14	.244	73-7	86	13	21	3	1	1	11	1-1
Easterling, Jess	2003	.300	10-1	10	3	3	0	0	0	0	1-1
Eckerl, Tony	1973-75	.266	86-80	289	33	77	14	1	8	43	4-NA
Edgeworth, Teak	1958	.000	NA-NA	3	0	0	0	0	0	0	0-NA
Ellis, Brian	1997-00	.297	190-162	583	152	173	41	3	7	117	19-25
Ellisor, Dave	1961-63	.290	57-NA	221	50	64	7	5	2	28	19-NA
Embler, Jason	1994-97 2008-11	.302	215-180 213-160	724 596	150 140	219 155	22	<u>3</u>	30 18	97	5-11 41-54
Epps, Chris										97	
Eskew, Jerry	1968	.239	23-18	67 0	7 0	16 0	<u>3</u> 0	0	0	0	0-NA 0-0
Eubanks, Alex Eubanks, Charlie	2016 1959	1.000	2-NA	1	0	1	0	0	0	0	0-0 0-NA
Evans, Garrick	2002-04	.302	121-69	291	60	88	26	2	4	41	15-22
Everett, Brady	2002-04	.270	56-34	122	12	33	7	0	2	19	1-2
Eydenberg, Mike	1993,94	.291	100-77	296	45	86	25	4	2	55	5-8
Fahrney, Gary	1975,76	.273	47-NA	139	33	38	6	2	4	26	3-NA
Fairey, Burke	1985-88	.291	121-NA	244	56	71	20	5	4	38	8-13
Fairey, Chad	2019,20,22	.213	75-52	178	30	38	4	0	5	30	1-1
Faw, Brian	1989		20-NA	0	0	0	0	0	0	0	0-0
Felder, Brad	2012	.263	54-45	175	32	46	8	0	7	26	11-12
Ferguson, Jesse	2005	.154	44-5	52	6	8	1	0	0	5	1-1
Fish, Barry	1963	.200	19-NA	50	9	10	1	1	0	8	1-NA
Fisher, Jeff	1985	.000	15-NA	1	0	0	0	0	0	0	0-0
Fitzsimmons, Pat	1972-75	.261	116-NA	376	48	98	10	2	1	57	10-NA
Fletcher, Jake	2011	.000	4-0	3	0	0	0	0	0	0	0-0
Foley, Bill	1975-77	.302	118-NA	444	79	134	23	3	25	103	1-NA
Foster, Chuck	1990,91	.273	70-NA	143	37	39	7	0	2	14	4-5
Frank, Kyle	1999,01-03	.297	230-206	818	152	243	48	1	14	138	13-23
Frantz, Tim	1994,95	.154	29-0	26	4	4	0	0	0	2	0-0
Freeman, Mike	2008-10	.330	189-187	766	174	253	48	6	13	120	25-35
Freeman, Todd	1978	.217	20-NA	46	10	10	3	2	1	9	0-0
French, Jonathan	2021,22	.230	75-64	239	39	55	7	0	13	43	0-0
Frick, Talmadge	1962	.500	7-NA	2	2	1	0	0	0	0	0-NA
Fulton, Jay	1981-84	.181	146-NA	287	62	52	8	1	9	43	25-29
Gaddis, C.J.	2004	.000	22-3	16	6	0	0	0	0	2	3-4
Gaines, Roger	1954,55	.268	39-NA	149	10	40	8	0	0	23	4-NA
Gallagher, Glenn	1980,81	.298	107-104	386	67	115	16	1	15	65	10-13
Gallo, Pierce Galloway, Paul	2020,21 1993-96	.160	13-8 194-152	25 572	5 120	172	0 45	6	16	100	1-1 17-22
Gambrell, Sam				9			0	0	0	0	
Gambrell, Sam Gardner, Jack	1957 1958	1.000	NA-NA NA-NA	1	0	1	0	0	0	1	0-NA 0-NA
Gardier, Jack	2022	.231	7-4	13	5	3	0	0	1	3	0-NA
Garrison, Dave	1956	.277	NA-19	65	13	18	0	0	2	5	1-NA
Gerhardt, Rusty	1969-72	.265	70-NA	147	14	39	4	2	3	23	2-NA
Gibson, Maleeke		.207	69-29	135	28	28	3	0	0	16	9-12
Gibson, Nelson	1966-68	.318	45-NA	66	13	21	1	0	0	12	2-NA
Gilbert, Jeff	1981-83	.000	43-NA	1	0	0	0	0	0	0	0-0
Giles, Bob	1956	.429	NA-NA	7	1	3	0	0	0	0	0-NA
Graham, Lindsay	1970-73	.110	48-NA	73	6	8	1	0	0	3	0-NA
Green, Michael	2019	.307	28-27	101	26	31	8	0	3	14	4-5
Green, Steve	1985,86	.248	57-NA	153	30	38	7	0	5	17	4-6
Green, Zane	2001-04	.273	197-95	414	92	113	24	2	6	57	11-15
Greene, Jordan	2016-19	.252	190-156	564	102	142	28	0	10	70	21-26
Greene, Khalil	1999-02	.377	272-271	1069	265	403	95	7	52	276	55-67
Grice, Caden	2021,22	.277	109-109	411	85	114	20	1	27	93	8-10
Grove, Trent	1980	.222	16-NA	27	4	6	1	0	0	4	0-0
Guin, Greg	1979-91	.309	154-149	547	106	169	42	2	14	120	15-20
Hackenberg, Adam	2019-21	.250	71-58	216	26	54	12	0	6	42	2-2
Hackle, Trent	1991-93	.261	66-30	157	21	41	5	1	0	20	3-5
Hall, Ben	2005,06	.266	78-11	109	15	29	7	1	3	18	1-4
Hall, Sam	2018-21	.242	126-116	443	106	107	22	1	14	50	43-52
Hamilton, Lin	1971-74	.294	131-124	435	75	128	19	6	10	72	7-NA
Hampton, Mike	1993,94	.341	121-106	417	113	142	34	6	14	92	42-52
Harbeson, Gene	1961-63	.254	64-NA	213	35	54	9	0	9	28	4-NA
Harbin, Taylor	2005-07	.320	194-193	781	160	250	67	7	30	172	31-39

Player	Year(s)	Avg	G-S	AB	R	Н	2B	3B	HR	RBI	SB
Harris, Jason	1998,99	.347	128-128	475	132	165	37	2	19	125	31-38
Harrison, Robert Harvey, Kris	1955 2003-05	.381	9-NA 151-129	21 487	107	163	28	0	35	122	0-NA 5-10
Hawkins, Bryar	2019-22	.273	162-148	561	96	153	23	4	18	86	7-7
Hawkins, Heyward	1962	.000	1-NA	1	0	0	0	0	0	0	0-NA
Hawkins, Justin	2018,19	.218	54-39	133	20	29	6	0	6	27	2-2
Hawkins, Ty	1987	.333	15-NA	21	2	7	2	0	12	3	0-0
Haynes, Richard Heffernan, Bert	1971-74 1985-88	.275	142-133 259-253	502 993	88 285	138 335	23 63	14	13 27	75 195	6-NA 54-71
Helms, Garry	1965,67	.343	41-NA	143	22	49	6	3	2	26	2-NA
Henderson, Elijah	2019-21	.250	67-53	196	33	49	9	0	2	27	5-7
Hendley, Bailey	1958-60	.333	NA-62	279	71	93	15	4	5	42	9-NA
Hendricks, Pete	1970-72	.248	47-NA 18-10	165	20	41	0	0	0	16	3-NA 0-0
Henrie, Matt Hester, Ricky	2001 1982,83	.314	95-77	303	61	95	14	8	5	0 49	20-25
Hinson, John	2008,10,11	.329	166-142	583	132	192	21	5	27	127	53-65
Hoffman, Doug	1957-59	.247	NA-80	279	65	69	8	8	8	47	17-NA
Hogan, Doug	2005-08	.295	168-124	509	83	150	33	6	25	104	19-32
Hogan, Patrick	2001	.000	16-1	293	0 51	71	12	3	0	0	0-0 3-NA
Holland, Eddie Holloway, Tito	1968-70 1998	.242	103-NA 8-0	<u> 293</u> 4	0	2	0	0	6	40	0-0
Holstad, Brian	1997-00	.264	197-136	478	113	126	16	3	3	64	31-40
Hoover, Alan	1976-78	.256	94-NA	293	49	75	24	1	6	41	3-NA
Horne, Todd	1982	.304	16-NA	23	5	7	0	0	0	6	0-0
Hourigan, Jeff	2002,03	.270	107-79	307	36	83	14	0	8	47	1-1
Howard, Mo Hub, Ryan	1971 2000,02-04	.000	1-NA 128-59	230	0 44	53	0 8	2	6	35	0-NA 5-9
Hubbard, Bob	1957	.157	NA-16	51	7	8	0	0	0	2	0-NA
Hudgins, Tom	1968-70	.083	34-NA	36	3	3	0	0	0	3	0-NA
Huggins, Elmer	1960	.038	15-NA	26	1	1	0	0	0	1	0-NA
Huggins, Mark	1982,84	.163	24-NA	43	5	7	2	0	0	6	3-3
Hughes, Jerald Humphrey, Andre	1972 1994	.143	18-NA 32-20	7 67	13	11	2	0	0	2	1-NA 1-3
Humphries, Leonard	1954-56	.185	NA-NA	54	6	10	0	0	1	<u>2</u> 5	0-NA
Hyde, Justin	1998	.348	27-9	46	7	16	7	1	2	12	1-1
Ing, Charlie	1972-74	.277	85-NA	296	46	82	17	5	3	28	13-NA
Ingle, Cooper	2021,22	.330	64-58	227	52	75	13	0	8	47	1-1
Ingram, John	2004-06	.234	75-28	128	18	30	6	0	0	21	2-3
Jackson, Steven Jackson, Tony	2004 1963-65	.000	22-3 57-NA	145	27	41	12	3	1	13	0-0 1-NA
Jackson, Weston	2017	.248	50-32	133	26	33	4	2	8	31	2-3
James, Bill	1966-68	.189	34-NA	37	6	7	0	0	1	6	0-NA
Jasensky, Joe	1981	.156	19-NA	45	6	7	1	1	0	3	2-2
Jay, John	1984-87	.307	147-NA	345	66	106	21	0	21	77	1-5
Johnson, Addison Johnson, Johnny	2007,09-11 1968,70	.253	185-117 48-NA	471 130	79 19	119 24	16 5	7	5 4	52 17	27-33 2-NA
Johnson, Laval	1967-69	.157	84-NA	89	40	14	6	2	0	13	6-NA
Johnson, Michael	2000-03	.344	235-219	800	201	275	52	4	58	213	25-31
Jolly, Robert	2015-18	.257	166-100	405	66	104	21	0	2	52	6-6
Jones, Johnny	1962,63	.379	50-47 NA-NA	182	50	69	7	4	11	49	5-NA
Jordan, Whitey Kaltenbach, Leo	1956 1955	.000	7-NA	11 15	3	3	2	0	0	3	0-NA 0-NA
Kane, Jeff	1998,99	.269	28-0	26	5	7	1	0	1	4	0-0
Kelley, Steve	1971	.500	5-NA	2	3	1	0	0	1	2	0-NA
Kennedy, Shane	2013,14	.279	103-99	351	64	98	11	5	6	48	26-34
Keppen, Jeff	1994	.000	17-2	1	112	0	0	0	0	0	0-0
Key, Jimmy Khoury, Pete	1980-82 1976,77	.325	153-117 66-NA	465 212	113 25	151 43	32 7	2	10	86 22	11-16 5-NA
Kieboom, Spencer	2010-12	.265	141-120	431	57	114	22	0	4	74	0-0
Kingsmore, Doug	1954	.371	24-24	89	25	33	3	0	10	27	8-NA
Klosterman, Ryan	2001	.071	17-0	14	2	1	1	0	0	2	0-0
Kowitz, Brian	1988-90	.319	194-178	699	178	223	53	11	9	124	76-90
Kreiger, Ray Krieger, Tyler	1982 2013-15	.370	18-NA 180-180	27 673	11	10 210	42	2	3	5 100	1-1 42-57
Kuester, Steve	1968-70	.213	83-NA	235	33	50	7	2	7	32	2
LaBella, Barney	1973-75	.200	24-NA	40	3	8	2	1	0	5	0-NA
Lakey, Ed	1958	.154	NA-NA	26	6	4	1	0	1	3	0-NA
Lam, Elmo Lamb, Will	1961-63	.296	74-72	301	73	89	17	3	8	52	11-NA 31-36
Lamb, Will Landers, Bill	2009-11 1955	.316	138-112 9-NA	456 21	96 6	144	20	6	7	81	0-NA
Lawrimore, Wayne	1973	.000	4-NA	2	0	0	0	0	0	0	0-NA
LeCroy, Bradley	1997-00	.266	173-97	395	83	105	23	1	4	67	16-21
LeCroy, Matthew	1995-97	.336	199-199	736	178	247	48	1	53	208	8-15
Ledford, Randy	1972	.125	4-NA	120	0	1	0	0	0	0	0-NA
Lee, Alex Lee, Larry	2007,08 1973	.265	85-32 8-NA	132 11	22	35 0	0	0	0	14	3-6 0-NA
Leggett, Tanner	2005,06	.231	30-1	26	4	6	0	0	1	3	0-0
Lemaster, Dave	1980-83	.261	181-NA	560	91	146	26	8	16	75	33-36
Lewis, David	2022	.138	17-5	29	5	4	1	0	2	2	0-0
Livingston, Doug	1995,96	.298	126-124	483	129	144	30	2	12	77	36-41
Lockhart, Mike Lodgek, Ed	1989,91,92 1966,67	.296	144-NA 11-NA	406 10	80	120	27	0	6 0	93	0-NA
Lomax, Nicky	1960,67	.287	70-60	230	58	66	7	2	12	47	1-NA
Lowder, Clayton	1958-60	.212	NA-NA	52	7	11	2	0	0	6	0-NA
Lowell, Bob	1964,65,67	.214	19-NA	14	0	3	0	0	0	1	0-NA
Lowery, Phillip	1986	.000	21-NA	162	0	0	0	0	1.5	0	0-0
Lynn, Dave Lyon, Tommy	1958,60,61 1962,63	.350	NA-NA 28-NA	163 55	42	57 20	7	1	15 0	54 4	2-NA 0-NA
Lyon, loniffly	1202,03	.504	∠o-INA	55	4	20	1	1	U	4	U-INA

Player	Year(s)	Avg	G-S	AB	R	н	2B	3B	HR	RBI	SB
Macrina, Eric	1988-91	.308	201-NA	647	148	199	40	6	51	192	8-12
Mahoney, Collin	2002-04	.238	97-47	185	31	44	12	0	6	34	0-1
Mahoney, Mike	1973-75,81	.296	109-NA	365	79	108	24	5	4	48	18-NA
Majkowski, Bo	2018-21	.218	72-38	147	20	32	9	1	0	15	10-11
Mallon, Tom	1984	1.00	16-NA	10	1	0	0	0	0	0	0-0
Marisca, Charlie Markley, Jim	1969 1960	.100	4-NA 1-NA	10	0	0	0	0	0	0	1-NA 0-NA
Marsella, Ben	1963,64	.264	45-NA	140	30	37	5	3	- 6	32	4-NA
Marsh, Bill	1957	.111	NA-NA	18	3	2	0	0	0	1	0-NA
Martin, Lynn	1983		24-NA	0	0	0	0	0	0	0	0-0
Masone, Tony	1977-79	.330	112-NA	415	83	137	29	7	22	114	19-NA
Mazey, Randy	1985-88	.331	216-NA	650	170	215	40	6	20	121	65-76
McCall, Jack	1964-66	317	84-84	322	83	102	20	3	17	70	14-NA
McCall, Mike	1967	.237	36-36	139	28	33	8	1	1	11	5-NA
McCann, Brad	2003,04	.363	123-123	504	108	183	41	1	25	132	8-14
McCleon, Dexter	1993,94	.259	98-80	282	54	73	7	5	0	38	16-22
McCollom, Jim	1982-85	.343	226-221	830	203	285	56 7	12	52	218	20-26
McCray, Ontrell McDaniel, Mark	1996,97 1975,76	.227	90-50 44-NA	181 72	34 17	41 15	1	0	0	21 5	7-NA
McDaniel, Tommy	1969	.375	11-NA	16	4	6	1	0	1	2	0-NA
McDonald, Leon	1957,58	.300	NA-NA	20	2	6	3	0	0	3	0-NA
McGibbon, Jon	2011-14	.261	209-148	570	83	149	22	1	9	102	8-10
McMillon, Billy	1991-93	.381	154-143	527	173	201	55	8	19	105	29-45
Meekins, Larry	1975	.000	14-NA	1	0	0	0	0	0	0	0-NA
Melzer, Scott	1991-93	.246	46-2	65	17	16	1	1	0	9	3-3
Meredith, Doc	1975	.258	14-NA	31	4	8	3	0	0	5	0-NA
Meredith, Kier	2018-21	.291	86-84	309	53	90	14	5	5	36	15-25
Milchin, Mike	1987-89	.319	187-181	680	149	217	51	7	25	169	8-13
Miller, Brad	2009-11	.339	191-189	685	173	232	36	8	16	135	46-58
Miller, David	1993-95	.335	183-157	644	143	216	30	15	10	149	51-64
Miller, Jeff	1990-93	.275	218-NA	738	149	203	49	15	19	139	16-27
Miller, Seth	2001,02	.317	62-30	120	23	38	6	0	0	9	3-4
Mitchell, D.J.	2006-08	.241	100-52 207-207	220	40 235	53	8	0	2	24	17-23 61-80
Monahan, Shane Monin, Andy	1993-95 1991-94	.394	170-111	856 445	74	337 133	60 26	21	32 8	169 92	3-6
Montjot, Dave	1969	.500	3-NA	2	0	133	0	0	0	0	0-NA
Moore, Ronnie	1964,65	.212	42-36	132	31	28	3	0	5	21	0-NA
Mork, Hoby	1993,94	.226	59-43	133	28	30	6	0	1	14	0-3
Morris, Bobby	1954	.238	22-21	80	17	19	2	2	3	8	1-NA
Morris, Jeff	1990-93	.313	196-NA	524	120	164	19	7	2	72	15-24
Morris, Tim	2007	.059	13-2	17	2	1	0	0	0	0	0-0
Morris, Wyman	1954	.205	24-24	88	17	18	2	1	7	20	10-NA
Mounce, Richard	2009	.238	26-7	42	1	10	4	0	1	8	0-0
Munroe, Buddy	2007	.167	5-1	6	0	1	0	0	0	0	0-0
Murray, Ken	1971	1.000	2-NA	1	0	1	0	0	0	0	0-NA
Myers, Doby	1956	.277	NA-17	47	8	13	1	0	0	2	0-NA
Myers, Pete	1965-67	.240	54-NA	100	9	24	3	0	1	28	O-NA
Nester, John Nilsson, Steve	2008-10 1976-78	.274	139-94 142-137	350 507	51 131	96 137	20 17	7	10	62	4-6 46-NA
Nixon, Buddy	1962,64	.315	51-51	184	43	58	12	6	9	50	0-NA
Norris, Bobby	1958,59	.135	NA-NA	37	8	5	0	0	0	4	0-NA
Northrup, Kevin	1989-92	.338	219-NA	742	186	251	55	11	22	150	83-94
Nystrom, Peter	1998	.309	48-45	152	47	47	11	2	6	42	2-2
Oakley, Frank	1962,63	.150	15-NA	20	5	3	1	0	0	8	0-NA
O'Dell, Billy	1954	.214	14-NA	28	3	6	2	1	0	3	1-NA
Odle, Dennis	1971	.000	5-NA	3	0	0	0	0	0	0	0-NA
Ogburn, Mac	1962	.105	10-NA	19	1	2	1	0	0	1	0-NA
Okey, Chris	2014-16	.301	186-186	700	138	211	41	4	31	172	10-15
Olson, Dave	1961,62	.222	21-NA	27	3	6	0	0	0	2	0-NA
O'Quinn, Jim	1955,56	.289	NA-34	114	15	33	5	1	5	25	0-NA
Owens, Jimmy	1964	.333	8-NA	6	2	2	0	0	0	1	2-NA
Owens, Randy	1973	.000	11-NA	10	0	0	0	0	0	0	0-NA
Pack, Tommy	1964,66	.318	55-48	195	35	62	11	2	5	41	6-NA
Padgett, Matt	1996-98	.318	167-142	569	123	181	30	3	28	137	7-13
Parker, James	2019-21	.303	92-80 187-182	317 689	49 177	96 208	18 34	0	10 46	53 166	5-11 12-15
Parker, Kyle Parker, Tim	1988	.302	15-NA	009	1	208	0	0	0	0	0-0
Parmer, Bill	1965-67	.286	45-NA	91	16	26	7	1	1	14	O-NA
Parsons, Jeff	1997		22-4	0	0	0	0	0	0	0	0-0
Pasqualini, Charlie	1959-61	.273	21-NA	11	3	3	0	0	1	3	0-NA
Patrick, Mike	1978	.250	13-NA	8	1	2	0	0	0	1	0-0
Patterson, Choppy	1960	.255	14-13	47	2	12	2	1	0	0	1-NA
Patterson, Gary	1960	.250	1-NA	4	1	1	0	0	0	0	0-NA
Paulling, Bob	1981,83,84	.339	147-137	561	94	190	27	3	18	139	4-6
Paulsen, Ben	2007-09	.318	182-170	663	129	211	45	5	31	130	4-5
Pavilack, Harry	1960,61	.270	27-NA	89	26	24	3	2	1	15	4-NA
Pawlowski, John	1983		16-NA	0	0	0	0	0	0	0	0-0
Peltz, Pete	1977,78	.333	103-100	339	82	113	24	5	11	78	32-NA
Penale, Joe	1970		1-NA	0	0	0	0	0	0	0	0-NA
Phillips, Chad	1990-93	.311	168-82	302	51	94	19	3	4	48	10-12
Pierce, Gene	2001,03-05	.333	59-1	24	5	107	1	0	21	5	0-0
Pinder, Chase	2015-17	.289	171-170	648	144	187	32	3	21	104	22-30
Poe, Sam	1959,60	.346	32-NA	52	6	18	3	0	1.5	112	0-NA
Pohl, Phil Polk, Riley	2009-12 1983,84	.286	198-157 29-NA	616 40	94	176 11	44	0	15 0	113 7	7-13
Powers, Scott	1981,83,84	.269	153-145	528	105	142	16	9	17	80	13-19
Pritchard, Daniel	2003-05	.138	53-0	29	9	4	0	0	0	3	1-2
			JJ-U	<u>_</u> _ J							
Prophet, Bill	1970-73	.253	114-NA	376	55	95	11	7	3	39	6-NA

Player	Year(s)	Avg	G-S	AB	R	Н	2B	3B	HR	RBI	SB
Proto, Mike	2001	070	4-0	0	0	0	0	0	0	0	0-0
Pulaski, Mike	1973,74 1963,64	.279	76-71 11-NA	287 15	45 2	80	16	0	0	34	3-NA 0-NA
Pumphrey, Ed Pyzik, Steve	2000-03	.249	168-112	389	60	97	20	1	1	57	3-6
Quintrell, Randy	1977	.000	13-NA	1	0	0	0	0	0	0	0-NA
Reader, D.J.	2013	.000	7-0	3	1	0	0	0	0	0	0-0
Reames, Joe Don	1999	.200	17-3	15	2	3	0	0	0	0	0-1
Redding, Grant	2000	.200	15-0	5	1	1	1	0	0	0	0-0
Reed, Matt	2013	.500	6-2	44	0	2	1	0	0	2	0-0
Reese, Gerald Reid, Regan	1960 2020,21	.273	20-NA 12-5	25	11	12 7	2	0	0	7	1-NA 0-1
Renwick, Adam	2015-18	.139	76-27	101	21	14	2	0	0	8	2-4
Rescorla, Skip	1968	.286	6-NA	14	2	4	0	0	0	2	0-NA
Rhodes, Rusty	1995,96	.310	77-39	155	28	48	4	1	0	25	5-6
Rich, Spencer	2022	.167	12-2	12	2	2	1	0	0	0	1-1
Ricketts, Art	1961	.246	22-14	65	20	16	1	0	0	6	2-NA
Riddell, Jimmy	1971	.000	1-NA	1	0	0	0	0	0	0	0-NA
Rigsby, Tim Riley, Ryan	1988-90 2000,01	.301	125-NA 117-110	405 408	87 95	122 120	22 17	10 9	12 7	90 68	32-40 22-31
Roach, Doug	1971	.214	5-NA	14	0	3	2	0	0	1	0-NA
Roberson, Craig	1980-83	.305	193-NA	637	122	194	43	0	24	142	16-23
Robinson, Jerome	1995,96	.288	124-116	420	68	121	17	6	8	70	4-13
Rohlman, Reed	2015-17	.329	187-179	711	127	234	59	1	11	135	5-13
Roller, Jimmy	1959-61	.322	39-NA	59	10	19	0	1	1	10	0-NA
Roper, Doug	1996-99	.246	124-84	280	60	69	7	3	2	44	21-25
Rowland, Joey	1986,87	.259	31-NA	27	5	7	2	0	1	5	0-0
Russ, Frank Russell, Don	1979-83 1968-70	.293	205-NA 133-125	757 415	163 102	222 112	51 13	2 18	14	123 75	59-74 19-NA
Ryan, Lanny	1960,62	.325	33-NA	83	16	27	5	1	5	15	1-NA
Sampson, Pete	1974		1-NA	0	0	0	0	0	0	0	0-NA
Sanders, Matt	2008,09	.296	95-64	250	34	74	14	0	5	38	2-2
Sanders, Smiley	1971-74	.262	114-NA	416	88	109	20	2	21	80	3-NA
Santangelo, Lou	2004	.300	64-64	253	50	76	15	2	18	62	7-8
Santivasci, Jerome	1988	.000	23-NA	2	0	0	0	0	0	0	0-0
Sargent, Dick Sasser, David	1963,64 1974	.367	22-NA 3-NA	30 5	12	11	0	0	0	5 1	0-NA 1-NA
Satterfield, Shawn	1992,93	.289	105-79	308	57	89	17	9	5	57	15-20
Savas, Paul	1982,83	.108	23-NA	37	0	4	3	0	0	6	0-0
Schaus, Jeff	2008-11	.320	258-256	973	213	311	61	6	31	211	32-49
Schmidt, Jarrod	2000-02	.284	181-159	617	109	175	32	3	32	131	12-13
Schroeder, Bill	1977-79	.300	131-121	454	98	136	23	3	22	93	29-NA
Schroeder, Bryan	1994-97	.241	96-12	83	24	20	2	3	2	8	1-5
Seel, George	1956 1974-76	.269	NA-NA	26 408	5 113	7 134	0 16	6	1 2	39	0-NA 38-NA
Seibert, Kurt Severs, Johnny	1969-71	.276	115-114 129-101	373	93	103	10	14	2	44	36-NA
Sexton, Jay	1980,81	.252	68-NA	107	27	27	6	1	0	8	19-21
Shaffer, Richie	2010-12	.325	174-170	612	156	199	47	4	30	137	18-21
Sharman, Howard	1964,67	.191	43-NA	89	15	17	4	1	3	17	0-NA
Sharpe, Davis	2019-21	.256	74-66	250	44	64	12	0	10	40	4-5
Shaver, Tommy	1963	.294	21-NA	34	8	10	0	1	0	1	2-NA
Sheaffer, Danny	1980	.213	31-NA	80	9	17	2	2	0	4	2-3
Shealy, Don Shealy, Lonnie	1955-57 1954,55	.292	NA-NA 27-NA	154 81	29 16	45 29	8 4	0	2	30 10	3-NA 1-NA
Sheriff, Glenn	1954,55	.333	NA-NA	42	4	14	0	0	2	6	0-NA
Shumake, Brooks	1982-84	.284	155-140	585	154	166	29	4	22	88	71-84
Siepe, Jeff	1970,71	.200	33-NA	50	5	10	0	1	0	5	4-NA
Simons, Neil	1977-80	.335	215-213	805	195	270	41	14	23	164	44-NA
Singleton, Justin	1998-00	.292	152-98	383	85	112	22	4	6	82	20-26
Sipp, Tony	2004	.280	62-51	211	48	59	13	4	1	23	20-24
Slaton, Tyler	2012-15	.252	228-183	679	129 74	171	25	9	5	68	32-41
Slevin, David Smith, Brodie	1994	.306	115-104 22-7	395 37	3	121	18	0	0	52 3	7-14 0-1
Smith, Bryan	1981,82	.259	81-NA	255	56	66	14	3	4	48	3-4
Smith, Buster	1967-69	.244	82-NA	287	36	70	9	0	6	44	4-NA
Smith, Dale	1963-65	.225	30-NA	40	5	9	0	0	0	5	0-NA
Smith, Jameson	2006	.125	15-2	16	0	2	0	0	0	0	0-0
Smith, Joe	1955	.308	14-13	52	8	16	2	0	1	6	0-NA
Smith, Jon	2000-02	.267	31-2	30	7	8	3	0	1	6	0-0
Smith, Marquez	2006,07	.315	130-127	473	107	149	33	3	23	104	11-15
Smith, Tad	1990,91 1985	.250	37-NA 31-NA	60 87	12	15 22	1 5	1	1 2	6 12	0-0 1-1
Smith, Tommy Sokohl, Jack	1969	.000	3-NA	2	0	0	0	0	0	0	0-NA
Spears, Derek	1982,84,85	.279	100-NA	165	48	46	4	0	0	11	30-36
Spiers, Bill	1985-87	.325	173-167	681	169	221	34	17	17	119	60-68
Spiers, Bud	1956-58	.254	NA-67	256	44	65	7	3	7	44	4-NA
Spiers, Carson	2017		1-0	0	0	0	0	0	0	0	0-0
Spiers, Michael	1988-91	.301	184-NA	522	128	157	31	1	16	110	32-38
Springs, Ashley	1996	.200	8-0	5	0	1	0	0	0	1	0-0
Sprouse, Dave Squires, Bob	1959-61 1984	.238	26-NA 24-NA	62	7	5 9	1	0	1	12	0-NA 0-0
Stanley, Henrí	1984	.293	24-NA 231-170	666	191	195	39	8	17	122	57-64
Stanley, John	1969	.214	8-NA	14	4	3	0	1	0	4	0-NA
Starbuck, Mac	2020-22	.229	25-9	35	9	8	2	1	0	2	2-2
Steele, Bill	1987	.346	53-NA	104	22	36	8	0	4	30	4-5
Stefan, Todd	1988-91	.288	211-NA	624	140	180	33	9	5	95	45-54
Stidham, Ryan	1991	.222	13-1	18	7	4	0	0	1	1	0-0
Stolz, Jason	2009-12	.278	218-190	654	105	182	31	0	10	88	24-34
Stombaugh, Skip	1971,73	.000	7-NA	8	2	0	0	0	0	1	0-NA

100

Player	Year(s)	Avg	G-S	AB	R	Н	2B	3B	HR	RBI	SB
Stone, Casey	1998-01	.337	225-170	736	168	248	35	6	3	131	59-71
Storrer, Travis	2004-06	.329	171-170	624	124	205	38	5	22	121	7-10
Stowe, Harold	1957-59	.212	NA-NA	99	8	21	4	1	0	4	0-NA
Strickland, David	1981	.219	11-NA	32	5	7	0	1	0	3	1-1
Stryhas, Paul	1998	.355	22-7	31	6	11	5	0	0	11	0-0
Suggs, Dick	1959	.205	29-23	78	17	16	3	2	1	7	5-NA
Surber, Jon	2011	.250	4-0	4	1	1	0	0	0	0	0-0
Sutton, George	1964-66	.279	84-81	305	64	85	8	5	20	73	1-NA
Swanner, Jamie	1983	.289	45-38	135	15	39	6	0	0	21	0-3
Swetenburg, Dick	1954-56	.222	NA-56	167	39	37	3	3	4	22	5-NA
Taulbee, Andy	1993	.000	31-9	3	0	0	0	0	0	0	0-0
Taylor, Joe	1992,93	.294	117-112	394	79	116	16	4	2	55	22-26
Taylor, Joey	1961,62	.359	38-33	117	35	42	10	2	5	28	1-NA
Taylor, Will	2022	.260	13-13	50	14	13	0	0	1	4	1-1
Templeton, Jim	1955	.000	4-NA	3	0	0	0	0	0	0	0-NA
Teodosio, Bryce	2018-21	.211	152-134	436	71	92	17	3	21	64	18-27
Terrill, Brett	1974,75	.239	59-NA	201	45	48	12	1	4	39	8-NA
Teufel, Tim	1979,80	.367	101-98	365	102	134	30	4	24	116	26-29
Theiling, Ron	1976	.000	8-NA	13	0	0	0	0	0	0	0-NA
Thompson, Tommy	1985,86	.296	107-95	389	59	115	22	5	5	78	8-16
Threadgill, Henry	1986-89	.314	217-NA	722	153	227	38	12	8	136	85-102
Toth, Bill	1955,56	.167	NA-NA	12	0	2	0	0	0	0	0-NA
Trado, Bill	1956	.111	NA-NA	9	1	1	0	0	0	0	0-NA
Triller, Mike	2013-16	.258	87-20	124	21	32	8	0	5	22	4-5
Triplett, Russell	2001-04	.312	222-178	698	132	218	43	1	11	98	17-29
Tripp, David	1988,89	.217	60-NA	46	9	10	2	1	0	4	4-5
Troyer, Camden	2022	.184	18-8	38	7	7	1	1	2	11	1-1
Tucker, Steve	1973-76	.317	131-NA	502	102	159	38	9	12	102	19-NA
Urban, Alex	2021	.208	20-12	53	8	11	0	0	3	9	1-1
Urrico, Anthony	2001		9-0	0	0	0	0	0	0	0	0-0
Valiente, Roberto	2002,03	.271	82-50	221	35	60	11	2	1	28	2-5
Van Dyke, Steve	1980-83	.213	135-NA	263	40	56	9	0	1	30	5-6
Van Volkenburg, Dave	1969-72	.224	101-NA	259	39	58	4	10	6	48	8-NA
Veronee, Jack	1961	.345	18-13	58	9	20	3	0	1	19	0-NA
Vessell, Jeff	1997-99	.150	31-0	20	2	3	1	0	0	2	0-0
Vincent, Damon	1961-63	.258	45-NA	93	16	24	3	1	6	17	1-NA
Wagner, Max	2021,22	.324	93-76	287	82	93	20	1	29	85	4-5
Waldrop, Kenny	1966	.250	7-NA	4	3	1	0	0	0	0	1-NA
Walling, Denny	1975	.421	38-38	140	46	59	9	3	13	60	11-NA
Ward, Adam	2007-09	.286	23-1	14	2	4	0	0	0	1	0-0

Player	Year(s)	Avg	G-S	AB	R	Н	2B	3B	HR	RBI	SB
Ward, Mike	1969,70	.248	54-NA	133	26	33	4	0	2	21	5-NA
Ward, Ryan	1995,96	.000	29-0	15	2	0	0	0	0	2	0-0
Waters, Keith	1966-68	.270	101-97	382	67	103	8	6	4	49	21-NA
Watson, Charlie	1965-67	.293	56-NA	99	15	29	5	4	0	21	0-NA
Watson, Reed	1966,68	.125	18-NA	40	8	5	1	0	0	4	0-NA
Weatherly, Sam	2018	.100	7-2	10	1	1	0	0	0	1	1-1
Weeks, Calvin	1969-72	.277	158-NA	571	88	158	25	7	11	84	8-NA
Weems, Billy	1977-80	.315	194-179	674	157	212	31	13	13	110	68-NA
Weisman, John	1968	.000	2-NA	2	1	0	0	0	0	1	0-NA
West, Mike	1972	.273	7-NA	11	3	3	1	0	0	0	0-NA
Wharton, Drew	2015-18	.245	137-84	331	38	81	15	1	7	61	9-12
Whitaker, Oliver	1987	.000	21-NA	1	0	0	0	0	0	0	0-0
White, Craig	1969-71,73	.329	156-143	559	109	184	36	12	27	127	8-NA
White, Eli	2014-16	.275	153-133	517	104	142	22	4	8	61	36-48
Whitfield, Larry	1967	.250	6-NA	4	0	1	0	0	0	0	0-NA
Whitfield, Mike	1968,69	.000	16-NA	10	1	0	0	0	0	0	0-NA
Widmann, Stan	2005-09	.284	194-191	701	110	199	30	5	8	90	39-42
Wilkerson, Steve	2011-14	.291	216-185	742	131	216	47	6	11	115	29-38
Wilkie, Kyle	2017-19	.307	144-134	485	81	149	25	1	11	86	7-10
Williams, Chris	2016-18	.264	169-157	599	117	158	31	1	40	161	7-8
Williams, David	2005	.184	33-9	49	8	9	4	0	0	2	2-2
Williams, Keith	1991-93	.332	160-131	557	113	185	40	5	35	166	12-22
Williams, Ray	1984-87	.286	200-178	590	141	169	28	13	34	133	70-78
Williams, Russ	1969	.400	15-NA	15	4	6	1	0	0	5	1-NA
Williams, Steve	1984-87	.309	177-NA	482	107	149	22	9	11	94	28-39
Wilson, Larry	1956-58	.226	NA-52	195	18	44	7	2	1	28	0-NA
Wilson, Mitch	1981-84	.254	115-NA	224	45	57	8	1	4	37	7-10
Wilson, Rick	1971,72	.154	18-NA	39	3	6	3	0	0	2	0-NA
Wilson, Weston	2014-16	.260	175-164	700	95	156	26	4	14	94	18-28
Wingo, Billy	1974-77	.296	152-NA	510	114	151	18	7	5	90	41-NA
Wisniewski, Gene	1977,78	.272	53-NA	125	18	34	3	0	0	22	4-NA
Wood, Matt	1997	.000	1-0	1	0	0	0	0	0	0	0-0
Wrenn, David	1963,65	.308	17-NA	13	2	4	0	0	0	3	0-NA
Wright, Blake	2021,22	.317	56-49	202	33	64	10	0	12	45	2-3
Yeargin, Ray	1956	.000	NA-NA	1	4	0	0	0	0	0	0-NA
Young, Rick	1969,70	.280	56-NA	168	32	47	10	1	5	28	2-NA
Youngman, Steve	1978,79	.225	62-NA	169	31	38	6	1	4	17	6-8
Zupa, Ron	1966-68	.242	96-NA	306	43	74	17	4	5	40	3-NA
NA - not available	; Note: Stat	s from	1954-22; y	ear(s) d	enote(s	s) seaso	n(s) p	layer	playe	ed at a	position,

NA - not available; Note: Stats from 1954-22; year(s) denote(s) season(s) player played at a posit not necessarily every season he played in a game at Clemson; returning players in **bold**.

INDIVIDUAL CAREER PITCHING STATS (ACC ERA)

Player	Year(s)	ERA	W-L	G-S	SV	IP	Н	R	ER	ВВ	SO
Abbott, Gus	1958	9.00	0-0	1-0	NA	1.0	2	2	1	2	0
Adams, Brian	1997-99	5.57	11-9	57-20	1	176.0	201	126	109	84	128
Adams, Darren	1998	3.52	0-0	7-0	0	7.2	7	3	3	1	9
Adams, Mark	1971-73	5.16	3-5	19-11	NA	66.1	60	50	38	57	55
Additon, Matt	1997-00	5.16	19-8	98-5	8	198.2	215	138	114	95	186
Allen, Chris	2006	0.00	0-0	1-0	0	1.0	0	0	0	0	0
Ammons, Ryan	2020-22	4.55	1-2	34-0	8	31.2	24	17	16	20	49
Anderson, Alan	1969	6.00	1-0	3-1	NA	6.0	5	4	4	6	2
Anderson, Chris	1981	9.64	0-1	4-1	0	4.2	8	7	5	5	0
Andrews, Patrick	2012-14,16,17	3.86	4-4	89-1	3	116.2	115	61	50	39	99
Angel, Jason	1990-92	3.00	25-6	48-34	0	228.0	195	97	76	90	156
Anglin, Mack	2020-22	4.64	8-13	32-26	0	139.2	123	86	72	96	164
Armour, Alan	1979,81	4.05	3-4	15-0	0	26.2	28	15	12	16	12
Askew, Keyshawn	2019-21	5.02	3-3	33-21	0	114.2	126	76	64	37	117
Bailey, Kyle	2012	0.00	0-0	2-0	0	1.0	2	0	0	1	1
Baker, Jimmy	1970,72-74	5.07	2-5	29-2	NA	60.1	63	49	34	39	36
Baldwin, Chuck	1986,87	2.61	4-3	22-0	6	38.0	34	14	11	11	26
Barlow, Billy	2022	4.84	2-4	17-15	0	57.2	55	40	31	22	57
Barnes, Brian	1986-89	2.97	44-10	78-65	3	475.1	379	220	157	250	513
Barnes, Charlie	2015-17	3.85	12-11	44-34	0	220.0	221	121	94	54	220
Bates, Clay	2012-15	5.43	1-1	52-0	1	53.0	60	37	32	29	35
Beasley, Jeremy	2017	5.79	1-2	23-0	1	23.1	18	16	15	13	26
Bendinelli, Chad	2000,02	6.75	0-0	13-0	0	13.1	13	10	10	9	4
Bennett, James	1996	9.00	0-0	1-0	0	1.0	0	1	1	1	0
Benson, Kris	1994-96	2.90	29-8	50-47	1	319.2	268	139	103	79	356
Berken, Jason	2003,04,06	3.04	18-6	47-36	0	186.2	171	88	63	77	156
Berney, Scott	2000	3.39	9-4	17-17	0	106.1	96	42	40	25	59
Bevis, Jay	1969-72	2.13	13-9	69-2	20	147.2	102	44	35	57	98
Biegert, Mark	1986	9.00	0-0	3-0	0	2.0	1	2	2	2	0
Bigwood, Dave	1973	3.77	2-2	14-1	0	28.2	29	16	12	11	17
Boettcher, Donny	1970	1.40	1-1	6-3	NA	19.1	15	4	3	14	5
Bond, William	2007,08	4.50	0-0	7-0	0	6.0	10	5	3	2	7
Bonekat, Bill	1967-69	3.20	5-3	20-5	NA	59.0	59	32	21	30	46
Boozer, Thomas	1999-02	5.50	10-4	88-9	4	145.2	180	101	89	59	98
Bostic, Alex	2014-16	7.07	4-5	49-2	2	49.2	49	46	39	45	58
Botkin, Alan	1986-89	4.33	23-11	57-43	0	257.2	258	161	124	162	197
Bowen, Bryce	2018	0.00	0-0	1-0	0	0.1	0	1	0	1	0
Boyer, John	1989	2.45	0-0	7-0	0	7.1	10	4	2	4	4
Bradford, Eric	1990-92	3.15	10-4	65-0	4	97.0	88	36	34	31	86

Player Year(s) ERA W-L G-S SV IP H R ER E	B SO
	8 82
Bradley, Len 1979,80 3.34 12-3 43-14 12 164.1 133 78 61 8	1 146
Brady, Kevin 2009-12 3.27 4-3 50-19 1 135.0 129 57 49 3	8 148
Briley, Paxton 1990-92 3.24 15-4 44-20 1 180.1 168 76 65 5	8 135
Brizek, Seth 1993,95 10.13 0-0 6-0 0 8.0 13 9 9	5 8
Brown, Mike 1978-80 3.25 23-9 48-40 1 257.1 221 124 93 9	6 178
Browning, Skip 1997-99 5.18 11-8 43-25 0 147.2 165 112 85 7	2 118
Bryant, Russell 1970,71 5.61 1-0 15-4 NA 43.1 57 37 27 2	2 22
Burnett, John 1985,86 5.44 2-2 38-0 5 51.1 50 33 31 4	4 33
	2 7
Burttram, Jody 1979,81 16.20 0-0 3-0 0 3.1 9 9 6	3 3
Callahan, Sonny 1973 9.00 0-0 3-0 0 4.0 5 4 4	3 2
Campana, Jackson 2013,14,16 3.86 0-0 12-0 0 14.0 13 7 6 1	0 11
Campbell, Matt 2011-14 2.73 7-3 78-0 19 108.2 66 37 33 5	4 134
Campbell, Paul 2015-17 7.85 0-2 30-3 1 39.0 53 37 34 2	0 46
Carter, Chris 1992,93 5.06 0-0 6-0 0 5.1 4 3 3	5 4
Casey, Greg 1963,64 4.15 9-4 22-10 NA 97.2 101 63 45 2	5 52
Chapman, Tommy 1963-65 3.12 12-7 38-26 NA 213.1 179 107 74 11	4 210
Charpia, Rusty 1986 9.00 0-0 1-0 0 1.0 2 2 1	0 1
	1 63
	5 75
	1 135
Clark, Sean 2006 2.50 2-0 11-2 0 36.0 28 12 10 1	30
Clayton, Nick 2020-22 4.50 7-3 36-10 1 78.0 79 47 39 3	1 71
Clayton, Pat 2003 3.21 1-0 10-0 0 14.0 9 8 5	7 17
Cline, Steve 1973,74 1.94 16-5 24-22 0 162.0 114 52 35 8	
Cline, Ty 1959,60 2.78 5-1 13-10 NA 64.2 49 27 20 2	3 66
- 3 - 7 1	4 104
Cohen, Earl 1966,67 2.49 2-1 13-1 NA 25.1 13 13 7 1	3 13
Coker, Andrew 2019 3.00 0-0 3-0 0 3.0 4 1 1	1 0
	6 49
Compton, George 1954-56 NA NA-NA 12-NA NA NA NA NA NA NA	A NA
Cone, Mickey 1954 NA NA-NA 3-0 NA NA NA NA NA NA	A NA
	5 10
Cositore, Vince 1972 6.75 0-0 1-0 NA 4.0 7 4 3	0 1
Cram, Josh 2001 4.20 4-2 28-0 6 40.2 48 25 19 1	1 38
Crawford, Brooks 2016-19 3.94 16-7 73-28 2 192.0 194 101 84 5	8 137
Cribb, Josh 2003-06 3.47 22-7 68-32 2 282.1 274 128 109 7	1 257
Crosland, Ben 1954,55 NA 3-5 11-8 NA 61.2 NA NA NA NA	A 36

Player	Year(s)	ERA	W-L	G-S	sv	IP	н	R	ER	ВВ	SO
Crownover, Matthew	2013-15	2.30	25-12	48-46	0	278.1	230	92	71	74	243
Cruz, Tomas	2009,10	4.27	5-6	48-0	7	86.1	80	43	41	34	66
Currier, Steve	1985	7.11	2-3	18-0	1	25.1	29	22	20	11	17
Curtis, John	1968 1993-95	1.80 3.55	4-3 22-8	7-5 62-42	NA 1	40.0 304.1	22 294	13 146	120	19 87	42 276
Dawsey, Jason Deese, Kyle	2009	2.70	0-0	7-0	0	6.2	3	3	2	9	7
Delk, Trey	2008,09	3.70	6-2	25-16	0	92.1	99	44	38	37	75
Demarest, Alan	1968-70	4.07	7-4	36-10	NA	117.1	107	71	53	58	72
Dill, Jay	2022	5.45	2-2	28-1	1	38.0	36	26	23	19	41
Drake, Johnny	1956	2.56	4-2	9-6	NA	45.2	29	13	13	34	49
Duke, Bill	1980-82	3.99	12-6	39-27	1	173.2	194	110	77	74	76
Dwyer, Chris	2009	4.92	5-6	17-17	0	86.0	76	52	47	33	95
Edgeworth, Teak	1958	12.41	0-1	5-1	NA	12.1	20	19	17	11	6
Edmondson, Alex	2021,22	6.17	2-0	16-0	0	11.2	11	8	8	12	20
Edwards, Dick Eggleston, Jamie	1964 1992-95	3.13	0-1 6-2	1-1 58-0	NA 2	95.0	103	5 54	5 33	3 35	0 56
Ellis, Rob	2001	4.50	0-0	3-0	0	2.0	3	2	1	2	2
Elrod, Frank	1957	0.00	0-0	4-0	NA	4.0	5	1	0	0	3
Erwin, Zack	2013-15	3.50	16-9	65-29	4	239.1	220	117	93	64	186
Estridge, Evan	2020,21	8.10	1-1	11-0	0	16.2	21	16	15	11	9
Eubanks, Alex	2016,17	4.09	13-11	41-27	3	187.0	197	100	85	36	174
Eubanks, Charlie	1959	6.00	0-0	2-0	NA	3.0	1	2	2	5	2
Farina, Alan	2007	3.77	6-3	25-2	1	57.1	41	26	24	27	72
Faris, Stephen	2004-06	3.24	16-10	55-33	1	242.0	223	107	87	56	189
Faw, Brian Fidrych, Chris	1989,90 2005,07	3.92 4.19	7-5 0-0	39-16 20-0	5	131.0	141	76 9	57 9	45 8	103
Fiorenza, Drew	2005,07	5.65	2-1	30-1	2	36.2	44	24	23	20	38
Firth, Scott	2010-13	2.94	17-7	75-17	7	195.2	192	90	64	90	148
Fisher, Jeff	1982,84,85	5.35	1-6	22-2	2	35.1	54	24	21	30	16
Frank, Kyle	1999	20.25	0-0	1-0	0	1.1	4	3	3	0	1
Frazier, Jeff	1986	9.00	0-0	1-0	0	1.0	2	1	1	1	1
Frazier, Ron	1988-90	4.01	16-7	63-30	6	215.2	205	126	96	99	177
Frederick, Alex	2009-11	3.62	8-5	66-3	7	107.0	102	49	43	45	91
Frick, Talmadge	1962	6.00	0-0	6-0	NA	9.0	15	6	6	4	4
Gallagher, Glenn	1981	1.96	2-0	8-0	NA	18.1	15	16	1 =	8	12
Gambrell, Sam Gardner, Jack	1957 1958	5.63 2.70	0-2	5-3 3-0	NA	24.0	29	16 2	15 1	10	<u>13</u>
Gerhardt, Rusty	1969-72	2.39	34-14	59-55	NA	384.1	254	132	102	163	382
Gibson, Nelson	1966-68	2.64	12-1	31-12	NA	112.2	92	51	33	39	80
Gilbert, Geoffrey	2020-22	3.35	9-8	55-5	3	102.0	93	45	38	39	122
Gilbert, Jeff	1981-83	3.10	21-5	42-36	1	246.2	198	99	85	96	134
Gilliam, Ryley	2016-18	3.19	9-6	69-6	15	104.1	77	43	37	54	120
Glaser, Nick	2000,01	3.20	4-5	51-3	16	81.2	83	36	29	39	84
Gobin, Bo	2018,19	13.50	0-0	9-0	0	4.2	12	7	7	4	4
Gordon, Austin	2022	5.14	1-0 0-0	17-0 3-0	2	28.0 4.0	25	19 10	16 10	9	31
Goren, Mike Gossett, Daniel	2016 2012-14	22.50	23-9	50-41	2	282.2	7 218	102	88	107	5 285
Graham, Lindsay	1970-73	2.68	21-10	48-32	NA	235.0	193	82	70	75	151
Gray, Doug	1979	0.00	0-0	1-0	0	2.0	0	0	0	2	1
Grice, Caden	2021,22	5.62	2-1	12-3	0	16.0	14	11	10	13	21
Griffith, Owen	2017-19	4.55	3-4	48-0	1	59.1	52	35	30	38	73
Gross, Jason	1988	27.00	0-0	2-0	0	1.0	0	3	3	4	0
Guin, Greg	1980,81	1.04	2-0	7-0	0	17.1	13	3	2	5	12
Gullickson, Craig	2008,09	4.19	5-2	28-6	0	53.2	61	32	25	23	43
Hackett, Roger	1982	3.45	1-0	14-3	2	31.1	3/	100	12	12	150
Hahn, Jeff Harbeson, Gene	2002-05 1961,62	3.72	15-8 3-4	88-11 13-8	7 NA	205.2 56.1	208 55	100 37	85 22	80 35	158 33
Harman, Casey	2008-10	3.86	16-12	68-34	1	251.2	257	119	108	60	238
Harrelson, Paul	2000-03	3.70	10-4	78-3	14	109.1	121	56	45	34	83
Harrison, Donovan	1998	4.97	4-3	16-1	2	50.2	46	32	28	17	44
Hartnett, Jim	1981	7.36	0-1	9-0	1	18.1	21	18	15	16	1
Harvey, Kris	2003-05	5.82	15-5	40-33	1	159.1	179	112	103	82	126
Haselden, David	2009-12	3.39	15-7	72-12	6	183.0	194	87	69	48	127
Hauser, Scott	1995-97	5.40	11-6	50-17	0	143.1	155	99	86	55	76
Hawkins, Heyward	1962	12.00	0-0	1-0	NA	3.0	5	4	4	2	1
Heck, Chris Hendley, Bailey	1999 1958-60	2.23 4.11	6-1	18-0 30-19	5 NA	32.1 133.2	29 116	10 78	61	15 86	26 105
Hennessy, Jacob	2017-19	3.94	10-5	61-20	3	155.1	157	78	68	38	130
Henrie, Matt	1999,01,02	3.28	19-8	44-28	3	183.2	177	89	67	55	136
Hess, David	1982	4.55	0-1	13-1	2	27.2	34	20	14	18	11
Hester, Ricky	1983	2.42	0-2	14-0	1	22.1	13	8	6	19	13
Higginbotham, Jake	2016,18	3.80	9-1	24-23	0	113.2	109	60	48	53	91
Hinson, Ryan			150	85-27	2	219.1	213	120	90	97	200
Hoffmann, Nick	2006-09	3.69	15-8								88
11	2020-22	4.81	9-8	42-13	4	112.1	130	61	60	17	1
Hogan, Patrick	2020-22 2001-04	4.81 4.22	9-8 8-8	42-13 79-8	18	190.0	190	105	89	64	176
Holtz, Mike	2020-22 2001-04 1991-94	4.81 4.22 3.31	9-8 8-8 19-5	42-13 79-8 72-23	18 7	190.0 214.2	190 179	105 100	89 79	64 107	220
Holtz, Mike Hoover, Donnie	2020-22 2001-04 1991-94 1982,83	4.81 4.22 3.31 4.31	9-8 8-8 19-5 7-8	42-13 79-8 72-23 38-11	18 7 4	190.0 214.2 117.0	190 179 121	105 100 74	89 79 56	64 107 46	220 48
Holtz, Mike Hoover, Donnie Hourigan, Jeff	2020-22 2001-04 1991-94 1982,83 2002,03	4.81 4.22 3.31 4.31 5.04	9-8 8-8 19-5 7-8 1-2	79-8 72-23 38-11 23-3	18 7 4 3	190.0 214.2 117.0 44.2	190 179 121 47	105 100 74 27	89 79 56 25	64 107 46 16	220 48 45
Holtz, Mike Hoover, Donnie Hourigan, Jeff Howard, Chris	2020-22 2001-04 1991-94 1982,83	4.81 4.22 3.31 4.31 5.04 2.45	9-8 8-8 19-5 7-8	42-13 79-8 72-23 38-11	18 7 4	190.0 214.2 117.0 44.2 7.1	190 179 121 47 6	105 100 74	89 79 56	64 107 46	220 48
Holtz, Mike Hoover, Donnie Hourigan, Jeff	2020-22 2001-04 1991-94 1982,83 2002,03 2005,06	4.81 4.22 3.31 4.31 5.04	9-8 8-8 19-5 7-8 1-2 1-0	79-8 72-23 38-11 23-3 7-0	18 7 4 3 0	190.0 214.2 117.0 44.2	190 179 121 47	105 100 74 27 2	89 79 56 25 2	64 107 46 16	220 48 45 2
Holtz, Mike Hoover, Donnie Hourigan, Jeff Howard, Chris Hudgins, Tom Huggins, Mike Huggins, Ryne	2020-22 2001-04 1991-94 1982,83 2002,03 2005,06 1968-70	4.81 4.22 3.31 4.31 5.04 2.45 3.97 5.37 6.23	9-8 8-8 19-5 7-8 1-2 1-0 10-9	79-8 72-23 38-11 23-3 7-0 34-18 41-0 17-0	18 7 4 3 0 NA 4	190.0 214.2 117.0 44.2 7.1 122.1 65.1 8.2	190 179 121 47 6 123 73 13	105 100 74 27 2 79 43 6	89 79 56 25 2 54 39	64 107 46 16 1 72 26 2	220 48 45 2 84 41 7
Holtz, Mike Hoover, Donnie Hourigan, Jeff Howard, Chris Hudgins, Tom Huggins, Mike Huggins, Ryne Hughes, Rob	2020-22 2001-04 1991-94 1982,83 2002,03 2005,06 1968-70 1986,87,89 2018,19	4.81 4.22 3.31 4.31 5.04 2.45 3.97 5.37 6.23 4.24	9-8 8-8 19-5 7-8 1-2 1-0 10-9 4-3 0-0 1-0	79-8 72-23 38-11 23-3 7-0 34-18 41-0 17-0	18 7 4 3 0 NA 4 0	190.0 214.2 117.0 44.2 7.1 122.1 65.1 8.2 23.1	190 179 121 47 6 123 73 13	105 100 74 27 2 79 43 6	89 79 56 25 2 54 39 6	64 107 46 16 1 72 26 2	220 48 45 2 84 41 7 23
Holtz, Mike Hoover, Donnie Hourigan, Jeff Howard, Chris Hudgins, Tom Huggins, Mike Huggins, Ryne Hughes, Rob Humphries, Leonard	2020-22 2001-04 1991-94 1982,83 2002,03 2005,06 1968-70 1986,87,89 2018,19 2021 1954-56	4.81 4.22 3.31 4.31 5.04 2.45 3.97 5.37 6.23 4.24 NA	9-8 8-8 19-5 7-8 1-2 1-0 10-9 4-3 0-0 1-0 7-10	79-8 72-23 38-11 23-3 7-0 34-18 41-0 17-0 17-1 25-20	18 7 4 3 0 NA 4 0 0	190.0 214.2 117.0 44.2 7.1 122.1 65.1 8.2 23.1 140.2	190 179 121 47 6 123 73 13 20	105 100 74 27 2 79 43 6 14	89 79 56 25 2 54 39 6 11	64 107 46 16 1 72 26 2 12 NA	220 48 45 2 84 41 7 23
Holtz, Mike Hoover, Donnie Hourigan, Jeff Howard, Chris Hudgins, Tom Huggins, Mike Huggins, Ryne Hugher, Rob Humphries, Leonard Jackson, Steven	2020-22 2001-04 1991-94 1982,83 2002,03 2005,06 1968-70 1986,87,89 2018,19 2021 1954-56 2001-04	4.81 4.22 3.31 4.31 5.04 2.45 3.97 5.37 6.23 4.24 NA 4.62	9-8 8-8 19-5 7-8 1-2 1-0 10-9 4-3 0-0 1-0 7-10 19-8	79-8 72-23 38-11 23-3 7-0 34-18 41-0 17-0 17-1 25-20 67-34	18 7 4 3 0 NA 4 0 0 NA	190.0 214.2 117.0 44.2 7.1 122.1 65.1 8.2 23.1 140.2 220.0	190 179 121 47 6 123 73 13 20 NA 239	105 100 74 27 2 79 43 6 14 NA	89 79 56 25 2 54 39 6 11 NA	64 107 46 16 1 72 26 2 12 NA 97	220 48 45 2 84 41 7 23 91 146
Holtz, Mike Hoover, Donnie Hourigan, Jeff Howard, Chris Hudgins, Tom Huggins, Mike Huggins, Ryne Hughes, Rob Humphries, Leonard Jackson, Steven Jackson, Tyler	2020-22 2001-04 1991-94 1982,83 2002,03 2005,06 1968-70 1986,87,89 2018,19 2021 1954-56 2001-04 2017	4.81 4.22 3.31 4.31 5.04 2.45 3.97 5.37 6.23 4.24 NA 4.62 3.56	9-8 8-8 19-5 7-8 1-2 1-0 10-9 4-3 0-0 1-0 7-10 19-8 9-1	79-8 72-23 38-11 23-3 7-0 34-18 41-0 17-0 17-1 25-20 67-34 19-13	18 7 4 3 0 NA 4 0 0 NA 0	190.0 214.2 117.0 44.2 7.1 122.1 65.1 8.2 23.1 140.2 220.0 83.1	190 179 121 47 6 123 73 13 20 NA 239 82	105 100 74 27 2 79 43 6 14 NA 136 38	89 79 56 25 2 54 39 6 11 NA 113 33	64 107 46 16 1 72 26 2 12 NA 97	220 48 45 2 84 41 7 23 91 146
Holtz, Mike Hoover, Donnie Hourigan, Jeff Howard, Chris Hudgins, Tom Huggins, Mike Huggins, Ryne Hugher, Rob Humphries, Leonard Jackson, Steven	2020-22 2001-04 1991-94 1982,83 2002,03 2005,06 1968-70 1986,87,89 2018,19 2021 1954-56 2001-04	4.81 4.22 3.31 4.31 5.04 2.45 3.97 5.37 6.23 4.24 NA 4.62	9-8 8-8 19-5 7-8 1-2 1-0 10-9 4-3 0-0 1-0 7-10 19-8	79-8 72-23 38-11 23-3 7-0 34-18 41-0 17-0 17-1 25-20 67-34	18 7 4 3 0 NA 4 0 0 NA	190.0 214.2 117.0 44.2 7.1 122.1 65.1 8.2 23.1 140.2 220.0	190 179 121 47 6 123 73 13 20 NA 239	105 100 74 27 2 79 43 6 14 NA	89 79 56 25 2 54 39 6 11 NA	64 107 46 16 1 72 26 2 12 NA 97	220 48 45 2 84 41 7 23 91 146

Player	Year(s)	ERA	W-L	G-S	sv	IP	Н	R	ER	ВВ	SO
Jaynes, Johnny	1968	18.00	0-0	1-0	NA	1.0	2	3	2	3	0
Jersild, Aaron Johnson, Addison	1988,90-92 2011	3.66 9.00	17-7 0-0	75-23 1-0	8	199.1	186	104	81	85 0	139
Johnson, Laval	1967-69	3.24	4-5	21-13	NA	89.0	76	47	32	63	66
Jones, Holt	2018-20	3.98	4-1	33-4	3	54.1	39	27	24	37	63
Jones, Johnny	1962	20.25	0-0	1-0	NA	1.1	3	3	3	3	0
Kendall, Chet	1990,91	2.72	4-1	28-0	2	49.2	32	19	15	28	49
Kent, Mike Kenyon, Bobby	2010-13 1978-80	4.73 3.34	3-4 18-10	41-3	1	72.1 212.2	82 190	45 99	38 79	25 71	41 136
Keppen, Jeff	1993,94	5.37	4-4	37-6	0	67.0	76	57	40	56	49
Key, Jimmy	1980-82	3.64	20-14	53-46	0	318.2	304	161	129	104	191
Kimbrell, Mike	1988-91	3.63	17-1	55-16	0	156.1	137	77	63	75	118
Koch, Billy	1994-96	3.74	21-9	51-44	1	276.2	215	148	115	131	338
Koerner, Brody Kopp, David	2013-15 2005-07	7.00 4.18	5-7 16-8	31-19 60-32	0	97.2 228.1	123 233	88 131	76 106	54 76	100 167
Krall, Pat	2005-07	2.89	20-9	73-19	9	208.2	191	93	67	53	167
Kyle, Kevin	2010	3.00	0-1	13-0	0	12.0	10	8	4	5	5
Labriola, P.J.	2020-22	8.69	1-0	25-0	0	19.2	30	22	19	8	24
Lakey, Ed	1958	4.12	6-2	16-8	NA	72.0	73	46	33	39	55
Lamb, Will	2009-11	4.47 5.48	5-5 6-2	43-15 43-8	3	98.2 88.2	103	55 63	49 54	44 54	74 96
LaMura, B.J. Lawrimore, Wayne	1973	6.00	1-1	43-8	0	12.0	11	11	8	10	96 8
Lawton, John	1992	1.69	0-0	3-0	0	5.1	4	1	1	3	2
Laycock, Bobby	1983	3.14	1-0	7-1	0	14.1	17	10	5	14	2
Lee, Larry	1973,74	5.36	2-3	14-8	1	40.1	42	34	24	28	23
Leone, Dominic	2010-12	4.63	16-8	53-38	0	208.0	212	123	107	93	178
Lilley, Laurus Lindley, Jackson	1979,80 2019-22	10.38 4.87	0-2 9-0	6-0 49-8	0 1	8.2 81.1	13 89	12 54	10 44	5 32	4 65
Lodgek, Ed	1966,67	5.11	1-1	11-5	NA	37.0	33	23	21	30	24
Lombardi, Justin	1999,00	9.00	0-0	14-0	1	12.0	17	14	12	15	21
Long, Jake	2014,15	3.83	5-4	29-19	0	105.2	92	53	45	54	81
Lovorn, Garrett	2014,16	3.46	0-0	19-0	0	26.0	26	11	10	16	14
Lowell, Bob	1964,65,67 1986-88	3.58	0-3 15-4	19-4 59-8	NA 4	50.1	56 184	36 78	20 66	27	24
Lucas, Landon	2021	13.50	0-0	4-0	0	168.2 4.0	7		6	32	102
Lumsden, Tyler	2002-04	4.23	17-7	58-37	2	225.1	218	131	106	107	223
Lynn, Kevin	2000,01	4.34	7-4	40-9	1	105.2	122	59	51	32	96
Lyon, Tommy	1962,63	3.67	9-5	27-13	NA	122.2	133	73	50	39	76
Mahoney, Collin	2004	6.63	1-3	16-0	0	19.0	23	15	14	12	26
Mahony, Bob Malec, Mark	1974-76 1975	3.24 2.65	10-5	24-15 5-1	1	125.0 17.0	106	58 5	45 5	61 15	111
Malkmus, David	1977	7.13	1-0	7-3	1	17.0	17	15	14	16	8
Mallon, Tom	1980-84	3.36	12-7	51-22	4	155.1	146	82	58	87	103
Marchal, Doug	1985-87	5.88	6-3	33-7	5	67.1	86	53	44	43	35
Markley, Jim	1960	0.00	0-0	1-0	NA	2.1	7	8	0	1	1
Marr, Travis	2017-19 2006-08	6.10	8-2 3-0	41-3 32-0	0	76.2 31.0	97 38	53 24	52 22	27 17	62 20
Martin, Alex Martin, Glenn	1981-83	4.57	5-4	35-0	1	65.0	72	37	33	34	32
Martin, Lynn	1981-83	4.42	2-7	53-0	7	77.1	80	48	38	34	44
Masone, Tony	1977	0.00	0-0	1-0	0	0.2	4	5	0	1	0
Matthews, Houston		3.82	8-2	28-5	8	92.0	89	47	39	45	64
Matz, Brian	1994-96	4.43	8-1	51-9	4	107.2	110	63	53	47	84
Mazey, Randy McDonald, Leon	1985,86,88 1957,58	5.51 4.82	7-1 1-2	22-13 11-3	0 NA	96.1 37.1	104	71	59 20	55 20	47 22
McKinney, Clinton		6.00	4-0	28-0	0	36.0	44	32	24	15	25
Meekins, Larry	1974,75	2.80	8-4	32-6	5	112.2	98	48	35	42	71
Meyer, Jonathan	2010-13	3.86	11-8	86-16	4	207.1	229	97	89	52	161
Milchin, Mike	1987-89	2.79	7-3	46-5	13	90.1	62	37	28	40	102
Miller, David Miller, Mitchell	1993 2017,18	7.15	0-0	6-0 10-0	0	11.1 5.2	15 8	10	9	5 8	9
Miller, Ryan	2017,18	2.59	0-0 8-1	37-0	5	83.1	72	26	24	19	75
Miller, Scott	1991,92	3.44	19-4	33-26	2	178.0	171	88	68	84	134
Mishoe, Wayne	1974,75	2.70	1-0	4-0	0	3.1	2	1	1	2	0
Mitchell, D.J.	2007,08	3.40	11-5	35-21	0	151.0	145	72	57	56	155
Mitchell, John	1975	11.25	0-1	3-0	0	4.0	3	5	5	17	2
Moorefield, Joseph Moschella, Mike	2010-13 1990,91	5.03 4.76	2-1 0-0	64-0 4-0	0	34.0 5.2	44	24 5	19	17 2	26 4
Moskos, Daniel	2005-07	3.25	10-13	81-10	16	149.2	148	63	54	67	147
Mottl, Ryan	1997-00	4.82	33-19	72-68	0	414.1	437	259	222	145	360
Mounce, Richard	2009	7.94	0-0	5-0	0	5.2	8	5	5	0	1
Moyer, Drew	2014,15	3.10	6-1	38-0	4	49.1	50	22	17	27	47
Murphy, Brett Murr, Jack	2003 1974	3.06 2.71	1-1 4-4	14-1	0	17.2 63.0	18 49	10 26	6 19	10 41	9 33
Murray, Ken	1971	9.64	0-0	2-1	NA	4.2	6	5	5	3	4
Musselman, Ron	1976,77	2.64	20-5	31-29	0	228.1	176	84	67	95	185
Myers, Pete	1966,67	3.07	7-5	25-7	NA	85.0	76	36	29	30	68
Needham, Rick	1969	37.80	0-0	2-0	NA	1.2	4	8	7	5	0
O'Dell, Billy	1954	0.79	8-3	14-11	NA	91.1	56	26	8	35	111
Odle, Dennis Olenchuk, Ty	1971 2021,22	3.06 4.86	1-1 3-4	5-3 31-6	NA 0	17.2 53.2	13 58	6 33	6 29	11 15	14 46
Olson, Dave	1961,62	5.63	6-6	21-11	NA	76.2	76	63	48	59	47
O'Rear, Connor	2019,20	4.50	0-0	3-0	0	4.0	4	2	2	1	6
Owens, Randy	1973	3.24	1-0	9-2	0	33.1	24	17	12	25	18
Pandya, Rasesh	2021	3.66	0-0	18-0	0	19.2	19	13	8	13	16
Papp, Andrew Paradis, Mike	2016 1997-99	1.69 5.42	0-0 11-3	6-0 41-29	0	5.1 171.0	169	124	103	5 104	5 164
Parker, Tim		3.22	13-6	45-35	1	187.0	146	90	67	104	146
i dinci, iiii	1987,88,90										

102



Player	Year(s)	ERA	W-L	G-S	SV	IP	Н	R	ER	BB	SO
Parrish, Scott	1981,83,84	2.86	21-3	40-32	1	226.1	187	92	72	110	124
Parsons, Jeff	1997	7.71	2-0	20-4	2	37.1	46	34	32	24	44
Pasqualini, Charlie	1959-61	6.28	2-2	20-3	NA	38.2	42	32	27	20	20
Paulling, Bob	1983,84	5.40	0-0	5-0	0	6.2	10	4	4	2	1
Pawlowski, John	1983-85	3.88	21-12	54-30	5	241.1	224	143	104	107	155
Pawlowski, John A.	1989-91	4.08	6-2	34-13	0	88.1	84	50	40	67	87
Peele, Tim	1988-91	4.60	11-1	71-4	6	107.2	102	66	55	68	83
Penale, Joe	1970	0.00	0-0	1-0	NA	3.0	4	0	0	4	2
Phillips, Chad	1990-93	3.51	17-3	57-19	7	187.1	189	89	73	56	140
Pohle, Kevin	2011,12,14,15	3.94	12-6	48-17	0	130.1	146	71	57	53	66
Pomeranz, Mike	1987,88	6.13	5-4	24-13	1	72.0	70	55	49	63	51
Porter, Chuck	1974-76	2.43	24-6	40-34	0	270.0	204	95	73	113	173
Powers, Scott	1984	0.00	0-0	1-0	0	1.0	2	0	0	1	0
Proto, Mike	1998-01	4.96	2-0	56-8	1	101.2	111	66	56	45	95
Qualters, Tommy	1975-78	4.00	12-1	36-9	9	117.0	116	66	52	34	82
Quintrell, Randy	1974-77	3.19	20-10	43-33	3	231.0	216	104	82	117	109

CLEMS#NTIGERS.COM

Player Raffield, Carter	Year(s) 2020,21	ERA 4.39	W-L 1-2	G-S 12-6	SV	1P 26.2	H 22	R	ER 13	BB 22	32 32
Reba, Steve	1999-02	4.11	33-11	78-45	2	319.1	316	171	146	124	263
Reed, Sheldon	2019,20	6.00	0-0	8-0	0	6.0	6	5	4	6	8
Reid, Rocco	2022	4.85	0-0	12-0	0	13.0	13	7	7	6	10
Rhue, Mike	1998,00	3.52 4.05	0-0	9-0 50-18	3	7.2	10 158	7	74	6 48	97
Rice, Tim Richard, Steve	1981-84 2006	4.30	13-6 0-1	21-0	<u>5</u>	164.1 23.0	29	12	11	9	14
Rohrbaugh, Robert	2003-05	3.96	12-9	65-29	2	202.1	210	102	89	76	153
Roller, Jimmy	1959-61	2.94	9-6	36-13	NA	156.0	137	67	51	37	93
Roper, Doug	1996,99	5.46	1-0	16-0	1	28.0	29	19	17	8	21
Rothlin, Trent	2008	9.69	1-0	7-3	0	13.0	14	15	14	11	- 6
Russell, Don Santivasci, Jerome	1969	0.00 2.88	0-0 15-6	2-0 70-2	NA 9	3.1 153.0	143	0 59	49	2 59	122
Sarratt, Justin	2007-11	4.20	13-7	80-25	1	193.0	211	110	90	41	136
Sauve, Jeff	1992-95	4.09	18-7	73-16	2	204.2	201	115	93	73	154
Saylors, Robby	1954	NA	NA-NA	1-1	NA	NA	NA	NA	NA	NA	NA
Schmidt, Clate	2013-16	4.62	18-19	72-40	0	259.1	307	161	133	98	178
Schmidt, Jarrod Schmitt, Paul	2000-02 1977-79	4.17	18-3 6-2	37-30 30-4	3	174.2 81.2	181 83	96 50	81 40	85 27	130
Schnabel, Brock	2007,08	18.00	1-1	6-0	0	5.0	8	10	10	2	
Schnell, Alex	2015-18	5.93	3-0	55-3	1	71.1	83	58	47	39	46
Schnell, Kyle	2013,14	4.13	2-0	29-0	2	32.2	39	18	15	13	22
Scott, Ray	1996,97	6.80	3-1	24-3	0	43.2	63	35	33	16	32
Seybt, Paul Sharpe, Davis	1994 2019-21	1.50 3.89	0-0 12-6	7-0 29-24	0	12.0 138.2	13 119	67	60	<u>4</u> 54	152
Shealy, Don	1955-57	NA	4-NA	16-NA	NA	89.0	NA	NA	NA	NA	46
Shepard, David	1996	2.83	3-2	27-0	5	28.2	20	11	9	13	33
Sipp, Tony	2004	4.69	2-2	22-3	2	48.0	53	28	25	17	59
Smith, Dale	1963-65	3.66	9-6	30-12	NA	115.2	95	71	47	52	94
Snyder, Brian	1977-79	3.31	18-6	41-35	1	228.2	204	117	84	120	185
Sokohl, Jack	1969	27.00	0-1	3-2	NA	3.2 23.0	28	11 19	11	13	22
Spencer, Jeff	2019 1978	7.04 6.00	0-2	14-0	0	3.0	20	2	18	0	
Spiers, Carson	2017-20	2.47	7-7	71-0	19	109.1	70	34	30	38	103
Spires, Adam	1997,98	9.24	1-1	20-0	0	25.1	32	32	26	25	22
Sprouse, Dave	1959-61	3.73	5-6	23-9	NA	72.1	62	39	30	39	38
Stanley, John	1969	0.00	0-0	2-0	NA	3.0	1	0	0	1	- 3
Steele, Bill	1984-87	4.47	19-10	62-38	0	276.0	269	167	137	122	97
Stone, George Stoneburner, Graham	1984,85 2008,09	3.38 4.59	16-9 13-9	31-28 36-21	1	208.0 135.1	205 148	108 82	78 69	56 40	150
Stowe, Harold	1957-59	2.32	24-13	49-31	NA	279.1	223	113	72	103	279
Strider, Spencer	2018,20	4.71	5-2	26-10	1	63.0	53	36	33	38	89
Sturgeon, Chris	1993	2.63	2-0	11-3	0	24.0	20	7	7	17	13
Sullivan, Mike	1977-79	2.65	20-3	36-31	0	203.2	169	82	60	78	153
Surber, Jon Sutton, George	2011 1966	3.00	0-0 2-0	5-0 2-2	NA	9.0	7	1 4	3	4	- 6
Tallent, Casey	2022	3.86	1-0	15-1	0	23.1	21	12	10	12	22
Taulbee, Andy	1992-94	3.16	27-8	63-39	4	279.1	265	133	98	73	235
Thrailkill, Josh	2007,09,10	5.49	0-0	16-1	0	19.2	23	13	12	1	18
Toney, Wales	2014	12.46	0-0	4-0	0	4.1	6	6	6	5	
Toth, Bill	1954-56 2016	NA 37.80	NA-NA 0-0	15-1 3-0	NA O	NA 1.2	NA 7	NA 7	NA 7	NA 1	NA 1
Towns, Andrew Trado, Bill	1956	37.80 NA	0-0	6-5	NA	32.1	28	21	NA	34	22
Trapp, Billy	1977-80	4.60	6-4	47-2	4	101.2	108	68	52	39	80
Tripp, David	1988-90	4.82	15-7	55-26	5	179.1	183	104	96	75	154
Trolia, Aaron	2003	8.87	0-1	18-1	0	23.1	38	27	23	9	24
Urrico, Anthony	2001	4.15	0-0	8-0	0	4.1	4	2	2	6	
Van Horn, Hunter Van Volkenburg, Dave	2015 1969-72	6.14 2.95	0-0 20-10	10-0 43-35	NA	7.1	7 193	5 104	73	6 98	195
Vaughn, Matt	2006-09	3.66	9-4	81-3	16	128.0	140	72	52	44	119
Vetzel, Taylor	2015	3.97	1-3	20-1	4	22.2	18	13	10	10	25
Vincent, Damon	1961-63	4.80	10-6	31-21	NA	148.0	127	95	79	117	148
Vining, Ken	1994-96	3.29	17-3	61-26	2	224.1	184	94	82	81	258
Waldrop, Kenny	1966	7.04	0-0	6-3	NA	15.1	13	12	12	15 4	18
Walker, Adam Watson, Charlie	2003,04 1965-67	6.60 2.71	1-0 16-7	14-0 43-18	0 NA	15.0 186.0	24 136	13 70	11 56	79	186
Watson, Mark	1994,95	2.85	12-2	25-18	1	94.2	70	41	30	55	91
Weatherly, Sam	2018-20	3.48	4-0	33-9	0	72.1	48	35	28	61	106
Weismann, Scott	2009-11	4.19	15-8	60-29	8	191.0	190	105	89	66	152
Welch, Scott	1986,87	8.15	1-0	19-0	2	35.1	46	33	32	16	20
Werner, Brian	1996,97	5.64	1-1	13-0	0	22.1	19	15	14	5	1 = -
Whitaker, Oliver White, Matt	1984-87 1996-98	4.45 5.39	23-14 9-4	67-45 41-18	3	299.1 137.0	313 157	201	148 82	161 72	157
Whitfield, Larry	1967	1.25	2-0	6-2	NA	21.2	15	3	3	8	
Whitfield, Mike	1968-70	4.46	2-2	18-3	NA	42.1	44	27	21	15	2
Wiles, Lee	1982,83	4.50	7-4	36-10	3	84.0	86	53	42	57	55
Williams, Ricky	2021,22	2.86	2-0	15-4	0	28.1	26	11	9	16	20
Williams, Rodney	1993,95,96	4.23 1.70	2-1 13-5	44-0 87-0	34	55.1 132.2	56 89	31	26 25	26 47	122
Winchester, Scott Woessner, Dave	1993-95 1977-79	3.53	11-6	47-2	14	104.2	89 105	53	41	47	60
Wolff, Billy	1982,84	8.44	0-1	11-0	1	10.2	13	11	10	5	7
Wrenn, David	1963,65	9.00	2-3	16-6	NA	40.0	53	46	40	43	37
TTTCIIII, David		40.00	0.0	10.2	0	13.0	16	15	15	14	15
Wrobleski, Justin	2019	10.38	0-2	10-3							
Wrobleski, Justin Wyatt, Steve	1975,76	2.64	5-1	14-6	4	64.2	57	27	19	17	38
Wrobleski, Justin											38 132 38

every season he played in a game at Clemson; returning players in bold.

YEAR-BY-YEAR STARTING LINEUPS

1896 (0-2 OVERALL) - NA

1897 - NO TEAM

1898 (2-4 OVERALL)

Pos.	Starter	CI.	
С	Thomas Shaw	Fr.	
1B	Harry Gray	So.	
2B	M.N. Hunter	Fr.	
SS	Columbus Mauldin	So.	
3B	J.W. Odiorne	Fr.	
LF	J.C. Wertz	Fr.	
CF	J.M. Blain	Sr.	
RF	L. Boykin	So.	

Pos.	Starter	CI.	W-L
Р	John McMakin	Fr.	1-4

1899 (4-3 OVERALL)

Pos.	Starter	CI.	
С	Thomas Shaw	So.	
1B	Harry Gray	Jr.	
2B	M.N. Hunter	So.	
SS	Columbus Mauldin	Jr.	
3B	J.W. Odiorne	So.	
LF	A.B. Cole	So.	
CF	T.P. Rutledge	So.	
RF	J.F. Lanham	So.	

Pos.	Starter	CI.	W-L
Р	John McMakin	So.	4-3

1900 (8-2 OVERALL)

Pos.	Starter	CI.	
С	J.F. Lanham	Jr.	
1B	Harry Gray	Sr.	
2B	M.N. Hunter	Jr.	
SS	Greaton Bamberg	So.	
3B	J.D. Hughey	So.	
LF	T.N. Gaines	So.	
CF	Columbus Mauldin	Sr.	
RF	G.R. Barksdale	Fr.	

Pos.	Starter	CI.	W-L	
Р	John McMakin	Jr.	7-1	
P	Walt Coles	So.	1-1	

1901 (10-2-1 OVERALL)

Pos.	Starter	CI.	
С	G.R. Barksdale	So.	
1B	J.D. Hughey	So.	
2B	M.N. Hunter	Sr.	
SS	F.R. Dingle	Fr.	
3B	Fred Pearman	Jr.	
LF	Walt Coles	Jr.	
CF	Greaton Bamberg	Jr.	
RF	Bill Chisolm	So.	

Pos.	Starter	CI.	W-L
Р	Vet Sitton	So.	5-2
Р	John McMakin	Sr.	3-0
Р	Walt Coles	Ir	2-0

1902 (9-3 OVERALL)

POS.	Starter	CI.	
С	John Maxwell	So.	
1B	Thomas Shaw	Sr.	
2B	Bill Chisolm	Jr.	
SS	J.H. Rodgers	Fr.	
3B	Fred Pearman	Sr.	
LF	Walt Coles	Sr.	
CF	G.R. Barksdale	Jr.	
RF	J.W. Gantt	Sr.	
D	Charten	01	147 1

Pos.	Starter	CI.	W-L
Р	Vet Sitton	Jr.	7-2
Р	Walt Coles	Sr.	1-1
_	1.14/. 0 ++	C	1.0

1903 (9-1 OVERALL)

Pos.	Starter	CI.	
С	John Maxwell	Jr.	
1B	L.S. Wood	So.	
2B	John Caldwell	So.	
SS	John Coggins	So.	
3B	J.H. Rodgers	So.	
LF	Bill Chisolm	Sr.	
CF	J. Dendy	Fr.	
RF	Inal Wier	lr	

Pos.	Starter	CI.	W-L	
Р	Vet Sitton	Sr.	6-0	
Р	J. Dendy	Fr.	3-1	

1904 (8-5-1 OVERALL)

			,
Pos.	Starter	CI.	
С	John Maxwell	Sr.	
1B	O. McKinney	Fr.	
2B	John Caldwell	Jr.	
SS	John Coggins	Jr.	
3B	J.H. Rodgers	Jr.	
LF	H.B. Ellis	Fr.	
CF	J. Dendy	So.	
RF	Joel Wier	Sr.	
Pos.	Starter	CI.	W-L
Р	J. Dendy	So.	5-3
Р	Phillip Sitton	So.	3-2

1905 (6-8-1 OVERALL)

Pos.	Starter	CI.	
С	Titus Bissel	So.	
1B	Gil Ellison	Jr.	
2B	Thomas Robertson	So.	
SS	John Goggans	Sr.	
3B	J.G. Holland	So.	
LF	Orville Bissel	So.	
CF	J.H. Gibbes	Fr.	
RF	J.H. Barksdale	Jr.	

Pos.	Starter	CI.	W-L
Р	W.E. Cheatham	Fr.	2-3
Р	A.B. Means	Fr.	2-0
Р	F.M. Routh	Jr.	2-5

1906 (6-10-1 OVERALL)

Pos.	Starter	CI.	
С	Titus Bissell	Jr.	
1B	Gil Ellison	Sr.	
2B	Thomas Robertson	Jr.	
SS	A.S. Goss	Fr.	
ЗВ	Thomas Ellison	Sr.	
LF	C.A. McFadden	Fr.	
CF	Arthur Lee	So.	
RF	Henry Lykes	Jr.	

Pos.	Starter	CI.	W-L
Р	J.W. Waldrop	Fr.	3-4
Р	Jennings Gelzer	Sr.	2-3
P	W.F. Cheatham	So	1-3

1907 (9-7-1 OVERALL)

Pos.	Starter	CI.	
С	Titus Bissell	Sr.	
1B	Striker Coles	So.	
2B	Arthur Lee	Jr.	
SS	Thomas Robertson	Sr.	
3B	Paul Bissell	Fr.	
LF	Orville Bissell	Sr.	
CF	J.H. Barksdale	Sr.	
RF	Henry Lykes	Sr.	

Pos.	Starter	CI.	W-L
Р	C.B. Farmer	Fr.	5-3
Р	Thomas Robertson	Sr.	3-1
P	C.W. Wannamaker	Sr.	1-2

1908 (6-11 OVERALL)

Pos.	Starter	CI.	
С	J.M. Wylie	Jr.	
1B	Striker Coles	Jr.	
2B	James Kirby	So.	
SS	L.J. Goodman	Fr.	
3B	Paul Bissell	So.	
LF	J.E. Brown	So.	
CF	Arthur Lee	Sr.	
RF	J.F. Sherard	Fr.	

Ρ	L.S. Stokes	Fr.	2-1
Ρ	Eugene Wood	Jr.	2-1
Р	C.B. Farmer	So.	1-6

Pos. Starter

1909 (10-12 OVERALL)

Pos.	Starter	CI.	
С	Bill Connelly	So.	
1B	Robert Henderson	Jr.	
2B	James Kirby	Jr.	
SS	L.J. Goodman	So.	

LF	J.F. Sherard	So.		
CF	T.A. Jeffords	So.		
RF	J.T. Cochran	Fr.		
Pos.	Starter	CI.	W-L	
Pos.	Starter Eugene Wood	CI. Sr.	W-L 5-6	
Р				
P P	Eugene Wood	Sr.	5-6	

1910 (10-11 OVERALL)

Pos.	Starter	CI.	
С	Stark Sullivan	Sr.	
1B	Robert Henderson	Sr.	_
2B	James Kirby	Sr.	
SS	S.Y. Tupper	Fr.	
3B	Fred McCown	Jr.	_
LF	Bill Connelly	Jr.	
CF	H.F. Rivers	So.	
RF	J.T. Cochran	So.	_

Pos.	Starter	CI.	W-L	
Р	H.F. Rivers	So.	4-0	
Р	Fred Schroeder	So.	2-2	
Р	George Lachicotte	Jr.	1-6	

1911 (13-10 OVERALL)

Pos.	Starter	CI.	
С	Joel Bates	Jr.	
1B	H.M. Thomas	Fr.	
2B	G.D. Harris	Fr.	
SS	S.Y. Tupper	So.	
3B	Fred McCown	Sr.	
LF	Bill Connelly	Sr.	
CF	H.F. Rivers	Jr.	
RF	J.T. Cochran	Jr.	

Pos.	Starter	CI.	W-L	
Р	Doc Ezell	So.	5-3	
Р	George Lachicotte	Sr.	5-3	
Р	Fred Schroeder	Jr.	3-2	

1912 (11-6 OVERALL)

Pos.	Starter	CI.	BA
С	G.W. Yeargin	Fr.	.226
1B	H.M. Thomas	So.	.175
2B	James Hiers	Jr.	.290
SS	Ralph Cureton	Fr.	.222
3B	Marion Coles	Jr.	.222
LF	Fred Schroeder	Sr.	.182
CF	H.F. Rivers	Sr.	.258
RF	James Martin	Sr.	.300

Pos.	Starter	CI.	W-L	
Р	Doc Ezell	Jr.	7-3	
Р	James Martin	Sr.	2-1	
Р	Fred Schroeder	Sr.	2-1	

1913 (13-5 OVERALL)

Pos.	Starter	CI.	BA
С	George Browne	Jr.	.196
1B	Clare Webb	So.	.288
2B	Sam Hutto	So.	.364
SS	Ralph Cureton	So.	.395
3B	Marion Coles	Sr.	.186
LF	C.L. Walker	Fr.	.261
CF	James Hiers	Sr.	.250
RF	Leland Tarrant	So.	.281

Pos.	Starter	CI.	W-L
Р	Doc Ezell	Sr.	9-2
Р	Carroll Anderson	Fr.	4-3

1914 (16-6 OVERALL)

Pos.	Starter	CI.	BA
С	George Browne	Sr.	.250
1B	Claire Webb	Jr.	.366
2B	Sam Hutto	Jr.	.242
SS	Ralph Cureton	Jr.	.396
3B	Harry Parker	Sr.	.280
LF	Claude Iler	Jr.	.238
CF	Leland Tarrant	Jr.	.254
RF	Bill Harris	Fr.	.288

Pos.	Starter	CI.	W-L
Р	C.J. Gaulden	Fr.	7-3
Р	A.B. Schachte	So.	7-2

1915 (13-7 OVERALL)

Pos.	Starter	CI.	BA
С	Bill Harris	So.	.269
1B	Lucius James	Fr.	.203
2B	Charles Major	Jr.	.203
SS	Ralph Cureton	Sr.	.458
3B	Norm McMillan	Jr.	.342
LF	Leland Tarrant	Sr.	.224
CF	Claude Her	Sr.	.345
RF	Carroll Anderson	Jr.	.333

Pos.	Starter	CI.	W-L
Р	A.B. Schachte	So.	4-4
Р	Robert Thornton	Sr.	3-2
D	Stophon Dichards	Sr	2.1

1916 (13-11-1 OVERALL)

Pos.	Starter	CI.	
С	Bill Harris	Jr.	
1В	Lucius James	So.	
2B	Charles Major	Sr.	
SS	Norm McMillan	Sr.	
3B	James Parker	Jr.	_
LF	Everett Woods	Sr.	
CF	Vic Martin	Fr.	
RF	Carroll Anderson	Sr.	

Pos.	Starter	CI.	W-L	
Р	Carroll Anderson	Sr.	5-3	
Р	Elmer Long	Jr.	5-4	
P	Adam Richards	Jr.	3-2	

1917 (13-13 OVERALL)

Pos. Starte	r	CI.	BA
C Bill H	arris	Sr.	.329
1B Luciu	s James	Jr.	.231
2B A.M.	Dorn	So.	.255
Sam I	Peters	Jr.	.108
SS James	Parker	Sr.	.333
3B Emme	ett Jordan	So.	.163
LF Albert	McMeekin	Jr.	.200
CF Walte	r Herron	Sr.	.158
RF James	Gee	Sr.	.247

Pos.	Starter	CI.	W-L	
Р	A.B. Chapman	Fr.	4-3	
Р	Adam Richards	Sr.	4-4	
P	Elmer Long	Sr.	3-6	

1918 (11-6 OVERALL)

Pos.	Starter	CI.	
С	Stumpy Banks	Jr.	
1B	Lucius James	Sr.	
2B	L.P. Thackston	Jr.	
SS	Emmett Jordan	Jr.	
3B	Lorenzo Harris	Fr.	
LF	Gene Richbourg	So.	
CF	Albert McMeekin	Sr.	
DE	Jamos Rankhoad	lr	

Pos.	Starter	CI.	W-L	
Р	Gillespie Thrower	Jr.	5-2	
Р	R.E. Atkinson	Fr.	4-3	
P	Floyd Garrison	So	1-1	

1919 (6-15-1 OVERALL)

Pos.	Starter	CI.	BA
С	Stumpy Banks	Sr.	.234
1B	James Bankhead	Sr.	.299
2B	Wade Woodward	Fr.	.140
SS	Emmett Jordan	Sr.	.228
3B	Lorenzo Harris	So.	.154
LF	Gene Richbourg	Jr.	.255
CF	O.S. Poe	Fr.	.260
RF	R.E. Atkinson	So.	.384

Pos.	Starter	CI.	W-L	
Р	Gillespie Thrower	Sr.	4-6	
Р	R.E. Atkinson	So.	1-4	
Р	Wilher Roozer	Fr	1-2	

1920 (4-15 OVERALL)

Pos.	Starter	CI.	S	PS	B/
С	W.M. Hagood	So.	19	19	.031
1B	Sam Boone	So.	14	14	.116
2B	Wade Woodard	So.	14	14	.178
SS	G.W. Hartzel	So.	14	14	.298
3B	Lorenzo Harris	Jr.	19	19	.232
LF	Gene Richbourg	Sr.	15	10	.333

EAR-BY-YEAR STARTING LINEUPS

RF	Clarence Owens	Jr.	16	16	.177
Pos.	Starter	CI.	s	W-L	
Р	James Owens	Jr.	7	2-5	
Р	Wilbur Boozer	So.	7	1-6	
Р	John Sweedenberg	So.	3	1-2	

So. 19 15 .256

CF Nathan Salley

1921 (5-14 OVERALL)

Pos.	Starter	CI.	
С	D. McPherson	Fr.	
1B	Sam Boone	Jr.	
2B	Wade Woodard	Jr.	
SS	Thomas Crosland	Jr.	
3B	Jones	So.	
LF	Reese Herron	Jr.	
CF	Nathan Salley	Jr.	
RF	Clarence Owens	Sr.	

Pos.	Starter	CI.	S	W-L	
Р	Wilbur Boozer	Jr.	9	3-6	
Р	Edward Davis	So.	7	1-6	

1922 (10-8 OVERALL) Pos Starter

Pos.	Starter	CI.	S	PS	BA
С	Sam Boone	Sr.	9	9	.095
1B	B.R. Turnipseed	Fr.	18	18	.271
2B	Wade Woodward	Sr.	18	18	.196
SS	Nathan Salley	Sr.	18	18	.240
3B	Bill Murr	Fr.	18	18	.196
LF	Reese Herron	Sr.	18	18	.317
CF	Jim Gibson	Sr.	16	16	.115
RF	T.J. Reames	Jr.	18	18	.241

Pos.	Starter	CI.	S	W-L
Р	Flint Rhem	So.	7	3-4
Р	John Swetenburg	Sr.	7	3-2
Р	Wilbur Boozer	Sr.	2	2-2
P	Edward Davis	Jr.	2	2-0

1923 (13-8-1 OVERALL)

Starter	CI.	S	PS	BA
Julian Keel	So.	15	15	.165
Bill Murr	So.	15	15	.195
James Richards	Sr.	22	22	.236
George Cox	So.	22	22	.276
Lucas Melton	So.	20	20	.257
Sam Harmon	So.	15	15	.158
T.J. Reames	Sr.	22	21	.387
Charles Vincent	Sr.	22	21	.162
	Julian Keel Bill Murr James Richards George Cox Lucas Melton Sam Harmon T.J. Reames	Julian Keel So. Bill Murr So. James Richards Sr. George Cox So. Lucas Melton So. Sam Harmon So. T.J. Reames Sr.	Julian Keel So. 15 Bill Murr So. 15 James Richards Sr. 22 George Cox So. 22 Lucas Melton So. 20 Sam Harmon So. 15 T.J. Reames Sr. 22	Julian Keel So. 15 15 Bill Murr So. 15 15 James Richards Sr. 22 22 George Cox So. 22 22 Lucas Melton So. 20 20 Sam Harmon So. 15 15 T.J. Reames Sr. 22 21

Pos.	Starter	CI.	S	W-L	
Р	Flint Rhem	Jr.	10	7-2	
Р	Ralph Gibson	So.	7	5-3	
Р	John Crosland	Sr.	3	1-2	

1924 (6-10 OVERALL)

Pos.	Starter	CI.	S	PS	BA
С	Julian Keel	Jr.	9	9	.272
1B	Bill Murr	Jr.	16	14	.274
2B	R.L. Ziegler	Jr.	10	10	.154
SS	George Cox	Jr.	16	16	.250
3B	Lucus Melton	Jr.	16	14	.221
LF	J.C. Felder	So.	12	12	.143
CF	Sam Harmon	Jr.	16	14	.274
RF	Luke J. Salley	So.	14	10	.167

Pos.	Starter	CI.	S	W-L	
Р	Charlie Garrison	Sr.	7	2-5	
Р	George Smith	So.	5	3-2	
Р	Sam Harmon	Jr.	2	1-1	

1925 (11-14 OVERALL)

POS.	Starter	CI.	3	rs	DA
С	Clarence McGill	Jr.	15	15	.243
1B	Bill Murr	Sr.	22	21	.305
2B	James Herron	So.	25	25	.263
SS	George Price	Sr.	25	25	.253
3B	Luke J. Salley	Jr.	17	16	.271
LF	James Milling	So.	17	15	.232
CF	Sam Harmon	Sr.	22	15	.253
RF	Robert Jones	So.	17	15	.196

Pos.	Starter	CI.	S	W-L	
Р	George Smith	Jr.	8	5-4	
Р	Sam Harmon	Sr.	5	2-3	
Р	I.W. Chappell	Sr.	4	2-2	
Р	W.T. Martin	So.	4	1-4	

	1010 (0 11			/	
Pos.	Starter	CI.	S	PS	BA
С	Clarence McGill	Sr.	19	19	.300
1B	Henry Eskew	So.	14	12	.327
2B	William Hudgens	So.	19	18	.305
SS	George Dunlap	So.	19	17	.300
3B	William Abbott	So.	15	14	.250
LF	James Milling	Jr.	16	10	.327
CF	Joseph Moore	So.	18	18	.247
RF	Walter Martin	So.	12	11	.254

Pos.	Starter	CI.	S	W-L	
Р	George Smith	Sr.	5	3-2	
Р	J.T. Long	So.	5	2-4	
Р	Charles Bryan	So.	4	1-3	Ī

1927 (11-13-1 OVERALL)

Pos.	Starter	CI.	S	PS	BA
С	Fred Pearman	Jr.	24	24	.235
1B	Henry Eskew	Jr.	22	22	.200
2B	William Hudgens	Jr.	24	24	.187
SS	George Dunlap	Jr.	24	24	.337
3B	James Herron	Sr.	24	24	.197
LF	E.W. Sexton	So.	24	21	.247
CF	Joseph Moore	Jr.	24	24	.177
RF	Walter Martin	Jr.	11	11	.135
Pos.	Starter	CI.	s	W-L	

1928 (12-9-2 OVERALL)

J.R. Gibson Thomas Martin

Charles Bryan

10 6-4

4 1-3

Pos.	Starter	CI.	S	PS	BA
С	Fred Pearman	Sr.	21	19	.207
1B	Richard Magill	So.	23	23	.316
2B	Michael Ziegler	So.	23	23	.293
SS	George Dunlap	Sr.	23	12	.312
3B	Robert McCarley	So.	23	23	.280
LF	Henry Eskew	Sr.	23	22	.309
CF	Joseph Moore	Sr.	23	23	.240
RF	Walter Williams	Sr.	23	21	.348

Pos.	Starter	CI.	S	W-L	
Р	Clay Mahaffey	Jr.	8	2-2	
Р	Deas Pearman	Jr.	7	4-4	
Р	Lawrence Chamblee	So.	3	2-1	
P	Charles Bryan	Sr	3	1_2	

1929 (15-11-1 OVERALL)

Pos.	Starter	CI.	S	PS	BA
С	Raiford McMillan	Sr.	14	14	.250
1B	Nat Watson	So.	24	24	.207
2B	Batson Hewitt	Jr.	18	18	.284
SS	Johnny Justus	So.	27	27	.260
3B	Robert McCarley	Jr.	21	21	.194
LF	James Cook	Jr.	24	17	.259
CF	Michael Ziegler	Jr.	26	24	.271
RF	Richard Magill	Jr.	27	24	.258

Pos.	Starter	CI.	S	W-L	
Р	J.E. Query	So.	7	6-1	
Р	Clay Mahaffey	Sr.	7	4-3	
Р	Lawrence Chamblee	lr	7	2-5	

1930 (9-14 OVERALL)

Pos.	Starter	CI.	S	PS	BA
С	Angus Fordham	So.	14	14	.249
1B	Nat Watson	Jr.	21	21	.205
2B	Batson Hewitt	Sr.	23	23	.348
SS	Joseph Gibson	Jr.	12	12	.293
3B	Richard Magill	Sr.	23	23	.333
LF	Buck Priester	So.	11	6	.220
CF	Michael Ziegler	Sr.	22	22	.209
RF	Endel Ramey	Jr.	18	9	.292

Pos.	Starter	CI.	S	W-L	
Р	H.B. Nivens	So.	7	4-3	
Р	W.A. Nimmer	Fr.	6	2-5	
Р	Gordon Hoffman	Jr.	5	2-2	

1931 (6-2 OVERALL)

Pos.	Starter	CI.	S	PS	BA
С	Landrum Proctor	So.	5	5	.294
1B	Nat Watson	Sr.	8	8	.450
2B	J.D. Joye	So.	7	7	.167
SS	Romaine Smith	Jr.	5	5	.000
3B	John Hoffman	Jr.	8	8	.250
LF	Endel Ramey	Sr.	8	8	.179

CF	Buck Priester	Jr.	8	8	.423
RF	Raymond Parkins	Jr.	8	8	.138
Doc	Ctoutou	CI	c	w ı	

Pos.	Starter	CI.	s	W-L
Р	J.H. Davis	Fr.	3	2-1
Р	J.B. Decker	So.	3	2-1
Р	E.J. Crook	Fr.	1	1-0
P	Gordon Hoffman	Sr	1	1-0

1932 (14-6 OVERALL)

Pos.	Starter	CI.	S	PS	BA
С	Landrum Proctor	Jr.	20	20	.351
1B	James Rhinehardt	Sr.	20	20	.280
2B	H.H. Kearse	Jr.	19	19	.299
SS	Harry Gibson	Sr.	18	18	.205
3B	John Hoffman	Sr.	20	20	.224
LF	Buck Priester	Sr.	14	14	.400
CF	Harold Clark	Jr.	15	15	.329
RF	Raymond Parkins	Sr.	16	16	.341

Pos.	Starter	CI.	S	W-L
Р	Wyatt Burgess	Jr.	9	9-2
Р	Ivey Rivers	Jr.	7	1-3
P	Harold Clark	Sr	3	4-0

1933 (10-10 OVERALL)

Pos.	Starter	CI.	S	PS	BA
С	Landrum Proctor	Sr.	20	20	.241
1B	Bob Miller	Sr.	20	19	.291
2B	John Richey	Fr.	16	16	.302
SS	Joe Sherman	Jr.	20	18	.291
3B	H.R. Hood	So.	16	16	.172
LF	Richard Cole	So.	8	6	.291
CF	Harold Clark	Sr.	19	19	.317
RF	Clarence Chavous	So.	15	13	.375

Pos.	Starter	CI.	s	W-L	
Р	Wyatt Burgess	Sr.	10	4-5	
Р	Ivey Rivers	Sr.	5	3-3	
Р	J.H. Davis	Jr.	4	3-2	

1934 (8-8-1 OVERALL)

Pos.	Starter	CI.	S	PS	BA
С	Clarence Chavous	Jr.	17	13	.290
1B	John Troutman	So.	17	17	.176
2B	John Richey	So.	15	9	.217
SS	Joe Sherman	Sr.	13	13	.302
3B	Joe Cathcart	Jr.	13	13	.130
LF	Henry Shore	So.	15	15	.224
CF	Randy Hinson	So.	17	17	.313
RF	W.S. Durham	So.	16	9	.292

Pos.	Starter	CI.	S	W-L	
Р	Billy Croxton	So.	7	5-2	
Р	Armstrong Swails	Jr.	5	3-2	
Р	Edward Heap	So.	5	0-3	

1935 (16-7-1 OVERALL)

Pos.	Starter	CI.	S	PS	BA
С	Harry Lee	So.	24	24	.296
1B	John Troutman	Jr.	24	24	.262
2B	W.S. Durham	Jr.	24	20	.289
SS	John Richey	Jr.	24	24	.168
3B	R.D. Simpson	So.	14	14	.200
LF	Henry Shore	Jr.	24	24	.237
CF	Randy Hinson	Jr.	24	24	.250
RF	Clarence Chavous	Sr.	17	17	.208

Pos.	Starter	CI.	S	W-L	
Р	Armstong Swails	Sr.	10	7-3	
Р	Billy Croxton	Jr.	9	5-3	
Р	W.S. Durham	Jr.	4	3-1	

1936 (6-11 OVERALL)

rus. Starter	CI.	J	гэ	DA
C John Richey	Sr.	15	10	.125
1B Jesse Pritchett	So.	16	16	.263
2B M.I. Courtney	So.	12	12	.116
SS Al Folger	So.	15	13	.207
3B Teddy Boselli	So.	15	11	.200
LF Henry Shore	Sr.	17	13	.229
CF Randy Hinson	Sr.	17	17	.246
RF Robert Heyward	So.	17	8	.203

Pos.	Starter	CI.	s	W-L
Р	Edward Heap	Jr.	7	3-4
Р	J.F. Underwood	So.	5	2-3
Р	Billy Croxton	Sr.	3	0-3

1937 (7-12 OVERALL)

Pos.	Starter	CI.	S	PS	BA
С	Arthur DeLoach	So.	14	14	.231
1B	Jesse Pritchett	Jr.	19	19	.234
2B	Jim Edwards	Fr.	19	19	.254
SS	Al Folger	Jr.	19	19	.254
3B	Thomas Hendricks	Sr.	16	10	.179
LF	Bob Bailey	So.	10	7	.361
CF	Robert Heyward	Jr.	19	17	.187
RF	George Brodie	So.	12	10	.340

Pos.	Starter	CI.	S	W-L
Р	Edward Heap	Sr.	7	2-6
Р	Ray Coker	So.	5	2-2
P	Palph Crosby	lr.	1	2.1

1938 (6-12 OVERALL)

Pos.	Starter	CI.	S	PS	BA
С	Tom Bell	Jr.	9	9	.139
1В	R.H. Fox	So.	13	13	.304
2B	Jim Edwards	So.	16	16	.213
SS	Al Folger	Sr.	18	18	.281
3B	Teddy Boselli	Jr.	17	16	.261
LF	Gilmer Snipes	So.	12	10	.105
CF	Robert Heyward	Sr.	18	12	.239
RF	Ralph Crosby	Sr.	14	11	.280

Pos.	Starter	CI.	S	W-L	
Р	George Brodie	Jr.	6	1-5	
Р	Ray Coker	Jr.	3	4-1	
P	C A Goins	lr	3	0-2	

1939 (10-7 OVERALL)

Pos.	Starter	CI.	S	PS	BA
С	George Coakley	So.	14	14	.196
1B	Dude Buchanan	So.	17	17	.344
2B	Frank Horton	So.	14	14	.184
SS	Teddy Boselli	Sr.	17	17	.273
3B	Ed Irick	So.	17	17	.358
LF	George Brodie	Sr.	15	12	.308
CF	Francis Coakley	So.	17	17	.305
RF	James Trulock	Jr.	9	9	.355

Pos.	Starter	CI.	S	W-L	
Р	Ray Coker	Sr.	9	6-2	
Р	Clyde Dobson	So.	4	2-2	
D	Coorgo Prodio	C.	2	2.2	

1940 (12-2-2 OVERALL)

Pos.	Starter	CI.	S	PS	BA
С	Ace Parker	So.	16	16	.196
1B	Dude Buchanan	Jr.	16	16	.364
2B	Frank Horton	Jr.	10	10	.321
SS	George Coakley	Jr.	15	11	.224
3B	Ed Irick	Jr.	16	16	.259
LF	Joe Blalock	So.	11	11	.256
CF	Francis Coakley	Jr.	15	15	.391
DE	Charlie Rickley	lr	15	1/1	356

Pos.	Starter	CI.	S	W-L	
Р	Winston Holliday	So.	8	7-1	
D	Haub Jacons		- 1	4.0	

1941 (10-6 OVERALL)

Pos.	Starter	CI.	S	PS	BA
С	Ace Parker	Jr.	12	12	.311
1B	Dude Buchanan	Sr.	16	12	.485
2B	Jay Good	So.	14	14	.208
SS	Bob Berry	So.	13	13	.360
3B	Ed Irick	Sr.	13	12	.241
LF	Joe Blalock	Jr.	16	8	.288
CF	Francis Coakley	Sr.	8	8	.314
RF	Charlie Bickley	Sr.	15	15	.185

Pos.	Starter	CI.	S	W-L	
Р	Winston Holliday	Jr.	6	5-2	
Р	Dude Buchanan	Sr.	4	3-1	
Р	Joe Blalock	So.	4	2-2	

1942 (8-8 OVERALL)

Pos.	Starter	CI.	S	PS	B
С	Larry Coker	Sr.	10	9	.21
1B	Herb Jessen	Jr.	15	7	.32
2B	Jay Good	Jr.	14	8	.22
SS	Bob Berry	Jr.	14	14	.35
3B	Charlie Mimms	So.	11	8	.38
LF	Joe Blalock	Sr.	14	8	.35
CF	Don Belk	Jr.	15	14	.34
RF	Homer Coker	Jr.	10	9	.21

2023 MEDIA GUIDE

YEAR-BY-YEAR STARTING LINEUPS

Pos.	Starter	CI.	S	W-L
Р	Winston Holliday	Sr.	6	4-1
Р	Joe Blalock	Sr.	3	2-1
Р	Bill Martin	So.	3	1-2

1943 (12-3 OVERALL)

Pos.	Starter	CI.	S	PS	BA
С	Hank Sullivan	Fr.	15	15	.400
1B	Frank Gillespie	Fr.	15	15	.311
2B	Leo Fisher	So.	11	11	.278
SS	Bob Berry	Sr.	9	9	.400
3B	Jay Good	Sr.	15	15	.302
LF	Don Belk	Sr.	15	15	.250
CF	James Herring	Sr.	15	15	.300
RF	Homer Coker	Sr	15	15	462

Pos.	Starter	CI.	S	W-L
Р	Herb Jessen	Sr.	7	6-1
Р	D.D. Carpenter	Jr.	4	3-1
Р	Luther Rentz	Fr.	3	2-0

1944 - NO TEAM

1945 (7-6 OVERALL)

Pos.	Starter	CI.	5	PS	BA
С	Herbert Lindsay	Sr.	12	7	.146
1B	J.M. Russell	Fr.	13	13	.220
2B	H.H. Tyler	So.	12	12	.282
SS	J.A. Timmerman	So.	12	12	.262
3B	Burton Ullnick	Fr.	9	9	.188
LF	Mavis Cagle	Fr.	13	13	.204
CF	C.M. Brown	Fr.	7	7	.273
RF	Bill Cobb	Fr.	8	7	.174

Pos.	Starter	CI.	S	W-L
Р	Bob Hughes	Fr.	5	3-2
Р	Stick Riley	Jr.	5	3-2
P	I M Hammett	Fr	1	1-1

1946 (12-5 OVERALL)

Pos.	Starter	CI.	S	PS	BA
С	Joe McGee	So.	15	15	.211
1B	June Pruitt	Fr.	17	13	.211
2B	Lynwood McMakin	Jr.	13	13	.328
SS	Henry Sanders	Fr.	14	14	.257
3B	Dewey Quinn	Jr.	16	13	.365
LF	Andrew Quinn	So.	9	9	.114
CF	Tom Looper	Fr.	11	11	.264
RF	Winston Quinn	So.	6	5	.174

Pos.	Starter	CI.	S	W-L	
Р	Joe Landrum	Fr.	12	10-2	
Р	Ray Fleming	So.	4	1-0	
P	Jack Ross	Fr.	4	1-2	

1947 (24-5 OVERALL, 13-2 SoCON)

Pos.	Starter	CI.	S	PS	BA
С	Tom Cleveland	So.	25	25	.174
1B	Frank Gillespie	So.	27	22	.283
2B	Lynwood McMakin	Sr.	27	27	.354
SS	Jack Moore	Fr.	20	20	.261
3B	Hale Sherard	Sr.	28	27	.275
LF	Tom Castles	Fr.	16	13	.278
CF	Dewey Quinn	Sr.	29	18	.325
RF	Homer Coker	Jr.	29	25	.260

Pos.	Starter	CI.	S W-L	
Р	Joe Landrum	So.	12 11-2	
Р	Joe Hazle	Fr.	10 11-2	
Р	Luther Rentz	Sr.	3 2-1	

1948 (14-12-1 OVERALL, 8-8-1 SoCON)

Pos.	Starter	CI.	S	PS	BA
С	Gene Moore	So.	27	27	.245
1B	Jimmy Jones	Fr.	26	26	.322
2B	Leo Fisher	Jr.	24	23	.250
SS	Ken Culbertson	Fr.	27	27	.233
3B	Frank Gillespie	Jr.	17	17	.338
LF	Luke Deanhardt	So.	27	27	.283
CF	Ray Mathews	Fr.	24	24	.220
RF	Jimmy Brown	Fr.	19	19	.203

Pos.	Starter	CI.	S	W-L	
Р	Joe Asbill	Fr.	8	4-4	
Р	William Griffith	Fr.	7	2-4	
Р	Ray Fleming	Sr	4	4-1	

1949 (11-12 OVERALL, 10-5 SoCON)

Pos.	Starter	CI.	S	PS	BA
С	Gene Moore	Jr.	14	14	.296
1В	Luke Deanhardt	Jr.	21	18	.344
2B	Gene Aughtry	So.	21	21	.284
SS	Ken Culbertson	So.	22	22	.355
3B	Frank Gillespie	Sr.	23	18	.339
LF	Tom Castles	Jr.	22	12	.315
CF	Ray Mathews	So.	17	13	.350
RF	Doug Angley	Jr.	21	21	.299

Pos.	Starter	CI.	S	W-L	
Р	Robert Hughes	So.	9	3-4	
Р	Hootie Kea	So.	3	2-3	
Р	Dan Stroud	Jr.	2	2-0	

1950 (20-11 OVERALL, 13-3 SoCon)

Pos.	Starter	CI.	S	PS	BA
С	Dick Hendley	Jr.	22	22	.377
1B	Luke Deanhardt	Sr.	31	31	.288
2B	Gene Aughtry	Jr.	31	22	.314
SS	Ken Culberson	Jr.	30	20	.307
3B	Ray McKay	Jr.	20	20	.156
LF	Fred Knoebel	So.	31	29	.313
CF	Ray Mathews	Jr.	31	31	.309
RF	Doug Angley	Sr.	31	29	.381

Pos.	Starter	CI.	S	W-L
Р	Bill Ford	So.	8	6-3
Р	Hootie Kea	Jr.	6	3-3
Р	Bob Hughes	Jr.	4	6-0

1951 (18-7 OVERALL, 16-2 SoCON)

Pos.	Starter	CI.	S	PS	BA
С	Dick Hendley	Sr.	25	25	.344
1B	Roby Crouch	Jr.	25	25	.313
2B	Gene Aughtry	Sr.	25	25	.325
SS	Ken Culberson	Sr.	22	22	.280
3B	Ray McKay	Sr.	22	22	.277
LF	Fred Knoebel	Jr.	24	24	.284
CF	Ray Mathews	Sr.	25	25	.375
RF	Billy Morrow	Sr.	15	14	.164

Pos.	Starter	CI.	S	W-L
Р	Bill Ford	Jr.	7	5-0
Р	William Griffith	Jr.	6	4-2
Р	Roger Baker	Jr.	3	5-1

1952 (10-12 OVERALL, 10-10 SoCON)

POS.	Starter	CI.	5	P3	BA
С	Nolten Hilderbrand	Jr.	12	12	.234
1B	Joe Murray	Jr.	17	17	.268
2B	Roy Coker	So.	21	21	.310
SS	Jim Evans	Sr.	18	18	.306
ЗВ	Wyman Morris	So.	22	22	.280
LF	Doug Kingsmore	So.	18	17	.311
CF	Fred Knoebel	Sr.	22	20	.366
RF	Roger Gaines	So.	21	20	.256

Pos.	Starter	CI.	s	W-L	
Р	Billy O'Dell	So.	7	5-2	
Р	J.C. Hicks	Jr.	5	2-3	
Р	Roger Baker	Sr.	5	1-3	

1953 (11-6 OVERALL, 11-6 SoCON)Pos. Starter CI. S PS BA

1 03.	Julici	CI.	9		
С	Bobby Morris	Fr.	14	14	.21
1B	George Brodie	Fr.	12	12	.31
2B	Roy Coker	Jr.	17	17	.329
SS	Dick Hussey	Fr.	8	8	.26
ЗВ	Wyman Morris	Jr.	17	17	.422
LF	Bill Barnett	Fr.	17	11	.27
CF	Joe Brown	Jr.	10	9	.233
RF	Doug Kingsmore	Jr.	17	14	.27

Pos.	Starter	CI.	S	W-L	ERA
Р	Billy O'Dell	Jr.	8	6-3	1.36
Р	Neil Bates	Fr.	3	2-1	3.42
Р	Robby Saylors	Jr.	3	1-1	3.63

1954 (14-10 OVERALL, 8-4 ACC)

Pos.	Starter	CI.	S	PS	BA
С	Bobby Morris	So.	21	21	.238
1B	Dick Swetenburg	So.	20	20	.176
2B	Roy Coker	Sr.	23	23	.314
SS	Barry Crocker	Sr.	21	21	.306
3B	Wyman Morris	Sr.	24	24	.205
LF	Bill Barnett	So.	24	24	.272

CF	Doug Kingsmore	Sr.	24	24	.371
RF	Roger Gaines	Jr.	19	19	.238

os.	Starter	CI.	S	W-L	ERA
)	Billy O'Dell	Sr.	11	8-3	0.79
)	Leonard Humphries	So.	7	4-3	3.17
)	Ben Crosland	Jr.	3	2-1	3.58

1955 (7-11 OVERALL, 5-9 ACC)

Pos.	Starter	CI.	S	PS	BA
С	Jim O'Quinn	Jr.	17	17	.350
1B	Dick Swetenburg	Jr.	18	18	.258
2B	Lonnie Shealy	Sr.	17	17	.357
SS	Charlie Blackston	Jr.	12	12	.267
3B	Joe Smith	Jr.	13	13	.308
LF	Carol Brown	So.	7	7	.147
CF	Bill Barnett	Jr.	15	15	.323
RF	Roger Gaines	Sr.	16	16	.304

Pos.	Starter	CI.	S	W-L	ERA
Р	Leonard Humphries	Jr.	6	3-3	
Р	Ben Crosland	Sr.	5	1-4	
Р	George Compton	Jr.	4	1-2	

1956 (4-14-2 OVERALL, 2-10-2 ACC)

					,
Pos.	Starter	CI.	S	PS	BA
С	Jim O'Quinn	Sr.	17	17	.222
1B	Dick Swetenburg	Sr.	18	18	.220
2B	Dave Garrison	So.	19	19	.277
SS	Doby Myers	So.	17	17	.277
3B	Bud Spiers	So.	19	19	.113
LF	Don Shealy	Jr.	16	16	.348
CF	Bill Barnett	Sr.	20	20	.276
RF	Larry Wilson	So.	13	10	.163

Pos.	Starter	CI.	S	W-L	ERA
Р	Leonard Humphries	Sr.	7	0-4	
Р	Johnny Drake	So.	6	4-2	2.56
P	Bill Trado	So.	5	0-4	

1957 (6-12 OVERALL, 3-11 ACC)

Pos.	Starter	CI.	S	PS	BA
С	Butch Coker	So.	18	18	.270
1В	Fred DeBerry	So.	9	9	.167
	Larry Wilson	Jr.	9	9	.282
2B	Bob Hubbard	So.	16	16	.157
SS	Bud Spiers	Jr.	18	18	.233
3B	Larry Bagwell	So.	18	18	.257
LF	Don Shealy	Sr.	12	12	.313
CF	Doug Hoffman	So.	18	18	.150
RF	Carol Brown	Sr.	10	10	.237

Pos.	Starter	CI.	S	W-L	ERA
Р	Harold Stowe	So.	7	3-5	3.58
Р	Don Shealy	Sr.	5	2-3	4.44
Р	Leon McDonald	So.	3	1-2	5.40
Р	Sam Gambrell	Sr.	3	0-2	5.63

1958 (22-8 OVERALL, 11-3 ACC)

1 03.	Starter	CI.	3	P3	DA
С	Butch Coker	Jr.	30	30	.264
1B	Fred DeBerry	Jr.	30	30	.319
2B	Zack Burnette	So.	28	28	.239
SS	Bud Spiers	Sr.	30	30	.323
3B	Larry Bagwell	Jr.	30	29	.287
LF	Larry Wilson	Sr.	30	28	.230
CF	Doug Hoffman	Jr.	30	30	.237
RF	Bailey Hendley	So.	22	21	.333

Pos.	Starter	CI.	S	W-L	ERA
Р	Harold Stowe	Jr.	15	14-4	2.34
Р	Ed Lakey	So.	8	6-2	4.12
Р	Bailey Hendley	So.	6	2-1	4.58

1959 (24-8 OVERALL, 9-5 ACC)

Pos.	Starter	CI.	S	PS	BA
С	Butch Coker	Sr.	22	22	.247
1B	Fred DeBerry	Sr.	31	31	.287
2B	Zack Burnette	Jr.	30	30	.232
SS	Larry Bagwell	Sr.	32	32	.250
3B	Dick Suggs	So.	23	19	.205
LF	Ty Cline	So.	23	21	.326
CF	Doug Hoffman	Sr.	32	32	.314
RF	Bailey Hendley	Jr.	20	14	.309

POS.	Starter	CI.	5	W-L	EKA
Р	Harold Stowe	Sr.	9	7-4	1.57
Р	Ty Cline	So.	8	5-1	3.12
Р	Bailey Hendley	Jr.	7	5-1	2.12

1960 (11-10-1 OVERALL, 7-6 ACC)

Pos.	Starter	CI.	S	PS	BA
С	Dave Lynn	Jr.	22	21	.360
1B	Sam Poe	Jr.	9	9	.367
2B	Toby Bradshaw	So.	22	22	.304
SS	Zack Burnette	Sr.	22	22	.250
3B	Choppy Patterson	So.	13	12	.255
LF	Bailey Hendley	Sr.	20	9	.364
CF	Ty Cline	Jr.	22	20	.348
RF	Lanny Ryan	So.	14	13	.340

os.	Starter	CI.	S	W-L	ERA
)	Dave Sprouse	Jr.	7	2-6	4.30
>	Bailey Hendley	Sr.	6	4-1	5.62
)	Jimmy Roller	Jr.	5	5-1	2.76

1961 (12-11 OVERALL, 6-8 ACC)

Pos.	Starter	CI.	S	PS	B/
С	Dave Lynn	Sr.	21	20	.333
1B	Jack Verone	Jr.	13	6	.345
2B	Pete Ayoub	So.	23	17	.349
SS	Elmo Lam	So.	22	22	.319
3B	Harold Pavilack	Jr.	17	13	.262
LF	Nicky Lomax	So.	15	8	.286
CF	Art Ricketts	So.	14	7	.246
RF	Joey Taylor	So.	16	11	.302

Pos.	Starter	CI.	S	W-L	ER/
Р	Damon Vincent	So.	10	5-3	5.28
Р	Gene Harbeson	So.	8	3-4	3.31
Р	Jimmy Roller	Sr.	3	1-3	4.86

1962 (17-8 OVERALL, 8-6 ACC)

_			-, -		,
Pos.	Starter	CI.	S	PS	BA
С	Gene Harbeson	Jr.	25	25	.266
1B	Buddy Nixon	So.	25	25	.326
2B	Pete Ayoub	Jr.	21	21	.303
SS	Elmo Lam	Jr.	25	25	.280
3B	Dave Ellisor	Jr.	21	21	.283
LF	Nicky Lomax	Jr.	23	22	.292
CF	Johnny Jones	Jr.	22	22	.439
RF	Joey Taylor	Jr.	17	17	.406
Pos.	Starter	CI.	S	W-L	ERA
Р	Tommy Lyon	Jr.	9	7-1	3.62
Р	Dave Olson	Sr.	9	4-5	5.57

1963 (15-11 OVERALL, 9-5 ACC)

5 3-2 4 68

P Damon Vincent

Pos.	Starter	CI.	S	PS	BA
С	Gene Harbeson	Sr.	25	25	.236
1B	Stan Ayers	Jr.	20	15	.288
2B	Pete Ayoub	Sr.	25	25	.304
SS	Elmo Lam	Sr.	25	25	.291
3B	Dave Ellisor	Sr.	25	24	.306
LF	Nicky Lomax	Sr.	22	22	.282
CF	Johnny Jones	Sr.	25	25	.330
RF	Mike Bohonak	Jr.	20	20	.349

Pos.	Starter	CI.	S	W-L	ERA
Р	Damon Vincent	Sr.	6	2-1	4.26
Р	Dale Smith	So.	5	3-2	5.30
Р	Tommy Lyon	Sr.	4	2-4	3.76
Р	Tommy Chapman	So.	4	2-2	5.08
Ρ	David Wrenn	So.	4	2-1	6.18

1964 (13-13 OVERALL, 6-7 ACC)

POS.	Starter	CI.	3	P3	DA
С	Stan Ayers	Sr.	22	22	.316
1B	Buddy Nixon	Jr.	26	26	.303
2B	Ben Marsella	Sr.	26	17	.282
SS	Jack McCall	So.	26	26	.253
3B	Ronnie Moore	So.	18	14	.171
LF	Tommy Pack	So.	22	12	.303
CF	George Sutton	So.	23	14	.315
RF	Mike Bohonak	Sr.	11	10	.238

Pos.	Starter	CI.	S	W-L	ERA
Р	Tommy Chapman	Jr.	11	6-3	3.53
Р	Greg Casey	Jr.	7	5-3	5.37
Р	Dale Smith	Jr.	5	2-3	2.83

1965 (18-10-2 OVERALL, 9-5 ACC) Pos. Starter CI. S PS BA

Eddie Barbary	So.	30	30	.239
Ellis Dantzler	Jr.	27	27	.305
Tony Jackson	Sr.	28	27	.238
Jack McCall	Jr.	29	26	.358
Ronnie Moore	Jr.	18	18	.258
	Ellis Dantzler Tony Jackson Jack McCall	Ellis Dantzler Jr. Tony Jackson Sr. Jack McCall Jr.	Ellis Dantzler Jr. 27 Tony Jackson Sr. 28 Jack McCall Jr. 29	Ellis Dantzler Jr. 27 27 Tony Jackson Sr. 28 27 Jack McCall Jr. 29 26

106

-BY-YEAR STARTING LINEUPS

					H
LF	Lawton Cowart	Jr.	26	15	.260
CF	George Sutton	Jr.	29	16	.215
	Rusty Adkins	So.	30	16	.444
D	Charles	01		147.1	- D
Pos. P	Starter Tommy Chapman			W-L 4-2	1 80
	Bill Parmer			5-1	
<u>-</u> P		So.			
	66 (20-7-2 OVE Starter		L L, 9 S		CC.
	Eddie Barbary	Jr.			.310
1B	Ellis Dantzler	Sr.	24	20	.380
	Rusty Adkins	Jr.	29	25	.364
	Jack McCall	Sr.	29	29	.333
3B	Lawton Cowart	Sr.	29	29	.32
LF_	George Sutton Tommy Pack	Sr.	29	29	.31
CF	Tommy Pack			18	
KF	Keith Waters	S0.	26	15	.333
	Starter			W-L	
	Bill Parmer			4-1	
<u>P</u>	Charlie Watson	Jr.			
Р	Kenny Waldrop	So.	3	0-0	7.04
	67 (29-9 OVER	ALL	., 11	-2 A	CC)
	Starter Fallin Darkers			PS	
о 1 Р	Eddie Barbary Ron Zupa		38	38	.29
	Rusty Adkins	Sr	38	36	.336
	Garry Helms	Sr.	27	26	
	Mike McCall	So.	36	26 34	.23
LF	Buster Smith	So.	37	19	.243
	Keith Waters	Jr.	34	31	.206
RF	Howard Sharman	Sr.	22	21	.20
Pos.	Starter	CI.	s	W-L	ER/
Р		Sr.		9-1	
Р	Charlie Watson		7	5-2	2.43
Р	Laval Johnson	So.	6	3-2	2.23
19	68 (27-14 OVEI	RALI	L , 1 :	1-7 <i>F</i>	CC
	Starter	CI.	S	PS	B
	Steve Kuester	So.	28	27	
	Ron Zupa	Sr.	40	40	.234
	Buster Smith Randy Bray	Jr.	38	39 30	.23
	Don Russell	Fr	37	29	26
	Jerry Eskew			18	
CF	Keith Waters		37		
	Johnny Johnson	So.	27	22	.15
Pos.	Starter	CI.	s	W-L	ER
Pos. P	Starter Tom Hudgins	CI. Fr.	S	W-L	
Pos. P P	Tom Hudgins Nelson Gibson				3.74
Р	Tom Hudgins	Fr.	10	6-4	3.74 2.18
P P P	Tom Hudgins Nelson Gibson	Fr. Sr. Sr.	10 8 8	6-4 7-1 5-1	3.74 2.18 2.11
P P P 19 Pos.	Tom Hudgins Nelson Gibson Bill James 69 (27-17-2 OVER	Fr. Sr. Sr. RALL CI.	10 8 8 ., 12 S	6-4 7-1 5-1 8-1 PS	3.74 2.18 2.11 ACC
P P P 19 Pos.	Tom Hudgins Nelson Gibson Bill James 69 (27-17-2 OVER Starter Steve Kuester	Fr. Sr. Sr. RALL CI. Jr.	10 8 8 ., 12 5 22	6-4 7-1 5-1 8-1 PS 22	3.74 2.18 2.11 ACC B/
P P P 19 Pos. C	Tom Hudgins Nelson Gibson Bill James 69 (27-17-2 OVEF Starter Steve Kuester Eddie Holland	Fr. Sr. Sr. RALL CI. Jr. Jr.	10 8 8 ., 12 s 22 32	6-4 7-1 5-1 -8-1 PS 22 16	3.74 2.18 2.11 ACC B/ .181 .303
P P P 19 Pos. C 1B 2B	Tom Hudgins Nelson Gibson Bill James 69 (27-17-2 OVER Starter Steve Kuester Eddie Holland Mike Ward	Fr. Sr. Sr. RALL CI. Jr. Jr. Fr.	10 8 8 12 S 22 32 26	6-4 7-1 5-1 -8-1 PS 22 16 26	3.74 2.18 2.1 ACC B/ .18 .303 .234
P P Pos. C 1B 2B SS	Tom Hudgins Nelson Gibson Bill James 69 (27-17-2 OVEI Starter Steve Kuester Eddie Holland Mike Ward Randy Bray	Fr. Sr. Sr. RALL CI. Jr. Jr. Fr. Jr.	10 8 8 ., 12 5 22 32 26 41	6-4 7-1 5-1 -8-1 PS 22 16 26 41	3.74 2.18 2.11 ACC B/ .18: .303 .234 .293
P P P 19 Pos. C 1B 2B SS 3B	Tom Hudgins Nelson Gibson Bill James 69 (27-17-2 OVER Starter Steve Kuester Eddie Holland Mike Ward Randy Bray Don Russell	Fr. Sr. Sr. RALL CI. Jr. Jr. Fr. Jr. So.	10 8 8 12 5 22 32 26 41 46	6-4 7-1 5-1 -8-1 PS 22 16 26 41 46	3.74 2.18 2.1 303 .303 .234 .293
P P P 19 Pos. C 1B 2B SS 3B	Tom Hudgins Nelson Gibson Bill James 69 (27-17-2 OVER Starter Steve Kuester Eddie Holland Mike Ward Randy Bray Don Russell Craig White	Fr. Sr. Sr. RALL CI. Jr. Jr. Fr. Jr.	10 8 8 ., 12 5 22 32 26 41	6-4 7-1 5-1 -8-1 PS 22 16 26 41	3.74 2.11 2.11 ACC B/ .18 .303 .234 .293 .289
P P P P P P P P P P P P P P P P P P P	Tom Hudgins Nelson Gibson Bill James 69 (27-17-2 OVER Starter Steve Kuester Eddie Holland Mike Ward Randy Bray Don Russell	Fr. Sr. Sr. RALL CI. Jr. Jr. Fr. Jr. So. Fr.	10 8 8 8 -, 12 5 22 32 26 41 46 40	6-4 7-1 5-1 PS 22 16 26 41 46 19	3.74 2.18 2.1 3.00 .18 .300 .234 .290 .289 .320 .266
P P P P P P P P P P P P P P P P P P P	Tom Hudgins Nelson Gibson Bill James 69 (27-17-2 OVEI Starter Steve Kuester Eddie Holland Mike Ward Randy Bray Don Russell Craig White Johnny Severs Rick Young	Fr. Sr. Sr. RALL CI. Jr. Fr. Jr. So. Fr. Fr. Fr.	10 8 8 8 12 22 32 26 41 46 40 34 23	6-4 7-1 5-1 -8-1 PS 22 16 26 41 46 19 33	3.74 2.11 2.11 3.00 2.23 2.29 2.28 3.20 2.28 3.20 2.28
P P P P P P P P P P P P P P P P P P P	Tom Hudgins Nelson Gibson Bill James 69 (27-17-2 OVER Starter Steve Kuester Eddie Holland Mike Ward Randy Bray Don Russell Craig White Johnny Severs Rick Young Starter Rusty Gerhardt	Fr. Sr. Sr. Sr. Sr. Sr. Sr. Sr. Sr. Sr. S	10 8 8 7, 12 22 32 26 41 46 40 34 23 S	6-4 7-1 5-1 -8-1 PS 22 16 26 41 46 19 33 17 W-L 7-3	3.74 2.18 2.11 3.30 3.23 4.29 3.28 3.20 2.284 ERA 3.46
P P P P P P P P P P P P P P P P P P P	Tom Hudgins Nelson Gibson Bill James 69 (27-17-2 OVEI Starter Steve Kuester Eddie Holland Mike Ward Randy Bray Don Russell Craig White Johnny Severs Rick Young Starter Rusty Gerhardt Dave Van Volkenburg	Fr. Sr. Sr. Sr. Sr. Sr. Sr. Sr. Sr. Sr. S	10 8 8 8 22 32 26 41 46 40 34 23 S	6-4 7-1 5-1 8-1 I PS 22 16 26 41 46 19 33 17 W-L 7-3 9-4	3.7 ² 2.18 2.11 2.11 3.30 3.23 4.293 3.21 2.262 2.284 ERA 4.00
P P P P P P P P P P P P P P P P P P P	Tom Hudgins Nelson Gibson Bill James 69 (27-17-2 OVER Starter Steve Kuester Eddie Holland Mike Ward Randy Bray Don Russell Craig White Johnny Severs Rick Young Starter Rusty Gerhardt	Fr. Sr. Sr. Sr. Sr. Sr. Sr. Sr. Sr. Sr. S	10 8 8 7, 12 22 32 26 41 46 40 34 23 S	6-4 7-1 5-1 -8-1 PS 22 16 26 41 46 19 33 17 W-L 7-3	3.74 2.11 2.11 3.00 .23 .29 .28 .32 .26 .28 ER/ 3.44 4.00
P P P P P P P P P P P P P P P P P P P	Tom Hudgins Nelson Gibson Bill James 69 (27-17-2 OVEI Starter Steve Kuester Eddie Holland Mike Ward Randy Bray Don Russell Craig White Johnny Severs Rick Young Starter Rusty Gerhardt Dave Van Volkenburg	Fr. Sr. Sr. Sr. Sr. Sr. Sr. Sr. Sr. Sr. S	10 8 8 8 22 32 26 41 46 40 34 23 \$ \$ \$ \$ \$ \$ \$ \$ \$ \$ \$ \$ \$ \$ \$ \$ \$ \$	6-4 7-1 5-1 8-1 <i>I</i> PS 22 16 26 41 46 19 33 17 W-L 7-3 9-4 3-2	3.74 2.11 2.11 3.00 2.23 2.26 3.22 2.26 3.44 4.00 3.40
P P P P P P P P P P P P P P P P P P P	Tom Hudgins Nelson Gibson Bill James 69 (27-17-2 OVEI Starter Steve Kuester Eddie Holland Mike Ward Randy Bray Don Russell Craig White Johnny Severs Rick Young Starter Rusty Gerhardt Dave Van Volkenburg Tom Hudgins 70 (32-16 OVEI Starter	Fr. Sr. Sr. Sr. Jr. Jr. So. Fr. Fr. Fr. So. Fr. So. Fr. So. Fr. Cl. Fr. So.	10 8 8 8 22 32 26 41 46 40 34 23 \$ \$ \$ \$ \$ \$ \$ \$ \$ \$ \$ \$ \$ \$ \$ \$ \$ \$	6-4 7-1 5-1 8-1 PS 22 16 26 41 46 19 33 17 W-L 7-3 9-4 3-2 4-7 PS	3.74 2.11 2.11 3.00 2.23 2.28 3.22 2.26 2.28 4.00 3.44 4.00 3.44 CC B.
P P P P P P P P P P P P P P P P P P P	Tom Hudgins Nelson Gibson Bill James 69 (27-17-2 OVEI Starter Steve Kuester Eddie Holland Mike Ward Randy Bray Don Russell Craig White Johnny Severs Rick Young Starter Rusty Gerhardt Dave Van Volkenburg Tom Hudgins 70 (32-16 OVEI Starter Eddie Holland	Fr. Sr. Sr. Sr. Sr. Sr. Sr. Sr. Sr. Sr. S	10 8 8 22 32 26 41 46 40 34 23 5 15 14 5	6-4 7-1 5-1 8-1 1 PS 22 16 26 41 46 19 33 17 W-L 7-3 9-4 3-2 22	3.74 2.11 2.11 3.03 3.23 3.23 3.29 3.29 3.29 3.29 3.20 3.20 3.40 4.00 3.40 8.40 8.40 8.40 8.40 8.40 8.40 8.40 8
P P P P P P P P P P P P P P P P P P P	Tom Hudgins Nelson Gibson Bill James 69 (27-17-2 OVEI Starter Steve Kuester Eddie Holland Mike Ward Randy Bray Don Russell Craig White Johnny Severs Rick Young Starter Rusty Gerhardt Dave Van Volkenburg Tom Hudgins 70 (32-16 OVEI Starter Eddie Holland Eddie Dixon	Fr. Sr. Sr. Sr. Sr. Sr. Sr. Sr. Sr. Sr. S	10 8 8 22 32 26 41 46 40 34 23 \$ \$ \$ \$ \$ \$ \$ \$ \$ \$ \$ \$ \$	6-4 7-1 5-1 8-1 / PS 22 16 26 41 46 19 33 17 W-L 7-3 9-4 3-2 22 25	3.74 2.11 2.11 3.03 3.23 3.23 3.29 3.29 3.29 3.29 3.20 3.40 4.00 3.40 4.00 3.40 4.00 3.40 4.00 5.26 6.26 6.26 6.26
P P P P P P P P P P P P P P P P P P P	Tom Hudgins Nelson Gibson Bill James 69 (27-17-2 OVEI Starter Steve Kuester Eddie Holland Mike Ward Randy Bray Don Russell Craig White Johnny Severs Rick Young Starter Rusty Gerhardt Dave Van Volkenburg Tom Hudgins 70 (32-16 OVEI Starter Eddie Holland Eddie Dixon Bill Prophet	Fr. Sr. Sr. Sr. Sr. Sr. Sr. Sr. Sr. Sr. S	10 8 8 22 32 26 41 46 40 34 23 5 15 14 5 L, 14 s	6-4 7-1 5-1 8-1 1 PS 22 16 26 41 46 19 33 17 W-L 7-3 9-4 3-2 4-7 1 PS 22 25 31	3.74 2.18 3.30 .23 .29 .26 .28 4.00 3.44 4.00 3.44 4.00 3.44 4.00 3.44 4.00 3.44 4.00 3.44 4.00 3.44
P P P P P P P P P P P P P P P P P P P	Tom Hudgins Nelson Gibson Bill James 69 (27-17-2 OVEI Starter Steve Kuester Eddie Holland Mike Ward Randy Bray Don Russell Craig White Johnny Severs Rick Young Starter Rusty Gerhardt Dave Van Volkenburg Tom Hudgins 70 (32-16 OVEI Starter Eddie Holland Eddie Dixon Bill Prophet Randy Bray	Fr. Sr. Sr. Sr. Sr. Sr. Sr. Sr. Sr. Sr. S	10 8 8 22 32 26 41 46 40 34 23 \$ \$ \$ \$ \$ \$ \$ \$ \$ \$ \$ \$ \$	6-4 7-1 5-1 8-1 1 PS 22 16 26 41 46 19 33 17 W-L 7-3 9-4 3-2 22 25 31 21	3.74 2.11 2.11 2.11 2.11 2.11 2.11 2.11 2.1
P P P P P P P P P P P P P P P P P P P	Tom Hudgins Nelson Gibson Bill James 69 (27-17-2 OVEI Starter Steve Kuester Eddie Holland Mike Ward Randy Bray Don Russell Craig White Johnny Severs Rick Young Starter Rusty Gerhardt Dave Van Volkenburg Tom Hudgins 70 (32-16 OVEI Starter Eddie Holland Eddie Dixon Bill Prophet Randy Bray Don Russell	Fr. Sr. Sr. Sr. Jr. So. Er. Fr. So. Sr. Sr. Sr. Sr. Sr. Sr. Sr. Sr. Sr. Sr	10 8 8 22 32 26 41 46 40 34 23 \$ \$ \$ \$ \$ \$ \$ \$ \$ \$ \$ \$ \$	6-4 7-1 5-1 8-1 1 PS 22 16 26 41 46 19 33 17 W-L 7-3 9-4 3-2 4-7 1 PS 22 25 31	3.74 2.11 2.11 2.11 2.11 2.11 2.11 2.11 2.1
P P P P P P P P P P P P P P P P P P P	Tom Hudgins Nelson Gibson Bill James 69 (27-17-2 OVEI Starter Steve Kuester Eddie Holland Mike Ward Randy Bray Don Russell Craig White Johnny Severs Rick Young Starter Rusty Gerhardt Dave Van Volkenburg Tom Hudgins 70 (32-16 OVEI Starter Eddie Holland Eddie Dixon Bill Prophet Randy Bray Don Russell Craig White	Fr. Sr. Sr. Sr. Sr. Sr. Sr. Sr. Sr. Sr. S	10 8 8 22 32 26 41 46 40 34 23 \$ \$ \$ \$ \$ \$ \$ \$ \$ \$ \$ \$ \$	6-4 7-1 5-1 8-1 / Ps 22 16 26 41 46 19 33 17 W-L 7-3 9-4 3-2 25 25 31 21 42	3.74 2.11 2.11 2.11 3.00 3.23 3.22 3.26 3.24 4.00 3.44 4.00 3.44 4.00 3.44 4.00 3.44 4.26 3.26 3.26 3.26 3.26 3.26 3.26 3.26 3
P P P P P P P P P P P P P P P P P P P	Tom Hudgins Nelson Gibson Bill James 69 (27-17-2 OVEI Starter Steve Kuester Eddie Holland Mike Ward Randy Bray Don Russell Craig White Johnny Severs Rick Young Starter Rusty Gerhardt Dave Van Volkenburg Tom Hudgins 70 (32-16 OVEI Starter Eddie Holland Eddie Dixon Bill Prophet Randy Bray Don Russell	Fr. Sr. Sr. Sr. Jr. So. CI. Sr. So. Sr. Sr. Sr. Sr. Jr. So. Sr. Sr. Sr. Sr. Sr. Sr. Sr. Sr. Sr. Sr	10 8 8 22 26 41 46 40 34 23 \$ \$ \$ \$ \$ \$ \$ \$ \$ \$ \$ \$ \$	6-4 7-1 5-1 8-1 A PS 22 16 41 46 19 33 17 W-L 7-3 9-4 3-2 22 25 31 21 42 39	3.74 2.18 2.11 2.11 2.11 2.11 2.11 2.11 2.11
P P P P P P P P P P P P P P P P P P P	Tom Hudgins Nelson Gibson Bill James 69 (27-17-2 OVEI Starter Steve Kuester Eddie Holland Mike Ward Randy Bray Don Russell Craig White Johnny Severs Rick Young Starter Rusty Gerhardt Dave Van Volkenburg Tom Hudgins 70 (32-16 OVEI Starter Eddie Holland Eddie Dixon Bill Prophet Randy Bray Don Russell Craig White Johnny Severs Calvin Weeks	Fr. Sr. Sr. Sr. Sr. Sr. Sr. Sr. Sr. Sr. S	10 8 8 8 22 32 26 41 46 40 34 23 5 15 11 25 31 36 42 40 37	6-4 7-1 5-1 8-1 1 PS 22 16 26 41 46 19 33 17 W-L 7-3 9-4 3-2 25 31 21 42 39 24 18	3.74 2.18 3.03 3.23 3.29 3.26 3.28 4.00 3.44 4.00 3.40 4.00 3.40 4.00 3.40 4.00 5.26 5.26 5.26 5.26 5.20 5.26 5.20
P P P P P P P P P P P P P P P P P P P	Tom Hudgins Nelson Gibson Bill James 69 (27-17-2 OVEI Starter Steve Kuester Eddie Holland Mike Ward Randy Bray Don Russell Craig White Johnny Severs Rick Young Starter Rusty Gerhardt Dave Van Volkenburg Tom Hudgins 70 (32-16 OVEI Starter Eddie Holland Eddie Dixon Bill Prophet Randy Bray Don Russell Craig White Johnny Severs Calvin Weeks	Fr. Sr. Sr. Sr. Sr. Sr. Sr. Sr. Sr. Sr. S	10 8 8 22 26 41 46 34 23 \$ \$ \$ \$ \$ \$ \$ \$ \$ \$ \$ \$ \$ \$ \$ \$ \$ \$	6-4 7-1 5-1 8-1 A PS 22 16 26 41 46 19 33 17 W-L 7-3 9-4 3-2 25 31 21 42 39 24	3.74 2.18 3.30 .23 .29 .26 .26 .26 .31 .26 .26 .26 .26 .26 .26 .26 .26 .26 .26
P P P P P P P P P P P P P P P P P P P	Tom Hudgins Nelson Gibson Bill James 69 (27-17-2 OVEI Starter Steve Kuester Eddie Holland Mike Ward Randy Bray Don Russell Craig White Johnny Severs Rick Young Starter Rusty Gerhardt Dave Van Volkenburg Tom Hudgins 70 (32-16 OVEI Starter Eddie Holland Eddie Dixon Bill Prophet Randy Bray Don Russell Craig White Johnny Severs Calvin Weeks	Fr. Sr. Sr. Sr. Sr. Sr. Sr. Sr. Sr. Sr. S	10 8 8 8 22 32 26 41 46 40 34 23 \$ \$ \$ \$ \$ \$ \$ \$ \$ \$ \$ \$ \$ \$ \$ \$ \$ \$	6-4 7-1 5-1 8-1 / PS 22 16 26 41 46 19 33 37 W-L 7-3 9-4 3-2 25 31 21 42 39 24 18 W-L	2.18 2.11 3.03 2.24 2.29 3.22 2.262 2.284 4.00 3.40
P P P P P P P P P P P P P P P P P P P	Tom Hudgins Nelson Gibson Bill James 69 (27-17-2 OVEI Starter Steve Kuester Eddie Holland Mike Ward Randy Bray Don Russell Craig White Johnny Severs Rick Young Starter Rusty Gerhardt Dave Van Volkenburg Tom Hudgins 70 (32-16 OVEI Starter Eddie Holland Eddie Dixon Bill Prophet Randy Bray Don Russell Craig White Johnny Severs Calvin Weeks Starter Rusty Gerhardt	Fr. Sr. Sr. Sr. Sr. Sr. Sr. Sr. Sr. Sr. S	10 8 8 8 22 32 26 40 34 23 5 15 14 5 5 14 5 8 31 25 31 25 36 40 40 40 40 40 40 40 40 40 40 40 40 40	6-4 7-1 5-1 8-1 1 PS 22 16 40 41 46 19 33 17 W-L 7-3 3-2 25 31 21 42 39 24 18 W-L 9-4	3.74 2.18 3.00 .23 .29 .286 .286 4.00 3.44 4.00 8.266 .266 .266 .21 .286 .226 .226 .226 .226 .226 .226 .226

19 Pos.	71 (27-14 OVEF Starter	RALI CI.	L, 1 ()-4 <i>F</i> PS	ACC B
C	Lin Hamilton	Fr.	23	23	.17
1B	Dave Van Volkenburg	Jr.	24	19	.25
	Richard Haynes	Fr.	31	29	.24
	Calvin Weeks	Jr.	41	38	.263
	Bill Prophet	So.	41	36	.248
LF	Craig White	Jr.	31	31	.380
CF	Johnny Severs	Jr.	41	41	.30
RF	Pete Hendricks	So.	25	16	.302
Pos.	Starter	CI.	s	W-L	ER
P	Rusty Gerhardt	Jr.	14	11-3	2.1
Р	Dave Van Volkenburg	Jr.	10	5-5	2.6
P	Jeff Bradford	Fr.	6	2-0	3.0
19	972 (19-15 OVE	RAL	.L, 6	-7 A	(CC
Pos.		CI.	S	PS	B
С	Lin Hamilton	So.	32	32	.318
1B	Dave Van Volkenburg	Sr.	27	27	.21
	Kenny Bagwell	So.	33	33	.296
	Richard Haynes	So.	32	30	.312
	Bill Prophet	Jr.	21	21	.203
LF	Smiley Sanders	So.	26	12	.268
CF	Charlie Ing	Fr.	32	25	.25
RF	Calvin Weeks	Sr.	32	23	.27
Pos.	Starter	CI.	s	W-L	ER
Р	Rusty Gerhardt	Sr.	12	7-4	2.22
P	Lindsay Graham	Jr.	11	6-3	2.76
P	Jeff Bradford	So.	5	2-1	3.13
19	73 (24-16 OVEF	RAL	L. 10)-2 <i>[</i>	ACC
Pos.		CI.	s	PS	В
С	Lin Hamilton	Jr.	34	26	.29
1B	Tony Eckerl	So.	23	8	17
		00.			.176
	Richard Haynes	Jr.	35	35	.27
2B	Richard Haynes	Jr.		35	.27
2B SS			35		
2B SS 3B	Richard Haynes John Adeimy Pat Fitzsimmons	Jr. Sr.	35 34	35 27 21	.27
2B SS 3B LF	Richard Haynes John Adeimy Pat Fitzsimmons Craig White	Jr. Sr. So. Sr.	35 34 31 32	35 27 21 30	.275 .298 .276
2B SS 3B LF CF	Richard Haynes John Adeimy Pat Fitzsimmons	Jr. Sr. So.	35 34 31	35 27 21	.27
SS 3B LF CF RF	Richard Haynes John Adeimy Pat Fitzsimmons Craig White Smiley Sanders	Jr. Sr. So. Sr. Jr.	35 34 31 32 36	35 27 21 30 24	.275 .298 .276 .336
SS 3B LF CF RF	Richard Haynes John Adeimy Pat Fitzsimmons Craig White Smiley Sanders Mike Pulaski	Jr. Sr. So. Sr. Jr.	35 34 31 32 36 34	35 27 21 30 24 18	.27! .298 .276 .336 .260
2B SS 3B LF CF RF	Richard Haynes John Adeimy Pat Fitzsimmons Craig White Smiley Sanders Mike Pulaski Starter	Jr. Sr. So. Sr. Jr. Jr.	35 34 31 32 36 34 \$	35 27 21 30 24 18 W-L	.275 .298 .276 .336 .260
2B SS 3B LF CF RF Pos.	Richard Haynes John Adeimy Pat Fitzsimmons Craig White Smiley Sanders Mike Pulaski Starter Steve Cline	Jr. Sr. So. Sr. Jr. Jr. CI.	35 34 31 32 36 34 S 9	35 27 21 30 24 18 W-L 7-1	.279 .298 .276 .336 .266 .248
2B SS 3B LF CF RF Pos.	Richard Haynes John Adeimy Pat Fitzsimmons Craig White Smiley Sanders Mike Pulaski Starter Steve Cline Lindsay Graham	Jr. So. Sr. Jr. Jr. CI. Jr. Sr. Sr.	35 34 31 32 36 34 s 9 8	35 27 21 30 24 18 W-L 7-1 6-2 1-3	.27! .298 .276 .336 .260 .248 ER / 2.12 2.33
2B SS 3B LF CF RF Pos.	Richard Haynes John Adeimy Pat Fitzsimmons Craig White Smiley Sanders Mike Pulaski Starter Steve Cline Lindsay Graham Mark Adams 74 (23-15 OVER Starter	Jr. Sr. So. Sr. Jr. Jr. Sr. Sr. Sr. Sr. Sr.	35 34 31 32 36 34 S 9 8 7 L, 1 (35 27 21 30 24 18 W-L 7-1 6-2 1-3 PS	.27! .298 .276 .336 .266 .248 ERA 2.12 2.33
2B SS 3B LF CF RF Pos. P	Richard Haynes John Adeimy Pat Fitzsimmons Craig White Smiley Sanders Mike Pulaski Starter Steve Cline Lindsay Graham Mark Adams 74 (23-15 OVEF Starter Lin Hamilton	Jr. Sr. So. Jr. Jr. Jr. Sr. Sr. Sr. Sr. Sr. Sr. Sr.	35 34 31 32 36 34 S 9 8 7 L, 10 S	35 27 21 30 24 18 W-L 7-1 6-2 1-3)-1 / PS	.27! .298 .276 .336 .266 .248 ER/ 2.11 2.31 6.06
2B SS 3B LF CF RF Pos. P	Richard Haynes John Adeimy Pat Fitzsimmons Craig White Smiley Sanders Mike Pulaski Starter Steve Cline Lindsay Graham Mark Adams P4 (23-15 OVEF Starter Lin Hamilton Tony Eckerl	Jr. So. Sr. Jr. Jr. Sr. Sr. Sr. Jr. Jr. Sr. Sr. Sr. Jr. Sr. Sr. Jr. Sr.	35 34 31 32 36 34 S 9 8 7 L, 10 S 35 20	35 27 21 30 24 18 W-L 7-1 6-2 1-3 PS 33 11	.279 .299 .270 .336 .260 .248 ERA 2.11 2.33 6.06
2B SS 3B LF CF RF Pos. P	Richard Haynes John Adeimy Pat Fitzsimmons Craig White Smiley Sanders Mike Pulaski Starter Steve Cline Lindsay Graham Mark Adams 774 (23-15 OVEF Starter Lin Hamilton Tony Eckerl Richard Haynes	Jr. So. Sr. Jr. Jr. Sr. Sr. Sr. Sr. Sr. Sr. Sr. Sr. Sr. Jr. Sr. Sr.	35 34 31 32 36 34 \$ \$ 9 8 7 L, 1(\$ \$ 20 35	35 27 21 30 24 18 W-L 7-1 6-2 1-3)-1 / PS 33 11 32	.279 .298 .270 .336 .266 .248 2.11 2.33 6.00 BJ .344 .288
2B SS 3B LF CF RF Pos. P	Richard Haynes John Adeimy Pat Fitzsimmons Craig White Smiley Sanders Mike Pulaski Starter Steve Cline Lindsay Graham Mark Adams P4 (23-15 OVEF Starter Lin Hamilton Tony Eckerl	Jr. So. Sr. Jr. Jr. Sr. Sr. Sr. Jr. Jr. Sr. Sr. Sr. Jr. Sr. Sr. Jr. Sr.	35 34 31 32 36 34 S 9 8 7 L, 10 S 35 20	35 27 21 30 24 18 W-L 7-1 6-2 1-3 PS 33 11	.279 .298 .276 .336 .266 .248 2.12 2.33 6.00 BJ .344 .288 .273 .316
2B SS 3B LF CF RF Pos. P Pos. C 1B 2B SS	Richard Haynes John Adeimy Pat Fitzsimmons Craig White Smiley Sanders Mike Pulaski Starter Steve Cline Lindsay Graham Mark Adams 774 (23-15 OVEF Starter Lin Hamilton Tony Eckerl Richard Haynes	Jr. So. Sr. Jr. Jr. Sr. Sr. Sr. Sr. Sr. Sr. Sr. Sr. Sr. Jr. Sr. Sr.	35 34 31 32 36 34 S 9 8 7 L, 1(S 35 20 35	35 27 21 30 24 18 W-L 7-1 6-2 1-3)-1 / PS 33 11 32	.279 .298 .270 .336 .266 .248 2.11 2.33 6.00 BJ .344 .288
2B SS 3B LF CF RF Pos. P Pos. C 1B 2B SS 3B	Richard Haynes John Adeimy Pat Fitzsimmons Craig White Smiley Sanders Mike Pulaski Starter Steve Cline Lindsay Graham Mark Adams 74 (23-15 OVEF Starter Lin Hamilton Tony Eckerl Richard Haynes Kurt Seibert	Jr. Sr. Sr. Jr. Jr. Sr. Sr. Sr. Sr. Sr. Sr. Sr. Sr. Jr. Sr. Sr. Sr. Sr. Sr. Fr. Fr.	35 34 31 32 36 34 S 9 8 7 7 L, 1 (S 35 20 35 27	35 27 21 30 24 18 W-L 7-1 6-2 1-3 D-1 / PS 33 11 32 23	.279 .298 .276 .336 .266 .248 2.12 2.33 6.00 BJ .344 .288 .273 .316
2B SS 3B LF CF RF Pos. P 1B 2B SS 3B LF	Richard Haynes John Adeimy Pat Fitzsimmons Craig White Smiley Sanders Mike Pulaski Starter Steve Cline Lindsay Graham Mark Adams 74 (23-15 OVER Starter Lin Hamilton Tony Eckerl Richard Haynes Kurt Seibert Pat Fitzsimmons	Jr. Sr. Sr. Jr. Jr. Sr. Jr. Sr. Jr. Sr. Jr. Sr. Jr. Jr.	35 34 31 32 36 34 S 9 8 7 L, 1(S 35 20 35 27 34	35 27 21 30 24 18 W-L 7-1 6-2 1-3 D-1 / PS 33 11 32 23 19	.279 .299 .276 .248 ERA 2.11 2.33 6.00 BACCC BJ .288 .273 .316 .277
2B SS 3B LF CF RF Pos. C 1B 2B SS 3B LF CF	Richard Haynes John Adeimy Pat Fitzsimmons Craig White Smiley Sanders Mike Pulaski Starter Steve Cline Lindsay Graham Mark Adams 74 (23-15 OVEF Starter Lin Hamilton Tony Eckerl Richard Haynes Kurt Seibert Pat Fitzsimmons Charlie Ing	Jr. Sr. Sr. Jr. Jr. Sr. Sr. Sr. Sr. Sr. Sr. Sr. Sr. Jr. Sr. Sr. Jr. Sr. Jr. Sr. Sr. Jr. Jr. Jr. Jr. Jr. Jr. Jr. Sr. Sr. Jr. Jr. Jr. Jr. Jr. Jr. Jr. Sr. Sr. Jr. Jr.	35 34 31 32 36 34 S 9 8 7 7 S 35 20 35 27 34 28	35 27 21 30 24 18 W-L 7-1 6-2 1-3)-1 / PS 33 11 32 23 19	.279 .299 .276 .248 .266 .248 2.11 2.33 6.00 BB .288 .273 .316 .277 .269
2B SS 3B LF CF RF Pos. P Pos. C 1B 2B 2B 2B 2B 2B 2B 2B	Richard Haynes John Adeimy Pat Fitzsimmons Craig White Smiley Sanders Mike Pulaski Starter Steve Cline Lindsay Graham Mark Adams 74 (23-15 OVEF Starter Lin Hamilton Tony Eckerl Richard Haynes Kurt Seibert Pat Fitzsimmons Charlie Ing Smiley Sanders Mike Pulaski	Jr. Sr. Sr. Jr. Jr. Sr. Jr. Sr. Jr. Jr. Sr. Jr. Sr. Sr.	35 34 31 32 36 34 S 9 8 7 7 S 35 20 35 27 34 28 38	35 27 21 30 24 18 W-L 7-1 6-2 1-3)-1 // PS 33 11 32 23 19 14 36	.279 .298 .276 .248 ER/ .212 .233 6.00 B/ .346 .277 .316 .266 .272 .273 .266 .273
2B SS 3B LF CF RF P Pos. C 1B 2B 2B 2B SS 3B LF CF RF	Richard Haynes John Adeimy Pat Fitzsimmons Craig White Smiley Sanders Mike Pulaski Starter Steve Cline Lindsay Graham Mark Adams 74 (23-15 OVEF Starter Lin Hamilton Tony Eckerl Richard Haynes Kurt Seibert Pat Fitzsimmons Charlie Ing Smiley Sanders Mike Pulaski	Jr. Sr. Sr. Jr. Sr. Sr. Sr. Sr. Sr. Sr. Sr. Sr. Sr. Jr. Sr. Sr. Jr. Jr. Sr. Sr.	35 34 31 32 36 34 S 9 8 7 L, 1 (S 35 20 35 27 34 28 38 37	35 27 21 30 24 18 W-L 7-1 6-2 1-3)-1 // PS 33 11 32 23 19 14 36 22	.273 .298 .248 .248 .248 .248 .248 .248 .233 .6.00 .346 .273 .316 .273 .263 .304 .336
2B SS 3B LF CF RF POS. C 1B 2B 2B 2B 1B 2B 1B CF RF POS. C 1B 2B 1B 1B 1B 1B 1B 1B 1B 1B 1B 1	Richard Haynes John Adeimy Pat Fitzsimmons Craig White Smiley Sanders Mike Pulaski Starter Steve Cline Lindsay Graham Mark Adams 774 (23-15 OVEF Starter Lin Hamilton Tony Eckerl Richard Haynes Kurt Seibert Pat Fitzsimmons Charlie Ing Smiley Sanders Mike Pulaski Steve Tucker	Jr. Sr. So. Jr. Jr. Sr. Sr. Sr. Jr. Jr. Sr. Sr. Sr. Sr. Sr. Sr. Sr. Sr. Sr. S	35 34 31 32 36 34 8 8 7 8 8 7 20 35 20 35 27 34 28 38 38 38 38 38 35 20 35 35 35 35 35 35 35 35 35 35	35 27 21 30 24 18 W-L 7-1 6-2 1-3 33 11 32 23 19 14 36 22 4	.279 .299 .276 .248 ER.I. 2.33 6.00 B.J. .286 .277 .265 .283 .300 .330 .277 .266 .283 .300 .330 .277 .266 .286 .287 .277 .277 .266 .288 .300 .277 .277 .277 .277 .277 .277 .277 .2
2B SS 3B LF CF RF Pos. C 1B 2B 2B 2B 2B 2B CF CF CF CF CF CF CF CF CF CF	Richard Haynes John Adeimy Pat Fitzsimmons Craig White Smiley Sanders Mike Pulaski Starter Steve Cline Lindsay Graham Mark Adams 74 (23-15 OVER Starter Lin Hamilton Tony Eckerl Richard Haynes Kurt Seibert Pat Fitzsimmons Charlie Ing Smiley Sanders Mike Pulaski Steve Tucker	Jr. Sr. So. Sr. Jr. Jr. Sr. Sr. Sr. Jr. Sr. Sr. Sr. Sr. Cl. Sr. Jr. Sr. Sr. Sr. Sr. Sr. Sr. Sr. Sr. Sr. S	35 34 31 32 36 34 8 9 8 7 20 35 20 35 27 34 28 38 37 23 8 31 32 36 36 37 37 38 39 39 39 39 39 39 39 39 39 39	35 27 21 30 24 18 W-L 7-1 6-2 1-3 33 11 32 23 19 14 36 22 4 W-L	.279 .299 .276 .248 ER.I. 2.33 6.00 B.J. .286 .277 .265 .283 .300 .330 .277 .266 .283 .300 .330 .277 .266 .283 .300 .277 .277 .266 .286 .277 .277 .277 .277 .277 .277 .277 .27
2B SS 3B LF CF RF Pos. P	Richard Haynes John Adeimy Pat Fitzsimmons Craig White Smiley Sanders Mike Pulaski Starter Steve Cline Lindsay Graham Mark Adams 74 (23-15 OVEF Starter Lin Hamilton Tony Eckerl Richard Haynes Kurt Seibert Pat Fitzsimmons Charlie Ing Smiley Sanders Mike Pulaski Steve Tucker Starter Steve Cline	Jr. Sr. So. Jr. Jr. Sr. Sr. Sr. Jr. Jr. Sr. Sr. Sr. Sr. Sr. Sr. Sr. Sr. Sr. S	35 34 31 32 36 34 8 8 7 8 8 7 20 35 20 35 27 34 28 38 38 38 38 38 35 20 35 35 35 35 35 35 35 35 35 35	35 27 21 30 24 18 W-L 7-1 6-2 1-3)-1 // PS 33 11 32 23 19 14 36 22 4 W-L	.279 .299 .276 .248 ER.I. 2.33 6.00 B.J. .286 .277 .265 .283 .300 .330 .277 .266 .283 .300 .330 .277 .266 .286 .287 .277 .277 .266 .288 .300 .277 .277 .277 .277 .277 .277 .277 .2
2B SS 3B LF CF RF PP 19 2B SS 3B LF CF RF DH	Richard Haynes John Adeimy Pat Fitzsimmons Craig White Smiley Sanders Mike Pulaski Starter Steve Cline Lindsay Graham Mark Adams 74 (23-15 OVEF Starter Lin Hamilton Tony Eckerl Richard Haynes Kurt Seibert Pat Fitzsimmons Charlie Ing Smiley Sanders Mike Pulaski Steve Tucker Starter Steve Cline Jack Murr Chuck Porter	Jr. Sr. So. Sr. Jr. Jr. Sr. Sr. Sr. Sr. Sr. Sr. Sr. Sr. Sr. S	35 34 31 32 36 34 \$ \$ 9 8 8 7 7 \$ 20 35 20 35 27 34 28 38 37 23 8 8 7 27 27 27 27 27 27 27 27 27 27 27 27 2	35 27 21 30 24 18 W-L 6-2 1-3 D-1 / PS 33 11 32 23 19 14 36 22 4 W-L 9-4 4-4	.279 .298 .260 .248 .261 .233 6.00 .248 .273 .314 .275 .336 .275 .336 .275 .276 .286 .236 .236 .248 .275 .276 .276 .276 .276 .276 .276 .276 .276
28 38 3B LF CF RF PP 19 28 38 LF CC 1B 28 38 LF CC 1B 28 38 18 18 18 18 18 18 18 18 18 18 18 18 18	Richard Haynes John Adeimy Pat Fitzsimmons Craig White Smiley Sanders Mike Pulaski Starter Steve Cline Lindsay Graham Mark Adams 174 (23-15 OVEF Starter Lin Hamilton Tony Eckerl Richard Haynes Kurt Seibert Pat Fitzsimmons Charlie Ing Smiley Sanders Mike Pulaski Steve Tucker Starter Steve Cline Jack Murr Chuck Porter 175 (33-10 OVEF	Jr. Sr. So. Sr. Jr. Jr. Sr. Sr. Sr. Sr. Sr. Sr. Sr. Sr. Sr. S	35 34 31 32 36 34 \$ \$ 9 8 8 7 7 \$ 20 35 20 35 27 34 28 38 37 23 8 8 7 27 27 27 27 27 27 27 27 27 27 27 27 2	35 27 21 30 24 18 W-L 6-2 1-3 D-1 / PS 33 11 32 23 19 14 36 22 4 W-L 9-4 4-4	.279 .298 .260 .248 .261 .233 6.00 .248 .273 .314 .275 .336 .275 .336 .275 .276 .286 .236 .236 .248 .275 .276 .276 .276 .276 .276 .276 .276 .276
2B SS 3B LF CF RF Pos. Pos. 2B SS 3B LF CF RF DH	Richard Haynes John Adeimy Pat Fitzsimmons Craig White Smiley Sanders Mike Pulaski Starter Steve Cline Lindsay Graham Mark Adams 174 (23-15 OVEF Starter Lin Hamilton Tony Eckerl Richard Haynes Kurt Seibert Pat Fitzsimmons Charlie Ing Smiley Sanders Mike Pulaski Steve Tucker Starter Steve Cline Jack Murr Chuck Porter	Jr. Sr. So. Sr. Jr. Jr. Sr. Sr. Sr. Sr. Sr. Sr. Sr. Sr. Sr. Jr. Sr. Sr. Jr. Jr. Sr. Sr. Sr. Sr. Sr. Sr. Sr. Sr. Sr. S	35 34 31 32 36 34 8 9 8 7 20 35 20 35 27 34 28 38 37 23 8 11 7	35 27 21 30 24 18 W-L 7-1 6-2 1-3)-1 // PS 33 11 32 23 19 14 36 22 4 W-L 9-4 4-4 4-2	.279 .298 .260 .248 .261 .233 6.00 .248 .273 .314 .275 .266 .233 .346 .275 .316 .275 .266 .275 .276 .276 .276 .276 .276 .276 .276 .276

Pos.	Starter	CI.	Ś	PS	BA
С	Lin Hamilton	Sr.	35	33	.346
1B	Tony Eckerl	Jr.	20	11	.286
2B	Richard Haynes	Sr.	35	32	.273
SS	Kurt Seibert	Fr.	27	23	.316
3B	Pat Fitzsimmons	Jr.	34	19	.277
LF	Charlie Ing	Jr.	28		
CF	Smiley Sanders	Sr.	38	36	.283
RF	Mike Pulaski	Sr.	37	22	.304
DH	Steve Tucker	So.	23	4	.330
Pos.	Starter	CI.	s		ERA
Р	Steve Cline	Sr.	13	9-4	
Р	Jack Murr	Jr.	11	4-4	
Р	Chuck Porter	Fr.	7	4-2	2.58
19	75 (33-10 OVE		L, 10	0-2 <i>F</i>	ACC)
Pos.	Starter	CI.	S	PS	BA
С	Tony Eckerl	Sr.	37	30	
1B	Brett Terrill	So.	37		
2B	Billy Wingo	So.	39	35	.371
SS	Kurt Seibert	So.	43	42	.320
3B	Pat Fitzsimmons	Sr.	39	39	.229
LF		Jr.	40		.285
CF		Jr.	38	37	.421
RF	Mike Mahoney	Jr.			.198
DH	Dave Caldwell	Fr.	32	23	.280
Pos.	Starter	CI.	s	W-L	ERA
Р	Chuck Porter	So.	13	8-4	2.66
Р	Randy Quintrell	So.	11	7-2	1.50
Р	Bob Mahony	Jr.	9	6-1	3.16
19	76 (36-15 OVE	RALI	L, 10	0-2 <i>F</i>	ACC)
Pos.	Starter	CI.	Ś		BA
С	Bill Foley	So.	49	47	.303
1B	Steve Nilsson	So.	38	36	.266
2B	Billy Wingo	Jr.	45	45	.214
SS	Kurt Seibert	Jr.	44	44	.344
3B	Robert Bonnette	Fr.	50	43	.295

LF	Dave Caldwell	So.	50	50	.321			
CF	Steve Tucker	Sr.	48	48	.350			
RF	Greg Belk	Sr.	35	20	.215			
DH	Alan Hoover	So.	30	30	.217			
Pos.	Starter	CI.	s	W-L	ERA			
Р	Chuck Porter	Jr.	14	12-0	2.19			
Р	Ron Musselman	Jr.	14	8-3	2.11			
Р	Randy Quintrell	Jr.	10	5-5	3.79			
1977 (42-10 OVERALL, 9-1 ACC)								
Pos.	Starter	CI.	S	PS	BA			
С	Bill Foley	Jr.	51	41	.315			

19	77 (42-10 OV	ERAL	.L, 9	9-1 A	(CC)
Pos.	Starter	CI.	S	PS	BA
С	Bill Foley	Jr.	51	41	.315
1B	Steve Nilsson	Jr.	51	51	.249
2B	Billy Wingo	Sr.	45	45	.333
SS	Robert Bonnette	So.	52	51	.324
3B	Pete Peltz	Jr.	51	50	.329
LF	Neil Simons	Fr.	50	20	.376
CF	Billy Weems	Fr.	37	27	.340
RF	Dave Caldwell	Jr.	40	9	.284
DH	Bill Schroeder	Fr.	36	17	.272
Pos.	Starter	CI.	S	W-L	ERA
Р	Ron Musselman	Sr.	15	12-2	3.14
Р	Brian Snyder	Fr.	9	4-1	1.19

19	78 (39-14 OV	ERAL	L, 1(0-2 <i>F</i>	ACC)
Pos.	Starter	CI.	Ś	PS	BA
С	Bill Schroeder	So.	43	41	.305
1B	Steve Nilsson	Sr.	48	48	.300
2B	Robbie Allen	Fr.	30	27	.236
SS	Robert Bonnette	Jr.	53	50	.320
3B	Pete Peltz	Sr.	49	46	.337
LF	Neil Simons	So.	51	40	.293
CF	Billy Weems	So.	45	41	.333
RF	Tony Masone	So.	48	42	.328
DH	Alan Hoover	Sr.	27	27	.313
Pos.	Starter	CI.	S	W-L	ERA
Р	Mike Sullivan	So.	13	7-2	3.31
Р	Mike Brown	Fr.	12	9-2	1.84

Tommy Qualters

Randy Quintrell

8 6-0 4.14 8 5-3 4.53

Brian Snyder	So.	12	7-1	4.41					
1979 (40-15 OVERALL, 10-1 ACC)									
tarter	CI.	S	PS	BA					
Bill Schroeder	Jr.	42	30	.318					
reg Guin	Fr.	49	49	.259					
im Teufel	Jr.	52	50	.350					
Robbie Allen	So.	53	53	.297					
Robert Bonnette	Sr.	53	53	.284					
Billy Weems	Jr.	38	36	.246					
	9 (40-15 OVE starter Sill Schroeder Greg Guin Tim Teufel tobbie Allen Robert Bonnette	9 (40-15 OVERALI starter Cl. sill Schroeder Jr. sireg Guin Fr. sim Teufel Jr. stobbie Allen So. stobert Bonnette Sr.	9 (40-15 OVERALL, 10 starter Cl. S Sill Schroeder Jr. 49 im Teufel Jr. 52 tobbie Allen So. 53 tobert Bonnette Sr. 53	9 (40-15 OVERALL, 10-1 A tarter Cl. S PS fill Schroeder Jr. 42 30 fireg Guin Fr. 49 49 firm Teufel Jr. 52 50 flobbie Allen So. 53 53 flobert Bonnette Sr. 53 53					

CF	Neil Simons	Jr.	53	51	.355
RF	Tony Masone	Jr.	54	52	.330
DH	Dave Buffamoyer	Sr.	55	28	.343
Pos.	Starter	CI.	S	W-L	ERA
Pos.	Starter Brian Snyder	CI. Jr.			ERA 3.76
_			14		
Р	Brian Snyder	Jr.	14 13	7-4 10-0	3.76

Pos. Starter	CI.	S	PS	BA
C Dave Lemaster	Fr.	36	36	.315
1B Greg Guin	So.	50	50	.266
2B Tim Teufel	Sr.	46	46	.387
SS Robbie Allen	Jr.	48	48	.251
3B Frank Russ	Fr.	57	36	.327
LF Billy Weems	Sr.	59	58	.328
CF Neil Simons	Sr.	59	59	.317
RF Glenn Gallagher	Fr.	53	41	.287
DH Jimmy Key	Fr.	26	22	.272

1980 (38-21 OVERALL, 6-5 ACC)

	. , ,				
Pos.	Starter	CI.	S	W-L	ERA
Р	Mike Brown	Jr.	15	9-3	3.17
Р	Jimmy Key	Fr.	15	7-5	2.99
Р	Bobby Kenyon	Jr.	12	8-3	3.00

19	81 (34-24 OVE	:RALI	., 10)-4 P	(CC
Pos.	Starter	CI.	S	PS	BA
С	Coe Brier	Fr.	31	17	.252
1B	Greg Guin	Jr.	50	50	.387
2B	Frank Russ	So.	37	32	.276
SS	Scott Powers	Fr.	51	51	.253
3B	Craig Roberson	So.	56	56	.323
LF	Mike Mahoney	Sr.	50	38	.333
CF	Glenn Gallagher	So.	51	26	.308
RF	Bob Paulling	So.	49	26	.303

DH	Jimmy Key	So.	40	29	.317
Pos.	Starter	CI.	s	W-L	ERA
Р	Jimmy Key	So.	15	4-6	5.52
Р	Jeff Gilbert	So.	13	8-3	3.25
Р	Bill Duke	Jr.	13	2-4	5.76

19	82 (37-22 OVE	RAL	L, 10	0-2 <i>F</i>	(CC
Pos.	Starter	CI.	S	PS	BA
С	Coe Brier	So.	33	25	.252
1B	Dave Lemaster	Jr.	43	27	.306
	Jim McCollom	Fr.	53	27	.269
2B	Frank Russ	Jr.	59	58	.278
SS	Bryan Smith	Sr.	49	49	.296
3B	Craig Roberson	Jr.	52	52	.340
LF	Mark Davidson	Jr.	58	49	.336
CF	Ricky Hester	Jr.	51	48	.291
RF	Brooks Shumake	Fr.	39	20	.331
DH	Jimmy Key	Jr.	51	40	.359
Pos.	Starter	CI.	S	W-L	ERA
Р	Jimmy Key	Jr.	16	9-3	2.79
Р	Jeff Gilbert	Jr.	13	9-2	3.41
Р	Donnie Hoover	Jr.	11	6-6	4.66

1983 (30-20-1	OVERA	LL,	6-5	ACC)
Pos. Starter	CI.	S	PS	BA
C Jim McCollom	So.	50	33	.347
1B Bob Paulling	Jr.	48	41	.407
2B Frank Russ	Sr.	44	44	.296
SS Scott Powers	Jr.	43	41	.230
3B Jamie Swanner	Jr.	38	31	.289
LF Billy Davis	Jr.	23	17	.241
CF Dave Lemaster	Sr.	42	34	.232
RF Ricky Hester	Sr.	26	17	.356
Brooke Shumake	So.	48	17	.251
DH Craig Roberson	Sr.	41	21	.304

Pos.	Starter	CI.	S	W-L	ERA
Р	Scott Parrish	So.	12	6-1	3.02
Р	Jeff Gilbert	Sr.	10	4-0	2.25
Р	Lee Wiles	Sr.	10	4-2	4.07

1004 (30 17 OVERALL 12 2 ACC)

	84 (38-17 OVE		•		
Pos.	Starter	CI.	S	PS	BA
С	Steve Williams	Fr.	34	33	.319
1B	Bob Paulling	Sr.	40	39	.299
2B	Chuck Baldwin	Fr.	48	37	.356
SS	Scott Powers	Sr.	51	49	.314
3B	Brooks Shumake	Jr.	53	25	.275
LF	Ray Williams	Fr.	30	21	.326
	Mitch Wilson	Sr.	28	21	.198
CF	Jay Fulton	Sr.	33	25	.215
RF	Jim McCollom	Jr.	54	22	.350
DH	John Jay	Fr.	30	27	.330

Pos.	Starter	CI.	S	W-L	ERA
Р	George Stone	Jr.	11	7-2	2.57
Р	Scott Parrish	Jr.	10	7-1	2.20
Р	Tom Mallon	Sr.	9	6-3	3.14

19	85 (36-30-1 (VERA	LL,	9-4 <i>l</i>	ACC)
Pos.	Starter	CI.	S	PS	BA
С	Bert Heffernan	Fr.	61	57	.347
1B	Jim McCollom	Sr.	64	62	.390
2B	Scott Dillon	Jr.	62	59	.315
SS	Chuck Baldwin	So.	62	49	.262
3B	Bill Spiers	Fr.	42	22	.380
LF	Ray Williams	So.	47	29	.289
CF	Steve Green	Fr.	42	41	.247
RF	Tommy Thompson	n Jr.	58	55	.289

Pos.	Starter	CI.	S	W-L	ERA
Р	George Stone	Sr.	17	9-7	3.89
Р	John Pawlowski	Jr.	17	9-3	4.26
Р	Oliver Whitaker	So.	13	5-7	7.28

19	986 (42-21 OVI	ERAL	.L, 9	-4 A	CC)
Pos.	Starter	CI.	S	PS	BA
С	Bert Heffernan	So.	61	55	.331
1B	Chuck Baldwin	Jr.	63	63	.370
2B	Scott Dillon	Sr.	61	61	.299
SS	Bill Spiers	So.	62	46	.322
3B	Steve Baucom	Jr.	61	61	.369
LF	Ray Williams	Jr.	51	45	.265
CF	Randy Mazey	So.	37	37	.336
RF	Tommy Thompson	Sr.	37	34	.305
DH	Jerry Brooks	Fr	31	31	338

DV VEAD CTARTING LINES

Pos. P	A				
	Starter	CI.	S	W-L	ER/
Р	Bill Steele	Jr.	16	9-3	4.6
	Oliver Whitaker	Jr.	12	5-3	3.12
Р	Alan Botkin	Fr.	10	5-2	5.89
Р	Brian Barnes	Fr.	10	3-2	3.68
	87 (54-14-1 OV				
	Starter	CI.	S	PS	B
C		Jr.	63	63	.335
	Mike Milchin	Fr.	56	56	
	Henry Threadgill	So.	40	40	.323
	Bill Spiers	Jr.	63	63	
	Steve Baucom		68		
	Ray Williams	Sr.	50	44	.284
	Randy Mazey		61	61	.327
	Jerry Brooks Steve Williams	So. Sr.	60 32	52 22	.326
D	Charter	CI	c	wı	ED.
Pos.	Starter Brian Barnes	CI. So.		W-L 12-3	3.06
<u>г</u> Р	Alan Botkin	So.		9-2	2.54
P P	Oliver Whitaker	Sr.	14		3.48
19	88 (54-14 OVE	PΔII	1.1	R_2 L	VCC.
	Starter	CI.	-, - S	PS	B/
С	Bert Heffernan	Sr.	68	61	.337
1B	Mike Milchin	So.	66	66	.370
2B	Henry Threadgill	Jr.	66	66	.297
SS	Rusty Charpia	Jr.	63	63	.310
3B	Jerry Brooks	Jr.	68	41	.373
LF	Burke Fairey	Sr.	42	40	.280
CF	Randy Mazey	Sr.	61	61	.340
RF	Brian Kowitz	Fr.	44	18	.27
DH	Mike Couture	So.	62	24	.34
Pos.	Starter	CI.	s	W-L	ER/
Р	Brian Barnes	Jr.	19	13-2	3.33
Р	David Tripp	Fr.	12	7-1	5.19
Ρ	Tim Parker	So.	12	5-1	3.3
	89 (50-20 OVE				
	Starter	CI.	S		B
	Mike Couture	Jr.	69	62	.280
	Mike Milchin	Jr.	59	51	.28
	Henry Threadgill	Sr.	69	69	.329
	Rusty Charpia		66	66	
	Jim Crowley	So.	66	66	.300
	Eric Macrina	So.	43	22	.263
	Brian Kowitz Todd Stefan	So.	68 59	68 54	
	Joe DeBerry	Fr.	48	32	.283
Pos	Startor	CI	s	W_I	FR
		CI.	S	W-L	
Р	Brian Barnes	Sr.	19	16-3	2.22
			19 15		3.3
P P P	Brian Barnes Ron Frazier Alan Botkin	Sr. So. Sr.	19 15 12	16-3 6-2 5-5	2.22 3.3 5.32
P P P 19 Pos.	Brian Barnes Ron Frazier Alan Botkin 90 (43-23 OVE Starter	Sr. So. Sr. ERALI CI.	19 15 12 L, 1	16-3 6-2 5-5 4-6 <i>P</i> PS	2.22 3.3 5.32 CC
P P 19 Pos. C	Brian Barnes Ron Frazier Alan Botkin 90 (43-23 OVE Starter Jim Anderson	Sr. So. Sr. ERALI Cl. Jr.	19 15 12 L, 1 s 39	16-3 6-2 5-5 4-6 <i>P</i> PS 32	2.22 3.33 5.32 ACC Bi
P P P 19 Pos. C	Brian Barnes Ron Frazier Alan Botkin 90 (43-23 OVE Starter Jim Anderson Joe DeBerry	Sr. So. Sr. ERALI CI. Jr. So.	19 15 12 L, 1 s 39 60	16-3 6-2 5-5 4-6 <i>J</i> PS 32 35	2.22 3.3 5.32 \CC B/ .222
P P P Pos. C 1B 2B	Brian Barnes Ron Frazier Alan Botkin 90 (43-23 OVE Starter Jim Anderson Joe DeBerry Todd Stefan	Sr. So. Sr. ERALI CI. Jr. So. Jr.	19 15 12 L, 1 s 39 60 48	16-3 6-2 5-5 4-6 A PS 32 35 46	2.22 3.3 5.32 \CC B/ .222 .359
P P P Pos. C 1B 2B SS	Brian Barnes Ron Frazier Alan Botkin 90 (43-23 OVE Starter Jim Anderson Joe DeBerry Todd Stefan Tim Rigsby	Sr. So. Sr. ERALI CI. Jr. So. Jr. Sr.	19 15 12 L, 1 s 39 60 48 64	16-3 6-2 5-5 4-6 PS 32 35 46 64	2.22 3.33 5.32 ACC B/ .222 .359 .224
P P P Pos. C 1B 2B SS 3B	Brian Barnes Ron Frazier Alan Botkin 90 (43-23 OVE Starter Jim Anderson Joe DeBerry Todd Stefan Tim Rigsby Jim Crowley	Sr. So. Sr. ERALI CI. Jr. So. Jr. Sr. Jr. Sr.	19 15 12 L, 1 s 39 60 48 64 65	16-3 6-2 5-5 4-6 PS 32 35 46 64 58	2.22 3.3 5.32 ACC B/ .222 .359 .224 .309
P P P Pos. C 1B 2B SS 3B LF	Brian Barnes Ron Frazier Alan Botkin 90 (43-23 OVE Starter Jim Anderson Joe DeBerry Todd Stefan Tim Rigsby Jim Crowley Kevin Northrup	Sr. So. Sr. ERALI CI. Jr. So. Jr. Sr. Jr. Sr. Jr. So.	19 15 12 L, 1 s 39 60 48 64 65 46	16-3 6-2 5-5 4-6 PS 32 35 46 64 58 43	2.22 3.33 5.33 ACC B/ .222 .359 .224 .309 .321
P P P Pos. C 1B 2B SS 3B LF CF	Brian Barnes Ron Frazier Alan Botkin 90 (43-23 OVE Starter Jim Anderson Joe DeBerry Todd Stefan Tim Rigsby Jim Crowley Kevin Northrup Brian Kowitz	Sr. So. Sr. ERALI CI. Jr. So. Jr. Sr. Jr. Sr. Jr. Jr.	19 15 12 L, 1 s 39 60 48 64 65 46 66	16-3 6-2 5-5 4-6 PS 32 35 46 64 58 43 66	2.22 3.33 5.32 ACC By .222 .359 .224 .309 .321 .306 .403
P P P Pos. C 1B 2B SS 3B LF CF RF	Brian Barnes Ron Frazier Alan Botkin 90 (43-23 OVE Starter Jim Anderson Joe DeBerry Todd Stefan Tim Rigsby Jim Crowley Kevin Northrup	Sr. So. Sr. ERALI CI. Jr. So. Jr. Sr. Jr. Sr. Jr. So.	19 15 12 L, 1 s 39 60 48 64 65 46	16-3 6-2 5-5 4-6 PS 32 35 46 64 58 43 66	2.22 3.3 5.32 ACC B/ .222 .359 .224 .309 .327 .403
P P P P P P P P P P P P P P P P P P P	Brian Barnes Ron Frazier Alan Botkin 90 (43-23 OVE Starter Jim Anderson Joe DeBerry Todd Stefan Tim Rigsby Jim Crowley Kevin Northrup Brian Kowitz Michael Spiers Eric Macrina	Sr. So. Sr. ERALI CI. Jr. So. Jr. Sr. Jr. Jr. Jr. Jr. Jr. Jr. Jr.	19 15 12 12 39 60 48 64 65 46 66 45 50	16-3 6-2 5-5 4-6 PS 32 35 46 64 58 43 66 35	2.24 3.33 5.33 5.32 4CC Bb .222 .355 .224 .300 .32 .300 .400 .277 .339
P P P P P P P P P P P P P P P P P P P	Brian Barnes Ron Frazier Alan Botkin 90 (43-23 OVE Starter Jim Anderson Joe DeBerry Todd Stefan Tim Rigsby Jim Crowley Kevin Northrup Brian Kowitz Michael Spiers Eric Macrina Starter Tim Parker	Sr. So. Sr. ERALI CI. Jr. So. Jr. Sr. Jr. Jr. Jr. Jr. Jr. Jr. Jr.	19 15 12 L, 1 4 s 39 60 48 64 65 46 66 45	16-3 6-2 5-5 4-6 / PS 32 35 46 64 58 43 66 35 18 W-L 7-5	3.3 5.32 ACC B _J , .222 .359 .320 .300 .400 .277 .339 ERJ
P P P P P P P P P P P P P P P P P P P	Brian Barnes Ron Frazier Alan Botkin 90 (43-23 OVE Starter Jim Anderson Joe DeBerry Todd Stefan Tim Rigsby Jim Crowley Kevin Northrup Brian Kowitz Michael Spiers Eric Macrina Starter	Sr. So. Sr. ERALI CI. Jr. So. Jr. Sr. Jr. Jr. Jr. CI.	19 15 12 L, 1 s 39 60 48 64 65 46 66 45 50	16-3 6-2 5-5 4-6 / PS 32 35 46 64 58 43 66 35 18	2.22 3.33 5.32 4CC B _J .222 .355 .224 .309 .32 .300 .403 .277 .335 ERI 2.9
P P P P P P P P P P P P P P P P P P P	Brian Barnes Ron Frazier Alan Botkin 90 (43-23 OVE Starter Jim Anderson Joe DeBerry Todd Stefan Tim Rigsby Jim Crowley Kevin Northrup Brian Kowitz Michael Spiers Eric Macrina Starter Tim Parker	Sr. So. Sr. CI. Jr. So. Jr. Sr. Jr. Jr. CJ. Jr. Jr. Jr. Jr. Jr. Jr. Jr. Jr.	19 15 12 S 39 60 48 64 65 46 66 45 50 S	16-3 6-2 5-5 4-6 <i>J</i> PS 32 35 46 64 58 43 66 35 18 W-L 7-5 8-5	2.22 3.33 5.33 4CCC BB, .222 .359 .320 .309 .403 .277 .339 ERR, 2.99 4.04
P P P P P P P P P P P P P P P P P P P	Brian Barnes Ron Frazier Alan Botkin 90 (43-23 OVE Starter Jim Anderson Joe DeBerry Todd Stefan Tim Rigsby Jim Crowley Kevin Northrup Brian Kowitz Michael Spiers Eric Macrina Starter Tim Parker David Tripp	Sr. So. Sr. Cl. Jr. So. Jr. So. Jr. Jr. So. Jr. Jr. So. Jr. Jr. Sr. Sr. Sr.	19 15 12 S 39 60 48 64 65 46 66 45 50 S 17 12	16-3 6-2 5-5 4-6 / PS 32 35 46 64 58 43 66 35 18 W-L 7-5 8-5	2.22 3.33 5.33 5.33 5.32 2.24 3.30 3.32 3.30 4.03 2.77 3.33 ER/ 4.56
P P P P P P P P P P P P P P P P P P P	Brian Barnes Ron Frazier Alan Botkin 90 (43-23 OVE Starter Jim Anderson Joe DeBerry Todd Stefan Tim Rigsby Jim Crowley Kevin Northrup Brian Kowitz Michael Spiers Eric Macrina Starter Tim Parker David Tripp Brian Faw 91 (60-10 OVE Starter	Sr. So. Sr. ERALL CI. Jr. So. Jr. Sr. Jr. Jr. Jr. Jr. Sr. Jr. CI. Jr. Sr. CI. CI. CI. CI. CI. CI. CI. CI. CI. CI	19 15 12 39 60 48 64 65 46 66 45 50 \$\frac{17}{12}\$ 11	16-3 6-2 5-5 14-6 // PS 32 35 46 64 58 43 66 35 18 W-L 7-5 5-3 PS	2.22 3.3 5.32 5.32 2.22 3.35 3.20 3.30 4.00 4.56 4.56
P P P P P P P P P P P P P P P P P P P	Brian Barnes Ron Frazier Alan Botkin 90 (43-23 OVE Starter Jim Anderson Joe DeBerry Todd Stefan Tim Rigsby Jim Crowley Kevin Northrup Brian Kowitz Michael Spiers Eric Macrina Starter Tim Parker David Tripp Brian Faw 91 (60-10 OVE Starter Jim Anderson	Sr. So. Sr. Cl. Jr. So. Jr. Jr. So. Jr. Jr. So. Jr. Jr. So. Sr. Cl. Jr. Cl. Sr.	19 15 12 39 60 48 64 65 46 66 45 50 \$\frac{17}{12}\$ 11 \$\frac{1}{2}\$\$ \$\frac{1}{2}\$\$ \$\frac{1}{2}\$\$ \$\frac{1}{2}\$\$ \$\frac{1}{2}\$\$ \$\frac{1}{2}\$\$ \$\frac{1}{2}\$\$ \$\frac{1}{2}\$\$ \$\frac{1}{2}\$\$ \$\frac{1}{2}\$\$ \$\frac{1}{2}\$\$ \$\frac{1}{2}\$\$ \$\frac{1}{2}\$\$ \$\frac{1}{2}\$\$ \$\frac{1}{2}\$\$ \$\frac{1}{2}\$\$ \$\frac{1}{2}\$\$ \$\frac{1}{2}\$\$ \$\frac{1}{2}\$\$ \$\frac{1}{2}\$\$ \$\frac{1}{2}\$\$ \$\frac{1}{2}\$\$ \$\frac{1}{2}\$\$ \$\frac{1}{2}\$\$ \$\frac{1}{2}\$\$ \$\frac{1}{2}\$\$ \$\frac{1}{2}\$\$ \$\frac{1}{2}\$\$ \$\frac{1}{2}\$\$ \$\frac{1}{2}\$\$ \$\frac{1}{2}\$\$ \$\frac{1}{2}\$\$ \$\frac{1}{2}\$\$ \$\frac{1}{2}\$\$ \$\frac{1}{2}\$\$ \$\frac{1}{2}\$\$ \$\frac{1}{2}\$\$ \$\frac{1}{2}\$\$ \$\frac{1}{2}\$\$ \$\frac{1}{2}\$\$ \$\frac{1}{2}\$\$ \$\frac{1}{2}\$\$ \$\frac{1}{2}\$\$ \$\frac{1}{2}\$\$ \$\frac{1}{2}\$\$ \$\frac{1}{2}\$\$ \$\frac{1}{2}\$\$ \$\frac{1}{2}\$\$ \$\frac{1}{2}\$\$ \$\frac{1}{2}\$\$ \$\frac{1}{2}\$\$ \$\frac{1}{2}\$\$ \$\frac{1}{2}\$\$ \$\frac{1}{2}\$\$ \$\frac{1}{2}\$\$ \$\frac{1}{2}\$\$ \$\frac{1}{2}\$\$ \$\frac{1}{2}\$\$ \$\frac{1}{2}\$\$ \$\frac{1}{2}\$\$ \$\frac{1}{2}\$\$ \$\frac{1}{2}\$\$ \$\frac{1}{2}\$\$ \$\frac{1}{2}\$\$ \$\frac{1}{2}\$\$ \$\frac{1}{2}\$\$ \$\frac{1}{2}\$\$ \$\frac{1}{2}\$\$ \$\frac{1}{2}\$\$ \$\frac{1}{2}\$\$ \$\frac{1}{2}\$\$ \$\frac{1}{2}\$\$ \$\frac{1}{2}\$\$ \$\frac{1}{2}\$\$ \$\frac{1}{2}\$\$ \$\frac{1}{2}\$\$ \$\frac{1}{2}\$\$ \$\frac{1}{2}\$\$ \$\frac{1}{2}\$\$ \$\frac{1}{2}\$\$ \$\frac{1}{2}\$\$ \$\frac{1}{2}\$\$ \$\frac{1}{2}\$\$ \$\frac{1}{2}\$\$ \$\frac{1}{2}\$\$ \$\frac{1}{2}\$\$ \$\frac{1}{2}\$\$ \$\frac{1}{2}\$\$ \$\frac{1}{2}\$\$ \$\frac{1}{2}\$\$ \$\frac{1}{2}\$\$ \$\frac{1}{2}\$\$ \$\frac{1}{2}\$\$ \$\frac{1}{2}\$\$ \$\frac{1}{2}\$\$ \$\frac{1}{2}\$\$ \$\frac{1}{2}\$\$ \$\frac{1}{2}\$\$ \$\frac{1}{2}\$\$ \$\frac{1}{2}\$\$ \$\frac{1}{2}\$\$ \$\frac{1}{2}\$\$ \$\frac{1}{2}\$\$ \$\frac{1}{2}\$\$ \$\frac{1}{2}\$\$ \$\frac{1}{2}\$\$ \$\frac{1}{2}\$\$ \$\frac{1}{2}\$\$ \$\frac{1}{2}\$\$ \$\frac{1}{2}\$\$ \$\frac{1}{2}\$\$ \$\frac{1}{2}\$\$ \$\frac{1}{2}\$\$ \$\frac{1}{2}\$\$ \$\frac{1}{2}\$\$ \$\frac{1}{2}\$\$ \$\frac{1}{2}\$\$ \$\frac{1}{2}\$\$ \$\frac{1}{2}\$\$ \$\frac{1}{2}\$\$ \$\frac{1}{2}\$\$ \$\frac{1}{2}\$\$ \$\frac{1}{2}\$\$ \$\frac{1}{2}\$\$ \$\frac{1}{2}\$\$ \$\frac{1}{2}\$\$ \$\frac{1}{2}\$\$ \$\frac{1}{2}\$\$ \$\frac{1}{2}\$\$ \$\frac{1}{2}\$\$ \$\frac{1}{2}\$\$ \$\frac{1}{2}\$\$ \$\frac{1}{2	16-3 6-2 5-5 14-6 // PS 32 35 46 64 58 43 66 35 18 W-L 7-5 8-5 5-3	2.22 3.33 5.33 5.33 5.32 2.22 3.30 3.30 4.03 2.77 3.33 ER/ 4.56
P P P P P P P P P P P P P P P P P P P	Brian Barnes Ron Frazier Alan Botkin 90 (43-23 OVE Starter Jim Anderson Joe DeBerry Todd Stefan Tim Rigsby Jim Crowley Kevin Northrup Brian Kowitz Michael Spiers Eric Macrina Starter David Tripp Brian Faw 91 (60-10 OVE Starter Jim Anderson Eric Macrina	Sr. So. Sr. Cl. Jr. So. Jr. So. Jr. Jr. So. Jr. Sr. Fr. Jr. Jr. Jr. Jr. Sr. Sr. Sr. Sr. Sr.	19 15 12 12 8 39 60 48 64 65 46 66 45 50 \$ \$ \$ \$ \$ \$ \$ \$ \$ \$ \$ \$ \$ \$ \$ \$ \$ \$	16-3 6-2 5-5 4-6 / PS 32 35 46 64 58 43 66 35 18 W-L 7-5 8-5 5-3 8-3 / PS	2.22 3.33 5.32 5.32 8.22 3.35 3.30 4.03 2.27 4.04 4.56 8.28 3.33
P P P P P P P P P P P P P P P P P P P	Brian Barnes Ron Frazier Alan Botkin 90 (43-23 OVE Starter Jim Anderson Joe DeBerry Todd Stefan Tim Rigsby Jim Crowley Kevin Northrup Brian Kowitz Michael Spiers Eric Macrina Starter Tim Parker David Tripp Brian Faw 91 (60-10 OVE Starter Jim Anderson Eric Macrina Jim Crowley	Sr. So. Sr. Cl. Jr. So. Jr. Jr. Jr. So. Jr. Sr. Cl. Jr. Sr. Sr. Sr. Sr. Sr. Sr. Sr.	19 15 12 12 8 39 60 48 64 65 50 \$ \$ \$ \$ \$ \$ \$ \$ \$ \$ \$ \$ \$ \$ \$ \$ \$ \$	16-3 6-2 5-5 4-6 / PS 32 35 46 64 58 35 18 W-L 7-5 8-5 5-3 8-3 / PS 8-3 / PS 8-3 / PS	2.22 3.33 5.32 4.02 2.22 3.35 3.22 3.30 4.03 4.56 4.56 8.4 2.8 3.33 3.33 4.33 4.33 4.34 4.56 8.4 4.56
P P P P P P P P P P P P P P P P P P P	Brian Barnes Ron Frazier Alan Botkin 90 (43-23 OVE Starter Jim Anderson Joe DeBerry Todd Stefan Tim Rigsby Jim Crowley Kevin Northrup Brian Kowitz Michael Spiers Eric Macrina Starter Tim Parker David Tripp Brian Faw 91 (60-10 OVE Starter Jim Anderson Eric Macrina Jim Crowley Todd Stefan	Sr. So. Sr. Cl. Jr. So. Jr. Jr. Jr. Jr. Jr. Jr. Jr. Jr. Gl. Jr. Sr. Sr. Sr. Sr. Sr. Sr. Sr. Sr. Sr. S	19 15 12 39 60 48 64 65 50 50 \$\frac{17}{12}\$ 11 \$\frac{3}{6}\$ 68 68 68	16-3 6-2 5-5 4-6 / Ps 32 35 46 64 58 43 66 35 18 W-L 7-5 5-3 8-5 5-3 8-3 64 43 64 64 64 65 65 65 65 65 66 66 67 67 67 67 67 67 67 67 67 67 67	2.22 3.33 5.33 5.33 4.02 2.22 3.30 3.20 3.20 4.00 4.51 4.51 4.51 4.51 4.51 4.51 4.51 4.51
P P P P P P P P P P P P P P P P P P P	Brian Barnes Ron Frazier Alan Botkin 90 (43-23 OVE Starter Jim Anderson Joe DeBerry Todd Stefan Tim Rigsby Jim Crowley Kevin Northrup Brian Kowitz Michael Spiers Eric Macrina Starter Tim Parker David Tripp Brian Faw 91 (60-10 OVE Starter Jim Anderson Eric Macrina Jim Crowley Todd Stefan Jim Crowley Todd Stefan Jeff Miller	Sr. So. Sr. Cl. Jr. So. Jr. Sr. Jr. Jr. Jr. Jr. Jr. Sr. Jr. Sr. Sr. Sr. Sr. Sr. Sr. Sr. Sr. Sr. S	19 15 12 39 60 48 64 65 50 50 \$ \$ \$ \$ \$ \$ \$ \$ \$ \$ \$ \$ \$ \$ \$ \$	16-3 6-2 5-5 4-6 / PS 32 35 46 64 58 43 666 35 18 W-L 7-5 8-5 5-3 8-3 / PS 36 43 66 64	2.22 3.33 5.33 5.33 2.22 3.30 4.00 4.51 4.51 4.51 4.51 4.51 4.51 4.51 4.51
P P P P P P P P P P P P P P P P P P P	Brian Barnes Ron Frazier Alan Botkin 90 (43-23 OVE Starter Jim Anderson Joe DeBerry Todd Stefan Tim Rigsby Jim Crowley Kevin Northrup Brian Kowitz Michael Spiers Eric Macrina Starter David Tripp Brian Faw 91 (60-10 OVE Starter Jim Anderson Eric Macrina Jim Crowley Todd Stefan Jim Crowley Todd Stefan Jim Crowley Todd Stefan Jeff Miller Billy McMillon	Sr. So. Sr. Cl. Jr. So. Jr. So. Jr. Jr. Jr. Sr. Jr. Sr. Sr. Sr. Sr. Sr. Sr. Sr. Sr. Sr. S	19 15 12 12 39 60 48 64 65 46 66 45 50 17 12 11 11 S 36 68 68 66 66 66 66 66 66 66 66 66 66 66	16-3 6-2 5-5 4-6 / PS 32 35 46 64 58 43 666 35 18 W-L 7-5 8-5 5-3 8-3 / A 9-8 36 43 66 43 66 43 66 43 66 43 66 64 43	2.22 3.33 5.33 5.33 4.22 3.35 3.30 4.00 4.56 4.56 8.33 3.38 3.38 3.38 3.39 3.39 3.39 3.39
P P P P P P P P P P P P P P P P P P P	Brian Barnes Ron Frazier Alan Botkin 90 (43-23 OVE Starter Jim Anderson Joe DeBerry Todd Stefan Tim Rigsby Jim Crowley Kevin Northrup Brian Kowitz Michael Spiers Eric Macrina Starter Tim Parker David Tripp Brian Faw 91 (60-10 OVE Starter Jim Anderson Eric Macrina Jim Crowley Todd Stefan Jeff Miller Billy McMillon Kevin Northrup	Sr. So. Sr. Cl. Jr. So. Jr. Jr. Jr. Jr. Sr. Sr. Sr. Sr. Jr. Jr. Jr. Jr. Sr. Sr. Sr. Sr. Sr. Sr. Sr. Sr. Sr. S	19 15 12 39 60 48 64 65 50 \$17 12 11 \$11 \$36 68 68 66 64 54 66	16-3 6-2 5-5 7-5 32 35 46 64 58 43 66 7-5 5-3 8-3 8-3 64 66 64 64 66 64 64 65 8-5 8-5 8-5 8-5 8-5 8-5 8-5 8-5 8-5 8-	2.22 3.33 5.33 5.33 4.02 2.35 3.30 4.03 4.56 4.56 4.56 8.33 3.38 3.34 2.99 4.04 4.56 8.33 3.38 3.34 3.39 3.39 3.39 3.39 3.39 3.39 3.39
P P P P P P P P P P P P P P P P P P P	Brian Barnes Ron Frazier Alan Botkin 90 (43-23 OVE Starter Jim Anderson Joe DeBerry Todd Stefan Tim Rigsby Jim Crowley Kevin Northrup Brian Kowitz Michael Spiers Eric Macrina Starter David Tripp Brian Faw 91 (60-10 OVE Starter Jim Anderson Eric Macrina Jim Crowley Todd Stefan Jim Crowley Todd Stefan Jim Crowley Todd Stefan Jeff Miller Billy McMillon	Sr. So. Sr. Cl. Jr. So. Jr. So. Jr. Jr. Jr. Sr. Jr. Sr. Sr. Sr. Sr. Sr. Sr. Sr. Sr. Sr. S	19 15 12 12 39 60 48 64 65 46 66 45 50 17 12 11 11 S 36 68 68 66 66 66 66 66 66 66 66 66 66 66	16-3 6-2 5-5 14-6 / PS 32 35 46 64 58 43 35 18 W-L 7-5 8-5 5-3 36 43 66 43 66 43 66 64 58 66 64 66 66 64 66 66 64 66 66 64 66 66	2.22 3.33 5.33 5.33 4.02 2.35 3.30 4.03 4.56 4.56 4.56 8.33 3.38 3.34 3.29 3.35 3.36 3.36 3.36 3.36 3.36 3.36 3.36
P P P P P P P P P P P P P P P P P P P	Brian Barnes Ron Frazier Alan Botkin 90 (43-23 OVE Starter Jim Anderson Joe DeBerry Todd Stefan Tim Rigsby Jim Crowley Kevin Northrup Brian Kowitz Michael Spiers Eric Macrina Starter Tim Parker David Tripp Brian Faw 91 (60-10 OVE Starter Jim Anderson Eric Macrina Jim Crowley Todd Stefan Jeff Miller Billy McMillon Kevin Northrup Michael Spiers	Sr. So. Sr. CI. Jr. So. Jr. So. Jr. Jr. Jr. Jr. Jr. Sr. Sr. Sr. Sr. Sr. Sr. Sr. Sr. Sr. S	19 15 12 1 1 1 1 1 1 1 1 1 1	16-3 6-2 5-5 32 35 46 64 58 43 66 63 5 18 W-L 7-5 8-5 5-3 8-3 43 64 64 43 64 64 43 65 85 85 85 85 85 86 86 86 86 86 86 86 86 86 86 86 86 86	2.22 3.33 5.33 5.33 4CC B _B .222 .359 .224 .309 .300 .400 .277 .339 4.56 4.56 B _B .283 .344 .299 .359 .359 .340 .340 .340 .340 .340 .340 .340 .340
P P P P P P P P P P P P P P P P P P P	Brian Barnes Ron Frazier Alan Botkin 90 (43-23 OVE Starter Jim Anderson Joe DeBerry Todd Stefan Tim Rigsby Jim Crowley Kevin Northrup Brian Kowitz Michael Spiers Eric Macrina Starter Tim Parker David Tripp Brian Faw 91 (60-10 OVE Starter Jim Anderson Eric Macrina Jim Crowley Todd Stefan Jim Growley Todd Stefan Jeff Miller Billy McMillon Kevin Northrup Michael Spiers	Sr. So. Sr. CI. Jr. So. Jr. So. Jr. Jr. Jr. Jr. Jr. Sr. Sr. Sr. Sr. Sr. Sr. Sr. Sr. Sr. S	19 15 12 39 60 48 64 65 50 \$ \$ \$ \$ \$ \$ \$ \$ \$ \$ \$ \$ \$ \$ \$ \$ \$ \$	16-3 6-2 5-5 14-6 / PS 32 35 46 64 58 43 35 18 W-L 7-5 8-5 5-3 36 43 66 43 66 43 66 64 58 66 64 66 66 64 66 66 64 66 66 64 66 66	2.22 3.33 5.33 5.33 5.33 6.22 3.30 4.00 2.27 3.30 4.00 4.56 8.33 3.38 3.38 3.39 3.39 3.36 3.36 3.36 3.36 3.36 3.36

	DV V	$G\Lambda$			G,
	DIT				J
Р	Mike Kimbrell	Sr.	12	11-0	3.56
19 Pos.	92 (50-14 OVI Starter	ERALL CI.	., 19 S	9-5 <i>F</i> PS	ACC) BA
C C	Mike Lockhart	Jr.	47	47	.282
1B		So.	32	25	.372
2B	Joe Taylor	Jr.	53	53	.315
SS	Ted Corbin	Jr.	55	55	.372
3B		Jr.	54	50	.267
LF	Shawn Satterfield	Jr.	51	47	.296
CF RF		Sr. So.	64 61	64	.382
	Chad Phillips	Jr.	40	30	.288
Pos.	Starter	CI.	S	W-L	ERA
<u>P</u>	Jason Angel Scott Miller	Jr. Jr.	17 15	9-3 11-1	3.42
P	Andy Taulbee	Fr.	12	5-2	2.27
10	93 (45-20 OVE	DALL	11	11 /	100
	Starter	CI.	S	PS	ACC) BA
С	Andy Monin	Jr.	28	28	.309
1B		Fr.	65	33	.372
	Jeff Morris	Sr.	63	58	.356
	Joe Taylor	Sr.	59	51	.277
	Jeff Miller	Sr.	50	49	.250
LF	Billy McMillon	Jr.	57	56	.377
CF	Keith Williams	Jr.	65	63	.365
KF.	Shawn Satterfield Mike Hampton	Sr. Jr.	28 31	22 18	.277
חח	инке пашртоп	Jr.	31	18	.∠ɔ4
Pos.		CI.	S	W-L	ERA
P	Chad Phillips	Sr.	15	12-2	2.98
<u>Р</u> Р	Jeff Sauve Mike Holtz	So. Jr.	15 11	6-5 3-4	4.76 6.13
	04 /== 40 0\				
	94 (57-18 OVI Starter	EKALL Cl.	., 2(S	U-4 <i>F</i> PS	ACC) BA
C	Mike Eydenberg	Sr.	53	46	.300
1B	Jason Embler	Fr.	49	49	.237
2B	Eric DeMoura	Fr.	40	39	.222
SS	Seth Brizek	So.	75	75	.247
	Mike Hampton	Sr.	75	70	.380
LF	David Miller	So.	71	49	.313
CF	Shane Monahan	So.	75 51	31	.415
	Dexter McCleon Andy Monin	So. Sr.	62	35	.234
	-				
Pos.	Starter Andy Taulbee	CI. Jr.	18	W-L 12-4	3.61
<u>.</u> Р	Jason Dawsey	So.	15	6-2	4.16
Р	Kris Benson	Fr.	14	7-3	4.24
Р	Billy Koch	Fr.	14	4-2	4.62
19	95 (54-14 OVI	ERALL	., 2	0-4 <i>F</i>	ACC)
Pos.		CI.	Ś	PS	BA
С	Matthew LeCroy	Fr.	68	46	.333
	David Miller	Jr.	68	67	.380
SS SR	Doug Livingston Seth Brizek	Jr. Jr.	66 67	65 67	.262
	Paul Galloway	Jr.	60	58	.324
	Gary Burnham	So.	66	66	.344
CF	Shane Monahan	Jr.	67	49	.388
	Jerome Robinson	Jr.	52	49	.268
	Will Duffie	Jr.	54	32	.294
Pos.	Starter	CI.	s	W-L	ERA
P	Jason Dawsey	Jr.		11-4	2.78
Р	Kris Benson	So.	14	8-3	3.20
Р	Billy Koch	So.	14	7-2	3.72
19	96 (51-17 OVI	ERALL	, 1	7-7 /	ACC)
Pos.	Starter	CI.	s	PS	BA
C	Matthew LeCroy	So.	67	45	.316
1B	Jason Embler	Jr.	65	65	.357
	Doug Livingston	Sr.	58	58	.341
	Kurt Bultmann Paul Galloway	Fr. Sr.	55 66	55 65	.304
	Gary Burnham	Jr.	68	68	.294
CF		Jr.	25	25	.234
٥.	Rusty Rhodes	Sr.	25	25	.260
RF	Jerome Robinson	Sr.	64	52	.303
	Will Duffie	Sr.	61	38	.265
Pos.	Starter	CI.	ç	W-L	ERA
P P	Kris Benson	Jr.		14-2	2.02
Р	Ken Vining	Jr.		10-3	2.97
Р	Billy Koch	Jr.	16	10-5	3.14

	DTIN				М	
н	RIIN				М	
19	97 (41-23 OVE	RALL	, 13	-10 /	ACC)	2B David Slevin
	Starter	CI.	S	PS	BA	SS Khalil Greene
C	Matthew LeCroy	Jr.	64	60	.359	3B Jeff Baker LF L.J. DeMaino
	Jason Embler	Sr.	64	64	.305	CF Kyle Frank
	Brian Holstad Kurt Bultmann	Fr. So.	63	63 58	.228	RF Jarrod Schmidt
	Eric DeMoura	Sr.	63	63	.352	DH Jeff Hourigan
_	Gary Burnham	Sr.		64	.391	
	Nathan Broome	Sr.	43	36	.309	Pos. Starter
	Matt Padgett	So.	62	57	.300	P Steve Reba
DH	Henrí Stanley	Fr.	39	39	.267	P Matt Henrie
						P Steven Jackson
_	Starter	CI.	S	W-L	ERA	2003 (39-22 0
<u>P</u>	Ryan Mottl	Fr.		10-3	4.73	Pos. Starter
P P	Skip Browning Pat Collins	Fr. Fr.	13	6-5 4-1	5.11	C Steve Pyzik
Г	rat Collins	FI.	11	4-1	0.09	1B Michael Johnson
19	98 (43-16 OV	ERALI	14	4-9 /	ACC)	2B David Slevin
	Starter	CI.	- , -	PS	BA	SS Russell Triplett
С	Brian Ellis	So.	38	35	.374	3B Brad McCann
	Jason Harris	Jr.	59	59	.357	LF Ryan Hub
2B	Kurt Bultmann	Jr.	58	58	.299	CF Kyle Frank
SS	Doug Roper	So.	58	58	.298	RF Zane Green
	Justin Singleton	Fr.	29	29	.370	DH Herman Demm
	Peter Nystrom	Fr.	45	41	.309	Dec Charles
	Patrick Boyd	Fr.		59	.344	Pos. Starter P Tyler Lumsden
	Matt Padgett	Jr.	58	58	.376	P Steven Jackson
DH	Henrí Stanley	So.	29	24	.284	P Jason Berken
Doc	Starter	CI.	s	W-L	ERA	1 Justin Berken
Pus.	Ryan Mottl	So.	16	9-4	4.81	2004 (39-26 0
P	Brian Adams	So.	11	6-2	4.22	Pos. Starter
P	Skip Browning	So.	11	5-3	4.89	C Lou Santangelo
						1B Andy D'Alessio
19	99 (42-27 OVE	RALL	, 13	-10 /	ACC)	2B Herman Demm
Pos.	Starter	CI.	S	PS	BA	SS Russell Triplett
С	Brian Ellis	Jr.	60	56	.265	3B Brad McCann
	Jason Harris	Sr.		69	.339	LF Tony Sipp
	Kurt Bultmann	Sr.	68	68	.327	CF Garrick Evans RF Travis Storrer
	Bradley LeCroy	Jr.	59	57	.286	DH Kris Harvey
	Khalil Greene	Fr. Jr.	68 38	68 21	.358	DIT KIIS Haivey
	Brian Holstad Henrí Stanley	Jr. Jr.	65	35	.313	Pos. Starter
RF		So.		36	.237	P Kris Harvey
	Patrick Boyd	So.	61	28	.390	P Tyler Lumsden
٥	. atrion Boya	00.	01		.050	P Robert Rohrbau
	.				ERA	
Pos.	Starter	CI.	S	W-L		2005 (43-23 C
Pos.	Starter Ryan Mottl	CI. Jr.	S	W-L 4-8	6.14	2003 (43-23 0
						Pos. Starter
Р	Ryan Mottl	Jr.	17	4-8	6.14	Pos. Starter C Adrian Casanov
P P P	Ryan Mottl Mike Paradis Brian Adams	Jr. Jr. Jr.	17 16 9	4-8 6-1 5-5	6.14 4.37 5.85	Pos. Starter C Adrian Casanov 1B Andy D'Alessio
P P P	Ryan Mottl Mike Paradis Brian Adams	Jr. Jr. Jr. ERALI	17 16 9 L, 1	4-8 6-1 5-5	6.14 4.37 5.85 ACC)	Pos. Starter C Adrian Casanov 1B Andy D'Alessio 2B Taylor Harbin
P P P 20 Pos.	Ryan Mottl Mike Paradis Brian Adams 00 (51-18 OV Starter	Jr. Jr. Jr. ERALI CI.	17 16 9 1, 1	4-8 6-1 5-5 7-7 PS	6.14 4.37 5.85 ACC) BA	Pos. Starter C Adrian Casanov 1B Andy D'Alessio 2B Taylor Harbin SS Stan Widmann
P P P 20 Pos. C	Ryan Mottl Mike Paradis Brian Adams 00 (51-18 OV Starter Brian Ellis	Jr. Jr. Jr. ERALI CI. Sr.	17 16 9 L, 1 ' S 60	4-8 6-1 5-5 7-7 PS 60	6.14 4.37 5.85 ACC) BA .283	Pos. Starter C Adrian Casanov 1B Andy D'Alessio 2B Taylor Harbin SS Stan Widmann 3B Herman Demm
P P P 20 Pos. C 1B	Ryan Mottl Mike Paradis Brian Adams 00 (51-18 OV Starter Brian Ellis Mike Calitri	Jr. Jr. Jr. ERALI CI. Sr. Jr.	17 16 9 L, 1 ' S 60 38	4-8 6-1 5-5 7-7 PS 60 33	6.14 4.37 5.85 ACC) BA .283	Pos. Starter C Adrian Casanov 1B Andy D'Alessio 2B Taylor Harbin SS Stan Widmann 3B Herman Demm LF Tyler Colvin
P P P 20 Pos. C 1B 2B	Ryan Mottl Mike Paradis Brian Adams 00 (51-18 OV Starter Brian Ellis Mike Calitri Ryan Riley	Jr. Jr. Jr. ERALI CI. Sr. Jr. Jr.	17 16 9 L, 1 S 60 38 52	4-8 6-1 5-5 7-7 PS 60 33 50	6.14 4.37 5.85 ACC) BA .283 .285 .298	Pos. Starter C Adrian Casanov 1B Andy D'Alessio 2B Taylor Harbin SS Stan Widmann 3B Herman Demm LF Tyler Colvin CF Brad Chalk
P P P Pos. C 1B 2B SS	Ryan Mottl Mike Paradis Brian Adams 00 (51-18 OV Starter Brian Ellis Mike Calitri Ryan Riley Jeff Baker	Jr. Jr. Jr. ERALI CI. Sr. Jr. Jr. Fr.	17 16 9 ., 1 s 60 38 52 67	4-8 6-1 5-5 7-7 PS 60 33 50 64	6.14 4.37 5.85 ACC) BA .283 .285 .298 .313	Pos. Starter C Adrian Casanov 1B Andy D'Alessio 2B Taylor Harbin SS Stan Widmann 3B Herman Demm LF Tyler Colvin
P P P Pos. C 1B 2B SS 3B	Ryan Mottl Mike Paradis Brian Adams 00 (51-18 OV Starter Brian Ellis Mike Calitri Ryan Riley Jeff Baker Khalil Greene	Jr. Jr. Jr. ERALI CI. Sr. Jr. Jr. Fr. So.	17 16 9 L, 1 s 60 38 52 67 69	4-8 6-1 5-5 7-7 PS 60 33 50 64 69	6.14 4.37 5.85 ACC) BA .283 .285 .298 .313 .364	Pos. Starter C Adrian Casanov 1B Andy D'Alessio 2B Taylor Harbin SS Stan Widmann 3B Herman Demm LF Tyler Colvin CF Brad Chalk RF Travis Storrer
P P P Pos. C 1B 2B SS 3B LF	Ryan Mottl Mike Paradis Brian Adams 00 (51-18 OV Starter Brian Ellis Mike Calitri Ryan Riley Jeff Baker Khalil Greene Casey Stone	Jr. Jr. Jr. ERALI CI. Sr. Jr. Jr. Fr. So. Jr.	17 16 9 L, 1 S 60 38 52 67 69	4-8 6-1 5-5 7-7 PS 60 33 50 64 69 54	6.14 4.37 5.85 ACC) BA .283 .285 .298 .313 .364 .357	Pos. Starter C Adrian Casanov 1B Andy D'Alessio 2B Taylor Harbin SS Stan Widmann 3B Herman Demm LF Tyler Colvin CF Brad Chalk RF Travis Storrer
P P P P P P P P P P P P P P P P P P P	Ryan Mottl Mike Paradis Brian Adams 00 (51-18 OV Starter Brian Ellis Mike Calitri Ryan Riley Jeff Baker Khalil Greene	Jr. Jr. Jr. ERALI CI. Sr. Jr. Jr. Fr. So.	17 16 9 L, 1 s 60 38 52 67 69	4-8 6-1 5-5 7-7 PS 60 33 50 64 69	6.14 4.37 5.85 ACC) BA .283 .285 .298 .313 .364	Pos. Starter C Adrian Casanov 1B Andy D'Alessio 2B Taylor Harbin SS Stan Widmann 3B Herman Demm LF Tyler Colvin CF Brad Chalk RF Travis Storrer DH Kris Harvey
P P P Pos. C 1B 2B SS 3B LF CF RF	Ryan Mottl Mike Paradis Brian Adams 00 (51-18 OV Starter Brian Ellis Mike Calitri Ryan Riley Jeff Baker Khalil Greene Casey Stone Patrick Boyd	Jr. Jr. Jr. ERALI CI. Sr. Jr. Fr. So. Jr. Jr.	17 16 9 L, 1 s 60 38 52 67 69 69	4-8 6-1 5-5 7-7 PS 60 33 50 64 69 54	6.14 4.37 5.85 ACC) BA .283 .285 .298 .313 .364 .357 .293	Pos. Starter C Adrian Casanov 1B Andy D'Alessio 2B Taylor Harbin SS Stan Widmann 3B Herman Demm LF Tyler Colvin CF Brad Chalk RF Travis Storrer DH Kris Harvey Pos. Starter P Robert Rohrbat P Josh Cribb
P P P Pos. C 1B 2B SS 3B LF CF RF	Ryan Mottl Mike Paradis Brian Adams 00 (51-18 OV Starter Brian Ellis Mike Calitri Ryan Riley Jeff Baker Khalil Greene Casey Stone Patrick Boyd Justin Singleton	Jr. Jr. Jr. Cl. Sr. Jr. Jr. Fr. So. Jr. Jr. Jr.	17 16 9 1 , 1 , 1 , 5 60 38 52 67 69 69 69 33	4-8 6-1 5-5 7-7 PS 60 33 50 64 69 54 69 33	6.14 4.37 5.85 ACC) BA .283 .285 .298 .313 .364 .357 .293 .294	Pos. Starter C Adrian Casanov 1B Andy D'Alessio 2B Taylor Harbin SS Stan Widmann 3B Herman Demm LF Tyler Colvin CF Brad Chalk RF Travis Storrer DH Kris Harvey Pos. Starter P Robert Rohrbau
P P P P P P P P P P P P P P P P P P P	Ryan Mottl Mike Paradis Brian Adams 00 (51-18 OV Starter Brian Ellis Mike Calitri Ryan Riley Jeff Baker Khalil Greene Casey Stone Patrick Boyd Justin Singleton	Jr. Jr. Jr. Cl. Sr. Jr. Jr. Fr. So. Jr. Jr. Jr.	17 16 9 1 , 1 , 1 , 5 60 38 52 67 69 69 69 33	4-8 6-1 5-5 7-7 PS 60 33 50 64 69 54 69 33	6.14 4.37 5.85 ACC) BA .283 .285 .298 .313 .364 .357 .293 .294 .230 ERA	Pos. Starter C Adrian Casanov 1B Andy D'Alessio 2B Taylor Harbin SS Stan Widmann 3B Herman Demm LF Tyler Colvin CF Brad Chalk RF Travis Storrer DH Kris Harvey Pos. Starter P Robert Rohrbat P Josh Cribb P Kris Harvey
P P P P P P P P P P P P P P P P P P P	Ryan Mottl Mike Paradis Brian Adams 00 (51-18 OV Starter Brian Ellis Mike Calitri Ryan Riley Jeff Baker Khalil Greene Casey Stone Patrick Boyd Justin Singleton Jarrod Schmidt Starter Ryan Mottl	Jr. Jr. Jr. Jr. CI. Sr. Jr. So. Jr. Jr. Fr. So. Jr. Jr. Fr. CI. Sr.	17 16 9 S 60 38 52 67 69 69 69 33 40 S	4-8 6-1 5-5 7-7 PS 60 33 50 64 69 54 69 33 27 W-L	6.14 4.37 5.85 ACC) BA .283 .285 .298 .313 .364 .357 .293 .294 .230 ERA 3.70	Pos. Starter C Adrian Casanov 1B Andy D'Alessio 2B Taylor Harbin SS Stan Widmann 3B Herman Demm LF Tyler Colvin CF Brad Chalk RF Travis Storrer DH Kris Harvey Pos. Starter P Robert Rohrbat P Josh Cribb P Kris Harvey 2006 (53-16 C
P P P P P P P P P P P P P P P P P P P	Ryan Mottl Mike Paradis Brian Adams 00 (51-18 OV Starter Brian Ellis Mike Calitri Ryan Riley Jeff Baker Khalil Greene Casey Stone Patrick Boyd Justin Singleton Jarrod Schmidt Starter Ryan Mottl Scott Berney	Jr. Jr. Jr. Jr. CI. Sr. Jr. So. Jr. Jr. Fr. So. Jr. Jr. Fr. So. Sr. Sr.	17 16 9 S 60 38 52 67 69 69 33 40 S	4-8 6-1 5-5 PS 60 33 50 64 69 54 69 33 27 W-L 10-4	6.14 4.37 5.85 ACC) BA .283 .285 .298 .313 .364 .357 .293 .294 .230 ERA 3.70 3.39	Pos. Starter C Adrian Casanov 1B Andy D'Alessio 2B Taylor Harbin SS Stan Widmann 3B Herman Demm LF Tyler Colvin CF Brad Chalk RF Travis Storrer DH Kris Harvey Pos. Starter P Robert Rohrbat P Josh Cribb P Kris Harvey 2006 (53-16 C Pos. Starter
P P P P P P P P P P P P P P P P P P P	Ryan Mottl Mike Paradis Brian Adams 00 (51-18 OV Starter Brian Ellis Mike Calitri Ryan Riley Jeff Baker Khalil Greene Casey Stone Patrick Boyd Justin Singleton Jarrod Schmidt Starter Ryan Mottl	Jr. Jr. Jr. Jr. CI. Sr. Jr. So. Jr. Jr. Fr. So. Jr. Jr. Fr. CI. Sr.	17 16 9 S 60 38 52 67 69 69 69 33 40 S	4-8 6-1 5-5 7-7 PS 60 33 50 64 69 54 69 33 27 W-L	6.14 4.37 5.85 ACC) BA .283 .285 .298 .313 .364 .357 .293 .294 .230 ERA 3.70	Pos. Starter C Adrian Casanov 1B Andy D'Alessio 2B Taylor Harbin SS Stan Widmann 3B Herman Demm LF Tyler Colvin CF Brad Chalk RF Travis Storrer DH Kris Harvey Pos. Starter P Robert Rohrbat P Josh Cribb P Kris Harvey 2006 (53-16 C Pos. Starter C Adrian Casanov
P P P P P P P P P P P P P P P P P P P	Ryan Mottl Mike Paradis Brian Adams 00 (51-18 OV Starter Brian Ellis Mike Calitri Ryan Riley Jeff Baker Khalil Greene Casey Stone Patrick Boyd Justin Singleton Jarrod Schmidt Starter Ryan Mottl Scott Berney Jarrod Schmidt	Jr. Jr. Jr. CI. Sr. Jr. So. Jr. Jr. Fr. So. Jr. Fr. Fr. Fr. Fr. Fr.	17 16 9 -, 1' s 60 38 52 67 69 69 69 33 40 - s 19 17	4-8 6-1 5-5 7-7 PS 60 33 50 64 69 54 69 33 27 W-L 10-4 9-0	6.14 4.37 5.85 BA .283 .313 .364 .357 .293 .294 .230 ERA 3.370 3.39 3.61	Pos. Starter C Adrian Casanov 1B Andy D'Alessio 2B Taylor Harbin SS Stan Widmann 3B Herman Demm LF Tyler Colvin CF Brad Chalk RF Travis Storrer DH Kris Harvey Pos. Starter P Robert Rohrbat P Josh Cribb P Kris Harvey 2006 (53-16 C Pos. Starter C Adrian Casanov 1B Andy D'Alessio
P P P P P P P P P P P P P P P P P P P	Ryan Mottl Mike Paradis Brian Adams 00 (51-18 OV Starter Brian Ellis Mike Calitri Ryan Riley Jeff Baker Khalil Greene Casey Stone Patrick Boyd Justin Singleton Jarrod Schmidt Starter Ryan Mottl Scott Berney Jarrod Schmidt 01 (41-22 OV	Jr. Jr. Jr. Cl. Sr. Jr. Fr. So. Jr. Jr. Cr. Fr. Fr. Fr. Fr. Fr. Fr. Fr. Fr. Fr. F	17 16 9 -, 1' s 60 38 52 67 69 69 33 40 - s 19 17 15	4-8 6-1 5-5 7-7 PS 60 33 50 64 69 54 69 27 W-L 10-4 9-4	6.14 4.37 5.85 BA .283 .285 .298 .313 .364 .357 .293 .294 .230 ERA 3.70 3.39 3.61	Pos. Starter C Adrian Casanov 1B Andy D'Alessio 2B Taylor Harbin SS Stan Widmann 3B Herman Demm LF Tyler Colvin CF Brad Chalk RF Travis Storrer DH Kris Harvey Pos. Starter P Robert Rohrbat P Josh Cribb P Kris Harvey 2006 (53-16 C Pos. Starter C Adrian Casanov 1B Andy D'Alessio 2B Taylor Harbin
P P P P P P P P P P P P P P P P P P P	Ryan Mottl Mike Paradis Brian Adams 00 (51-18 OV Starter Brian Ellis Mike Calitri Ryan Riley Jeff Baker Khalil Greene Casey Stone Patrick Boyd Justin Singleton Jarrod Schmidt Starter Ryan Mottl Scott Berney Jarrod Schmidt 01 (41-22 OV Starter	Jr. Jr. Jr. CI. Sr. Jr. Fr. So. Jr. Jr. Fr. CI. Sr. Fr. EFALI	17 16 9 -, 1 s 60 38 52 67 69 69 33 40 s 19 17 15	4-8 6-1 5-5 7-7 / PS 60 33 50 64 69 54 69 33 27 W-L 10-4 9-0	6.14 4.37 5.85 BA .283 .285 .298 .313 .364 .357 .293 .294 .230 ERA 3.70 3.39 3.61	Pos. Starter C Adrian Casanov 1B Andy D'Alessio 2B Taylor Harbin SS Stan Widmann 3B Herman Demm LF Tyler Colvin CF Brad Chalk RF Travis Storrer DH Kris Harvey Pos. Starter P Robert Rohrbat P Josh Cribb P Kris Harvey 2006 (53-16 C Pos. Starter C Adrian Casanov 1B Andy D'Alessio 2B Taylor Harbin SS Stan Widmann
P P P P P P P P P P P P P P P P P P P	Ryan Mottl Mike Paradis Brian Adams 00 (51-18 OV Starter Brian Ellis Mike Calitri Ryan Riley Jeff Baker Khalil Greene Casey Stone Patrick Boyd Justin Singleton Jarrod Schmidt Starter Ryan Mottl Scott Berney Jarrod Schmidt 01 (41-22 OV Starter Steve Pyzik	Jr. Jr. Jr. Cl. Sr. Jr. Sr. Jr. So. Jr. Fr. So. Jr. Fr. Fr. EFRALI Cl. So.	17 16 9 8 60 38 52 67 69 69 33 40 \$ \$ \$ \$ \$ \$ \$ \$ \$ \$ \$ \$ \$ \$ \$ \$ \$ \$	4-8 6-1 5-5 7-7 PS 60 33 50 64 69 54 69 33 27 W-L 10-4 9-0 PS 41	6.14 4.37 5.85 ACC) BA .283 .285 .298 .313 .364 .293 .294 .230 ERA 3.70 3.39 3.61 ACC) BA	Pos. Starter C Adrian Casanov 1B Andy D'Alessio 2B Taylor Harbin SS Stan Widmann 3B Herman Demm LF Tyler Colvin CF Brad Chalk RF Travis Storrer DH Kris Harvey Pos. Starter P Robert Rohrbat P Josh Cribb P Kris Harvey 2006 (53-16 C Pos. Starter C Adrian Casanov 1B Andy D'Alessio 2B Taylor Harbin
P P P P P P P P P P P P P P P P P P P	Ryan Mottl Mike Paradis Brian Adams 00 (51-18 OV Starter Brian Ellis Mike Calitri Ryan Riley Jeff Baker Khalil Greene Casey Stone Patrick Boyd Justin Singleton Jarrod Schmidt Starter Starter Steve Pyzik Michael Johnson	Jr. Jr. Jr. Cl. Sr. Jr. So. Jr. Fr. Cl. Sr. Fr. Cl. Sr. Sr. Sr. Sr. Sr. Sr. So. Sr. Sr. So. Sr. Sr. Sr. Sr. So. So.	17 16 9 60 38 52 67 69 69 33 40 S 19 17 15 S	4-8 6-1 5-5 7-7/ PS 60 33 50 64 69 54 69 33 27 W-L 10-4 9-0 7-7/ PS 8-1 10-4 9-0	6.14 4.37 5.85 ACC) BA .283 .285 .298 .313 .364 .293 .294 .230 ERA 3.70 3.39 3.61 ACC) BA .275 .321	Pos. Starter C Adrian Casanov 1B Andy D'Alessio 2B Taylor Harbin SS Stan Widmann 3B Herman Demm LF Tyler Colvin CF Brad Chalk RF Travis Storrer DH Kris Harvey Pos. Starter P Robert Rohrbat P Josh Cribb P Kris Harvey 2006 (53-16 C Pos. Starter C Adrian Casanov 1B Andy D'Alessio 2B Taylor Harbin SS Stan Widmann 3B Marquez Smith
P P P P P P P P P P P P P P P P P P P	Ryan Mottl Mike Paradis Brian Adams 00 (51-18 OV Starter Brian Ellis Mike Calitri Ryan Riley Jeff Baker Khalil Greene Casey Stone Patrick Boyd Justin Singleton Jarrod Schmidt Starter Ryan Mottl Scott Berney Jarrod Schmidt 01 (41-22 OV Starter Steve Pyzik	Jr. Jr. Jr. Cl. Sr. Jr. Sr. Jr. So. Jr. Fr. So. Jr. Fr. Fr. EFRALI Cl. So.	17 16 9 8 60 38 52 67 69 69 33 40 \$ \$ \$ \$ \$ \$ \$ \$ \$ \$ \$ \$ \$ \$ \$ \$ \$ \$	4-8 6-1 5-5 7-7 PS 60 33 50 64 69 54 69 33 27 W-L 10-4 9-0 PS 41	6.14 4.37 5.85 ACC) BA .283 .285 .298 .313 .364 .293 .294 .230 ERA 3.70 3.39 3.61 ACC) BA .275 .293	Pos. Starter C Adrian Casanov 1B Andy D'Alessio 2B Taylor Harbin SS Stan Widmann 3B Herman Demm LF Tyler Colvin CF Brad Chalk RF Travis Storrer DH Kris Harvey Pos. Starter P Robert Rohrbau P Josh Cribb P Kris Harvey 2006 (53-16 C Pos. Starter C Adrian Casanov 1B Andy D'Alessio 2B Taylor Harbin SS Stan Widmann 3B Marquez Smith LF Tyler Colvin
P P P P P P S. 3B LF CF RF DH P P P P P P P P P P P P P S. C 1B 2B SS	Ryan Mottl Mike Paradis Brian Adams 00 (51-18 OV Starter Brian Ellis Mike Calitri Ryan Riley Jeff Baker Khalil Greene Casey Stone Patrick Boyd Justin Singleton Jarrod Schmidt Starter Ryan Mottl Scott Berney Jarrod Schmidt 01 (41-22 OV Starter Steve Pyzik Michael Johnson Ryan Riley	Jr. Jr. CI. Sr. Jr. So. Jr. Fr. CS. Fr. CI. Sr. Sr. Sr. Sr. Sr. Sr. Sr. Sr. Sr. Sr	17 16 9 60 38 52 67 69 69 33 40 S 19 17 15 S 41 58	4-8 6-1 5-5 7-7/PS 60 33 50 64 69 54 69 33 27 W-L 10-4 9-0 7-7/PS 41 55 58	6.14 4.37 5.85 ACC) BA .283 .285 .298 .313 .364 .293 .294 .230 ERA 3.70 3.39 3.61 ACC) BA .275 .321	Pos. Starter C Adrian Casanov 1B Andy D'Alessio 2B Taylor Harbin SS Stan Widmann 3B Herman Demm LF Tyler Colvin CF Brad Chalk RF Travis Storrer DH Kris Harvey Pos. Starter P Robert Rohrbau P Josh Cribb P Kris Harvey 2006 (53-16 C Pos. Starter C Adrian Casanov 1B Andy D'Alessio 2B Taylor Harbin SS Stan Widmann 3B Marquez Smith LF Tyler Colvin CF Brad Chalk
P P P P P P P P P P P P P P P P P P P	Ryan Mottl Mike Paradis Brian Adams 00 (51-18 OV Starter Brian Ellis Mike Calitri Ryan Riley Jeff Baker Khalil Greene Casey Stone Patrick Boyd Justin Singleton Jarrod Schmidt Starter Ryan Mottl Scott Berney Jarrod Schmidt 01 (41-22 OV Starter Steve Pyzik Michael Johnson Ryan Riley Khalil Greene	Jr. Jr. Jr. Jr. Cl. Sr. Jr. So. Jr. Fr. So. Fr. Sr. Fr. Sr. Fr. Sr. Fr. Sr. Fr. So. So. So.	17 16 9 8 60 38 52 67 69 69 33 40 \$\$\$\$\$\$\$\$\$\$\$\$\$\$\$\$\$\$\$\$\$\$\$\$\$\$\$\$\$\$\$\$\$	4-8 6-1 5-5 7-7 / PS 60 33 50 64 69 33 27 W-L 10-4 9-0 9-7 9-7 / PS 41 55 58 55	6.14 4.37 5.85 ACC) BA .283 .285 .298 .313 .364 .357 .293 .294 .230 ERA 3.70 3.39 3.61 ACC) BA .275 .321 .321 .333	Pos. Starter C Adrian Casanov 1B Andy D'Alessio 2B Taylor Harbin SS Stan Widmann 3B Herman Demm LF Tyler Colvin CF Brad Chalk RF Travis Storrer DH Kris Harvey Pos. Starter P Robert Rohrbat P Josh Cribb P Kris Harvey 2006 (53-16 C Pos. Starter C Adrian Casanov 1B Andy D'Alessio 2B Taylor Harbin SS Stan Widmann 3B Marquez Smith LF Tyler Colvin CF Brad Chalk RF Travis Storrer DH Herman Demm
P P P P P P P P P P P P P P P P P P P	Ryan Mottl Mike Paradis Brian Adams 00 (51-18 OV Starter Brian Ellis Mike Calitri Ryan Riley Jeff Baker Khalil Greene Casey Stone Patrick Boyd Justin Singleton Jarrod Schmidt Starter Ryan Mottl Scott Berney Jarrod Schmidt 01 (41-22 OV Starter Steve Pyzik Michael Johnson Ryan Riley Khalil Greene Casey Stone Chad Coder	Jr. Jr. Jr. Jr. Cl. Sr. So. Jr. Fr. Cl. Sr. Sr. Fr. Sr. Fr. So. So. So. So. So.	17 16 9 60 38 52 67 69 69 33 40 \$ \$ \$ \$ \$ \$ \$ \$ \$ \$ \$ \$ \$ \$ \$ \$ \$ \$	4-8 6-1 5-5 7-7 / PS 60 33 35 50 64 69 54 69 54 10-4 9-0 9-7 7-7 / PS 85 55 58 55 52 61 54	6.14 4.37 5.85 ACC) BA .283 .313 .364 .294 .230 ERA 3.70 3.39 3.61 ACC) BA .275 .321 .291 .303 .369 .275	Pos. Starter C Adrian Casanov 1B Andy D'Alessio 2B Taylor Harbin SS Stan Widmann 3B Herman Demm LF Tyler Colvin CF Brad Chalk RF Travis Storrer DH Kris Harvey Pos. Starter P Robert Rohrbau P Josh Cribb P Kris Harvey 2006 (53-16 C Pos. Starter C Adrian Casanov 1B Andy D'Alessio 2B Taylor Harbin SS Stan Widmann 3B Marquez Smith LF Tyler Colvin CF Brad Chalk RF Travis Storrer DH Herman Demm Pos. Starter
P P P P P P P P P P P P P P P P P P P	Ryan Mottl Mike Paradis Brian Adams 00 (51-18 OV Starter Brian Ellis Mike Calitri Ryan Riley Jeff Baker Casey Stone Patrick Boyd Justin Singleton Jarrod Schmidt Starter Ryan Mottl Scott Berney Jarrod Schmidt 01 (41-22 OV Starter Steve Pyzik Michael Johnson Ryan Riley Khalil Greene Jeff Baker Casey Stone	Jr. Jr. Jr. Jr. Cl. Sr. So. Jr. Jr. Fr. So. Jr. Jr. Jr. Jr. Jr. Jr. Jr. Jr. Jr. Jr	17 16 9 60 38 52 67 69 69 33 40 \$ \$ \$ \$ \$ \$ \$ \$ \$ \$ \$ \$ \$ \$ \$ \$ \$ \$	4-8 6-1 5-5 7-7 PS 60 33 50 64 69 54 9-4 9-0 7-7 PS 41 55 58 55 52 61 54	6.14 4.37 5.85 ACC) BA 2.283 2.295 3.364 3.57 2.293 3.294 2.230 ERA 3.70 3.39 3.61 4ACC) BA 2.275 3.303 3.369 3.369 3.369 3.369 3.369 3.369 3.270 2.270 2.250	Pos. Starter C Adrian Casanov 1B Andy D'Alessio 2B Taylor Harbin SS Stan Widmann 3B Herman Demm LF Tyler Colvin CF Brad Chalk RF Travis Storrer DH Kris Harvey Pos. Starter P Robert Rohrbau P Josh Cribb P Kris Harvey 2006 (53-16 C Pos. Starter C Adrian Casanov 1B Andy D'Alessio 2B Taylor Harbin SS Stan Widmann 3B Marquez Smith LF Tyler Colvin CF Brad Chalk RF Travis Storrer DH Herman Demm Pos. Starter P Stephen Faris
P P P P P P P P P P P P P P P P P P P	Ryan Mottl Mike Paradis Brian Adams 00 (51-18 OV Starter Brian Ellis Mike Calitri Ryan Riley Jeff Baker Khalil Greene Casey Stone Patrick Boyd Justin Singleton Jarrod Schmidt Starter Ryan Mottl Scott Berney Jarrod Schmidt 01 (41-22 OV Starter Steve Pyzik Michael Johnson Ryan Riley Khalil Greene Casey Stone Chad Coder	Jr. Jr. Jr. Jr. Cl. Sr. So. Jr. Fr. Cl. Sr. Sr. Fr. Sr. Fr. So. So. So. So. So.	17 16 9 60 38 52 67 69 69 33 40 \$ \$ \$ \$ \$ \$ \$ \$ \$ \$ \$ \$ \$ \$ \$ \$ \$ \$	4-8 6-1 5-5 7-7 / PS 60 33 35 50 64 69 54 69 54 10-4 9-0 9-7 7-7 / PS 85 55 58 55 52 61 54	6.14 4.37 5.85 ACC) BA .283 .313 .364 .294 .230 ERA 3.70 3.39 3.61 ACC) BA .275 .321 .291 .303 .369 .275	Pos. Starter C Adrian Casanov 1B Andy D'Alessio 2B Taylor Harbin SS Stan Widmann 3B Herman Demm LF Tyler Colvin CF Brad Chalk RF Travis Storrer DH Kris Harvey Pos. Starter P Robert Rohrbat P Josh Cribb P Kris Harvey 2006 (53-16 C Pos. Starter C Adrian Casanov 1B Andy D'Alessio 2B Taylor Harbin SS Stan Widmann 3B Marquez Smith LF Tyler Colvin CF Brad Chalk RF Travis Storrer DH Herman Demm Pos. Starter P Stephen Faris P Jason Berken
P P P P P P P P P P P P P P P P P P P	Ryan Mottl Mike Paradis Brian Adams 00 (51-18 OV Starter Brian Ellis Mike Calitri Ryan Riley Jeff Baker Khalil Greene Casey Stone Patrick Boyd Justin Singleton Jarrod Schmidt Starter Ryan Mottl Scott Berney Jarrod Schmidt 01 (41-22 OV Starter Steve Pyzik Michael Johnson Ryan Riley Jeff Baker Casey Stone Chad Coder Kyle Frank Jarrod Schmidt	Jr. Jr. Jr. Cl. Sr. Jr. So. Jr. Fr. So. Jr. Fr. So. Jr. Sr. Sr. Sr. Sr. Sr. So. So. So. So. So. So. So.	17 16 9 5 60 38 52 67 69 69 69 17 15 8 8 58 63 60 62 55 55 54	4-8 6-1 5-5 7-7 / PS 60 33 50 64 69 33 27 W-L 10-4 9-0 7-7 / PS 58 55 52 61 54 54	6.14 4.37 5.85 ACC) BA .283 .298 .313 .364 .293 .294 .230 ERA 3.70 3.39 3.61 ACC) BA .275 .321 .291 .293 .321 .293 .294 .295 .321 .295 .321 .295 .321 .295 .321 .295 .321 .295 .321 .295 .321 .295 .321 .295 .321 .325 .325 .325 .325 .325 .325 .325 .325	Pos. Starter C Adrian Casanov 1B Andy D'Alessio 2B Taylor Harbin SS Stan Widmann 3B Herman Demm LF Tyler Colvin CF Brad Chalk RF Travis Storrer DH Kris Harvey Pos. Starter P Robert Rohrbau P Josh Cribb P Kris Harvey 2006 (53-16 C Pos. Starter C Adrian Casanov 1B Andy D'Alessio 2B Taylor Harbin SS Stan Widmann 3B Marquez Smith LF Tyler Colvin CF Brad Chalk RF Travis Storrer DH Herman Demm Pos. Starter P Stephen Faris
P P P P P P P P P P P P P P P P P P P	Ryan Mottl Mike Paradis Brian Adams 00 (51-18 OV Starter Brian Ellis Mike Calitri Ryan Riley Jeff Baker Khalil Greene Casey Stone Patrick Boyd Justin Singleton Jarrod Schmidt Starter Starter Steve Pyzik Michael Johnson Ryan Riley Khalil Greene Casey Stone Chad Coder Kyle Frank Jarrod Schmidt	Jr. Jr. Jr. Cl. Sr. Jr. So. Jr. Fr. So. Jr. Fr. Cl. Sr. Fr. Cl. Sr. Sr. Sr. Fr. Cl. So. So. So. So. So. Cl.	17 16 9 8 60 38 52 67 69 9 33 40 \$ \$ \$ \$ \$ \$ \$ \$ \$ \$ \$ \$ \$ \$ \$ \$ \$ \$	4-8 6-1 5-5 7-7 / PS 60 33 50 64 69 54 69 54 10-4 9-0 7-7 / PS 55 58 55 55 52 61 54 54 54 55 54 55 56 66 69 54 54 55 56 56 56 56 56 56 56 56 56 56 56 56	6.14 4.37 5.85 ACC) BA .283 .313 .364 .294 .230 ERA .230 3.369 3.361 .291 .303 .321 .291 .303 .364 .230 .294 .230 .294 .230 .295 .321 .291 .291 .291 .291 .291 .291 .291 .2	Pos. Starter C Adrian Casanov 1B Andy D'Alessio 2B Taylor Harbin SS Stan Widmann 3B Herman Demm LF Tyler Colvin CF Brad Chalk RF Travis Storrer DH Kris Harvey Pos. Starter P Robert Rohrbau P Josh Cribb P Kris Harvey 2006 (53-16 C Pos. Starter C Adrian Casanov 1B Andy D'Alessio 2B Taylor Harbin SS Stan Widmann 3B Marquez Smith LF Tyler Colvin CF Brad Chalk RF Travis Storrer DH Herman Demm Pos. Starter P Stephen Faris P Jason Berken P Josh Cribb
P P P P P P P P P P P P P P P P P P P	Ryan Mottl Mike Paradis Brian Adams 00 (51-18 OV Starter Brian Ellis Mike Calitri Ryan Riley Jeff Baker Khalil Greene Casey Stone Patrick Boyd Justin Singleton Jarrod Schmidt Starter Ryan Mottl Scott Berney Jarrod Schmidt 01 (41-22 OV Starter Steve Pyzik Michael Johnson Ryan Riley Khalil Greene Jeff Baker Casey Stone Chad Coder Kyle Frank Jarrod Schmidt	Jr. Jr. Jr. Cl. Sr. Jr. Jr. Jr. So. Jr. Jr. Sr. Sr. Sr. Sr. Sr. So. So. So. So. Cl. Jr. Jr. Jr. Sr. Sr. So. So.	17 16 9 (60 38 52 67 69 69 33 40 s 19 17 15 s 41 58 63 60 62 55 51 54	4-8 6-1 5-5 7-7//PS 60 64 69 33 27 W-L 10-4 9-0 7-7//PS 55 55 52 61 64 9-0 41 55 55 55 52 61 46 94 46 95 44 55 55 55 56 67 7-7//PS 56 56 57 57 57 57 57 57 57 57 57 57 57 57 57	6.14 4.37 5.85 ACC) BA 2.283 2.285 2.298 3.313 3.364 2.294 3.370 3.39 3.61 ACC) BA 4.275 3.303 3.369 3.369 3.369 3.294 2.270 2.255 2.256 2.258	Pos. Starter C Adrian Casanov 1B Andy D'Alessio 2B Taylor Harbin SS Stan Widmann 3B Herman Demm LF Tyler Colvin CF Brad Chalk RF Travis Storrer DH Kris Harvey Pos. Starter P Robert Rohrbat P Josh Cribb P Kris Harvey 2006 (53-16 C Pos. Starter C Adrian Casanov 1B Andy D'Alessio 2B Taylor Harbin SS Stan Widmann 3B Marquez Smith LF Tyler Colvin CF Brad Chalk RF Travis Storrer DH Herman Demm Pos. Starter P Stephen Faris P Jason Berken P Josh Cribb 2007 (41-23 0
P P P P P P P P P P P P P P P P P P P	Ryan Mottl Mike Paradis Brian Adams 00 (51-18 OV Starter Brian Ellis Mike Calitri Ryan Riley Jeff Baker Khalil Greene Casey Stone Patrick Boyd Justin Singleton Jarrod Schmidt Starter Starter Steve Pyzik Michael Johnson Ryan Riley Khalil Greene Casey Stone Chad Coder Kyle Frank Jarrod Schmidt	Jr. Jr. Jr. Cl. Sr. Jr. So. Jr. Fr. So. Jr. Fr. Cl. Sr. Fr. Cl. Sr. Sr. Sr. Fr. Cl. So. So. So. So. So. Cl.	17 16 9 8 60 38 52 67 69 9 33 40 \$ \$ \$ \$ \$ \$ \$ \$ \$ \$ \$ \$ \$ \$ \$ \$ \$ \$	4-8 6-1 5-5 7-7 / PS 60 33 50 64 69 54 69 54 10-4 9-0 7-7 / PS 55 58 55 55 52 61 54 54 54 55 54 55 56 66 69 54 54 55 56 56 56 56 56 56 56 56 56 56 56 56	6.14 4.37 5.85 ACC) BA .283 .313 .364 .294 .230 ERA .230 3.369 3.361 .291 .303 .321 .291 .303 .364 .230 .294 .230 .294 .230 .295 .321 .291 .291 .291 .291 .291 .291 .291 .2	Pos. Starter C Adrian Casanov 1B Andy D'Alessio 2B Taylor Harbin SS Stan Widmann 3B Herman Demm LF Tyler Colvin CF Brad Chalk RF Travis Storrer DH Kris Harvey Pos. Starter P Robert Rohrbau P Josh Cribb P Kris Harvey 2006 (53-16 C Pos. Starter C Adrian Casanov 1B Andy D'Alessio 2B Taylor Harbin SS Stan Widmann 3B Marquez Smith LF Tyler Colvin CF Brad Chalk RF Travis Storrer DH Herman Demm Pos. Starter P Stephen Faris P Jason Berken P Josh Cribb

 2002 (54-17 OVERALL, 16-8 ACC)

 Pos. Starter
 Cl. S
 PS
 BA

 C
 Steve Pyzik
 Jr. 36
 36
 .169

1B Michael Johnson

71

Jr.

71 .384

2B D	David Slevin	Jr.	56	55	.284
SS K	Khalil Greene	Sr.	71	67	.470
3B J	eff Baker	Jr.	67	65	.325
LF L	J. DeMaino	Jr.	30	29	.291
	(yle Frank	Jr.	70	61	.324
	arrod Schmidt	Jr.	65	64	.304
DH J	leff Hourigan	Fr.	39	33	.275
	Starter	CI.		W-L	ERA
	Steve Reba	Sr.		13-4	4.39
	Matt Henrie	Jr.		13-5	3.12
P S	Steven Jackson	So.	12	6-1	5.37
	2 /20 00 01/5		4.	- ~ .	
	3 (39-22 OVE I		., I : S		
	Starter Steve Pyzik	CI. Sr.	26	PS 26	.305
	Michael Johnson	Sr.	58	58	.338
	David Slevin	Sr.	48	48	.330
	Russell Triplett	Jr.	60	60	.335
	Brad McCann	So.	60	60	.347
	Ryan Hub	Jr.	34	23	.260
	(yle Frank	Sr.	59	59	.322
	Zane Green	Jr.	41	41	.326
	Herman Demmink	Fr.	30	16	.330
Pos. S	Starter	CI.	S	W-L	ERA
	yler Lumsden	So.	16	8-2	3.77
	Steven Jackson	Jr.	13	7-3	4.27
	ason Berken	Fr.	8	4-2	3.19
_					
	4 (39-26 OVER	ALL	, 14		
	Starter	CI.	S	PS	BA
	ou Santangelo	Jr.	64	64	.300
	Andy D'Alessio	Fr.	51	50	.333
	Herman Demmink	So.	45	40	.270
	Russell Triplett	Sr.	65	65	.304
	Brad McCann	Jr.	63	63	.379
	ony Sipp	Jr.	51	29	.280
	Garrick Evans	Jr.	37	37	.308
	ravis Storrer	So.	53	25	.315
DH k	Kris Harvey	So.	51	21	.335
		٠.	_		
	Starter	CI.	1.4	W-L	ERA
	Kris Harvey	So.	14	6-0	5.40
	yler Lumsden	Jr.	14	5-4	3.98
r h	Robert Rohrbaugh	So.	12	4-5	3.99
	5 (43-23 OVE I	DALI	2.	1.9 4	(CC)
200					
Pos. S	Starter	CI.	Ś	PS	ВА
Pos. S	Starter Adrian Casanova	CI. Jr.	S 64		BA
Pos. S C A 1B A	Starter Adrian Casanova Andy D'Alessio	Jr. So.	Ś	PS 64 60	.238 .276
Pos. S C A 1B A 2B T	Starter Adrian Casanova	CI. Jr.	S 64 60	PS 64	.238 .276 .343
Pos. S C A 1B A 2B T SS S	Starter Adrian Casanova Andy D'Alessio Taylor Harbin	GI. Jr. So. Fr. Fr.	\$ 64 60 66	PS 64 60 66	.238 .276 .343 .289
Pos. S C A 1B A 2B T SS S 3B H	Adrian Casanova Andy D'Alessio Faylor Harbin Stan Widmann Herman Demmink	GI. Jr. So. Fr. Fr. Jr.	\$ 64 60 66 66 63	PS 64 60 66 66 63	.238 .276 .343 .289
Pos. S C A 1B A 2B T SS S 3B H	Starter Adrian Casanova Andy D'Alessio Taylor Harbin Stan Widmann	GI. Jr. So. Fr. Fr.	\$ 64 60 66 66	PS 64 60 66 66	.238 .276 .343 .289
Pos. S C A 1B A 2B T SS S 3B H LF T CF E	Adrian Casanova Andy D'Alessio Faylor Harbin Stan Widmann Herman Demmink Fyler Colvin	GI. Jr. So. Fr. Fr. Jr. So.	\$ 64 60 66 66 63 65	PS 64 60 66 66 63 63	.238 .276 .343 .289 .345 .283
Pos. S C A 1B A 2B T SS S 3B H LF T CF E RF T	Starter Adrian Casanova Andy D'Alessio Faylor Harbin Stan Widmann Herman Demmink Fyler Colvin Brad Chalk	GI. Jr. So. Fr. Jr. So. Fr. Jr. So. Fr.	\$ 64 60 66 66 63 65 54	PS 64 60 66 63 63 54	.238 .276 .343 .289 .345 .283
Pos. S C A 1B A 2B T SS S 3B H LF T CF E RF T	Starter Adrian Casanova Andy D'Alessio Taylor Harbin Stan Widmann Herman Demmink Tyler Colvin Tarad Chalk Travis Storrer	CI. Jr. So. Fr. Jr. So. Fr. Jr. So. Fr. Jr.	\$ 64 60 66 66 63 65 54 66	PS 64 60 66 63 63 54 66	.238 .276 .343 .289 .345 .283 .350 .346
Pos. S C A 1B A 2B T SS S 3B F LF T CF E RF T	Starter Adrian Casanova Andy D'Alessio Taylor Harbin Stan Widmann Herman Demmink Tyler Colvin Tarad Chalk Travis Storrer	CI. Jr. So. Fr. Jr. So. Fr. Jr. So. Fr. Jr.	\$ 64 60 66 66 63 65 54 66	PS 64 60 66 63 63 54 66	.238 .276 .343 .289 .345 .283 .350 .346
Pos. S C A 1B A 2B T SS S 3B F LF T CF E RF T DH K	Starter Adrian Casanova Andy D'Alessio Gylor Harbin Stan Widmann Herman Demmink Tyler Colvin Brad Chalk Travis Storrer Kris Harvey	CI. Jr. So. Fr. Jr. So. Fr. Jr. Jr. Jr.	\$ 64 60 66 63 65 54 66 65	PS 64 60 66 63 63 54 66 63	.238 .276 .343 .289 .345 .283 .350 .346
Pos. S C	Starter Adrian Casanova Andy D'Alessio Taylor Harbin Stan Widmann Herman Demmink Tyler Colvin Brad Chalk Travis Storrer (ris Harvey Starter Robert Rohrbaugh	CI. Jr. So. Fr. Jr. So. Fr. Jr. CI. Jr. Jr.	\$ 64 60 66 63 65 54 66 65 \$ 16 15	PS 64 60 66 63 54 66 63 W-L 8-3 8-5	.238 .276 .343 .289 .345 .283 .350 .346 .341 ERA 4.22 3.54
Pos. S C	Starter Adrian Casanova Andy D'Alessio Gaylor Harbin Stan Widmann Herman Demmink Tyler Colvin Brad Chalk Travis Storrer Kris Harvey Starter Robert Rohrbaugh	CI. Jr. So. Fr. Jr. So. Fr. Jr. CI. Jr.	\$ 64 60 66 63 65 54 66 65 \$ 16	PS 64 60 66 63 54 66 63 W-L 8-3	.238 .276 .343 .289 .345 .283 .350 .346 .341 ERA
Pos. S C A 1B A 2B T SS S 3B H LF T CF E RF T DH K	Starter Adrian Casanova Andy D'Alessio Taylor Harbin Stan Widmann Herman Demmink Tyler Colvin Brad Chalk Travis Storrer Kris Harvey Starter Robert Rohrbaugh Josh Cribb Kris Harvey	CI. Jr. So. Fr. Jr. So. Fr. Jr. Jr. Jr. Jr. Jr. Jr. Jr. Jr.	\$ 64 60 66 63 65 54 66 65 \$ 16 15 13	64 60 66 63 54 66 63 W-L 8-3 8-5 5-4	.238 .276 .343 .289 .345 .283 .350 .346 .341 ERA 4.22 3.54 5.52
Pos. S C A 1B A 2B T SS S 3B F LF T CF E RF T DH K Pos. S P F P J P K 200	Starter Adrian Casanova Andy D'Alessio Taylor Harbin Stan Widmann Herman Demmink Tyler Colvin Brad Chalk Travis Storrer Kris Harvey Starter Robert Rohrbaugh Josh Cribb Kris Harvey 16 (53-16 OVEL)	CI. Jr. So. Fr. Jr. So. Fr. Jr. Jr. Jr. Jr. CI. Jr. Jr. RALI	\$ 64 60 66 66 65 54 66 65 \$ 16 15 13	98 64 60 66 63 63 54 66 63 8-3 8-5 5-4	.238 .276 .343 .289 .345 .283 .350 .346 .341 ERA 4.22 3.54 5.52
Pos. S C	Starter Adrian Casanova Andy D'Alessio Taylor Harbin Stan Widmann Herman Demmink Tyler Colvin Brad Chalk Travis Storrer Kris Harvey Starter Robert Rohrbaugh Toribb Kris Harvey Robert Rohrbaugh Rohr Cribb Kris Harvey Robert Rohrbaugh Rohr Cribb Rohr Rohr Cribb Rohr Rohr Rohr Rohr Rohr Rohr Rohr Rohr	CI. Jr. So. Fr. Fr. Jr. So. Fr. Jr. Jr. Jr. Jr. Jr. Jr. CI. Jr. CI. CI.	\$ 64 60 66 66 65 54 66 65 13 13 \$	98 64 60 66 66 63 63 54 66 63 8-3 8-5 5-4 PS	.238 .276 .343 .289 .345 .350 .346 .341 ERA 4.22 3.54 5.52
Pos. S C	Starter Adrian Casanova Andy D'Alessio Taylor Harbin Stan Widmann Herman Demmink Tyler Colvin Brad Challa Travis Storrer (ris Harvey Starter Robert Rohrbaugh osh Cribb (ris Harvey 16 (53-16 OVE) Starter Adrian Casanova	CI. Jr. So. Fr. Fr. Jr.	\$ 64 60 66 66 65 \$ 16 13 \$ 5 67	PS 64 60 66 66 63 54 66 63 8-5 5-4 PS 67	.238 .276 .343 .289 .345 .283 .350 .346 .341 .242 .3.54 .5.52
Pos. S C	Starter Adrian Casanova Andy D'Alessio Teylor Harbin Stan Widmann Herman Demmink Tyler Colvin Brad Chalk Travis Storrer Kris Harvey Starter Robert Rohrbaugh Osh Cribb Kris Harvey 16 (53-16 OVEI Starter Adrian Casanova Andy D'Alessio	CI. Jr. So. Fr. Jr. So. Fr. Jr. Jr. Jr. Jr. Jr. Jr. Jr. Jr. Jr. J	\$ 64 60 66 66 65 \$ 16 13 \$ 67 69	98 64 66 66 63 63 63 8-5 5-4 8-3 8-5 67 69	## A CC C C C C C C C C C C C C C C C C
Pos. S S S S S S S S S S S S S S S S S S S	Starter Adrian Casanova Andy D'Alessio Gaylor Harbin Stan Widmann Herman Demmink Tyler Colvin Brad Chalk Travis Storrer Kris Harvey Starter Robert Rohrbaugh Josh Cribb Kris Harvey G6 (53-16 OVEL Starter Adrian Casanova Andy D'Alessio Taylor Harbin	CI. Jr. So. Fr. Jr. So. Fr. Jr. Jr. Jr. Jr. Jr. Jr. Jr. Jr. Jr. J	\$ 64 60 66 66 63 65 54 66 65 15 13 \$ 67 69 64	PS 64 60 66 66 63 63 63 8-5 5-4 8-3 8-5 67 69 62	BA
Pos. S S S S S S S S S S S S S S S S S S S	Starter Adrian Casanova Andy D'Alessio Taylor Harbin Stan Widmann Herman Demmink Tyler Colvin Brad Chalk Travis Storrer Kris Harvey Starter Robert Rohrbaugh Tosh Cribb Kris Harvey 16 (53-16 OVE) Starter Adrian Casanova Andy D'Alessio Taylor Harbin Stan Widmann	CI. Jr. So. Fr. Jr. So. Fr. Jr. Jr. Jr. Jr. Jr. Jr. Jr. Jr. Jr. J	\$ 64 66 66 63 65 54 66 65 \$ 16 13 67 69 64 67	98 64 66 66 63 63 54 66 63 8-3 5-4 8-3 67 69 62 67	BA
Pos. S S S S S S S S S S S S S S S S S S S	Starter Adrian Casanova Andy D'Alessio Taylor Harbin Stan Widmann Herman Demmink Tyler Colvin Brad Chalk Travis Storrer Kris Harvey Starter Robert Rohrbaugh Tosh Cribb Kris Harvey 16 (53-16 OVEI Starter Adrian Casanova Andy D'Alessio Taylor Harbin Taylo	CI. Jr. So. Fr. Fr. Jr.	\$ 64 66 66 65 54 66 65 15 13 5 67 69 64 67 63	PS 64 66 66 63 63 54 66 63 8-3 8-5 5-4 PS 67 69 62 67 34	BA
Pos. S S S S S S S S S S S S S S S S S S S	Starter Adrian Casanova Andy D'Alessio Taylor Harbin Stan Widmann Herman Demmink Tyler Colvin Travis Storrer Aris Harvey Starter Robert Rohrbaugh Osh Cribb Aris Harvey B6 (53-16 OVE) Starter Adrian Casanova Andy D'Alessio Taylor Harbin Marquez Smith Tyler Colvin	CI. Jr. So. Fr. Jr. So. Fr. Jr. Jr. Jr. Jr. Jr. Jr. Jr. Jr. Jr. J	\$ 64 66 66 65 54 66 65 15 13 5 67 69 64 67 63 69	PS 64 60 66 63 54 66 63 8-5 5-4 1-6 / PS 69 62 67 34 69	ERA 4.22 ERA 4.22 ACC) BA 3.350 ACS 3.50 ACC) BA 3.31 3.30 3.30 3.30 3.35 BA 3.35
Pos. S S S S S S S S S S S S S S S S S S S	Starter Adrian Casanova Andy D'Alessio Teylor Harbin Stan Widmann Herman Demmink Tyler Colvin Brad Chalk Travis Storrer Tris Harvey Starter Robert Rohrbaugh Tosh Cribb Tris Harvey Tosh Casanova Andy D'Alessio Taylor Harbin Stan Widmann Marquez Smith Tyler Colvin Brad Chalk Tyler Colvin	CI. Jr. So. Fr. Jr. So. Fr. Jr. Jr. Jr. Jr. Jr. Jr. Jr. Jr. Jr. J	\$ 64 66 66 63 65 54 66 65 15 13 67 69 64 67 63 68	PS 64 66 66 63 54 66 63 8-5 5-4 8-5 67 69 62 67 34 69 68	BA .238 .276 .343 .350 .345 .352 .354 .352 .354 .352 .354 .352 .354 .352 .352 .352 .352 .352 .352 .352 .353 .353
Pos. S C A A C C A C C C C	Starter Adrian Casanova Andy D'Alessio Travis Harvey Starter Robert Rohrbaugh Tosh Carlor Starter Robert Rohrbaugh Tosh Carlor	CI. Jr. So. Fr. Jr. So. Jr. Jr. Jr. Jr. Jr. Jr. Jr. Jr. Jr. Jr	\$ 64 66 66 66 65 54 66 65 15 13 567 69 64 66 68 51	PS 64 60 66 63 63 54 66 63 8-5 5-4 PS 67 69 62 67 48 51	238 .276 .343 .289 .345 .283 .350 .341 .422 .3.54 .5.52 ACC) BA .249 .312 .319 .307 .291 .353 .353 .353 .353
Pos. S C A A C C A C C C C	Starter Adrian Casanova Andy D'Alessio Teylor Harbin Stan Widmann Herman Demmink Tyler Colvin Brad Chalk Travis Storrer Tris Harvey Starter Robert Rohrbaugh Tosh Cribb Tris Harvey Tosh Casanova Andy D'Alessio Taylor Harbin Stan Widmann Marquez Smith Tyler Colvin Brad Chalk Tyler Colvin	CI. Jr. So. Fr. Jr. So. Fr. Jr. Jr. Jr. Jr. Jr. Jr. Jr. Jr. Jr. J	\$ 64 66 66 63 65 54 66 65 15 13 67 69 64 67 63 68	PS 64 66 66 63 54 66 63 8-5 5-4 8-5 67 69 62 67 34 69 68	BA .238 .276 .343 .350 .345 .352 .354 .352 .354 .352 .354 .352 .354 .352 .352 .352 .352 .352 .352 .352 .353 .353
Pos. S S S E F T	Starter Adrian Casanova Andy D'Alessio Travis Harvey Starter Robert Rohrbaugh Tosh Carlor Starter Robert Rohrbaugh Tosh Carlor	CI. Jr. So. Fr. Jr. So. Jr. Jr. Jr. Jr. Jr. Jr. Jr. Jr. Jr. Jr	\$ 64 66 66 66 65 54 66 65 15 13 567 69 64 66 68 51	PS 64 60 66 63 63 54 66 63 8-5 5-4 PS 67 69 62 67 48 51	238 .276 .343 .289 .345 .283 .350 .341 .422 .3.54 .5.52 ACC) BA .249 .312 .319 .307 .291 .353 .353 .353 .353
Pos. S C	Starter Adrian Casanova Andy D'Alessio Taylor Harbin Stan Widmann Herman Demmink Tyler Colvin Travis Storrer Tris Harvey Starter Robert Rohrbaugh Tosh Cribb Tris Harvey Tosh Colvin Tosh Casanova Tosh Tris Harvey Tosh	CI. Jr. So. Fr. Jr. So. Fr. Jr. So. Sr. So. Sr. Sr. Sr.	\$ 64 66 66 65 54 666 65 15 13 67 69 64 67 63 69 68 51 69 \$	PS 64 60 66 66 63 54 66 63 8-5 5-4 1-6 / PS 67 69 68 51 34	ERA 249 312 319 321 329 321 296 ERA
Pos. S S S S S S S S S S	Starter Adrian Casanova Andy D'Alessio Taylor Harbin Stan Widmann Herman Demmink Tyler Colvin Travis Storrer Gris Harvey Starter Robert Rohrbaugh Tosh Cribb Travis Harvey 16 (53-16 OVE) The Casanova	CI. Jr. So. Fr. Fr. Jr. So. Fr. Jr. Sr. Jr. So. So. So. Sr. Sr. Sr.	\$ 64 66 66 66 65 54 66 65 15 13 67 69 68 51 69	PS 64 64 65 65 66 66 63 8-5 4 66 67 67 69 62 67 34 69 68 51 34 W-L	BA 238 343 289 345 283 350 346 552 4829 312 356 353 321 296
Pos. S S S S S S S S S S	Starter Adrian Casanova Andy D'Alessio Teylor Harbin Stan Widmann Herman Demmink Tyler Colvin Brad Chalk Travis Storrer Kris Harvey Starter Robert Rohrbaugh Josh Cribb Kris Harvey Both Casanova Andy D'Alessio Teylor Harbin Stan Widmann Stan Widmann Stan Widmann Widmann Stan Widmann Fatan Widmann	CI. Jr. So. Fr. Fr. Jr. So. Fr. Jr. So. So. So. Sr. Sr. Sr. Jr.	\$ 64 66 66 65 54 66 65 13 67 69 68 51 69 8 18	PS 64 64 65 66 66 66 63 54 66 68 8-5 5-4 8-5 67 69 62 67 34 69 68 51 34 W-L 9-3	BA
Pos. S S S S S S S S S S	Starter Adrian Casanova Andy D'Alessio Taylor Harbin Stan Widmann Herman Demmink Tyler Colvin Strad Chalk Travis Storrer Kris Harvey Starter Robert Rohrbaugh Tosh Cribb Tris Harvey 16 (53-16 OVE) Starter Adrian Casanova Andy D'Alessio Taylor Harbin Toshan Widmann Marquez Smith Tyler Colvin Tyler Colvin Terman Demmink Starter Sterter Terman Demmink Starter Stephen Faris Tason Berken	CI. Jr. So. Fr. Jr. So. Fr. Jr. So. So. Jr. So. Sr. Sr. Jr.	\$ 64 66 66 63 65 54 66 65 54 66 65 67 69 68 51 69 18 18	PS 64 66 66 63 63 54 66 63 8-5 4 66 67 69 62 67 34 69 51 34 W-L 9-3 9-3	BA 238 343 345 345 350 346 341 350 350 346 350 350 350 350 350 350 350 350 350 350
Pos. S S S C A A B A B A B A B A B A B A B A B A B	Starter Adrian Casanova Andy D'Alessio Taylor Harbin Stan Widmann Herman Demmink Tyler Colvin Strad Chalk Travis Storrer Kris Harvey Starter Robert Rohrbaugh Tosh Cribb Tris Harvey 16 (53-16 OVE) Starter Adrian Casanova Andy D'Alessio Taylor Harbin Toshan Widmann Marquez Smith Tyler Colvin Tyler Colvin Terman Demmink Starter Sterter Terman Demmink Starter Stephen Faris Tason Berken	CI. Jr. So. Fr. Fr. Jr. So. Fr. Jr. So. So. Sr. Sr. Sr. Sr. Sr.	\$ 64 66 66 66 66 65 54 66 65 15 13 67 69 68 68 51 69 8 18 15	PS 64 66 66 63 63 63 54 8-3 5-4 1-6 / PS 67 69 62 67 34 69 68 51 34 W-L 9-3 9-0	BA
Pos. S C	Starter Adrian Casanova Andy D'Alessio Taylor Harbin Stan Widmann Herman Demmink Tyler Colvin Travis Storrer Gris Harvey Starter Robert Rohrbaugh Tosh Cribb Gris Harvey Robert Rohrbaugh Tosh Cribb Travis Storrer Starter Rodrian Casanova Andy D'Alessio Taylor Harbin Marquez Smith Tyler Colvin Travis Storrer Herman Demmink Starter Stephen Faris Tason Berken Tosh Cribb	CI. Jr. So. Fr. Fr. Jr. So. Fr. Jr. So. So. Sr. Sr. Sr. Sr. Sr.	\$ 64 66 66 66 66 65 54 66 65 15 13 67 69 68 68 51 69 8 18 15	PS 64 66 66 63 63 63 54 8-3 5-4 1-6 / PS 67 69 62 67 34 69 68 51 34 W-L 9-3 9-0	BA
Pos. S S S S S S S S S S	Starter Adrian Casanova Andy D'Alessio Travis Storrer Adrian Casanova Andy D'Alessio Andrian Casanova Andy D'Alessio Andrian Casanova Andrian	CI. Jr. So. Fr. Fr. Jr. So. Fr. Jr. So. Sr. So. Sr. Sr. CI. Jr. Jr. So.	\$ 64 66 66 66 65 54 66 65 15 13 67 69 68 51 69 8 18 18 15 15 15	PS 64 64 66 63 63 63 64 8-3 8-5 5-4 8-3 34 8-5 5-4 8-3 34 9-3 9-0 1-12 /	BA 238 345 289 345 346 341 5.52 ACC) BA 299 312 319 356 353 321 296 ERA 236 3.22 3.09 ACC)
Pos. S S S S S S S S S S	Starter Adrian Casanova Andy D'Alessio Taylor Harbin Stan Widmann Herman Demmink Tyler Colvin Strad Chalk Travis Storrer Kris Harvey Starter Robert Rohrbaugh Tosh Cribb Tris Harvey Tosh Casanova Andy D'Alessio Taylor Harbin Stan Widmann Marquez Smith Tyler Colvin Strad Widmann Marquez Smith Tyler Colvin Strad Chalk Travis Storrer Herman Demmink Starter Stephen Faris Lason Berken Tosh Cribb Tri (41-23 OVER Starter	CI. Jr. So. Fr. Fr. Jr. So. So. So. Jr. Jr. So. Jr. Jr. So. Sr. Sr. Sr. Sr. Sr. Sr.	\$ 64 66 66 65 54 66 65 13 67 67 63 69 68 81 81 81 85 62 59	PS 64 66 66 66 63 83 8-5 5-4 PS 67 69 68 51 34 W-L 9-3 9-3 9-0 PS	BA
Pos. S S S S S S S S S S S S S S S S S S S	Starter Adrian Casanova Andy D'Alessio Graylor Harbin Stan Widmann Herman Demmink Fravis Storrer Gris Harvey Starter Gris Harvey Gris Harv	CI. Jr. So. Fr. Fr. Jr. So. Fr. Jr. So. Sr. Sr. Sr. Sr. CI. Jr. Jr. Jr. Jr. Fr. Fr. Fr.	\$ 64 66 66 63 65 54 66 65 13 3 67 69 64 67 68 51 69 8 18 18 15 62 62 64 65 69 64 67 69 68 18 18 15 62 62 64 65 69 68 68 69 68 68 69 68 68 69 68 68 69 68 68 69 68 68 69 68 68 69 68 68 69 68 68 69 68 68 69 68 68 69 68 69 68 68 69 68 69 68 69 68 69 68 69 68 68 69 69 68 69 69 68 69 69 68 69 69 68 69 69 68 69 69 69 69 69 69 69 69 69 69 69 69 69	PS 64 66 66 63 63 63 54 8-3 5-4 8-3 34 W-L 9-3 9-3 9-0 59 58 843	BA 238 3.43 3.43 3.50 4.25 3.51 3.51 3.52 3.52 3.53 3.53 3.53 3.53 3.53 3.53
Pos. S S S S S S S S S S	Starter Adrian Casanova Andro D'Alessio Andy D'Ales	CI. Jr. So. Fr. Fr. Jr. So. So. So. Sr. Jr. Jr.	\$ 64 66 66 65 54 66 65 13 67 67 63 69 68 81 81 81 85 62 59	PS 64 66 66 63 63 8-5 5-4 1-6 / PS 67 69 68 51 34 9-3 9-0 9-5 59 58	BA 238 345 345 350 346 341 350 350 350 350 350 350 350 350 350 350
Pos. S S S S S S S S S S	Starter Adrian Casanova Andy D'Alessio Graylor Harbin Stan Widmann Herman Demmink Fravis Storrer Gris Harvey Starter Gris Harvey Gris Harv	CI. Jr. So. Fr. Fr. Jr. So. Fr. Jr. So. Sr. Sr. Sr. Sr. CI. Jr. Jr. Jr. Jr. Fr. Fr. Fr.	\$ 64 66 66 63 65 54 66 65 13 3 67 69 64 67 68 51 69 8 18 18 15 62 62 64 65 69 64 67 69 68 18 18 15 62 62 64 65 69 68 68 69 68 68 69 68 68 69 68 68 69 68 68 69 68 68 69 68 68 69 68 68 69 68 68 69 68 68 69 68 68 69 68 69 68 68 69 68 69 68 69 68 69 68 69 68 68 69 69 68 69 69 68 69 69 68 69 69 68 69 69 68 69 69 69 69 69 69 69 69 69 69 69 69 69	PS 64 66 66 63 63 63 54 8-3 5-4 8-3 34 W-L 9-3 9-3 9-0 59 58 843	BA 238 3.43 3.43 3.50 4.25 3.51 3.51 3.52 3.52 3.53 3.53 3.53 3.53 3.53 3.53
Pos. S S S S S S S S S S	Starter Adrian Casanova Andro D'Alessio Andy D'Ales	CI. Jr. So. Fr. Fr. Jr. So. So. So. Sr. Jr. Jr.	\$ 64 66 66 66 65 \$ 16 65 \$ \$ 16 67 63 69 \$ \$ 18 18 15 59 62 59 63 65 63	PS 64 66 66 66 63 63 8-5 5-4 PS 67 69 62 67 34 99-3 99-0 PS 59 58 43 57	BA 238 345 345 350 346 341 350 350 350 350 350 350 350 350 350 350

108

16 10-5 3.14

YEAR-BY-YEAR STARTING LINEUPS

DH	Ben Paulsen	Fr.	46	40	.258
Pos.	Starter	CI.	s	W-L	ERA
Р	David Kopp	Jr.	18	6-3	3.79
Р	Ryan Hinson	So.	14	6-2	2.74
P	Daniel Moskos	lr	10	3-6	3 29

CF Brad Chalk RF Wilson Boyd Jr. 45 44 .366 Fr. 45 39 .285

20	08 (31-27-1 OVE	RALL,	11-1	8-1	ACC)
Pos.	Starter	CI.	S	PS	BA
С	Doug Hogan	Sr.	59	59	.271
1B	Ben Paulsen	So.	58	58	.310
2B	Mike Freeman	So.	52	49	.332
SS	Stan Widmann	Jr.	52	52	.238
3B	Matt Sanders	Jr.	33	26	297
LF	Jeff Schaus	Fr.	58	52	.315
CF	Wilson Boyd	So.	59	52	.300
RF	Chris Epps	Fr.	33	27	.218
DH	Kyle Parker	Fr.	55	29	.303

Pos.	Starter	CI.	S	W-L	ERA
Р	D.J. Mitchell	Jr.	14	6-5	3.47
Р	Graham Stoneburner	Fr.	14	6-5	5.55
Р	Ryan Hinson	Jr.	10	3-5	4.74

20	2009 (44-22 OVERALL, 19-11 ACC)							
Pos.	Starter	CI.	S	PS	BA			
С	John Nester	So.	46	46	.304			
1B	Ben Paulsen	Jr.	66	66	.367			
2B	Mike Freeman	Jr.	66	66	.328			
SS	Brad Miller	Fr.	66	66	.273			
3B	Jason Stolz	Fr.	42	42	.315			
LF	Jeff Schaus	So.	65	53	.320			
CF	Wilson Boyd	Jr.	49	21	.341			
RF	Kyle Parker	So.	60	49	.255			
DH	Chris Epps	So.	29	25	.297			

Pos.	Starter	CI.	S	W-L	ERA
Р	Chris Dwyer	Fr.	17	5-6	4.92
Р	Casey Harman	Jr.	13	7-3	3.95
P	Trev Delk	Sr	11	4-1	3 44

2010 (45-25 OVERALL, 18-12 ACC)

Pos.	Starter	CI.	S	PS	BA
С	John Nester	Jr.	41	40	.245
1B	Richie Shaffer	Fr.	44	36	.323
2B	Mike Freeman	Sr.	69	69	.331
SS	Brad Miller	So.	69	65	.357
3B	John Hinson	So.	57	54	.351
LF	Jeff Schaus	Jr.	70	64	.320
CF	Wilson Boyd	Sr.	62	29	.301
RF	Kyle Parker	Jr.	67	57	.344
DH	Chris Epps	Jr.	41	15	.221

Pos.	Starter	CI.	S	W-L	ERA
Р	Casey Harman	Jr.	19	8-4	3.79
Р	Scott Weismann	So.	18	9-2	4.90
Р	Will Lamb	So.	10	4-4	5.02
P	Dominic Leone	Fr	10	3-2	4 78

2011 (43-20 OVERALL, 17-13 ACC)

Pos.	Starter	CI.	S	PS	BA
С	Spencer Kieboom	So.	51	42	.282
1B	Richie Shaffer	So.	63	57	.315
2B	Jason Stolz	Jr.	63	48	.285
SS	Brad Miller	Jr.	54	51	.395
3B	John Hinson	Jr.	60	57	.331
LF	Jeff Schaus	Sr.	63	63	.323
CF	Will Lamb	Jr.	59	54	.348
RF	Chris Epps	Sr.	57	56	.292
DH	Phil Pohl	Jr.	57	37	.333

Pos.	Starter	CI.	S	W-L	ERA
Р	Justin Sarratt	Sr.	13	7-2	2.57
Р	Dominic Leone	So.	12	6-2	3.70
Р	Scott Weismann	Jr.	8	3-5	4.89

2012 (35-28 OVERALL, 16-14 ACC)

Pos.	Starter	CI.	S	PS	BA
С	Spencer Kieboom	Jr.	56	50	.250
1B	Jon McGibbon	So.	57	55	.233
2B	Steve Wilkerson	So.	59	59	.295
SS	Jason Stolz	Sr.	63	63	.270
3B	Richie Shaffer	Jr.	63	63	.336
LF	Jay Baum	Fr.	45	33	.220
CF	Thomas Brittle	Jr.	56	56	.298
RF	Brad Felder	Sr.	45	45	.263
DH	Phil Pohl	Sr.	63	43	.286

Pos.	Starter	CI.	S	W-L	ERA
Р	Dominic Leone	Jr.	16	7-4	5.25
Р	Kevin Pohle	So.	14	7-4	3.66
Р	Kevin Brady	Jr.	11	1-3	2.54

20	13 (40-22 OVE	RALL	, 18-	12 /	ACC
Pos.	Starter	CI.	S	PS	B
С	Garrett Boulware	So.	60	60	.308
1B	Jon McGibbon	Jr.	58	58	.28
2B	Steve Wilkerson	Jr.	58	57	.29
SS	Tyler Krieger	Fr.	62	62	.257
3B	Jay Baum	So.	38	32	.228
LF	Tyler Slaton	So.	45	44	.263
CF	Thomas Brittle	Sr.	61	61	.264
RF	Steven Duggar	Fr.	62	62	.300
DH	Shane Kennedy	Jr.	62	32	.317

Р	Matthew Crownover	Fr.	14	7-3	2.19
Р	Clate Schmidt	Fr.	11	3-4	5.3
20	014 (36-25 OVER	ALL	. 15	14 /	CC

CI.

Pos. Starter

P Daniel Gossett

S W-L ERA

So. 16 10-4 2.56

20	14 (36-25 OVE	RALL,	, 15-	·14 /	(CC)
Pos.	Starter	CI.	S	PS	BA
С	Chris Okey	Fr.	61	41	.248
1B	Shane Kennedy	Sr.	37	37	.218
2B	Steve Wilkerson	Sr.	56	56	.317
SS	Tyler Krieger	So.	57	49	.338
3B	Weston Wilson	Fr.	51	49	.240
LF	Jay Baum	Jr.	61	33	.293
CF	Tyler Slaton	Jr.	61	61	.274
RF	Steven Duggar	So.	61	61	.294
DH	Garrett Boulware	Jr.	61	24	.302

Pos.	Starter	CI.	S	W-L	ER/
Р	Matthew Crownover	So.	16	8-6	2.90
Р	Daniel Gossett	Jr.	15	7-2	1.93
Р	Jake Long	Jr.	12	3-3	5.30

2015 (32-29 OVERALL, 16-13 ACC)

Pos.	Starter	CI.	S	PS	BA
С	Chris Okey	So.	61	61	.315
1B	Andrew Cox	So.	50	50	.237
2B	Chase Pinder	Fr.	46	35	.256
SS	Eli White	So.	61	61	.297
3B	Weston Wilson	So.	50	50	.251
LF	Reed Rohlman	Fr.	59	58	.356
CF	Tyler Slaton	Sr.	60	60	.236

DH	Tyler Krieger	Jr.	61	37	.339
Pos.	Starter	CI.	s	W-L	ERA
Р	Matthew Crownover	Jr.	16	10-3	1.82
P	Zack Erwin	lr	16	7 /	3.04

Brody Koerner

Jr. 12 4-5 7.55

20	2016 (44-20 OVERALL, 16-14 ACC)							
Pos.	Starter	CI.	S	PS	BA			
С	Chris Okey	Jr.	64	64	.339			
1B	Chris Williams	So.	52	39	.245			
2B	Weston Wilson	Jr.	63	63	.279			
SS	Eli White	Jr.	64	64	.272			
3B	Jordan Greene	Fr.	38	25	.235			
LF	Reed Rohlman	So.	64	57	.274			
CF	Chase Pinder	So.	64	64	.294			
RF	Seth Beer	Fr.	62	48	.369			
DH	Robert Jolly	So.	20	20	.217			

Pos.	Starter	CI.	S	W-L	ERA
Р	Charlie Barnes	So.	16	6-4	4.66
Р	Clate Schmidt	Sr.	15	8-5	4.83
P	Alex Eubanks	Fr.	11	6-5	4.09

2017 (42-21 OVERALL, 17-13 ACC)

20	I) (45-51 OAF)	MLL	, -/-	TOF	100/
Pos.	Starter	CI.	S	PS	BA
С	Chris Williams	Jr.	42	36	.261
1B	Andrew Cox	Sr.	59	58	.280
2B	Jordan Greene	So.	51	50	.263
SS	Logan Davidson	Fr.	63	63	.286
3B	Grayson Byrd	So.	54	42	.284
LF	Reed Rohlman	Jr.	56	36	.361
CF	Chase Pinder	Jr.	60	58	.305
RF	Seth Beer	So.	63	27	.298
DH	Robert Jolly	Jr.	26	17	.280

Pos.	Starter	CI.	S	W-L	ERA
Р	Pat Krall	Sr.	16	8-3	3.50
Р	Alex Eubanks	So.	16	7-6	4.09
Р	Charlie Barnes	Jr.	16	5-5	3.20

2018 (47-16 OVERALL, 22-8 ACC)

	LUID (47 IU OVILIALI) LI U AUU)				
Pos.	Starter	CI.	S	PS	BA
С	Kyle Wilkie	So.	60	60	.324
1B	Chris Williams	Sr.	63	59	.281
2B	Jordan Greene	Jr.	40	38	.250
SS	Logan Davidson	So.	63	63	.292

3B	Patrick Cromwell	Sr.	53	48	.224
LF	Drew Wharton	Sr.	62	31	.255
CF	Bryce Teodosio	Fr.	24	24	.165
RF	Seth Beer	Jr.	63	63	.301
DH	Robert Jolly	Sr.	42	29	.228

Pos.	Starter	CI.	S	W-L	ERA
Р	Brooks Crawford	Jr.	16	8-2	3.24
Р	Jake Higginbotham	So.	16	6-1	3.47
Р	Jacob Hennessy	So.	14	4-3	3.91

2019 (35-26 OVERALL, 15-15 ACC)

Pos.	Starter	CI.	S	PS	BA
С	Kyle Wilkie	Jr.	56	52	.307
1B	Bryar Hawkins	Fr.	46	30	.287
2B	Jordan Greene	Sr.	38	36	.248
SS	Logan Davidson	Jr.	61	61	.291
3B	Grayson Byrd	Sr.	61	21	.316
LF	Sam Hall	So.	61	21	.257
CF	Bryce Teodosio	So.	54	54	.215
RF	Michael Green	So.	27	27	.307
DH	Davis Sharpe	Fr.	34	28	.264

os.	Starter	CI.	S	W-L	ERA
)	Davis Sharpe	Fr.	14	7-4	3.20
>	Mat Clark	So.	11	9-3	3.21
5	Brooks Crawford	Sr	10	1_5	6 96

2020 (14-3 OVERALL, 3-0 ACC)

Pos.	Starter	CI.	S	PS	BA
С	Adam Hackenberg	So.	17	17	.295
1B	Davis Sharpe	So.	13	6	.311
2B	Elijah Henderson	So.	17	8	.323
SS	James Parker	So.	13	7	.294
3B	Bryar Hawkins	So.	13	10	.286
LF	Chad Fairey	So.	9	5	.233
CF	Bo Majkowski	Jr.	10	9	.152
RF	Dylan Brewer	Fr.	15	11	.245
DH	Kier Meredith	So.	17	9	.364

Pos.	Starter	CI.	s	W-L	ERA
Р	Sam Weatherly	Jr.	4	2-0	0.79
Р	Davis Sharpe	So.	4	1-1	3.93
Р	Spencer Strider	So.	4	0-0	4.50
Not	a. Sasson suspended	March	. 1	2 and	lator

Note: Season suspended March 12 and later canceled due to a coronavirus (COVID-19) pandemic

2021 (25-27 OVERALL, 16-20 ACC)

Pos.	Starter	CI.	S	PS	B/
С	Adam Hackenberg	So.	32	25	.258
	Jonathan French	Fr.	27	25	.248
1B	Davis Sharpe	So.	19	14	.211
2B	Sam Hall	Jr.	24	24	.241
SS	James Parker	So.	52	52	.324
3B	Max Wagner	Fr.	22	22	.214
LF	Kier Meredith	So.	47	43	.283
CF	Bryce Teoodsio	Jr.	50	50	.235
RF	Dylan Brewer	Fr.	48	46	.207
DH	Caden Grice	Fr.	51	22	.317

Pos.	Starter	CI.	S	W-L	ERA
Р	Keyshawn Askew	So.	11	1-2	5.84
Р	Mack Anglin	Fr.	8	2-6	3.99
Р	Davis Sharpe	So.	6	4-1	5.50
Р	Carter Raffield	Fr.	6	0-2	5.68
Р	Ty Olenchuk	Fr.	6	1-4	5.87

2022 (35-23 OVERALL, 13-16 ACC)

Pos.	Starter	CI.	S	PS	BA
С	Jonathan French	So.	37	32	.217
1В	Bryar Hawkins	Jr.	58	54	.242
2B	Blake Wright	So.	39	39	.349
SS	Benjamin Blackwell	Jr.	58	58	.327
ЗВ	Max Wagner	So.	54	54	.369
LF	Cooper Ingle	So.	54	9	.351
CF	Dylan Brewer	So.	39	39	.208
RF	Caden Grice	So.	58	38	.244
DH	Tyler Corbitt	lr	51	22	290

Pos.	Starter	CI.	S	W-L	ERA
Р	Mack Anglin	So.	15	6-6	4.48
Р	Billy Barlow	Fr.	15	2-4	4.84
Р	Nick Clayton	So.	9	0-1	5.97
Р	Nick Hoffmann	So.	9	3-6	6.40

PS - starts at the particular position; Note: Topthree pitchers listed (including ties) in terms of starts.



HONORS & AWARDS

ABCA ATLANTIC REGION COACH-OF-THE-YEAR

2010 - Jack Leggett

ABCA HALL OF FAME

2014 - Jack Leggett, HC Note: Year denotes year inducted.

ACC ATHLETE-OF-THE-YEAR

1996 - Kris Benson, P

ACC COACH-OF-THE-YEAR

1954 - Bob Smith

1988 - Bill Wilhelm

1991 - Bill Wilhelm

1994 - Jack Leggett

1995 - Jack Leggett

2006 - Jack Leggett

ACC FRESHMAN-OF-THE-YEAR

1995 - Matthew LeCrov C

1998 - Patrick Boyd, OF 2016 - Seth Beer, OF

ACC PITCHER-OF-THE-YEAR

2015 - Matthew Crownover

ACC PLAYER-OF-THE-WEEK

1989 - Brian Barnes, P (5-8) Brian Barnes, P (5-22)

1990 - Tim Parker, P (4-24)

1991 - Jason Angel, P (4-29)

Michael Spiers, OF (5-13)

1992 - Keith Williams, OF (3-16) Kevin Northrup, OF (3-23) Joe Taylor, 2B (4-13)

1993 - Billy McMillon, 1B (3-1) Jeff Morris, 2B (5-10)

1994 - Andy Taulbee, P (2-14) Andy Taulbee, P (2-21) Scott Winchester, P (4-4) Mike Holtz, P (4-11) David Miller, 1B (4-18) Scott Winchester, P (5-2) Mike Hampton, 3B (5-16) Shane Monahan, OF (5-23)

1995 - David Miller, 1B (3-6) Jason Dawsey, P (3-13) Shane Monahan, OF (3-13) David Miller, 1B (4-4) Jason Dawsey, P (4-10) Jamie Eggleston, P (5-1)

Ken Vining, P (5-23)

1996 - Kris Benson, P (2-26) Kris Benson, P (3-11) Kris Benson, P (3-25) Kris Benson, P (4-15) Kris Benson, P (4-29) Kris Benson, P (5-6) Billy Koch, P (5-6)

1997 - Matthew LeCroy, C (2-24) 1998 - Ryan Mottl, P (3-2)

Patrick Boyd, OF (3-9) Matt Padgett, OF (4-6) Brian Ellis, C (4-20) Ryan Mottl, P (4-27)

1999 - Jason Harris, 1B (4-12) Chris Heck, P (4-26)

2000 - Scott Berney, P (2-28) Scott Berney, P (3-6) Ryan Mottl, P (4-10) Nick Glaser, P (4-17) Khalil Greene, 3B (5-8)

2001 - Ryan Riley, 2B (2-26) Matt Henrie, P (3-19) Steve Reba, P (4-23) Matt Henrie, P (5-7) Steve Reba, P (5-14)

Khalil Greene, SS (5-14) 2002 - Jeff Baker, 3B (2-25) Michael Johnson, 1B (3-4) Khalil Greene, SS (3-18)

Khalil Greene, SS (4-29) Khalil Greene, SS (5-6) 2003 - Tyler Lumsden, P (3-3)

Tyler Lumsden, P (3-10) Paul Harrelson P (4-28) Michael Johnson, 1B (4-28) Garrick Evans, OF (5-19) Patrick Hogan, P (5-19)

2004 - Brad McCann, 3B (3-1) Kris Harvey, P (4-5) Garrick Evans, OF (4-19)

2005 - Kris Harvey, DH (3-21) Stephen Faris, P (4-18) Taylor Harbin, 2B (4-25) Josh Cribb, P (5-16) Josh Cribb, P (5-23) Kris Harvey, DH (5-23)

2006 - Tyler Colvin, OF (3-27) Andy D'Alessio, 1B (4-3) Josh Cribb P (4-10) Marquez Smith, 3B (5-1) Andy D'Alessio, 1B (5-15) Tyler Colvin, OF (5-22)

2007 - Doug Hogan, C (4-30) Marquez Smith, 3B (5-7) Andy D'Alessio, 1B (5-14)

2008 - Graham Stoneburner, P (3-24) Ryan Hinson, P (3-31) Kyle Parker, OF/INF (4-28)

2009 - Justin Sarratt, P (4-6) Chris Dwyer, P (4-13) Kyle Parker, OF (4-13) Jeff Schaus, OF (4-27)

2010 - Kyle Parker, OF (3-22) Kyle Parker, OF (5-10) Wilson Boyd, OF (5-24)

2011 - Richie Shaffer, 1B (4-4) Brad Miller, SS (4-11) Brad Miller, SS (5-2) Justin Sarratt, P (5-2) Brad Miller, SS (5-16) Chris Epps, OF (5-23)

2012 - Richie Shaffer, 3B (3-5) Richie Shaffer, 3B (4-2) Richie Shaffer, 3B (4-9) Spencer Kieboom, C (4-30)

2013 - Garrett Boulware, C (3-25) Matthew Crownover, P (5-13) Daniel Gossett, P (5-20)

Steve Wilkerson, 2B (3-31) Daniel Gossett P (4-21) Daniel Gossett, P (5-12)

2015 - Weston Wilson, 3B (3-2) Matthew Crownover, P (3-23) Chris Okey, C (4-13) Matthew Crownover, P (5-4) Reed Rohlman, OF (5-18)

2016 - Alex Eubanks, P (3-7) Seth Beer, OF (3-21) Pat Krall, P (4-4) Pat Krall, P (5-9)

2017 - Chris Williams, C (3-20) Alex Eubanks, P (3-27) Reed Rohlman, OF (4-3) Charlie Barnes, P (4-10) Alex Eubanks, P (4-24)

2018 - Seth Beer, OF (3-12) Seth Beer, OF (4-2) Logan Davidson, SS (4-30) Seth Beer, OF (5-21)

2019 - Davis Sharpe, P/1B (2-18) Grayson Byrd, OF/1B (4-1) Grayson Byrd, OF/1B (5-20)

2020 - Kier Meredith, OF (3-2) 2021 - Caden Grice, 1B/LHP (3-29) Mack Anglin, P (4-26)

Caden Grice, 1B/LHP (5-3) 2022 - Max Wagner, 3B (4-25) Max Wagner, 3B (5-2)

ACC PLAYER-OF-THE-YEAR

1973 - Craig White, OF 1974 - Steve Cline, P

1975 - Denny Walling, OF

1976 - Chuck Porter, P

1985 - Jim McCollom 1B

1986 - Chuck Baldwin, 1B 1989 - Brian Barnes, P

1990 - Brian Kowitz OF

1995 - Shane Monahan, OF

1996 - Kris Benson, P

2002 - Khalil Greene, SS 2011 - Brad Miller, SS

2016 - Seth Beer, OF

2022 - Max Wagner, 3B

1989 - Brian Barnes, P

1991 - Michael Spiers, OF

1993 - Jeff Morris, 2B 1994 - Shane Monahan, OF

2006 - Tyler Colvin, OF

2016 - Mike Triller, OF

ALL-ACC TOURNAMENT

1987 - Chuck Baldwin, 2B Bert Heffernan, C

1988 - Brian Kowitz, DH

1989 - Brian Barnes, P Rusty Charpia, SS Brian Kowitz, OF Mike Milchin, 1B Henry Threadgill, 2B

1990 - Brian Kowitz, OF Tim Rigsby, SS

1991 - Jason Angel P Jim Crowley, 2B Eric Macrina, DH Scott Miller P Michael Spiers. OF

1992 - Aaron Jersild P Kevin Northrup, OF Joe Taylor, 2B

1993 - Billy McMillon, OF Jeff Morris, 2B Andy Taulbee, P Keith Williams, OF

1994 - Mike Hampton, 3B Shane Monahan, OF Ken Vining, P

1995 - Gary Burnham, OF Paul Galloway, 3B Ken Vining, P

1996 - Jason Embler, 1B Doug Livingston, 2B

1997 - Gary Burnham, OF 1999 - Patrick Boyd, OF

Khalil Greene, 3B 2000 - Jeff Baker, UT/DH Patrick Boyd, OF Khalil Greene, 3B Ryan Mottl, P

2002 - Khalil Greene, SS Michael Johnson, 1B Steve Reba, P

2004 - Brad McCann, 3B Travis Storrer, 2B

2005 - Josh Cribb, P

2006 - Brad Chalk OF Sean Clark, P Tyler Colvin, OF Taylor Harbin, 2B D.J. Mitchell, OF Marquez Smith 3B

2007 - David Kopp, P 2009 - Wilson Boyd, OF

Casey Harman, P

2011 - Chris Epps, OF 2012 - Jon McGibbon, 1B

2013 - Garrett Boulware, C

2016 - Pat Krall, P Reed Rohlman, OF Clate Schmidt, P Mike Triller, OF

2018 - Seth Beer, OF Logan Davidson, SS Chris Williams, 1B

2019 - Mat Clark, P

2021 - Bryce Teodosio, OF

ALL-ATLANTIC REGION

1954 - Doug Kingsmore, OF (1) Billy O'Dell, P (1)

1958 - Harold Stowe, P (1) Fred DeBerry, 1B (2) Bailey Hendley, OF (2) Bud Spiers, SS (2) 1959 - Doug Hoffman, OF (1)

Harold Stowe, P (1) 1960 - Tv Cline, OF (1) Dave Lvnn, C (1)

1965 - Rusty Adkins, OF (1) Jack McCall, SS (1) 1966 - Rusty Adkins, 2B (1)

1967 - Rusty Adkins, 2B (1)

Garry Helms, SS (3)

1971 - Rusty Gerhardt, P (1) Craig White, OF (1) 1973 - Craig White, OF (1)

Lin Hamilton, C (2) Richard Haynes, 2B (2)

1974 - Lin Hamilton, C (1) Smiley Sanders, OF (2)

1975 - Denny Walling, CF (1) 1976 - Chuck Porter, P (1)

Kurt Siebert, SS (1) 1977 - Dave Caldwell, OF (1) Bill Foley, C (1)

1978 - Dave Buffamoyer, DH (1) Tony Masone, OF (1) Neil Simons, OF (1) Mike Sullivan, P (1)

Billy Weems, OF (1) 1979 - Dave Buffamoyer, C (1) Tony Masone, OF (1) Neil Simons, OF (1)

Mike Sullivan, P (1) 1980 - Mike Brown, P (1) Neil Simons, OF (1) Tim Teufel, 2B (1)

1983 - Bob Paulling, 1B (1)

1985 - Jim McCollom, 1B (1) 1986 - Chuck Baldwin, 1B (1)

1987 - Bill Spiers, SS (1) 1989 - Brian Barnes, P (1)

1990 - Brian Kowitz, OF (1) 1991 - Jim Crowley, 2B (1) Eric Macrina, DH (1) Billy McMillon, OF (1) Joe DeBerry, DH (2)

Eric Macrina, 1B (2) 1992 - Kevin Northrup, OF (1)

1993 - Jeff Morris, 2B (1) Keith Williams, OF (1) Billy McMillon, OF (2) Shane Monahan, 1B (2)

1994 - Mike Hampton, 3B (1) Shane Monahan, OF (1) Andy Taulbee, P (2)

1995 - Jason Dawsey, P (1) David Miller, 1B (1) Shane Monahan, OF (1) Scott Winchester, P (1) Gary Burnham, OF (2)

Matthew LeCroy, C (2) 1996 - Kris Benson, P (1) Matthew LeCroy, C (1)

1997 - Matthew LeCroy, C (1) Gary Burham, OF (2)

Scott Clackum, P (1) Matt Padgett, OF (1)

1999 - Patrick Boyd, OF (1) 2000 - Jeff Baker, SS (3)

2001 - Jeff Baker, 3B (1) Steve Reba, P (1)

2002 - Khalil Greene, SS (1) Michael Johnson, 1B (1) Steve Reba, P (1)

Jeff Baker, 3B (2) 2003 - Michael Johnson, 1B (1) 2005 - Kris Harvey, DH (1)

Taylor Harbin, 2B (2) - Tyler Colvin, OF (1) Josh Cribb, P (1)

Andy D'Alessio, 1B (1) 2010 - Kyle Parker, OF (1)

2011 - Brad Miller, SS (1) Richie Shaffer, 1B (2)

2012 - Richie Shaffer, 1B (1) Phil Pohl, DH (2)

2014 - Daniel Gossett P (1) 2015 - Matthew Crownover, P (1) Chris Okev. C (2)

Reed Rohlman, OF (2) 2016 - Seth Beer, OF (1) Chris Okey, C (2)

2017 - Seth Beer, OF (2) Reed Rohlman, OF (2)

2018 - Seth Beer, OF (1) Ryley Gilliam, P (1) Logan Davidson, SS (2)

2019 - Grayson Byrd, OF (1) Mat Clark, P (1) Logan Davidson, SS (2)

ACC POTW HONORS

Player	#	Years
Kris Benson	6	1994-96
Khalil Greene	5	1999-02
Kyle Parker	4	2008-10
Richie Shaffer	4	2010-12
Seth Beer	4	2016-18
David Miller	3	1993-95
Ryan Mottl	3	1997-00
Kris Harvey	3	2003-05
Josh Cribb	3	2003-06
Andy D'Alessio	3	2004-07
Brad Miller	3	2009-11
Daniel Gossett	3	2012-14
Matthew Crownover	3	2013-15
Alex Eubanks	3	2016,17
Note: Since 198	9.	

2022 - Max Wagner, 3B (1) Blake Wright, 2B (2)

ALL-COLLEGE WORLD SERIES

1959 - Bailey Hendley, P/OF Doug Hoffman, OF Harold Stowe, P

1977 - Dave Caldwell, OF

2002 - Michael Johnson, 1B 2010 - John Hinson, 3B

ALL-DECADE (NATIONAL)

2010s - Seth Beer, OF Note: D1Baseball.

ALL-DECADE (ACC)

2010s - Seth Beer, OF Matthew Crownover, SP Note: D1Baseball.

BOB BRADLEY AWARD

(South Carolina Series MVP)

2001 - Jeff Baker, 3B 2002 - Michael Johnson 1B

2003 - Michael Johnson, 1B

2004 - Herman Demmink, 2B 2005 - Tyler Colvin, OF

2006 - Daniel Moskos, P

2007 - Wilson Boyd, OF

2008 - Wilson Boyd, OF

2009 - Kyle Parker, OF

2010 - Chris Epps, OF 2011 - Spencer Kieboom, C

2012 - Richie Shaffer, 3B

2013 - Clate Schmidt, P

2014 - Tyler Slaton, OF 2015 - Brody Koerner, P

2016 - Chase Pinder, OF 2017 - Seth Beer, OF

2018 - Logan Davidson, SS

2019 - Sam Hall, OF 2020 - Sam Weatherly, P

2021 - James Parker, SS 2022 - Bryar Hawkins, 1B

BROOKS WALLACE AWARD (Nation's Best Shortstop)

2011 - Brad Miller

CLEMSON HALL OF FAME

1973 - Frank Howard, HC Billy O'Dell, P

1974 - Joe Landrum, P 1977 - Rusty Adkins, OF Frank Gillespie, 1B

1978 - Ty Cline, OF Ray Mathews, OF 1979 - Jess Neely, HC Flint Rhem, P

Harold Stowe P 1980 - Doug Hoffman, OF

Suzie Owens 1981 - John Heisman, HC


1982 - Rusty Gerhardt, P 1984 - Walter Cox, HC

Dick Hendley, C 1985 - Doug Kingsmore, OF

1988 - Bob Smith, HC

110

HONORS & AWARDS



Craig White, OF 1991 - Dude Buchanan, 1B 1993 - Gene Moore, C

1994 - Bob Paulling, 1B Dewey Quinn, 3B 1997 - Neil Simons, OF

1998 - Bill Spiers, SS 1999 - Jimmy Key, P

2002 - Bert Heffernan, C

2003 - Smiley Sanders, OF

2004 - Brian Barnes, P

2005 - Kris Benson, P

2007 - Khalil Greene, 3B/SS

2008 - Billy Wingo, 2B 2011 - Shane Monahan, OF

2012 - Billy McMillon, OF

Bill Wilhelm, HC

2013 - Matthew LeCroy, C Ray Williams, OF

2015 - Tim Teufel, 2B

2016 - Denny Walling, OF

2018 - Jeff Baker, SS/3B 2019 - Brian Kowitz, OF

2020 - Jack Leggett, HC

2022 - Brad Miller, SS Note: Year denotes year inducted.

CLEMSON RING OF HONOR

1995 - Rusty Adkins, OF 2013 - Bill Wilhelm, HC

Note: Year denotes year inducted.

DEDICATION AWARD

(Strength Training)

1995 - Scott Winchester, P

1996 - Gary Burnham, OF 1997 - Gary Burnham, OF

1998 - Matt Padgett, OF

1999 - Jason Harris 1B

2000 - Brian Ellis C

2001 - B.J. LaMura, P

2002 - Khalil Greene SS 2003 - Herman Demmink, 2B

Kyle Frank, OF

2004 - Herman Demmink, 2B 2005 - Herman Demmink, 3B

CLEMS#NTIGERS.com

2006 - Herman Demmink, 3B 2007 - Chris Fidrych, P

2008 - Doug Hogan, C

2009 - Justin Sarratt, P

2010 - Tomas Cruz, P

2011 - Phil Pohl, DH 2012 - Mike Triller, OF

2013 - Daniel Gossett P

2014 - Kevin Pohle, P 2015 - Matthew Crownover P

2016 - Pat Krall P

2017 - Chris Williams, C.

2018 - Jacob Hennessy, P

MITCHELL AWARD

(Most Valuable Player)

1962 - Buddy Nixon, 1B 1963 - Dave Ellison, OF

1964 - Ben Marsella, 3B

1965 - Tommy Chapman, P

1966 - Ellis Dantzler, 1B

1967 - Rusty Adkins, 2B 1968 - Nelson Gibson, P

1969 - Craig White, OF

1970 - Rusty Gerhardt, P

1971 - Rusty Gerhardt, P

1972 - Rusty Gerhardt, P

1973 - Craig White, OF

1974 - Steve Cline, P

1975 - Denny Walling, OF 1976 - Chuck Porter, P

1977 - Bill Foley, C

1978 - Tony Masone, OF

- David Buffamoyer, C 1980 - Tim Teufel, 2B

1981 - Greg Guin, 1B

1982 - Jimmy Key, P/DH

1983 - Bob Paulling, 1B

1984 - Chuck Baldwin, 2B

1985 - Jim McCollom, 1B

1986 - Chuck Baldwin, 1B

1987 - Steve Baucom, 3B

1988 - Jerry Brooks 3B

1989 - Henry Threadgill, 2B 1990 - Brian Kowitz, OF

1991 - Todd Stefan, SS

1992 - Kevin Northrup, OF

1993 - Keith Williams, OF

1994 - Mike Hampton, 3B

1995 - David Miller, 1B 1996 - Kris Benson, P

Doug Livingston, 2B

1997 - Gary Burnham, OF 1998 - Matt Padgett, OF

1999 - Kurt Bultmann, 2B

2000 - Khalil Greene, 3B

2001 - Casey Stone, OF 2002 - Khalil Greene SS

2003 - Michael Johnson, 1B

2004 - Brad McCann, 3B

2005 - Kris Harvey, DH/P 2006 - Tyler Colvin, OF

2007 - Doug Hogan, C

2008 - Doug Hogan, C 2009 - Ben Paulsen, 1B

2010 - Mike Freeman, 2B

2011 - Brad Miller SS

2012 - Richie Shaffer, 3B

2013 - Garrett Boulware, C

2014 - Steve Wilkerson, 2B

2015 - Chris Okey, C

2016 - Seth Beer, OF

2017 - Reed Rohlman, OF

2018 - Logan Davidson, SS

2019 - Logan Davidson, SS

2020 - Elijah Henderson, OF/INF

Kier Meredith, OF

2021 - Caden Grice, 1B/LHP

2022 - Max Wagner, 3B

NATIONAL COLLEGE BASEBALL HALL OF FAME

2011 - Bill Wilhelm, HC

2021 - Rusty Adkins, INF

Note: Year denotes year inducted.

NATIONAL FRESHMAN-OF-THE-YEAR

Baseball America

2016 - Seth Beer, OF

College Sports Madness

2016 - Seth Beer OF

Collegiate Baseball

2016 - Seth Beer OF

D1Baseball

2016 - Seth Beer, OF

Perfect Game 2016 - Seth Beer, OF

NATIONAL PLAYER-OF-THE-WEEK 2002 - Khalil Greene, SS (3-18) Jeff Baker, 3B (4-8)

Khalil Greene, SS (5-6)

2004 - Brad McCann, 3B (5-17) 2005 - Kris Harvey, DH-P (3-21)

2006 - Andy D'Alessio, 1B (4-3) Marquez Smith, 3B (5-1) Andy D'Alessio, 1B (5-15)

Tyler Colvin, OF (5-22) 2007 - Andy D'Alessio, 1B (5-14)

2008 - Doug Hogan, C (3-24) Graham Stonehurner P (3-24)

2009 - Chris Dwyer, P (4-14) leff Schaus, OF (4-28)

2010 - Casev Harman, P (3-22)

2011 - Brad Miller, SS (4-11) 2012 - Daniel Gossett P (4-9) Richie Shaffer, 3B (4-9)

2014 - Daniel Gossett, P (5-12)

2016 - Seth Beer, OF (3-14) Pat Krall P (5-9) Mike Triller, OF (5-30)

2018 - Seth Beer, OF (4-2) Logan Davidson, SS (5-14) Seth Beer, OF (5-21) Chris Williams, 1B (5-28)

2019 - Davis Sharpe, P/1B (2-25) Grayson Byrd, INF/OF (5-20)

Mat Clark, P (5-27) 2020 - Sam Weatherly, P (2-24) Sam Weatherly, P (3-2)

Davis Sharpe, P/1B (3-16) 2021 - Caden Grice, 1B/LHP (3-8) Dylan Brewer, OF/1B (4-5) Caden Grice, 1B/LHP (5-3) Bryce Teodosio, OF (5-31)

2022 - Max Wagner, 3B (4-25)

Max Wagner, 3B (5-2)

OLYMPIANS 1988 - Mike Milchin, P 1996 - Kris Benson, P Billy Koch, P

Matthew LeCroy, C **PAN AMERICAN GAMES**

1959 - Tv Cline P/OF

1967 - John Curtis P 1979 - Brian Snyder, P

1987 - Bert Heffernan, C

Bill Spiers*, SS 1991 - Billy McMillon*, OF

1999 - Matthew LeCroy, C

* - invited but did not participate

RAWLINGS ACC TOURNEY BATTING CHAMPION

1989 - Henry Threadgill, 2B 1991 - Michael Spiers, OF

1992 - Ted Corbin, SS

RAWLINGS GOLD GLOVE AWARD

2012 - Spencer Kieboom, C

STATE OF SOUTH CAROLINA ATHLETIC HALL OF FAME

1976 - Billy O'Dell

1995 - Rusty Adkins

2006 - Jimmy Key

2007 - Bill Spiers 2012 - Bill Wilhelm

2016 - Flint Rhem 2017 - Kris Benson 2019 - Shane Monahan

STOWE AWARD (Most Valuable Pitcher)

1984 - Scott Parrish

1985 - George Stone 1986 - Oliver Whitaker

1987 - Brian Barnes 1988 - Brian Barnes

1989 - Brian Barnes

1990 - Tim Parker 1991 - Mike Kimbrell

1992 - Paxton Briley 1993 - Chad Phillips

1994 - Andy Taulbee 1995 - Jason Dawsev

1996 - Kris Benson

1997 - Ryan Mottl 1998 - Scott Clackum

1999 - Mike Paradis

2000 - Ryan Mottl

2001 - Steve Reba

2002 - Matt Henrie Steve Reba

2003 - Patrick Hogan

2004 - Patrick Hogan

2005 - Josh Cribb 2006 - Josh Cribb

2007 - Daniel Moskos 2008 - D.I. Mitchell 2009 - Casey Harman

2010 - Casey Harman 2011 - Justin Sarratt

2012 - Scott Firth 2013 - Daniel Gossett

2014 - Daniel Gossett

2015 - Matthew Crownover 2016 - Pat Krall 2017 - Charlie Barnes

2018 - Ryan Miller 2019 - Mat Clark

2020 - Sam Weatherly

2021 - Nick Hoffmann 2022 - Mack Anglin

TIGER BASEBALL AWARD

(Leadership)

1995 - Gary Burnham, OF

Paul Galloway, 3B 1996 - Paul Galloway, 3B

1997 - Jason Embler, 1B

1998 - Derek Borgert, C 1999 - Derek Borgert, C

2000 - Brian Holstad, INF/OF 2001 - Casey Stone, OF

2002 - Michael Johnson, 1B

2003 - Kyle Frank, OF 2004 - Russell Triplett, SS

2005 - Taylor Harbin, 2B 2006 - Brad Chalk, OF

2007 - Taylor Harbin, SS 2008 - Matt Vaughn, P

2009 - Matt Vaughn, P 2010 - Wilson Boyd, OF

2011 - John Hinson, 3B Phil Pohl, DH

2012 - Phil Pohl, DH 2013 - Matthew Crownover, P

2014 - Tyler Slaton, OF

2015 - Tyler Krieger, SS

2016 - Chris Okey, C 2017 - Andrew Cox, 1B

2018 - Kyle Wilkie, C

2019 - Carson Spiers, P 2020 - Adam Hackenberg, C

2021 - James Parker, SS 2022 - Blake Wright, 2B

USA COLLEGIATE NATIONAL TEAM

1982 - Jimmy Key, P

1987 - Bert Heffernan, C 1988 - Mike Milchin*, P

1994 - Shane Monahan, OF 1995 - Matthew LeCroy, C

1996 - Kris Benson*, F Billy Koch*, P

Matthew LeCroy*, C 1997 - Ryan Mottl, P

1998 - Patrick Boyd, OF

Ryan Mottl, P 2000 - Jeff Baker, SS

Patrick Boyd, OF 2001 - Jeff Baker, 3B

2006 - Daniel Moskos, P

2009 - Brad Miller, INF 2010 - Brad Miller INF

2014 - Chris Okey, C 2015 - Chris Okey, C 2016 - Seth Beer, OF 2017 - Seth Beer. OF

Ryley Gilliam, P 2021 - Caden Grice, 1B/LHP * - Olympic Games

WORLD UNIVERSITY GAMES 1977 - Dave Caldwell, OF Bill Foley, C

2007 - Tyler Colvin, OF

ALL-AMERICA TIGER STATS

RUSTY ADKINS, OF/2B

		-			
-Taam ARCA	1965. Third-Team	ARCA 1	966. Firet-Toor	m ARCA	-10

Year	G	AB	R	Н	2B	3B	HR	RBI	SB	BB	SO	Avg.
1965	30	126	30	56	10	4	3	25	12	12	0	.444
1966	29	121	39	44	5	6	2	17	9	20	7	.364
1967	38	149	40	50	7	7	6	24	17	27	9	.336
Totals	97	396	109	150	22	17	11	66	38	59	16	.379

JASON ANGEL, P

Second-Team Baseball America, 1991

Year	G	GS	CG	SH	SV	IP	Н	R	ER	ERA	SO	BB	W-L	Pct.
1990	10	1	0	0	0	14.2	14	8	8	4.91	14	9	2-1	.667
1991	20	16	3	2	0	108.0	75	35	28	2.33	66	36	14-2	.875
1992	18	17	1	0	0	105.1	106	54	40	3.42	76	45	9-3	.750
Totals	48	34	4	2	0	228.0	195	97	76	3.00	156	90	25-6	.806

JEFF BAKER, SS/3B

First-Team Baseball America, 2001; First-Team Collegiate Baseball, 2001; Second-Team ABCA, 2001; Second-Team Sporting News, 2001; Second-Team USA Today, 2001; First-Team Baseball America, 2002; First-Team NCBWA, 2002; Third-Team Collegiate Baseball, 2002

Year	GP-S	AB	R	Н	2B	3B	HR	TB	RBI	SB	BB	SO	Avg.
2000	68-67	275	54	86	16	0	11	135	64	4-4	26	54	.313
2001	60-60	233	66	86	13	2	23	172	75	5-9	38	38	.369
2002	68-67	265	71	86	12	2	25	177	87	17-24	40	59	.325
Totals	196-194	773	191	258	41	4	59	484	226	26-37	98	151	.334

CHUCK BALDWIN, 1B

Second-Team ABCA, 1986; Second-Team Baseball America, 1986

Year	G	AB	R	Н	2B	3B	HR	RBI	SB	BB	SO	Avg.
1984	51	194	31	69	12	3	0	33	4-6	13	13	.356
1985	62	252	39	66	12	3	4	33	3-6	13	21	.262
1986	63	289	64	107	23	1	16	73	6-8	18	26	.370
1987	52	200	43	69	15	1	9	45	3-3	17	26	.345
Totals	228	935	177	311	62	8	29	184	16-23	61	86	.333

BRIAN BARNES, P

Second-Team Baseball America, 1988;

First-Team ABCA, 1989; First-Team Baseball America, 1989

Year	G	GS	CG	SH	SV	IP	Н	R	ER	ERA	S0	BB	W-L	Pct.
1986	15	10	1	0	1	71.0	57	44	29	3.68	53	61	3-2	.600
1987	18	17	5	1	0	120.2	109	50	41	3.06	112	61	12-3	.800
1988	22	19	6	0	1	137.2	124	74	51	3.33	140	62	13-2	.867
1989	23	19	9	1	1	146.0	89	52	36	2.22	208	66	16-3	.842
Totals	72	65	21	2	3	<i>1</i> 75 1	270	220	157	2 07	512	250	44.10	915

SETH BEER, OF

First-Team ABCA, 2016; First-Team Baseball America, 2016; First-Team College Sports Madness, 2016; First-Team D1Baseball, 2016; First-Team NCBWA, 2016; First-Team Perfect Game, 2016; Second-Team Collegiate Baseball, 2016; Second-Team NCBWA, 2017; Third-Team D1Baseball, 2017; First-Team ABCA, 2018; First-Team Baseball America, 2018; First-Team College Sports Madness, 2018; First-Team Collegiate Baseball, 2018; First-Team D1Baseball, 2018; First-Team NCBWA, 2018; Second-Team Perfect Game, 2018

Year	GP-S	AB	R	Н	2B	3B	HR	TB	RBI	SB	ВВ	S0	Avg.
2016	62-62	203	57	75	13	0	18	142	70	1-1	62	27	.369
2017	63-63	218	51	65	17	1	16	132	53	2-3	64	35	.298
2018	63-63	226	64	68	11	0	22	145	54	1-1	54	36	.301
Totals	188-188	647	172	208	41	1	56	419	177	4-5	180	98	.321

KRIS BENSON. P

First-Team ABCA, 1996; First-Team Baseball America, 1996; First-Team Collegiate Baseball, 1996; First-Team NCBWA, 1996; First-Team Sporting News, 1996

Year	G	GS	CG	SH	SV	IP	Н	R	ER	ERA	SO	BB	W-L	Pct.
1994	17	14	1	0	1	85.0	84	48	40	4.24	73	29	7-3	.700
1995	14	14	0	0	0	78.2	75	44	28	3.20	79	23	8-3	.727
1996	19	19	7	4	0	156.0	109	47	35	2.02	204	27	14-2	.875
Totals	50	47	8	4	1	319.2	268	139	103	2.90	356	79	29-8	.784

PATRICK BOYD, OF

Second-Team Baseball America, 1999; Third-Team NCBWA, 1999

Year	GP-S	AB	R	Н	2B	3B	HR	TB	RBI	SB	BB	S0	Avg.
1998	59-59	241	66	83	13	1	8	122	59	11-14	44	46	.344
1999	62-61	246	78	96	22	1	17	171	70	20-25	45	50	.390
2000	69-69	270	50	79	21	4	3	117	49	18-24	44	52	.293
2001	1-1	3	2	1	1	0	0	2	0	0-0	2	0	.333
Totals	191-190	760	196	259	57	6	28	412	178	49-63	135	1/18	3/11

KURT BULTMANN, SS/2B

Second-Team NCBWA, 1999

								.,	•				
Year	GP-S	AB	R	Н	2B	3B	HR	TB	RBI	SB	BB	SO	Avg.
1996	63-55	194	34	59	10	0	5	84	27	2-4	25	28	.304
1997	60-60	253	69	88	31	1	16	169	61	3-5	30	42	.348
1998	58-58	234	57	70	18	1	10	120	54	2-4	32	32	.299
1999	68-68	272	73	89	23	2	12	152	72	6-7	46	40	.327
Totals	249 241	053	222	306	82	1	/13	525	21/	12.20	122	1/12	221



GARY BURNHAM, OF

Third-Team NCBWA, 1995

Year	GP-S	AB	R	Н	2B	3B	HR	TB	RBI	SB	BB	SO	Avg.
1994	15-15	47	9	13	3	0	0	16	9	1-1	13	8	.277
1995	66-66	241	61	83	27	4	8	142	62	5-11	46	29	.344
1996	68-68	241	62	70	24	4	6	120	56	2-6	61	40	.290
1997	64-64	266	83	104	23	2	15	176	82	2-4	37	28	.391
Totals	213-213	795	215	270	77	10	29	454	209	10-22	157	105	.340

GRAYSON BYRD, INF/OF

Third-Team Collegiate Baseball, 2019

Year	GP-S	AB	R	Н	2B	3B	HR	TB	RBI	SB	BB	S0	Avg.
2017	57-54	183	22	52	6	1	1	63	20	3-4	16	46	.284
2018	48-39	148	23	36	2	0	9	65	26	3-5	12	36	.243
2019	61-61	250	49	79	16	2	16	147	59	4-7	27	48	.316
Totals	166-154	581	94	167	24	3	26	275	105	10-16	55	130	.287

DAVE CALDWELL, OF

Third-Team ABCA, 1977

							,					
Year	G	AB	R	Н	2B	3B	HR	RBI	SB	BB	SO	Avg.
1975	36	125	21	35	7	4	2	23	2	12	20	.280
1976	50	196	39	63	13	8	9	49	2	36	32	.321
1977	41	162	43	46	10	0	7	34	6	28	24	.284
Totals	127	483	103	144	30	12	10	106	10	76	76	208

SCOTT CLACKUM, P

Second-Team Collegiate Baseball, 1998; Third-Team Sporting News, 1998 G GS CG SH SV R ER ERA SO BB 1997 0 1.93 .429 0 0 4 37.1 34 13 8 33 14 40.2 21 .875 0 13 78.0 55 18 13 1.50

TY CLINE, OF/P

First-Team ABCA, 1960

							,	•				
Year	G	AB	R	Н	2B	3B	HR	RBI	SB	BB	SO	Avg.
1959	31	135	34	44	7	3	1	22	10	12	11	.326
1960	22	89	26	31	5	5	0	14	12	13	4	.348
Totals	53	224	60	75	12	8	1	36	22	25	15	.335

ALL-AMERICA TIGER STATS

TYLER COLVIN, OF

Firs	t-Team Base	eball Ar	nerica,	2006;	First	-Tean	n NCB	WA, 20	006; Se	econd-Tea	m ABC	CA, 20	06
Year	GP-S	AB	R	Н	2B	3B	HR	TB	RBI	SB	BB	S0	Avg.
2004	52-31	128	21	37	10	0	2	53	19	4-5	11	16	.289
2005	65-65	258	51	73	22	2	5	114	53	12-15	14	31	.283
2006	69-69	281	64	100	22	5	13	171	70	23-27	28	42	.356
Totals	186-165	667	136	210	54	7	20	338	142	39-47	53	89	315

JOSH CRIBB, P

	Second-Team Collegiate Baseball, 2006; Third-Team ABCA, 2006; Third-Team NCBWA, 2006													
Secon	d-Tea	m Co	llegia	te Ba	sebal	I, 2006;	Third-	Team	ABCA	, 2006;	Third-	Team	NCBWA,	2006
Year	G	GS	CG	SH	SV	IP	Н	R	ER	ERA	S0	BB	W-L	Pct.
2003	13	1	0	0	0	25.0	36	17	11	3.96	19	6	0-1	.000
2004	20	1	0	0	2	60.2	49	28	25	3.71	58	15	5-1	.833
2005	19	15	3	2	0	109.1	119	47	43	3.54	97	24	8-5	.615
2006	16	15	1	0	0	87.1	70	36	30	3.09	83	26	9-0	1.000
Totals	68	32	4	2	2	282.1	274	128	109	3.47	257	71	22-7	.759

JIM CROWLEY, 2B

First-Team ABCA, 1991; Second-Team Baseball America, 1991

Year	GP-S	AB	R	Н	2B	3B	HR	TB	RBI	SB	BB	SO	Avg.
1988	48-21	89	15	22	4	0	2	32	6	6-7	17	26	.247
1989	66-66	230	49	69	16	1	10	117	60	5-6	35	39	.300
1990	65-65	251	56	82	15	0	14	139	54	7-9	32	39	.327
1991	68-68	256	79	98	22	0	17	171	77	5-9	39	45	.383
Totals	247-220	826	199	271	57	1	43	459	197	23-31	123	149	.328

MATTHEW CROWNOVER, P

First-Team College Sports Madness, 2015; First-Team Collegiate Baseball, 2015; First-Team Perfect Game, 2015; Second-Team NCBWA, 2015;

Third-	Team	ABC	A, 20	15; 1	hird-	Team Ba	seball	Americ	ca, 20	15; Thir	d-Tean	n D1B	aseball, 2	2015
Year	G	GS	CG	SH	SV	IP	Н	R	ER	ERA	S0	BB	W-L	Pct.
2013	15	14	0	0	0	70.0	64	19	17	2.19	45	17	7-3	.700
2014	17	16	1	0	0	99.1	94	45	32	2.90	90	20	8-6	.571
2015	16	16	0	0	0	109.0	72	27	22	1.82	108	37	10-3	.769
Totals	48	46	1	0	0	278.1	230	92	71	2.30	243	74	25-12	.676

ANDY D'ALESSIO, 1B

First-Team College Baseball Foundation, 2006; First-Team NCBWA, 2006; Second-Team ABCA, 2006; Third-Team Baseball America, 2006; Third-Team Collegiate Baseball, 2006

Year	GP-S	AB	R	Н	2B	3B	HR	TB	RBI	SB	BB	S0	Avg.
2004	60-51	180	29	60	10	0	4	82	22	2-2	35	47	.333
2005	65-60	210	36	58	14	1	15	119	60	1-4	29	61	.276
2006	69-69	250	55	78	15	0	23	162	85	7-8	30	60	.312
2007	59-59	213	49	68	12	2	17	135	50	1-3	33	49	.319
Totals	253-239	853	169	264	51	3	59	498	217	11-17	127	217	.309

LOGAN DAVIDSON, SS

Third-Team Baseball America, 2018

Year	GP-S	AB	R	Н	2B	3B	HR	TB	RBI	SB	BB	S0	Avg.
2017	63-63	241	56	69	9	0	12	114	41	10-13	42	53	.286
2018	63-63	250	60	73	18	0	15	136	46	10-13	43	68	.292
2019	61-61	237	55	69	18	2	15	136	55	17-20	45	61	.291
Totals	187-187	728	171	211	45	2	42	386	142	37-46	130	182	.290

JASON DAWSEY, P

Secor	ıd-Tea	m Co	llegia	ite Ba	sebal	I, 1995;	Third	-Team	ABCA,	1995;	Third-	Team	NCBWA,	1995
Year	G	GS	CG	SH	SV	IP	Н	R	ER	ERA	SO	BB	W-L	Pct.
1993	27	8	2	0	1	77.2	85	42	35	4.06	70	21	5-2	.714
1994	16	15	1	0	0	97.1	108	51	45	4.16	73	21	6-2	.750
1995	19	19	4	2	0	129.1	101	53	40	2.78	133	45	11-4	.733
Totals	62	42	7	2	1	304.1	294	146	120	3.55	276	87	22-8	.733

RUSTY GERHARDT, P

Second-Team ABCA, 1971

Year	G	GS	CG	IP	Н	R	ER	ERA	SO	BB	W-L	Pct.
1969	15	15	6	91.0	60	45	35	3.46	99	60	7-3	.700
1970	16	14	8	100.1	47	27	20	1.79	111	51	9-4	.692
1971	16	14	6	108.0	72	34	26	2.17	111	30	11-3	.786
1972	12	12	6	85.0	75	26	21	2.22	61	22	7-4	.636
Totals	50	55	26	29/11	25/	122	102	2 30	383	163	2/11/	708

RYLEY GILLIAM, P

Secon	d-Tea	m Ba	sebal	II Am	erica,	2018; Se	econd-	Team	NCBW	A, 201	B; Thire	d-Team	a ABCA,	2018
Year	G	GS	CG	SH	SV	IP	Н	R	ER	ERA	SO	BB	W-L	Pct.
2016	15	6	0	0	0	31.0	26	22	21	6.10	16	18	3-2	.600
2017	27	0	0	0	4	35.0	29	12	10	2.57	50	14	3-1	.750
2018	27	0	0	0	11	38.1	22	9	6	1.41	54	22	3-3	.500
Totals	69	6	0	0	15	104.1	77	43	37	3.19	120	54	9-6	.600

NICK GLASER, P

Third-Team NCBWA, 2000

Year	G	GS	CG	SH	SV	IP	Н	R	ER	ERA	S0	BB	W-L	Pct.
2000	33	0	0	0	15	40.1	38	16	11	2.45	40	29	0-2	.000
2001	18	3	0	0	1	41.1	45	20	18	3.92	44	10	4-3	.571
Totals	51	3	0	0	16	81.2	83	36	29	3.20	84	39	4-5	.444

DANIEL GOSSETT. P

Second-Team Collegiate Baseball, 2014;

	Th	ird-Te	eam (Colleg	e Spo	orts Madr	iess, 2	014; 1	Γhird-T	eam Pe	rfect G	iame, 2	2014	
Year	G	GS	CG	SH	SV	IP	Н	R	ER	ERA	S0	BB	W-L	Pct.
2012	19	10	0	0	2	77.0	62	37	37	4.32	87	39	6-3	.667
2013	16	16	1	1	0	98.1	78	40	28	2.56	91	38	10-4	.714
2014	15	15	2	2	0	107.1	78	25	23	1.93	107	30	7-2	.778
Totals	50	41	3	3	2	282.2	218	102	88	2.80	285	107	23-9	.719

KHALIL GREENE, 3B/SS

First-Team ABCA, 2002; First-Team Baseball America, 2002;

First-	Team Colleg	giate Ba	seball,	2002;	First	-Team	NCB	WA, 20	002; Fi	rst-Team	USA T	oday, 2	2002
Year	GP-S	AB	R	Н	2B	3B	HR	TB	RBI	SB	BB	S0	Avg.
1999	69-68	274	58	98	20	1	8	144	69	9-12	31	58	.358
2000	69-69	269	59	98	24	3	5	143	64	12-16	42	39	.364
2001	63-63	241	55	73	18	2	12	131	52	17-21	24	41	.303
2002	71-71	285	93	134	33	1	27	250	91	17-18	46	22	.470
Totals	272-271	1069	265	403	95	7	52	668	276	55-67	143	160	.377

MIKE HAMPTON. 3B

First-Team Collegiate Baseball, 1994; First-Team NCBWA, 1994; Second-Team ABCA, 1994; Second-Team Baseball America, 1994

Year	GP-S	AB	R	Н	2B	3B	HR	TB	RBI	SB	BB	SO	Avg.
1993	46-31	130	29	33	13	2	3	59	22	3-5	13	29	.254
1994	75-75	287	84	109	21	4	11	171	70	39-47	47	43	.380
Totals	121-106	417	113	1/12	3/1	6	14	230	92	42-52	60	72	3/11

TAYLOR HARBIN, 2B

Second-Team Collegiate Baseball, 2005

Year	GP-S	AB	R	Н	2B	3B	HR	TB	RBI	SB	BB	SO	Avg.
2005	66-66	274	64	94	28	4	10	160	63	4-7	12	25	.343
2006	64-64	254	54	81	20	2	9	132	47	13-14	15	21	.319
2007	64-63	253	42	75	19	1	11	129	62	14-18	14	20	.296
Totals	194-193	781	160	250	67	7	30	421	172	31-39	41	66	.320

KRIS HARVEY, DH

First-Team ABCA, 2005; Second-Team Baseball America, 2005; Third-Team NCBWA, 2005 GP-S AB R H 2B 3B HR TB RBI SB BB SO Avg. 2003 11 2004 61-51 209 38 110 41 2005 11 .341 65-65 61 85 0 25 171 16 107 163 28 0 35 296 122 5-10

BERT HEFFERNAN, C

First-Team ABCA, 1988

Year	G	AB	R	Н	2B	3B	HR	RBI	SB	BB	SO	Avg.
1985	65	245	60	85	13	2	9	49	9-13	45	38	.347
1986	61	242	64	80	17	3	8	58	11-15	55	22	.331
1987	65	242	68	81	15	3	4	41	13-19	45	32	.335
1988	68	264	93	89	18	6	6	47	21-24	62	27	.337
Totals	259	993	285	335	63	14	27	195	54-71	207	119	.337

MATT HENRIE, P

Third-Team NCBWA, 2002

Year	G	GS	CG	SH	SV	IP	Н	R	ER	ERA	SO	ВВ	W-L	Pct.
1999	5	0	0	0	0	3.1	6	5	5	13.50	1	6	0-0	
2001	18	10	0	0	2	67.2	59	32	23	3.06	54	24	6-3	.667
2002	21	18	0	0	1	112.2	112	52	39	3.12	81	25	13-5	.722
Totals	44	28	0	0	3	183.2	177	89	67	3.28	136	55	19-8	.704

DOUG HOFFMAN, OF

First-Team ABCA, 1959

Year	AB	R	Н	2B	3B	HR	RBI	SB	BB	SO	Avg.
1957	60	11	9	3	1	2	6	2	14	17	.150
1958	114	23	27	2	2	2	16	4	9	27	.237
1959	105	31	33	3	5	4	25	11	33	22	.314
Totals	279	65	69	8	8	8	47	17	56	66	.247

MICHAEL JOHNSON, 1B

Second-Team ABCA, 2002; Third-Team Collegiate Baseball, 2002

Year	GP-S	AB	R	Н	2B	3B	HR	TB	RBI	SB	ВВ	S0	Avg.
2000	44-32	121	27	37	9	2	3	59	27	2-4	13	34	.306
2001	62-58	218	58	70	13	1	18	139	54	11-11	43	50	.321
2002	71-71	263	62	101	19	1	25	197	81	11-14	50	46	.384
2003	58-58	198	54	67	11	0	12	114	51	1-2	63	38	.338
Totals	235-219	800	201	275	52	4	58	509	213	25-31	169	168	.344

BILLY KOCH, P

Second-Team NCBWA, 1996

Year	G	GS	CG	SH	SV	IP	Н	R	ER	ERA	SO	BB	W-L	Pct.
1994	16	14	1	0	0	78.0	72	57	40	4.62	75	34	4-2	.667
1995	16	14	0	0	0	87.0	70	45	36	3.72	111	37	7-2	.778
1996	19	16	2	0	1	111.2	73	46	39	3.14	152	60	10-5	.667
Totals	51	44	3	0	1	276.2	215	148	115	3.74	338	131	21-9	.700

L-AMERICA TIGER STA

.667

BRIAN KOWITZ. OF

Second-Team Baseball America, 1990

Year	G	AB	R	Н	2B	3B	HR	RBI	SB	BB	SO	Avg.
1988	60	179	30	49	16	1	2	21	16-19	20	21	.274
1989	68	267	61	72	15	4	4	43	26-29	46	27	.270
1990	66	253	87	102	22	6	3	60	34-42	44	20	.403
Totals	194	699	178	223	53	11	9	124	76-90	110	68	.319

PAT KRALL, P

First-Team Perfect Game, 2016; Second-Team NCBWA, 2016;

Totals

	Th	urd-Te	eam	Baseb	all Ar	nerica, 2	016;	Third-T	eam C	Collegiate	e Base	ball, 2	016	
Year	G	GS	CG	SH	SV	IP	Н	R	ER	ERA	S0	BB	W-L	Pct.
2015	27	0	0	0	3	38.0	32	22	17	4.03	38	11	2-4	.333
2016	29	3	1	0	5	80.2	58	18	15	1.67	65	17	10-2	.833

40 32

2.43 103 28

90 **JOE LANDRUM, P**

8 118.2

First-Team ABCA, 1947

Year	IP	Н	R	ER	ERA	SO	BB	W-L	Pct.
1946	104.0	72	31	12	1.04	97	22	10-2	.833
1947	117.0	90	48	29	2.23	98	18	12-2	.857
Totals	221.0	162	79	41	2.18	195	40	22-4	.846

MATTHEW LECROY, C

Second-Team ABCA, 1996; Second-Team NCBWA, 1996;

First-Team Baseball America, 1997; First-Team NCBWA, 1997; Second-Team ABCA, 1997; Second-Team Collegiate Baseball, 1997; Second-Team Sporting News, 1997

Year	GP-S	AB	R	Н	2B	3B	HR	TB	RBI	SB	BB	SO	Avg.
1995	68-68	255	55	85	18	0	15	148	72	0-4	34	57	.333
1996	67-67	244	61	77	18	0	14	137	57	3-4	44	35	.316
1997	64-64	237	62	85	12	1	24	171	79	5-7	53	34	.359
Tatala	100 100	726	170	247	40	- 1	ED	456	200	0 1 5	121	126	226

DAVE LYNN. C

Third-Team ABCA, 1960

Year	G	AB	R	Н	2B	3B	HR	RBI	SB	BB	SO	Avg.
1959	1	2	1	1	0	0	1	2	0	1	0	.500
1960	22	89	21	32	3	2	8	31	1	8	10	.360
1961	22	72	20	24	4	0	6	21	1	22	13	.333
Totals	45	163	42	57	7	2	15	54	2	31	23	.350

ERIC MACRINA, DH

Second-Team ABCA, 1991; Third-Team Collegiate Baseball, 1991

Year	GP-S	AB	R	Н	2B	3B	HR	TB	RBI	SB	BB	SO	Avg.
1988	25-11	46	8	8	3	0	3	20	6	1-1	8	10	.174
1989	54-39	152	35	40	8	4	6	74	33	3-5	18	42	.263
1990	53-50	189	38	64	11	1	18	131	69	1-2	24	44	.339
1991	69-68	260	67	87	18	1	24	179	84	3-4	37	69	.335
Totals	201-168	647	148	199	40	6	51	404	192	8-12	87	165	.308

BRAD McCANN, 3B

Third-Team Baseball America, 2004

Year	GP-S	AB	R	Н	2B	3B	HR	TB	RBI	SB	BB	SO	Avg.
2003	60-60	251	44	87	21	1	9	137	67	2-4	12	43	.347
2004	63-63	253	64	96	20	0	16	164	65	6-10	36	43	.379
Totals	123-123	504	108	183	41	1	25	301	132	8-14	48	86	.363

JIM McCOLLOM, 1B

Third-Team ABCA, 1985

Year	G	AB	R	Н	2B	3B	HR	RBI	SB	BB	SO	Avg.
1982	56	186	41	50	9	2	11	37	1-2	26	30	.269
1983	51	190	50	66	15	4	9	51	5-6	25	26	.347
1984	55	203	53	71	13	2	11	54	7-7	32	25	.350
1985	64	251	59	98	19	4	21	76	7-11	33	23	.390
Tatala	226	020	202	205	EC	12	EO	210	20.26	116	104	242

BILLY McMILLON, OF/1B

First-Team NCBWA, 1993

Year	GP-S	AB	R	Н	2B	3B	HR	TB	RBI	SB	BB	SO	Avg.
1991	65-54	202	75	79	26	4	10	143	48	12-17	41	21	.391
1992	32-32	113	34	42	8	3	4	68	27	6-11	21	22	.372
1993	57-57	212	64	80	21	1	5	118	30	11-17	47	30	.377
Totals	154-143	527	173	201	55	8	19	329	105	29-45	109	73	.381

BRAD MILLER, SS

First-Team ABCA, 2011; First-Team Baseball America, 2011; First-Team Collegiate Baseball,

	2011	Secon	u-rean	INCD	WA, Z	υтт;	Secoi	iu- rear	ii rene	ci Gaine,	2011		
Year	GP-GS	AB	R	Н	2B	3B	HR	TB	RBI	SB	BB	SO	Avg.
2009	66-66	238	49	65	6	1	3	82	36	16-21	53	35	.273
2010	69-69	252	71	90	19	4	8	141	49	9-11	50	43	.357
2011	56-54	195	53	77	11	3	5	109	50	21-26	40	34	.395
Totals	191-189	685	173	232	36	8	16	332	135	46-58	143	112	.339

DAVID MILLER. 1B/OF

Second-Team ABCA, 1995; Second-Team NCBWA, 1995;

	Third-Te	am Ba	seball	Americ	a, 19	95; I	hird-l	eam Co	ollegiat	e Basebai	1, 199	5	
Year	GP-GS	AB	R	Н	2B	3B	HR	TB	RBI	SB	BB	S0	Avg.
1993	44-18	85	12	23	3	1	0	28	12	1-1	4	11	.271
1994	71-71	288	52	90	13	4	1	114	59	23-31	36	31	.313
1995	68-68	271	79	103	14	10	9	164	78	27-32	44	36	.380
Totals	183-157	644	143	216	30	15	10	306	149	51-64	84	78	.335

SHANE MONAHAN, OF

First-Team ABCA, 1994; First-Team Baseball America, 1994; First-Team NCBWA, 1994; Second-Team Collegiate Baseball, 1994; First-Team Collegiate Baseball, 1995;

First-	Team NCBV	/A, 199	95; Sec	ond-Te	am A	BCA,	1995	; Seco	nd-Tear	n Baseba	III Ame	rica, 1	995
Year	GP-S	AB	R	Н	2B	3B	HR	TB	RBI	SB	BB	SO	Avg.
1993	65-65	253	56	94	15	7	9	150	64	17-21	20	49	.372
1994	75-75	330	97	137	23	9	11	211	53	23-31	36	33	.415
1995	67-67	273	82	106	22	5	12	174	52	21-28	44	37	.388
Totals	207-207	856	235	337	60	21	32	535	169	61-80	100	119	.394

RYAN MOTTL. P

Third-Team NCBWA, 1998

							•••••		.,	-				
Year	G	GS	CG	SH	SV	IP	Н	R	ER	ERA	S0	BB	W-L	Pct.
1997	16	16	2	0	0	106.2	113	63	56	4.73	99	33	10-3	.769
1998	16	16	1	0	0	101.0	101	62	54	4.81	96	31	9-4	.692
1999	19	17	1	0	0	99.2	120	82	68	6.14	84	53	4-8	.333
2000	21	19	2	1	0	107.0	103	52	44	3.70	81	28	10-4	.714
Takala	72	60	-	- 1	_	4141	427	250	222	4 02	260	145	22 10	COE

KEVIN NORTHRUP. OF

Second-Team ABCA, 1992; Second-Team Baseball America, 1992;

Third-Team Collegiate Baseball, 1992

Year	GP-S	AB	R	Н	2B	3B	HR	TB	RBI	SB	BB	S0	Avg.
1989	35-14	66	12	14	2	0	1	20	5	3-5	16	19	.212
1990	53-46	173	35	53	10	0	7	84	33	12-12	15	28	.306
1991	67-66	254	72	89	20	9	5	142	48	21-22	31	32	.350
1992	64-64	249	67	95	23	2	9	149	64	47-55	51	31	.382
Totals	219-190	742	186	251	55	11	22	395	150	83-94	113	110	.338

BILLY O'DELL, P

Second-Team ABCA, 1954

Year	G	GS	CG	IP	Н	R	ER	ERA	BB	SO	W-L	Pct.
1952	10	7	4	56.0	48	36	18	2.89	16	81	5-2	.714
1953	11	8	6	72.1	25	22	11	1.36	32	108	6-3	.667
1954	14	11	9	91.1	56	26	8	0.79	35	111	8-3	.727
Totals	35	26	19	219.2	129	84	37	1.51	83	300	19-8	.704

CHRIS OKEY, C

First-Team NCBWA, 2015; First-Team Perfect Game, 2015; Second-Team Collegiate Baseball, 2015; Third-Team Baseball America, 2015; First-Team NCBWA, 2016; Second-Team Baseball America, 2016;

Second-Team Collegiate Baseball, 2016; Second-Team Perfect Game, 2016; Third-Team College Sports Madness, 2016; Third-Team D1Baseball, 2016

Year	GP-S	AB	R	Н	2B	3B	HR	TB	RBI	SB	BB	SO	Avg.
2014	61-61	226	27	56	9	1	4	79	41	3-5	22	33	.248
2015	61-61	235	50	74	16	1	12	128	57	3-3	27	49	.315
2016	64-64	239	61	81	16	2	15	146	74	4-7	51	54	.339
Totals	186-186	700	138	211	41	4	31	353	172	10-15	100	136	301

KYLE PARKER, OF/1B

First-Team Ping!Baseball, 2010; Second-Team Baseball America, 2010; Second-Team NCBWA, 2010; Third-Team ABCA, 2010

Year	GP-S	AB	R	Н	2B	3B	HR	TB	RBI	SB	BB	SO	Avg.
2008	57-55	211	44	64	12	0	14	118	50	2-3	32	48	.303
2009	63-60	231	48	59	7	0	12	102	52	6-6	29	52	.255
2010	67-67	247	85	85	15	1	20	162	64	4-6	56	60	.344
Totals	107 102	600	177	200	2/	1	16	202	166	12 15	117	160	202

CHAD PHILLIPS, P/OF

Third-Team NCBWA, 1993

Year	G	GS	CG	SH	SV	IP	Н	R	ER	ERA	SO	BB	W-L	Pct.
1990	15	0	0	0	2	25.0	24	13	11	3.96	17	5	1-0	1.000
1991	13	3	0	0	2	37.2	40	23	16	3.82	25	16	1-0	1.000
1992	13	1	0	0	3	34.0	32	18	16	4.24	29	11	3-1	.750
1993	16	15	1	0	0	90.2	93	35	30	2.98	69	24	12-2	.857
Totals	57	19	1	0	7	187.1	189	89	73	3.51	140	56	17-3	.850

Year	GP-S	AB	R	Н	2B	3B	HR	TB	RBI	SB	BB	SO	Avg.
1990	38-9	44	6	13	5	0	0	18	4	1-1	8	4	.295
1991	45-12	63	15	25	3	0	1	31	14	3-4	11	3	.397
1992	43-40	153	25	44	8	3	2	64	25	6-7	8	25	.288
1993	42-21	42	5	12	3	0	1	18	5	0-0	1	5	.286
Totals	168-82	302	51	94	19	3	4	131	48	10-12	28	37	.311

ALL-AMERICA TIGER STATS

STEVE REBA, P

Third-Team ABCA, 2001; Third-Team Collegiate Baseball, 2001; Second-Team NCBWA, 2002;

	Inird-Team ABCA, 2002; Inird-Team Collegiate Basedall, 2002														
Year	G	GS	CG	SH	SV	IP	Н	R	ER	ERA	S0	BB	W-L	Pct.	
1999	21	7	0	0	0	56.2	78	49	47	7.46	45	34	5-4	.555	
2000	19	2	0	0	2	42.0	33	16	13	2.79	33	15	3-0	1.000	
2001	18	17	2	1	0	108.0	84	39	31	2.58	103	31	12-3	.800	
2002	20	19	1	0	0	112.2	121	67	55	4.39	82	44	13-4	.765	
Totals	78	45	3	1	2	319.1	316	171	146	4.11	263	124	33-11	.750	

REED ROHLMAN, OF

Third-Team College Sports Madness, 2015;

	Second-Team	College	Sport	s Mad	ness,	2017	7; Sec	ond-Tea	am Coll	egiate Ba	seball	, 2017	7
Year	GP-S	AB	R	Н	2B	3B	HR	TB	RBI	SB	BB	S0	Avg.
2015	61-59	236	43	84	17	0	3	110	58	3-5	23	35	.356
2016	64-64	248	40	68	21	0	2	95	43	1-3	33	43	.274
2017	62-56	227	44	82	21	1	6	123	34	1-5	26	33	.361

5-13

82 111 .329

2022

Totals

58-54

93-76 287

203

KURT SEIBERT. SS

187-179 711 127 234 59 1 11 328 135

Third-Team	ARCA.	1976

Year	G	AB	R	Н	2B	3B	HR	RBI	SB	BB	SO	Avg.
1974	28	95	22	30	3	2	0	13	4	17	9	.316
1975	43	153	48	49	8	2	0	13	21	39	17	.320
1976	44	160	43	55	5	2	2	13	13	50	12	.344
Totals	115	408	113	134	16	6	2	39	38	106	38	.328

RICHIE SHAFFER, 3B/1B

First-Te	eam Perfect	Game,	2012;	Third-	Team	ABC	A, 20	12; Thi	rd-Team	1 Collegi	ate Bas	seball,	2012
Year	GP-S	AB	R	Н	2B	3B	HR	TB	RBI	SB	BB	S0	Avg.
2010	48-44	158	45	51	11	0	7	83	36	2-2	18	36	.323
2011	63-63	222	62	70	15	2	13	128	55	8-9	44	53	.315
2012	63-63	232	49	78	21	2	10	133	46	8-10	63	53	.336
Totals	174-170	612	156	199	47	4	30	344	137	18-21	125	142	.325

BILL SPIERS, SS

First-Team Sporting News, 1987

Year	G	AB	R	Н	2B	3B	HR	RBI	SB	BB	SO	Avg.
1985	47	171	31	65	10	1	0	22	9	9	10	.380
1986	62	258	73	83	11	5	12	53	35	35	40	.322
1987	64	252	65	73	13	11	5	44	16	31	26	.290
Totals	173	681	169	221	34	17	17	119	60	75	76	.325

CASEY STONE, OF Third-Team NCBWA, 2001

Year	GP-S	AB	R	Н	2B	3B	HR	TB	RBI	SB	BB	S0	Avg.
1998	45-15	86	18	23	3	1	0	28	14	2-2	8	12	.267
1999	49-24	104	22	25	4	0	0	29	17	7-9	18	9	.240
2000	69-69	272	65	97	11	3	1	117	51	25-30	23	15	.357
2001	62-62	274	63	103	17	2	2	130	49	25-30	13	10	.376
Totale	225 170	726	160	240	25	-	2	204	121	EQ 71	62	16	227

TIM TEUFEL, 2B

First-Team Sporting News, 1980

51 .369

82 .324

45

56

4-5

85

Year	G	AB	R	Н	2B	3B	HR	RBI	SB	BB	SO	Avg.
1979	55	197	58	69	14	3	13	50	13	29	32	.350
1980	46	168	44	65	16	1	11	66	13	43	14	.387
Totals	101	365	102	134	30	4	24	116	26	72	46	.367

KEN VINING, P

		Third-Team	

Year	G	GS	CG	SH	SV	IP	Н	R	ER	ERA	S0	BB	W-L	Pct.
1994	20	1	0	0	0	40.1	39	22	18	4.02	45	18	3-0	1.000
1995	22	9	0	0	2	69.0	53	29	26	3.39	78	25	4-0	1.000
1996	19	16	3	2	0	115.0	92	43	38	2.97	135	38	10-3	.769
Totals	61	26	3	2	2	224 1	184	94	82	3 29	258	81	17-3	850

MAX WAGNER, 3B

First-Team ABCA, 2022; First-Team Baseball America, 2022; First-Team Collegiate Baseball, 2022; First-Team D1Baseball, 2022; First-Team NCBWA, 2022; First-Team Perfect Game, 2022 SB BB SO Avg. GP-S AB H 2B 3B HR TB RBI Year R 31 2021 35-22 84 29 16 18 0 2-2 11 .214 27 173

93 20 1 29 202 **DENNY WALLING, OF**

75 15

66

82

First-Team Sporting News, 1975

Year	G	AB	R	Н	2B	3B	HR	RBI	SB	BB	SO	Avg.
1975	38	140	46	59	9	3	13	60	11	31	12	421

SAM WEATHERLY. P

Third-Team Collegiate Baseball, 2020

Year	G	GS	CG	SH	SV	IP	Н	R	ER	ERA	S0	BB	W-L	Pct.
2018	8	5	0	0	0	20.1	24	17	15	6.64	17	17	0-0	
2019	21	0	0	0	0	29.1	17	14	11	3.38	46	30	2-0	1.000
2020	4	4	0	0	0	22.2	7	4	2	0.79	43	14	2-0	1.000
Totals	33	9	0	0	0	72.1	48	35	28	3.48	106	61	4-0	1.000

SCOTT WINCHESTER, P

First-Team ABCA, 1995; First-Team Collegiate Baseball, 1995;

Second-Team Baseball America, 1995

l	Year	G	GS	CG	SH	SV	IP	Н	R	ER	ERA	SO	BB	W-L	Pct.
ı	1993	26	0	0	0	10	48.1	36	22	14	2.61	42	16	4-1	.800
ı	1994	28	0	0	0	10	38.2	30	10	8	1.86	38	15	5-2	.714
ı	1995	33	0	0	0	14	45.2	23	5	3	0.59	42	16	4-2	.667
ı	Totals	87	0	0	0	34	132.2	89	37	25	1.70	122	47	13-5	.722



ALL-AMERICANS

	ABCA		
Year	Player	Pos.	*T
1947	Joe Landrum	Р	1
1954	Billy O'Dell	Р	1 1
1959	Doug Hoffman	OF	1
1960	Ty Cline	OF	1
	Dave Lynn	С	3 2 3 1 2 1 3 3 1 3 2 1 1 1 1
1965	Rusty Adkins	OF	2
1966	Rusty Adkins	2B	3
1967	Rusty Adkins	2B	_1
1971	Rusty Gerhardt	Р	2
1975	Denny Walling	OF	_1
1976	Kurt Seibert	SS	3
1977	Dave Caldwell	OF	3
1980	Tim Teufel	2B	_1
1985	Jim McCollom	1B	3
1986	Chuck Baldwin	1B	2
1988	Bert Heffernan	С	1
1989	Brian Barnes	Р	_1
1991	Jim Crowley	2B	1
	Eric Macrina	DH	2
1992	Kevin Northrup	OF	2 2
1994	Shane Monahan	OF	
	Mike Hampton	3B	
1995	Scott Winchester	Р	
	David Miller	1B	2
	Shane Monahan	OF	2
	Jason Dawsey	Р	3
1996	Kris Benson	Р	1
	Matthew LeCroy	С	2
1997	Matthew LeCroy	С	2
2001	Jeff Baker	3B	2
	Steve Reba	Р	3
2002	Khalil Greene	SS	2 3 1 2 2 2 3
	Michael Johnson	1B	2
	Steve Reba	Р	3

2005	Kris Harvey	DH	1
2006	Tyler Colvin	OF	2
	Andy D'Alessio	1B	2
	Josh Cribb	Ρ	3
2010	Kyle Parker	OF	3
2011	Brad Miller	SS	1
2012	Richie Shaffer	3B	3
2015	Matthew Crownover	Р	3
2016	Seth Beer	OF	1
2018	Seth Beer	OF	1
	Ryley Gilliam	Ρ	3
2022	Max Wagner	3B	1

ACADEMIC

Year	Player	Pos.	*T
1995	Paul Galloway	3B	1
2011	Phil Pohl	DH	3
2012	Phil Pohl	DH	1
2019	Logan Davidson	SS	1

	B	42FRALL AMF	KICA	
	Year	Player	Pos.	*T
	1986	Chuck Baldwin	1B	2
	1988	Brian Barnes	Р	2
	1989	Brian Barnes	Р	2
	1990	Brian Kowitz	OF	2
	1991	Jason Angel	Р	2
		Jim Crowley	2B	2
	1992	Kevin Northrup	OF	2
	1994	Shane Monahan	OF	1
		Mike Hampton	3B	2
	1995	Shane Monahan	OF	2
		Scott Winchester	Р	2
		David Miller	1B	3
	1996	Kris Benson	Р	1
Į		Ken Vining	Р	3

1997	Matthew LeCroy	С	1
	Patrick Boyd	OF	2
2001	Jeff Baker	3B	1 2 1 1
2002	Jeff Baker	3B	1
	Khalil Greene	SS	1
2004	Brad McCann	3B	3
2005	Kris Harvey	DH	1 3 2 1 3 2 1 3
2006	Tyler Colvin	OF	1
	Andy D'Alessio	1B	3
2010	Kyle Parker	OF	2
2011	Brad Miller	SS	1
2015	Matthew Crownover	Р	
	Chris Okey	С	3
2016	Seth Beer	OF	1
	Chris Okey	С	2
	Pat Krall	Ρ	3
2018	Seth Beer	OF	3 1 2
	Ryley Gilliam	Ρ	
	Logan Davidson	SS	3
2022	Max Wagner	3B	1

COLLEGE BASEBALL FOUNDATION

	Player	Pos.	
2006	Andy D'Alessio	1B	1

CULLEGE SPUKIS MADNESS									
Year	Player	Pos.	*T						
2014	Daniel Gossett	Р	3						
2015	Matthew Crownover	Р	1						
	Reed Rohlman	OF	3						
2016	Seth Beer	OF	1						
	Chris Okey	С	3						
2017	Reed Rohlman	OF	2						
2018	Seth Beer	OF	1						

COLLEGIATE BASEBALL

Year	Player	Pos.	*T
1991	Eric Macrina	DH	3
1992	Kevin Northrup	OF	3
1994	Mike Hampton	3B	1
	Shane Monahan	OF	2
1995	Shane Monahan	OF	
	Scott Winchester	Ρ	1
	Jason Dawsey	Ρ	2
	David Miller	1B	3
1996	Kris Benson	Р	1
1997	Matthew LeCroy	С	2
1998	Scott Clackum	Р	2
2001	Jeff Baker	3B	1
	Steve Reba	Ρ	3
2002	Khalil Greene	SS	1
	Jeff Baker	3B	3
	Michael Johnson	1B	3
	Steve Reba	Ρ	3
2005	Taylor Harbin	2B	2
2006	Josh Cribb	Р	2
	Andy D'Alessio	1B	3
2011	Brad Miller	SS	1
2012	Richie Shaffer	3B	3
2014	Daniel Gossett	Р	2
2015	Matthew Crownover	Р	1
	Chris Okey	С	2
2016	Seth Beer	OF	2
	Chris Okey	С	2
	Pat Krall	Ρ	3
2017	Reed Rohlman	OF	2
2018	Seth Beer	OF	1
2019	Grayson Byrd	OF	3
2020	Sam Weatherly	Р	3 1 2 2 1 3 3 3 3 2 2 2 3 1 1 2 2 2 2 2
2022	Max Wagner	3B	1

D1BASEBALL

Year	Player	Pos.	*T
2015	Matthew Crownover	Р	3
2016	Seth Beer	OF	1
	Chris Okey	С	3
2017	Seth Beer	OF	3
2018	Seth Beer	OF	1
2022	Max Wagner	3B	1

FRESHMAN

	LKESHINIAN	
Year	Player	Pos.
1991	Billy McMillon	OF
1993	Shane Monahan	1B
	Scott Winchester	P
1995	Matthew LeCroy	C
1997	Ryan Mottl	Р
1998	Patrick Boyd	OF
1999	Khalil Greene	3B
2000	Jeff Baker	SS
	Jarrod Schmidt	P
2003	Robert Rohrbaugh	Р
2005	Brad Chalk	OF
	Taylor Harbin	2B
2008	Kyle Parker	OF/INF
2011	Kevin Pohle	P
2013	Matthew Crownover	P
	Steven Duggar	OF
2015	Reed Rohlman	OF
2016	Seth Beer	OF
2017	Logan Davidson	SS
2018	Spencer Strider	P
2019		UT
2020	Geoffrey Gilbert	P
2021	Caden Grice	1B/LHP

NCBWA

rear	Player	Pos.	٦ ا
1993	Billy McMillon	OF	1
	Chad Phillips	Р	3
1994	Mike Hampton	3B	1
	Shane Monahan	OF	1
1995	Shane Monahan	OF	1
	David Miller	1B	2
	Gary Burnham	OF	3
	Jason Dawsey	Р	3
1996	Kris Benson	Р	1
	Billy Koch	Р	2
	Matthew LeCroy	С	2
	Ken Vining	Р	3
1997	Matthew LeCroy	С	1
1998	Ryan Mottl	Р	3
1999	Kurt Bultmann	2B	2
	Patrick Boyd	OF	3

NATIONAL POTY

ABCA

2002 - Khalil Greene, SS

BASEBALL AMERICA

1996 - Kris Benson, P 2002 - Khalil Greene, SS

COLLEGIATE BASEBALL

1996 - Kris Benson, P 2002 - Khalil Greene, SS

DICK HOWSER TROPHY

1996 - Kris Benson, P 2002 - Khalil Greene, SS 2016 - Seth Beer, OF

GOLDEN SPIKES AWARD

2002 - Khalil Greene, SS

ROTARY SMITH AWARD

1996 - Kris Benson, P 2002 - Khalil Greene, SS

2000	Nick Glaser	Р	3
2001	Jeff Baker	3B	3 2
	Casey Stone	OF	3
2002	Jeff Baker	3B	1
	Khalil Greene	SS	1
	Steve Reba	Ρ	2
	Matt Henrie	Ρ	3
2005	Kris Harvey	DH	3
2006	Tyler Colvin	OF	1
	Andy D'Alessio	1B	1
	Josh Cribb	Ρ	3
2010	Kyle Parker	OF	2 2 1
2011	Brad Miller	SS	2
2015	Chris Okey	С	1
	Matthew Crownover	Р	2
2016	Seth Beer	OF	
	Chris Okey	С	1
	Pat Krall	Ρ	2
2017	Seth Beer	OF	2
2018	Seth Beer	OF	
	Ryley Gilliam	Р	2
2022	Max Wagner	3B	1

NSCA

Year	Player	Pos.	*T
2018	Ryley Gilliam	Р	1
2021	Bryce Teodosio	OF	1
2022	Geoffrey Gilbert	Р	1

PERFECT GAME

Year	Player	Pos.	*T
2011	Brad Miller	SS	2
2012	Richie Shaffer	3B	1
2014	Daniel Gossett	Р	3
2015	Matthew Crownover	Р	1
	Chris Okey	С	1
2016	Seth Beer	OF	1
	Pat Krall	Ρ	1
	Chris Okey	С	2
2018	Seth Beer	OF	2
2022	Max Wagner	3B	1

PING!BASEBALL

Year	Player	Pos.	*T
2010	Kyle Parker	OF	1


SPORTING NEWS

Year	Player	Pos.	*T
1975	Denny Walling	OF	1
1980	Tim Teufel	2B	1
1987	Bill Spiers	SS	1
1997	Matthew LeCroy	С	2
1998	Scott Clackum	Р	3
Note:	No team picked	from 199	91-
96,02	-22.		

USA TODAY


Year	Player	Pos.	*T
2002	Khalil Greene	SS	1

^{* -} team



ALL-ACC SELECTIONS

Year 1954	Player, Pos. Roy Coker, UT	Team 1
	Doug Kingsmore, OF	1
	Wyman Morris, 3B	1
	Billy O'Dell, P	1
1955	Bobby Morris, C Bill Barnett, OF	2
1958	Harold Stowe, P	1
1330	Bailey Hendley, OF	2
	Bud Spiers, SS	2
1959	Doug Hoffman, OF	1
	Larry Bagwell, UT	2
	Fred DeBerry, 1B	2
	Bailey Hendley, OF Harold Stowe, P	2
1960	Ty Cline, OF	1
1500	Bailey Hendley, UT	1
	Dave Lynn, C	1
1961	Elmo Lam, SS	2
1000	Dave Lynn, C	2
1962	Gene Harbeson, C	1
	Johnny Jones, OF Joey Taylor, OF	1
	Elmo Lam, SS	2
	Nicky Lomax, OF	2
1963	Pete Ayoub, 2B	1
	Mike Bohonak, OF	1
	Dave Ellisor, 3B	1
	Johnny Jones, OF Elmo Lam, SS	1
	Gene Harbeson, C	2
	Damon Vincent, P	2
1964	Ben Marsella, 3B	1
	Tommy Chapman, P	2
	Buddy Nixon, 1B George Sutton, OF	2
1965	Rusty Adkins, OF	1
	Tommy Chapman, P	1
	Lawton Cowart, 3B	1
1000	Jack McCall, SS	1
1966	Rusty Adkins, 2B	1
	Lawton Cowart, 3B Jack McCall, SS	1
	George Sutton, OF	1
	Eddie Barbary, C	2
	Charlie Watson, P	2
1967	Rusty Adkins, 2B	1
	Garry Helms, SS Bill Parmer, P	1
1968	Randy Bray, SS	2
	John Curtis, P	2
1969	Randy Bray, SS	2
	Rusty Gerhardt, P	2
	Don Russell, 3B Craig White, OF	2
1970	Rusty Gerhardt, P	1
	Randy Bray, 2B	2
	Eddie Holland, C	2
1071	Craig White, OF	2
1971	Rusty Gerhardt, P Johnny Severs, OF	1
	Craig White, OF	1
1972	Rusty Gerhardt, P	1
	Calvin Weeks, OF	1
	Kenny Bagwell, 2B	2
	Lin Hamilton, C	2
1973	Smiley Sanders, OF Lindsay Graham, P	2 1
	Lin Hamilton, C	1
	Richard Haynes, 2B	1
	Smiley Sanders, OF	1
	Craig White, OF Steve Cline, P	1 2
1974	Steve Cline, P	1
	Lin Hamilton, C	1
	Mike Pulaski, OF	1
	Smiley Sanders, OF	1
1975	Richard Haynes, 2B Kurt Seibert, SS	2 1
13/3	Denny Walling, OF	1
	Billy Wingo, 2B	1
	Pat Fitzsimmons, 3B	2
10=-	Steve Tucker, OF	2
1976	Dave Caldwell, OF	1
	Bill Foley, C Chuck Porter, P	1
	Kurt Seibert, SS	1
	Kurt Seibert, SS Steve Tucker, OF Gary Fahrney, 1B	1 1 2



	Ron Musselman, P	2
1977	Robert Bonnette, SS	1
	Dave Caldwell, OF	1
	Bill Foley, C	1
	Ron Musselman, P	1
	Neil Simons, OF	1
	Billy Wingo, 2B	1
1978	Robert Bonnette, SS	1
	Neil Simons, OF	1
	Mike Brown, P	2
	Steve Nilsson, 1B	2
	Pete Peltz, 3B	2
	Billy Weems, OF	2
1979	Robbie Allen, SS	
	Tony Masone, OF	1
	Neil Simons, OF	1
	Mike Sullivan, P	1
	Robert Bonnette, 3B	2
	Dave Buffamoyer, DH	2 1
1980	Mike Brown, P	
	Neil Simons, OF	1
	Tim Teufel, 2B	1
	Robbie Allen, SS	
1981	Mike Mahoney, OF	
	Glenn Gallagher, OF	2
	Craig Roberson, 3B	2 1
1982	Jeff Gilbert, P	
	Jimmy Key, DH	1
	Jimmy Key, P	1
	Steve Van Dyke, C	<u>2</u> 1
1983	Bob Paulling, 1B	
	Ricky Hester, OF	2
	Jim McCollom, DH	2
	Frank Russ, 2B	2
	Brooks Shumake, OF	<u>2</u>
1984	Jim McCollom, DH	
	Brooks Shumake, OF	1
	Bob Paulling, 1B	2
	Scott Powers, SS	<u>2</u>
1985	Jim McCollom, 1B	1

	John Jay, DH	2
1986	Chuck Baldwin, 1B	2 1
1500	Randy Mazey, OF	1
	Steve Baucom, 3B	2
	Bert Heffernan, C	
1987	Steve Baucom, 3B	2 1
1507	Bert Heffernan, C	1
	Randy Mazey, OF	1
	Bill Spiers, SS	1
	Henry Threadgill, 2B	2
1988	Brian Barnes, P	1
	Rusty Charpia, SS	1
	Bert Heffernan, C	1
	Jerry Brooks, 3B	2
	Mike Couture, DH	2
	Randy Mazey, OF	2
	Mike Milchin, 1B	2
	Henry Threadgill, 2B	2
1989	Brian Barnes, P	2 1
	Henry Threadgill, 2B	1
	Mike Couture, C	2
	Jim Crowley, 3B	2
	Brian Kowitz, OF	2
	Mike Milchin, 1B	2
1990	Brian Kowitz, OF	2 1
	Jim Crowley, 3B	2
	Joe DeBerry, DH	2
	Eric Macrina, UT	2
	Tim Rigsby, SS	2
1991	Jason Angel, P	2 1
	Jim Crowley, 2B	1
	Eric Macrina, 1B	1
	Billy McMillon, OF	1
	Todd Stefan, SS	1
	Kevin Northrup, OF	2
	Michael Spiers, OF	2
1992	Kevin Northrup, OF	2 1
	Ted Corbin, SS	2
	Keith Williams, OF	<u>2</u> 1
1993	Billy McMillon, OF	1

Acres de la Care	William The Part of the Part o	A STATE OF
	Keith Williams, OF	1
	Jeff Morris, 2B	2
1994	Mike Hampton, 3B	1
	Shane Monahan, OF	1
	Scott Winchester, P	2
1995	Jason Dawsey, P	1
	David Miller, 1B	1
	Shane Monahan, OF	1
	Scott Winchester, P	1
	Paul Galloway, 3B	2
1996	Kris Benson, P	1
	Matthew LeCroy, C	1
	Gary Burnham, OF	2
	Paul Galloway, 3B	2
1997	Matthew LeCroy, C	1
	Ryan Mottl, P	1
	Gary Burnham, OF	2
	Jason Embler, 1B	2
1998	Kurt Bultmann, 2B	1
	Scott Clackum, P	1
	Matt Padgett, OF	1
	Patrick Boyd, OF	2
	Jason Harris, 1B	2
1000	Ryan Mottl, P	<u>2</u>
1999	Patrick Boyd, OF	_
	Jason Harris, 1B	2
2000	Mike Paradis, P	2 2
2000	Nick Glaser, RP	2
	Khalil Greene, 3B	
2001	Jarrod Schmidt, SP Jeff Baker, 3B	<u>2</u>
2001	Khalil Greene, SS	1
	Steve Reba, P	1
	Jarrod Schmidt, DH	1
	Ryan Riley, 2B	2
	Casey Stone, OF	2
2002	Khalil Greene, SS	1
2002	Michael Johnson, 1B	1
	Steve Reba, SP	1
	Jeff Baker, 3B	2
	Jon Dunci, OD	_

	Matt Henrie, SP	
2003		_
2003 2004 2005 2006 2007 2008 2009 2010 2011 2012 2013 2014 2016 2017 2018		
Russell Triplett, UT 2003 Michael Johnson, 11 Brad McCann, 38 David Slevin, 2B Russell Triplett, SS 2004 Kris Harvey, DH/UT Patrick Hogan, RP Brad McCann, 3B Lou Santangelo, C 2005 Taylor Harbin, 2B Kris Harvey, DH Stephen Faris, SP 2006 Josh Cribb, SP Andy D'Alessio, 1B Jason Berken, SP Tyler Colvin, OF 2007 Marquez Smith, 3B Brad Chalk, OF Taylor Harbin, SS Daniel Moskos, SP 2008 D.J. Mitchell, SP Kyle Parker, DH/UT 2009 Jeff Schaus, OF 2010 Kyle Parker, OF Mike Freeman, 2B Jeff Schaus, OF 2011 Brad Miller, SS Richie Shaffer, 1B Will Lamb, OF Phil Pohl, DH/UT Jeff Schaus, OF 2012 Phil Pohl, DH/UT Richie Shaffer, 3B Thomas Brittle, OF Steve Wilkerson, 2B 2013 Daniel Gossett, SP Shane Kennedy, DH Steve Wilkerson, 2B Jay Baum, OF Matthew Crownover, Chris Okey, C Tyler Krieger, SS Steve Wilkerson, 2B Jay Baum, OF Matthew Crownover, Chris Okey, C Tyler Krieger, OF Pat Krall, RP Seth Beer, OF Pat Krall, SP Charlie Barnes, SP Andrew Cox, 1B Chase Pinder, OF Pat Krall, SP Charlie Barnes, SP Andrew Cox, 1B Chase Pinder, OF Pat Krall, SP Charlie Barnes, SP Andrew Cox, 1B Chase Pinder, OF Pat Krall, SP Charlie Barnes, SP Andrew Cox, 1B Chase Pinder, OF Pat Krall, SP Charlie Barnes, SP Andrew Cox, 1B Chase Pinder, OF Pat Krall, SP Charlie Barnes, SP Andrew Cox, 1B Chase Pinder, OF Pat Krall, SP Charlie Barnes, SP Andrew Cox, 1B Chase Pinder, OF Pat Krall, SP Charlie Barnes, SP Andrew Cox, 1B Chase Pinder, OF Pat Krall, SP Charlie Barnes, SP Andrew Cox, 1B Chase Pinder, OF Pat Krall, SP Charlie Barnes, SP Andrew Cox, 1B Chase Pinder, OF Pat Krall, SP Charlie Barnes, SP Andrew Cox, 1B Chase Pinder, OF Pat Krall, SP Charlie Barnes, SP Andrew Cox, 1B Chase Pinder, OF Pat Krall, SP Charlie Barnes, SP Andrew Cox, 1B Chase Pinder, OF Pat Krall, SP Charlie Barnes, SP Andrew Cox, 1B Chase Pinder, OF Pat Krall, SP Charlie Barnes, SP Andrew Cox, 1B Chase Pinder, OF Pat Krall, SP Charlie Barnes, SP Andrew Cox, 1B Chase Pinder, OF Pat Krall, SP Charlie Barnes, SP Andrew Cox, 1B Chase Pinder, OF Pat Krall, SP Charlie Barnes, SP Andrew		
2004		
	Brad McCann, 3B	
	Lou Santangelo, C	
2005		
2006		
0007		_
2007		
2008		
2000		
2009		
Russell Triplett, UT 2003 Michael Johnson, 1B Brad McCann, 3B David Slevin, 2B Russell Triplett, SS 2004 Kris Harvey, DH/UT Patrick Hogan, RP Brad McCann, 3B Lou Santangelo, C 2005 Taylor Harbin, 2B Kris Harvey, DH Stephen Faris, SP 2006 Josh Cribb, SP Andy D'Alessio, 1B Jason Berken, SP Tyler Colvin, OF 2007 Marquez Smith, 3B Brad Chalk, OF Taylor Harbin, SS Daniel Moskos, SP 2008 D.J. Mitchell, SP Kyle Parker, DH/UT 2009 Jeff Schaus, OF 2010 Kyle Parker, OF Mike Freeman, 2B Jeff Schaus, OF 2011 Brad Miller, SS Richie Shaffer, 1B Will Lamb, OF Phil Pohl, DH/UT Jeff Schaus, OF 2012 Phil Pohl, DH/UT Richie Shaffer, 3B Thomas Brittle, OF Steve Wilkerson, 2B 2013 Daniel Gossett, SP Shane Kennedy, DH/UT Steve Wilkerson, 2B 2014 Daniel Gossett, SP Shane Kennedy, DH/UT Tyler Krieger, SS Steve Wilkerson, 2B 2015 Matthew Crownover, SP Steven Duggar, OF 2016 Methew Crownover, SP Steven Duggar, OF 2017 Reed Rohlman, OF Steven Duggar, OF 2018 Seth Beer, OF Pat Krall, SP Charlie Barnes, SP Andrew Cox, 1B Charse Pinder, OF Pat Krall, SP Charlie Barnes, SP Andrew Cox, 1B Charse Pinder, OF Pat Krall, SP Charlie Barnes, SP Andrew Cox, 1B Charse Pinder, OF Pat Krall, SP Charlie Barnes, SP Andrew Cox, 1B Charle Parker, OF Pat Krall, SP Charlie Barnes, SP Andrew Cox, 1B Charse Pinder, OF Pat Krall, SP Charlie Barnes, SP Andrew Cox, 1B Charse Pinder, OF Pat Krall, SP Charlie Barnes, SP Andrew Cox, 1B Charse Pinder, OF Pat Krall, SP Charlie Barnes, SP Andrew Cox, 1B Chagan Davidson, SS 2018 Seth Beer, OF Pat Krall, SP Charlie Barnes, SP Andrew Cox, 1B Charse Pinder, OF Pat Krall, SP Charlie Barnes, SP Andrew Cox, 1B Charse Pinder, OF Pat Krall, SP Charlie Barnes, SP Andrew Cox, 1B Charse Pinder, OF Pat Krall, SP Charlie Barnes, SP Andrew Cox, 1B Charlie Barnes, SP		
	2011	
Russell Triplett, UT 2003 Michael Johnson, 1B Brad McCann, 3B David Slevin, 2B Russell Triplett, SS 2004 Kris Harvey, DH/UT Patrick Hogan, RP Brad McCann, 3B Lou Santangelo, C 2005 Taylor Harbin, 2B Kris Harvey, DH Stephen Faris, SP 2006 Josh Cribb, SP Andy D'Alessio, 1B Jason Berken, SP Tyler Colvin, OF 2007 Marquez Smith, 3B Brad Chalk, OF Taylor Harbin, SS Daniel Moskos, SP 2008 D.J. Mitchell, SP Kyle Parker, DH/UT 2009 Jeff Schaus, OF 2010 Kyle Parker, OF Mike Freeman, 2B Jeff Schaus, OF 2011 Brad Miller, SS Richie Shaffer, 1B Will Lamb, OF Phil Pohl, DH/UT Jeff Schaus, OF 2012 Phil Pohl, DH/UT Richie Shaffer, 3B Thomas Brittle, OF Steve Wilkerson, 2B 2013 Daniel Gossett, SP Shane Kennedy, DH/UT Steve Wilkerson, 2B 2014 Daniel Gossett, SP Shane Kennedy, DH/UT Tyler Krieger, SS Steve Wilkerson, 2B 2014 Daniel Gossett, SP Shane Kennedy, DH/UT Tyler Krieger, SS Steve Wilkerson, 2B 2014 Daniel Gossett, SP Stave Duggar, OF 2015 Matthew Crownover, SP Steven Duggar, OF 2016 Seth Beer, OF Chris Okey, C Tyler Krieger, OF Pat Krall, SP Charlie Barnes, SP Andrew Cox, 1B Charle Ba		
Russell Triplett, UT 2003 Michael Johnson, 1B Brad McCann, 3B David Slevin, 2B Russell Triplett, SS 2004 Kris Harvey, DH/UT Patrick Hogan, RP Brad McCann, 3B Lou Santangelo, C 2005 Taylor Harbin, 2B Kris Harvey, DH Stephen Faris, SP 2006 Josh Cribb, SP Andy D'Alessio, 1B Jason Berken, SP Tyler Colvin, OF 2007 Marquez Smith, 3B Brad Chalk, OF Taylor Harbin, SS Daniel Moskos, SP 2008 D.J. Mitchell, SP Kyle Parker, OF Mike Freeman, 2B Jeff Schaus, OF 2010 Kyle Parker, OF Mike Freeman, 2B Jeff Schaus, OF 2011 Brad Miller, SS Richie Shaffer, 1B Will Lamb, OF Phil Pohl, DH/UT Jeff Schaus, OF 2012 Phil Pohl, DH/UT Richie Shaffer, 3B Thomas Brittle, OF Steve Wilkerson, 2B 2013 Daniel Gossett, SP Shane Kennedy, DH/UT Steve Wilkerson, 2B 2014 Daniel Gossett, SP Garrett Boulware, DH/UT Tyler Krieger, SS Steve Wilkerson, 2B Jay Baum, OF Matthew Crownover, SP Steven Duggar, OF 2015 Matthew Crownover, SP Steven Duggar, OF 2016 Seth Beer, OF Chris Okey, C Tyler Krieger, DH/UT Reed Rohlman, OF Steven Duggar, OF 2017 Reed Rohlman, OF Steven Duggar, OF 2018 Seth Beer, OF Chris Okey, C Pat Krall, RP Seth Beer, OF Chris Okey, C Pat Krall, RP Seth Beer, OF Reed Rohlman, OF Steven Duggar, OF 2017 Reed Rohlman, OF Steven Duggar, OF 2018 Seth Beer, OF Chris Okey, C Pat Krall, RP Seth Beer, OF Chris Okey, C Pat Krall, RP Seth Beer, OF Chris Okey, C Pat Krall, RP Seth Beer, OF Chris Okey, C Pat Krall, RP Seth Beer, OF Chris Okey, C Pat Krall, RP Seth Beer, OF Chris Okey, C Pat Krall, RP Seth Beer, OF Chris Okey, C Pat Krall, RP Seth Beer, OF Chris Okey, C Pat Krall, RP Seth Beer, OF Chris Okey, C Pat Krall, RP Seth Beer, OF Chris Okey, C Pat Krall, RP Seth Beer, OF Chris Okey, C Pat Krall, RP Seth Beer, OF Chris Okey, C Pat Krall, RP Seth Beer, OF Chris Okey, C Pat Krall, RP Seth Beer, OF Chris Okey, C Tyler Krieger, SP Andrew Cownover, SP Charlie Barnes, SP Andrew Cownover, SP Charles Cownover,	Will Lamb, OF	
	Russell Triplett, UT 2003 Michael Johnson, 1B Brad McCann, 3B David Slevin, 2B Russell Triplett, SS 2004 Kris Harvey, DH/UT Patrick Hogan, RP Brad McCann, 3B Lou Santangelo, C 2005 Taylor Harbin, 2B Kris Harvey, DH Stephen Faris, SP 2006 Josh Cribb, SP Andy D'Alessio, 1B Jason Berken, SP Tyler Colvin, OF 2007 Marquez Smith, 3B Brad Chalk, OF Taylor Harbin, SS Daniel Moskos, SP 2008 D.J. Mitchell, SP Kyle Parker, OF Mike Freeman, 2B Jeff Schaus, OF 2010 Kyle Parker, OF Mike Freeman, 2B Jeff Schaus, OF 2011 Brad Miller, SS Richie Shaffer, 1B Will Lamb, OF Phil Pohl, DH/UT Jeff Schaus, OF 2012 Phil Pohl, DH/UT Richie Shaffer, 3B Thomas Brittle, OF Steve Wilkerson, 2B 2013 Daniel Gossett, SP Shane Kennedy, DH/UT Steve Wilkerson, 2B 2014 Daniel Gossett, SP Shane Kennedy, DH/UT Tyler Krieger, SS Steve Wilkerson, 2B Jay Baum, OF Matthew Crownover, SP Steven Duggar, OF 2015 Matthew Crownover, SP Steven Duggar, OF Eli White, SS 2016 Seth Beer, OF Pat Krall, RP Seth Beer, OF Pat Krall, SP Charie Barnes, SP Andrew Cox, 1B Chase Pioner, OF Logan Davidson, SS 2018 Seth Beer, OF Pat Krall, SP Charlie Barnes, SP Andrew Cox, 1B Chase Pioner, OF Logan Davidson, SS Davis Sharpe, SP Mat Clark, SP Carson Spiers, RP Kyle Wilkier, C Chris Wilkie, C Chris Wilkie, C Chris Wilkie, C Chris Wilkie, C Davis Sharpe, SP Mat Clark, SP Carson Spiers, RP Kyle Wilkie, C Davis Sharpe, SP Mat Clark, SP Carson Spiers, RP Kyle Wilkie, C Davis Sharpe, SP Mat Clark, SP Carson Spiers, RP Kyle Wilkie, C Davis Sharpe, SP Mat Clark, SP Carson Spiers, RP Kyle Wilkie, C Davis Sharpe, SP Mat Clark, SP Carson Spiers, RP Kyle Wilkie, C Davis Sharpe, SP Mat Clark, SP Carson Spiers, RP Kyle Wilkie, C Davis Sharpe, SP Mat Clark, SP Carson Spiers, RP Kyle Wilkie, C Davis Sharpe, SP Mat Clark, SP Carson Spiers, RP Kyle Wilkie, C Davis Sharpe, SP/DH 2011 Caden Grice, IB James Parker, SS Mack Anglin, SP	
	Russell Triplett, UT 2003 Michael Johnson, 1B Brad McCann, 3B David Slevin, 2B Russell Triplett, SS 2004 Kris Harvey, DH/UT Patrick Hogan, RP Brad McCann, 3B Lou Santangelo, C 2005 Taylor Harbin, 2B Kris Harvey, DH Stephen Faris, SP 2006 Josh Cribb, SP Andy D'Alessio, 1B Jason Berken, SP Tyler Colvin, OF 2007 Marquez Smith, 3B Brad Chalk, OF Taylor Harbin, SS Daniel Moskos, SP 2008 D.J. Mitchell, SP Kyle Parker, OF Mike Freeman, 2B Jeff Schaus, OF 2010 Kyle Parker, OF Mike Freeman, 2B Jeff Schaus, OF 2011 Brad Miller, SS Richie Shaffer, 1B Will Lamb, OF Phil Pohl, DH/UT Jeff Schaus, OF 2012 Phil Pohl, DH/UT Richie Shaffer, 3B Thomas Brittle, OF Steve Wilkerson, 2B 2013 Daniel Gossett, SP Shane Kennedy, DH/UT Steve Wilkerson, 2B 2014 Daniel Gossett, SP Garrett Boulware, DH/UT Tyler Krieger, SS Steve Wilkerson, 2B Jay Baum, OF Matthew Crownover, SP Steven Duggar, OF 2015 Matthew Crownover, SP Steven Duggar, OF 2016 Seth Beer, OF Chris Okey, C Tyler Krieger, DH/UT Reed Rohlman, OF Steven Duggar, OF 2017 Reed Rohlman, OF Steven Duggar, OF 2018 Matthew Crownover, SP Chris Okey, C Tyler Krieger, SS Steven Duggar, OF 2019 Reed Rohlman, OF Seth Beer, OF Pat Krall, RP Seth Beer, OF Chris Okey, C Pat Krall, RP Seth Beer, OF Pat Krall, RP Seth Beer, OF Chris Okey, C Pat Krall, RP Seth Beer, OF Chris Okey, C Pat Krall, RP Seth Beer, OF Chris Okey, C Pat Krall, RP Seth Beer, OF Chris Okey, C Pat Krall, RP Seth Beer, OF Chris Okey, C Pat Krall, RP Seth Beer, OF Chris Okey, C Pat Krall, RP Seth Beer, OF Chris Okey, C Pat Krall, RP Seth Beer, OF Chris Okey, C Pat Krall, RP Seth Beer, OF Chris Okey, C Pat Krall, RP Seth Beer, OF Chris Okey, C Pat Krall, RP Seth Beer, OF Chris Okey, C Pat Krall, RP Seth Beer, OF Chris Okey, C Pat Krall, RP Seth Beer, OF Chris Okey, C Pat Krall, RP Seth Beer, OF Chris Okey, C Pat Krall, RP Seth Beer, OF Chris Okey, C Tyler Krieger, SP Andrew Crownover, SP Charles Order Correct Strider, P	
Brad McCann, 3B David Slevin, 2B Russell Triplett, SS 2004 Kris Harvey, DH/UT Patrick Hogan, RP Brad McCann, 3B Lou Santangelo, C 2005 Taylor Harbin, 2B Kris Harvey, DH Stephen Faris, SP 2006 Josh Cribb, SP Andy D'Alessio, 1B Jason Berken, SP Tyler Colvin, OF 2007 Marquez Smith, 3B Brad Chalk, OF Taylor Harbin, SS Daniel Moskos, SP 2008 D.J. Mitchell, SP Kyle Parker, DH/UT 2009 Jeff Schaus, OF 2010 Kyle Parker, OF Mike Freeman, 2B Jeff Schaus, OF 2011 Brad Miller, SS Richie Shaffer, 1B Will Lamb, OF Phil Pohl, DH/UT Jeff Schaus, OF 2012 Phil Pohl, DH/UT Richie Shaffer, 3B Thomas Brittle, OF Steve Wilkerson, 2B 2013 Daniel Gossett, SP Shane Kennedy, DH/UT Steve Wilkerson, 2B 2014 Daniel Gossett, SP Garrett Boulware, DH/UT Tyler Krieger, SS Steve Wilkerson, 2B 2014 Daniel Gossett, SP Garrett Boulware, DH/UT Tyler Krieger, SS Steve Wilkerson, 2B 2014 Daniel Gossett, SP Garrett Boulware, DH/UT Tyler Krieger, DH/UT Reed Rohlman, OF Steven Duggar, OF 2015 Matthew Crownover, SP Chris Okey, C Tyler Krieger, DH/UT Reed Rohlman, OF Steven Duggar, OF 2016 Seth Beer, OF Chris Okey, C Pat Krall, RP Seth Beer, OF Chris Okey, C Pat Krall, SP Charlie Barnes, SP Andrew Cox, 1B Chase Pinder, OF Logan Davidson, SS 2018 Seth Beer, OF Ryley Gilliam, RP Logan Davidson, SS Grayson Byrd, DH/UT Kyle Wilkie, C Chris Williams, 1B Spencer Strider, P 2019 Grayson Byrd, OF Logan Davidson, SS Davis Sharpe, SP Mat Clark, SP Carson Spiers, RP Kyle Wilkie, C Davis Sharpe, SP/DH 2021 Caden Grice, 1B Jmack Anglir, SP Caden Grice, 1B Jmack Anglir, SP Caden Grice, 1B		
Russell Triplett, UT 2003 Michael Johnson, 1B Brad McCann, 3B David Slevin, 2B Russell Triplett, SS 2004 Kris Harvey, DH/UT Patrick Hogan, RP Brad McCann, 3B Lou Santangelo, C 2005 Taylor Harbin, 2B Kris Harvey, DH Stephen Faris, SP 2006 Josh Cribb, SP Andy D'Alessio, 1B Jason Berken, SP Tyler Colvin, OF 2007 Marquez Smith, 3B Brad Chalk, OF Taylor Harbin, SS Daniel Moskos, SP 2008 D.J. Mitchell, SP Kyle Parker, DH/UT 2009 Jeff Schaus, OF 2010 Kyle Parker, OF Mike Freeman, 2B Jeff Schaus, OF 2011 Brad Miller, SS Richie Shaffer, 1B Will Lamb, OF Phil Pohl, DH/UT Jeff Schaus, OF 2012 Phil Pohl, DH/UT Richie Shaffer, 3B Thomas Brittle, OF Steve Wilkerson, 2B 2013 Daniel Gossett, SP Shane Kennedy, DH/UT Steve Wilkerson, 2B 2014 Daniel Gossett, SP Garrett Boulware, DH/UT Tyler Krieger, SS Steve Wilkerson, 2B Jay Baum, OF Matthew Crownover, SP Steven Duggar, OF 2015 Matthew Crownover, SP Steven Duggar, OF 2016 Seth Beer, OF Pat Krall, RP Seth Beer, OF Pat Krall, RP Seth Beer, OF Pat Krall, RP Seth Beer, OF Pat Krall, SP Charie Gospel, C Tyler Krieger, DH/UT Reed Rohlman, OF Steven Duggar, OF 2017 Reed Rohlman, OF Steven Duggar, OF 2018 Seth Beer, OF Pat Krall, RP Seth Beer, OF Pat Krall, RP Seth Beer, OF Pat Krall, RP Logan Davidson, SS 2018 Seth Beer, OF Pat Krall, RP Logan Davidson, SS 2018 Seth Beer, OF Pat Krall, SP Charlie Barnes, SP Andrew Cox, 1B Chase Pinder, OF Logan Davidson, SS 2019 Grayson Byrd, OF Logan Davidson, SS 2018 Seth Beer, OF Pat Krall, RP Logan Davidson, SS 2019 Grayson Byrd, OF Logan Davidson, SS 2019 Grayson Byrd, OF Logan Davidson, SS 2010 Seth Beer, OF Pat Krall, SP Carson Spiers, RP Kyle Wilkie, C Dayson Spiers, RP Kyle Wilkie, C Dayson Spiers, RP Kyle Wilkie, C Dayson Spiers, RP Mack Anglin, SP Carson Spiers, RP Mack Anglin, SP Cadad Anglin, SP Cadad Anglin, SP		
2014		-
2014		
2015		
Russell Triplett, UT 2003 Michael Johnson, 1B Brad McCann, 3B David Slevin, 2B Russell Triplett, SS 2004 Kris Harvey, DH/UT Patrick Hogan, RP Brad McCann, 3B Lou Santangelo, C 2005 Taylor Harbin, 2B Kris Harvey, DH Stephen Faris, SP 2006 Josh Cribb, SP Andy D'Alessio, 1B Jason Berken, SP Tyler Colvin, OF 2007 Marquez Smith, 3B Brad Chalk, OF Taylor Harbin, SS Daniel Moskos, SP 2008 D.J. Mitchell, SP Kyle Parker, OF Mike Freeman, 2B Jeff Schaus, OF 2010 Kyle Parker, OF Mike Freeman, 2B Jeff Schaus, OF 2011 Brad Miller, SS Richie Shaffer, 1B Will Lamb, OF Phil Pohl, DH/UT Jeff Schaus, OF 2012 Phil Pohl, DH/UT Richie Shaffer, 3B Thomas Brittle, OF Steve Wilkerson, 2B 2013 Daniel Gossett, SP Shane Kennedy, DH/UT Steve Wilkerson, 2B 2014 Daniel Gossett, SP Shane Kennedy, DH/UT Tyler Krieger, SS Steve Wilkerson, 2B 2014 Daniel Gossett, SP Shane Kennedy, DH/UT Tyler Krieger, SS Steve Wilkerson, 2B 2014 Daniel Gossett, SP Shane Kennedy, DH/UT Red Rohlman, OF Steven Duggar, OF 2015 Matthew Crownover, SP Steven Duggar, OF 2016 Seth Beer, OF Chris Okey, C Tyler Krieger, OF Pat Krall, RP Seth Beer, OF Chris Okey, C Pat Krall, RP Seth Beer, OF Pat Krall, SP Charlie Barnes, SP Andrew Cox, 1B Chase Pinder, OF Logan Davidson, SS Grayson Byrd, DH/UT Kyle Wilkie, C Chris Williams, 1B Spencer Strider, P 2019 Grayson Byrd, OF Logan Davidson, SS Davis Sharpe, SP Mat Clark, SP Carson Spiers, RP Kyle Wilkie, C Chris While, C Davis Sharpe, SP Mat Clark, SP Carson Spiers, RP Kyle Wilkie, C Davis Sharpe, SP Mat Clark, SP Carson Spiers, RP Kyle Wilkie, C Davis Sharpe, SP/DH 2021 Caden Grice, 1B James Parker, SS Mack Anglin, SP Balke Wrijn, SP Balke Wrijn, SP Caden Grice, 1B James Parker, SS Mack Angler, SP Make Wright, SP Sake Wilkerson, Se Poavis Sharpe, SP/DH 2022 Max Wagner, 3B Balke Wrijn, SP Balke Wrijn, SP Sake Wilkerson, SP/DH 2021 Caden Grice, 1B 2022 Max Wagner, 3B Balke Wrijn, SP Balke Wrijn, SP Sake Wilkerson, SP/DH 2021 Caden Grice, 1B 2022 Max Wagner, 3B Balke Wrijn, SP Balke Wrijn, SP Sake Wright, SP Sake Wright, SP Sake Wr		
	Tyler Krieger, DH/UT	
0016		_
2016		
2017	Reed Rohlman OF	-
2017		
2018		
	Ryley Gilliam, RP	
	Logan Davidson, SS	
	Grayson Byrd, DH/UT	
	Kyle Wilkie, C	
2019		
	_	
		_
2021		
2021		
2021	Mack Anglin SD	
2021	Mack Anglin, SP Caden Grice 1B	
	Caden Grice, 1B	
	Caden Grice, 1B Max Wagner, 3B	
	Caden Grice, 1B Max Wagner, 3B Mack Anglin, SP	

ACC ACADEMIC HONOR ROLL MEMBERS

1957	Carol Brown Sam Gambrell
	Harold Lingerfelt
1959	Clayton Lowder
1960	David Sprouse
1961	David Sprouse
1962	Damon Vincent
1963	Greg Casey
	Elmo Lam
	Damon Vincent
	David Wrenn
1965	David Wrenn
1966	John Dinneen
	Jack McCall
	Pete Myers
1967	Bill Bonekat
	John Dinneen
	Bob Lowell
	Pete Myers Bill Parmer
	Keith Waters
	Charlie Watson
1968	Bill Bonekat
1300	Nelson Gibson
1969	Bill Bonekat
	Dave Monjot
1971	Lindsay Graham
1972	Pat Fitzsimmons
	Pete Hendricks
1973	Pat Fitzsimmons
	Charlie Ing
	Randy Quintell
1074	Pete Sampson
1974	Terry Armstrong Charlie Ing
	Randy Quintrell
	Pete Sampson
1975	Chuck Porter
1570	Randy Quintrell
1976	David Beasley
	Steve Nilsson
	Chuck Porter
	Randy Quintrell
1977	Steve Nilsson
	Randy Quintrell
	Billy Trapp
1978	Alan Hoover
1076	Steve Nilsson
1979	Alan Armour
	Jody Burttram

Billy Trapp Greg Guin Neil Simons Billy Trapp Alan Armour Jody Burttram Jeff Gilbert Mike Mahoney 1982 leff Gilbert Frank Russ Craig Roberson 1983 Jeff Gilbert Tom Mallon Craig Roberson 1984 Derek Spears George Stone Oliver Whitaker 1985 Burke Fairev Jeff Kerr Bill Spiers George Stone 1986 George Stone Jeff Frazier Doug Marchal Doug Marchal 1987 Randy Mazey Tim Parker Bill Spiers Oliver Whitaker Brian Kowitz Randy Mazey Tim Parker Jerome Santivasci Alan Botkin Jerome Santivasci 1990 Fred Daniels Brian Kowitz Tim Parker Michael Spiers David Tripp Jim Anderson Fred Daniels Jeff Miller leff Morris Michael Spiers 1992 Fred Daniels

Jamie Eggleston

Billy McMillon

Scott Melzer

Jeff Morris Andy Taulbee Jason Dawsey Mike Eydenberg Paul Galloway Jeff Keppen Scott Melzer Hoby Mork leff Morris Andy Taulbee Fric DeMoura Jamie Eggleston Mike Eydenberg Paul Galloway Jeff Keppen Andy Taulbee Eric DeMoura Jamie Eggleston Paul Galloway Scott Winchester 1996 Derek Borgert Eric DeMoura Paul Galloway Brian Holstad Bryan Schroeder Rodney Williams Brian Adams Darren Adams Derek Borgert Eric DeMoura Jeff Kane Matthew LeCroy Ryan Mottl Mike Paradis Bryan Schroeder Brian Werner Darren Adams Derek Borgert Mike Calitri Donovan Harrison Justin Singleton Derek Borgert Mike Calitri Jesse Douglass Brian Ellis Mike Paradis Grant Redding Doug Roper

Justin Singleton

Jeff Vessell Chad Bendinelli Khalil Greene Paul Harrelson Matt Henrie Brian Holstad B.J. LaMura Spencer Lindsay Mike Proto Jarrod Schmidt Justin Singleton Henrí Stanley Casev Stone leff Baker Chad Coder Nick Glaser Khalil Greene Rvan Hub Steven Jackson Michael Johnson Ryan Klosterman B.J. LaMura Mike Proto Jon Smith Casey Stone 2002 Jeff Baker Chad Coder Josh Cribb Jess Easterling Kyle Frank Zane Green Khalil Greene Paul Harrelson Ryan Hub Steven Jackson Michael Johnson Ryan Klosterman B.J. LaMura Gene Pierce Daniel Pritchard Jarrod Schmidt Josh Cribb Herman Demmink Jess Easterling Kyle Frank Zane Green

Paul Harrelson

Jeff Hourigan

Ryan Hub

Steven Jackson Collin Mahoney Gene Pierce Jason Berken Josh Cribb Andy D'Alessio Herman Demmink Stephen Faris Doug Hogan Patrick Hogan Rvan Hub John Ingram Tyler Lumsden Collin Mahoney Brad McCann Gene Pierce Robert Rohrbaugh Travis Storrer P.J. Zocchi Jorge Andrade Jr. Brad Chalk Sean Clark Josh Cribb Andy D'Alessio Stephen Faris Jesse Ferguson Chris Fidrych Drew Fiorenza Taylor Harbin Kris Harvey Chris Howard David Kopp Tanner Leggett Alex Martin Gene Pierce Chris Allen

Daniel Pritchard Robert Rohrbaugh William Bond Brad Chalk Sean Clark Josh Cribb Herman Demmink Stephen Faris Chris Fidrych Drew Fiorenza Ben Hall Taylor Harbin Doug Hogan Chris Howard David Kopp Alex Martin Daniel Moskos Matt Vaughn P.J. Zocchi William Bond Alex Burg

Alex Burg
Brad Chalk
Chris Fidrych
Taylor Harbin
Alex Lee
Daniel Moskos
Justin Sarratt
Graham Stoneburner
Matt Vaughn
Adam Ward
William Bond
Mike Freeman
Doug Hogan
Alex Lee
Clinton McKinney
Justin Sarratt

Josh Thrailkill
Matt Vaughn
Adam Ward
009 Kevin Brady
Mike Freeman
David Haselden
Ryan Hinson
Will Lamb
Clinton McKinney
Brad Miller
Richard Mounce
Phil Pohl
Justin Sarratt

Jeff Schaus

Graham Stoneburner

Jason Stolz Graham Stoneburner Josh Thrailkill Matt Vaughn Adam Ward Scott Weismann Wilson Boyd

Kevin Brady
Kevin Caughman
Marcus Curry
Mike Freeman
David Haselden
Spencer Kieboom
Brad Miller
John Nester
Phil Pohl
Justin Sarratt
Richie Shaffer

2011 Clay Bates
Kevin Brady
Matt Campbell
Kevin Caughman
Scott Firth
John Hinson
Spencer Kieboom
Jonathan Meyer
Brad Miller
Phil Pohl
Kevin Pohle
Justin Sarratt
Richie Shaffer
Jason Stolz

Jason Stolz

2 Patrick Andrews
Kyle Bailey
Clay Bates
Jay Baum
Kevin Brady
Thomas Brittle
Matt Campbell
Kevin Caughman
Scott Firth
Brock Goodling
Mike Kent
Spencer Kieboom
Dominic Leone
Jonathan Meyer
Phil Pohl

Jason Stolz

Patrick Andrews

2013

Kyle Bailey Clay Bates Jay Baum Garrett Boulware Thomas Brittle Matt Campbell Andrew Cox Matthew Crownover Steven Duggar Daniel Gossett Brody Koerner Jonathan Meyer John Mulkey Kevin Pohle Tyler Slaton Steve Wilkerson


O14 Patrick Andrews
Glenn Batson
Matt Campbell
Andrew Cox
Matthew Crownover
Steven Duggar
Daniel Gossett
Adam Hosler
Brody Koerner
Tyler Krieger
Kevin Pohle
Eli White
Steve Wilkerson

15 Patrick Andrews Charlie Barnes Glenn Batson K.J. Bryant Andrew Cox Matthew Crownover Steven Duggar Maleeke Gibson Brody Koerner Pat Krall



118

ACC ACADEMIC HONOR ROLL MEMBERS



Chase Pinder Kevin Pohle Mike Triller Fli White Weston Wilson 2016 Charlie Barnes Seth Reer Andrew Cox Alex Eubanks Robert Jolly Pat Krall Chase Pinder Adam Renwick Drew Wharton 2017 Patrick Andrews Charlie Barnes Andrew Cox Logan Davidson Alex Eubanks Jacob Hennessy Tyler Jackson Weston Jackson Robert Jolly Pat Krall

Travis Marr Chase Pinder Adam Renwick Carson Spiers Drew Wharton Kyle Wilkie 2018 Seth Beer Bryce Bowen Mat Clark Andrew Coker **Brooks Crawford** Logan Davidson Ryley Gilliam Bo Gobin Justin Hawkins Ryne Huggins Robert Jolly Bo Majkowski Travis Marr Kier Meredith Adam Renwick Carson Spiers Spencer Strider Grayson Byrd

Mat Clark Andrew Coker Brooks Crawford Logan Davidson Bo Gobin Adam Hackenberg Justin Hawkins Jacob Hennessy Ryne Huggins Travis Marr Kier Meredith James Parker Luke Sommerfeld Carson Spiers Spencer Strider Kyle Wilkie Ryan Ammons Mack Anglin Mat Clark Matt Cooper Drew Donathan Evan Estridge Chad Fairev Jonathan French

Pierce Gallo Geoffrey Gilbert Adam Hackenberg Brvar Hawkins Nick Hoffmann Ryne Huggins P.I. Labriola Jackson Lindley Kier Meredith James Parker Sheldon Reed Davis Sharpe Carson Spiers Mac Starbuck Spencer Strider Ryan Ammons Mack Anglin Mat Clark Alex Edmondson Evan Estridge Pierce Gallo Geoffrey Gilbert Bryar Hawkins

P.J. Labriola Matthew Lumsden Kier Meredith Rasesh Pandya James Parker Davis Sharpe Mac Starbuck Max Wagner Blake Wright Rvan Ammons Tristan Rissetta Beniamin Blackwell J.D. Brock Nick Clayton Tyler Corbitt Josh Davis Chad Fairey Patrick Farrisee Geoffrey Gilbert Brvar Hawkins Rob Hughes P.J. Labriola Jackson Lindley Rocco Reid Mac Starbuck Will Taylor Camden Troyer Max Wagner Ricky Williams Blake Wright

FIVE-TIME M	EMBERS
Josh Cribb	2002-06
Justin Sarratt	2007-11
Patrick Andrews	2012-15,17
Andrew Cox	2013-17

FOUR-TIME MEMBERS

Randy Quintrell	1974-77
Paul Galloway	1993-96
Eric DeMoura	1994-97
Derek Borgert	1996-99
Ryan Hub	2001-04
Gene Pierce	2002-05
Matt Vaughn	2006-09
Kevin Brady	2009-12
Phil Pohl	2009-12
Jason Stolz	2009-12
Matt Campbell	2011-14
Kevin Pohle	2011,13-15
Carson Spiers	2017-20
Mat Clark	2018-21
Kier Meredith	2018-21

THREE-TIME MEMBERS

	MEMBER
Bill Bonekat	1967-69
Billy Trapp	1977,79,80
Jeff Gilbert	1981-83
George Stone	1984-86
Tim Parker	1987,88,90
Fred Daniels	1990-92
Jeff Morris	1991-93
Andy Taulbee	1992-94
Justin Singleton	1998-00
Khalil Greene	2000-02

B.J. LaMura	2000-02
Paul Harrelson	2000,02,03
Steven Jackson	2001-03
Herman Demmink	2003,04,06
Stephen Faris	2004-06
Doug Hogan	2004,06,08
Brad Chalk	2005-07
Chris Fidrych	2005-07
Taylor Harbin	2005-07
William Bond	2006-08
Graham Stoneburne	r 2007-09
Adam Ward	2007-09
Mike Freeman	2008-10
Brad Miller	2009-11
Kevin Caughman	2010-12
Spencer Kieboon	n 2010-12
Clay Bates	2011-13
Jonathan Meyer	2011-13
Matthew Crownove	r 2013-15
Steven Duggar	2013-15
Brody Koerner	2013-15
Charlie Barnes	2015-17
Pat Krall	2015-17
Chase Pinder	2015-17
Robert Jolly	2016-18
Adam Renwick	2016-18
Logan Davidson	2017-19
Travis Marr	2017-19
Ryne Huggins	2018-20
Spencer Strider	2018-20
Ryan Ammons	2020-22
Geoffrey Gilbert	2020-22
Bryar Hawkins	2020-22
P.J. Labriola	2020-22
Mac Starbuck	2020-22

FIRST-TEAM ALL-ACC & ACC ACADEMIC HONOR ROLL

Elmo Lam	1963
Jack McCall	1966
Chuck Porter	1976
Neil Simons	1980
Mike Mahoney	1983
Jeff Gilbert	1982
Randy Mazey	1987
Bill Spiers	1987
Brian Kowitz	1990
Scott Winchester	1995
Matthew LeCroy	1997
Jeff Baker	200
Khalil Greene	2001,02
Michael Johnson	2002
Taylor Harbin	2009
Kris Harvey	2005
Josh Cribb	2006
Brad Miller	201
Richie Shaffer	201
Phil Pohl	2012
Daniel Gossett	2014
Matthew Crownover	2015
Seth Beer	2016,18
Ryley Gilliam	2018
Grayson Byrd	2019
Max Wagner	2022

ALL-ACC ACADEMIC SELECTIONS

2006 Brad Chalk Sean Clark Josh Cribb Herman Demmink Ben Hall Taylor Harbin David Kopp Alex Lee Daniel Moskos Matt Vaughn 2008 Mike Freeman Alex Lee Justin Sarratt Graham Stoneburner Mike Freeman

Jason Stolz

Matt Vaughn 2010 Kevin Brady Mike Freeman David Haselden Brad Miller Richie Shaffer Kevin Brady Matt Campbell Scott Firth David Haselden Spencer Kieboom Brad Miller Phil Pohl Kevin Pohle

Justin Sarratt

Jason Stolz 2012 Kevin Brady Thomas Brittle Scott Firth Spencer Kieboom Jonathan Meyer Phil Pohl Jason Stolz Thomas Brittle Matt Campbell Matthew Crownover Steven Duggar Jonathan Meyer Matt Campbell

Tyler Krieger Steven Duggar Chase Pinder Eli White Charlie Barnes Seth Beer Alex Eubanks Pat Krall Chase Pinder Andrew Cox Tyler Jackson Matthew Crownover Weston Jackson

Matthew Crownover Charlie Barnes Logan Davidson

Chase Pinder Logan Davidson Ryley Gilliam Jacob Hennessy Travis Marr Carson Spiers

Mat Clark Logan Davidson Carson Spiers

Kyle Wilkie Mack Anglin Mat Clark Geoffrey Gilbert Nick Hoffmann James Parker

Ryan Ammons Mack Anglin Benjamin Blackwell Max Wagner Blake Wright

* - ACC Baseball Scholar-Athlete-of-the-Year; Note: No team named in 2020 due to a coronavirus (COVID-19) pandemic.

LETTERMEN

A			
Player	٧L	Year(s)	
Abbott, Gus	1	1958	
Abrams, Gavin	1	2022	
Adams, Brian	3	1997-99	
Adams, Darren	1	1998	
Adams, Mark	2	1972,73	
Additon, Matt	4	1997-00	
Adeimy, John	1	1973	
Adkins, Rusty	3	1965-67	
Allen, Robbie	3	1978-80	
Amick, Billy	1	2022	
Ammons, Ryan	3	2020-22	
Anderson, Jack	1	1969	
Anderson, Jim	2	1990,91	
Andrade Jr., Jorge	1	2005	
Andrews, Patrick	4	2012,13,16,17	
Angel, Jason	3	1990-92	
Angley, Doug	2	1949,50	
Anglin, Mack	3	2020-22	
Armstrong, Terry	4	1971-74	
Asbill, Joe	1	1948	
Askew, Keyshawn	3	2019-21	
Attanasio, Dominic	2	2011,12	
Aughtry, Gene	3	1949-51	
Ayers, Stan	3	1962-64	
Ayoub, Pete	3	1961-63	

tyers, stair	3	190
Ayoub, Pete	3	196
	В	
Player	٧L	Y
Bach, Woody	1	
Bagwell, Kenny	2	197
Bagwell, Larry	3	195
Bailey, Bob	1	
Bailey, Kyle	1	

Player	٧L	Year(s)
Bach, Woody	1	1968
Bagwell, Kenny	2	1970,72
Bagwell, Larry	3	1957-59
Bailey, Bob	1	1937
Bailey, Kyle Baker, Jeff	1	2012
Baker, Jeff	3	2000-02
Baker, Jimmy	3	1972-74
Baker, Roger	3	1950-52
Baldwin, Chuck	4	1984-87
Barbary, Eddie	3	1965-67
Barlow, Billy	1	2022
Barnes, Brian	4	1986-89
Barnes, Charlie	3	2015-17
Barnett, Bill	4	1953-56
Bates, Clay	4	2012-15
Bates, Neil	1	1953
Batson, Glenn	2	2015,16
Baucom, Steve	4	1984-87
Baum, Jay	3	2012-14
	1	2017
Beasley, Jeremy	1	1971
Beasley, Rick	3	
Beer, Seth	3	2016-18
Belk, Don		1941-43
Belk, Greg	3	1974-76
Bell, Tom	1	1938
Bendinelli, Chad	1	2000
Benson, Kris	3	1994-96
Berken, Jason	3	2003,04,06
Berney, Scott	1	2000
Berry, Ed	2	1947,49
Berry, Bob	3	1941-43
Bevis, Jay	4	1969-72
Bickley, Charlie	2	1940,41
Biegert, Mark	4	1984-87
Bigwood, Dave	1	1973
Blackston, Charlie	2	1954,55
Blackwell, Benjamin	1	2022
Blakeney, Reid	3	1959,60
Blalock, Joe		1940-42
Bohonak, Mike	1	1963
Bond, William	2	2007,08
Bonekat, Bill	3	1967-69
Bonnette, Robert	4	1976-79
Boozer, Thomas	4	1999-02
Borgert, Derek	4	1996-99
Bosdell, Francis	1	1946
Boselli, Teddy	3	1936,38,39
Bostic, Alex	3	2014-16
Botkin, Alan	4	1986-89
Boulware, Garrett	3	2012-14
Bowen, Bryce	1	2018
Boyce, J.A.	1	1943
Boyd, Patrick	3	1998-00
Boyd, Roger	1	1960
Boyd, Wilson	4	2007-10
Boyer, John	1	1989
Bradford, Eric	3	1990-92
Bradford, Jeff	4	1971-74
Bradley, Jimmy	2	1967,68

Bradley, Kevin	1	2013
Bradley, Len	2	1979,80
Bray, Randy	3	1968-70
Bradshaw, Toby	1	1960
Brady, Kevin	4	2009-12
Brewer, Dylan	3	2020-22
Brier, Coe	2	1981,82
Briley, Paxton	3	1990-92
Brittle, Thomas	2	2012,13
Brizek, Seth	3	1993-95
Brock, J.D.	2	2021,22
Brodie, George	3	1937-39
Brodie, G.W.	1	1953
Brooks, Jerry	3	1986-88
Broome, Nathan	2	1996,97
Brown, Carol	2	1955,57
Brown, C.M.	1	1945
Brown, Joe	2	1953,54
Brown, J.R.	1	1947
Brown, Mike	3	1978-80
Browning, Skip	3	1997-99
Bryan, Charles	1	1928
Bryant, K.J.	2	2016,17
Bryant, Tim	2	1959,60
Buchanan, Dude	3	1939-41
Buffamoyer, Dave	2	1978,79
Bultmann, Kurt	4	1996-99
Bunnell, David	1	2007
Burg, Alex	2	2006,07
Burgess, J.D.	2	2007,08
Burgess, Wyatt	1	1932
Burnett, John	2	1985,86
Burnette, Bill	1	1962
Burnette, Zack	3	1958-60
Burnham, Gary	4	1994-97
Byrd, Grayson	3	2017-19
, .,g	-	

С				
Player	٧L	Year(s)		
Cagle, Mavis	2	1945,46		
Caldwell, Dave	3	1975-77		
Calitri, Mike	3	1998-00		
Campana, Jackson	2	2013,16		
Campbell, Matt	4	2011-14		
Campbell, Paul	3	2015-17		
Carpenter, D.D.	1	1943		
Carraway, Doug	2	1965,66		
Carter, Chris	2	1992,93		
Casanova, Adrian	2	2005,06		
Casey, Greg	2	1963,64		
Castelli, Bill	2	1979,80		
Castles, Tom	2	1947,49		
Cathcart, Joe	1	1934		
Caughman, Kevin	2	2011,12		
Chalk, Brad	3	2005-07		
Chamblee, Lawrence	2	1929,30		
Chapman, Tommy	3	1963-65		
Charpia, Rusty	3	1986,88,89		
Chastain, Billy	1	1988		
Chavous, Clarence	3	1933-35		
Childs, Ryan	3	2000-02		
Clackum, Scott	2	1997,98		
Clark, Harold	2	1932,33		
Clark, Mat	4	2018-21		
Clark, Sean	1	2006		
Clayton, Nick	3	2020-22		
Cleveland, Tom	1	1947		
Cline, Steve	2	1973,74		
Cline, Ty	2	1959,60		
Clyne, Stephen	3	2005-07		
Coakley, Francis	3	1939-41		
Coakley, George	3	1939-41		
Cobb, Bill	2	1945,46		
Cohen, Earl	1	1966		
Coder, Chad	1	2001		
Coker, Andrew	1	2019		
Coker, Butch	3	1957-59		
Coker, Homer	3	1942,43,47		
Coker, Larry	3	1940-42		
Coker, Ray	3	1937-39		
Coker, Roy	3	1952-54		
Cole, Richard	2	1933,34		
Coleman, Jim	1	1955		
Collins, Pat	1	1997		
Colvin, Tyler	3	2004-06		
Compton, George	1	1955 1954		
COILE, MILKEY	1	1704		

Cone, Mickey

Cook, Brandt

Cook, James

Cooper, Matt	3	2018-20
Corbin, Ted	1	1992
Corbitt, Tyler	1	2022
Cordileone, Lou	1	1959
Cositore, Vince	1	1972
Costigan, Joe	4	2011-14
Courtney, M.I.	1	1936
Couture, Mike	4	1987-90
Cowart, Lawton	3	1964-66
Cox, Andrew	4	2014-17
Cox, Carol	2	1949,50
Cox, Jay	1	2011
Cram, Josh	1	2001
Crawford, Brooks	4	2016-19
Cribb, Josh	4	2003-06
Crocker, Barry	1	1954
Cromwell, Patrick	2	2017,18
Crook, E.J.	1	1931
Crosby, Ralph	2	1937,38
Crosland, Ben	3	1952,54,55
Crouch, Roby	3	1950-52
Crowley, Jim	4	1988-91
Crownover, Matthew	3	2013-15
Croxton, Billy	2	1934,35
Cruz, Tomas	2	2009,10
Culberson, Ken	4	1948-51
Currier, Steve	1	1985
Curtis, John	1	1968

D

Player	٧L	Year(s)
D'Alessio, Andy	4	2004-07
Daniels, Fred	3	1990-92
Dantzler, Ellis	2	1965,66
Davidson, Logan	3	2017-19
Davidson, Mark	1	1982
Davis, Billy	1	1983
Davis, J.H.	1	1931,33
Dawsey, Jason	3	1993-95
Deanhardt, Luke	3	1948-50
DeBerry, Fred	3	1957-59
DeBerry, Joe	3	1989-91
Decker, J.B.	1	1931
Deese, Kyle	1	2009
Dellastatious, Andy	1	1939
Delk, Trey	2	2008,09
DeLoach, Arthur	1	1937
DeMaino, L.J.	1	2002
Demarest, Alan	3	1968-70
Demmink, Herman	4	2003-06
DeMoura, Eric	4	1994-97
Dempsey, A.G.	1	1951
Dempsey, Bob	1	1959
Dill, Jay	1	2022
Dillon, Scott	2	1985,86
Dinneen, John	2	1966,67
Dixon, Eddie	2	1969,70
Dobson, Clyde	2	1939,40
Donathan, Drew	2	2018,20
Douglass, Jesse	1	1999
Drake, Johnny	1	1956
Duffie, Will	3	1994-96
Duggar, Steven	3	2013-15
Duke, Bill	3	1980-82
Dunlap, George	1	1928
Dunlap, Gene	1	1966
Dunster, Mike	4	2011-14
Durham, W.S.	2	1934,35
Dwyer, Chris	1	2009

E		
Player	٧L	Year(s)
Eckerl, Tony	3	1973-75
Edmondson, Alex	2	2021,22
Edwards, Jim	2	1937,38
Eggleston, Jamie	4	1992-95
Ellis, Brian	4	1997-00
Ellisor, Dave	3	1961-63
Embler, Jason	4	1994-97
Epps, Chris	4	2008-11
Erwin, Zack	3	2013-15
Eskew, Henry	1	1928
Eskew, Jerry	1	1968
Estridge, Evan	2	2020,21
Eubanks, Alex	2	2016,17
Evans, Garrick	3	2002-04
Evans, Jim	2	1951,52
Everett, Brady	2	2003,04
Evdenberg, Mike	2	1993.94

F			
Player	٧L	Year(s)	
Fahrney, Gary	1	1976	
Fairey, Burke	4	1985-88	
Fairey, Chad	3	2019,20,22	
Farina, Alan	1	2007	
Faris, Stephen	3	2004-06	
Faw, Brian	2	1989,90	
Felder, Brad	1	2012	
Ferguson, Jesse	1	2005	
Fidrych, Chris	2	2005,07	
Fiorenza, Drew	2	2005,06	
Firth, Scott	4	2010-13	
Fish, Barry	1	1963	
Fisher, Jeff	1	1985	
Fisher, Leo	3	1943,47,48	
Fitzsimmons, Pat	3	1973-75	
Fleming, Ray	2	1946,47	
Fletcher, Jake	1	2011	
Foley, Bill	3	1975-77	
Folger, Al	3	1936-38	
Ford, Bill	2	1950,51	
Fordham, Angus	2	1930,31	
Foster, Chuck	2	1990,91	
Fox, R.H.	1	1938	
Frank, Kyle	4	1999,01-03	
Frantz, Tim	1	1995	
Frazier, Ron	3	1988-90	
Frederick, Alex	3	2009-11	
Freeman, Eddis	1	1945	
Freeman, Mike	3	2008-10	
Freeman, Todd	1	1978	
French, Jonathan	2	2021,22	
Fulton, Jay	2	1983,84	

G	ì	
Player	٧L	Year(s)
Gaddis, Bob	2	1948,49
Gaddis, C.J.	1	2004
Gaines, Roger	3	1952,53,55
Gallagher, Glenn	2	1980,81
Gallo, Pierce	2	2020,21
Galloway, Paul	4	1993-96
Gambrell, Sam	1	1957
Garris, Reed	1	2022
Garrison, Dave	1	1956
Gerhardt, Rusty	4	1969-72
Gibson, Maleeke	3	2013,15,16
Gibson, Nelson	3	1966-68
Gilbert, Geoffrey	3	2020-22
Gilbert, Jeff	3	1981-83
Gillespie, Frank	4	1943,47-49
Gilliam, Ryley	3	2016-18
Glaser, Nick	2	2000,01
Gobin, Bo	2	2018,19
Good, Jay	3	1941-43
Gordon, Austin	1	2022
Goren, Mike	1	2016
Gossett, Daniel	3	2012-14
Graham, Lindsay	4	1970-73
Green, Michael	1	2019
Green, Steve	1	1985
Green, Zane	4	2001-04
Greene, Jordan	4	2016-19
Greene, Khalil	4	1999-02
Grice, Caden	2	2021,22
Griffith, Owen	3	2017-19
Griffith, William	4	1947-50
Grogan, R.L.	1	1946
Guin, Greg	3	1979-81
Gullickson, Craig	2	2008,09

н			
Player	٧L	Year(s)	
Hackenberg, Adam	3	2019-21	
Hackett, Roger	1	1982	
Hackle, Trent	2	1991,92	
Hahn, Jeff	4	2002-05	
Hair, Billy	1	1951	
Hall, Ben	2	2005,06	
Hall, Charlie	1	1952	
Hall, Sam	4	2018-21	
Hamilton, Hines	1	1948	
Hamilton, Lin	4	1971-74	
Hampton, Mike	2	1993,94	
Harbeson, Gene	3	1961-63	
Harbin, Taylor	3	2005-07	
Harman, Casey	3	2008-10	
Harrelson, Paul	4	2000-03	

	_	1000.00
Harris, Jason	2	1998,99
Harrison, Donovan	1	1998
Harrison, Robert		1955
Harvey, Kris	3	2003-05
Haselden, David	4	2009-12
Hauser, Scott	3	1995-97
Hawkins, Bryar	4	2019-22
Hawkins, Justin	2	2018,19
Hawkins, Ty	1	1987
Haynes, Richard	4	1971-74
Hazle, Jim	1	1947
Hazle, Joe	1	1947
Heap, Edward	3	1934,36,37
Heck, Chris	1	1999
Heffernan, Bert	4	1985-88
Helms, Garry	1	1967
Henderson, Elijah	3	2019-21
Hendley, Bailey	3	1958-60
Hendley, Dick	3	1949-51
Hendricks, Pete	2	1971,72 1937
Hendrix, W.C.	1	1937
Hennessy, Jacob	3	2017-19
Henrie, Matt	3	1999,01,02
Herring, James	2	1942,43
Hess, David	1	1982
Hester, Ricky	2	1982,83
Hewitt, Batson	2	1929,30
Heyward, Robert	3	1936-38
Hicks, J.C.	2	1951,52
Higginbotham, Jake	2	2016,18
Hilderbrand, Nolten	2	1952,54
Hines, J.R.	1	1951
Hinson, John	3	2008,10,11
Hinson, Randy	3	1934-36
Hinson, Ryan	4	2006-09
Hoffman, Doug	3	1957-59
Hoffman, Gordon	1	1930
Hoffman, John	2	1931,32
Hoffmann, Nick	3	2020-22
Hogan, Doug	4	2005-08
Hogan, Patrick	4	2001-04
Holland, Eddie	3	1968-70
Holliday, Winston	3	1940-42
Holstad, Brian	4	1997-00
Holtz, Mike	4	1991-94
Hood, H.R.	2	1933,35
Hoover, Alan	3	19/6-/8
Hoover, Donnie	2	1982,83
Horton, Frank	2	1939,40
Hourigan, Jeff	2	2002,03
Howard, Chris	2	2005,06
Hub, Ryan	4	2000,02-04
Hubbard, Bob	1	1957
Hudgins, Tom	3	1968-70
Huggins, Elmer	1	1960
Huggins, Mike	3	1986,87,89
Huggins, Ryne	2	2018,19
Hughes, Bob	4	1945,49-51
Hughes, Jerald	1	1972
Hughes, Rob	1	2021
Humphries, Leonard	3	1954-56
Hussey, Dick	1	1953

	•	
Player	٧L	Year(s
Ing, Charlie	3	1972-74
Ingle, Cooper	2	2021,22
Ingram, John	3	2004-06
Irick, Ed	3	1939-41

J	l	
Player	٧L	Year(s
Jackson, Steven	4	2001-04
Jackson, Tony	3	1963-65
Jackson, Tyler	1	2017
Jackson, Weston	1	2017
James, Bill	3	1966-68
Jay, John	4	1984-87
Jersild, Aaron	4	1988,90-92
Jessen, Herb	3	1940,42,43
Johnson, Addison	4	2007,09-11
Johnson, Johnny	2	1968,70
Johnson, Laval	3	1967-69
Johnson, Michael	4	2000-03
Jolly, Robert	4	2015-18
Jones, Holt	3	2018-20
Jones, Jimmy	1	1948
Jones, Johnny	2	1962,63
Joyce, Hardin	2	1947,49

120

1954

1999

1929,31

LETTERMEN

Joye, Charlie	2	1943,46
Joye, J.D.	1	1931
Jordan, J.J.	1	1942
Justus, Johnny	1	1929

K	

	•	
Player	٧L	Year(s)
Kaltenbach, Leo	1	1955
Kane, Jeff	1	1999
Kearse, H.H.	1	1932
Kea, Hootie	3	1949-51
Kendall, Chet	2	1990,91
Kennedy, Shane	2	2013,14
Kent, Mike	3	2010,12,13
Kenyon, Bobby	3	1978-80
Keppen, Jeff	2	1993,94
Key, Jimmy	3 2	1980-82
Khoury, Pete	2	1976,77
Kieboom, Spencer	3	2010-12
Kimbrell, Mike	4	1988-91
King, Don	1	1953
King, H.T.	1	1943
Kingsmore, Doug	3	1952-54
Klosterman, Ryan	1	2001
Knoebel, Fred	3	1950-52
Koch, Billy	3	1994-96
Koerner, Brody	3	2013-15
Kopp, David	3	2005-07
Kowitz, Brian	3	1988-90
Krall, Pat	3	2015-17
Krieger, Tyler	3	2013-15
Kuester, Steve	3 3 1	1968-70
Kyle, Kevin	1	2010

Year(s) 1975 2020-22 1958

Player
LaBella, Barney
Labriola, P.J.
Lakey, Ed

Lam, Elmo	3	1961-63
Lamb, Will	3	2009-11
LaMura, B.J.	3	2000-02
Landers, Bill	1	1955
Landrum, Joe	2	1946,47
Lawton, John	1	1992
Laycock, Bobby	1	1983
LeCroy, Bradley	4	1997-00
LeCroy, Matthew	3	1995-97
Lee, Alex	2	2007,08
Lee, Harry	1	1935
Lee, Larry	2	1973,74
Leggett, Tanner	2	2005,06
Lemaster, Dave	4	1980-83
Leone, Dominic	3	2010-12
Lewis, David	1	2022
Lindley, Jackson	4	2019-22
Lindsay, Herbert	1	1945
Livingston, Doug	2	1995,96
Lockhart, Mike	3	1989,91,92
Locklair, Pop	1	1941
Lodgek, Ed	1	1966
Lomax, Nicky	3	1961-63
Lombardi, Justin	1	1999
Long, Jake	2	2014,15
Looper, Tom	1	1946
Lovorn, Garrett	2	2014,16
Lowder, Clayton	2	1959,60
Lowell, Bob	3	1964,65,67
Lowery, Phillip	3	1986-88
Lucas, Landon	1	2021
Lumsden, Tyler	3	2002-04
Lynn, Dave	2 2 2	1960,61
Lynn, Kevin	2	2000,01
Lyon, Tommy	2	1962,63

Lumsuem, Tyler	3	2002-04
Lynn, Dave	2	1960,61
Lynn, Kevin	2	2000,01
Lyon, Tommy	2	1962,63
	М	
Player	٧L	Year(s)
Player Macrina, Eric	VL	Year(s) 1988-91

Magill, Richard	3	1928-30
Mahaffey, Clay	2	1928,29
Mahoney, Collin	3	2002-04
Mahoney, Mike	2	1975,81
Mahony, Bob	2	1975,76
Majkowski, Bo	4	2018-21
Malec, Mark	1	1975
Malkmus, David	1	1977
Mallon, Tom	2	1983,84
Marchal, Doug	2	1986,87
Marr, Travis	2	2018,19
Marsella, Ben	2	1963,64
Marsh, Bill	1	1957
Martin, Alex	3	2006-08
Martin, Bill	3	1942,43,47
Martin, Glenn	2	1982,83
Martin, Lynn	1	1983
Martin, Walter	1	1928
Masone, Tony	2	1978,79
Mathews, Ray	4	1948-51
Matthews, Houston	2	1976,77
Matz, Brian	3	1994-96
Mazey, Randy	4	1985-88
McCall, Jack	3	1964-66
McCall, Mike	1	1967
McCann, Brad	2	2003,04
McCleon, Dexter	2	1993,94
McCollom, Jim	4	1982-85
McCray, Ontrell	2	1996,97
McDaniel, Mark	1	1976
McDonald, Leon	2	1957,58
McGee, Joe	1	1946
McGibbon, Jon	4	2011-14
McKay, Ray	4	1948-51
McKinney, Clinton	2	2008,09
McLaurin, Charles	2	1951,52
McMakin, Lynwood	2	1946,47
McMillan, Raiford	1	1929
McMillon, Billy	3	1991-93

Meekins, Larry	2	1974,75
Melzer, Scott	3	1991-93
Meredith, Kier	4	2018-21
Meyer, Jonathan	4	2010-13
Milchin, Mike	3	1987-89
Miller, Bob	1	1933
Miller, Brad	3	2009-11
Miller, David	3	1993-95
Miller, Jeff	4	1990-93
Miller, Mitchell	1	2017
	2	2017,18
Miller, Ryan Miller, Seth	2	2001,02
Miller, Scott	2	1991,92
Mimms, Charlie	3	1942,43,46
Mitchell, D.J.	3	2006-08
Monahan, Shane	3	1993-95
Monin, Andy	4	1991-94
Moore, Gene	4	1946-49
Moore, Jack	1	1947
Moore, Joseph	1	1928
Moore, L.H.	1	1946
Moore, Ronnie	2	1964,65
Moorefield, Joseph	4	2010-13
Mork, Hoby	1	1993
Morris, Bobby	2	1953,54
Morris, Jeff	4	1990-93
Morris, Tim	1	2007
Morris, Wyman	3	1952-54
Morrow, Sam	1	1951
Moskos, Daniel	3	2005-07
Mottl, Ryan	4	1997-00
Mounce, Richard	1	2009
Moyer, Drew	2	2014,15
Munroe, Buddy	1	2007
Murphy, Brett	1	2003
Murr, Jack	1	1974
Murray, Joe	1	1952
Musselman, Ron	2	1976,77
Myers, Doby	1	1956
Myers, Pete	3	1965-67

М	

Player	٧L	Year(s)
Nester, John	3	2008-10
Nilsson, Steve	3	1976-78
Nimmer, W.A.	1	1930
Nivens, H.B.	2	1929,30
Nixon, Buddy	2	1962,64
Norris, Bobby	1	1959
Northrup, Kevin	4	1989-92
Nystrom, Peter	1	1998

n
u

Player	٧L	Year(s)
Oakley, Frank	1	1963
O'Dell, Billy	3	1952-54
Ogburn, Mac	1	1962
Okey, Chris	3	2014-16
Olenchuk, Ty	2	2021,22
Olson, Dave	2	1961,62
O'Quinn, Jim	2	1955,56
O'Rear, Connor	2	2019,20
Owen, Jim	2	1955,56
Owen, W.H.	1	1945
Owens, Jimmy	1	1964
Owens, Randy	1	1973

P

Player	٧L	Year(s
Pack, Tommy	2	1964,66
Padgett, Matt	3	1996-98
Pagliei, Joe	1	1953
Pandya, Rasesh	1	2021
Papp, Andrew	1	2016
Paradis, Mike	3	1997-99
Parker, Ace	2	1940,41
Parker, James	3	2019-21
Parker, Kyle	3	2008-10
Parker, Tim	3	1987,88,90
Parkins, R.A.	2	1931,32
Parmer, Bill	3	1965-67
Parrish, Scott	3	1981,83,84
Parsons, Jeff	1	1997
Pasqualini, Charlie	2	1960,61
Patterson, Choppy	1	1960
Paulling, Bob	3	1981,83,84
Paulsen, Ben	3	2007-09
Pavilack, Harry	2	1960,61
Pawlowski John	.3	1983-85

Pawlowski, John A.	3	1989-91
Pearman, Deas	1	1928
Pearman, Fred	2	1928,29
Peele, Tim	4	1988-91
Peltz, Pete	2	1977,78
Pennington, Clyde	1	1935
Phillips, Chad	4	1990-93
Pickens, Bob	1	1940
Pierce, Gene	3	2003-05
Pinder, Chase	3	2015-17
Player, W.W.	1	1929
Poe, Sam	2	1959,60
Pohl, Phil	4	2009-12
Pohle, Kevin	4	2011,12,14,15
Pomeranz, Mike	2	1987,88
Porter, Chuck	3	1974-76
Powers, Scott	3	1981,83,84
Priester, Buck	3	1930-32
Pritchard, Daniel	3	2003-05
Pritchett, Jesse	2	1936,37
Proctor, Landrum	3	1931-33
Prophet, Bill	4	1970-73
Proto, Mike	4	1998-01
Pruitt, June	1	1946
Pulaski, Mike	2	1973,74
Pumphrey, Ed	1	1964
Pyzik, Steve	4	2000-03

Q

Player	٧L	Year(s)
Qualters, Tommy	4	1975-78
Quinn, Andrew	1	1946
Quinn, Dewey	2	1946,47
Quinn, Winston	1	1946
Quintrell, Randy	4	1974-77

P

I.		
Player	٧L	Year(s)
Raffield, Carter	2	2020,21
Ramey, Endel	2	1930,31
Reader, D.J.	1	2013
Reames, Joe Don	1	1999
Reba, Steve	4	1999-02
Reed, Sheldon	2	2019,20
Reese, Gerald	1	1960
Reid, Regan	2	2020,21
Reid, Rocco	1	2022
Rentz, Luther	3	1942,43,47
Renwick, Adam	4	2015-18
Rhinehardt, James	1	1932
Rhodes, Rusty	2	1995,96
Rhue, Mike	1	1998
Rice, Tim	2	1983,84
Rich, Spencer	1	2022
Richard, Steve	1	2006
Richey, John	2	1935,36
Richey, R.M.	2	1933,34
Ricketts, Art	1	1961
Rigsby, Tim	2	1989,90
Riley, Ryan	1	2000
Riley, Stick	2	1945,46
Rivers, Ivey	2	1932,33
Roberson, Craig	4	1980-83
Robinson, Jerome	2	1995,96
Rohlman, Reed	3	2015-17
Rohrbaugh, Robert	3	2003-05
Roller, Jimmy	3	1959-61
Roper, Doug	3	1996,98,99
Ross, Jack	1	1946
Rowland, Joey	2	1986,87
Russ, Frank	4	1980-83
Russell, Don	3	1968-70
Russell, J.M.	1	1945
Ryan, Lanny	2	1960,62

S

Player	٧L	Year(s
Sampson, Pete	1	197
Sanders, Henry	1	1946
Sanders, Matt	2	2008,09
Sanders, Smiley	2	1972,73
Santangelo, Lou	1	2004
Santivasci, Jerome	4	1985,87-89
Sargent, Dick	2	1963,64
Sarratt, Justin	5	2007-1
Satterfield, Shawn	2	1992,93
Sauve, Jeff	4	1992-9
Saylors, Robby	2	1952,53
Schaus, Jeff	4	2008-1



Schmidt, Clate	4	2013-16
Schmidt, Jarrod	3	2000-02
Schmitt, Paul	3	1977-79
Schnabel, Brock Schnell, Alex	4	2007,08
Schnell, Kyle	1	2013-18
Schroeder, Bill	3	1977-79
Schroeder, Bryan	3	1994,95,97
Scott, Ray	2	1996,97
Seibert, Kurt	3	1974-76
Severs, Johnny	3	1969-71
Sexton, Jay	2	1980,81
Shaffer, Richie	3	2010-12
Sharman, Howard	2	1964,67
Sharpe, Davis	3	2019-21
Sheaffer, Danny	1	1980
Shealy, Don	3	1955-57
Shealy, Lonnie	2	1954,55
Shepard, David Sherard, Hale	1	1996 1947
Sheriff, Glenn	1	1956
Sherman, Joe	3	1932-34
Shore, Henry	3	1934-36
Shumake, Brooks	3	1982-84
Siepe, Jeff	1	1970
Simons, Neil	4	1977-80
Simpson, J.A.	1	1951
Singleton, Justin	3	1998-00
Sipp, Tony	1	2004
Slaton, Tyler	4	2012-15
Slevin, David	2	2002,03
Smith, Brodie	1	1994
Smith, Bryan	2	1981,82
Smith, Buster	3	1967-69
Smith, Dale	2	1964,65
Smith, Joe	1	1955
Smith, Jon	3	2000-02
Smith, Marquez	2	2006,07
Smith, Romaine Smith, Tad	2	1930,31 1990,91
Smith, Tommy	1	1985
Snipes, G.L.	2	1938,39
Snyder, Brian	3	1977-79
Sommerfeld, Luke	1	2019
Spears, Derek	2	1984,85
Spiers, Bill	3	1985-87
Spiers, Bud	3	1957-59
Spiers, Carson	4	2017-20
Spiers, Michael	4	1988-91
Spires, Adam	1	1997
Sprouse, Dave	2	1959,60
Squires, Bob	1	1984
Stanley, Henrí	4	1997-00
Starbuck, Mac	3	2020-22
Steele, Bill	3	1985-87
Stefan, Todd	<u>4</u> 1	1988-91
Stewart, Randy	1	1971 1991
Stidham, Ryan Stolz, Jason	4	2009-12
Stone, Casey	4	1998-01
Stone, George	2	1984,85
Stoneburner, Graham	2	2008,09
Storrer, Travis	3	2004-06
Stowe, Harold	3	1957-59
Strider, Spencer	2	2018,20
Stroud, Dan	2	1947,49
Sturgeon, Chris	1	1993
Suggs, Dick	1	1959
Sullivan, Hank	1	1943
Sullivan, Mike	3	1977-79
Surber, Jon	1	2011
Sutton, George	3	1964-66
Swails, Armstrong	2	1934,35
Swanner, Jamie	1	1983
Swetenburg, Dick	4	1953-56

I		
Player	٧L	Year(s)
Tallent, Casey	1	2022
Taulbee, Andy	3	1992-94
Taylor, Joe	2	1992,93
Taylor, Joey	2	1961,62
Taylor, Will	1	2022
Templeton, Jim	1	1957
Teodosio, Bryce	4	2018-21
Terrill, Brett	2	1974,75
Teufel, Tim	2	1979,80
Thompson, Tommy	2	1985,86
Thrailkill, Josh	3	2007,09,10

Threadgill, Henry	4	1986-89
Timmerman, J.A.	1	1945
Toney, Wales	1	2014
Toth, Bill	2	1955,56
Towns, Andrew	1	2016
Trapp, Billy	3	1978-80
Triller, Mike	4	2013-16
Triplett, Russell	4	2001-04
Tripp, David	3	1988-90
Trolia, Aaron	1	2003
Troutman, John	2	1934,35
Troyer, Camden	1	2022
Truluck, John	2	1939,40
Tucker, Steve	4	1973-76
Tyler, H.H.	1	1945

CASEY STONE, STANDING ALONGSIDE FORMER ASSISTANT COACH TIM CORBIN DURING THE 2000 COLLEGE WORLD SERIES, WAS A FOUR-TIME LETTERMAN (1998-01).

U			
Player	٧L	Year(s)	
JImer, Reed	1	1948	
Jlnick, Burton	1	1945	
Jnderwood, J.F.	1	1936	
Jrban, Alex	1	2021	
Jrrico, Anthony	1	2001	
V			

Van Dyke, Steve	4	1980-83
Van Horn, Hunter	1	2015
Van Volkenburg, Dave	4	1969-72
Vaughn, Matt	4	2006-09
Verner, A.C.	1	1937
Veronee, Jack	1	1961
Vessell, Jeff	1	1999
Vetzel, Taylor	1	2015
Vincent, Damon	2	1961,62
Vining, Ken	3	1994-96

W			
Player	٧L	Year(s)	
Wagner, Max	2	2021,22	
Waldrop, Kenny	1	1966	
Walker, Adam	1	2003	
Walling, Denny	1	1975	
Ward, Adam	3	2007-09	
Ward, Mike	2	1969,70	
Ward, Ryan	2	1995,96	
Waters, Keith	3	1966-68	
Watkins, G.L.	1	1951	
Watson, Charlie	3	1965-67	
Watson, Mark	2	1994,95	
Watson, Nat	3	1929-31	
Watson, Reed	2	1966,68	
Weatherly, Sam	3	2018-20	

,		
Weems, Billy	4	1977-80
Weismann, Scott	3	2009-11
Welch, Scott	2	1986,87
Werner, Brian	1	1996
Wharton, Drew	4	2015-18
Whitaker, Oliver	4	1984-87
White, Craig	4	1969-71,73
White, Eli	3	2014-16
White, Matt	3	1996-98
Whitfield, Larry	1	1967
Whitfield, Mike	2	1968,69
Widmann, Stan	4	2005-08
Wiles, Lee	2	1982,83
Wilkerson, Steve	4	2011-14
Wilkie, Kyle	3	2017-19
Williams, Chris	3	2016-18
Williams, David	1	2005
Williams, Keith	2	1991,92
Williams, Ray	4	1984-87
Williams, Ricky	2	2021,22
Williams, Rodney	3	1993,95,96
Williams, Steve	4	1984-87
Williams, Walter	1	1928
Wilson, Larry	3	1956-58
Wilson, Mitch	2	1983,84
Wilson, Rick	1	1971

1969-72

Weeks, Calvin

Wilson, Weston	3	2014-16
Winchester, Scott	3	1993-95
Wingo, Billy	4	1974-77
Wisniewski, Gene	2	1977,78
Woessner, Dave	3	1977-79
Woodruff, Foggy	1	1930
Wrenn, David	1	1965
Wright, Blake	2	2021,22
Wright, Charlie	2	1942,43
Wrobleski, Justin	1	2019
Wyatt, Steve	3	1974-76

Υ			
Player	٧L	Year(s)	
Young, Rick	2	1969,70	
Youngman, Steve	2	1978,79	

Z			
Player	٧L	Year(s)	
Ziegler, Michael	3	1928-30	
Zocchi, P.J.	3	2005-07	
Zoltak, Matt	2	2007,08	
Zupa, Ron	3	1966-68	

Note: Returning players in **bold**.

Threadgill, Henry	4	1986-89
Timmerman, J.A.	1	1945
Toney, Wales	1	2014
Toth, Bill	2	1955,56
Towns, Andrew	1	2016
Trapp, Billy	3	1978-80
Triller, Mike	4	2013-16
Triplett, Russell	4	2001-04
Tripp, David	3	1988-90
Trolia, Aaron	1	2003
Troutman, John	2	1934,35
Troyer, Camden	1	2022
Truluck, John	2	1939,40
Tucker, Steve	4	1973-76
Tyler, H.H.	1	1945
ι	J	
Player	٧L	Year(s)
Ulmer, Reed	1	1948
Ulnick, Burton	1	1945
Underwood, J.F.	1	1936
Urban, Alex	1	2021
Urrico, Anthony	1	2001
V	,	
Player	٧L	Year(s)
Valiente, Roberto	2	2002,03

all volkelibuig, Dave	-	1303-72	WCISITIATITI, OCULL
aughn, Matt	4	2006-09	Welch, Scott
erner, A.C.	1	1937	Werner, Brian
eronee, Jack	1	1961	Wharton, Drew
essell, Jeff	1	1999	Whitaker, Oliver
etzel, Taylor	1	2015	White, Craig
incent, Damon	2	1961,62	White, Eli
ining, Ken	3	1994-96	White, Matt
			Whitfield, Larry
W	•		Whitfield, Mike
Player	٧L	Year(s)	Widmann, Stan
Vagner, Max	2	2021,22	Wiles, Lee
Valdrop, Kenny	1	1966	Wilkerson, Steve
Valker, Adam	1	2003	Wilkie, Kyle
Valling, Denny	1	1975	Williams, Chris
Vard, Adam	3	2007-09	Williams, David
Vard, Mike	2	1969,70	Williams, Keith
Vard, Ryan	2	1995,96	Williams, Ray
Vaters, Keith	3	1966-68	Williams, Ricky
Vatkins, G.L.	1	1951	Williams, Rodney
Vatson, Charlie	3	1965-67	Williams, Steve
Vatson, Mark	2	1994,95	Williams, Walter
Vatson, Nat	3	1929-31	Wilson, Larry
Vatson, Reed	2	1966,68	Wilson, Mitch
Veatherly, Sam	3	2018-20	Wilson, Rick

122

HIGHEST SCORING INNINGS

CLEMSON • OVERALL

Date	Opponent	Inning	Runs
3-21-1998	Maryland	3	19
4-7-1979	at NC State	9	18
5-23-2018	Notre Dame*	4	17
4-23-1999	Georgia Tech	4	16
3-14-1998	Maine ⁽²⁾	6	14
3-30-1954	Washington and Lee	3	13
4-2-1952	Davidson	4	12
3-31-1974	Duke	4	12
3-20-1978	Duke	5	12
3-10-1987	Marshall	1	12
2-28-1998	UNCW	3	12
3-14-1998	Maine ⁽¹⁾	5	12
3-26-2002	Coastal Carolina	5	12
6-02-2002	East Carolina	6	12
4-10-2005	Duke	8	12
	3-21-1998 4-7-1979 5-23-2018 4-23-1999 3-14-1998 3-30-1954 4-2-1952 3-31-1974 3-20-1978 3-10-1987 2-28-1998 3-14-1998 3-14-1998 3-14-1998 3-26-2002 6-02-2002	3-21-1998 Maryland 4-7-1979 at NC State 5-23-2018 Notre Dame* 4-23-1999 Georgia Tech 3-14-1998 Maine ⁽²⁾ 3-30-1954 Washington and Lee 4-2-1952 Davidson 3-31-1974 Duke 3-20-1978 Duke 3-10-1987 Marshall 2-28-1998 UNCW 3-14-1998 Maine ⁽¹⁾ 3-26-2002 Coastal Carolina 6-02-2002 East Carolina	3-21-1998 Maryland 3 4-7-1979 at NC State 9 5-23-2018 Notre Dame* 4 4-23-1999 Georgia Tech 4 3-14-1998 Maine(2) 6 3-30-1954 Washington and Lee 3 4-2-1952 Davidson 4 3-31-1974 Duke 4 3-20-1978 Duke 5 3-10-1987 Marshall 1 2-28-1998 UNCW 3 3-14-1998 Maine(1) 5 3-26-2002 Coastal Carolina 5 6-02-2002 East Carolina 6

^{* -} Durham, N.C.

CLEMSON • INNING 1

Rk	Date	Opponent	Runs
1.	3-10-1987	Marshall	12
2.	3-27-1986	Maryland	11
3.	4-18-1961	South Carolina	10
	4-8-1970	at Belmont Abbey	10
	3-30-2002	Maryland	10

CLEMSON • INNING 2

Rk	Date	Opponent	Runs
1.	5-3-2004	Florida State	11
2	5-22-1980	Fact Tannassaa Stata	10

CLEMSON • INNING 3

Rk	Date	Opponent	Runs
1.	3-21-1998	Maryland	19
2.	3-30-1954	Washington and Lee	13
3.	2-28-1998	UNCW	12
4.	4-7-1999	Western Carolina	11
5.	6-3-2016	Western Carolina	10

CLEMSON • INNING 4

Rk	Date	Opponent	Runs
1.	5-23-2018	Notre Dame	17
2.	4-23-1999	Georgia Tech	16
3.	4-2-1952	Davidson	12
	3-31-1974	Duke	12
5.	5-19-2005	Miami (Fla.)	11
	5-8-2019	The Citadel	11
7.	5-3-1941	Newberry	10
	5-15-2007	College of Charleston	10
÷ r	N la a NI O		

^{* -} Durham, N.C.

CLEMSON • INNING 5

Rk	Date	Opponent	Runs
1.	3-20-1978	at Duke	12
	3-14-1998	Maine ⁽¹⁾	12
	3-26-2002	Coastal Carolina	12
4.	3-6-1998	Stetson	11
5.	3-28-1969	Buffalo	10
	4-20-1984	Maryland*	10
	4-10-1989	Western Carolina	10
	3-24-1996	Maryland	10
	3-18-1997	Coastal Carolina	10
	2-26-2000	James Madison	10
	5-15-2010	at Wake Forest	10

^{* -} Durham, N.C.

CLEMSON • INNING 6

Rk	Date	Opponent	Runs
1.	3-14-1998	Maine ⁽²⁾	14
2.	6-2-2002	East Carolina	12
3.	3-2-1991	at UNLV	11
4.	4-17-1971	Florida State	10
	4-14-1990	NC State	10

CLEMSON • INNING 7

Rk	Date	Opponent	Runs
1.	4-17-1951	Furman	11
	4-2-1958	The Citadel	11
	4-18-2000	Elon	11
4.	3-19-1974	at Florida	10
	5-13-1982	at Georgia Southern	10

ĸĸ	Date	Орропепт	Runs
1.	4-10-2005	Duke	12
2.	4-1-1950	at Presbyterian	11
	3-3-1975	West Virginia	11
4.	2-27-1980	Georgia	10
	4-23-2002	Furman	10

CLEMSON • INNING 9

Rk	Date	Opponent	Runs
1.	4-7-1979	at NC State	18
2	4-14-1995	at NC State	11

OPPONENT • OVERALL

Rk	Date	Opponent	Inning	Runs
1.	4-28-1930	at South Carolina	7	13
2.	4-10-1993	at NC State	1	12
	4-23-1997	at South Carolina	5	12
4.	4-5-1997	at Florida State	6	11
5.	4-11-1929	Michigan	6	10
	3-31-1949	Duke	5	10
	3-20-1976	at Georgia Southern	8	10
	4-8-1981	at Georgia	5	10
	5-14-1994	at Georgia Tech	5	10
	5-28-1999	Missouri State*	5	10
	4-27-2013	Georgia Tech	5	10
	3-22-2022	Coastal Carolina	1	10
A 5				

^{* -} Fayetteville, Ark.

OPPONENT • INNING 1

Rk	Date	Opponent	Runs			
1.	4-10-1993	at NC State	12			
2.	3-22-2022	Coastal Carolina	10			
3.	3-24-1950	Michigan State	8			
	4-17-1985	Maryland*	8			
5.	5-26-2017	Virginia^	8			
* - A	* - Atlanta, Ga.; ^ - Louisville, Ky.					

OPPONENT • INNING 2

Rk	Date	Opponent	Runs
1.	4-7-1937	at Erskine	9
2.	5-13-1950	The Citadel	8
	6-15-1958	Holy Cross*	8
	3-12-1972	at Florida State	8
* - C	Imaha Nah		

OPPONENT • INNING 3

Rk	Date	Opponent	Runs
1.	4-18-1949	Wofford	9
	4-24-1977	Wake Forest	9
3.	4-12-1955	Maryland	8
	5-4-1962	at Wake Forest	8
	4-12-1990	at South Carolina	8
	4-19-1997	at NC State	8

OPPONENT • INNING 4

Rk	Date	Opponent	Runs
1.	5-7-1969	at Davidson	9
	5-7-2016	NC State	9
3.	3-27-1954	Ohio State*	8
	2-2-1986	at Georgia Southern	8
	5-14-2010	at Wake Forest	8
	3-23-2013	Duke ⁽²⁾	8

^{* -} Winter Park, Fla.

OPPONENT • INNING 5

Rk	Date	Opponent	Runs
1.	. 4-23-1997 at South Carolina		12
2.	3-31-1949	at Duke	10
	4-8-1981	at Georgia	10
	5-14-1994	at Georgia Tech	10
	5-28-1999	Missouri State*	10
	4-27-2013	Georgia Tech	10

^{* -} Fayetteville, Ark.

OPPONENT • INNING 6

Rk	Date	Opponent	Runs
1.	4-5-1997	at Florida State	11
2.	4-11-1929	Michigan	10
3.	4-7-1952	Wake Forest	9
	3-18-2006	at Virginia	9
5.	3-28-1985	at Virginia	8
	4-29-2005	Georgia Tech	8

OPPONENT • INNING 7

Rk	Date	Opponent	Runs
1.	4-28-1930	at South Carolina	13
2.	4-12-1955	Maryland	8
	3-28-1966	Ohio	8
	3-19-1976	at Jacksonville	8
	4-29-1983	at Western Carolina	8
	4-24-1985	at Georgia	8
	6-2-2001	at Miami (Fla.)	8
	5-11-2016	College of Charleston	8

OPPONENT • INNING 8

Rk	Date	Opponent	Runs
1.	3-20-1976	at Georgia Southern	10
2.	4-4-1949	Georgia	9
	5-8-1995	at Georgia Southern	9
4.	5-23-1966	at Florida State	8
	4-9-1969	at Georgia	8
	3-25-1997	at Western Carolina	8
	3-5-1999	Liberty	8
	4-16-2006	at Georgia Tech	8
	4-5-2008	at Miami (Fla.)	8
	5-29-2016	Florida State*	8

^{* -} Durham, N.C.

OPPONENT • INNING 9

Rk	Date	Opponent	Runs
1.	4-19-1949	Presbyterian	9


Note: **Bold** denotes a Clemson home game.

TOP-25 NCAA STAT RANKINGS

Year 1958	Team/Player Harold Stowe	Category Appearances	Figure 21	Rk 1
	Harold Stowe	Innings Pitched	126.2	1
	Harold Stowe	Strikeouts	126	1
1959	Harold Stowe Clemson	Wins ERA	2.47	<u>1</u>
1909	Harold Stowe	Appearances	19	2
	Harold Stowe	K/9 IP	10.8	12
1960	Clemson	Batting Average	.290	24
	Dave Lynn	HR/Game	0.36	5
	Dave Lynn	Slugging %	.708	15
1962	Clemson	HR/Game	1.6	1
	Clemson Clemson	Slugging %	.508	3 4
	Clemson	Batting Average Fielding %	.313 .957	9
	Johnny Jones	Slugging %	.732	8
	Johnny Jones	Batting Average	.439	10
1963	Clemson	Batting Average	.282	25
1964	Clemson	Fielding %	.954	20
1965	Clemson	Batting Average	.290	14
	Rusty Adkins	Batting Average	.444	5
	Jack McCall	HR/Game	0.28	8
	Jack McCall	Slugging %	.670	16
1966	Rusty Adkins Clemson	Slugging % HR/Game	.659 1.28	21 1
1900	Clemson	R/Game	9.1	1
	Clemson	Slugging %	.502	1
	Clemson	Batting Average	.321	2
	Clemson	Fielding %	.958	16
	George Sutton	HR/Game	0.38	3
	Jack McCall	2B/Game	0.41	4
	George Sutton	RBI/Game	1.34	6
	Rusty Adkins	3B/Game	0.21	10
	Lawton Cowart	HR/Game	0.28	10
1067	Lawton Cowart	RBI/Game	1.10	13
1967	Clemson	Fielding %	.962	8
	Clemson Bill Parmer	ERA ERA	2.16 1.14	22 13
	Bill Parmer	Wins	9	18
1971	Rusty Gerhardt	Wins	11	12
1975	Clemson	ERA	2.47	14
	Clemson	Fielding %	.961	17
	Denny Walling	RBI/Game	1.58	1
	Denny Walling	Slugging %	.807	2
	Denny Walling	HR/Game	0.34	4
1076	Denny Walling	Batting Average	.421	10
1976	Clemson Chuck Porter	Fielding % Wins	.967 12	8 9
	David Caldwell	3B/Game	0.16	12
1977	Clemson	Fielding %	.967	9
	Clemson	R/Game	7.8	13
	Brian Snyder	ERA	1.19	2
	Ron Musselman	Wins	12	6
	Bill Foley	HR/Game	0.27	15
1979	Clemson	R/Game	8.3	10
1980	IIm leufel	RBI/Game	1.43	11
1981 1982	Greg Guin Clemson	2B/Game 2B/Game	0.37 2.19	14 4
1983	Clemson	ERA	3.48	13
1984	Clemson	ERA	2.99	6
	Clemson	2B/Game	1.96	7
1986	Clemson	DP/Game	1.11	8
1987	Clemson	ERA	3.79	11
	Bill Spiers	3B/Game	0.17	10
1988	Clemson	2B/Game	2.35	8
1000	Clemson	SB/Game	2.76	9
1989	Clemson Brian Barnes	ERA	3.23 208	13
	Brian Barnes	Strikeouts K/9 IP	12.8	1 2
	Brian Barnes	Wins	16	4
	John Pawlowski	ERA	1.96	19
1990	Clemson	R/Game	7.94	13
	Brian Kowitz	R/Game	1.32	2
	Eric Macrina	RBI/Game	1.30	6
	Eric Macrina	HR/Game	0.34	10
100:	Joe DeBerry	RBI/Game	1.17	20
1991	Clemson	R/Game	9.97	1
	Clemson	Winning % Wins	.857 60	1
	Clemson Clemson	Wins 2B/Game	60 2.70	1 2
	Clemson	HR/Game	1.59	2
	Clemson	Slugging %	.571	5
	Clemson	Batting Average	.341	7
	Clemson	3B/Game	0.47	22
	Jason Angel	Wins	14	4
	Eric Macrina	HR/Game	0.35	16
	Billy McMillon	2B/Game	0.40	21
1000	Jason Angel	ERA	2.33	24
1992	Clemson	ERA	2.86	5

	Clemson	Winning %	.781	5
	Clemson	SB/Game	2.05	23
	Paxton Briley	ERA	1.69	5
	Kevin Northrup	SB/Game	0.73	10
1993	Clemson	2B/Game	2.20	13
	Clemson	3B/Game	0.45	21
	Chad Phillips	Wins	12	9
	Scott Winchester	Saves	10	13
	Keith Williams	RBI/Game	1.22	21
1994	Clemson	Wins	57	1
	Clemson	Winning %	.760	5
	Clemson	ERA	3.46	21
	Shane Monahan	Hits	137	1
	Shane Monahan	Runs	97	1
	Andy Taulbee	Wins	12	14
	Shane Monahan	R/Game	1.29	15
	Shane Monahan	Batting Average	.415	21
1995	Clemson	Wins	54	2
	Clemson	Winning %	.794	3
	Clemson	ERA	3.14	6
	Clemson	DP/Game	1.16	7
	Clemson	R/Game	8.38	10
	Clemson	Slugging %	.495	17
	Clemson	3B/Game	0.46	24
	Billy Koch	K/9 IP	11.5	5
	Scott Winchester	Saves	14	6
	David Miller	3B/Game	0.15	10
	Gary Burnham	2B/Game	0.41	23
1996	Clemson	ERA	3.03	1
	Clemson	Wins	51	4
	Clemson	Winning %	.750	11
	Clemson	Fielding %	.965	27
	Billy Koch	K/9 IP	12.3	3
	Kris Benson	Wins	14	T-4
	Kris Benson	ERA	2.02	5
	Kris Benson	K/9 IP	11.8	5
	Ken Vining	K/9 IP	10.6	21
1997	Clemson	HR/Game	1.48	25
	Kurt Bultmann	2B/Game	0.52	4
	Matthew LeCroy	HR/Game	0.38	25
1998	Clemson	Winning %	.729	13
	Clemson	Fielding %	.965	20
	Clemson	ERA	4.27	21
	Scott Clackum	Saves	9	T-14
1999	Clemson	2B/Game	2.45	15
	Clemson	R/Game	8.87	17
	Clemson	DP/Game	1.09	23
	Jason Harris	BB/Game	0.93	T-24
	Henrí Stanley	BB/Game	0.93	T-24
2000	Clemson	Winning %	.739	9

	Clemson	Fielding 9/	.969	13
	Clemson	Fielding % ERA	3.99	19
		3B/Game	0.41	21
	Clemson			
	Nick Glaser	Saves	15	T-6
	Ryan Riley	3B/Game	0.13	T-11
0001	Casey Stone	K/AB	1/18.1	18
2001	Clemson	HR/Game	1.35	16
	Clemson	Fielding %	.968	19
	Casey Stone	K/AB	1/27.4	2 T-7
	Jeff Baker	HR/Game	0.38	
	Steve Reba	Winning %	.800	19
2000	Jeff Baker	RBI/Game	1.25	T-25
2002	Clemson	Winning %	.761	9
	Clemson	Fielding % HR/Game	.971	9 11
	Clemson		1.58	
	Clemson Clemson	Slugging %	.533 .324	12 21
	Clemson	Batting Average R/Game		21
			8.2	
	Clemson	DP/Game	1.10	24
	Khalil Greene	Slugging %	.877	2
	Khalil Greene	Batting Average	.470	3
	Matt Henrie	Wins	13	T-4
	Steve Reba	Wins	13	T-4
	Khalil Greene	2B/Game	0.46	7
	Khalil Greene	R/Game	1.31	9
	Khalil Greene	HR/Game	0.38	11
	Jeff Baker	HR/Game	0.37	15
	Michael Johnson	HR/Game	0.35	20
	Khalil Greene	RBI/Game	1.28	22
	Jeff Baker	RBI/Game	1.28	23
2002	Michael Johnson	Slugging %	.749	24 7
2003	Clemson	DP/Game	1.11	
0004	Michael Johnson	BB/Game	63	2
2004	Clemson	2B/Game	2.29	T-17
2005	Patrick Hogan	Saves	10	T-21 22
2005	Clemson	HR/Game	1.15	
	Kris Harvey	HR/Game	0.38	10
	Taylor Harbin	2B/Game	0.42	13 24
2006	Brad Chalk	SH/Game	0.23	4
2006	Clemson	Winning %	.768 3.26	
	Clemson	ERA K/9 IP		17
	Clemson		8.0	17
	Clemson	HR/Game	1.16	19
	Clemson	Fielding %	.972	22
	Brad Chalk	SH/Game	0.31	6 T 1 C
	Andy D'Alessio	HR/Game	0.33	T-16
0007	Andy D'Alessio	RBI/Game	1.23	21
2007	Clemson	K/9 IP	8.3	12
	Clemson	ERA	3.73	25
	Andy D'Alessio	Home Runs	17	T-23



TOP-25 NCAA STAT RANKINGS



2008	Matt Vaughn	Saves	11	T-18
	D.J. Mitchell	Strikeouts	106	T-22
2009	Clemson	ERA	3.68	5
	Clemson	Double Plays	69	T-7
	Clemson	Walks	312	9
	Clemson	H/9 IP	8.62	11
	Clemson	K/9 IP	8.3	25
	Brad Miller	Walks	53	T-11
	Ben Paulsen	Hits	95	T-22
2010	Clemson	Double Plays	81	2
	Clemson	Walks	375	3
	Clemson	Runs	600	5
	Clemson	Sacrifice Flies	42	T-5
	Clemson	DP/Game	1.16	6
	Clemson	Hits	764	8
	Clemson	Home Runs	93	T-15
	Clemson	R/Game	8.6	19
	Clemson	Stolen Bases	106	T-25
	Jeff Schaus	RBIs	87	4
	Kyle Parker	Runs	85	5
	Kyle Parker	Walks	56	T-15
	Mike Freeman	Hits	99	T-19
	Kyle Parker	R/Game	1.27	22
	Brad Miller	Walks	50	T-23
	Mike Freeman	Sacrifice Flies	7	T-25
	Kyle Parker	Home Runs	20	T-25

CLEMS#NTIGERS.COM

2011	Clemson	Sacrifice Flies	46	2
	Clemson	Hits	687	5
	Clemson	Batting Average	.318	6
	Clemson	Walks	304	6
	Clemson	Runs	449	11
	Clemson	Slugging %	.460	14
	Clemson	Stolen Bases	106	T-14
	Clemson	R/Game	7.1	15
	Clemson	H/9 IP	8.00	23
	Clemson	SB/Game	1.68	25
	Clemson	Doubles	127	T-25
	Brad Miller	On-Base %	.498	16
	Brad Miller	Batting Average	.395	25
	Spencer Kieboom	Sacrifice Flies	7	T-25
2012	Clemson	Double Plays	62	T-12
	Clemson	Walks	270	17
	Clemson	DP/Game	0.98	23
	Richie Shaffer	Walks	63	T-3
	Richie Shaffer	BB/Game	1.00	6
	Thomas Brittle	Triples	8	T-10
	Thomas Brittle	3B/Game	0.14	16
2013	Clemson	Stolen Bases	111	16
	Clemson	SB/Game	1.79	25
2014	Clemson	K/9 IP	8.1	11
	Clemson	Doubles	116	T-18
	Clemson	Stolen Bases	89	T-20

Clemson Sacrifice Flies 32 Garrett Boulware Sacrifice Flies 8 Daniel Gossett Strikeouts 107 2015 Clemson Walks 274 Steven Duggar Walks 54 Steven Duggar Sacrifice Flies 8 Steven Duggar BB/Game 0.89 Matthew Crownover H/9 IP 5.94 Zack Erwin K/BB 5.75	T-23 T-10
Garrett Boulware Daniel Gossett Sacrifice Flies Strikeouts 8 107 2015 Clemson Walks 274 Steven Duggar Walks 54 Steven Duggar Sacrifice Flies 8 Steven Duggar BB/Game 0.89 Matthew Crownover Matthew Crownover H/9 IP 5.94 Zack Erwin K/BB 5.75	
Daniel Gossett Strikeouts 107 2015 Clemson Walks 274 Steven Duggar Walks 54 Steven Duggar Sacrifice Flies 8 Steven Duggar BB/Game 0.89 Matthew Crownover Wins 10 Matthew Crownover H/9 IP 5.94 Zack Erwin K/BB 5.75	
2015 Clemson Walks 274 Steven Duggar Walks 54 Steven Duggar Sacrifice Flies 8 Steven Duggar BB/Game 0.89 Matthew Crownover Wins 10 Matthew Crownover H/9 IP 5.94 Zack Erwin K/BB 5.75	22
Steven Duggar Walks 54 Steven Duggar Sacrifice Flies 8 Steven Duggar BB/Game 0.89 Matthew Crownover Wins 10 Matthew Crownover H/9 IP 5.94 Zack Erwin K/BB 5.75	18
Steven Duggar Sacrifice Flies 8 Steven Duggar BB/Game 0.89 Matthew Crownover Wins 10 Matthew Crownover H/9 IP 5.94 Zack Erwin K/BB 5.75	T-5
Steven Duggar BB/Game 0.89 Matthew Crownover Wins 10 Matthew Crownover H/9 IP 5.94 Zack Erwin K/BB 5.75	T-10
Matthew Crownover Wins 10 Matthew Crownover H/9 IP 5.94 Zack Erwin K/BB 5.75	
Matthew Crownover H/9 IP 5.94 Zack Erwin K/BB 5.75	13
Zack Erwin K/BB 5.75	T-13
	20
	21
Matthew Crownover ERA 1.82	25
2016 Clemson Walks 359	2
Clemson Home Runs 75	T-7
Clemson HR/Game 1.17	11
Clemson Wins 44	T-13
Clemson Runs 461	16
Clemson Win % 68.8	19
Clemson R/Game 7.2	25
Seth Beer Walks 62	3
Chris Okey RBIs 74	3
Seth Beer On-Base % .535	4
Pat Krall ERA 1.67	7
Seth Beer BB/Game 1.00	T-7
Chase Pinder Runs 67	T-7
Seth Beer Slugging % .700	9
Pat Krall WHIP 0.93	10
Seth Beer RBIs 70	T-11
Seth Beer Home Runs 18	T-13
Chris Okey RBI/Game 1.16	15
Chris Okey Walks 51	T-17
Pat Krall Wins 10	T-18
Weston Wilson Sacrifice Flies 7	T-19
Seth Beer RBI/Game 1.13	21
Seth Beer HR/Game 0.29	T-23
2017 Clemson K/BB 3.93	1
Clemson BB/9 IP 2.26	2
Clemson Shutouts 9	T-6
Clemson Walks 302	T-14
Clemson Sacrifice Flies 32	T-14
Clemson WHIP 1.24	17
Clemson Wins 42	T-18
Clemson Home Runs 73	T-21
Clemson ERA 3.59	23
Seth Beer Walks 64	2
Seth Beer BB/Game 1.02	3
Alex Eubanks K/BB 6.93	11
Tyler Jackson K/BB 6.80	12
Tyler Jackson BB/9 IP 1.08	14
3	T-16
	24
Charlie Barnes Strikeouts 113	T-24
0010 01	2
2018 Clemson HR/Game 1.56	
Clemson Home Runs 98	T-3
Clemson Home Runs 98 Clemson Winning % 74.6	5
Clemson Home Runs 98 Clemson Winning % 74.6 Clemson Walks 350	5 6
Clemson Home Runs 98 Clemson Winning % 74.6 Clemson Walks 350 Clemson Wins 47	5 6 7
Clemson Home Runs 98 Clemson Winning % 74.6 Clemson Walks 350	5 6
Clemson Home Runs 98 Clemson Winning % 74.6 Clemson Walks 350 Clemson Wins 47	5 6 7
Clemson Home Runs 98 Clemson Winning % 74.6 Clemson Walks 350 Clemson Wins 47 Clemson Slugging % .451	5 6 7 25
Clemson Home Runs 98 Clemson Winning % 74.6 Clemson Walks 350 Clemson Wins 47 Clemson Slugging % .451 Seth Beer Home Runs 22	5 6 7 25 5
Clemson Home Runs 98 Clemson Winning % 74.6 Clemson Walks 350 Clemson Wins 47 Clemson Slugging % .451 Seth Beer Home Runs 22 Seth Beer HR/Game 0.35	5 6 7 25 5 10
Clemson Home Runs 98 Clemson Winning % 74.6 Clemson Walks 350 Clemson Wins 47 Clemson Slugging % .451 Seth Beer Home Runs 22 Seth Beer HR/Game 0.35 Seth Beer Walks 54	5 6 7 25 5 10 T-12
Clemson Home Runs 98 Clemson Winning % 74.6 Clemson Walks 350 Clemson Wins 47 Clemson Slugging % .451 Seth Beer Home Runs 22 Seth Beer HR/Game 0.35 Seth Beer Walks 54 Chris Williams RBI 72 Chris Williams Home Runs 18	5 6 7 25 5 10 T-12 T-12 T-17
Clemson Home Runs 98 Clemson Winning % 74.6 Clemson Walks 350 Clemson Wins 47 Clemson Slugging % .451 Seth Beer Home Runs 22 Seth Beer HR/Game 0.35 Seth Beer Walks 54 Chris Williams RBI 72 Chris Williams Home Runs 18 Chris Williams RBI/Game 1.14	5 6 7 25 5 10 T-12 T-12 T-17 T-22
Clemson Home Runs 98 Clemson Winning % 74.6 Clemson Walks 350 Clemson Wins 47 Clemson Slugging % .451 Seth Beer Home Runs 22 Seth Beer HR/Game 0.35 Seth Beer Walks 54 Chris Williams RBI 72 Chris Williams Home Runs 18 Chris Williams RBI/Game 1.14 2019 Clemson Home Runs 82	5 6 7 25 5 10 T-12 T-12 T-17 T-22
Clemson Home Runs 98 Clemson Winning % 74.6 Clemson Walks 350 Clemson Wins 47 Clemson Slugging % .451 Seth Beer Home Runs 22 Seth Beer HR/Game 0.35 Seth Beer Walks 54 Chris Williams RBI 72 Chris Williams Home Runs 18 Chris Williams RBI/Game 1.14 2019 Clemson Home Runs 82 Clemson HR/Game 1.34	5 6 7 25 5 10 T-12 T-12 T-17 T-22
Clemson Home Runs 98 Clemson Winning % 74.6 Clemson Walks 350 Clemson Wins 47 Clemson Slugging % .451 Seth Beer Home Runs 22 Seth Beer HR/Game 0.35 Seth Beer Walks 54 Chris Williams RBI 72 Chris Williams Home Runs 18 Chris Williams RBI/Game 1.14 2019 Clemson Home Runs 82 Clemson HR/Game 1.34 Clemson Double Plays 52	5 6 7 25 5 10 T-12 T-12 T-17 T-22 11 14 T-24
Clemson Home Runs 98 Clemson Winning % 74.6 Clemson Walks 350 Clemson Wins 47 Clemson Slugging % .451 Seth Beer Home Runs 22 Seth Beer HR/Game 0.35 Seth Beer Walks 54 Chris Williams RBI 72 Chris Williams Home Runs 18 Chris Williams RBI/Game 1.14 2019 Clemson Home Runs 82 Clemson Home Runs 82 Clemson Home Runs 30 Sam Hall Stolen Bases 30	5 6 7 25 5 10 T-12 T-12 T-17 T-22 11 14 T-24 T-19
Clemson Home Runs 98 Clemson Winning % 74.6 Clemson Walks 350 Clemson Wins 47 Clemson Slugging % .451 Seth Beer Home Runs 22 Seth Beer HR/Game 0.35 Seth Beer Walks 54 Chris Williams RBI 72 Chris Williams Home Runs 18 Chris Williams RBI/Game 1.14 2019 Clemson Home Runs 82 Clemson HR/Game 1.34 Clemson Double Plays 52 Sam Hall Stolen Bases 30 2020 Clemson Shutouts 4	5 6 7 25 5 10 T-12 T-12 T-17 T-22 11 14 T-24 T-19
Clemson Home Runs 98 Clemson Winning % 74.6 Clemson Walks 350 Clemson Wins 47 Clemson Slugging % .451 Seth Beer Home Runs 22 Seth Beer HR/Game 0.35 Seth Beer Walks 54 Chris Williams RBI 72 Chris Williams Home Runs 18 Chris Williams RBI/Game 1.14 2019 Clemson Home Runs 82 Clemson HR/Game 1.34 Clemson Double Plays 52 Sam Hall Stolen Bases 30 2020 Clemson Shutouts 4 Clemson Wins 14	5 6 7 25 5 10 T-12 T-17 T-22 11 14 T-24 T-19 T-5 T-9
Clemson Home Runs 98 Clemson Winning % 74.6 Clemson Walks 350 Clemson Wins 47 Clemson Slugging % .451 Seth Beer Home Runs 22 Seth Beer Walks 54 Chris Williams RBI 72 Chris Williams Home Runs 18 Chris Williams RBI/Game 1.14 2019 Clemson Home Runs 82 Clemson Home Runs 30 Clemson Double Plays 52 Sam Hall Stolen Bases 30 2020 Clemson Shutouts 4 Clemson Wins 14 Clemson Winning % 82.4	5 6 7 25 5 10 T-12 T-17 T-22 11 14 T-24 T-19 T-5 T-9 T-17
Clemson	5 6 7 25 5 10 T-12 T-17 T-22 11 14 T-24 T-19 T-5 T-9 T-17
Clemson Home Runs 98 Clemson Winning % 74.6 Clemson Walks 350 Clemson Slugging % .451 Seth Beer Home Runs 22 Seth Beer HR/Game 0.35 Seth Beer Walks 54 Chris Williams RBI 72 Chris Williams RBI Game 1.14 2019 Clemson Home Runs 82 Clemson HR/Game 1.34 Clemson Double Plays 52 Sam Hall Stolen Bases 30 2020 Clemson Shutouts 4 Clemson Winning % 82.4 Sam Weatherly H/9 IP 2.78 Sam Weatherly Strikeouts 43	5 6 7 25 5 10 T-12 T-17 T-22 11 14 T-24 T-19 T-5 T-9 T-17 7
Clemson	5 6 7 25 5 10 T-12 T-17 T-22 11 4 T-24 T-19 T-5 T-9 T-17 7 T-7
Clemson	5 6 7 7 25 5 10 7 1-12 T-12 T-17 T-22 T-1 T-5 T-9 T-17 T-7 7 7 7 7 7 7 7 7 7 7 7 7 7 7 7 7 7
Clemson Home Runs 98 Clemson Winning % 74.6 Clemson Walks 350 Clemson Wins 47 Clemson Slugging % .451 Seth Beer Home Runs 22 Seth Beer HR/Game 0.35 Seth Beer Walks 54 Chris Williams RBI 72 Chris Williams Home Runs 18 Chris Williams RBI/Game 1.14 2019 Clemson Home Runs 82 Clemson Home Runs 82 Clemson Home Runs 30 2020 Clemson Double Plays 52 Sam Hall Stolen Bases 30 2020 Clemson Shutouts 4 Clemson Winning % 82.4 Sam Weatherly Mining % 82.4 Sam Weatherly Strikeouts 43 Sam Weatherly K/9 IP 17.1 Carso	5 6 7 7 25 5 10 10 17-12 17-12 11 1-12 17-15 T-9 T-17 7 T-7 8 T-17 T-19
Clemson Home Runs 98 Clemson Winning % 74.6 Clemson Walks 350 Clemson Wins 47 Clemson Slugging % .451 Seth Beer Home Runs 22 Seth Beer HR/Game 0.35 Seth Beer Walks 54 Chris Williams RBI 72 Chris Williams RBI Mome Runs 18 Chris Williams RBI/Game 1.14 2019 Clemson Home Runs 82 Clemson HR/Game 1.34 Clemson Double Plays 52 Sam Hall Stolen Bases 30 2020 Clemson Shutouts 4 Clemson Winning % 82.4 Sam Weatherly H/9 IP 2.78 Sam Weatherly Strikeouts 43 Sam Weatherly K/9 IP 17.1 Carson Spiers Saves 4 Bryar Hawkins	5 6 7 7 25 5 10 10 T-12 T-12 11 14 T-19 T-17 7 T-17 7 T-17 7 T-17 7 T-17 7 T-17 T-1
Clemson Home Runs 98 Clemson Winning % 74.6 Clemson Walks 350 Clemson Slugging % .451 Seth Beer Home Runs 22 Seth Beer Home Runs 25 Seth Beer Walks 54 Chris Williams RBI 72 Chris Williams RBI Game 1.14 2019 Clemson Home Runs 82 Clemson Home Runs 82 Clemson Home Runs 82 Clemson Home Runs 30 Sam Hall Stolen Bases 30 2020 Clemson Shutouts 4 Clemson Wins 14 Clemson Winning % 82.4 Sam Weatherly H/9 IP 2.78 Sam Weatherly Strikeouts 43 Sam Weatherly K/9 IP 17.1 Carson Spiers Saves 4 Bryar Hawkins Sacrifi	5 6 7 7 25 5 10 0 T-12 T-17 T-22 11 1 4 T-24 T-19 T-7 7 T-7 8 T-17 T-7 8 T-17 T-19 T-19 T-19 T-19 T-19 T-19 T-19 T-19
Clemson Home Runs 98 Clemson Winning % 74.6 Clemson Walks 350 Clemson Slugging % .451 Seth Beer Home Runs 22 Seth Beer HR/Game 0.35 Seth Beer Walks 54 Chris Williams RBI 72 Chris Williams RBI/Game 1.14 2019 Clemson Home Runs 82 Clemson HR/Game 1.34 Clemson Double Plays 52 Sam Hall Stolen Bases 30 2020 Clemson Shutouts 4 Clemson Winning 82.4 Sam Weatherly H/9 IP 2.78 Sam Weatherly Strikeouts 43 Sam Weatherly Strikeouts 43 Sam Weatherly K/9 IP 17.1 Carson Spiers Saves 4 Bryar Hawkins Sacrifice Flies 3 2021	5 6 7 7 25 5 10 17-12 17-12 11 14 17-19 17-7 17-7 17-7 17-7 17-7 17-7 17-
Clemson Home Runs 98 Clemson Winning % 74.6 Clemson Walks 350 Clemson Wins 47 Clemson Slugging % .451 Seth Beer Home Runs 22 Seth Beer Walks 54 Chris Williams RBI 72 Chris Williams Home Runs 18 Chris Williams RBI/Game 1.14 2019 Clemson Home Runs 82 Clemson Home Runs 82 Clemson Home Runs 30 2020 Clemson Home Runs 30 2020 Clemson Shutouts 4 Clemson Shutouts 4 Clemson Wins 14 Clemson Winning % 82.4 Sam Weatherly Strikeouts 43 Sam Weatherly Strikeouts 43 Sam Weatherly K/9 IP 17.1 Carson Spiers	5 6 6 7 7 25 5 10 7-12 11 14 1-24 T-19 7 7 7 7 T-19 T-23 T-14 17 18
Clemson Home Runs 98 Clemson Winning % 74.6 Clemson Walks 350 Clemson Slugging % .451 Seth Beer Home Runs 22 Seth Beer HR/Game 0.35 Seth Beer Walks 54 Chris Williams RBI 72 Chris Williams RBI/Game 1.14 2019 Clemson Home Runs 82 Clemson HR/Game 1.34 Clemson Double Plays 52 Sam Hall Stolen Bases 30 2020 Clemson Shutouts 4 Clemson Winning 82.4 Sam Weatherly H/9 IP 2.78 Sam Weatherly Strikeouts 43 Sam Weatherly Strikeouts 43 Sam Weatherly K/9 IP 17.1 Carson Spiers Saves 4 Bryar Hawkins Sacrifice Flies 3 2021	5 6 7 7 25 5 10 17-12 17-12 11 14 17-19 17-7 17-7 17-7 17-7 17-7 17-7 17-
Clemson Home Runs 98 Clemson Winning % 74.6 Clemson Walks 350 Clemson Wins 47 Clemson Slugging % .451 Seth Beer Home Runs 22 Seth Beer Walks 54 Chris Williams RBI 72 Chris Williams Home Runs 18 Chris Williams RBI/Game 1.14 2019 Clemson Home Runs 82 Clemson Home Runs 82 Clemson Home Runs 30 2020 Clemson Home Runs 30 2020 Clemson Shutouts 4 Clemson Shutouts 4 Clemson Wins 14 Clemson Winning % 82.4 Sam Weatherly Strikeouts 43 Sam Weatherly Strikeouts 43 Sam Weatherly K/9 IP 17.1 Carson Spiers	5 6 6 7 7 25 5 10 7-12 11 14 1-24 T-19 7 7 7 7 T-19 T-23 T-14 17 18
Clemson Home Runs 98 Clemson Winning % 74.6 Clemson Walks 350 Clemson Slugging % .451 Seth Beer Home Runs 22 Seth Beer Home Runs 25 Seth Beer Walks 54 Chris Williams RBI 72 Chris Williams Home Runs 18 Chris Williams RBI/Game 1.14 2019 Clemson Home Runs 82 Clemson HR/Game 1.34 Clemson Double Plays 52 Sam Hall Stolen Bases 30 2020 Clemson Shutouts 4 Clemson Winning % 82.4 Sam Weatherly Strikeouts 43 Sam Weatherly Strikeouts 43 Sam Weatherly Saves 4 Bryar Hawkins Sacrifice Flies 3 2021 Kier Meredith HBP/Game 0.4	5 6 6 7 7 25 5 10 T-12 T-17 7 T-22 11 1 14 T-24 T-19 T-7 7 T-7 8 8 7 T-17 9 T-17 17 17 18 T-19 18 T-19
Clemson Home Runs 98 Clemson Winning % 74.6 Clemson Walks 350 Clemson Slugging % .451 Seth Beer Home Runs 22 Seth Beer Home Runs 25 Seth Beer Walks 54 Chris Williams RBI 72 Chris Williams RBI Fore 1.14 2019 Clemson Home Runs 82 Clemson Home Runs 82 Clemson Home Runs 83 Clemson Home Runs 82 Clemson Home Runs 82 Clemson Double Plays 52 Sam Hall Stolen Bases 30 2020 Clemson Shutouts 4 Clemson Winning % 82.4 Sam Weatherly H/9 IP 2.78 Sam Weatherly Strikeouts 43 Sam Weatherly K/9 IP 17.1 Carson Spiers	5 6 6 7 7 25 5 10 T-12 T-12 11 14 T-19 T-5 T-7 7 T-7 8 T-17 T-7 8 T-17 T-17 T-17 T-17 T-18 T-17 T-18 T-19 T-19 T-23 T-14 T-17 T-18 T-19 T-19 T-19 T-19 T-19 T-19 T-19 T-19
Clemson	5 6 6 7 7 25 5 10 T-12 T-12 11 14 T-22 T-17 7 T-29 T-17 7 T-19 8 T-17 T-19 T-19 T-19 T-19 T-19 T-19 T-19 T-19
Clemson Home Runs 98 Clemson Winning % 74.6 Clemson Walks 350 Clemson Slugging % .451 Seth Beer Home Runs 22 Seth Beer Home Runs 22 Seth Beer Walks 54 Chris Williams RBI 72 Chris Williams Home Runs 18 Chris Williams RBI/Game 1.14 2019 Clemson Home Runs 82 Clemson Howe Runs 52 Sam Hall Stolen Bases 30 2020 Clemson Shutouts 4 Clemson Winning % 82.4 Sam Weatherly Minning % 82.4 Sam Weatherly Strikeouts 43 Sam Weatherly Strikeouts 43 Sam Weatherly Strikeouts 43 Sam Weatherly Saves 4 Bryar Hawkins Sacrifice Flies 3 Car	5 6 6 7 7 25 5 10 T-12 T-12 11 14 T-24 T-5 T-9 T-17 T-19 T-23 T-14 T-17 18 T-19 2 T-3 T-4 T-19 T-19 T-3 T-4 T-19 T-19 T-3 T-19 T-19 T-19 T-19 T-19 T-19 T-19 T-19
Clemson Home Runs 98 Clemson Winning % 74.6 Clemson Walks 350 Clemson Slugging % .451 Seth Beer Home Runs 22 Seth Beer Home Runs 22 Seth Beer Walks 54 Chris Williams RBI 72 Chris Williams RBI Form 1.14 2019 Clemson Home Runs 82 Clemson Home Runs 82 Clemson Home Runs 82 Clemson Home Runs 82 Clemson Home Runs 30 2019 Clemson Home Runs 42 Clemson Double Plays 52 Sam Hall Stolen Bases 30 2020 Clemson Shutouts 4 Clemson Winning % 82.4 Sam Weatherly H/9 IP 2.78 Sam Weatherly K/9 IP 17.1 Carson Spiers <td>5 6 6 7 7 25 5 10 T-12 T-22 11 14 T-24 T-19 T-5 T-7 7 T-7 T-7 T-7 T-7 T-7 T-7 T-7 T-7 T</td>	5 6 6 7 7 25 5 10 T-12 T-22 11 14 T-24 T-19 T-5 T-7 7 T-7 T-7 T-7 T-7 T-7 T-7 T-7 T-7 T
Clemson Home Runs 98 Clemson Winning % 74.6 Clemson Walks 350 Clemson Slugging % .451 Seth Beer Home Runs 22 Seth Beer Home Runs 22 Seth Beer Walks 54 Chris Williams RBI 72 Chris Williams RBI Form 1.14 2019 Clemson Home Runs 82 Clemson Home Runs 82 Clemson Home Runs 82 Clemson Home Runs 82 Clemson Home Runs 30 2019 Clemson Home Runs 42 Clemson Double Plays 52 Sam Hall Stolen Bases 30 2020 Clemson Shutouts 4 Clemson Winning % 82.4 Sam Weatherly H/9 IP 2.78 Sam Weatherly K/9 IP 17.1 Carson Spiers <td>5 6 6 7 7 25 5 10 T-12 T-12 T-14 T-24 T-19 T-5 T-7 8 T-17 8 T-17 8 T-17 18 T-19 T-23 T-14 T-19 T-19 T-19 T-19 T-19 T-19 T-19 T-19</td>	5 6 6 7 7 25 5 10 T-12 T-12 T-14 T-24 T-19 T-5 T-7 8 T-17 8 T-17 8 T-17 18 T-19 T-23 T-14 T-19 T-19 T-19 T-19 T-19 T-19 T-19 T-19

@CLEMSONBASEBALL 2023 MEDIA GUIDE

Note: **Bold** denotes led the nation.

125

ACC TOURNAMENT RESULTS

Year	Site	W-L	Score	Opponen
1973	Chapel Hill, N.C.	W	10-6	Wake Fores
	Chapel Hill, N.C.	W	3-1	Virginia
	Chapel Hill, N.C.	L	4-8	NC State
	Chapel Hill, N.C.	L ⁽¹⁰	2-3	NC State
1974	Raleigh, N.C.	W	6-4	North Carolina
	Raleigh, N.C.	L	2-3	Virginia
	Raleigh, N.C.	W	9-6	Virginia
	Raleigh, N.C.	W	12-5	NC State
	Raleigh, N.C.	L	6-8	NC State
1975	Chapel Hill, N.C.	L	2-7	North Carolina
	Chapel Hill, N.C.	W	15-1	Wake Fores
	Chapel Hill, N.C.	W	7-6	North Carolina
1076	Chapel Hill, N.C.	L	2-3	NC State
1976	Clemson, S.C.	W	2-0	Wake Fores
	Clemson, S.C.	W	2-1	Maryland
1977	Clemson, S.C.	W	3-2	Maryland
19//	Clemson, S.C.	W	10-3	NC State
	Clemson, S.C.	L W	4-5 14-6	Wake Fores
	Clemson, S.C. Clemson, S.C.	L	9-22	Wake Fores
1978	Clemson, S.C.	W	12-1	NC State
1970	Clemson, S.C.	W	13-0	Duke
	Clemson, S.C.	w	7-2	Wake Fores
1980	Raleigh, N.C.	W	4-0	Wake Fores
1900	Raleigh, N.C.	W	9-4	Maryland
	Raleigh, N.C.	W	5-4	NC State
	Raleigh, N.C.	w	12-3	North Carolina
1981	Chapel Hill, N.C.	W ⁽¹⁾		Georgia Tech
1501	Chapel Hill, N.C.	Ľ	0-1	Duke
	Chapel Hill, N.C.	W ⁽¹⁾		Wake Fores
	Chapel Hill, N.C.	W	7-4	North Carolina
	Chapel Hill, N.C.	W	9-2	Duke
	Chapel Hill, N.C.	W	7-5	North Carolina
1982	Chapel Hill, N.C.	W	10-9	Duke
	Chapel Hill, N.C.	W	16-2	Georgia Tech
	Chapel Hill, N.C.	L	4-6	Virginia
	Chapel Hill, N.C.	L	0-3	North Carolina
1983	Chapel Hill, N.C.	W	12-5	Virginia
	Chapel Hill, N.C.	W	8-1	NC State
	Chapel Hill, N.C.	L	5-6	North Carolina
	Chapel Hill, N.C.	W	14-7	Duke
	Chapel Hill, N.C.	W	5-2	North Carolina
	Chapel Hill, N.C.	L	1-10	North Carolina
1984	Durham, N.C.	L	5-8	Duke
	Durham, N.C.	W	7-6	Virginia
	Durham, N.C.	W	12-1	Maryland
	Durham, N.C.	L	6-7	North Carolin
1985	Atlanta, Ga.		17-12	Maryland
	Atlanta, Ga.	W	3-2	North Carolin
	Atlanta, Ga.	L	9-12	Georgia Tech
	Atlanta, Ga.	W	10-8	Virginia
1000	Atlanta, Ga.	W(14	5-7	Georgia Tech
1986	Durham, N.C.	VV.		Wake Fores
	Durham, N.C.	W ⁽¹⁾	5-16	Georgia Tech
	Durham, N.C.	L	⁰⁾ 7-2 4-6	Maryland
1987	Durham, N.C.	W	11-4	NC State Wake Fores
1307	Greenville, S.C. Greenville, S.C.	W	9-4	North Carolina
	Greenville, S.C.	W	8-0	NC State
	Greenville, S.C.	L	1-7	Georgia Tech
	Greenville, S.C.	Ĺ	7-11	NC State
1988	Greenville, S.C.	W	9-1	Duke
	Greenville, S.C.	L	0-1	North Carolina
	Greenville, S.C.	W	9-0	Maryland
	Greenville, S.C.	W	5-4	North Carolina
	Greenville, S.C.	L	6-7	North Carolina
1989	Greenville, S.C.	W	8-0	Maryland
	Greenville, S.C.	W	9-3	Georgia Tech
	Greenville, S.C.	W	5-4	North Carolina
	Greenville, S.C.	W	9-2	NC State
	Greenville, S.C.	W	12-4	North Carolina
1990	Greenville, S.C.	W	13-3	Duke
	Greenville, S.C.	W	7-3	Virginia
	Greenville, S.C.	L	1-3	North Carolina
	Greenville, S.C.	L	5-6	NC State
	Greenville, S.C.	W	13-1	Maryland
1991			7-2	Wake Fores
1991	Greenville, S.C.	W		
1991	Greenville, S.C. Greenville, S.C.	W	6-5	-
1991	Greenville, S.C. Greenville, S.C. Greenville, S.C.	W W ⁽¹⁾	1) 7-4	Virginia
	Greenville, S.C. Greenville, S.C. Greenville, S.C. Greenville, S.C.	W W ⁽¹⁾	7-4 24-8	Virginia Georgia Tecl
	Greenville, S.C. Greenville, S.C. Greenville, S.C. Greenville, S.C. Greenville, S.C.	W(1: W(1: W(1:	7-4 24-8 0 3-2	Virginia Georgia Tecl Virginia
	Greenville, S.C. Greenville, S.C. Greenville, S.C. Greenville, S.C. Greenville, S.C. Greenville, S.C.	W(1: W(1: W(1: W(1: W	7-4 24-8 0) 3-2 5-2	Virginia Georgia Tecl Virginia Florida State
	Greenville, S.C. Greenville, S.C. Greenville, S.C. Greenville, S.C. Greenville, S.C. Greenville, S.C. Greenville, S.C.	W(1: W(1: W(1: W(1: L	7-4 24-8 0) 3-2 5-2 1-11	Virginia Georgia Tecl Virginia Florida State NC State
	Greenville, S.C.	W(1: W(1: W(1: W(1: W	7-4 24-8 0) 3-2 5-2 1-11 5-4	Virginia Georgia Tecl Virginia Florida State NC State Georgia Tecl
	Greenville, S.C.	W W(1) W W U W U W U W W W W W	7-4 24-8 0 3-2 5-2 1-11 5-4 11-0	Georgia Tech Virginia Georgia Tech Virginia Florida State NC State Georgia Tech Florida State
1991	Greenville, S.C.	W W(1: W W U U U U U U U U U U U U U U U U U U	7-4 24-8 0) 3-2 5-2 1-11 5-4 11-0 3-7	Virginia Georgia Tech Virginia Florida State NC State Georgia Tech Florida State NC State
	Greenville, S.C.	W W(1:) W W U(1:) W U(1:) W U(1:) W U(1:) W U(1:) W U(1:)	7-4 24-8 0) 3-2 5-2 1-11 5-4 11-0 3-7 4-2	Virginia Georgia Tech Virginia Florida State NC State Georgia Tech Florida State NC State
1992	Greenville, S.C.	W W(1: W W U U U U U U U U U U U U U U U U U U	7-4 24-8 0) 3-2 5-2 1-11 5-4 11-0 3-7	Virginia Georgia Tecl Virginia Florida State NC State Georgia Tecl Florida State NC State

Greenville, S.C. W 9-8 Georgia Tech
Greenville, S.C. L 5-7 Florida State
Greenville, S.C. W 11-7 NC State
1994 Greenville, S.C. W 7-1 Maryland Greenville, S.C. W 17-5 NC State Greenville, S.C. W 9-6 Georgia Tech Greenville, S.C. L 4-10 Florida State Greenville, S.C. W 4-1 Florida State
Greenville, S.C. W 17-5 NC State Greenville, S.C. W 9-6 Georgia Tech Greenville, S.C. L 4-10 Florida State Greenville, S.C. W 4-1 Florida State
Greenville, S.C. W 9-6 Georgia Tech Greenville, S.C. L 4-10 Florida State Greenville, S.C. W 4-1 Florida State
Greenville, S.C. L 4-10 Florida State Greenville, S.C. W 4-1 Florida State
Greenville, S.C. W 4-1 Florida State
1995 Groonville S.C. W. 10.0 Manuford
Greenville, S.C. W 6-4 North Carolina
Greenville, S.C. W 11-0 Florida State
Greenville, S.C. W 16-7 NC State
Greenville, S.C. L 2-12 Florida State
Greenville, S.C. L 2-8 Florida State
1996 Chapel Hill, N.C. W 6-1 Duke
Chapel Hill, N.C. W 6-1 Georgia Tech
Durham, NC L 2-4 Virginia
Durham, NC L 1-2 Florida State
1997 St. Petersburg, Fla. W 8-6 Wake Forest
St. Petersburg, Fla. W 7-4 Georgia Tech
St. Petersburg, Fla. L 4-8 Florida State
St. Petersburg, Fla. W(10) 11-6 NC State
St. Petersburg, Fla. L 0-10 Florida State
1998 Durham, N.C. L 1-4 North Carolina
Durham, N.C. L 6-10 Georgia Tech
1999 Durham, N.C. W 7-6 NC State
Durham, N.C. L 3-6 Wake Forest
Durham, N.C. W 7-6 Maryland
Durham, N.C. W 8-7 Florida State
Durham, N.C. L 5-9 Wake Forest
2000 Fort Mill, S.C. W 9-5 Virginia
Fort Mill, S.C. W 8-4 Florida State
Fort Mill, S.C. L 8-9 Georgia Tech
Fort Mill, S.C. W 12-5 Virginia
Fort Mill, S.C. L 4-8 Georgia Tech
2001 Fort Mill, S.C. L 3-7 Virginia
Fort Mill, S.C. W 7-6 North Carolina
Fort Mill, S.C. L 4-5 Florida State
2002 St. Petersburg, Fla. W 10-0 Georgia Tech
St. Petersburg, Fla. L 4-9 Florida State
St. Petersburg, Fla. W 5-3 NC State
St. Petersburg, Fla. W 8-6 Wake Forest
St. Petersburg, Fla. L 1-4 Florida State
2003 Salem, Va. L 2-10 North Carolina
Salem, Va. L 4-7 Duke
2004 Salem, Va. W 7-6 North Carolina
Salem, Va. L(13) 7-11 Georgia Tech

	R	FCORE	S RA S	ITF S	& OPPONENT
	1//	LOUND	ט וע טי	Ш	× OI I UNENI
Site	Years	W-L	Runs	Titles	Team
Atlanta, Ga.	1	3-2	44-41	0	Boston College
Clemson, S.C.	3	8-2	76-42	2	Duke
Chapel Hill, N.C.	5	17-9	168-111	1	Florida State
Charlotte, N.C.	2	1-3	29-47	0	Georgia Tech
Durham, N.C.	12	18-20	221-211	1	Louisville
Fort Mill, S.C.	2	4-4	55-49	0	Maryland
Greensboro, N.C.	3	4-5	45-48	0	Miami (Fla.)
Greenville, S.C.	9	35-12	349-196	4	NC State
Jacksonville, Fla.	4	9-6	89-73	1	North Carolina
Louisville, Ky.	1	0-2	5-16	0	Notre Dame
Raleigh, N.C.	2	7-2	65-37	1	Virginia
St. Petersburg, Fla.	2	6-4	58-56	0	Virginia Tech
Salem, Va.	2	2-4	37-41	0	Wake Forest
Totals	48	114-75	1241-968	10	Totals

Team	W-L	Runs
Boston College	0-1	5-7
Duke	9-5	99-60
Florida State	10-13	120-125
Georgia Tech	17-11	219-168
Louisville	3-1	29-21
Maryland	12-0	104-30
Miami (Fla.)	4-2	25-22
NC State	18-12	221-160
North Carolina	16-14	150-156
Notre Dame	1-0	21-4
Virginia	11-9	109-101
Virginia Tech	0-2	14-27
Wake Forest	13-5	125-87
Totals	114-75	1241-968

	Salem, Va.	W	12-1	NC State
	Salem, Va.	L	5-6	North Carolina
2005	Jacksonville, Fla.	L	1-8	Virginia
	Jacksonville, Fla.	W	9-1	Miami (Fla.)
	Jacksonville, Fla.	W	5-4	NC State
	Jacksonville, Fla.	L	4-5	Virginia
2006	Jacksonville, Fla.	W ⁽⁷⁾	13-1	Wake Forest
	Jacksonville, Fla.	W	3-2	Georgia Tech
	Jacksonville, Fla.	L(10	7-8	Georgia Tech
	Jacksonville, Fla.	W	16-11	Georgia Tech
	Jacksonville, Fla.	W	8-4	NC State
2007	Jacksonville, Fla.	W ⁽¹³⁾	3) 5-4	Miami (Fla.)
	Jacksonville, Fla.	L	2-3	Wake Forest
	Jacksonville, Fla.	W	5-1	Florida State
2008	Jacksonville, Fla.	L	1-7	Miami (Fla.)
	Jacksonville, Fla.	L ⁽⁷⁾	0-10	NC State
	Jacksonville, Fla.	W	10-4	Georgia Tech
2009	Durham, N.C.	L	5-6	Virginia
	Durham, N.C.	L	4-10	Duke
	Durham, N.C.	W ⁽¹⁾	1) 4-3	North Carolina
2010	Greensboro, N.C.	L	8-13	NC State
	Greensboro, N.C.	L	8-9	Virginia Tech
	Greensboro, N.C.	W	9-3	Georgia Tech
2011	Durham, N.C.	W	9-0	Georgia Tech
	Durham, N.C.	L	3-6	Florida State
	Durham, N.C.	W	6-3	NC State
2012	Greensboro, N.C.	L	2-3	Virginia
	Greensboro, N.C.	W	9-7	Florida State

Noto.	Championship-	alina	hing win	o in hold
Totals		114	-75 (.603)	48 Tourneys
	Charlotte, N.C.	L	6-18	Virginia Tech
2022	Charlotte, N.C.	L	2-9	North Carolina
	Charlotte, N.C.	W	11-5	Georgia Tech
2021	Charlotte, N.C.	L	10-15	Louisville
	Durham, N.C.	W	7-1	Louisville
2019	Durham, N.C.	L(1	5-7	Boston College
	Durham, N.C.	L	4-5	Florida State
	Durham, N.C.	W	7-1	Miami (Fla.)
2018	Durham, N.C.	W ⁽⁷	1 21-4	Notre Dame
	Louisville, Ky.	L	2-10	Virginia
2017	Louisville, Ky.	L	3-6	Duke
	Durham, N.C.	W	18-13	Florida State
	Durham, N.C.	W	5-4	Wake Forest
	Durham, N.C.	W	5-3	Louisville
2016	Durham, N.C.	W	5-4	Virginia
	Durham, N.C.	L	3-6	North Carolina
	Durham, N.C.	W	7-2	Louisville
2015	Durham, N.C.	L	1-3	Florida State
	Greensboro, N.C.	L	0-3	Georgia Tech
	Greensboro, N.C.	W	3-2	Miami (Fla.)
2014		W	5-3	Duke
	Durham, N.C.	L	0-7	Miami (Fla.)
	Durham, N.C.	[(14		North Carolina
2013	Durham, N.C.	ī	3-6	NC State
	Greensboro, N.C.	L	1-5	Georgia Tech



NCAA TOURNAMENT RESULTS

Year	Site	W-L	Score	Opponent
1947	Charlotte, N.C.	L	2-8	Alabama
	Charlotte, N.C.	W	8-3	Auburn
	Charlotte, N.C.	W	1-0	Alabama
	Charlotte, N.C.	W	4-1 3-7	Alabama
1950	New Haven, Conn. Kannapolis, N.C.	L	1-6	Yale Alabama
1500	Kannapolis, N.C.	Ĺ	2-4	Kentucky
1958	Gastonia, N.C.	L	6-8	Florida
	Gastonia, N.C.	W	4-2	George Washington
	Gastonia, N.C.	W ⁽¹		Florida State
	Gastonia, N.C. Gastonia, N.C.	W	15-14 3-1	Florida Florida
1	Omaha, Neb.	W	3-1	Arizona
	* Omaha, Neb.	L	4-17	Holy Cross
	* Omaha, Neb.	L	3-5	Western Michigan
1959	,	W	9-6	Georgia Tech
	Gastonia, N.C.	W	24-2	Florida State
,	Gastonia, N.C. Omaha, Neb.	W L(12	5-0 2-3	Florida State Arizona
	* Omaha, Neb.	w	7-1	Colorado State
	Omaha, Neb.	L	0-7	Penn State
1967	Gastonia, N.C.	L	3-5	Florida State
	Gastonia, N.C.	W	5-0	West Virginia
	Gastonia, N.C.	W	6-4	Florida State
	Gastonia, N.C. Gastonia, N.C.	W L(13	3-2 5-6	Auburn Auburn
1975	Ypsilanti, Mich.	L	3-5	Eastern Michigan
1570	Ypsilanti, Mich.	Ĺ	4-5	Penn State
1976		W	13-2	Furman
	Columbia, S.C.	W	10-4	South Carolina
	Columbia, S.C.	W	6-2	Furman
	Omaha, Neb.	W L ⁽¹⁰	9-4	Auburn
	* Omaha, Neb. * Omaha, Neb.	L	9 2-3 6-10	Eastern Michigan Arizona
	Coral Gables, Fla.	W	8-7	Ole Miss
13,,,	Coral Gables, Fla.	W	7-2	Miami (Fla.)
	Coral Gables, Fla.	L	3-10	Miami (Fla.)
	Coral Gables, Fla.	W	10-9	Miami (Fla.)
	Omaha, Neb.	L	7-10	Arizona State
	Omaha, Neb.	W	13-4	Temple
1978	Coral Gables, Fla.	L W	0-1 8-5	Cal State LA Miami (Fla.)
1370	Coral Gables, Fla.	L	3-9	Marshall
	Coral Gables, Fla.	L	5-7	Miami (Fla.)
1979	Coral Gables, Fla.	W	8-4	Georgia Southern
	Coral Gables, Fla.	L	1-2	Miami (Fla.)
	Coral Gables, Fla.	W	2-0	Georgia Southern
1980	Coral Gables, Fla. Clemson, S.C.	L W	1-4 22-4	Miami (Fla.) East Tennessee State
1900	Clemson, S.C.	W	6-2	South Carolina
	Clemson, S.C.	W	17-12	South Carolina
1	* Omaha, Neb.	L	5-13	Miami (Fla.)
	* Omaha, Neb.	L	4-6	California
1981		L	2-7	Wichita State
1007	Clemson, S.C.	L W	1-2	East Tennessee State
1987	Huntsville, Ala. Huntsville, Ala.	W	8-0 6-3	West Virginia Seton Hall
	Huntsville, Ala.	L	5-6	Arkansas
	Huntsville, Ala.	W	6-3	Auburn
	Huntsville, Ala.	L	2-4	Arkansas
1988	New Britain, Conn.	W ⁽¹		Fordham
	New Britain, Conn.	L	1-6	Rutgers
	New Britain, Conn. New Britain, Conn.	W L	11-1 7-8	St. John's Kentucky
1989	Tallahassee, Fla.	W	6-2	Stetson
	Tallahassee, Fla.	L	7-14	Auburn
	Tallahassee, Fla.	W	13-5	Stetson
	Tallahassee, Fla.	W	11-1	Auburn
1000	Tallahassee, Fla.	_L	1-8	Florida State
1990	Austin, Texas Austin, Texas	L W	6-9 8-5	Creighton UT Arlington
	Austin, Texas	L	3-4	Creighton
1991	Orono, Maine	W	13-5	Princeton
	Orono, Maine	W	8-3	Villanova
	Orono, Maine	W	10-9	Mississippi State
	Orono, Maine	W	13-5	Maine
	Omaha, Neb. Omaha, Neb.	L L	4-8 11-12	Creighton Long Beach State
1992	Starkville, Miss.	W	8-4	Yale
	Starkville, Miss.	Ĺ	5-6	UCLA
	Starkville, Miss.	L	6-7	Oklahoma
1993	Knoxville, Tenn.	W	7-3	Rutgers
	Knoxville, Tenn.	W	10-3	Fresno State
	Knoxville, Tenn.	L	4-11 1-9	Fresno State Kansas
1994	Knoxville, Tenn. Clemson, S.C.	W	5-1	The Citadel
_55-7	Clemson, S.C.	L	1-8	Notre Dame
	Clemson, S.C.	W	6-1	Old Dominion



Clemson, S.C.	L	5-11	Auburn
1995 Clemson, S.C.	W	8-4	Navy
Clemson, S.C.	W	11-5	Jacksonville
Clemson, S.C.	W	9-5	Winthrop
Clemson, S.C.	W	7-4	Alabama
* Omaha, Neb.	L	1-3	Tennessee
* Omaha, Neb.	L	3-8	Stanford
1996 Clemson, S.C.	W	9-1	Charleston Southern
Clemson, S.C.	W	5-1	Old Dominion
Clemson, S.C.	W	6-3	West Virginia
Clemson, S.C.	W	12-5	Tennessee
* Omaha, Neb.	L	3-7	Miami (Fla.)
* Omaha, Neb.	W ⁽¹	0) 8-5	Oklahoma State
* Omaha, Neb.	W	14-13	Alabama
* Omaha, Neb.	L	5-14	Miami (Fla.)
1997 Lubbock, Texas	W	13-9	Nevada
Lubbock, Texas	L	6-10	Rice
Lubbock, Texas	L	7-12	Texas State
1998 Clemson, S.C.	W	12-3	The Citadel
Clemson, S.C.	L(16	1-2	South Alabama
Clemson, S.C.	L	5-8	Southern California
1999 Fayetteville, Ark.	L	5-23	Missouri State
Fayetteville, Ark.	W	17-3	Delaware
Fayetteville, Ark.	W	12-4	Arkansas
Fayetteville, Ark.	W	8-7	Missouri State
Fayetteville, Ark.	W	7-5	Missouri State
College Station, Texas	L	3-20	Texas A&M
College Station, Texas	W	10-3	Texas A&M
College Station, Texas	L	4-5	Texas A&M
2000 Clemson, S.C.	W	4-0	Middle Tennessee
Clemson, S.C.	W	9-3	Illinois
Clemson, S.C.	W	21-3	Middle Tennessee
Clemson, S.C.	W	11-4	Mississippi State
Clemson, S.C.	W	9-4	Mississippi State
* Omaha, Neb.	W	10-6	San Jose State
* Omaha, Neb.	L	4-10	Stanford
* Omaha, Neb.	L	4-5	Louisiana
2001 Clemson, S.C.	W	4-1	William & Mary
Clemson, S.C.	W	24-4	Seton Hall
Clemson, S.C.	W	8-2	Seton Hall
Coral Gables, Fla.	L	8-10	Miami (Fla.)
Coral Gables, Fla.	L	6-14	Miami (Fla.)

2002	Clemson, S.C.	W	15-1	Georgia Southern
	Clemson, S.C.	W	4-2	East Carolina
	Clemson, S.C.	W	21-1	East Carolina
	Clemson, S.C.	L	6-9	Arkansas
	Clemson, S.C.	W	8-7	Arkansas
	Clemson, S.C.	W	7-4	Arkansas
,	Omaha, Neb.	W	11-10	Nebraska
,	Omaha, Neb.	W	9-7	Georgia Tech
,	Omaha, Neb.	L	4-12	South Carolina
,	Omaha, Neb.	L	2-10	South Carolina
2003	Auburn, Ala.	L	8-10	Ohio State
	Auburn, Ala.	W	10) 7-6	Princeton
	Auburn, Ala.	L	0-15	Auburn
2004	Athens, Ga.	W	10-6	Birmingham-Southern
	Athens, Ga.	L	3-6	Georgia
	Athens, Ga.	W	5-4	Birmingham-Southern
	Athens, Ga.	W	10-9	Georgia
	Athens, Ga.	L ⁽¹	0) 6-7	Georgia
2005	Clemson, S.C.	W	12-2	North Carolina A&T
	Clemson, S.C.	W	6-0	College of Charleston
	Clemson, S.C.	W	8-3	Oral Roberts
	Waco, Texas	W	4-2	Baylor
	Waco, Texas	L	1-7	Baylor
	Waco, Texas	L	1-6	Baylor
2006	Clemson, S.C.	W	3-0	UNC Asheville
	Clemson, S.C.	W	13-3	Elon
	Clemson, S.C.	W	8-6	Mississippi State
	Clemson, S.C.	W	11-8	Oral Roberts
	Clemson, S.C.	W	6-5	Oral Roberts
	Omaha, Neb.	W	8-4	Georgia Tech
	Omaha, Neb.	L	0-2	North Carolina
	Omaha, Neb.	L	6-7	Cal State Fullerton
2007	, ,	W	3-2	St. John's
	Myrtle Beach, S.C.	W	11-8	Coastal Carolina
	Myrtle Beach, S.C.	W	15-3	Coastal Carolina
	Starkville, Miss.	L	6-8	Mississippi State
	Starkville, Miss.	L	5-8	Mississippi State
2009	Clemson, S.C.	W	5-4	Tennessee Tech
	Clemson, S.C.	L	2-3	Oklahoma State
	Clemson, S.C.	W	10-0	Tennessee Tech
	Clemson, S.C.	W	15-1	Oklahoma State
	Clemson, S.C.	W	6-5	Oklahoma State

NCAA TOURNAMENT RECORDS

	APPEARANCES	
Rk	Team	App.
1.	Texas	61
2.	Florida State	59
3.	Miami (Fla.)	48
4.	Oklahoma State	47
5.	Clemson	44
6.	Arizona State	41
7.	Cal State Fullerton	40
8.	Oklahoma	38
9.	Arizona	37
	Florida	37
	Mississippi State	37
	Southern California	37
	St. John's	37
	Stanford	37

COL	LEGE WORLD SERIES APPEARA	NCES
Rk	Team	App.
1.	Texas	38
2.	Miami (Fla.)	25
3.	Florida State	23
4.	Arizona State	22
5.	Southern California	21
6.	Oklahoma State	20
7.	Arizona	18
	Cal State Fullerton	18
	LSU	18
	Stanford	18
11.	Clemson	12
	Florida	12
	Mississippi State	12
14.	Arkansas	11
	North Carolina	11
	Oklahoma	11
	South Carolina	11
18.	Northern Colorado	10

	Tempe, Ariz.	L	4-7	Arizona State
	Tempe, Ariz.	L	2-8	Arizona State
2010	Auburn, Ala.	W	10-1	Southern Mississipp
	Auburn, Ala.	W	5-2	Auburr
	Auburn, Ala.	L	10-11	Auburr
	Auburn, Ala.	W	13-7	Auburn
	Clemson, S.C.	L	4-5	Alabama
	Clemson, S.C.	W	19-5	Alabama
	Clemson, S.C.	W	8-6	Alabama
	Omaha, Neb.	W	6-3	Arizona State
	Omaha, Neb.	W	6-4	Oklahoma
	Omaha, Neb.	L	1-5	South Carolina
	Omaha, Neb.	L	3-4	South Carolina
2011	Clemson, S.C.	W	11-1	Sacred Hear
	Clemson, S.C.	W	12-7	Coastal Carolina
	Clemson, S.C.	L	6-7	UConr
	Clemson, S.C.	L	1-14	UConr
2012	Columbia, S.C.	W	11-3	Coastal Carolina
	Columbia, S.C.	L ⁽¹		South Carolina
	Columbia, S.C.	W	5-3	Coastal Carolina
	Columbia, S.C.	L	3-4	South Carolina
2013	Columbia, S.C.	L	3-8	Liberty
	Columbia, S.C.	W	10-2	Saint Louis
	Columbia, S.C.	L	1-3	Liberty
2014	Nashville, Tenn.	L	1-18	Oregor
	Nashville, Tenn.	L	4-6	Xavie
2015	Fullerton, Calif.	L	4-7	Arizona State
	Fullerton, Calif.	L	8-10	Pepperdine
2016	Clemson, S.C.	W		Western Carolina
	Clemson, S.C.	L	2-12	Oklahoma State
	Clemson, S.C.	W	15-3	Western Carolina
	Clemson, S.C.	L	2-9	Oklahoma State
2017	Clemson, S.C.	W	5-4	UNC Greensbor
	Clemson, S.C.	L	4-9	Vanderbil
	Clemson, S.C.	W	6-3	UNC Greensbor
	Clemson, S.C.	W	6-0	Vanderbil
	Clemson, S.C.	L	0-8	Vanderbil
2018	Clemson, S.C.	W		Morehead State
	Clemson, S.C.	L	3-4	Vanderbil
	Clemson, S.C.	W	9-8	St. John's
	Clemson, S.C.	L	6-19	Vanderbil
2019	Oxford, Miss.	W	8-4	Illinois
	Oxford, Miss.	L	1-6	Ole Miss
	Oxford, Miss.	L	2-9	Jacksonville State 3 44 Tourneys
Totals			1-95 (.560	

WEEKLY RANKINGS

1	987	
Date	BA	CB
Pre		
2-16	14	
2-23	13	
3-2	13	
3-9	13	20
3-16	10	8
3-23	10	7
3-30	8	8
4-6	8	10
4-13	9	6
4-20	9	7
4-27	11	12
5-4	9	11
5-11	9	9

0 20	10	10
Final	10	10
19	988	
Date	BA	CB
Pre		
2-21		
3-1		
2-21 3-1 3-8 3-15 3-22	23	17
3-15	19	9
3-22	20	17
3-29	20	20
3-29 4-5 4-12	16	17
4-12	12	13
4-19	12	10
4-26	11	7
5-3	11	6 7
5-10	10	7
5-17	14	13
5-24	14	8

5-18 10 13

J-17	1-7	10
5-24 Final	14	8
Final	15	21
19	989	
Date	BA	CB
Pre	13	15
2-13	14	16
2-20	13	16
2-27	15	21
3-6	13	19
3-13	14	14
3-20	13	14
3-27	14	14
4-3	11	10
4-10	8	7
4-17	12	9
4-24	16	15
5-1	18	
5-8	18	24
2-13 2-20 2-27 3-6 3-13 3-20 3-27 4-3 4-10 4-17 4-24 5-1 5-8 5-15 5-22	25 19 14	10 7 9 15 24 16 14
5-22	19	16
Final	14	14

Final	14	14
19	990	
Date	BA	СВ
Pre	20	20
2-13	20	18
2-20	20	18
2-13 2-20 2-27 3-6 3-13 3-20 3-27	18	16
3-6	18	16
3-13	18	14
3-20	17	12
3-27	25	19
4-3 4-10		
4-10		
4-17		
4-24		
5-1	22	18
5-8		23
5-15		23
5-22		
5-29		
Final		
19	991	

Date BA CB

 2-26
 -- 22

 3-5
 18
 22

 3-12
 16
 23

 3-19
 15
 14

--- 22 --- 22

Pre

2-12 2-19

3-26 4-2 4-9 4-16 4-23 4-30 5-6 5-13 5-20 5-27 Final	14 13 11 11 6 5 5 4 4 4	16 13 10 11 8 6 5 5 4 3
4-2	13	13
4-9	11	10
4-16	11	11
4-23	6	8
4-30	5	6
5-6	5	5
5-13	4	5
5-20	4	4
5-27	4	3
Final	4	8
		8
19	992	
19	992	
19	992	
19	992	
19	992	
19	992	
19	992	
19	992	
19	992	
19	992	
19	992	
		24 24 22 18 9 6 7 4 3 2

4-14				i iiiai	
4-21	3	2			
4-28	4	3			1
5-5	4	2 3 4 3 6 10		Date	
5-12	4	3		Pre 2-10	
5-19	5	6		2-10	
4-21 4-28 5-5 5-12 5-19 5-26	4 4 5 7	10		2-17	
Final	7	10		2-17 2-24 3-3 3-10 3-17 3-24 3-31 4-7 4-14 4-21 4-28 5-5 5-12 5-19 5-26 Final	Π
				3-3	
	199	3		3-10	
Date	BA	CB	USA	3-17	Π
Pre	19	21	20	3-24	
2-8	20	21	20	3-31	
2-22	22 20 24		22	4-7	Π
3-1	20	25	22	4-14	
3-8	24		18	4-21	
3-15	24		16	4-28	
3-22			19	5-5	
3-29			22	5-12	
4-5			18	5-19	
4-12			16	5-26	
4-19			17	Final	
4-26			22		
5-3			19		1
5-10	22		15	Date	
2-8 2-22 3-1 3-8 3-15 3-22 3-29 4-5 4-12 4-19 6-5-3 5-10 5-17 5-24	22 16	25	20 22 22 18 16 19 22 18 16 17 22 19 15 12	Pre	
	16	22	11	2-9	
Final	17	17	1.0	2.16	

Final	17	17	16
	199	4	
Date	ВА	СВ	USA
2-14		25	NP
2-21		17	NP
2-14 2-21 2-28 3-7 3-14 3-21 3-28 4-4 4-11 4-18 4-25 5-2 5-9 5-16 5-23		22	NP
3-7		15	NP
3-14		7	NP
3-21			NP
3-28	15	14	7
4-4	13	12	7
4-11	8	7	5
4-18	8	6 4	4
4-25	9		5
5-2	6	1	2
5-9	3	1	1
5-16	1	1	1
5-23	8 9 6 3 1 1	1 1 1 1 9	1
5-31	4	9	NP 7 7 7 5 4 5 2 1 1 1 NP 9
Final	4	9	9
		_	

5-31	4	9	NP
Final	4	9	9
		_	
	199	-	
Date	BA	СВ	USA
Pre	5	4	5
2-13	5 9	4	5
2-20		8	7
2-27	8	8	7
3-6	6	6	4
3-13	4	5	4
3-20	2	2	2
3-27	1	1	1
4-3	3	3	4
4-10	2	2	3
4-17	2	8 6 5 2 1 3 2 2 4	2
4-24	5	4	6
Pre 2-13 2-20 2-27 3-6 3-13 3-20 3-27 4-3 4-10 4-17 4-24 5-1 5-8	6 4 2 1 3 2 2 5 3 3	4	5 7 7 4 4 2 1 4 3 2 6 3 3 5
5-8	3	4	3
5-15	5	7	5

5-22 5-29 Final	4 4 8	5 4 8	6 5 8
5-29	4	4	5
Final	8	8	8
	199		
Date	BA	CB	USA
Pre	7	21	8
2-13	7	21	NP
2-20	11	22	19
2-27	10	18	15
3-5	5	9	8
3-12	5	5	6
3-19	6	10	9
3-26	7	9	7
4-2	9	9	8
4-9	9	9	7
4-16	4	8	4
4-23	7	12	8
4-30	11	16	9
5-7	6	10	8
5-14	5	8	5
5-21	8	10	9
Pre 2-13 2-20 2-27 3-5 3-12 3-19 4-16 4-23 4-30 5-7 5-14 5-21 5-27 Final	BA 7 7 11 10 5 6 7 9 9 4 7 11 6 5 8 5 5	21 22 18 9 5 10 9 9 9 8 12 16 10 8 10 7	8 NP 19 15 8 6 9 7 7 4 8 9 8 9 8 9 NP 19 19 19 19 19 19 19 19 19 19 19 19 19
Final	5	4	4
	199	7	

	199	7	
Date	BA	СВ	USA
Pre	22	17	18
2-10 2-17	22	17	NP
2-17	22	17	13
2-24	19	10	11
3-3 3-10	21	12	13
3-10	13	12	12
3-17 3-24	11	10	10
3-24	16	15	13
3-31	17	18	13
4-7		25	15 17
4-14			17
4-21			22
4-28			23
5-5			21
5-12			20
5-19		25	22
5-26			NP
Final			24
	100	.0	

	100		
	199	_	
Date	BA	CB	USA
Pre		16	22
2-9	23	16	NP
2-16	23	16	16
2-23	23 23 21	14	13
3-2	16	10	10
3-9	12	5	7
Pre 2-9 2-16 2-23 3-2 3-9 3-16 3-23 4-6 4-13 4-20 4-27 5-4 5-11 5-18	16 12 10 8 7 7 9 8	5 5 4 5 5 8 7 7	222 NPP 166 133 100 77 66 44 43 33 55 99 144 NP
3-23	8	4	4
3-30	7	5	4
4-6	7	5	3
4-13	9	8	7
4-20	8	7	4
4-27		7	3
5-4	8	10	5
5-11	13	18 18	9
5-18	18	18	14
5-25	21	23	NP
Final	21	23	19
	199	9	
Date	ВΛ	CB	IISA

	199	9	
Date	BA	СВ	USA
Pre	14	20	16
2-8	14	22	NP
2-15	11	20	13
2-22	12	20	14
3-1	19		22
3-1 3-8			
3-15			
3-22			
3-29			
4-5			
4-12			
4-19			
4-26		23	
5-3		23	
5-10		19	
5-17		19	
5-24	24	16	
5-31	17	12	NP
6-7	17	13	NP
Final	17	13	14

	200	0	
Date	BA	СВ	
Pre	24	11	15
2-7	19	NP	NP
2-14	19	11	18
2-21	17	NP 11 9 8	13
2-28	15	8	12
3-6	16	8	10
3-13	10	4	7
3-20	7	1	5
3-27	4	1	4
4-3	9	8	7
4-10	7	6	6
4-17	9	7	6
4-24	7	7	5
5-1	8	9	8
5-8	6	8	6
5-15	7	6	7
5-22	9	8	8
5-29	7	5	NP
Pre 2-7 2-14 2-21 2-28 3-6 3-13 3-20 4-10 4-17 4-24 5-1 5-8 5-15 5-22 5-29 6-5 Final	24 19 17 15 16 10 7 4 9 7 7 8 6 7 7 9	4 1 1 8 6 7 7 9 8 6 8 5 3	15 NP 18 13 12 10 7 5 4 7 6 6 5 8 8 6 7 8 NP NP NP NP NP NP NP NP NP NP
Final	7	6	5

	200)1	
Date	BA	СВ	USA
Pre 2-5 2-12 2-19 2-26 3-5 3-12 3-19 3-26 4-2 4-9 4-16 4-23 4-30 5-7 5-14 5-21	10	5	5 NP 8
2-5	10	5 5	NP
2-12	13		8
2-19	14	10	10
2-26	14	13	13
3-5	14	13	15
3-12	14	10	14
3-19	14	10	11
3-26	13	14	12
4-2	11	8	14 11 12 12 18 18
4-9	17 12 12	17	18
4-16	12	13	18
4-23	12	12	15
4-30	17	14	16
5-7	17	13	16
5-14	15	13	17
5-21	19	14	20
5-28	17	12	17 20 NP NP
6-4	17	13	NP
Final	17	13	14

	200)2	
Date		СВ	USA
Pre	2	6	5
2-11	2	4	4
2-18	3	4	4
2-25	2	3	3
3-4	2	3	3
3-11	2	2	2
3-18	2	2	2
3-25	2	1	1
4-1	1	1	1
4-8	1	1	1
4-15	1	1	1
4-22	1	1	1
4-29	1	1	1
5-6	1	1	1
5-13	1	1	1
5-20	6	6	5
5-27	5	7	4
Pre 2-11 2-18 2-25 3-4 3-11 3-25 4-1 4-22 5-6 5-13 5-20 6-3 6-10	5	5	NP
6-10	BA 2 2 3 3 2 2 2 2 2 2 1 1 1 1 1 1 1 6 6 5 5 4 4 3 3	6 4 4 4 3 3 3 2 2 2 1 1 1 1 1 1 1 1 1 1 6 6 7 7 5 4 4 3 3 3	USA 5 4 4 4 3 3 3 3 2 2 2 1 1 1 1 1 1 1 1 1 1 1 1 1
Final	3	3	3

0-10	4	4	INF
Final	3	3	3
	200	3	
Date	BA	СВ	USA
Pre	19	18	
2-3	NP	18	
2-10	19	18	
2-17	18	17	
2-24	19	19	18
3-3	19	19	
3-10	19	19	
3-17	17	14	
3-24	14	10	
3-31	20	15	17
4-7	18	13	
4-14	19	15	
4-21		23	
4-28	20	16	
5-5	20	15	14
2-3 2-10 2-17 2-24 3-3 3-10 3-17 3-24 3-31 4-7 4-14 4-21 4-28 5-5 5-12 5-19			19
5-19	24	21	17
5-26			21

Final			
	200)4	
Date	BA	СВ	USA
Pre	11	17	13
2-9	11	17	14
2-16	11	17	14
2-23	11	17	11
3-1	18		25
3-8	25		
3-15			
3-22			
3-29			
4-5		23	
4-12			
4-19		17	
4-26	22	11	25
5-3		13	
5-10		20	
5-17			
5-24		22	
5-31		22	
6-7			NP
2-9 2-16 2-23 3-1 3-8 3-15 3-22 3-29 4-5 4-12 4-19 4-26 5-3 5-10 5-17 5-24 5-31 6-7 6-14			NP
Final			

	200	5	
Date	BA	СВ	USA
Pre		21	23
2-7 2-14		21	23
2-14		21	24
2-21			
2-28		24	
3-7			
3-14			
3-21			
3-28			
4-4			
4-11			
4-18			
4-25			
5-2			
5-9			
5-16		24	
5-23	20	12	19
5-30	15	12	19
6-7	13	12	NP
6-14	14	13	NP
Final	14	13	16

2006			
Date	ВА	СВ	USA
Pre	2	6	3
2-6	1	5	NP
2-13	1	5	NP
2-20	1	2	NP
2-27	1	1	3
3-6	2	3	3
3-13	2	4	3
3-20	10	13	11
3-27	9	9	9
4-3	7	8	7
4-10	5	7	6
4-17	6	9	9
4-24	9	12	11
5-1	8	9	9
5-8	7	9	7
5-15	4	5	3
5-22	3	3	2
5-29	3	3	2
Pre 2-6 2-13 2-20 2-27 3-6 3-13 3-20 3-27 4-3 4-10 5-1 5-8 5-15 5-22 5-29 6-6 6-13 Final	8A 2 1 1 1 1 2 2 10 9 7 5 6 9 8 8 7 4 4 3 3 3 3 3 5 5	6 5 5 2 1 3 4 4 13 9 8 7 7 9 9 5 3 3 3 3 3 3 3 3 3 3 3 3 3 3 3 3 3	NP
6-13	3	3	NP
Final	5	5	3 NP NP NP NP 3 3 3 3 11 9 7 6 6 9 11 9 7 7 3 2 2 NP 7 5 7 7 5 7 7 7 7 7 7 7 7 7 7 7 7 7 7

Final	5	5	5			
	2007					
Date	BA	CB	USA			
Pre	3	2	2			
2-5	2	2	NP			
2-5 2-12	1	1	NP			
2-19	2	5	NP			
2-26	2	5	NP			
3-5	6	6	7			
3-12	6	6	6			
3-19	6	6	7			
3-26 4-2 4-9	11	12	11			
4-2	18	16	17			
4-9	14	14	15			

4-16 14 13 15	
4-23 19 21 17	
4-30 18 23 17	
5-7 18 23 16	
5-14 15 15 14	
5-21 19 15 16	
5-28 18 13 17	
6-5 9 5 NP	
6-12 15 12 NP	
Final 15 12 13	

rinai	15	12	13	
2008				
Date	BA	СВ	USA	
Pre	23	13	16	
2-25	19	13	NP	
3-3 3-10	23	17	17	
3-10			24	
3-17 3-24 3-31				
3-24				
3-31				
4-7				
4-14				
4-21				
4-28				
5-5 5-12				
5-12				
5-19				
5-26				
6-3			NP	
6-10			NP	
Final				

Final			
	200	9	
Date	BA	CB	USA
Pre	19		25
2-23	19	25	NP
2-23 3-2 3-9 3-16 3-23 3-30 4-6	19	19	21
3-9	22		24
3-16	20	18	19
3-23		22	20
3-30		22	17
4-6			20
4-13		21	18
4-20			20
4-20 4-27	21	19	17
5-4	20	19	19
5-11	19	17	14
5-18	13	13	13
5-25	16	15	14
6-2	14	13	NP
6-9	16	15	NP
Final	16	15	14

	201	0	
Date	BA	CB	USA
Pre	15	16	15
2-22	15	15	NP
2-22 3-1 3-8 3-15 3-22 3-29 4-5 4-12 4-19 4-26 5-3 5-10 5-17	13	12	NP 9 7 7
3-8	12	13	7
3-15	11	10	7
3-22	12	6	5
3-29	16	13	10
4-5	16	15	11
4-12	17	16	16
4-19			20
4-26			25
5-3			24
5-10			22
5-17			22
5-24	25	16	18
5-31		16	20
5-24 5-31 6-8	NP	13	NP
6-14	NP	8	NP
Final	10	4	4
		_	

	201	.1	
Date	BA	СВ	USA
Pre	10	4	5
2-21	11	6	NP
2-28	12	4	7
3-7	10	4	7
3-14	16	16	17
3-21	19	15	19
3-28		16	23
4-4			
4-11			
4-18			
4-25		25	23
5-2	22	21	16

rınaı	21	21	16	
Final	21	21	16	
6-13	NP	21	NP	Fi
6-8	NP	21	NP	6
5-30	14	19	12	6
5-23	14	18	14	5
5-16	18	18	15	5
5-9	20	20	16	5

			2	2
201	.2		Date	
BA	CB	USA	Pre	
16	25	23	2-22	
16	25	NP	2-29	
15	20	19	3-7	
20	20	19	3-14	
			3-21	
			3-28	
			4-4	
			4-11	
			4-18	
			4-25	
			5-2	
			5-9	
			5-16	
			5-23	
			5-30	
			6-7	
NP		NP	6-14	
NP		NP	Final	
	BA 16 16 15 20 NP	16 25 16 25 15 20 20 20	BA CB USA 16 25 23 16 25 NP 15 20 19 20 20 19	2012 Date BA CB USA Pre 16 25 ZS 2-22 16 25 NP 3-7 20 20 19 3-14

2014 Date BA CB USA
 Pre
 13
 21
 16

 2-17
 13
 20
 NP

 2-24
 11
 16
 NP

3-3 15 -- 20 3-10 14 -- 18 3-17 13 -- 18 3-24 20 -- 22 3-31 16 23 15 4-7 14 22 14

4-7 14 22 14 4-14 22 --- 20 4-21 22 --- 20 5-5 --- 24 5-12 --- ---5-19 --- ---5-26 --- ---6-3 NP --- NP 6-10 NP --- NP Final --- ---2015 Date BA CB USA Pre 24 --- ---2-16 --- NP 2-23 --- NP

3-2

3-16 3-23

3-30

4-13

3-9 --- ---

4-6 --- ---

4-20 --- ---4-27 --- ---5-4 --- ---

Finai							
					201	.7	
	201	.3		Date	BA	СВ	USA
Date	BA	CB	USA	Pre	10	12	12
Pre				2-20	15	22	NP
2-18			NP	2-27	15	22	NP
2-25				3-6	9	15	11
3-4				3-13	9	14	10
3-11				3-20	6	12	7
3-18				3-27	5	6	5
3-25				4-3	5	5	4
4-1				4-10	5	4	4
4-8	22	17		4-17	5	5	4
4-15	20	12	24	4-24	6	5	3
4-22	25	13		5-1	10	9	6
4-29	18	14	22	5-8	11	9	7
5-6	19	15	22	5-15	14	14	12
5-13	17	14	19	5-22	17	17	14
5-20	18	14	18	5-29	19	17	15
5-27	22	17	24	6-6	NP	25	NP
6-4	NP		NP	6-13	NP	25	NP
6-11	NP		NP	Final	23	25	22
Final			25				
	Date Pre 2-18 2-25 3-4 3-11 3-18 3-25 4-1 4-8 4-15 4-22 4-29 5-6 5-13 5-20 5-27 6-4 6-11	Date BA Pre 2-18 2-25 3-4 3-11 4-8 22 4-15 20 4-22 25 4-29 18 5-6 19 5-13 17 5-20 18 5-27 22 6-4 NP 6-11 NP	2013 Date BA CB Pre 2-18 3-4 3-11 3-18 4-1 4-8 22 17 4-15 20 12 4-22 25 13 4-29 18 14 5-6 19 15 5-13 17 14 5-20 18 14 5-27 22 17 6-4 NP 6-11 NP	2013 Date BA CB USA Pre	2013 Date Pre Pre	2013 Date BA CB USA Pre 10	2013 Pate BA CB USA Pre 2-20 15 22 2-25

nal		
-9	NP	 NP
-2	NP	 NP
-25		
-18		
-11		

	201	.6	
Date	BA	CB	USA
Pre			
2-22			NP
2-29			NP
2-29 3-7 3-14 3-21		20	
3-14		19	21
3-21	17	12	17
3-28		17	22
4-4	21	17	16
4-11		23	18
4-18			23
4-25			
5-2			
5-9	23		24
5-16	23		18
5-23	15		15
5-30	9	11	10
6-7	NP	18	NP
6-14	NP	18	NP
Final	17	18	15
		_	

128

WEEKLY RANKINGS

		2	018	3		
Date	BA	СВ	D1	NCBWA	PG	USA
Pre	12	15		19	24	21
2-19	11	12	25	16	22	NP
2-26	10	7	14	14	16	NP
3-5	10	6	12	13	16	11
3-12	5	2	10	10	13	9
3-19	12	10	14	16	14	15
3-26	12	8	12	14	12	12
4-2	8	6	11	9	9	9
4-9	7	3	11	8	8	8
4-16	14	13	17	16	12	15
4-23	14	14	12	12	8	10
4-30	10	8	10	8	6	9
5-7	8	5	8	7	5	6
5-14	9	4	8	7	5	7
5-21	6	4	6	5	4	5
5-28	7	2	7	5	7	7
6-5	NP	17	NP	19	NP	NP
6-12	NP	17	NP	NP	NP	NP
Final	19	17	20	19	12	18

		20	019)		
Date	BA	CB	D1	NCBWA	PG	USA
Pre	14	15	24	17	24	19
2-18	14	15	24	17	24	NP
2-25	14	15	23	16	24	NP
3-4	21	20		24		
3-11	18	12	24	21	24	20
3-18	25	20		25		23
3-25	24	15		24		
4-1	21	13	23	20	24	19
4-8	17	13	16	17	19	16
4-15	23	16	24	21		20
4-22						
4-29						
5-6						
5-13						
5-20						
5-27						
6-4	NP		NP	NP	NP	NP
6-11	NP		NP	NP	NP	NP
Final						


		2	020)		
Date	BA	СВ	D1	NCBWA	PG	USA
Pre						
2-17						NP
2-24						NP
3-2	23				21	
3-9	22	25	24	25	19	25
Final	NP	25	NP	20	NP	25
		2	021			
Date	ВА	2 (CB	021 D1	NCBWA	PG	USA
Date Pre	BA	_			PG	USA
	BA 	СВ			PG	USA
Pre		CB 25			PG 	
Pre 2-22		CB 25			PG	
Pre 2-22 3-1		CB 25			PG	
Pre 2-22 3-1 3-8		CB 25			PG	

		20	าวว			
Final						
6-15	NP		NP	NP	NP	NP
6-8	NP		NP		NP	NP
5-31						
5-24						
5-17						
5-10						
5-3						
4-26						

		20	022			
Date	BA	CB	D1	NCBWA	PG	USA
Pre						
2-21						NP
2-28						
3-7	21		19	21	18	21
3-14	15	20	18	20	16	19
3-21	20		24		25	23
3-28						
4-4						
4-11						

Final		 			
6-14	NP	 NP	NP	NP	NP
6-7	NP	 NP		NP	NP
5-30		 			
5-23		 			
5-16		 			
5-9		 			
5-2		 			
4-25		 			
4-18		 			

BA - Baseball America; CB - Collegiate Baseball; D1 - D1Baseball; NCBWA - National College Baseball Writers Association; PG - Perfect Game; USA - USA Today; NP - no poll



COACHING RECORDS

			1	ACC			Ov	erall	
Head Coach	Years	W	L	Т	Win %	W	L	Т	Win %
R.T.V. Bowman	(2) 1896,98					2	6	0	.250
Unknown	(2) 1899,00					12	5	0	.706
John Heisman	(3) 1901-03					28	6	1	.814
John McMakin	(3) 1904-06					20	23	3	.467
Frank Shaughnessy	(1) 1907					9	7	1	.559
Robert Lynch	(1) 1908					6	11	0	.353
Jesse Reynolds	(1) 1909					10	12	0	.455
Joe Holland	(1) 1910					10	11	0	.476
Frank Dobson	(3) 1911-13					37	21	0	.638
Thomas Robertson	(1) 1914					16	6	0	.727
Vet Sitton	(2) 1915,16					26	18	1	.589
Country Morris	(2) 1917,20					17	28	0	.378
Edward Donahue	(2) 1918,19					17	21	1	.449
Larry Conover	(1) 1921					5	14	0	.263
L.V.H. Durfee	(3) 1922-24					29	26	1	.527
Thomas May	(1) 1925					11	14	0	.440
Cul Richards	(1) 1926					8	11	0	.421
Tink Gillam	(1) 1927					11	13	1	.460
Joe Guyon	(4) 1928-31					42	36	3	.537
Jess Neely	(7) 1932-38					67	66	2	.504
Randy Hinson	(4) 1939,40,46,47					58	19	2	.747
Tom Rogers	(2) 1941,42					18	14	0	.563
Frank Howard	(1) 1943					12	3	0	.800
Walter Cox	(5) 1945,48-51					70	48	1	.592
Bob Smith	(6) 1952-57	18	34	2	.352	52	65	2	.445
Bill Wilhelm	(36) 1958-93	378	158	1	.705	1161	536	10	.683
Jack Leggett	(22) 1994-15	369	219	1	.627	955	480	1	.665
Monte Lee	(7) 2016-22	102	86	0	.543	242	136	0	.640
Totals	125 seasons	867	497	4	.635	2951	1656	30	.640

DI.	Herel Correla	Current/Last School	V	w	- 1	т	Mr
Rk	Head Coach		Years 40		736	4	Win 9
	Mike Martin	Florida State		2029			.73
2.	Augie Garrido	Texas	45	1889	889	8	.67
3.	Gene Stephenson	Wichita State	36	1768	675	3	.72
4.	Mark Marquess	Stanford	41	1627	878	7	.64
5.	Jim Morris	Miami (Fla.)	37	1594	716	4	.69
6.	Cliff Gustafson	Texas	29	1427	373	2	.79
7.	Ron Polk	Mississippi State	35	1373	702	2	.66
8.	* Danny Hall	Georgia Tech	35	1348	722	1	.65
9.	* John Anderson	Minnesota	41	1347	964	3	.58
10.	Rod Dedeaux	Southern California	44	1342	597	16	.69
11.	* Keith Guttin	Missouri State	40	1340	872	0	.60
12.	Jack Leggett	Clemson	36	1332	770	1	.63
	Jim Gilligan	Lamar University	38	1332	870	7	.60
14.	Paul Mainieri	LSU	33	1326	656	6	.66
15.	Pete Dunn	Stetson	37	1312	887	3	.59
16.	Bob Bennett	Fresno State	34	1300	757	8	.63
17.	Ron Fraser	Miami (Fla.)	30	1267	440	9	.74
18.	Jack Stallings	Georgia Southern	39	1255	799	10	.61
19.	Larry Cochell	Oklahoma	35	1235	762	3	.61
20.	Jim Dietz	San Diego State	31	1230	751	18	.62
21.	Richard Jones	Illinois	36	1214	719	6	.62
22.	* Elliott Avent	NC State	34	1186	784	0	.60
23.	Tony Robichaux	Louisiana	32	1177	767	7	.60
24.	Wayne Graham	Rice	27	1173	528	0	.69
25.	Bill Wilhelm	Clemson	36	1161	536	10	.68


 $^{^{\}ast}$ - active; Note: Records are through the 2022 season; only includes records as a head coach at a Division I school.

ASSISTANT COACHES

Year	Assistant	Assistant	Assistant
1958	Jim Partin	Don Wade	
1959	Jim Partin		
1960	Jim Partin		
1961	Bailey Hendley		
1962	Sam Poe		
1963	Coleman Glaze		
1964	Tommy Lyon		
1965	Tommy Lyon	Dick Sargent	
1966	Dale Smith	Sack Bagley	
1967	Ellis Dantzler		
1968			
1969			
1970	Bill Pate		
1971	Eddie Barbary		
1972			
1973			
1974	Bill Prophet		
1975	Kenny Bagwell		
1976	Richard Haynes		
1977	Kenny Bagwell		
1978	Turtle Thomas		
1979	Turtle Thomas	Lin Hamilton	
1980	Turtle Thomas	Lin Hamilton	
1981	Turtle Thomas	*Walker Swain	
1982	Turtle Thomas	*Walker Swain	Rod Delmonico
1983	Turtle Thomas	*Walker Swain	
1984	Turtle Thomas	*Walker Swain	Chip Reese
1985	Turtle Thomas	*Walker Swain	Chip Reese
1986	Dave Littlefield	*Jeff Gilbert	
1987	Dave Littlefield	*Joel Lepel	
1988	Dave Littlefield	*Joel Lepel	
1989	Kurt Seibert	*Joel Lepel	
1990	Kurt Seibert	*Dick Grapenthin	Randy Mazey
1991	Kurt Seibert	*Dick Grapenthin	Randy Mazey
1992	Jack Leggett	*Randy Mazey	Michael Spiers
1993	Jack Leggett	*Randy Mazey	Jim Schlossnagle
1994	Tim Corbin	*John Pawlowski	Gregg Kilby
1995	Tim Corbin	*John Pawlowski	Gregg Kilby
1996	Tim Corbin	*John Pawlowski	Kevin Erminio
1997	Tim Corbin	*John Pawlowski	Kevin Erminio
1998	Tim Corbin	*John Pawlowski	Kevin Erminio
1999	Tim Corbin	*Kevin O'Sullivan	Mike Hampton
2000	Tim Corbin	*Kevin O'Sullivan	Hank King
2001	Tim Corbin	*Kevin O'Sullivan	Shane Carley
2002	Tim Corbin	*Kevin O'Sullivan	Erik Bakich
2003	*Kevin O'Sullivan	Tom Riginos	Bradley LeCroy
2004	*Kevin O'Sullivan	Tom Riginos	Bradley LeCroy
2005	*Kevin O'Sullivan	Tom Riginos	Bradley LeCroy

2006	*Kevin O'Sullivan	Tom Riginos	Russell Triplett
2007	*Kevin O'Sullivan	Tom Riginos	Toby Bicknell
2008	Tom Riginos	*Kyle Bunn	Toby Bicknell
2009	Tom Riginos	*Kyle Bunn	Michael Johnson
2010	Tom Riginos	*Dan Pepicelli	Michael Johnson
2011	*Dan Pepicelli	Bradley LeCroy	Michael Johnson
2012	*Dan Pepicelli	Bradley LeCroy	Michael Johnson
2013	*Dan Pepicelli	Bradley LeCroy	Michael Johnson
2014	*Dan Pepicelli	Bradley LeCroy	Stephen Faris

2015	*Dan Pepicelli	Bradley LeCroy	Stephen Faris
2016	Bradley LeCroy	*Andrew See	Greg Starbuck
2017	Bradley LeCroy	*Andrew See	Greg Starbuck
2018	Bradley LeCroy	*Andrew See	Greg Starbuck
2019	Bradley LeCroy	*Andrew See	Greg Starbuck
2020	Bradley LeCroy	*Andrew See	Jared Broughton
2021	Bradley LeCroy	*Andrew See	Jared Broughton
2022	Bradley LeCroy	*Andrew See	Jared Broughton
* - pitcl	hing coach		



130

YEAR-BY-YEAR TEAM RECORDS

PRE-ACC ERA (1896-1953)

Head Coach	Year	w	L	Т	Win %
R.T.V. Bowman	1896	0	2	0	.000
	1897	No	Team		
R.T.V. Bowman	1898	2	4	0	.333
Unknown	1899	4	3	0	.571
Unknown	1900	8	2	0	.800
John Heisman	1901	10	2	1	.808
John Heisman	1902	9	3	0	.750
John Heisman	1903	9	1	0	.900
John McMakin	1904	8	5	1	.607
John McMakin	1905	6	8	1	.433
Phillip Sitton					
John McMakin	1906	6	10	1	.382
Frank Shaughnessy	1907	9	7	1	.559
Robert Lynch	1908	6	11	0	.353
Jesse Reynolds	1909	10	12	0	.455
Joe Holland	1910	10	11	0	.476
Frank Dobson	1911	13	10	0	.565
Frank Dobson	1912	11	6	0	.647
Frank Dobson	1913	13	5	0	.722

Thomas Robertson	1914	16	6	0	.727
Vet Sitton	1915	13	7	0	.650
Vet Sitton	1916	13	11	1	.540
Country Morris	1917	13	13	0	.500
Edward Donahue	1918	11	6	0	.647
Edward Donahue	1919	6	15	1	.295
Country Morris	1920	4	15	0	.210
Larry Conover	1921	5	14	0	.263
L.V.H. Durfee	1922	10	8	0	.556
L.V.H. Durfee	1923	13	8	1	.614
L.V.H. Durfee	1924	6	10	0	.375
Thomas May	1925	11	14	0	.440
Cul Richards	1926	8	11	0	.420
Tink Gillam	1927	11	13	1	.460
Joe Guyon	1928	12	9	2	.565
Joe Guyon	1929	15	11	1	.574
Joe Guyon	1930	9	14	0	.391
Joe Guyon	1931	6	2	0	.750
Jess Neely	1932	14	6	0	.700
Jess Neely	1933	10	10	0	.500

Jess Neely	1934	8	8	1	.500
Jess Neely	1935	16	7	1	.688
Jess Neely	1936	6	11	0	.353
Jess Neely	1937	7	12	0	.368
Jess Neely	1938	6	12	0	.333
Randy Hinson	1939	10	7	0	.588
Randy Hinson	1940	12	2	2	.813
Tom Rogers	1941	10	6	0	.625
Tom Rogers	1942	8	8	0	.500
Frank Howard	1943	12	3	0	.800
	1944	No	Team		_
Walter Cox	1945	7	6	0	.538
Randy Hinson	1946	12	5	0	.706
Randy Hinson	1947	24	5	0	.828
Walter Cox	1948	14	12	1	.537
Walter Cox	1949	11	12	0	.478
Walter Cox	1950	20	11	0	.625
Walter Cox	1951	18	7	0	.720
Bob Smith	1952	10	12	0	.455
Bob Smith	1953	11	6	0	.647

ACC ERA (1954-2022)

								ACC ERA
Head Coach	Year	W	L	Т	Win %	ACC	Finish	Best Rank
Bob Smith	*1954	14	10	0	.583	8-4	1st	
Bob Smith	1955	7	11	0	.389	5-9	7th	
Bob Smith	1956	4	14	2	.250	2-10-2	7th	
Bob Smith	1957	6	12	0	.333	3-11	8th	
Bill Wilhelm	*1958	22	8	0	.733	11-3	1st	
Bill Wilhelm	*1959	24	8	0	.750	9-5	1st	7 CB
Bill Wilhelm	1960	11	10	1	.523	7-6	4th	
Bill Wilhelm	1961	12	11	0	.522	6-8	5th	
Bill Wilhelm	1962	17	8	0	.680	8-6	T-3rd	
Bill Wilhelm Bill Wilhelm	1963	15	11	0	.577	9-5	T-2nd T-4th	
	1964	13 18	13	2	.500	6-7 9-5		
Bill Wilhelm	1965			2	.663		2nd	
Bill Wilhelm Bill Wilhelm	1966 *1967	20	7	0	.724	9-4 11-2	2nd	7 CB
				0	.763		1st	/ CB
Bill Wilhelm Bill Wilhelm	1968 1969	27 27	14 17	2	.659 .609	11-7 12-8-1	4th 3rd	
Bill Wilhelm	1969	32	16	0	.667	14-7	2nd	18 CB
Bill Wilhelm	1971	27	14	0		10-4	2nd	
Bill Wilhelm	1971	19	15	0	.659 .559	6-7	≥na 5th	22 CB
Bill Wilhelm	1972	24	16	0	.600	10-2	T-1st	
Bill Wilhelm	1973	23		0		10-2		
Bill Wilhelm	1974	33	15 10	0	.605 .767	10-1	1st T-1st	25 CB
Bill Wilhelm		36	15	0	.706	10-2	1-1St	
Bill Wilhelm	*1976 1977	42	10	0	.808	9-1		5 CB 5 CB
Bill Wilhelm	*1977	39	14	0		10-2	1st	
Bill Wilhelm	*1978	40	15	0	.736 .727	10-2	1st 1st	25 CB 9 CB
Bill Wilhelm		38	21					
Bill Wilhelm	*1980 *1981	34	24	0	.644	6-5	3rd T-1st	4 CB
		37	22	0		10-4		
Bill Wilhelm Bill Wilhelm	1982 1983	30	20	1	.627 .598	10-2 6-5	1st 3rd	
Bill Wilhelm	1984	38	17	0			T-1st	
Bill Wilhelm	1985	36	30	1	.691 .545	12-2 9-4	T-1st	
Bill Wilhelm	1986	42	21	0	.667	9-4	3rd	
Bill Wilhelm	1987	54	14	1	.790	16-5	2nd	10 BA,CB
Bill Wilhelm	1988	54	14	0	.794	18-2	1st	15 BA
Bill Wilhelm	*1989	50	20	0	.714	13-5	2nd	14 BA,CB
Bill Wilhelm	1990	43	23	0	.651	14-6	2nd	14 DA,CD
Bill Wilhelm	*1991	60	10	0	.857	18-3	1st	4 BA
Bill Wilhelm	1992	50	14	0	.781	19-5	1st	7 BA
Bill Wilhelm	*1993	45	20	0	.692	11-11	5th	16 USA
Jack Leggett	*1994	57	18	0	.760	20-4	1st	4 BA
Jack Leggett	1995	54	14	0	.794	20-4	1st	8 BA,CB,USA
Jack Leggett	1996	51	17	0	.750	17-7	2nd	4 CB,USA
Jack Leggett	1997	41	23	0	.641	13-10	4th	24 USA
Jack Leggett	1998	43	16	0	.729	14-9	T-2nd	19 USA
Jack Leggett	1999	42	27	0	.609	13-10	3rd	13 CB
Jack Leggett	2000	51	18	0	.739	17-7	2nd	5 USA
Jack Leggett	2001	41	22	0	.650	17-7	2nd	13 CB
Jack Leggett	2002	54	17	0	.761	16-8	4th	3 BA,CB,USA
Jack Leggett	2003	39	22	0	.639	15-9	T-3rd	0 0/1,00,00/1
Jack Leggett	2004	39	26	0	.600	14-10	T-4th	
Jack Leggett	2005	43	23	0	.652	21-9	2nd	13 CB
Jack Leggett	*2006	53	16	0	.768	24-6	^1st	5 BA,CB,USA
Jack Leggett	2007	41	23	0	.641	18-12	^2nd	12 CB
Jack Leggett	2008	31	27	1	.534	11-18-1	^4th	12 00
Jack Leggett	2009	44	22	0	.667	19-11	^2nd	14 USA
Jack Leggett	2010	45	25	0	.643	18-12	^T-1st	4 CB,USA
Jack Leggett	2011	43	20	0	.683	17-13	^2nd	16 USA
Jack Leggett	2012	35	28	0	.556	16-14	^3rd	10 00A
Jack Leggett	2013	40	22	0	.645	18-12	^3rd	25 USA
Juon Loggott	2013	40			.0+3	10-12	Jid	25 05A

Monte Lee Monte Lee Monte Lee Monte Lee	°2020 2021 2022	14 25 35	27 23	0 0	.824 .481 .603	3-0 16-20 13-16	^5th ^6th	19 PG
Monte Lee								19 PG
	°2020	14	3	0	.824	3-0		19 PG
Monte Lee								
	2019	35	26	0	.574	15-15	^4th	
Monte Lee	2018	47	16	0	.746	22-8	^1st	12 PG
Monte Lee	2017	42	21	0	.667	17-13	^3rd	22 USA
Monte Lee	*2016	44	20	0	.688	16-14	^4th	15 USA
Jack Leggett	2015	32	29	0	.525	16-13	^4th	
Jack Leggett	2014	36	25	0	.590	15-14	^T-2nd	

* - ACC champion; ^ - Atlantic Division; ° - season suspended March 12 and later canceled due to a coronavirus (COVID-19) pandemic



1896 (0-2)

Head Coach - R.T.V. Bowman (1st Season) Date Site W-L Score Opponent
4-24 H L 13-20 Furman

5-9 A L 11-14 Furman

1897 - NO TEAM

1898 (2-4)

Head Coach - R.T.V. Bowman (2nd Season) Date Site W-L Score Opponent 4-8 A L 4-10 Erskine 4-9 A W 6-1 Erskine 4-16 A L 2-5 Furman
4-23 H W 14-3 Furman 5-7 A L 4-13 Wofford 5-14 H L 14-15 Furman

1899 (4-3)

	Head Coach - Unknown					
Date	Site	W-L	Score	Opponent		
3-29	Н	L	3-14	Cornell		
4-1	Α	L	5-6	Wofford		
4-8	N1	W	6-2	Erskine		
4-28	Α	L	4-9	Erskine		
5-11	Α	W	11-3	College of Charleston		
5-12	N2	W ⁽⁸⁾	21-8	South Carolina		
5-20	Н	W	11-3	College of Charleston		
N1 -	N1 - Anderson, S.C.; N2 - Charleston, S.C.					

1900 (8-2)

Head Coach - Unknown						
Date	Site	W-L	Score	Opponent		
3-27	Н	W	9-7	Cornell		
4-7	N1	W	6-2	Erskine		
4-14	Α	W	5-1	Furman		
4-20	N2	L	7-13	Erskine		
4-27	Н	L	0-6	Wofford		
5-7	Н	W	12-0	College of Charleston		
5-9	Н	W	9-0	The Citadel		
5-11	Α	W	2-1	Newberry		
5-12	Α	W	5-4	South Carolina		
5-16	Α	W	13-3	Georgia		
N1 -	N1 - Anderson, S.C.; N2 - Greenwood, S.C.					

1901 (10-2-1)

не	Head Coach - John Heisman (1st Season)						
Date	Site	W-L	Score	Opponent			
3-29	Н	W	8-0	Auburn			
3-30	Н	W	11-4	Auburn			
4-6	N1	L	0-14	North Carolina			
4-12	Α	L	6-7	Mercer			
4-13	Α	W	6-3	Mercer			
4-23	Н	W	25-2	Georgia			
4-26	Н	W	7-5	Wofford			
4-30	Н	W	14-1	Wake Forest			
5-3	Α	W	8-5	Wofford			
5-8	Н	T ⁽⁸⁾	2-2	North Carolina			
5-9	Н	W	17-2	The Citadel			
5-10	Α	W ⁽⁸⁾	15-8	Erskine			
5-11	Α	W	12-4	South Carolina			
NI1	Charl	atta N	1.0				

N1 - Charlotte, N.C.

1902 (9-3)

He	ad Co	oach	John H	eisman (2nd Season)	
Date	Site	W-L	Score	Opponent	
3-29	N1	L	5-16	North Carolina	
4-1	Н	W	10-2	Hobart	
4-3	Н	W ⁽⁸⁾	6-2	Cornell	
4-5	N2	W ⁽⁷⁾	9-0	\$ Virginia Tech	
4-7	Α	W	4-2	The Citadel	
4-11	Н	W	11-3	Mercer	
4-12	Α	L	4-12	Georgia Tech	
4-17	Н	L	1-2	Georgia	
4-25	Α	W	1-0	Newberry	
4-26	Α	W	3-1	South Carolina	
5-9	Α	W	11-3	Furman	
5-13	Н	W	6-3	Wofford	
forfaited in the seventh inning with Clamson					

\$ - forfeited in the seventh inning with Clemson ahead 25-0; N1 - Charlotte, N.C.; N2 - Charleston, S.C.

1903 (9-1)

Head Coach - John Heisman (3rd Season) Date Site W-L Score Opponent
 4-4
 H
 W
 11-0
 Davidson

 4-10
 A
 W
 13-8
 Georgia

 4-11
 A
 W
 5-1
 Georgia Tech

 4-13
 A
 W⁽⁵⁾
 3-0
 Auburn

4-14	Α	W	5-3	Mercer
4-18	Н	L	2-5	Erskine
4-21	Н	W	18-3	Wake Forest
5-1	Α	W	10-4	Wofford
5-6	Α	W	6-5	Newberry
5-11	н	w	11.1	Wofford

		19	904 (8-5-1)	
He	ad C	oach - J	lohn M	cMakin (1st Season)	
Date	Site	W-L	Score	Opponent	
3-28	Н	T	2-2	Newberry	
4-2	Α	W	5-3	Erskine	
4-9	Н	L	1-2	Furman	
4-12	Н	L	3-5	Wofford	
4-18	N1	L	3-6	Davidson	
4-19	Α	W	15-1	Belmont Abbey	
4-22	Α	W	6-1	Georgia Tech	
4-23	Α	W ⁽¹²⁾	6-3	Georgia	
4-27	Α	L ⁽¹⁰⁾	2-4	Wofford	
4-29	Α	L	3-6	Mercer	
4-30	Α	W	12-4	Mercer	
5-6	N2	W	11-1	Erskine	
5-7	N2	W	15-8	Duke	
5-14	Н	W	11-1	Georgia Tech	
N1 -	N1 - Charlotte, N.C.; N2 - Anderson, S.C.				

1905 (6-8-1)

Hea	Head Coach - John McMakin (2nd Season)						
Date	Site	W-L	Score	Opponent			
4-1	Н	L	2-3	Georgia			
4-8	Н	W ⁽⁷⁾	8-3	Erskine			
4-12	Н	W ⁽¹¹⁾	4-3	Duke			
4-14	Α	L	0-2	Mercer			
4-15	Α	W	6-1	Mercer			
4-22	Α	L	4-5	Georgia Tech(1)			
4-22	Α	W	5-3	Georgia Tech(2)			
5-1	Α	L	1-3	Newberry			
5-3	Α	W	10-4	Wofford			
5-5	Α	L	1-8	Furman			
5-6	Α	W	10-5	Erskine			
5-10	Н	L	1-2	Furman			
5-13	Α	L	2-5	Georgia			
5-19	Α	L	6-8	Furman			
5-20	N1	T	3-3	Wofford			
N1 -	Ande	rson S	C				

1906 (6-10-1)

		13	00 (0	-10-1)
He	ad Co	ach -	John Mo	cMakin (3rd Season)
Date	Site	W-L	Score	Opponent
3-24	Α	L	1-3	Georgia Tech
3-31	Α	L	2-9	Georgia ⁽¹⁾
3-31	Α	L	3-4	Georgia ⁽²⁾
4-7	Н	L	6-7	Furman
4-12	Н	W	13-4	Duke
4-20	Α	L	0-4	Mercer
4-21	Α	T ⁽¹³⁾	3-3	Mercer
4-25	Α	W	9-2	Wofford
4-26	N1	W	8-0	Presbyterian
4-27	N1	W	11-5	Furman
4-28	Α	L	3-6	Newberry
4-30	Н	L	0-6	Georgia Tech
5-4	N2	L	0-7	Duke
5-5	Α	L	3-4	Furman
5-11	Н	W	19-5	Wofford
5-12	N3	W	7-1	Wofford
5-19	Н	L	2-4	Newberry
N1 - Greenwood, S.C.; N2 - Charlotte, N.C. N3 - Anderson, S.C.				

1007 (0 7 1)

Head Coach - Frank Shaughnessy (1st Season)					
Date	Site	W-L	Score	Opponent	
3-23	Α	W	15-1	Presbyterian	
3-30	Н	W	4-2	South Carolina	
4-5	Α	L	2-4	Georgia Tech	
4-6	Α	T ⁽¹¹⁾	2-2	Georgia Tech	
4-12	Н	W	8-0	Presbyterian	
4-13	Α	W	7-5	Georgia	
4-18	Н	L	1-3	Erskine	
4-20	Н	L	0-2	Georgia	
4-25	Α	W	10-1	Wofford	
4-26	N1	L	2-10	Furman	
4-27	Α	W	5-1	Newberry	
4-29	Α	L	2-6	South Carolina	
4-30	Α	L	2-5	Erskine	
5-3	N2	L	4-5	Duke	
5-4	N2	W	3-0	Duke	
5-11	Α	W	11-8	Furman	
5-18	Н	W	7-1	Newberry	

1908 (6-11)

п	eau c	oacn -	Robert	Lynch (1st Season)		
Date	Site	W-L	Score	Opponent		
3-28	Н	W	7-2	Presbyterian		
4-3	Α	L	2-4	Georgia Tech		
4-4	Α	L ⁽¹¹⁾	4-5	Georgia Tech		
4-9	Н	L	2-4	South Carolina		
4-11	Н	W	11-1	Furman		
4-14	Н	L	4-6	Wofford		
4-17	Н	W	5-4	Erskine		
4-23	Α	L	7-8	Newberry		
4-24	N1	W	8-2	Furman		
4-30	Α	L	2-4	Wofford		
5-1	N2	L	3-5	Duke		
5-2	N3	L	0-1	Duke		
5-8	Α	L	0-8	Georgia		
5-9	Α	L	0-6	Georgia ⁽¹⁾		
5-9	Α	L	0-7	Georgia ⁽²⁾		
5-13	Н	W	4-3	Newberry		
5-16	Α	W	4-2	Newberry		
N1 -	N1 - Greenwood, S.C.; N2 - Charlotte, N.C.;					
N3 -	Wins	ton-Sal	em, N.0	Э.		

1909 (10-12)

He	Head Coach - Jesse Reynolds (1st Season)					
Date	Site	W-L	Score	Opponent		
3-29	Н	W	5-4	Riverside Military		
4-2	Н	W	2-0	Georgia		
4-3	Н	W	10-3	Georgia		
4-5	Н	W	15-4	North Georgia		
4-6	Н	L	2-6	North Georgia		
4-7	Н	W	6-3	Erskine		
4-10	Α	W	7-6	Furman		
4-14	Α	L	2-4	Riverside Military		
4-15	Α	L	3-5	Gordon		
4-16	Α	W	7-4	Mercer		
4-17	Α	L	2-6	Mercer		
4-21	Н	L	7-8	Duke		
4-22	Α	L	2-3	Wofford		
4-24	N1	L	1-4	Duke ⁽¹⁾		
4-24	N1	L	0-1	Duke ⁽²⁾		
4-29	Α	L	0-3	Newberry		
4-30	N2	L	5-6	Furman		
5-1	Α	L	0-3	Erskine		
5-4	Н	W	6-2	Wofford		
5-7	Α	L	0-3	South Carolina		
5-8	Α	W	4-2	South Carolina		
5-11	Н	W	8-2	Newberry		
N1 -	N1 - Chester, S.C.; N2 - Greenwood, S.C.					

1910 (10-11)

	1910 (10-11)							
Н	Head Coach - Joe Holland (1st Season)							
Date	Site	W-L	Score	Opponent				
3-25	Н	L	1-8	Erskine				
3-26	Н	W	4-0	Erskine				
3-28	Н	W	4-2	Riverside Military				
4-1	Α	W	1-0	Georgia				
4-2	Α	L	0-5	Georgia				
4-8	Н	W	2-1	Duke				
4-9	Н	L	3-14	Duke				
4-14	Α	W	8-1	Wofford ⁽¹⁾				
4-14	Α	W	5-4	Wofford ⁽²⁾				
4-15	Α	L	4-8	Newberry				
4-16	Α	W	5-3	Newberry				
4-22	Н	W	5-0	Furman				
4-23	Н	W ⁽¹¹⁾	3-2	Furman				
4-29	N1	W	6-5	Erskine ⁽¹⁾				
4-29	N1	L ⁽¹¹⁾	2-3	Erskine ⁽²⁾				
4-30	Α	L	6-8	Presbyterian				
5-13	Α	L	0-5	Georgia Tech				
5-14	Α	L ⁽⁷⁾	0-4	Georgia Tech(1)				
5-14	Α	L ⁽⁷⁾	3-11	Georgia Tech(2)				
5-16	Α	L	2-4	Mercer				
5-17	Α	L	1-9	Mercer				
N1 -	N1 - Greenwood, S.C.							

1911 (13-10)

He	Head Coach - Frank Dobson (1st Season)						
Date	Site	W-L	Score	Opponent			
3-27	Н	L	2-5	Georgia			
3-28	Н	L	0-3	Georgia			
3-31	Α	W	2-1	Erskine			
4-1	Α	W	8-3	Erskine			
4-3	Н	W	6-3	College of Charleston			
4-7	Α	W	4-0	Furman			
4-14	Н	W	2-1	Newberry			
4-15	Н	W	3-2	Newberry			

3-5 3-7 5-9 5-1 3-0	Presbyterian Wofford Duke ⁽¹⁾ Duke ⁽²⁾ College of Charleston The Citadel Furman
5-7 5-9 5-1 3-0	Duke ⁽¹⁾ Duke ⁽²⁾ College of Charleston The Citadel Furman
5-9 5-1 3-0 5-4	Duke ⁽²⁾ College of Charleston The Citadel Furman
5-1 3-0 5-4	College of Charleston The Citadel Furman
3-0 5-4	The Citadel Furman
5-4	Furman
6-0	Wofford
2-3	Wofford
)-6	Mercer ⁽¹⁾
11	Mercer ⁽²⁾
5-7	Auburn
l-5	Auburn ⁽¹⁾
	Auburn ⁽²⁾

1912 (11-6)

не	ad Co	oach -	Frank D	obson (2nd Season)
Date	Site	W-L	Score	Opponent
3-29	Α	L	0-8	Georgia
3-30	Α	L	1-5	Georgia
4-3	Н	W	6-0	College of Charleston
4-5	Н	W	6-3	Erskine
4-6	Н	W	4-3	Erskine
4-12	Α	W	6-4	Georgia Tech
4-13	Α	L	2-4	Georgia Tech
4-19	Н	W	8-3	Furman
4-24	Α	L ⁽¹⁰⁾	2-3	Wofford
4-25	Α	W	4-2	Wofford
4-26	Α	W	4-3	Newberry
4-27	Α	L	1-4	Newberry
5-3	Α	W	3-2	Presbyterian
5-4	Α	W	5-1	Presbyterian
5-6	Н	W	2-1	Auburn
5-7	Н	W	4-3	Auburn
5-8	Н	L	0-4	Auburn

1013 (13-5)

			.913 (13-3/			
Head Coach - Frank Dobson (3rd Season)							
Date	Site	W-L	Score	Opponent			
3-28	Α	L	0-3	Georgia Tech			
3-29	Α	L	1-3	Georgia Tech			
4-4	Н	W	10-8	Georgia			
4-5	Н	L	4-10	Georgia			
4-8	Α	W	9-3	Furman			
4-12	Α	W	3-2	Erskine			
4-15	Н	W	5-0	\$ Erskine			
4-18	Н	W	5-1	Presbyterian			
4-25	Н	L	1-6	Wake Forest			
4-26	Н	W	4-0	Furman			
4-30	Α	W	14-5	Wofford			
5-1	Α	W	9-0	Wofford			
5-2	Α	W	11-1	Presbyterian			
5-3	Α	W	10-3	Newberry			
5-5	Н	W	6-5	Newberry			
5-8	Α	L	3-9	Auburn			
5-9	Α	W	18-4	Auburn			
5-10	Α	W	5-3	Auburn			
\$ - no	-hit s	game					

1914 (16-6)

		13	914 (16-6)			
Head	Head Coach - Thomas Robertson (1st Season)						
Date	Site	W-L	Score	Opponent			
3-27	Α	W	6-3	Georgia			
3-28	Α	L ⁽¹¹⁾	6-7	Georgia			
4-3	Н	W ⁽¹¹⁾	2-1	Erskine			
4-4	Н	W ⁽⁷⁾	8-0	Erskine			
4-10	Α	W ⁽¹⁰⁾	7-3	Mercer			
4-11	Α	L	5-7	Mercer			
4-15	Н	W	6-5	Wofford			
4-16	Н	W	5-0	The Citadel			
4-18	Н	W	5-1	Furman			
4-21	Α	L	9-10	Furman			
4-24	N1	W	9-1	Erskine ⁽¹⁾			
4-24	N1	W	6-0	Erskine ⁽²⁾			
4-29	Α	W	7-3	Presbyterian			
4-30	Α	W	6-2	Presbyterian			
5-1	Α	W	7-4	Newberry			
5-2	Α	W	15-9	Newberry			
5-6	Α	L	6-7	Wofford			
5-7	Α	W	7-6	Wofford			
5-9	Α	W	5-1	Furman			
5-14	Н	L	4-5	Auburn			
5-15	Н	W	13-5	Auburn			
5-16	Н	L	2-6	Auburn			
N1 - Rock Hill, S.C.							

1915 (13-7)

Head Coach - Vet Sitton (1st Season) Date Site W-L Score Opponent 3-26 N1 W 3-2 4-3 H W 10-2 Furman 4-9 Erskine 4-10 A 6-8 Erskine 4-13 H W Richmond 4-14 7-4 Wofford 4-15 12-1 Wofford 4-17 Н W 13-3 The Citadel 4-27 W 8-2 Presbyterian 4-28 H 2-1 Presbyterian 4-30 Н 3-6 L Georgia Georgia 5-1 н 3-9 3-10 Auburn⁽ Auburn⁽²⁾ L⁽⁷⁾ 5-8 Α 1-3 Auburn⁽³⁾ 0-2 5-8 5-13 Н W 18-7 Newberry 5-14 H w 14-1

8-2 5-3 N1 - Anderson, S.C.; N2 - Greenwood, S.C.

5-15 Α W 10-1

5-17 N2 W

W

5-18 N2

1916 (13-11-1)

Newberry

Furman

Furman

Furman

Head Coach - Vet Sitton (2nd Season) Date Site W-L Score Opponent 3-27 H W 4-2 \$ West Virginia Wesleyan 3-29 н 2-3 Erskine 4-4 Н W 6-0 Wofford 4-8 Α W 12-3 Erskine 4-11 Н W 4-2 The Citadel 4-12 н w 16-1 The Citadel 4-13 Н W 11-1 Virginia Tech 4-14 H Virginia Tech 4-18 Α W 7-0 Wofford 4-19 A 3-4 Furman Georgia 4-22 (11) Georgia 4-24 N1 Wofford T(17) 0-0 4-25 N1 Furman W 16-6 Duke 4-5 4-28 A Duke 4-29 2-0 #VMI 7-10 Virginia Tech 5-5 W 5-4 Auburn N1 Auburn(1) 5-6 1-9 Н L Auburn⁽²⁾ 5-6 н 1-3 5-8 н W 3-0 Duke w 5-9 н 13-3 Duke 5-12 N1 L 0-4 South Carolina 5-13 N1 W 7-5 South Carolina

1917 (13-13)

\$ - first baseball game played on Riggs Field; # - no-hit game: N1 - Anderson, S.C.

Head Coach - Country Morris (1st Season) Date Site W-L Score Opponent 3-28 H L 3.9 West Virginia Wesleyan 3-29 H 1 5-6 West Virginia Wesleyan 3-30 H W 2-1 Erskine 3-31 Α W 3-0 Erskine 4-2 South Carolina 4-3 Α W 18-2 South Carolina 4-6 н W 2-1 Wofford 4-7 Н W 9-2 Oglethorpe 4-10 Н W 15-1 **Furman** L(13) 0-1 Presbyterian 4-14 W 6-3 Newberry 4-16 H South Carolina 4-17 South Carolina 4-20 N1 W 2-1 Georgia 4-21 N1 2-3 Georgia 4-25 L Georgia Tech 4-26 1-5 Georgia Tech 5-4 0-7 L Auburn 5-5 Α 3-8 Auburn 7-4 Auburn 5-6 Α 5-8 3-5 Α Mercer⁽ L Mercer⁽²⁾ Α 5-8 5-9 Georgia Α 2-8 5-12 H 1-2 Newberry L 5-17 W 1-0 Wofford Α 5-18 A W 7-5 Wofford N1 - Anderson S.C.

1918 (11-6)

Head Coach - Edward Donahue (1st Season) Date Site W-L Score Opponent Н 1-2 North Carolina 4-10 H W⁽¹¹⁾ 4-3 Wofford 4-12 Oglethorpe 4-13 H w 7-6 Oglethorpe 4-16 H W Wake Forest 4-20 Α Furman Н W Georgia 4-24 H L 0-2 Georgia 4-27 Erskine Guilford Guilford 5-3 н 2-5 5-6 8-3 Α Oglethorpe W 7-3 Α Oglethorpe 7-0 5-9 н W Furman 5-16 Α W 3-0 Wofford 5-17 3-2 W South Carolina 5-18 A L(12) 2-3 South Carolina

1919 (6-15-1)

Head Coach - Edward Donahue (2nd Season) Date Site W-L Score Opponent 3-25 H Т 0-2 Furman 4-5 Α 1 0-5 Georgia Tech(1) 3-9 Georgia Tech(2) Georgia 4-7 Α T 0-1 4-10 Α 0-9 Georgia 4-12 H 4-6 Newberry 4-14 н L 2-8 Duke 4-15 H L⁽¹²⁾ 1-3 Duke 4-18 Н 2-8 Alabama **W**⁽¹¹⁾ 4-19 H 4-3 Alabama 4-23 Н 6-7 L Georgia 4-24 H T(11) Georgia 4-25 Н L 1-2 South Carolina 4-26 H W South Carolina Presbyterian 5-1 N1 5-6 Н 7-10 8-3 The Citadel 5-14 Α Erskine 5-15 A 3-1 Newberry 5-16 4-0 South Carolina Α 5-17 A W 1-0 South Carolina N1 - Anderson, S.C.

1920 (4-15)

		_	(. =0/			
Hea	Head Coach - Country Morris (2nd Season)						
Date Site W-L			Score	Opponent			
4-2	Н	L	2-6	Georgia			
4-3	Н	L	0-3	Georgia			
4-5	Н	L ⁽⁷⁾	0-10	Auburn			
4-6	Н	L	2-16	Auburn			
4-10	Α	L ⁽¹²⁾	4-5	Furman			
4-15	Α	L	0-1	Newberry			
4-16	Α	W ⁽⁸⁾	14-9	South Carolina			
4-17	Α	W	14-5	South Carolina			
4-23	Α	L	1-2	Georgia Tech			
4-24	Α	L ⁽¹⁰⁾	4-5	Georgia Tech			
4-27	Н	W	6-2	Presbyterian			
4-29	Н	L	3-6	Elon			
5-1	Н	L	0-3	Erskine			
5-4	Н	L	0-5	Wofford			
5-8	Α	L	5-7	Presbyterian			
5-11	Н	W	5-3	South Carolina			
5-12	Н	L	5-8	South Carolina			
5-14	Α	L	1-5	Georgia			
5-15	Α	L	0-8	Georgia			

1921 (5-14)

He	Head Coach - Larry Conover (1st Season)						
Date	Site	W-L	Score	Opponent			
3-25	Н	L ⁽¹⁰⁾	1-2	Georgia			
3-26	Н	L	2-10	Georgia			
4-1	Α	L	0-7	Georgia Tech			
4-2	Α	L	0-10	Georgia Tech			
4-5	Н	W	3-2	Erskine			
4-8	Α	L	1-12	Auburn			
4-9	Α	L	1-12	Auburn			
4-13	Н	L	1-4	Furman			
4-15	N1	L	2-8	Newberry			
4-20	Α	L	1-2	Furman			
4-21	Н	L	3-5	Wake Forest			
4-26	Н	L	4-6	Davidson			
4-27	Н	W	8-0	Presbyterian			
5-4	Н	W ⁽¹²⁾	1-0	NC State			
5-5	Н	W	5-0	South Carolina			

5-6	Α	L	4-7	Wofford					
5-7	Α	W	6-1	Presbyterian					
5-11	Α	L	3-5	Erskine					
5-12	Α	L	0-5	Newberry					
N1 - 0	N1 - Greenwood, S.C.								

1922 (10-8)

			322 (10-0)
He	ead C	oach -	L.V.H.	Durfee (1st Season)
Date	Site	W-L	Score	Opponent
3-24	Α	L	4-9	Georgia Tech
3-25	Α	L	2-6	Georgia Tech
4-3	Н	W	5-0	Presbyterian
4-6	Α	L	1-2	Georgia
4-7	Α	L	1-2	Georgia
4-8	Н	W	11-3	The Citadel
4-12	N1	W ⁽¹³⁾	4-1	Wofford
4-14	Н	W	6-0	Erskine
4-15	Α	L	1-8	Furman
4-21	Α	W	3-0	Presbyterian
4-22	Α	W	8-3	Presbyterian
4-26	Н	W	3-1	South Carolina
4-27	Н	W	4-3	Davidson
5-2	Н	W	7-1	Wofford
5-4	N1	W	5-1	Erskine
5-11	Н	L	0-4	Furman
5-12	Α	L	8-9	Newberry
5-13	Α	L	4-8	South Carolina
N1 -	Ande	rson, S	.C.	

		19	23 (1	3-8-1)				
Hea	Head Coach - L.V.H. Durfee (2nd Season)							
Date	Site	W-L	Score	Opponent				
3-30	Н	W	8-0	Furman				
3-31	Α	W	3-0	Furman				
4-3	Н	W	6-2	Maryland				
4-5	Н	W	2-0	Erskine				
4-6	Н	L	2-6	Georgia				
4-7	Н	W	2-1	Georgia				
4-9	Н	W	17-1	Presbyterian				
4-12	Н	L	0-9	Duke				
4-14	Α	W	6-1	Furman				
4-18	Α	W	5-3	Birmingham-Southern				
4-19	Α	L	4-6	Alabama				
4-20	Α	L	0-2	Ole Miss				
4-21	Α	L	2-6	Ole Miss				
4-23	Α	W	4-0	Erskine				
4-25	Н	L	4-12	Virginia Tech				
4-26	Н	L	2-3	Davidson				
4-27	Н	W	4-3	Newberry				
4-30	Н	T ⁽¹³⁾	3-3	Furman				
5-3	Н	W	5-3	The Citadel				
5-4	Α	W	3-0	Newberry				
5-7	Н	L	0-1	Mississippi College				
5-8	Н	W	4-1	Mississippi College				

1004 (6 10)

		19	924	(6-10)
H	ead Co	oach -	L.V.H.	Durfee (3rd Season)
Date	Site	W-L	Score	Opponent
3-28	Н	L	5-19	Georgia
3-29	Н	L	4-11	Georgia
4-15	Α	L	1-4	Furman
4-16	Н	L	4-7	Presbyterian
4-17	Н	W	6-0	\$ South Carolina
4-19	Α	L	0-7	Wofford
4-22	N1	L	4-11	Furman
4-26	Н	L	1-14	Oglethorpe
4-28	Н	L	7-12	Wofford
5-3	Н	L	3-7	Furman
5-5	Н	W	4-1	Erskine
5-7	Α	W	4-1	Erskine
5-8	N2	W	4-1	Presbyterian
5-9	Α	L	2-7	Newberry
5-10	Α	W	8-7	South Carolina
5-12	N2	W	10-3	The Citadel
\$ - 1	no-hit	game;	N1 -	Anderson, S.C.; N2 -

Laurens S.C.

1925 (11-14)

				-
н	ead C	oach ·	 Thomas 	s May (1st Season)
Date	Site	W-L	Score	Opponent
3-20	Α	L	0-4	Georgia Tech
3-21	Α	L	0-6	Georgia Tech
3-30	Α	L	1-7	Georgia
3-31	Α	L	0-6	Georgia
4-2	Н	W	7-3	North Georgia
4-3	Н	L	6-9	North Georgia
4-4	Н	W	11-2	North Georgia
4-6	Н	W	5-4	Wofford
4-7	Н	W	4-2	Wofford

4-11	Н	L	3-7	Furman
4-13	Н	L	0-5	Michigan
4-14	Н	L	1-7	Michigan
4-17	Н	W	3-2	Presbyterian
4-18	Α	L	2-13	Wofford
4-21	Н	W ⁽¹³⁾	9-8	Tennessee
4-22	Α	L	4-7	Furman
4-24	Н	W	6-2	South Carolina
4-29	Α	W ⁽¹²⁾	2-1	Erskine
4-30	N1	L	2-9	Presbyterian
5-1	Α	L	8-9	Newberry
5-2	Α	L	7-8	South Carolina
5-4	N2	W	7-5	Auburn
5-8	Н	L	1-4	Virginia Tech
5-11	Н	W ⁽¹⁰⁾	9-8	Erskine
5-13	Н	W	6-4	The Citadel
N1 -	Laure	ns, S.C	.; N2 ·	Anderson, S.C.

1926 (8-11)

H	Head Coach - Cul Richards (1st Season)					
Date	Site	W-L	Score	Opponent		
3-19	Α	L	2-5	Georgia Tech		
3-20	Α	W ⁽¹⁰⁾	6-5	Georgia Tech		
3-25	Н	L	5-9	Furman		
3-27	Α	L	1-2	Furman		
4-3	Α	L	5-6	Wofford		
4-7	Α	L	0-10	Auburn		
4-8	Α	L	0-7	Auburn		
4-13	Н	W ⁽¹⁰⁾	7-6	Presbyterian		
4-15	Α	W ⁽¹⁰⁾	8-2	Erskine		
4-16	Α	L	0-4	Newberry		
4-17	Α	L	0-3	South Carolina		
4-21	Н	W	11-5	NC State		
4-22	Н	W	9-0	Davidson		
4-23	Н	W	8-3	The Citadel		
4-26	Н	W	12-0	Wofford		
4-28	N1	L	1-5	Presbyterian		
5-3	Н	L	0-2	Newberry		
5-4	Н	L	2-3	Erskine		
5-7	Н	W	10-3	Duke		
N1 -	N1 - Laurens, S.C.					

1927 (11-13-1)

H	lead	Coach	- Tink	Gillam (1st Season)		
Date	Site	W-L	Score	Opponent		
3-18	Α	L	5-11	Georgia Tech		
3-19	Α	L	1-10	Georgia Tech		
3-25	Н	W ⁽¹⁰⁾	3-2	Erskine		
3-28	Н	L	7-10	Georgia		
3-29	Н	L	8-10	Georgia		
4-1	Α	L	3-6	Oglethorpe		
4-2	Α	L	1-5	Oglethorpe		
4-8	Н	W	4-3	South Carolina		
4-9	Н	W	10-6	Davidson		
4-11	Н	W	5-4	Newberry		
4-13	Α	L ⁽¹¹⁾	8-9	South Carolina		
4-14	Α	W	16-4	Newberry		
4-15	Α	W	12-4	Presbyterian		
4-16	Α	W	11-3	Erskine		
4-20	Н	L	5-11	Auburn		
4-22	Α	L	4-8	Georgia		
4-23	Α	L	0-9	# Georgia		
4-27	Н	W	6-5	Furman		
4-28	Н	L	6-7	Presbyterian		
5-4	Α	L	2-6	Auburn		
5-5	Α	T ⁽⁶⁾	3-3	Auburn		
5-9	Н	W	7-0	NC State		
5-10	Н	W	4-1	The Citadel		
5-12	Α	L ⁽¹⁰⁾	1-2	Furman		
5-13	Н	W	7-4	Wofford		
# - fc	# - forfeited game					

1928 (12-9-2)

Head Coach - Joe Guyon (1st Season)

Date	Site	W-L	Score	Opponent
3-23	Α	L	4-14	Georgia Tech
3-24	Α	L	5-7	Georgia Tech
4-2	Α	L	2-6	Auburn
4-3	Α	T ⁽⁸⁾	6-6	Auburn
4-4	Α	W	2-1	Florida
4-5	Α	L	6-10	Florida
4-7	Α	W	12-6	Mercer
4-12	Н	L ⁽⁷⁾	2-4	Michigan ⁽¹⁾
4-12	Н	L ⁽⁷⁾	2-6	Michigan ⁽²⁾
4-13	Н	W	6-0	South Carolina
4-16	Н	W	11-1	Presbyterian
4-17	Α	W	6-3	Newberry
4-18	Α	T ⁽¹¹⁾	3-3	South Carolina
4-21	Α	W	7-3	The Citadel

4-24	Α	L	1-4	Erskine
4-26	Н	W	6-0	Presbyterian
4-27	Н	W	6-2	Newberry
4-30	Α	W ⁽¹⁰⁾	8-6	Furman
5-2	Н	L	3-11	Auburn
5-3	Н	L	6-9	Auburn
5-4	Н	W	6-5	Auburn
5-9	Н	W	7-2	Furman
5-11	н	w	4-3	Frskine

1929 (15-11-1)

"State Champions"

	State Champions					
			uyon (2nd Season)			
Date	Site	W-L	Score	Opponent		
3-22	Α	L	3-5	Georgia		
3-23	Α	L	2-4	Georgia		
4-1	Н	L ⁽¹¹⁾	0-2	South Carolina		
4-3	Α	L	1-2	Wofford		
4-5	Н	L	3-4	Georgia		
4-6	Н	W	9-7	Georgia		
4-10	Н	L	3-10	Michigan		
4-11	Н	L	4-16	Michigan		
4-12	Α	L	2-5	Georgia Tech		
4-13	Α	W	7-4	Georgia Tech		
4-15	Α	T ⁽¹²⁾	6-6	Auburn		
4-16	Α	W	4-3	Auburn		
4-17	Α	L	2-9	Oglethorpe		
4-18	Α	W	4-2	Oglethorpe		
4-20	Α	W	10-3	Furman		
4-23	Н	W	3-0	Newberry		
4-24	Н	W ⁽¹⁰⁾	6-5	Presbyterian		
4-26	Н	W	3-0	Erskine		
4-27	Н	W	6-1	Furman		
4-29	Н	W	3-2	Wofford		
4-30	Н	L	4-5	Oglethorpe		
5-3	Α	W ⁽¹⁰⁾	1-0	Erskine		
5-7	Α	W	7-1	Presbyterian		
5-8	Α	W	3-0	Newberry		
5-9	Α	L	6-8	South Carolina		
5-11	Α	W ⁽⁷⁾	4-0	The Citadel ⁽¹⁾		
5-11	Α	W ⁽⁷⁾	6-5	The Citadel ⁽²⁾		

1930 (9-14)

Head Coach - Joe Guyon (3rd Season)

Date	Site	W-L	Score	Opponent
3-28	Α	L	9-10	Georgia Tech
3-29	Α	L	1-4	Georgia Tech
3-31	Α	L	3-7	Oglethorpe
4-1	Α	L	4-5	Oglethorpe
4-4	Α	W	8-5	Wofford
4-5	Н	L	4-7	Erskine
4-7	Н	L	2-5	Florida
4-8	Н	W	9-3	Florida
4-11	Н	W	11-5	Wofford
4-15	Α	W	4-3	Furman
4-17	Н	L	4-8	Newberry
4-19	Н	W	4-1	South Carolina(1)
4-19	Н	L	2-9	South Carolina(2)
4-22	Н	W	7-6	Furman
4-26	Α	W	9-6	The Citadel
4-28	Α	L	2-18	South Carolina
4-29	Α	L ⁽¹⁰⁾	3-5	South Carolina
4-30	Α	W	15-0	Newberry
5-1	Α	L	7-9	Presbyterian
5-2	Α	L ⁽¹¹⁾	4-5	Erskine
5-5	Н	L ⁽¹¹⁾	3-4	Auburn
5-6	Н	L ⁽¹⁰⁾	10-14	Auburn
5-9	N1	W	12-6	The Citadel
			_	

N1 - Anderson, S.C.

1931 (6-2)

H	Head Coach - Joe Guyon (4th Season)						
Date	Site	W-L	Score	Opponent			
4-9	Н	W	6-3	Newberry			
4-30	Н	W	14-4	Davidson			
5-2	Α	L	1-10	South Carolina			
5-4	Α	W	6-2	The Citadel			
5-11	Н	W	6-1	The Citadel			
5-12	Н	W	3-2	The Citadel			
5-13	Н	W	5-4	South Carolina			
5-14	Н	L	1-5	South Carolina			
N.I	771						

Note: The season was shortened due to an outbreak of meningitis on campus in April.

1932 (14-6)

"State Champions"

H	lead	Coach	- Jess	Neely (1st Season)
Date	Site	W-L	Score	Opponent
3-24	Н	L	3-4	Georgia

3-25	Н	L	8-11	Georgia
4-4	Н	W	9-3	Newberry
4-5	Н	L	2-3	Newberry
4-7	Α	W	7-1	Presbyterian
4-15	Α	L	0-4	South Carolina
4-16	Α	W	10-4	South Carolina
4-18	Α	W	14-1	Erskine
4-19	Α	W ⁽¹⁾	0) 2-1	Erskine
4-21	Н	W	14-5	Presbyterian(1)
4-21	Н	W ⁽⁷⁾	14-1	Presbyterian(2)
4-22	Н	W ⁽¹⁾	o) 12-11	Presbyterian
4-26	Н	W	13-9	South Carolina(1)
4-26	Н	L ⁽⁷⁾	2-5	South Carolina(2)
5-3	Α	W	10-4	Newberry
5-4	Α	L	2-4	Newberry
5-9	Н	W	13-10	Erskine
5-10	Н	W	3-0	Erskine
		W	10-9	South Carolina
5-12	Н	AA	100	

1933 (10-10)

Head Coach - Jess Neely (2nd Season)					
Date	Site	W-L	Score	Opponent	
3-24	Н	L	11-14	Georgia	
3-30	Α	L	4-5	South Carolina	
3-31	Α	L	0-6	South Carolina	
4-3	N1	W	11-4	Erskine	
4-4	N1	L	4-5	Erskine	
4-6	Α	W	13-7	Presbyterian	
4-7	Α	L	3-8	Presbyterian	
4-10	Н	W	9-2	Newberry	
4-11	Н	W	6-5	Newberry	
4-13	Α	L	4-6	Furman	
4-14	Н	W	4-1	Furman	
4-17	Н	L	3-4	South Carolina	
4-20	Α	L	0-3	# Erskine	
4-21	Н	W	6-3	Erskine	
4-25	Н	W	15-11	Presbyterian(1)	
4-25	Н	W ⁽⁷⁾	3-0	Presbyterian ⁽²⁾	
4-27	Α	L	8-9	Newberry	
4-28	Α	W	6-1	Newberry	
5-1	Α	W	9-8	Furman	
5-2	Н	L ⁽⁷⁾	1-4	Furman	
# - no-hit game: N1 - Anderson S.C.					

- no-hit game; N1 - Anderson, S.C.

1934 (8-8-1)

	1934 (0-0-1)								
H	Head Coach - Jess Neely (3rd Season)								
Date	Site	W-L	Score	Opponent					
3-30	Н	L	6-7	Duke					
3-31	Н	W	10-5	Duke					
4-4	Н	L	9-11	Newberry					
4-5	Н	L	7-8	Furman					
4-7	Н	T ⁽¹¹⁾	7-7	NC State					
4-9	Α	W	15-8	Presbyterian					
4-10	Α	W	5-3	Erskine					
4-12	Н	L	1-8	South Carolina					
4-21	Α	L	7-8	Furman					
4-25	Н	W	8-2	Presbyterian					
4-26	Н	W ⁽¹²⁾	3-2	Erskine					
4-27	Α	L	4-5	Newberry					
5-1	Н	W	5-0	Wofford					
5-2	Α	L	4-6	South Carolina					
5-3	Α	W	9-6	Wofford					
5-7	N1	W	5-2	Georgia					
5-8	N1	L	3-4	Georgia					
N1 -	Gaine	N1 - Gainesville, Ga.							

1935 (16-7-1)

'State Champions"

H	lead	Coach	- Jess N	Neely (4th Season)
Date	Site	W-L	Score	Opponent
3-25	Н	W	5-0	Michigan State
3-30	Α	L	1-5	NC State
4-2	Α	L	8-12	Duke ⁽¹⁾
4-2	Α	W ⁽⁷⁾	3-0	Duke ⁽²⁾
4-5	Н	W	4-0	Georgia Tech
4-9	Н	W	10-2	Presbyterian
4-12	Α	L	0-2	Georgia
4-13	Α	W	4-3	Georgia
4-15	Α	W	12-3	Wofford
4-16	Н	W	5-4	South Carolina
4-19	Н	W	7-2	Georgia
4-20	Н	W	6-4	Georgia
4-22	Н	L	1-7	Newberry
4-24	Α	T ⁽¹⁰⁾	4-4	Furman
4-25	Н	W	5-1	Wofford
4-26	Α	W	10-2	Georgia Tech
4-27	Α	L	0-6	Georgia Tech(1)
4-27	Α	L(7)	1-2	Georgia Tech(2)

4-30	Н	W	5-0	Erskine
5-1	Α	W	6-3	Presbyterian
5-2	Α	W	4-2	Erskine
5-7	Н	W	3-2	Furman ⁽¹⁾
5-7	Н	W ⁽⁷⁾	1-0	Furman ⁽²⁾
5_9	Δ	1	0-2	South Carolina

1936 (6-11)

Head Coach - Jess Neely (5th Season) Date Site W-L Score Opponent 3-30 H L 0-18 Michigan State L⁽⁷⁾ 4-3 н 0-6 Georgia н 4-4 - 1 3-8 Georgia 4-11 H L 3-6 Erskine 4-13 Α 0-6 Erskine 4-16 H L 4-9 Cincinnati 4-17 H w 10-8 Presbyterian 4-20 H W 7-1 The Citadel 4-21 H W 6-1 The Citadel 4-24 Α W 7-1 ^ South Carolina 4-28 Α [(7) 2-6 Presbyterian 5-1 Н L 5-12 NC State 5-5 H L 5-6 South Carolina 5-8 2-6 Georgia W 5-4 Georgia 5-11 H W 2-0 0-3 Newberry 5-13 A ^ - Clemson's first night game

	1937 (7-12)						
Н	Head Coach - Jess Neely (6th Season)						
Date	Site	W-L	Score	Opponent			
3-30	Н	L	1-8	Ohio			
4-2	Н	L	1-13	Georgia			
4-3	Н	W	3-2	Georgia			
4-7	Α	L	3-23	Erskine			
4-9	Α	L	0-5	Newberry			
4-10	Α	L	2-3	Wofford			
4-12	Α	L	7-10	The Citadel			
4-13	Α	L	0-3	The Citadel			
4-15	Α	W	5-4	Presbyterian			
4-16	Н	L	2-5	Furman			
4-20	Н	W	6-5	Erskine			
4-22	Н	L	0-1	Newberry			
4-24	Н	W	9-4	Wofford			
4-27	Α	L	3-4	South Carolina			
5-3	Α	W	11-9	Georgia			
5-4	Α	W	6-1	Georgia			
5-6	Α	L	5-6	Presbyterian			
5-8	Н	L	4-5	South Carolina			
5-10	Α	W	14-8	Furman			

1938 (6-12)

H	lead	Coach	- Jess N	Neely (7th Season)	
Date	Site	W-L	Score	Opponent	
3-31	Α	W	9-5	Wofford	
4-4	Α	L	5-9	Newberry	
4-6	Н	W	7-6	Erskine	
4-11	N1	L	3-4	Erskine	
4-13	Н	W	4-2	Presbyterian	
4-14	Α	L	11-14	Georgia	
4-15	Н	W	10-8	Newberry	
4-16	Н	L ⁽¹⁰⁾	5-6	Davidson	
4-19	Н	L	5-7	Georgia	
4-22	Α	W	15-5	Presbyterian	
4-25	Н	L	0-3	The Citadel	
4-26	Н	L	2-10	The Citadel	
4-28	Α	L	7-14	Furman	
5-2	Α	L	2-7	Davidson	
5-3	Н	L	3-12	South Carolina	
5-9	Н	W	6-1	Wofford	
5-10	Α	L	0-3	South Carolina	
5-11	Н	L	4-6	Furman	
N1 - Anderson, S.C.					

1939 (10-7)

Не	Head Coach - Randy Hinson (1st Season)					
Date	Site	W-L	Score	Opponent		
4-3	Α	L	0-6	Georgia		
4-4	Α	L	4-27	Georgia		
4-8	Н	W	12-7	Ohio		
4-10	Н	L	7-11	Georgia		
4-14	Н	W	4-1	Newberry		
4-15	Α	L	0-2	Erskine		
4-18	Α	W	2-0	Wofford		
4-20	Н	W	10-7	Wofford		
4-22	Н	W	10-7	Presbyterian		
4-27	Н	W	9-7	South Carolina		
4-29	Α	L	2-11	Newberry		

5-1	Α	W ⁽¹⁰⁾	7-5	South Carolina
5-2	Α	W	4-0	The Citadel
5-3	Α	L	2-7	The Citadel
5-5	Н	L	4-6	Erskine
5-12	Α	W	9-7	Furman
5-13	н	w	8-4	Furman

1940 (12-2-2)

Head Coach - Randy Hinson (2nd Season) Date Site W-L Score Opponent 3-23 H W 15-2 3-25 H T⁽⁷⁾ 3-3 Davidson Michigan State 4-1 H W 13-7 Wofford 4-6 Α W⁽¹⁰⁾ 6-5 Erskine 4-11 A W 7-6 South Carolina 4-15 H W 11-5 Presbyterian Furman 4-18 Α Τ 13-13 4-23 н - 1 3-4 Erskine 4-26 H W 7-1 South Carolina 4-27 W 12-1 Presbyterian 4-29 Α W 7-2 Wofford Н W 16-9 Furman 5-8 N1 W 12-1 The Citadel 5-9 N1 W 18-12 The Citadel 5-11 H L 4-10 North Carolina W Α 8-5 N1 - Sumter, S.C.

1941 (10-6)

Head Coach - Tom Rogers (1st Season) Date Site W-L Score Opponent

3-25 H L 4-5 Michigan State 4-5 H L 10-14 Presbyterian 4-8 H L 7-12 Georgia 4-11 H W 9-0 Furman 4-12 A W 3-1 Erskine 4-15 A L 2-3 Georgia 4-18 A L 5-7 Furman 4-19 H W 10-2 Erskine 4-22 H W 10-1 Wofford 4-25 H W 3-1 South Carolina 4-26 A W 24-8 Wofford 4-28 H W 22-0 Presbyterian 5-3 H W 11-7 Newberry 5-8 A L 3-5 South Carolina 5-10 A W 8-1 Newberry					
4-8 H L 7-12 Georgia 4-11 H W 9-0 Furman 4-12 A W 3-1 Erskine 4-15 A L 2-3 Georgia 4-18 A L 5-7 Furman 4-19 H W 10-2 Erskine 4-22 H W 10-1 Wofford 4-25 H W 24-8 Wofford 4-26 A W 24-8 Wofford 4-28 H W 22-0 Presbyterian 5-3 H W 11-7 Newberry 5-6 N1 W 8-6 Georgia 5-8 A L 3-5 South Carolina	3-25	Н	L	4-5	Michigan State
4-11 H W 9-0 Furman 4-12 A W 3-1 Erskine 4-15 A L 2-3 Georgia 4-18 A L 5-7 Furman 4-19 H W 10-2 Erskine 4-22 H W 10-1 Wofford 4-25 H W 3-1 South Carolina 4-26 A W 24-8 Wofford 4-28 H W 22-0 Presbyterian 5-3 H W 11-7 Newberry 5-6 N1 W 8-6 Georgia 5-8 A L 3-5 South Carolina	4-5	Н	L	10-14	Presbyterian
4-12 A W 3-1 Erskine 4-15 A L 2-3 Georgia 4-18 A L 5-7 Furman 4-19 H W 10-2 Erskine 4-22 H W 10-1 Wofford 4-25 H W 3-1 South Carolina 4-26 A W 24-8 Wofford 4-28 H W 22-0 Presbyterian 5-3 H W 11-7 Newberry 5-6 N1 W 8-6 Georgia 5-8 A L 3-5 South Carolina	4-8	Н	L	7-12	Georgia
4-15 A L 2-3 Georgia 4-18 A L 5-7 Furman 4-19 H W 10-2 Erskine 4-22 H W 10-1 Wofford 4-25 H W 3-1 South Carolina 4-26 A W 24-8 Wofford 4-28 H W 22-0 Presbyterian 5-3 H W 11-7 Newberry 5-6 N1 W 8-6 Georgia 5-8 A L 3-5 South Carolina	4-11	Н	W	9-0	Furman
4-18 A L 5-7 Furman 4-19 H W 10-2 Erskine 4-22 H W 10-1 Wofford 4-25 H W 3-1 South Carolina 4-26 A W 24-8 Wofford 4-28 H W 22-0 Presbyterian 5-3 H W 11-7 Newberry 5-6 N1 W 8-6 Georgia 5-8 A L 3-5 South Carolina	4-12	Α	W	3-1	Erskine
4-19 H W 10-2 Erskine 4-22 H W 10-1 Wofford 4-25 H W 3-1 South Carolina 4-26 A W 24-8 Wofford 4-28 H W 22-0 Presbyterian 5-3 H W 11-7 Newberry 5-6 N1 W 8-6 Georgia 5-8 A L 3-5 South Carolina	4-15	Α	L	2-3	Georgia
4-22 H W 10-1 Wofford 4-25 H W 3-1 South Carolina 4-26 A W 24-8 Wofford 4-28 H W 22-0 Presbyterian 5-3 H W 11-7 Newberry 5-6 N1 W 8-6 Georgia 5-8 A L 3-5 South Carolina	4-18	Α	L	5-7	Furman
4-25 H W 3-1 South Carolina 4-26 A W 24-8 Wofford 4-28 H W 22-0 Presbyterian 5-3 H W 11-7 Newberry 5-6 N1 W 8-6 Georgia 5-8 A L 3-5 South Carolina	4-19	Н	W	10-2	Erskine
4-26 A W 24-8 Wofford 4-28 H W 22-0 Presbyterian 5-3 H W 11-7 Newberry 5-6 N1 W 8-6 Georgia 5-8 A L 3-5 South Carolina	4-22	Н	W	10-1	Wofford
4-28 H W 22-0 Presbyterian 5-3 H W 11-7 Newberry 5-6 N1 W 8-6 Georgia 5-8 A L 3-5 South Carolina	4-25	Н	W	3-1	South Carolina
5-3 H W 11-7 Newberry 5-6 N1 W 8-6 Georgia 5-8 A L 3-5 South Carolina	4-26	Α	W	24-8	Wofford
5-6 N1 W 8-6 Georgia 5-8 A L 3-5 South Carolina	4-28	Н	W	22-0	Presbyterian
5-8 A L 3-5 South Carolina	5-3	Н	W	11-7	Newberry
	5-6	N1	W	8-6	Georgia
5-10 A W 8-1 Newberry	5-8	Α	L	3-5	South Carolina
	5-10	Α	W	8-1	Newberry

N1 - Elberton, Ga.

Head Coach - Tom Rogers (2nd Season) Date Site W-L Score Opponent 3-25 H L 3-5 Duke 3-26 H L 3-14 Duke Newberry 3-28 H W 14-3 4-1 H L 5-11 Michigan State W 8-1 Erskine 6-13 Georgia 4-10 Н W 18-9 4-14 H W⁽¹²⁾ 9-8 Georgia L⁽¹⁰⁾ 11-12 Α Presbyterian L⁽¹⁰⁾ Newberry Н W South Carolina L⁽¹⁰⁾ 11-12 4-27 Α Furman Н W 10-3 Wofford W 13-5 Wofford 5-2 Α

1942 (8-8)

9-5 1943 (12-3)

Furman

South Carolina

1-7

H L

W

5-6

Head Coach - Frank Howard (1st Season) Date Site W-L Score Opponent 3-31 A W 12-4 Davidson 21-0 W Davidson H W 13-12 4-5 Newberry 4-8 A W 21-4 Furman 4-10 A 6-8 Newberry 4-14 H W⁽⁷⁾ 19-3 Davidson 4-15 H W 13-12 Furman 4-17 н W 13-12 Presbyterian 4-20 A W 8-1 Georgia 4-24 Α W 5-4 Georgia Tech 4-28 Α 4-7 Presbyterian 4-29 н W 8-2 Furman Н W 20-8 Georgia 5-7 6-14 Georgia Tech H W⁽¹⁰⁾ 11-10 5-8 Georgia Tech

1944 - NO TEAM

1945 (7-6)

H	lead	Coach	ı - Walte	r Cox (1st Season)
Date	Site	W-L	Score	Opponent
3-31	Н	W	14-7	Wofford
4-4	Α	W	15-14	Wofford
4-6	Α	W	7-5	Newberry
4-7	Α	L	0-6	Newberry
4-13	Α	L	7-8	Presbyterian
4-20	Н	L	2-12	Presbyterian
4-21	Н	L	6-12	Presbyterian
4-27	Н	W	6-4	South Carolina
4-30	Н	W	9-2	Wofford
5-4	Α	L	7-11	South Carolina
5-5	Α	L	0-4	South Carolina
5-9	Α	W	4-2	Wofford
5-11	Н	W	3-2	Newberry

1946 (12-5)

не	ad C	oacn -	Kandy	Hinson (3rd Season)
Date	Site	W-L	Score	Opponent
3-29	Н	W	6-0	# Erskine
4-3	Α	L	1-2	South Carolina
4-5	Н	W	23-0	Georgia
4-6	Н	L	9-16	Georgia
4-9	Н	W	5-4	Davidson
4-12	N1	L ⁽¹¹⁾	8-9	Georgia
4-13	Α	W	10-6	Georgia
4-19	Н	W	8-5	Presbyterian
4-20	Α	L	5-7	Newberry
4-23	Α	W	4-2	Furman
4-26	Α	W	5-1	Erskine
4-30	Α	W	9-2	Wofford
5-6	Н	L	1-6	Newberry
5-7	Н	W	8-0	Wofford
5-11	Α	W	8-3	Davidson
5-13	Н	W	2-1	Furman
5-18	Н	W	12-2	South Carolina

1947 (24-5 OVERALL; 13-2 SoCON, 1st)

- no-hit game; N1 - Thomson, Ga.

SoCon Champion NCAA Eastern Finals

He	ad C	oach -	Randy	Hinson (4th Season)
Date	Site	W-L	Score	Opponent
3-25	Н	W	10-9	* NC State
3-28	Н	W	10-9	* Duke
3-29	Н	L	11-13	* Duke
4-3	Α	W	8-2	Presbyterian
4-7	Н	W	4-3	Wofford
4-8	Н	W	2-1	* Davidson
4-11	Α	W	4-1	* South Carolina
4-12	Α	W	17-8	* South Carolina
4-17	Н	W	7-2	Georgia
4-18	Α	W	14-4	* The Citadel
4-21	Α	L	7-8	Georgia
4-24	Н	W	9-4	Newberry
4-26	Α	W	10-5	Newberry
4-30	Н	W ⁽⁷⁾	8-5	* The Citadel
5-2	Α	W	5-4	Erskine
5-3	Α	W	11-5	Wofford
5-5	Н	W	19-7	* Furman
5-6	Α	L	4-7	* Furman
5-9	Н	W	3-2	Erskine
5-10	Α	W	15-1	* Davidson
5-13	Н	W	9-6	* Furman
5-14	Α	W	13-3	* Furman
5-23	Н	W	17-3	* South Carolina
5-24	Н	W	10-8	* South Carolina
6-12	N1	W	8-3	# Auburn
6-13	N1	W	1-0	# Alabama
6-14	N1	L	2-8	# Alabama ⁽¹⁾
6-14	N1	W	4-1	# Alabama(2)
6-20	Α	L	3-7	\$ Yale

^{* -} SoCon game; # - NCAA Southern Playoffs; \$ - NCAA Eastern Finals; N1 - Charlotte, N.C.

1948 (14-12-1 OVERALL; 8-8-1 SoCON)

H	lead	Coach	 Walte 	er Cox (2nd Season)
Date	Site	W-L	Score	Opponent
3-22	Н	T ⁽¹⁰⁾	8-8	* Virginia Tech
3-24	Н	L	3-5	* Duke
3-25	Н	L	2-3	* Duke
3-30	Н	L	4-5	Ohio
4-1	Н	L	1-4	* Washington and Lee
4-5	Н	W	5-0	* Davidson
4-9	Н	L	1-12	* North Carolina
4-10	Α	L ⁽¹⁰⁾	6-7	* Davidson
4-12	Α	L	2-5	Georgia
4-16	н	L	4-7	* South Carolina

4-1/	п	VV	11-2	South Carollia
4-19	Н	W	7-6	* Furman
4-23	Н	W	9-2	Presbyterian
4-24	Α	L	4-5	Newberry
4-28	Α	L	8-11	* Furman
4-30	Α	W	8-1	Wofford
5-1	Α	W	3-1	Erskine
5-3	Н	L	1-3	* Furman
5-5	Α	W	2-1	Presbyterian
5-7	Н	W	16-10	Wofford
5-10	Α	W	5-4	* Furman
5-14	Н	W	13-9	Newberry
5-15	N1	L	2-8	Erskine
5-18	Н	W	4-3	* The Citadel
5-21	Α	W	7-2	* South Carolina
5-22	Α	W	6-5	* South Carolina
5-25	Α	W	6-4	* The Citadel
* - Sc	Con	game	; N1 - A	nderson, S.C.

1949 (11-12 OVERALL; 10-5 SoCON)

H	lead	Coach	- Walte	er Cox (3rd Season)
Date		W-L	Score	
3-26	Н	W	8-1	* Davidson
3-30	Н	W	13-3	* Duke
3-31	Н		16-18	
4-1	Α	W	4-3	Presbyterian
4-4	Н	L	6-12	
4-9	Н	L	5-19	
4-15	Α	L	7-9	Florida
4-16	Α	L ⁽¹⁰⁾	13-14	Florida
4-18	Н	L 1	18-20	Wofford
4-19		W	9-6	* Furman
4-23	Α	L ⁽⁷⁾	0-2	* The Citadel(1)
4-23	Α	W ⁽⁷⁾	5-0	* The Citadel ⁽²⁾
4-26	Α	L	9-10	Newberry
4-27	Α	W	16-3	* Furman
5-2	Н	W ⁽¹⁰⁾	6-5	* Furman
5-4	Α	L		Wofford
5-6	Н	W ⁽¹¹⁾		* South Carolina
5-10	Α	W ⁽¹²⁾	4-3	* Furman
5-13	Н	W	10-5	
5-14	Н	W	16-4	* The Citadel
5-16	N1	L	1-6	* NC State
5-20	Α	L	2-4	* South Carolina
5-21	Α	L	6-7	* South Carolina
				aurinburg, N.C.

1950 (20-11 OVERALL; 13-3 SoCON)

NCAA District III Playoffs

H	lead			er Cox (4th Season)
Date	Site	W-L	Score	Opponent
3-24	Н	W	14-12	Michigan State
3-25	Н	L	5-18	Michigan State
3-29	Н	L	8-9	* Duke
3-30	Н	W	17-6	* Duke
4-1	Α	W	15-2	Presbyterian
4-6	N1	L	1-2	# Bradley
4-6	Α	L	0-6	# Rollins
4-7	N1	W	9-1	# Bradley
4-8	Α	W	13-9	# Rollins
4-11	Н	W ⁽¹⁰	⁰⁾ 11-10	Presbyterian
4-12	Α	L	5-8	Georgia
4-15	Н	W	13-11	* Davidson
4-17	Н	W	7-3	Georgia
4-18	Н	W	12-0	* Furman
4-21	Α	W	16-4	* The Citadel
4-22	Α	W ⁽¹⁾		* The Citadel
4-26	Α	W	10-3	* Furman
4-29	Α	L	4-6	* Davidson
5-1	Н	W	21-6	* Furman
5-5	Α	W	14-5	* South Carolina
5-6	Α	L	2-10	* South Carolina
5-9	Α	W	11-7	* Furman
5-12	Н	W	19-10	* The Citadel
5-13	Н	W	12-11	* The Citadel
5-15	Н	W ⁽¹⁾	1) 8-7	* South Carolina
5-16	Н	W	18-9	* South Carolina
5-26	N2	L	2-14	+ Wake Forest
5-26	N2	W	1-0	+ Virginia Tech
5-27	N2	L	2-3	+ Maryland
6-8	N3	L	1-6	\$ Alabama
6-9	N3	L	2-4	\$ Kentucky

* - SoCon game; # - Rollins Invitational; + - SoCon Tournament; \$ - NCAA District III Playoffs; N1 - Winter Park, Fla.; N2 - Greensboro, N.C.; N3 - Kannapolis, N.C.

1331 (10 / OTERNEL, 10 L 000011)							
H	Head Coach - Walter Cox (5th Season)						
Date	Site	W-L	Score	Opponent			
3-23	Α	L	9-10	Rollins			
3-24	Α	L	2-5	Rollins			
3-26	Н	L	7-8	Michigan State			
3-27	Н	L	6-16	Michigan State			
4-4	Α	W	4-1	Erskine			
4-7	Α	W	12-5	* Davidson			
4-9	Н	W	8-6	* South Carolina			
4-10	Н	W	11-1	* South Carolina			
4-14	Α	W	15-5	* The Citadel(1)			
4-14	Α	W ⁽⁷⁾	3-1	* The Citadel(2)			
4-17	Н	W	26-13	* Furman			
4-20	Н	W	7-6	* The Citadel			
4-21	Н	W	12-3	* The Citadel			
4-25	Α	W	10-8	* Furman			
4-26	Α	W	4-3	* Duke			
4-27	Α	W	4-3	* North Carolina			
4-28	Α	L	5-7	* NC State			
4-30	Н	W	6-1	* Furman			
5-4	Н	W	20-2	* Davidson			
5-5	Н	L ⁽¹⁰⁾	8-12	* Wake Forest			
5-8	Α	W	12-2	* Furman			
5-11	N1	W	12-4	* South Carolina			
5-12	Α	W ⁽⁷⁾	16-5	* South Carolina			
5-18	N2	W	6-2	+ West Virginia			
5-19	N2	L	0-5	+ Duke			
* - S	oCon	game;	+ - Sc	Con Tournament; N1 -			
Orang	gebui	rg, S.C.	; N2 -	Greensboro, N.C.			

1952 (10-12 OVERALL: 10-10 SoCON)

193	2 (10	,-12 (JVER	MLL; 10-10 30CO			
H	Head Coach - Bob Smith (1st Season)						
Date	Site	W-L	Score	Opponent			
3-24	Н	L	3-13	Michigan State			
3-25	Н	L ⁽⁸⁾	1-5	. 0			
3-28		L	8-14	* Duke			
3-29		W	10-9	* Duke			
4-2	Н	W	21-5	* Davidson			
4-4	N1	W	5-2	* South Carolina			
4-5	Α	L	4-6	* South Carolina			
4-7	Н	L	5-12	* Wake Forest			
4-8	Н	L	14-16	* Wake Forest			
4-12	Α	L	3-4	* Davidson			
4-14	Α	L	2-6	* Duke			
4-15	Α	L	7-11	* Wake Forest			
4-18	Н	L	5-8	* The Citadel			
4-19	Н	W	14-4	* The Citadel			
4-23	Н	W	4-2	* Furman			
4-25	Н	L	3-4	* North Carolina			
4-29	Α	L ⁽¹⁵⁾	4-5				
5-3	Α	W ⁽¹⁰⁾	6-4	* The Citadel(1)			
5-3	Α	W ⁽⁷⁾	6-4	* The Citadel ⁽²⁾			
5-5	Н	W ⁽¹⁰⁾	12-11	* Furman ⁽¹⁾			
5-5	Н	W ⁽⁷⁾	5-4	* Furman ⁽²⁾			
5-9	Н	W	3-1	* South Carolina			
* - Sc	* - SoCon game; N1 - Orangeburg, S.C.						

1953 (11-6 OVERALL: 11-6 SoCON)

195	3 (1	T-0 0	VEK	ALL; 11-6 50CON
Н	lead	Coach -	- Bob S	Smith (2nd Season)
Date	Site	W-L	Score	Opponent
3-24	Н	W ⁽⁷⁾	4-3	* The Citadel(1)
3-24	Н	W ⁽⁸⁾	11-7	* The Citadel(2)
3-26	Н	L	4-5	* Duke
4-3	Α	L	4-5	* North Carolina
4-4	Α	W	8-4	* NC State
4-8	Α	W	15-1	* Furman
4-10	Н	W ⁽⁷⁾	7-0	* Davidson(1)
4-10	Н	W	6-4	* Davidson(2)
4-13	Н	W	13-4	* South Carolina
4-14	Н	L	7-9	* South Carolina
4-22	Н	W ⁽¹⁴⁾	13-12	* Furman
4-25	Α	L ⁽⁷⁾	4-6	* Furman
5-1	N1	W	5-0	* The Citadel
5-2	Α	L	1-5	* The Citadel
5-8	Α	W	2-0	#* South Carolina
5-9	Α	L	4-13	* South Carolina
5-11	N2	W	3-1	* Furman
* - Sc	Con	game;	# - no	-hit game; N1 - Orange

burg, S.C.; N2 - Anderson, S.C.

1954 (14-10 OVERALL; 8-4 ACC, 1st) ACC Champion

Head Coach - Bob Smith (3rd Season)

Date	Site	W-L	Score	Opponent
3-22	Α	W	3-2	Florida
3-23	Α	L	9-10	Florida
3-26	N1	W ⁽⁸⁾	7-4	Ohio State
3-26	Α	L	0-3	Rollins

3-27	N1	L	5-11	Ohio State
3-29	Н	W	19-4	Washington and Lee
3-30	Н	W	22-2	Washington and Lee
4-2	Н	W	5-1	* NC State
4-3	Н	W	8-4	* NC State
4-8	Α	W	5-2	Furman
4-13	Α	W	10-1	* South Carolina
4-15	Α	W	5-3	* Wake Forest
4-20	Α	W	5-0	* Wake Forest
4-23	Α	W	5-4	* Duke
4-24	Α	L	0-11	* Duke
4-30	Н	W(10	0) 4-3	* North Carolina
5-1	Н	L	8-10	* North Carolina
5-4	Н	W	2-0	* South Carolina
5-8	Α	L	2-3	* Maryland(1)
5-8	Α	L	0-3	* Maryland ⁽²⁾
5-12	Н	L	9-13	Furman
5-15	N2	W	11-0	Newberry
5-22	Н	L	10-11	\$ Virginia Tech
5-24	Α	L	1-7	\$ Virginia Tech
* - AC	C gai	me; \$ -	- NCAA	District III play-in game;

1955 (7-11 OVERALL: 5-9 ACC. 7th)

N1 - Winter Park, Fla.; N2 - Joanna, S.C.

193	3 (7		OVER	ALL, 3-3 ACC, 7
Н	lead (Coach	- Bob	Smith (4th Season)
Date	Site	W-L	Score	Opponent
3-29	N1	W	5-3	* Duke
4-2	Н	L ⁽⁷⁾	2-3	* NC State
4-7	Н	W	3-2	* Virginia
4-8	Н	W	11-8	* Virginia
4-12	Н	L	4-18	* Maryland ⁽¹⁾
4-12	Н	L ⁽⁷⁾	2-11	* Maryland ⁽²⁾
4-15	Α	L	4-6	Georgia Tech
4-16	Α	W	8-4	Georgia Tech
4-19	Α	W	7-2	Furman
4-22	Α	L	3-10	* Duke
4-23	Α	W	4-3	* North Carolina
4-25	Α	L	4-11	* Wake Forest
4-26	Α	W	12-10	* NC State
4-30	Н	L	3-4	* South Carolina
5-6	Н	L	11-15	* Wake Forest
5-7	Н	L	8-11	* North Carolina
5-11	Α	L	2-9	* South Carolina
5-14	Н	L	7-8	Furman

1956 (4-14-2 OVERALL; 2-10-2 ACC, 7th)

* - ACC game; N1 - Anderson, S.C.

	Head Coach - Bob Smith (5th Season)						
Date	Site	W-L	Score	Opponent			
3-23	Н	L	11-13	The Citadel			
3-24	Н	W	15-14	The Citadel			
3-26	Н	T	11-11	* Duke			
3-30	Α	L	3-7	* Virginia			
3-31	Α	L	6-9	* Virginia			
4-2	Α	W ⁽¹⁰	6-4	* Maryland			
4-9	Α	L	4-5	Furman			
4-13	Н	L	7-10	* NC State			
4-14	Н	T(4 1/	²⁾ 6-6	* Wake Forest			
4-18	Н	L	6-21	Georgia Tech			
4-20	Α	L ⁽⁷⁾	0-6	* Duke ⁽¹⁾			
4-20	Α	L ⁽⁷⁾	3-8	* Duke ⁽²⁾			
4-21	Α	L	2-4	* North Carolina			
4-25	Α	L	1-2	Georgia Tech			
4-27	Α	W	5-1	* South Carolina			
4-30	Н	L	9-18	* North Carolina			
5-3	Н	W	4-2	Furman			
5-7	Α	L ⁽⁸⁾	0-14	* Wake Forest			
5-8	Α	L	1-5	* NC State			
5-11	Н	L	3-12	* South Carolina			
* - A0	CC ga	ime					

1957 (6-12 OVERALL; 3-11 ACC, 8th)

Head Coach - Bob Smith (6th Season)

	ieau	Coacn	- DOD :	Simili (oth Season)
Date	Site	W-L	Score	Opponent
3-29	Н	L	2-6	* Virginia
3-30	Н	W	6-3	* Maryland
4-6	Н	W	6-3	Furman
4-9	Н	L	2-6	* Duke
4-12	Н	L	5-6	* NC State
4-13	Н	L	6-9	* Wake Forest
4-17	Α	L	1-2	* North Carolina
4-19	Α	L	2-6	* Duke
4-22	Α	L	2-8	* NC State
4-23	Α	L	1-6	* Wake Forest
4-27	Α	L	3-4	* South Carolina
4-29	Н	W	4-3	* North Carolina
5-1	Α	L	3-5	Furman
5-6	Α	W	5-0	Georgia Tech
5-7	Н	W ⁽¹⁰	7-6	Georgia Tech

5-10	Α	L	2-4	* Maryland
5-11	Α	L	3-8	* Virginia
5-14	Н	W	10-6	* South Carolina

* - ACC game

1958 (22-8 OVERALL; 11-3 ACC, 1st)

ACC Champion

College World Series Participant Head Coach - Bill Wilhelm (1st Season)

п	ead (Joach .	- DIII W	illielili (1st Season)
Date	Site	W-L	Score	Opponent
3-24	Н	W ⁽⁷⁾	7-5	Michigan State
3-27	Α	W	9-1	Furman
3-31	Α	W ⁽¹¹	5-4	The Citadel
4-2	Н	W	23-9	The Citadel
4-3	Н	L	2-3	Michigan State
4-4	Н	W	10-1	* Virginia
4-5	Н	W	6-2	* Maryland
4-8	Α	L	1-8	Georgia Tech
4-9	Н	W	2-1	* North Carolina
4-14	Α	W	10-4	* Virginia
4-15	Α	W	13-4	* Maryland
4-16	Α	W	6-5	* NC State
4-17	Н	W	12-8	* Wake Forest
4-21	Н	W	5-3	* South Carolina
4-25	Α	L	1-2	* North Carolina
4-26	Α	L	4-5	* Wake Forest
5-1	Α	W	8-1	* Duke
5-3	Α	W	15-11	* NC State
5-8	Н	W	11-6	Furman
5-9	Α	W	9-2	* South Carolina
5-12	Α	L	1-7	* Duke
5-19	N1	W	4-1	^ North Carolina
6-5	N1	L	6-8	\$ Florida
6-7	N1	W	4-2	\$ George Washington
6-7	N1	W ⁽¹⁰	8-5	\$ Florida State
6-9	N1	W	15-14	\$ Florida ⁽¹⁾
6-9	N1	W	3-1	\$ Florida ⁽²⁾
6-14	N2	W	4-1	! Arizona
6-15	N2	L	4-17	! Holy Cross
6-16	N2	L	3-5	! Western Michigan

^{* -} ACC game; ^ - ACC Playoffs; \$ - NCAA District III Playoffs; ! - College World Series: N1 - Gastonia, N.C.: N2 - Omaha, Neb.

1959 (24-8 OVERALL; 9-5 ACC, 1st)

ACC Champion

College World Series Participant Ranked No. 7 by Collegiate Baseball Head Coach - Bill Wilhelm (2nd Season)

Date	Site	W-L	Score	Opponent
3-23	Н	W	8-6	The Citadel
3-26	Н	W	6-1	Massachusetts
3-27	Н	W	13-1	* Virginia
3-28	N1	W	9-2	* Maryland
3-30	Α	W	8-2	Georgia
3-31	Н	W	16-8	Adelphi
4-1	Н	W	4-3	* Wake Forest
4-3	Α	W	11-0	* South Carolina
4-4	Α	W	6-4	Furman
4-6	Н	L	3-6	* North Carolina
4-7	Н	L	7-8	* NC State
4-14	Α	L	3-7	* Maryland
4-15	Α	L	3-4	* Virginia
4-24	Α	W	2-1	* North Carolina
4-25	Α	W	6-5	* Wake Forest
4-28	Н	W	2-1	Georgia
4-30	Α	W	12-7	* Duke
5-1	Α	W	10-0	* Duke
5-2	Α	L	2-9	* NC State
5-4	Н	W	5-2	Georgia Southern
5-5	Н	L	1-2	Georgia Southern
5-8	Н	W	10-1	Furman
5-9	Α	W	6-2	Oglethorpe
5-12	Н	W	10-1	* South Carolina
5-16	N2	W	4-2	^ Wake Forest
5-18	N3	W	9-7	^ North Carolina
6-4	N3	W	9-6	\$ Georgia Tech
6-5	N3	W	24-2	\$ Florida State
6-6	N3	W	5-0	\$ Florida State
6-13		L ⁽¹²⁾	2-3	! Arizona
6-14		W	7-1	! Colorado State
6-15	N4	L	0-7	! Penn State

* - ACC game; ^ - ACC Playoffs; \$ - NCAA District III Playoffs; ! - College World Series; N1 - Orangeburg, S.C.; N2 - Thomasville, N.C.; N3 - Gastonia, N.C.; N4 - Omaha, Neb.

1960 (11-10-1 OVERALL; 7-6 ACC, 4th)

Head Coach - Bill Wilhelm (3rd Season) Date Site W-L Score Opponent 3-21 Georgia Southern 3-22 A W⁽⁸⁾ 15-4 Georgia Southern 5-8 3-26 H W 16-6 The Citadel 3-31 H W 10-0 Georgia Tech H W 11-10 Georgia W 15-5 * Virginia H L 5-20 * Maryland 4-9 * North Carolina 4-0 Α 0-5 * NC State 4-16 A L * Virginia 4-19 W 6-2 Α 4-23 H W 12-10 * South Carolina 4-25 Α 1-4 Georgia 5-2 W 15-5 * Wake Forest(1) Н L⁽⁷⁾ 2-3 * Wake Forest(2) н 6-1 * Duke W Н 4-2 * Duke 5-4 H W 5-5 Α 1-2 * South Carolina 3-6 * North Carolina H L 5-9 5-10 H L⁽¹⁰⁾ 7-8 * NC State 5-13 H L 4-6 Furman 5-14 A L(11) 3-4 Furman * - ACC game

1961 (12-11 OVERALL; 6-8 ACC, 5th)

Н	Head Coach - Bill Wilhelm (4th Season)					
Date	Site	W-L	Score	Opponent		
3-24	Α	L	4-6	The Citadel		
3-25	Α	W	6-4	The Citadel		
4-1	Н	W	9-8	* Maryland		
4-1	Н	W	23-9	* Virginia		
4-4	Α	W	5-3	Georgia		
4-7	Н	L	5-8	* Duke		
4-8	Н	L	0-5	* Wake Forest		
4-11	Н	W	14-9	Furman		
4-14	Н	L	9-17	* North Carolina		
4-18	Н	W	21-5	* South Carolina		
4-21	Α	L	7-9	* Maryland		
4-22	Α	W	10-6	* Virginia		
4-25	Α	W	3-1	* South Carolina		
4-28	Α	L	2-9	* North Carolina		
4-29	Α	L ⁽⁷⁾	1-2	* NC State(1)		
4-29	Α	W	11-6	* NC State(2)		
5-2	Α	W	15-5	Georgia Tech		
5-5	Α	L	3-4	* Wake Forest		
5-6	Α	L	1-3	* Duke		
5-11	Н	W	20-2	Rollins		
5-12	Н	L ⁽⁶⁾	2-4	Rollins		
5-13	N1	W	7-4	% North Carolina		
5-15	Α	L ⁽⁶⁾	4-5	Furman		
* - AC	CC ga	me; %	- not co	unted in ACC standings		
N1 - Belmont, N.C.						

1962 (17-8 OVERALL; 8-6 ACC, T-3rd)

				LL, 0-0 ACC, 1-3				
Н	Head Coach - Bill Wilhelm (5th Season)							
Date	Site	W-L	Score	Opponent				
3-20	Α	L	2-10	Georgia				
3-23	Н	W	17-1	The Citadel				
3-24	Н	W	22-3	The Citadel				
3-30	Α	L	8-14	Florida State				
4-3	Н	W	6-3	Georgia				
4-7	Н	W	3-2	* Maryland				
4-10	Н	L	3-4	* Duke				
4-14	Α	W	3-2	* Maryland				
4-16	Α	W ⁽⁷⁾	11-2	* Virginia ⁽¹⁾				
4-16	Α	L	5-7	* Virginia ⁽²⁾				
4-19	Н	W	14-11	Florida State				
4-20	Н	W	6-4	* Wake Forest				
4-21	Α	W	9-6	Georgia Tech(1)				
4-21	Α	W ⁽⁷⁾	18-4	Georgia Tech(2)				
4-24	Α	W	5-4	* South Carolina				
4-27	Α	L	5-11	* North Carolina				
4-28	Α	W	9-2	* NC State				
5-2	Н	W	7-3	Furman				
5-4	Α	L	4-20	* Wake Forest				
5-5	Α	L	3-7	* Duke				
5-8	Н	W	27-17	* South Carolina				
5-11	Н	W	11-4	* North Carolina				
5-12	Н	L	0-1	* NC State				
5-14	N1	W	6-0	% Wake Forest				
5-15	Α	W	11-1	Furman				
* - AC	CC ga	me; %	- not co	unted in ACC standings				
N1 -	N1 - Belmont, N.C.							

1963 (15-11 OVERALL: 9-5 ACC, T-2nd) Head Coach - Bill Wilhelm (6th Season)

	Juu C	oucii	Dill Williciti (Oth Ocason)		
Date	Site	W-L	Score	Opponent	
3-21	Α	L	7-10	Florida State	
3-22	Α	W	12-7	Florida State	
3-23	Α	L	3-12	Florida State	
3-23	N1	W	17-4	Navy	
3-27	Α	W	6-4	Georgia Tech	
3-29	Α	W	7-4	The Citadel	
3-30	Α	L	3-7	# The Citadel	
4-3	Н	L	8-10	Georgia Tech	
4-8	Н	L	6-11	Georgia	
4-10	Α	L	2-5	Georgia	
4-12	Α	L	4-5	* Virginia	
4-13	Α	W	10-4	* Virginia	
4-15	Α	L	1-2	* Maryland	
4-16	Α	W ⁽¹³	7-3	* Maryland	
4-19	Н	W	14-7	* NC State	
4-20	Н	W	8-2	* North Carolina	
4-23	Н	W	9-2		
4-26	Α	L	5-14	* Wake Forest	
4-27	Α	W	5-1	* Duke	
5-3	Н	W	5-4	* Duke	
5-4	Н	L	8-14	* Wake Forest	
5-7	Α	W	6-5	Furman	
5-10	Α	W	12-11	* NC State	
5-11	Α	L	4-6	* North Carolina	
5-14	Α	W	5-1	†* South Carolina	
5-15	Н	W	11-6	Furman	
* - A0	CC ga	ame; #	# - no-l	hit game; † - Wilhelm's	
100th	ı vict	ory; N	1 - Tall	ahassee, Fla.	

1964 (13-13 OVERALL; 6-7 ACC, T-4th)

Head Coach - Bill Wilhelm (7th Season) Date Site W-L Score Opponent 3-19 5-8 Florida State 3-20 W 8-5 Florida State 3-20 N1 3-6 Tennessee 6-12 3-23 H W 9-3 3-24 H W 10-5 Yale 9-1 * Virginia 3-28 H 9-11 * Virginia L 3-6 * Maryland 3-30 H L 3-31 H 11-8 * Maryland 11-4 Cornell 4-9 W 11-9 Α Georgia Georgia 4-11 H 8-10 4-14 H 22-4 Georgia Tech 2-3 * NC State 4-17 3-4 * North Carolina 4-18 Α 5-3 * Duke 4-24 Α W 4-25 Α [(11 3-4 * Wake Forest 4-28 W 4-2 Α * South Carolina 0-3 * Wake Forest 5-1 Н L 5-6 Α W 1-0 Furman 5-8 H W 9-4 * NC State 5-12 * North Carolina 5-9 н 1 5-12 H W 5-3 * South Carolina 5-13 н L 9-10 Furman

1965 (18-10-2 OVERALL: 9-5 ACC. 2nd)

	,-,			,	•	
Head Coach - Bill Wilhelm (8th Season)						
Date	Site	W-L	Score	Opponent		
3-20	Α	L	0-2	Georgia		
3-22	Α	W	4-2	The Citadel		
3-23	Α	W	6-2	The Citadel		
3-30	Н	L	3-6	Ohio		
3-31	Н	W ⁽⁷⁾	15-1	Miami (Ohio)		
4-1	Н	W	14-0	Miami (Ohio)(1)		
4-1	Н	W ⁽⁷⁾	9-0	Miami (Ohio)(2)		
4-3	Н	W ⁽⁷⁾	4-2	Georgia Tech(1)		
4-3	Н	T ⁽⁷⁾	6-6	Georgia Tech(2)		
4-6	Н	W	11-9	Furman		
4-9	Н	W	6-5	* North Carolina		
4-10	Н	L	5-8	* NC State		
4-12	Н	L	4-8	Georgia		
4-16	Α	L	1-6	* Maryland		
4-17	Α	L	1-2	* Maryland		
4-20	Α	W	5-2	* Virginia ⁽¹⁾		
4-20	Α	L	0-1	* Virginia ⁽²⁾		
4-23	Н	W	10-2	* Duke		
4-24	Н	W	9-5	* Wake Forest		
4-26	Н	W	9-8	Florida State		
4-27	Н	L	11-13	Florida State(1)		
4-27	Н	L ⁽⁵⁾	3-16	Florida State(2)		
4-30	Α	L ⁽¹³⁾	3-4	* North Carolina		

5-1	Α	W	6-4	* NC State
5-4	Н	W	18-1	* South Carolina
5-7	Α	W	8-0	* Duke
5-8	Α	W	2-0	* Wake Forest
5-11	Α	Т	4-4	Georgia Tech
5-13	Α	W	9-3	* South Carolina
5-15	Α	W	4-3	Furman
* - AC	C gai	me		

1966 (20-7-2 OVERALL: 9-4 ACC, 2nd)

H	ead (Coach -	Bill W	ilhelm (9th Season)	
Date	Site	W-L	Score	Opponent	
3-21	Н	W	11-0	Virginia Tech	
3-22	Н	W	9-6	Virginia Tech	
3-25	Н	W	11-5	The Citadel	
3-26	Н	W	27-2	The Citadel	
3-28	Н	T ⁽¹⁰⁾	12-12	Ohio	
3-29	Н	W	6-4	Ohio	
3-30	Н	W	8-3	Ohio	
4-2	Н	W	11-0	* Duke	
4-5	Н	W	7-3	* Wake Forest	
4-8	Н	W	11-2	* Maryland	
4-9	Н	W	12-7	* Maryland	
4-11	Н	W	8-4	* Virginia	
4-12	Н	W	18-3	* Virginia	
4-15	Α	L	1-6	* North Carolina	
4-16	Α	L	6-7	* NC State	
4-18	Н	W	14-9	Georgia Tech	
4-19	Α	W	17-9	Georgia	
4-23	Α	L	5-6	* Wake Forest	
4-25	Н	W	18-6	Furman	
4-26	Н	W	11-6	* South Carolina	
4-30	Н	L ⁽⁸⁾	3-5	* North Carolina	
5-12	Н	T ⁽⁸⁾	3-3	Georgia	
5-16	Н	W	8-7	* NC State	
5-17	Α	W	6-3	Furman	
5-19	Α	W	8-2	* South Carolina	
5-20	Α	L	1-4	Georgia Tech	
5-23	Α	L	5-11	Florida State	
5-24	Α	L	3-4	Florida State	
5-25	Α	W	4-3	Florida State	
* - ACC game					

1967 (29-9 OVERALL; 11-2 ACC, 1st) ACC Champion

Ranked No. 7 by Collegiate Baseball Head Coach - Bill Wilhelm (10th Season)

He	ad C	oach - l	Bill Wi	ilhelm (10th Season)		
Date	Site	W-L	Score	Opponent		
3-17	Н	W	4-1	Kentucky		
3-18	Н	W	9-0	Kentucky		
3-20	Н	L	5-6	Tennessee		
3-21	Н	W	6-2	Tennessee		
3-23	Н	W	8-1	Rhode Island(1)		
3-23	Н	L ⁽⁷⁾	4-6	Rhode Island(2)		
3-24	Н	W	8-4	Springfield		
3-25	Н	W	6-1	Springfield		
3-27	Н	L	1-4	Massachusetts		
3-29	Н	W	4-0	Massachusetts(1)		
3-29	Н	W ⁽⁷⁾	9-4	Massachusetts(2)		
3-31	Н	W	15-2	Davidson		
4-4	Н	W	10-1	Georgia Tech		
4-5	Α	W	7-3	Furman		
4-7	Н	W	6-1	* North Carolina		
4-8	Н	W	9-6	* NC State		
4-10	Н	L	1-4	Georgia		
4-11	Α	L	1-4	* South Carolina		
4-14	Α	W	8-2	* Wake Forest		
4-15	Α	L	3-10	* Duke		
4-17	Н	W	6-5	Furman		
4-18	Н	W	8-1	* South Carolina		
5-3	Α	W	2-1	Georgia		
5-5	Н	W	4-0	* Duke		
5-6	Α	W	3-0	# Georgia Tech		
5-8	Α	W	2-0	* North Carolina		
5-9	Α	W	8-5	* NC State		
5-10	Α	W	7-2	* Virginia		
5-11	Α	W	2-0	* Virginia		
5-12	Α	W	2-1	* Maryland		
5-13	Α	W	8-4	* Maryland		
5-16	Α	W ⁽⁷⁾	6-1	Virginia Tech(1)		
5-16	Α	L ⁽⁷⁾	2-4	Virginia Tech(2)		
6-2	N1	L	3-5	\$ Florida State		
6-3	N1	W	5-0	\$ West Virginia		
6-3	N1	W	6-4	\$ Florida State		
6-5	N1	W	3-2	\$ Auburn ⁽¹⁾		
6-5	N1	L ⁽¹³⁾	5-6	\$ Auburn ⁽²⁾		
* - AC	C ga	me; # -	no-hit	game; \$ - NCAA District		
III PI	III Playoffs: N1 - Gastonia N C					

III Playoffs; N1 - Gastonia, N.C.

⁵⁻¹⁴ A L 3-4 Georgia Tech * - ACC game; N1 - Tallahassee, Fla.

1968 (27-14 OVERALL; 11-7 ACC, 4th)

He	ad C	oach -	Bill Wi	lhelm (11th Season)
Date	Site		Score	Opponent
3-13	Α	W ⁽⁷⁾	6-3	Mississippi State(1)
3-13	Α	W ⁽⁷⁾	2-1	Mississippi State(2)
3-14	Α	L	0-11	Ole Miss
3-15	Α	L ⁽⁷⁾	0-6	Ole Miss(1)
3-15	Α	W ⁽⁷⁾	5-3	Ole Miss ⁽²⁾
3-19	Н	L ⁽⁷⁾	5-9	Ohio(1)
3-19	Н	W ⁽⁷⁾	7-5	Ohio(2)
3-20	Н	W	5-4	Ohio
3-22	Н	L ⁽⁶⁾	2-6	Virginia Tech
3-23	Н	W	2-1	Virginia Tech
3-26	Н	W	20-4	Furman
3-29	Н	W	6-4	* Virginia
3-30	Н	W	8-1	Springfield
4-2	Н	W ⁽¹¹⁾	3-2	Georgia
4-6	Н	W ⁽⁷⁾	11-0	* Wake Forest(1)
4-6	Н	W ⁽⁷⁾	9-0	* Wake Forest(2)
4-8	Н	W ⁽⁷⁾	8-4	Rhode Island(1)
4-8	Н	L ⁽⁷⁾	3-6	Rhode Island(2)
4-9	Н	W	3-2	Rhode Island
4-11	Α	W	12-4	Furman
4-12	Н	W	14-7	* NC State
4-13	Н	L ⁽⁷⁾	1-2	* North Carolina(1)
4-13	Н	W ⁽⁷⁾	4-0	* North Carolina(2)
4-15	Н	W	6-3	Georgia Tech
4-16	Н	W		†* South Carolina
4-20	Н	W ⁽⁷⁾	3-1	* Maryland ⁽¹⁾
4-20	Н	L ⁽⁷⁾	2-7	* Maryland ⁽²⁾
5-2	Α	W ⁽¹⁰⁾	2-1	* North Carolina
5-3	Α	L ⁽⁷⁾	2-4	* NC State(1)
5-3	Α	L ⁽⁷⁾	1-6	* NC State(2)
5-4	Α	L	0-7	Georgia Tech
5-6	Α	W ⁽¹⁰⁾	3-2	Georgia
5-7	Α	W ⁽⁷⁾	1-0	* South Carolina(1)
5-7	Α	L ⁽⁷⁾	3-4	* South Carolina(2)
5-8	Α	W	7-0	East Carolina
5-9	Α	W	8-1	East Carolina
5-10	Α	W ⁽¹⁰⁾	2-0	* Wake Forest
5-11	Α	W ⁽⁷⁾	5-3	* Duke ⁽¹⁾
5-11	Α	L ⁽⁷⁾	0-7	* Duke ⁽²⁾
5-13	Α	L ⁽¹¹⁾	2-3	George Washington
5-14	Α	L	0-1	* Maryland

^{* -} ACC game; † - Wilhelm's 200th victory

1969 (27-17-2 OVERALL; 12-8-1 ACC, 3rd)

				ALL, 12-0-1 ACC, 3 /
				lhelm (12th Season)
Date	Site		Score	Opponent
3-15	Н	W	5-4	East Tennessee State(1)
3-15	Н	W ⁽⁷⁾	7-2	East Tennessee State(2)
3-19	Н	L	3-17	Ohio
3-20	Н	L ⁽¹¹⁾	5-7	Ohio
3-21	Н	W	5-4	Virginia Tech
3-22	Н	W ⁽⁷⁾	5-4	Virginia Tech
3-22	Н	W	18-1	Kent State
3-24	Н	L ⁽⁷⁾	5-9	Kent State(1)
3-24	Н	T ⁽⁶⁾	6-6	Kent State(2)
3-25	Н	W :	16-10	Massachusetts
3-26	Н	W	13-9	Massachusetts
3-28	Н	W ⁽⁷⁾	28-1	Buffalo
3-29	Н	$W^{(7)}$	15-4	Buffalo ⁽¹⁾
3-29	Н	W ⁽⁷⁾	18-4	Buffalo ⁽²⁾
3-30	Н	W	10-1	Georgia
4-1	Н	W	12-5	Furman
4-4	Н	W ⁽⁷⁾	5-3	* NC State(1)
4-4	Н	W ⁽⁷⁾	3-0	* NC State(2)
4-5	Н	L	5-10	* North Carolina
4-7	Α	L	6-13	* Duke
4-8	Α	W ⁽⁷⁾	4-3	* Wake Forest ⁽¹⁾
4-8	Α	L ⁽⁷⁾	0-11	* Wake Forest(2)
4-9	Α	W	16-11	Georgia
4-11	Н	W ⁽⁷⁾	12-5	* Virginia ⁽¹⁾
4-11	Н	$W^{(7)}$	9-3	* Virginia ⁽²⁾
4-12	Н	W	7-0	* Maryland
4-16	Α	T ⁽¹³⁾	4-4	* South Carolina
4-19	Н	L	2-6	Florida State(1)
4-19	Н	L	1-3	Florida State(2)
4-21	Н	L	3-4	Georgia Tech
4-23	Н	W	14-1	Jacksonville
4-26	Α	W	10-3	Furman
5-6	Н	L ⁽⁷⁾	1-2	* South Carolina(1)
5-6	Н	W ⁽⁷⁾	7-3	* South Carolina(2)
5-7	Α	L	8-9	Davidson
5-9	Н	W	7-6	* Wake Forest
5-10	Н	W ⁽⁷⁾	8-5	* Duke ⁽¹⁾
5-10	Н	W ⁽⁷⁾	7-2	* Duke(2)
5-12	Α	L	1-7	* NC State
5-13	Α	L ⁽⁷⁾	2-5	* North Carolina(1)

CLEMS#NTIGERS.COM

5-13	Α	$W^{(7)}$	7-4	* North Carolina(2)		
5-14	Α	L	2-3	Virginia Tech		
5-15	Α	L	1-8	Virginia Tech		
5-16	Α	L	0-2	* Virginia		
5-17	Α	L ⁽⁷⁾	2-3	* Maryland(1)		
5-17	Α	W ⁽⁷⁾	7-5	* Maryland(2)		
* - ACC game						

1970 (32-16 OVERALL; 14-7 ACC, 2nd) Ranked No. 18 by Collegiate Baseball Head Coach - Bill Wilhelm (13th Season) Date Site W-L Score Opponent H W⁽⁷⁾ 10-0 ° Louisville⁽¹⁾ 3-7 H W⁽⁷⁾ 8-1 Louisville⁽²⁾ 3-12 A L 3-13 Florida 3-13 A L 4-5 Florida 3-14 A W⁽⁷⁾ 5-2 Florida(1) A W⁽⁷⁾ Florida(2) 3-14 6-3 3-16 A W 5-3 Jacksonville 3-17 0-4 Jacksonville 3-18 N1 W⁽⁸⁾ 5-4 # Virginia Tech 5-1 # Georgia Southern 3-18 A W⁽⁷⁾ 3-19 N1 W⁽⁷⁾ 6-3 # Virginia Tech 3-19 A W 6-2 # Georgia Southern 6-5 George Washington 3-23 H W 3-25 1-5 Ohio 3-26 H W⁽¹⁰⁾ 7-6 Ohio 3-27 H W 14-2 Vermont W⁽⁷⁾ 8-2 3-28 H **W**⁽⁸⁾ Rider(2) 2-1 H W⁽⁷⁾ 2-1 * Wake Forest(1) W⁽⁷⁾ 5-0 * Wake Forest(2) 3-1 * Duke 4-7 H W 17-6 Georgia Tech W 16-4 Belmont Abbey Α 4-10 H W 2-0 * NC State **W**⁽⁷⁾ 4-11 H 6-4 * North Carolina(1) 4-11 H W(8) 5-0 * North Carolina(2) 4-14 L⁽⁷⁾ 1-2 * South Carolina(1 Α W⁽⁷⁾ 2-1 * South Carolina(2) 4-14 Α 4-15 H W 4-1 Georgia 4-16 H W 8-6 Belmont Abbey 4-18 Α 1-5 * Maryland 5-3 * Virginia(1) A W⁽⁷⁾ 4-19 L⁽⁷⁾ 1-5 * Virginia⁽²⁾ 4-19 A 4-0 * South Carolina 5-5 H W L(12) 10-11 Georgia 5-7 Α П 1-7 Georgia Tech H W⁽⁷⁾ 5-9 3-1 * Maryland(1) **W**⁽⁷⁾ Н 9-1 * Maryland⁽²⁾ 5-10 H W 6-2 * Virginia 5-11 A L 3-5 * North Carolina 5-12 W⁽⁷⁾ 7-2 * NC State(1)

5-22 N2 L 3-4 ^ Maryland * - ACC game; ° - first game played at Doug Kingsmore Stadium; # - Georgia Southern Tournament; ^ - ACC Playoff game; N1 - Statesboro, Ga.; N2 - Raleigh, N.C.

9-5

2-3 * NC State(2)

5-14 Virginia Tech

1-2 * Duke(1) 1-2 * Duke(2)

Virginia Tech

* Wake Forest

5-12 A L⁽⁷⁾

5-14 A L 5-15 A W

5-16 A L⁽⁷⁾

5-13 Α L

5-15 Α

1971 (27-14 OVERALL; 10-4 ACC, 2nd)

Ranked No. 22 by Collegiate Baseball

He	Head Coach - Bill Wilhelm (14th Season)					
Date	Site	W-L	Score	Opponent		
3-6	Н	W ⁽⁷⁾	4-0	Louisville ⁽¹⁾		
3-6	Н	W ⁽⁷⁾	9-2	Louisville(2)		
3-11	Н	L	1-2	East Tennessee State		
3-12	Н	W	4-3	East Tennessee State		
3-15	Α	W	10-5	Ole Miss		
3-16	Α	L	4-12	Ole Miss		
3-17	Α	L	1-8	Ole Miss		
3-18	Α	W	6-4	Mississippi State		
3-20	Α	L ⁽⁷⁾	1-2	Mississippi State(1)		
3-20	Α	W	10-8	Mississippi State(2)		
3-22	Н	L ⁽¹⁰⁾	2-6	Ohio		
3-23	Н	L	3-7	Ohio		
3-24	Н	W	4-3	Ohio		
3-28	N1	L	0-3	* NC State		
3-30	Н	L	3-8	Georgia Southern		
3-31	Н	W	3-0	Georgia Southern		
4-3	Н	W	2-1	* Wake Forest		
4-4	Н	W	5-4	* Duke		
4-5	Α	W ⁽¹⁰⁾	4-1	Belmont Abbey		
4-7	Α	W	8-4	Georgia		

4-10	N2	L	1-2	* North Carolina(1)
4-10	N2	L	1-3	* North Carolina(2)
4-11	Α	W	4-0	* NC State
4-13	Α	L	4-8	Georgia Tech
4-14	Н	W	10-3	Georgia
4-15	Н	W	7-1	Belmont Abbey
4-16	Н	W	8-3	Belmont Abbey
4-17	Н	W ⁽⁷⁾	11-0	# Florida State(1)
4-17	Н	W	12-7	Florida State(2)
4-18	Н	W	3-2	Florida State
4-21	Н	L	1-4	Georgia Tech
4-25	Н	W	8-2	* South Carolina
5-4	Α	W	8-4	* South Carolina
5-6	Н	L	5-16	* Virginia
5-7	Н	W	5-2	* Virginia
5-8	Н	W ⁽¹⁰⁾	3-2	* Maryland
5-9	Н	W	4-1	* Maryland
5-12	Α	W	5-2	* Duke
5-14	Α	W	9-1	* Wake Forest
5-15	Α	W ⁽⁷⁾	6-4	Virginia Tech
5-16	N3	L	0-4	^ Maryland
* ^ ^	0 ~	Д	ma lai	t manne A ACC Dlavet

* - ACC game; # - no-hit game; ^ - ACC Playoff game; N1 - Columbia, S.C.; N2 - Durham, N.C.; N3 - Raleigh, N.C.

1972 (19-15 OVERALL; 6-7 ACC, 5th)

Head Coach - Bill Wilhelm (15th Season)

пе	au C	uacii -	DIII VV	illiellii (15tii 3easoii)
Date	Site	W-L	Score	Opponent
3-4	Н	W	10-0	Louisville
3-5	Н	W	14-2	Louisville
3-6	Н	W	1-0	West Virginia
3-7	Н	W	9-1	West Virginia
3-10	Α	L	7-11	Florida State
3-11	Α	L	3-6	Florida State
3-12	Α	L	3-20	Florida State
3-17	N1	W	6-4	% Virginia Tech
3-17	Α	W	2-1	†% Georgia Southern
3-18	Α	L	4-10	% Georgia Southern
3-18	N1	L	3-4	% Virginia Tech
3-20	Н	W	2-1	Ohio
3-21	Н	L ⁽¹⁰⁾	1-2	Ohio
4-1	Α	W ⁽⁷⁾	8-0	* North Carolina(1)
4-1	Α	L ⁽⁷⁾	1-3	* North Carolina(2)
4-2	Α	W	7-2	* NC State
4-4	Н	W	8-0	South Carolina
4-5	Α	L	1-2	South Carolina
4-8	Н	W ⁽⁷⁾	2-0	* Wake Forest(1)
4-8	Н	W ⁽⁷⁾	4-3	* Wake Forest(2)
4-9	Н	W ⁽¹¹⁾	1-0	Georgia Tech
4-12	Α	W	12-4	Georgia
4-15	Н	W ⁽⁷⁾	7-0	* NC State(1)
4-15	Н	L ⁽⁷⁾	2-3	* NC State(2)
4-16	Н	W ⁽¹²⁾	5-4	* North Carolina
4-18	Α	W	12-3	Georgia
4-21	N2	W	5-2	South Carolina
5-2	Н	W	4-0	Georgia
5-5	Α	L	8-9	* Wake Forest
5-6	Α	L ⁽⁷⁾	3-4	* Virginia ⁽¹⁾
5-6	Α	L ⁽⁷⁾	2-5	
5-7	Α	L	2-5	* Virginia
5-10	Α	L	2-3	* Maryland ⁽¹⁾
5-10	Α	L ⁽⁷⁾	0-3	^# Maryland ⁽²⁾
* ^^	'C aa	mo. A	not co	unted in ACC standin

- ACC game; ^ - not counted in ACC standings; # - no-hit game; † - Wilhelm's 300th victory; % -Georgia Southern Tournament; N1 - Statesboro, Ga.; N2 - Sumter, S.C.

1973 (24-16 OVERALL; 10-2 ACC, T-1st)

Head Coach - Bill Wilhelm (16th Season)

Date	Site	W-L	Score	Opponent
3-9	Н	W	7-3	West Virginia
3-13	Н	W	5-0	App State
3-15	Н	L ⁽¹⁰⁾	4-8	Central Michigan
3-16	Н	W ⁽⁸⁾	3-0	#* Maryland
3-18	N1	W	8-4	Austin Peay
3-19	Α	L ⁽⁷⁾	1-2	Mississippi State(1)
3-19	Α	L ⁽⁷⁾	0-2	Mississippi State(2)
3-20	Α	L ⁽⁷⁾	3-6	Ole Miss ⁽¹⁾
3-20	Α	W ⁽⁵⁾	10-4	Ole Miss ⁽²⁾
3-21	Α	L	3-10	Ole Miss
3-22	Α	L	1-10	South Alabama
3-23	N2	W	2-0	Yale
3-23	Α	L	1-11	South Alabama
3-25	Α	W	15-8	Alabama
3-27	Α	W	7-0	* Wake Forest
3-28	Н	L ⁽⁷⁾	2-8	Western Michigan(1)
3-28	Н	W ⁽⁷⁾	10-8	Western Michigan ⁽²⁾
4-3	Н	W ⁽⁸⁾	3-0	* North Carolina
4-4	Α	W	4-2	South Carolina

4-5	Н	W	12-3	Georgia
4-6	Н	L ⁽¹⁰⁾	4-6	* Virginia
4-9	Н	W	5-3	* Wake Forest
4-10	Н	L	1-3	South Carolina
4-11	Α	W	6-5	Georgia
4-13	Α	W ⁽⁷⁾	8-1	* NC State(1)
4-13	Α	L ⁽⁷⁾	1-7	* NC State(2)
4-14	Α	W	3-1	* North Carolina
4-15	Α	W	11-3	* Virginia
4-16	Α	W	10-0	* Maryland
4-17	Α	W ⁽⁷⁾	9-7	* Duke(1)
4-17	Α	W ⁽⁷⁾	4-3	* Duke(2)
4-20	N3	W	10-3	+ Wake Forest
4-21	N3	W	3-1	+ Virginia
4-22	N3	L ⁽¹⁰⁾	4-8	+ NC State(1)
4-22	N3	L	2-3	+ NC State(2)
4-23	Н	L	5-7	Georgia
4-26	Н	W ⁽⁷⁾	2-1	Florida State(1)
4-26	Н	L ⁽⁷⁾	1-2	Florida State(2)
4-27	Н	L	1-9	Florida State
4-28	N4	W	9-5	South Carolina
* - AC	CC ga	me; # -	no-hi	t game; + - ACC Tourna
ment	N1	- Living	ston.	Ala.: N2 - Mobile, Ala.

N3 - Chapel Hill, N.C.; N4 - Spartanburg, S.C.

1974 (23-15 OVERALL; 10-1 ACC, 1st)

Head Coach - Bill Wilhelm (17th Season)

	uu o	oucii	DIII ***	memi (17 tii ocuson)
Date	Site	W-L	Score	Opponent
3-1	Α	L	8-9	Georgia Southern
3-2	Α	L	2-5	Georgia Southern
3-3	Α	L	3-6	Georgia Southern
3-5	Н	W	8-1	Mercer
3-6	Н	W	12-0	Mercer
3-8	Α	L	3-6	Florida State
3-9	Α	W	7-5	Florida State
3-10	Α	L	3-5	Florida State
3-13	Н	L ⁽¹⁰⁾	3-4	Western Carolina
3-15	Н	W	3-2	* Maryland
3-17	Α	L	6-17	Florida
3-18	Α	L	3-10	Florida
3-19	Α	W	24-2	Florida
3-20	Α	L	5-6	Florida Southern
3-21	Α	W	5-2	Florida Southern
3-26	Н	W	5-0	East Tennessee State
3-28	Н	L	0-3	South Carolina
3-30	Н	W	18-1	* North Carolina
3-31	Н	W	18-1	* Duke
4-2	Н	W	3-0	Georgia
4-3	Α	L	7-11	Georgia Tech
4-6	Α	W	7-0	* Wake Forest
4-7	Α	W	2-1	* NC State
4-9	Н	W	12-3	Georgia Tech
4-10	Α	L	4-5	Georgia
4-12	Α	W	3-2	* North Carolina
4-14	Α	W	8-5	* Maryland
4-16	Н	W	6-3	Georgia
4-17	Н	W	10-8	Georgia Tech
4-19	Н	W ⁽¹⁶⁾		* Virginia ⁽¹⁾
4-19	Н	L ⁽⁷⁾	1-2	* Virginia ⁽²⁾
4-20	Н	W	12-3	* Wake Forest
4-21	Н	W	5-0	* NC State
4-26		L	2-3	
4-27		W	6-4	+ North Carolina
4-27	N1	W	9-6	+ Virginia
4-28	Α	W	12-5	+ NC State(1)
4-28	Α	L		+ NC State(2)
* - A	CC ga	ame; +	- ACC	Tournament; N1 - Ra-
leigh.	N.C			

1975 (33-10 OVERALL; 10-2 ACC, T-1st)

Ranked No. 25 by Collegiate Baseball

He	ad C	oach -	Bill Wil	helm (18th Season)
Date	Site	W-L	Score	Opponent
3-1	Н	W	9-6	Gardner-Webb
3-3	Н	W	26-6	West Virginia
3-4	Н	W	12-3	West Virgina
3-7	Н	W ⁽⁸⁾	4-1	Georgia Southern
3-8	Н	W	13-3	Georgia Southern
3-9	Н	W	9-2	Georgia Southern
3-14	Α	W ⁽⁷⁾	9-4	Alabama
3-14	N1	W ⁽⁷⁾	4-1	Tennessee
3-15	N1	L ⁽⁷⁾	4-8	Tennessee
3-15	Α	W ⁽⁷⁾	7-3	Alabama
3-17	Α	L	1-2	Birmingham-Southern
3-19	Α	W	5-4	Auburn ⁽¹⁾
3-19	Α	W	6-4	Auburn ⁽²⁾
3-20	Α	W	3-0	Mercer
3-21	Α	W	3-2	Mercer
3-23	Α	W	11-1	Georgia

2 25		147	10.7	Manakali
3-25	Н	W	10-7	Marshall
3-26	Н	L ⁽⁷⁾	1-4	Marshall ⁽¹⁾
3-26	Н	W ⁽⁷⁾	13-0	Marshall ⁽²⁾
3-28	Α	L	3-6	* Maryland
3-31	Н	W	4-0	St. John's
4-1	Н	W	8-0	Western Carolina
4-4	Н	W	4-2	* Virginia
4-5	Н	W	6-5	* NC State
4-6	Н	L	1-3	* NC State
4-8	Α	W	10-3	Georgia Tech
4-11	Н	W ⁽⁷⁾	6-2	* North Carolina(1)
4-11	Н	W ⁽⁷⁾	5-2	* North Carolina(2)
4-12	Н	W	14-3	* Duke ⁽¹⁾
4-12	Н	W	8-1	* Duke(2)
4-13	Н	W	5-2	* Maryland
4-13 4-15	H	W	5-2 10-1	* Maryland Georgia
4-15	Н	W	10-1	Georgia
4-15 4-16	H A	W	10-1 2-6	Georgia South Carolina
4-15 4-16 4-18	A A	W L W	10-1 2-6 6-3	Georgia South Carolina * Virginia
4-15 4-16 4-18 4-19	A A A	W L W	2-6 6-3 7-2	Georgia South Carolina * Virginia * Wake Forest
4-15 4-16 4-18 4-19 4-20	A A A A	W L W W	10-1 2-6 6-3 7-2 6-1	Georgia South Carolina * Virginia * Wake Forest * Wake Forest
4-15 4-16 4-18 4-19 4-20 4-22 4-25	H A A A A	W L W W	2-6 6-3 7-2 6-1 18-3	Georgia South Carolina * Virginia * Wake Forest * Wake Forest Georgia Tech
4-15 4-16 4-18 4-19 4-20 4-22 4-25	H A A A A A	W L W W W	10-1 2-6 6-3 7-2 6-1 18-3 2-7	Georgia South Carolina * Virginia * Wake Forest * Wake Forest Georgia Tech + North Carolina + Wake Forest
4-15 4-16 4-18 4-19 4-20 4-22 4-25 4-26	H A A A A A A N2	W L W W W L	2-6 6-3 7-2 6-1 18-3 2-7 15-1 7-6	Georgia South Carolina * Virginia * Wake Forest * Wake Forest Georgia Tech + North Carolina + Wake Forest
4-15 4-16 4-18 4-19 4-20 4-22 4-25 4-26 4-26	H A A A A A A N2	W L W W W W L	2-6 6-3 7-2 6-1 18-3 2-7 15-1 7-6	Georgia South Carolina * Virginia * Wake Forest * Wake Forest Georgia Tech + North Carolina + Wake Forest + North Carolina + NC State
4-15 4-16 4-18 4-19 4-20 4-22 4-25 4-26 4-26 4-27	H A A A A A N2 A N2	W L W W W W L W L	10-1 2-6 6-3 7-2 6-1 18-3 2-7 15-1 7-6 2-3	Georgia South Carolina * Virginia * Wake Forest * Wake Forest Georgia Tech + North Carolina + Wake Forest + North Carolina + NC State
4-15 4-16 4-18 4-19 4-20 4-22 4-25 4-26 4-26 4-27 5-23 5-24	A A A A A N2 A N2 A N2	W L W W W W L L L L	10-1 2-6 6-3 7-2 6-1 18-3 2-7 15-1 7-6 2-3 3-5 4-5	Georgia South Carolina * Virginia * Wake Forest * Wake Forest Georgia Tech + North Carolina + Wake Forest + North Carolina + Carolina + NC State \$ Eastern Michigan

1976 (36-15 OVERALL; 10-2 ACC, 1st)

Mideast Regional; N1 - Tuscaloosa, Ala.; N2 -Chapel Hill, N.C.; N3 - Ypsilanti, Mich.

ACC Champion

College World Series Participant

				Collegiate Baseball
				lhelm (19th Season)
Date	Site		Score	Opponent
3-1	Н	W	3-0	High Point
3-2	Н	W ⁽¹¹⁾	4-3	High Point
3-3	Н	W	9-0	Francis Marion
3-5	Н	W	6-2	Charleston Southern
3-7	Н	W	5-4	James Madison
3-8	Α	L	3-4	Georgia
3-10	Α	W	9-5	Erskine
3-11	Н	W		†* Maryland
3-13	Α	W	6-5	Florida
3-14	Α	L	4-5	Florida
3-15	Α	L	3-7	Rollins
3-15	Α	L ⁽¹⁰⁾	1-3	Stetson
3-16	Α	W	7-6	Rollins
3-17	Α	W	11-3	Florida Southern
3-18	Α	L	1-2	Florida Southern
3-19	Α	L	2-16	Jacksonville
3-20	Α	L	8-15	Georgia Southern(1)
3-20	Α		16-12	Georgia Southern(2)
3-22	Н	L(14)	1-3	Toledo
3-23	Н	L	1-4	Toledo
3-24	Н	L	4-6	Toledo
3-25	Α	W	4-1	Newberry
3-27	Н	W	10-6	UNCW
3-28	Н	W	10-2	UNCW
3-31	N1	W	7-5	* Wake Forest(1)
3-31	N1	W	4-2	* Wake Forest(2)
4-2	Α	W	10-6	South Carolina
4-3	Α	W	7-4	* NC State
4-4	Α	W	8-0	* NC State
4-5	Α	W	12-3	Georgia Tech
4-6	Н	W	5-2	Georgia
4-8	Α	W	20-7	* Duke
4-9	Α	L	1-10	* Duke
4-10	Α	L(10)	2-3	* North Carolina
4-11	Α	W ⁽¹²⁾	3-2	* North Carolina
4-12	Α	W ⁽¹¹⁾	12-10	Georgia Tech
4-13	Н	L	3-4	South Carolina
4-14	A	W	10-3	Georgia
4-16	Н	W	9-0	* Virginia
4-17	Н	w		#* Virginia
4-18	H	W	8-6	* Maryland
4-21	Α	W	10-4	Wofford
4-23	H	W	2-0	+ Wake Forest
4-24	¨	w	2-1	+ Maryland
4-25	Н	W	3-2	+ Maryland
5-21	N1	W	13-2	\$ Furman
5-22	A	W	10-4	\$ South Carolina
5-24	N1	W	6-2	\$ Furman
6-11	N2	W	9-4	! Auburn
6-13	N2	L(10)	2-3	! Eastern Michigan
6-14	N2	L	6-10	! Arizona
3 1 7	-114		3 10	

400th victory; + - ACC Tournament; \$ - NCAA Atlantic Regional; ! - College World Series; N1 - Columbia, S.C.; N2 - Omaha, Neb.

10TT (10 10 OVERALL 0 1 400 1d)

1977	7 (4	2-10	OVER	RALL; 9-1 ACC, 1st)
	Col	lege W	orld S	eries Participant
F	Rank	ed No.	5 by 0	Collegiate Baseball
Hea	ad C	oach -	Bill Wi	Ihelm (20th Season)
Date	Site		Score	Opponent
2-26	Α	W ⁽⁷⁾	12-2	Columbus ⁽¹⁾
2-26	Α	W ⁽⁷⁾	13-5	Columbus ⁽²⁾
3-1	Н	W	10-1	High Point
3-2	Н	W	10-0	High Point
3-3	Α	W	2-1	Georgia
3-5	Н	W	6-0	* Duke
3-8	Н	$W^{(7)}$	6-2	James Madison ⁽¹⁾
3-8	Н	W	10-3	James Madison ⁽²⁾
3-9	Н	W	3-0	Mercer
3-10	Н	W	8-6	Mercer
3-11	Н	W	5-2	Marshall
3-12	Α	W	5-2	The Citadel
3-14	Α	W	8-0	Charleston Southern
3-15	Α	W	3-1	Charleston Southern
3-16	Α	W	8-6	Francis Marion
3-17	Α	W	8-0	# UNCW
3-18	Α	W	4-1	UNCW
3-19	Α	W	11-6	* Wake Forest
3-20	Α	W :	13-12	* Wake Forest
3-22	Н	W	8-1	Toledo
3-23	Н	W ⁽⁷⁾	10-3	Toledo(1)
3-23	Н	$W^{(7)}$	6-5	Toledo ⁽²⁾
3-24	Н	W ⁽¹¹⁾		Toledo(1)
3-24	Н	W ⁽⁵⁾	13-0	Toledo ⁽²⁾
3-26	Н	W	3-0	Lewis
3-27	Н	W	9-8	Lewis
3-28	Н	L	1-2	South Carolina
4-1	Н	L	3-6	Newberry
4-2	Н	W	7-3	* NC State
4-6	Н	W	2-0	Georgia
4-7	Н	W	13-0	Erskine
4-8	Н	W	8-7	Georgia Tech
4-9	Н	W	14-0	* North Carolina
4-10	Н	W	9-3	* North Carolina
4-12	Α	L ⁽⁷⁾	6-7	South Carolina(1)
4-12	Α	L ⁽⁷⁾	2-7	South Carolina(2)
4-14	Α	L ⁽¹⁰⁾	9-12	* Maryland
4-15	Α	W	9-6	* Maryland
116	Λ	14/	0 2	* Virginia

8-3 * Virginia 4-16 A W 8-3 *Virginia 4-17 A W 26-4 *Virginia 4-19 A W⁽⁶⁾ 2-0 Wofford 4-22 H W 10-3 + NC State 4-23 H L 4-5 + Wake Forest 4-24 H W 14-6 + NC State 4-24 H L 9-22 + Wake Forest 8-7 \$ Ole Miss 5-20 N1 W 5-21 A W 7-2 \$ Miami (Fla.) 5-22 A L 3-10 \$ Miami (Fla.)⁽¹⁾ 5-22 A W 10-9 \$ Miami (Fla.)⁽²⁾ 6-10 N2 L 7-10 ! Arizona 6-11 N2 W 13-4 ! Temple 7-10 ! Arizona State

6-14 N2 L 0-1 ! Cal State LA

* - ACC game; # - no-hit game; + - ACC Tournament; \$ - NCAA South Regional; ! - College World Series; N1 - Coral Gables, Fla.; N2 -Omaha, Neb.

1978 (39-14 OVERALL; 10-2 ACC, 1st)

ACC Champion

Ranked No. 25 by Collegiate Baseball

Нα	Head Coach - Bill Wilhelm (21st Season)						
Date		W-L		Opponent Opponent			
2-25	A	W ⁽⁷⁾	10-4	Columbus ⁽¹⁾			
2-25	Α	W ⁽⁶⁾	9-4	Columbus ⁽²⁾			
2-26	A	W	7-6	Valdosta State(1)			
2-26	A	L ⁽⁵⁾	1-4	Valdosta State ⁽²⁾			
3-4	A	L	2-4	Georgia Southern			
3-5	A	L(7)	1-3	_			
		_		Georgia Southern(1)			
3-5	Α	W ⁽⁷⁾	5-2	Georgia Southern ⁽²⁾			
3-7	Н	$W^{(7)}$	7-6	James Madison(1)			
3-7	Н	W ⁽⁵⁾	6-5	James Madison(2)			
3-7 3-12	H	W ⁽⁵⁾	6-5 8-1	* Wake Forest			
3-12	Н	W	8-1	* Wake Forest			
3-12 3-13	H H	W	8-1 11-3	* Wake Forest * Wake Forest			
3-12 3-13 3-16	H H	W W	8-1 11-3 14-4	* Wake Forest * Wake Forest * Virginia			
3-12 3-13 3-16 3-17	H H H	W W W	8-1 11-3 14-4 4-3	* Wake Forest * Wake Forest * Virginia * Virginia			
3-12 3-13 3-16 3-17 3-18	H H H	W W W W	8-1 11-3 14-4 4-3 6-1	* Wake Forest * Wake Forest * Virginia * Virginia High Point			
3-12 3-13 3-16 3-17 3-18 3-19	H H H A	W W W W	8-1 11-3 14-4 4-3 6-1 4-0	* Wake Forest * Wake Forest * Virginia * Virginia High Point * NC State			

3-23	Α	W	3-0	East Carolina
3-24	Α	L	1-6	* North Carolina
3-28	Н	W ⁽¹²⁾	3-2	Lewis
3-29	Н	$W^{(7)}$	5-0	Lewis ⁽¹⁾
3-29	Н	W ⁽⁷⁾	1-0	Lewis ⁽²⁾
3-30	Н	W	10-2	Lewis
4-1	Α	W	10-2	South Carolina
4-2	Α	L	6-10	South Carolina
4-3	Н	W	12-3	Western Carolina
4-4	Α	L ⁽⁷⁾	2-4	Mercer ⁽¹⁾
4-4	Α	L ⁽⁷⁾	4-7	Mercer ⁽²⁾
4-5	Α	W ⁽⁷⁾	11-6	Georgia ⁽¹⁾
4-5	Α	L ⁽⁷⁾	5-6	Georgia ⁽²⁾
4-6	Н	W ⁽⁷⁾	3-2	Charleston Southern(1)
4-6	Н	W ⁽⁷⁾	10-3	Charleston Southern(2)
4-7	Α	W	13-9	Georgia Tech
4-8	Н	W ⁽⁷⁾	5-1	Howard ⁽¹⁾
4-8	Н	W ⁽⁷⁾	15-7	Howard ⁽²⁾
4-9	Н	W	7-6	Howard
4-10	Н	L	1-3	Francis Marion
4-12	Α	W	6-1	† Newberry
4-13	Н	L	1-2	Georgia Tech
4-15		W	17.0	4.84 1 1
4-13	Н	VV	17-8	* Maryland
4-16	Н	W	8-7	* Maryland * Maryland
4-16	Н	W	8-7	* Maryland
4-16 4-17	H	W	8-7 9-10	* Maryland * North Carolina * NC State
4-16 4-17 4-18	A A	W L ⁽¹²⁾ W ⁽⁸⁾	8-7 9-10 2-1	* Maryland * North Carolina * NC State + NC State
4-16 4-17 4-18 4-22	Н А А	W L ⁽¹²⁾ W ⁽⁸⁾	8-7 9-10 2-1 12-1	* Maryland * North Carolina * NC State + NC State + Duke
4-16 4-17 4-18 4-22 4-23	Н А А Н	W L ⁽¹²⁾ W ⁽⁸⁾ W	9-10 2-1 12-1 13-0	* Maryland * North Carolina * NC State + NC State + Duke
4-16 4-17 4-18 4-22 4-23 4-24	H A A H H	W L ⁽¹²⁾ W ⁽⁸⁾ W W	9-10 2-1 12-1 13-0 7-2	* Maryland * North Carolina * NC State + NC State + Duke + Wake Forest
4-16 4-17 4-18 4-22 4-23 4-24 4-28	H A A H H H H	W L ⁽¹²⁾ W ⁽⁸⁾ W W	8-7 9-10 2-1 12-1 13-0 7-2 7-6	* Maryland * North Carolina * NC State + NC State + Duke + Wake Forest UNCW UNCW
4-16 4-17 4-18 4-22 4-23 4-24 4-28 4-29	H A A H H H H H	W L(12) W(8) W W W	9-10 2-1 12-1 13-0 7-2 7-6 4-3	* Maryland * North Carolina * NC State + NC State + Duke + Wake Forest UNCW UNCW South Carolina
4-16 4-17 4-18 4-22 4-23 4-24 4-28 4-29 4-30 5-19	H A A H H H H H H	W L(12) W(8) W W W W W W	9-10 2-1 12-1 13-0 7-2 7-6 4-3 11-4	* Maryland * North Carolina * NC State + NC State + Duke + Wake Forest UNCW UNCW South Carolina \$ Miami (Fla.)
4-16 4-17 4-18 4-22 4-23 4-24 4-28 4-29 4-30 5-19	H A A H H H H A	W L(12) W(8) W W W W W W W	9-10 2-1 12-1 13-0 7-2 7-6 4-3 11-4 8-5	* Maryland * North Carolina * NC State + NC State + Duke + Wake Forest UNCW UNCW South Carolina \$ Miami (Fla.) \$ Marshall
4-16 4-17 4-18 4-22 4-23 4-24 4-28 4-29 4-30 5-19 5-20 5-21 * - AC	H A A H H H A A N1 A CC ga	W L (12) W(8) W W W W W L L L me; †	8-7 9-10 2-1 12-1 13-0 7-2 7-6 4-3 11-4 8-5 5-9 5-7 Wilher	* Maryland * North Carolina * NC State + NC State + Duke + Wake Forest UNCW UNCW South Carolina \$ Miami (Fla.) \$ Marshall

N1 - Coral Gables, Fla.

1979 (40-15 OVERALL; 10-1 ACC, 1st)

ACC Champion

Ranked No. 9 by Collegiate Baseball Head Coach - Bill Wilhelm (22nd Season)

Date Site W-L Score Opponent

	0.10			opponone
2-23	Α	L	5-17	Florida
2-26	Α	W ⁽⁷⁾	5-0	Valdosta State(1)
2-26	Α	W ⁽⁷⁾	6-2	Valdosta State(2)
2-28	Н	W	12-2	Georgia
3-3	Н	W ⁽⁷⁾	2-1	High Point(1)
3-3	н	W ⁽⁷⁾	6-2	High Point(2)
3-6	Н	W	2-1	East Carolina
3-7	н	W	1-0	East Carolina
3-8	Н	W	8-3	Western Carolina
3-10	Α	L	2-4	Auburn
3-11	Α	L	1-10	# Auburn
3-12	Α	L ⁽⁷⁾	1-5	Columbus ⁽¹⁾
3-12	Α	W ⁽⁷⁾	11-1	Columbus ⁽²⁾
3-14	Н	W	13-1	* Duke
3-15	н	W	6-4	* Duke
3-17	Α	W	8-2	Francis Marion
3-18	Α	W	17-2	UNCW
3-19	Α	W	8-6	UNCW
3-20	Α	W	10-3	The Citadel
3-21	Α	W	6-1	The Citadel
3-22	Α	W	17-10	Charleston Southern
3-24	Α	W	3-1	South Carolina
3-25	Α	L	6-7	South Carolina
3-27	Н	W	6-5	* North Carolina
3-28	Н	W	7-4	* North Carolina
3-31	Н	W	8-1	* NC State
4-1	Α	W	13-3	Western Carolina
4-5	Н	W	11-4	Howard
4-7	Α	W	41-9	* NC State
4-8	Α	W ⁽¹⁶⁾	8-6	* Wake Forest
4-9	Α	W	13-7	* Wake Forest
4-10	Н	W	12-3	Erskine
4-11	Α	W	14-6	Georgia Tech
4-14	Н	W	1-0	South Carolina
4-15	Н	W	6-3	South Carolina
4-16	Α	L :	14-15	Georgia
4-18	Н	W	20-2	Georgia Tech
	H	L	20-2 8-10	Georgia Tech Georgia Southern
4-18	H H			Georgia Southern Georgia Southern ⁽¹⁾
4-18 4-21 4-22 4-22	Н	L W ⁽⁸⁾	8-10	Georgia Southern Georgia Southern ⁽¹⁾ Georgia Southern ⁽²⁾
4-18 4-21 4-22	H H H	L W ⁽⁸⁾ L ⁽⁸⁾ T	8-10 1-0 10-12 10-4	Georgia Southern Georgia Southern ⁽¹⁾ Georgia Southern ⁽²⁾ * Virginia
4-18 4-21 4-22 4-22 4-25 4-28	H H A	L W(8) L(8) :	8-10 1-0 10-12 10-4 5-3	Georgia Southern Georgia Southern(1) Georgia Southern(2) * Virginia * Maryland(1)
4-18 4-21 4-22 4-22 4-25 4-28 4-28	H H A A A	L W(8) L(8) : W W(7) L(7)	8-10 1-0 10-12 10-4 5-3 2-6	Georgia Southern Georgia Southern ⁽¹⁾ Georgia Southern ⁽²⁾ * Virginia * Maryland ⁽¹⁾ * Maryland ⁽²⁾
4-18 4-21 4-22 4-22 4-25 4-28	H H A	L W(8) L(8) :	8-10 1-0 10-12 10-4 5-3	Georgia Southern Georgia Southern(1) Georgia Southern(2) * Virginia * Maryland(1)

5-7	Α	L	8-12	Virginia Tech		
5-8	Α	W	15-2	James Madison		
5-9	Α	L	10-11	James Madison		
5-10	Α	L	4-7	James Madison		
5-11	Α	W	8-6	East Tennessee State		
5-12	Α	L	8-13	East Tennessee State		
5-18	N1	W	8-4	\$ Georgia Southern		
5-19	Α	L	1-2	\$ Miami (Fla.)		
5-20	N1	W	2-0	\$ Georgia Southern		
5-20	Α	L	1-4	\$ Miami (Fla.)		
* - ACC game; # - no-hit game; \$ - NCAA Atlantic						
Regio	nal; l	N1 - (Coral Ga	bles, Fla.		

1980 (38-21 OVERALL; 6-5 ACC, 3rd)

ACC Champion

College World Series Participant Ranked No. 4 by Collegiate Baseball Head Coach - Bill Wilhelm (23rd Season)

Date Site W-L Score Opponent

		W-L	Score	Opponent
2-21	Н	W	8-0	Erskine
2-22	Α	L	2-6	Valdosta State
2-23	Α	L	3-4	Florida
2-25	Α	L	0-6	Florida
2-27	H	w	22-7	Georgia
2-28	-:-	w	10-2	
				Western Carolina
3-1	A	W	8-5	Georgia
3-7	Н	L	2-3	East Tennessee State
3-9	Н	L ⁽¹¹⁾	1-3	East Tennessee State(1)
3-9	Н_	W ⁽⁷⁾	8-0	East Tennessee State(2)
3-10	Н	W ⁽⁷⁾	2-0	# UNCW(1)
3-10	Н	L ⁽⁷⁾	1-3	UNCW ⁽²⁾
3-11	н	W	8-2	UNCW
3-14	Н	W ⁽¹⁰	5-4	* Wake Forest
3-15	Α	W	10-7	% Stetson
3-17	N1	L		% Cincinnati
3-18	A	W		% Rollins
3-19	N1	W		% Cornell
		W		
3-20	N1			% Cincinnati
3-21	Α	L		% Rollins
3-22	N1	L ⁽¹⁰⁾		% Cornell
3-25	Н	W	4-1	Ohio State
3-26	Н	W	2-0	Ohio State
3-27	н	W ⁽⁷⁾	6-0	Ohio State(1)
3-27	Н	W ⁽⁷⁾	8-3	Ohio State(2)
3-31	Н	W	12-1	Howard
4-1	Н	W	4-2	Howard
4-3	H	w	18-1	* Georgia Tech
4-5	'	- <u>i'</u>	3-14	* North Carolina
4-6	- <u>''</u>	i	3-14	* NC State
_				
4-7	Н	W	3-2	Francis Marion
4-9	Α		10-12	* Georgia Tech
4-10	Α	W	14-8	Western Carolina
4-11	Α	L	4-5	* Wake Forest
4-12	Α	L	3-4	* North Carolina
4-15	Н	W	9-3	South Carolina
4-16	Н	W	4-3	South Carolina
		144		
4-17	Н	W	3-1	* Virginia
			3-1 6-5	* Virginia * Virginia
4-18	Н	W	6-5	* Virginia
4-18 4-19	H	W	6-5 1-0	* Virginia * Maryland
4-18 4-19 4-20	H H H	W W W	6-5 1-0 5-2	* Virginia * Maryland * Maryland
4-18 4-19 4-20 4-22	Н Н Н	W W W	6-5 1-0 5-2 4-0	* Virginia * Maryland * Maryland + Wake Forest
4-18 4-19 4-20 4-22 4-24	H H H N2 N2	W W W W	6-5 1-0 5-2 4-0 9-4	* Virginia * Maryland * Maryland + Wake Forest + Maryland
4-18 4-19 4-20 4-22 4-24 4-25	H H N2 N2	W W W W W	6-5 1-0 5-2 4-0 9-4 5-4	* Virginia * Maryland * Maryland + Wake Forest + Maryland + NC State
4-18 4-19 4-20 4-22 4-24 4-25 4-26	H H N2 N2 A N2	W W W W W	6-5 1-0 5-2 4-0 9-4 5-4 12-3	* Virginia * Maryland * Maryland + Wake Forest + Maryland + NC State + North Carolina
4-18 4-19 4-20 4-22 4-24 4-25 4-26 5-3	H H N2 N2 A N2 H	W W W W W W	6-5 1-0 5-2 4-0 9-4 5-4 12-3 2-4	* Virginia * Maryland * Maryland + Wake Forest + Maryland + NC State + North Carolina Virginia Tech
4-18 4-19 4-20 4-22 4-24 4-25 4-26 5-3 5-4	H H N2 N2 A N2 H H	W W W W W W L	6-5 1-0 5-2 4-0 9-4 5-4 12-3	* Virginia * Maryland * Maryland + Wake Forest + Maryland + NC State + North Carolina Virginia Tech Virginia Tech
4-18 4-19 4-20 4-22 4-24 4-25 4-26 5-3	H H N2 N2 A N2 H	W W W W W L W W	6-5 1-0 5-2 4-0 9-4 5-4 12-3 2-4 8-0	* Virginia * Maryland * Maryland + Wake Forest + Maryland + NC State + North Carolina Virginia Tech
4-18 4-19 4-20 4-22 4-24 4-25 4-26 5-3 5-4	H H N2 N2 A N2 H H	W W W W W W L	6-5 1-0 5-2 4-0 9-4 5-4 12-3 2-4 8-0	* Virginia * Maryland * Maryland + Wake Forest + Maryland + NC State + North Carolina Virginia Tech Virginia Tech
4-18 4-19 4-20 4-22 4-24 4-25 4-26 5-3 5-4 5-5	H H N2 N2 A N2 H H	W W W W W L W W	6-5 1-0 5-2 4-0 9-4 5-4 12-3 2-4 8-0	* Virginia * Maryland * Maryland + Wake Forest + Maryland + NC State + North Carolina Virginia Tech Virginia Tech Georgia Southern
4-18 4-19 4-20 4-22 4-24 4-25 4-26 5-3 5-4 5-5 5-6	H H N2 N2 A N2 H H	W W W W W W W W W W W W W W W W W W W	6-5 1-0 5-2 4-0 9-4 5-4 12-3 2-4 8-0 13-3 10-8	* Virginia * Maryland * Maryland + Wake Forest + Maryland + NC State + North Carolina Virginia Tech Virginia Tech Georgia Southern Georgia Southern Georgia Southern
4-18 4-19 4-20 4-22 4-24 4-25 4-26 5-3 5-4 5-5 5-6 5-7 5-8	H H N2 N2 A N2 H H A A	W W W W W W W L W W (10) L L L	6-5 1-0 5-2 4-0 9-4 12-3 2-4 8-0 13-3 10-8 5-14 7-13	* Virginia * Maryland + Wake Forest + Maryland + NC State + North Carolina Virginia Tech Virginia Tech Georgia Southern Georgia Southern Tennessee
4-18 4-19 4-20 4-22 4-24 4-25 4-26 5-3 5-4 5-5 5-6 5-7 5-8 5-9	H H N2 N2 A N2 H H A A A	W W W W W W W L W W (10 L L W W W W W W W W W W W W W W W W W	6-5 1-0 5-2 4-0 9-4 12-3 2-4 8-0 13-3 10-8 5-14 7-13 11-3	* Virginia * Maryland * Maryland + Wake Forest + Maryland + NC State + North Carolina Virginia Tech Virginia Tech Georgia Southern Georgia Southern Georgia Southern Tennessee Tennessee
4-18 4-19 4-20 4-22 4-24 4-25 4-26 5-3 5-4 5-5 5-6 5-7 5-8 5-9 5-10	H H N2 N2 A N2 H H A A A A	W W W W W W L W W 100 L L W L L	6-5 1-0 5-2 4-0 9-4 5-4 12-3 2-4 8-0 13-3 10-8 5-14 7-13 11-3 1-6	* Virginia * Maryland * Maryland + Wake Forest + Maryland + NC State + North Carolina Virginia Tech Virginia Tech Georgia Southern Georgia Southern Georgia Southern Tennessee Tennessee South Carolina
4-18 4-19 4-20 4-22 4-24 4-25 4-26 5-3 5-4 5-5 5-6 5-7 5-8 5-9 5-10 5-11	H H N2 N2 A N2 H H A A A A A	W W W W W W W W W W W W W W W L L L L W W L L L L L L L W W W W W W W W W W W W W W W W W W W W	6-5 1-0 5-2 4-0 9-4 5-4 12-3 2-4 8-0 13-3 10-8 5-14 7-13 11-3 1-6 1-4	* Virginia * Maryland * Maryland + Wake Forest + Maryland + NC State + North Carolina Virginia Tech Virginia Tech Georgia Southern Georgia Southern Georgia Southern Tennessee Tennessee South Carolina South Carolina
4-18 4-19 4-20 4-22 4-24 4-25 4-26 5-3 5-4 5-5 5-6 5-7 5-8 5-9 5-10 5-11 5-22	H H N2 N2 A N2 H H A A A A A A	W W W W W W W W W W W W W W W W W L L L W W W W W W W W W W W W W W W W W W W W	6-5 1-0 5-2 4-0 9-4 12-3 2-4 8-0 13-3 10-8 5-14 7-13 11-3 1-6 1-4 22-4	* Virginia * Maryland * Maryland + Wake Forest + Maryland + NC State + North Carolina Virginia Tech Virginia Tech Georgia Southern Georgia Southern Georgia Southern Tennessee Tennessee South Carolina \$ East Tennessee State
4-18 4-20 4-22 4-24 4-25 5-3 5-6 5-7 5-8 5-9 5-10 5-22 5-24	H H N2 N2 A H H A A A A A A H H	W W W W W W W W W W W W W L L L W W W W	6-5 1-0 5-2 4-0 9-4 12-3 2-4 8-0 13-3 10-8 5-14 7-13 11-3 1-6 1-4 22-4 6-2	* Virginia * Maryland * Maryland + Wake Forest + Maryland + NC State + North Carolina Virginia Tech Virginia Tech Georgia Southern Georgia Southern Georgia Southern Tennessee Tennessee South Carolina \$ East Tennessee State \$ South Carolina
4-18 4-20 4-22 4-24 4-25 5-3 5-6 5-7 5-8 5-9 5-10 5-21 5-22 5-24 5-25	H H N2 N2 A N2 H H A A A A A H H H	W W W W W W W W W L L	6-5 1-0 5-2 4-0 9-4 12-3 2-4 8-0 13-3 10-8 5-14 7-13 11-3 1-6 1-4 22-4 6-2 17-12	* Virginia * Maryland * Maryland + Wake Forest + Maryland + NC State + North Carolina Virginia Tech Virginia Tech Georgia Southern Georgia Southern Georgia Southern Georgia Southern Georgia Southern Georgia Southern South Carolina South Carolina South Carolina \$ South Carolina \$ South Carolina \$ South Carolina
4-18 4-19 4-20 4-22 4-24 4-25 5-3 5-6 5-7 5-8 5-9 5-10 5-11 5-22 5-24 5-31	H H N2 N2 A N2 H H A A A A H H N3	W W W W W W W L L L	6-5 1-0 5-2 4-0 9-4 12-3 2-4 8-0 13-3 10-8 5-14 7-13 11-3 1-6 12-4 6-2 17-12 5-13	* Virginia * Maryland * Maryland + Wake Forest + Maryland + NC State + North Carolina Virginia Tech Virginia Tech Georgia Southern Georgia Southern Georgia Southern Tennessee Tennessee South Carolina \$ Miami (Fla.)
4-18 4-29 4-24 4-25 4-26 5-3 5-6 5-7 5-8 5-9 5-10 5-22 5-24 5-25 5-31 6-1	H H N2 N2 A N2 H H A A A A A A A A A A A A A A A A A	W W W W W W W L L L	6-5 1-0 5-2 4-0 9-4 12-3 2-4 8-0 13-3 11-3 11-6 1-4 22-4 6-2 17-12 5-13 4-6	* Virginia * Maryland * Maryland + Wake Forest + Maryland + NC State + North Carolina Virginia Tech Virginia Tech Georgia Southern Georgia Southern Georgia Southern Tennessee Tennessee South Carolina \$ East Tennessee State \$ South Carolina \$ Last Tennessee State \$ South Carolina \$ Last Tennessee State \$ South Carolina \$ Last Tennessee State
4-18 4-20 4-22 4-24 4-25 5-3 5-6 5-7 5-8 5-9 5-10 5-22 5-24 5-25 5-31 6-1	H H N2 N2 A N2 H H A A A A A A A A A A A A A A A A A	W W W W W W W L L L	6-5 1-0 5-2 4-0 9-4 12-3 2-4 8-0 13-3 11-3 11-6 1-4 22-4 6-2 17-12 5-13 4-6	* Virginia * Maryland * Maryland + Wake Forest + Maryland + NC State + North Carolina Virginia Tech Virginia Tech Georgia Southern Georgia Southern Georgia Southern Tennessee Tennessee South Carolina \$ Miami (Fla.)

lins Invitational; + - ACC Tournament; \$ - NCAA Atlantic Regional; ! - College World Series; N1 - Winter Park, Fla.; N2 - Raleigh, N.C.; N3 - Omaha, Neb.

1981 (34-24 OVERALL; 10-4 ACC, T-1st)

ACC Champion

Head Coach - Bill Wilhelm (24th Season) Date Site W-L Score Opponent

2-20 A W 6-0 The Citadel

* - ACC game; # - no-hit game; † - Wilhelm's

				W
2-21	A	W	6-3	The Citadel Florida
2-26		L	1-8	
2-27	Α	L	4-5	Florida
2-28	Α	L	8-9	Florida State
3-1	Α	L	7-11	Florida State
3-2	Α	L	4-7	Valdosta State
3-3	Α	W	6-1	Valdosta State
3-5	Α		19-16	Georgia
3-6	Н	W ⁽¹⁰⁾	7-6	Western Carolina
3-7	Н	W	16-1	App State
3-8	Н	L	4-10	App State
3-9	Н	W	18-3	Marshall
3-10	Н	W	2-0	Howard
3-11	Н	W	15-1	Howard
3-12	Н	W	7-4	* Duke
3-13	Н	W	8-7	* Duke
3-14	Α	W	9-5	† Winthrop
3-15	Α	W	10-2	Francis Marion
3-16	Α	L	8-9	UNCW
3-17	Α	W ⁽¹⁰⁾	3-2	UNCW
3-18	Α	W	14-4	East Carolina
3-19	Α	Ĺ	1-4	East Carolina
3-20	A	L	6-7	* Wake Forest
3-21	A	L	7-10	* North Carolina
3-23	Н	W	4-2	Ohio State
3-24	Н	L(11)	7-8	Ohio State
3-25	"	W	5-3	Tennessee
3-26	Н	L	4-10	Tennessee
3-20		(11)	5-6	Georgia Southern
3-28	Н	W	6-0	Georgia Southern
3-29	Н	L	7-8	Georgia Southern
3-23	H	-	2-3	Georgia
4-1	"	w	6-4	* Georgia Tech
4-2	''	W	6-4	Winthrop
4-2	A	L	2-6	South Carolina
4-3	A			
4-4		- 1		
		L	7-12	South Carolina
_	Н	W ⁽¹¹⁾	6-5	* Wake Forest
4-6	H A	W ⁽¹¹⁾	6-5 13-1	* Wake Forest Erskine
4-6 4-7	A A	W ⁽¹¹⁾ W	6-5 13-1 10-5	* Wake Forest Erskine * Georgia Tech
4-6 4-7 4-8	A A A	W(11) W W L 2	6-5 13-1 10-5 20-22	* Wake Forest Erskine * Georgia Tech Georgia
4-6 4-7 4-8 4-11	Н А А А	W(11) W W L 2	6-5 13-1 10-5 20-22 6-1	* Wake Forest Erskine * Georgia Tech Georgia * NC State ⁽¹⁾
4-6 4-7 4-8 4-11 4-11	Н А А А Н	W(11) W W L Z W(7) W(7)	6-5 13-1 10-5 20-22 6-1 2-0	* Wake Forest Erskine * Georgia Tech Georgia * NC State ⁽¹⁾ * NC State ⁽²⁾
4-6 4-7 4-8 4-11 4-11 4-12	Н А А А Н Н	W(11) W W L W(7) W(7) W(7)	6-5 13-1 10-5 20-22 6-1 2-0 6-2	* Wake Forest Erskine * Georgia Tech Georgia * NC State ⁽¹⁾ * NC State ⁽²⁾ * North Carolina
4-6 4-7 4-8 4-11 4-11 4-12 4-13	Н А А А Н Н	W(11) W W L Z W(7) W(7) W W(11)	6-5 13-1 10-5 20-22 6-1 2-0 6-2 5-4	* Wake Forest Erskine * Georgia Tech Georgia * NC State ⁽¹⁾ * NC State ⁽²⁾ * North Carolina South Carolina
4-6 4-7 4-8 4-11 4-11 4-12 4-13 4-14	H A A A H H H H H	W(11) W W L Z W(7) W(7) W W(11) L	6-5 13-1 10-5 20-22 6-1 2-0 6-2 5-4 2-12	* Wake Forest Erskine * Georgia Tech Georgia * NC State ⁽¹⁾ * NC State ⁽²⁾ * North Carolina South Carolina South Carolina
4-6 4-7 4-8 4-11 4-12 4-13 4-14 4-16	H A A A H H H H A	W(11) W W L Z W(7) W(7) W W(11) L	6-5 13-1 10-5 20-22 6-1 2-0 6-2 5-4 2-12	* Wake Forest Erskine * Georgia Tech Georgia * NC State ⁽¹⁾ * NC State ⁽²⁾ * North Carolina South Carolina * Maryland
4-6 4-7 4-8 4-11 4-12 4-13 4-14 4-16 4-17	H A A A H H H A A A	W(11) W W L 2 W(7) W(7) W L L L	6-5 13-1 10-5 20-22 6-1 2-0 6-2 5-4 2-12 11-21 6-10	* Wake Forest Erskine * Georgia Tech Georgia * NC State ⁽¹⁾ * NC State ⁽²⁾ * North Carolina South Carolina * Maryland * Maryland
4-6 4-7 4-8 4-11 4-12 4-13 4-14 4-16 4-17 4-18	H A A H H A A A	W(11) W W L 2 W(7) W(7) W L 1 L L W	6-5 13-1 10-5 20-22 6-1 2-0 6-2 5-4 2-12 11-21 6-10 11-7	* Wake Forest Erskine * Georgia Tech Georgia * NC State(1) * NC State(2) * North Carolina South Carolina South Carolina * Maryland * Maryland * Virginia
4-6 4-7 4-8 4-11 4-12 4-13 4-14 4-16 4-17 4-18 4-19	H A A A A A	W(11) W W L Z W(7) W(7) W L L L L W W	6-5 13-1 10-5 20-22 6-1 2-0 6-2 5-4 2-12 11-21 6-10 11-7 11-5	* Wake Forest Erskine * Georgia Tech Georgia * NC State(1) * NC State(2) * North Carolina South Carolina South Carolina * Maryland * Virginia * Virginia
4-6 4-7 4-8 4-11 4-12 4-13 4-14 4-16 4-17 4-18 4-19 4-22	H A A A A A A A A A A A A A A A A A A A	W(11) W W L Z W(7) W(7) W L L L W W(11)	6-5 13-1 10-5 20-22 6-1 2-0 6-2 5-4 2-12 11-21 6-10 11-7 11-5 7-6	* Wake Forest Erskine * Georgia Tech Georgia * NC State(1) * NC State(2) * North Carolina South Carolina * Maryland * Maryland * Virginia * Virginia + Georgia Tech
4-6 4-7 4-8 4-11 4-12 4-13 4-14 4-16 4-17 4-18 4-19 4-22	H A A A A A	W(11) W W L Z W(7) W(7) W L L L W W W(11) L L L L W W W(10) L	6-5 13-1 10-5 20-22 6-1 2-0 6-2 5-4 2-12 11-21 6-10 11-7 11-5	* Wake Forest Erskine * Georgia Tech Georgia * NC State(1) * NC State(2) * North Carolina South Carolina South Carolina * Maryland * Virginia * Virginia
4-6 4-7 4-8 4-11 4-12 4-13 4-14 4-16 4-17 4-18 4-19 4-22 4-23	H A A A A A A A A A A A A A A A A A A A	W(11) W W L Z W(7) W(7) W L L L W W(11)	6-5 13-1 10-5 20-22 6-1 2-0 6-2 5-4 2-12 11-21 6-10 11-7 11-5 7-6	* Wake Forest Erskine * Georgia Tech Georgia * NC State(1) * NC State(2) * North Carolina South Carolina * Maryland * Maryland * Virginia * Virginia + Georgia Tech
4-6 4-7 4-8 4-11 4-12 4-13 4-14 4-16 4-17 4-18 4-19 4-22 4-23	H A A A A A A N1 N1	W(11) W W L Z W(7) W(7) W L L L W W W(11) L L L L W W W(10) L	6-5 13-1 10-5 20-22 6-1 2-0 6-2 5-4 2-12 11-21 6-10 11-7 11-5 7-6 0-1	* Wake Forest Erskine * Georgia Tech Georgia * NC State(1) * NC State(2) * North Carolina South Carolina * Maryland * Maryland * Virginia * Virginia + Georgia Tech + Duke
4-6 4-7 4-8 4-11 4-12 4-13 4-14 4-16 4-17 4-18 4-19 4-22 4-23 4-24	H A A A A A N1 N1	W(11) W W W(7) W(7) W(11) L U W(10) U W(10)	6-5 13-1 10-5 20-22 6-1 2-0 6-2 5-4 2-12 11-21 6-10 11-7 11-5 7-6 0-1 6-5	* Wake Forest Erskine * Georgia Tech Georgia * NC State ⁽¹⁾ * NC State ⁽²⁾ * North Carolina South Carolina South Carolina * Maryland * Maryland * Virginia * Virginia + Georgia Tech + Duke + Wake Forest
4-6 4-7 4-8 4-11 4-12 4-13 4-14 4-16 4-17 4-18 4-19 4-22 4-23 4-24 4-25	H A A A A A N1 N1 A	W(11) W W W(7) W(7) W W(11) L U W W(10) U W(10) W	6-5 13-1 10-5 20-22 6-1 2-0 6-2 5-4 2-12 11-21 6-10 11-7 11-5 7-6 0-1 6-5 7-4	* Wake Forest Erskine * Georgia Tech Georgia * NC State(1) * NC State(2) * North Carolina South Carolina South Carolina * Maryland * Maryland * Virginia * Virginia * Georgia Tech + Duke + Wake Forest + North Carolina
4-6 4-7 4-8 4-11 4-12 4-13 4-14 4-16 4-17 4-18 4-19 4-22 4-23 4-24 4-25 4-25	H A A A A A A N1 N1 A N1	W(11) W W L 2 W(7) W(7) W L L L W W W(10) L W(10) W	6-5 13-1 10-5 20-22 6-1 2-0 6-2 5-4 2-12 11-21 6-10 11-7 11-5 7-6 0-1 6-5 7-4 9-2	* Wake Forest Erskine * Georgia Tech Georgia * NC State(1) * NC State(2) * North Carolina South Carolina * Maryland * Maryland * Virginia * Virginia + Georgia Tech + Duke + Wake Forest + North Carolina + Duke
4-6 4-7 4-8 4-11 4-12 4-13 4-14 4-16 4-17 4-18 4-19 4-22 4-23 4-24 4-25 4-25 4-26	H A A A A A A N1 N1 A N1 A	W(11) W W(7) W(7) W(7) W(11) L L W W(10) W(10) W W(10) W W(10) W W W(10) W W	6-5 13-1 10-5 20-22 6-1 2-0 6-2 5-4 2-12 11-21 11-7 11-5 7-6 0-1 6-5 7-4 9-2	* Wake Forest Erskine * Georgia Tech Georgia * NC State(1) * NC State(2) * North Carolina South Carolina * Maryland * Maryland * Virginia * Virginia + Georgia Tech + Duke + Wake Forest + North Carolina + North Carolina

* - ACC game; † - Wilhelm's 600th victory; + -ACC Tournament; \$ - NCAA Atlantic Regional; N1 - Chapel Hill, N.C.

1982 (37-22 OVERALL; 10-2 ACC, 1st)

Head Coach - Bill Wilhelm (25th Season)

110	au c	uacii -	DIII VVI	illellii (23tii 3easoii)
Date	Site	W-L	Score	Opponent
2-24	Α	W	7-0	Florida
2-25	Α	W	14-5	Florida
2-26	Α	W	12-7	Florida
2-27	Α	W ⁽⁷⁾	10-5	Valdosta State(1)
2-27	Α	W ⁽⁷⁾	1-0	Valdosta State(2)
2-28	Α	W ⁽⁷⁾	8-3	Valdosta State(1)
2-28	Α	W ⁽⁷⁾	3-0	Valdosta State(2)
3-2	Н	L	3-7	Georgia
3-3	Н	W	6-2	Campbell
3-4	Н	W	11-1	Campbell
3-5	Н	W	5-0	# Western Carolina
3-6	Н	W	20-7	The Citadel
3-8	Н	W	2-1	East Carolina
3-9	Н	W	6-3	East Carolina
3-10	Н	W	6-3	UNCW
3-11	Н	W	7-1	Marshall
3-12	Н	W	12-5	Marshall
3-14	Н	W	13-1	* Wake Forest
3-17	Α	W	9-6	* NC State
3-18	Α	L ⁽¹⁰⁾	4-5	* North Carolina
3-19	Α	W	5-3	* Duke
3-22	Н	W	14-2	Howard
3-23	Н	W	17-4	Howard
3-24	Н	L	2-7	Ohio State
3-25	Н	W	7-1	Ohio State

3-27	Н	W	7-2	Francis Marion
3-28	Α	L	6-7	Winthrop
3-29	Α	L	3-10	Western Carolina
3-31	Н	W	17-4	* Georgia Tech
4-1	Н	L	1-8	Florida State
4-2	Н	L ⁽⁷⁾	6-7	Florida State
4-3	Н	W	10-7	* North Carolina
4-4	Н	L	13-16	* NC State
4-6	Α	L	10-11	Georgia
4-7	Α	W	10-2	* Georgia Tech
4-11	Н	W	4-1	South Carolina
4-12	Н	L	4-5	South Carolina
4-13	Н	L	5-8	Georgia
4-15	Н	W	15-2	* Maryland
4-16	Н	W ⁽¹³	4-3	* Maryland
4-17	Н	W	9-1	* Virginia
4-18	Н	W	18-6	* Virginia
4-21	N1	W	10-9	+ Duke
4-22	N1	W	16-2	+ Georgia Tech
4-23	N1	L	4-6	+ Virginia
4-24	Α	L	0-3	+ North Carolina
5-4	Α	L	7-9	Alabama
5-5	Α	L	1-7	Alabama
5-6	Α	L	7-8	Alabama
5-8	Α	L ⁽¹¹⁾	6-7	Auburn ⁽¹⁾
5-8	Α		22-10	Auburn ⁽²⁾
5-9	Α	L ⁽¹²⁾	0-9	^ Auburn
5-10	Α	L	3-5	Troy
5-11	Α	W	4-0	Troy
5-13	Α	W	25-5	Georgia Southern
5-14	Α	L	6-7	Georgia Southern
5-15	Α	W	12-2	Georgia Southern
5-16	Α	L	5-11	South Carolina
5-17	Α	L	1-4	South Carolina
* - AC	C ga	me; #	- no-hi	t game; + - ACC Tourna-
ment;	^ -	forfeite	ed gam	e (score was 7-7 in the
top of	the	12th i	nning);	N1 - Chapel Hill, N.C.

top of the 12th inning); N1 - Chaper Hill, N.C.					
1983 (30-20-1 OVERALL; 6-5 ACC, 3 rd)					
				lhelm (26th Season)	
	Site	W-L	Score	Opponent	
2-19	Α	L	1-3	The Citadel	
2-20	Α	L	2-6	The Citadel	
2-24	Н	W	11-2	Winthrop	
2-26	Α	L	2-5	Florida	
2-27	Α	L	2-4	Florida	
3-1	Α	L(14)	4-5	Florida State	
3-2	Α	T ⁽¹⁰⁾	3-3	Florida State	
3-4	Н	W	8-0	South Carolina	
3-5	Н	L	2-4	Old Dominion	
3-6	Н	W	9-2	* Duke	
3-7	н	W	4-3	* Duke	
3-8	Н	L	5-6	Alabama	
3-9	н	L	4-7	Alabama	
3-10	Н	W	8-2	Furman	
3-12	Α	W	20-8	Francis Marion	
3-13	Α	W	11-7	Wingate	
3-14	Α	W	3-0	UNCW	
3-15	Α	W	12-5	UNCW	
3-16	Α	Ľ.	4-9	UNCW	
3-20	A	L ⁽⁷⁾	2-5	* Maryland ⁽¹⁾	
3-20	A	W ⁽⁷⁾	8-3	* Maryland ⁽²⁾	
3-22	A	W	11-2	Furman	
3-23	Н	w	10-1	Ohio State	
3-25	H	W ⁽⁷⁾	4-3	Georgia Southern(1)	
3-25	н	W ⁽⁷⁾	1-0	Georgia Southern ⁽²⁾	
3-26		w	8-4	* Wake Forest	
3-26	H	W ⁽⁶⁾	5-4	Georgia Southern	
3-20	H	W	4-2	East Tennessee State	
3-30	н	w	2-0	East Tennessee State	
3-30	Н	W	4-2	East Tennessee State	
4-3	A	L	4-2	* NC State	
4-5	Н	W ⁽⁸⁾	8-3	Western Carolina	
	A	W	13-7		
4-6 4-7	A	L(10)	6-7	Georgia Took	
	H			* Georgia Tech	
4-10		L W	4-8	* NC State	
4-11	A		16-0	Erskine	
4-12	Α	L	5-11	Georgia	
4-14	Α	W	8-1	* Virginia	
4-16	A	L	2-7	* Wake Forest	
4-17	Н	W	19-6	* Georgia Tech	
4-20	N1	W	12-5	+ Virginia	
4-21	N1	W	8-1	+ NC State	
4-22	Α	L	5-6	+ North Carolina	
4-24	N1	W	14-7	+ Duke	
4-24	Α	W	5-2	+ North Carolina	
4-25	Α	L	1-10	+ North Carolina	
4-26	Н	L ⁽¹⁰⁾	3-8	South Carolina	

4-27 H W

6-3 Georgia

4-29	Α	L	7-13	Western Carolina			
4-30	Α	W	8-1	South Carolina			
5-1	Α	L	3-4	South Carolina			
* - ACC game; + - ACC Tournament; N1 - Chapel							
Hill N.C.							

1984 (38-17 OVERALL: 12-2 ACC, T-1st)

~4 C			LL; 12-2 ACC, T-1st)
au C		Bill Wi	lhelm (27th Season)
Site	W-L	Score	Opponent
Α	L	11-17	Georgia Southern
Α	W	10-3	Georgia Southern
Α	W	10-5	Georgia Southern
Н	L ⁽⁷⁾	2-5	Ball State(1)
Н	L ⁽⁷⁾	4-5	Ball State(2)
	W		Ball State
н			Old Dominion
н	w		Old Dominion
Α	W	11-4	* Duke
			* Duke
			The Citadel(1)
			# The Citadel ⁽²⁾
			UNCW
			UNCW
			* Maryland
			* Maryland
			Georgia † Marshall
	W		Marshall ⁽¹⁾
			Marshall ⁽²⁾
			* Virginia
			* Virginia
			Virginia Tech
			Virginia Tech
	W		Virginia Tech
Α	L	4-8	Alabama
Α		4-1	Alabama ⁽¹⁾
Α	L ⁽⁷⁾	1-3	Alabama ⁽²⁾
Α	W	11-4	Ole Miss
Α	W	4-2	Ole Miss
Α	W ⁽¹¹⁾	3-1	Ole Miss
Н	W	5-1	* Georgia Tech
Н	W	13-0	Florida State
Н	W	13-3	Florida State
Н	L	2-5	* NC State
Н	L	1-3	* North Carolina
Н	W		Western Carolina
Α	W		* Wake Forest
Δ.	W		
А		15-/	* NC State
	W	15-7 5-1	* NC State * North Carolina
Α		5-1	* North Carolina
А Н	W L	5-1 7-9	* North Carolina Furman
А Н А	W L W	5-1 7-9 7-2	* North Carolina Furman * Georgia Tech
А Н А	W L W	5-1 7-9 7-2 2-9	* North Carolina Furman * Georgia Tech Western Carolina
A H A A	W L W L	5-1 7-9 7-2 2-9 10-1	* North Carolina Furman * Georgia Tech Western Carolina USC Aiken
A A A A	W L W L W	5-1 7-9 7-2 2-9 10-1 9-3	* North Carolina Furman * Georgia Tech Western Carolina USC Aiken * Wake Forest
A A A A A A	W L W L W	5-1 7-9 7-2 2-9 10-1 9-3 6-0	* North Carolina Furman * Georgia Tech Western Carolina USC Aiken * Wake Forest Winthrop
A A A A H A H	W L W L W W W	5-1 7-9 7-2 2-9 10-1 9-3 6-0 19-0	* North Carolina Furman * Georgia Tech Western Carolina USC Aiken * Wake Forest Winthrop Georgia Regents
A H A A H A N1	W L W W W L	5-1 7-9 7-2 2-9 10-1 9-3 6-0 19-0 5-8	* North Carolina Furman * Georgia Tech Western Carolina USC Aiken * Wake Forest Winthrop Georgia Regents + Duke
A A A A H A N1 N1	W L W W W L W	5-1 7-9 7-2 2-9 10-1 9-3 6-0 19-0 5-8 7-6	* North Carolina Furman * Georgia Tech Western Carolina USC Aiken * Wake Forest Winthrop Georgia Regents + Duke + Virginia
A A A A A H N1 N1	W L W W W W W W W	5-1 7-9 7-2 2-9 10-1 9-3 6-0 19-0 5-8 7-6 12-1	* North Carolina Furman * Georgia Tech Western Carolina USC Aiken * Wake Forest Winthrop Georgia Regents + Duke + Virginia + Maryland
A A A A H N1 N1 N1 N1	W L W W W W W L W L	5-1 7-9 7-2 2-9 10-1 9-3 6-0 19-0 5-8 7-6 12-1 6-7	* North Carolina Furman * Georgia Tech Western Carolina USC Aiken * Wake Forest Winthrop Georgia Regents + Duke + Virginia + Maryland + North Carolina
A A A A H N1 N1 N1 A	W L W W W W W L W L L L	5-1 7-9 7-2 2-9 10-1 9-3 6-0 19-0 5-8 7-6 12-1 6-7	* North Carolina Furman * Georgia Tech Western Carolina USC Aiken * Wake Forest Winthrop Georgia Regents + Duke + Virginia + Maryland + North Carolina Georgia
A A A A A A A A A A A A A A A A A A A	W L W W L L W W W	5-1 7-9 7-2 2-9 10-1 9-3 6-0 19-0 5-8 7-6 12-1 6-7 11-14 5-2	* North Carolina Furman * Georgia Tech Western Carolina USC Aiken * Wake Forest Winthrop Georgia Regents + Duke + Virginia + Maryland + North Carolina Georgia Georgia
A A A A H A H N1 N1 N1 N1 H H	W L W W L L W W W	5-1 7-9 7-2 2-9 10-1 9-3 6-0 19-0 5-8 7-6 12-1 6-7 11-14 5-2 11-1	* North Carolina Furman * Georgia Tech Western Carolina USC Aiken * Wake Forest Winthrop Georgia Regents + Duke + Virginia + Maryland + North Carolina Georgia Georgia Georgia Erskine
A A A A H A N1 N1 N1 A H H A	W L W W L L W W W W W W W W W W W W W W	5-1 7-9 7-2 2-9 10-1 9-3 6-0 19-0 5-8 7-6 12-1 6-7 11-14 5-2 11-1 11-5	* North Carolina Furman * Georgia Tech Western Carolina USC Aiken * Wake Forest Winthrop Georgia Regents + Duke + Virginia + Maryland + North Carolina Georgia Georgia Erskine Vanderbilt
A A A A H A A H N1 N1 N1 N1 A H H A A CCC ga	W L W W W W L W W U W W W U U W W U U W W W W	5-1 7-9 7-2 2-9 10-1 9-3 6-0 19-0 5-8 7-6 12-1 6-7 11-14 5-2 11-1 11-5	* North Carolina Furman * Georgia Tech Western Carolina USC Aiken * Wake Forest Winthrop Georgia Regents + Duke + Virginia + Maryland + North Carolina Georgia Georgia Georgia Erskine Vanderbilt hit game; † - Wilhelm's
A A A A H A A H N1 N1 N1 N1 A H H A A CCC ga	W L W W W W L W W U W W W U U W W U U W W W W	5-1 7-9 7-2 2-9 10-1 9-3 6-0 19-0 5-8 7-6 12-1 6-7 11-14 5-2 11-1 11-5	* North Carolina Furman * Georgia Tech Western Carolina USC Aiken * Wake Forest Winthrop Georgia Regents + Duke + Virginia + Maryland + North Carolina Georgia Georgia Erskine Vanderbilt
	A A A A A A A A A A A A A A A A A A A	A L A W A W H L C H W H L C H W C H W C H W C H W C H W C H W C H W C H W C H W C H W C H W C H W C H W C H W C H W C H W C H W C H W C H W C H W C H W C H W C H W C H W C H W C H W C H W C H W C H W C H W C H W C H W C H W C H W C H W C H W C H W C H W C H W C H W C H W C H W C H W C H W C H W C H W C H W C H W C H W C H W C H W C H W C H W C H W C H W C H W C H W C H W C H W C H W C H W C H W C H W C H W C H W C H W C H W C H W C H W C H W C H W C H W C H W C H W C H W C H W C H W C H W C H W C H W C H W C H W C H W C H W C H W C H W C H W C H W C H W C H W C H W C H W C H W C H W C H W C H W C H W C H W C H W C H W C H W C H W C H W C H W C H W C H W C H W C H W C H W C H W C H W C H W C H W C H W C H W C H W C H W C H W C H W C H W C H W C H W C H W C H W C H W C H W C H W C H W C H W C H W C H W C H W C H W C H W C H W C H W C H W C H W C H W C H W C H W C H W C H W C H W C H W C H W C H W C H W C H W C H W C H W C H W C H W C H W C H W C H W C H W C H W C H W C H W C H W C H W C H W C H W C H W C H W C H W C H W C H W C H W C H W C H W C H W C H W C H W C H W C H W C H W C H W C H W C H W C H W C H W C H W C H W C H W C H W C H W C H W C H W C H W C H W C H W C H W C H W C H W C H W C H W C H W C H W C H W C H W C H W C H W C H W C H W C H W C H W C H W C H W C H W C H W C H W C H W C H W C H W C H W C H W C H W C H W C H W C H W C H W C H W C H W C H W C H W C H W C H W C H W C H W C H W C H W C H W C H W C H W C H W C H W C H W C H W C H W C H W C H W C H W C H W C H W C H W C H W C H W C H W C H W C H W C H W C H W C H W C H W C H W C H W C H W C H W C H W C H W C H W C H W C H W C H W C H W C H W C H W C H W C H W C H W C H C H W C H C H W C H C H C H C H C H W C H C H W C H H W C H H W C H H W C H H W C H H W C H H W C H H W C H H W C H H W C H H W C H H W C H H W C H H W C H H W C H H W C H H W C H H W C H H W C H H W C H H W C H H W C H H W C H H W C H H W C H H W C H H W C H H W C H H W C H H W C H H W C H H W C H H W H H W H H W H H W H H W H H W H H W H H W H H W H H W H H W H H W H H W H H W H	A L 11-17 A W 10-3 A W 10-3 H L ⁽⁷⁾ 2-5 H L ⁽⁷⁾ 4-5 H W 9-1 H L 3-6 H W 6-3 A W 11-4 A W 7-1 H L ⁽⁷⁾ 6-0 H W 5-4 H W 5-2 H L 6-9 H W 6-3 H W 7-2 H W 8-0 H W 8-0 H W 13-1 H W 13-3 H W 13-3 H U 2-5 H U 5-3 H W 5-3 H W 5-3 H W 5-3

1985	(36	-30-1	OVER	RALL; 9-4 ACC, T-1st)		
Head Coach - Bill Wilhelm (28th Season)						
Date	Site	W-L	Score	Opponent		
2-16	Α	L ⁽¹⁰⁾	9-10	The Citadel		
2-17	Α	W	12-5	The Citadel		
2-23	Α	W ⁽⁸⁾	5-3	Valdosta State(1)		
2-23	Α	L ⁽⁷⁾	3-10	Valdosta State(2)		
2-25	Α	$W^{(7)}$	9-0	Valdosta State(1)		
2-25	Α	W ⁽⁷⁾	6-5	Valdosta State(2)		
2-28	Н	L	3-4	Charlotte		
3-2	Α	L ⁽⁷⁾	2-11	UNCW ⁽¹⁾		
3-2	Α	W ⁽⁷⁾	9-4	UNCW ⁽²⁾		
3-3	Α	L	5-8	UNCW		
3-5	Н	W	5-0	* Duke		
3-6	Н	W	11-2	* Duke		
3-7	Н	L	4-6	Old Dominion		
3-8	Н	W	8-2	Old Dominion		
3-9	Α	W ⁽¹⁰⁾	4-3	Charlotte		
3-10	Α	W	11-4	Francis Marion		
3-11	Α	L	7-8	Campbell		
3-12	Α	L	6-10	East Tennessee State		

3-13	Α	W	15-4	East Tennessee State
3-15	Α	T ⁽⁸⁾	4-4	Virginia Tech
3-16	Α	L	7-14	Virginia Tech
3-17	Α	L	6-20	Virginia Tech
3-18	Н	W	3-1	Georgia Southern
3-19	Н	W	11-4	Georgia Southern
3-20	Н	W	4-3	Kentucky
3-22	Н	L	3-7	Kentucky
3-23	Α	W	10-9	* Wake Forest
3-24	Α	W	7-4	* Wake Forest
3-25	Α	W	19-10	Furman
3-26	Α	L	11-14	Georgia
3-28	Α	L	1-19	* Virginia
3-30	Α	W ⁽⁷⁾	7-1	* Maryland ⁽¹⁾
3-30	Α	W ⁽⁷⁾	6-0	* Maryland ⁽²⁾
4-1	Н	W	16-8	Alabama
4-2	н	W ⁽⁸⁾	5-4	Alabama ⁽¹⁾
4-2	Н	L ⁽⁷⁾	5-9	Alabama ⁽²⁾
4-3	Н	W	4-2	* Georgia Tech
4-5	Н	W	3-2	* North Carolina
4-6	н	W	7-1	* NC State
4-7	Н	W	13-5	Winthrop
4-9	Н	W	3-2	App State
4-10	Α	L	8-9	* Georgia Tech
4-12	Α	W	17-0	Davidson
4-13	Α	L	3-10	* North Carolina
4-14	Α	L	4-9	* NC State
4-17	N1	W	17-12	+ Maryland
4-18	N1	W	3-2	+ North Carolina
4-19	Α	L	9-12	+ Georgia Tech
4-20	N1	W	10-8	+ Virginia
4-20	Α	L	5-7	+ Georgia Tech
4-23	Α	W	9-2	Western Carolina
4-24	Α	L	4-11	Georgia
4-25	Α	W	6-5	Erskine
4-26	Α	L	2-14	South Carolina
4-27	Α	L	6-11	South Carolina
4-28	Α	L	5-6	South Carolina
4-29	Н	W	16-5	USC Aiken
4-30	Н	L	3-4	Georgia
5-10	Н	L	2-5	FIU
5-11	Н	W	4-3	FIU
5-13	Н	W	13-1	^ Furman
5-14	Н	L	6-12	South Carolina
5-15	Н	L	6-8	South Carolina
5-16	Н	L	3-8	South Carolina
5-17	N2	L	4-10	New Orleans
5-18	N2	W	12-3	New Orleans
5-19	N2	L ⁽⁸⁾	3-8	New Orleans
				ournament; ^ - first-ever
night	game			mson; N1 - Atlanta, Ga.;

1986 (42-21 OVERALL; 9-4 ACC, 3rd)

Head Coach - Bill Wilhelm (29th Season) Date Site W-L Score Opponent 2-15 A W 12-5 Coastal Carolina 2-16 A L 3-9 Coastal Carolina Georgia Southern 2-22 A W 12-9 Georgia Southern 2-23 W⁽¹⁰⁾ 12-10 Georgia Southern W 12-2 Vanderbilt Vanderbilt 3-1 3-6 H L 3-2 6-11 App State 3-3 13-5 The Citadel W 16-5 The Citadel Н W 5-4 Old Dominion 3-5 Н W 18-8 Francis Marion Н Campbell 3-8 Н W 9-4 Winthrop 3-9 3-11 H L 1-2 Old Dominion Н 3-12 W 15-4 Virginia 3-15 A W(12 8-7 New Orleans 3-16 A L 8-11 New Orleans 3-17 7-8 New Orleans Α 3-18 W 11-7 Α South Alabama 3-19 W Α 10-7 South Alabama 1-5 Т Auburn 3-22 A L⁽⁷⁾ Auburn⁽¹⁾ 2-5 3-22 A L⁽⁷⁾ 8-9 Auburn⁽²⁾ W 14-11 3-23 Α Auburn 3-25 H W 9-2 Illinois 3-26 H w 6-5 Illinois 3-27 Н W 23-8 * Maryland 9-2 * Maryland 3-28 H W 3-29 Н W 7-1 * Wake Forest

22-2 * Wake Forest

Furman

3-30 H W W 9-7

H W

4-4	Α	W	8-0	Western Carolina
4-5	Α	W	6-1	* Duke
4-6	Α	W	15-1	* Duke
4-9	Α	L	6-13	Georgia
4-10	Н	W	18-2	Georgia
4-12	Α	L	8-12	* NC State
4-13	Α	L	8-9	* North Carolina
4-15	Н	W	14-1	East Tennessee State
4-16	Н	W	6-3	Furman
4-17	Н	W	13-7	Western Carolina
4-18	Н	W	14-7	Davidson
4-19	Н	W	6-2	* North Carolina
4-20	Н	L	2-6	* NC State
4-22	Α	W	6-3	* Georgia Tech
4-24	Н	W	9-7	Charlotte
4-25	Н	W	16-5	South Carolina
4-26	Н	W	9-5	South Carolina
4-27	Н	L ⁽¹²⁾	4-9	South Carolina
5-3	Α	W	14-11	South Carolina
5-4	Α	L	0-5	South Carolina
5-5	Α	W	7-6	† South Carolina
5-6	Α	W	14-7	Georgia Regents
5-7	Н	L	0-7	* Georgia Tech
5-9	N1	L	5-6	Miami (Fla.)
5-10	N1	W	7-4	Miami (Fla.)
5-11	N1	W	9-5	Miami (Fla.)
5-14	N2	W ⁽¹⁴⁾	6-5	+ Wake Forest
5-15	N2	L		+ Georgia Tech
5-16	N2	W ⁽¹⁰⁾	7-2	+ Maryland
5-17	N2	L	4-6	+ NC State
* - A	CC s	game:	t - Wi	lhelm's 800th victory:

- ACC game; † - Wilhelm's 800th victory; + - ACC Tournament; N1 - Greenville, S.C.; N2 - Durham, N.C.

1987 (54-14-1 OVERALL; 16-5 ACC, 2nd)

Ranked No. 10 by Baseball America

				Collegiate Baseball
				Ihelm (30th Season)
Date	Site	W-L	Score	Opponent
2-23	Α	W ⁽⁷⁾	9-3	The Citadel ⁽¹⁾
2-23	Α	W ⁽⁷⁾	12-0	The Citadel(2)
2-25	Н	W	8-1	Western Carolina
3-1	Н	W ⁽⁸⁾	7-6	App State(1)
3-1	Н	W ⁽⁷⁾	1-0	App State(2)
3-2	Н	W ⁽⁷⁾	8-7	UNCW ⁽¹⁾
3-2	Н	W ⁽⁷⁾	4-0	UNCW ⁽²⁾
3-3	Н	W	9-8	Old Dominion
3-4	Н	W	4-1	Old Dominion
3-5	Н	L	3-10	Georgia Southern
3-6	н	w	8-2	Georgia Southern
3-7	Н	W	14-5	Georgia Southern
3-10	Н	W ⁽⁷⁾	12-11	Marshall ⁽¹⁾
3-10	н.	W ⁽⁷⁾	19-1	Marshall ⁽²⁾
3-11	н.	w	20-1	Marshall
3-11	- 	w	6-4	* Virginia
3-13	Н	W	9-2	* Virginia
3-14	A	W	7-5	FILI
3-18	A	L	1-6	FIU
3-10	A	W	8-2	Miami (Fla.)
3-21	A	W	11-9	Miami (Fla.)
3-22	A		10-10	Miami (Fla.)
3-23	H	w	14-5	* Maryland
3-25	- <u>''</u>	W	18-5	Auburn ⁽¹⁾
3-25	н.	L ⁽⁷⁾	4-5	Auburn ⁽²⁾
3-26	н.	w	3-2	Auburn
3-28	Н.	w	12-2	Valdosta State
3-29	Н	W	12-6	Valdosta State
3-31	A	W ⁽⁷⁾	25-1	Charlotte
4-1	H	W	3-2	Georgia
4-2	Α	L	7-11	Georgia
4-4	H	L ⁽⁷⁾	6-7	* NC State(1)
4-4	н	W ⁽⁷⁾	15-5	* NC State ⁽²⁾
4-5	Н	W	11-5	* North Carolina
4-6	Н	W	4-1	Furman
4-7	Н	L	5-6	^ Greenville Braves
4-8	Α	ī	2-4	* Georgia Tech
4-10	Α	W	12-6	* Wake Forest
4-11	Α		13-11	* Wake Forest
4-12	Α	W	6-3	* Duke
4-13	Α	W	11-4	* Virginia
4-15	H	- L	6-7	* Georgia Tech
4-16	Н	W	13-3	* Wake Forest
4-18	Н	W	12-4	* Duke
4-19	Н	W	6-3	* Duke
4-20	Н	W	5-3	South Carolina
4-21	Н	W	7-3	South Carolina
4-22	Α	L	2-12	* Georgia Tech
4-25	Α	L	3-4	* North Carolina

4-26	Α	W	14-8	* North Carolina
5-2	Α	W	5-3	South Carolina
5-3	Α	W	8-7	South Carolina
5-5	Α	W	8-1	* Maryland
5-6	Α	W	9-7	* Maryland
5-7	Α	W ⁽⁸⁾	10-8	% Duke ⁽¹⁾
5-7	Α	W ⁽⁷⁾	14-5	% Duke ⁽²⁾
5-8	Н	L	6-7	South Alabama
5-9	Н	W	1-0	South Alabama
5-10	Н	W	11-1	South Alabama
5-13	N2	W	11-4	+ Wake Forest
5-14	N2	W	9-4	+ North Carolina
5-15	N2	W	8-0	+ NC State
5-16	N2	L	1-7	+ Georgia Tech
5-16	N2	L	7-11	+ NC State
5-21	N3	W	8-0	\$ West Virginia
5-22	N3	W	6-3	\$ Seton Hall
5-23	N3	L	5-6	\$ Arkansas
5-23	N3	W	6-3	\$ Auburn
5-24	N3	L	2-4	\$ Arkansas
* - AC	C ga	me; % -	not co	ounted in ACC standings;
+ - AC	CC To	urname	ent; \$	- NCAA South Regional;
^ - e	xhib	ition ga	ame (r	not counted in record):

N1 - Chapel Hill, N.C.; N2 - Greenville, S.C.;

		oel Hil sville,		N2 - Greenville, S.C.;
				ALL 10.0 AOO 1d\
				ALL; 18-2 ACC, 1 st) Baseball America
				Ihelm (31st Season)
Date	Site	W-L	Score	Opponent
2-20	Α	W	8-1	Auburn
2-21	Α	L	2-5	Auburn
2-24	Н	W	23-6	Charlotte
2-25	Н	W	13-12	Georgia
2-27	Α	W	12-1	UNCW
2-28	A	W	13-2	UNCW
3-1	H	W	8-4 15-3	Western Carolina Furman
3-2		W	11-4	East Tennessee State
3-5	A	W	9-4	Charlotte
3-6	<u> </u>	W	7-1	App State
3-7	Н.	w	15-2	Old Dominion
3-8	н	W	7-1	Old Dominion
3-9	Н	W	10-2	Old Dominion
3-10	Н	W	7-5	Liberty
3-12	Н	W	9-6	* Virginia
3-14	N1	W	10-7	Long Beach State
3-15	N1	L	2-9	Brigham Young
3-16	N1	L	5-6	Washington State
3-17	Α	L	10-13	Fresno State
3-18	N1	W	5-3	George Washington
3-19	N1	W ⁽⁷⁾	9-3	Oregon State
3-21	Н	W ⁽⁷⁾	6-0	* Maryland ⁽¹⁾
3-21	H	W ⁽⁷⁾	5-4	* Maryland ⁽²⁾
3-22	A	L	7-8	Georgia
3-23 3-24	A H	W	12-7 11-4	Furman Ohio State
3-24	Н	VV L ⁽⁷⁾	11-4	Ohio State Ohio State (1)
3-26	Н	W ⁽⁷⁾	4-3	Ohio State ⁽²⁾
3-20	- <u></u> -	W	8-4	Coastal Carolina
3-28	Н.	w	7-3	Coastal Carolina
4-1	H	w	5-2	* North Carolina
4-2	н	W	8-5	* North Carolina
4-3	Н	W	9-8	* NC State
4-4	Н	W	20-11	Western Carolina
4-5	Н	W	11-10	^ Greenville Braves
4-6	Н	W	7-3	* Georgia Tech
4-9	Α	W ⁽⁷⁾	10-3	* Duke ⁽¹⁾
4-9	Α	W ⁽⁷⁾	10-3	* Duke ⁽²⁾
4-10	Α	W	8-7	* Wake Forest
4-13	A	W	4-2	* Georgia Tech
4-14	Α	W	12-4	Western Carolina
4-15	H	W	11-3	* Duke
4-16 4-17	H	W	11-7 8-5	* Wake Forest * Wake Forest
4-17	- Н	W	18-8	Tennessee
4-19	Н	W	6-1	Tennessee
4-21	'	w	7-4	†* Georgia Tech
4-22	Н	w	7-6	South Carolina
4-23	Н.	Ľ	7-11	South Carolina
4-24	Н	w	8-5	South Carolina
4-30	Α	W	5-2	South Carolina
5-1	Α	L	6-7	South Carolina
5-2	Α	W	8-3	* Virginia
5-3	Α	W	6-0	* Virginia
5-6	Α	L	3-6	* NC State
5-7	Α	L	8-9	* NC State
5-8	A N2	W	8-6	* North Carolina

5-12	N2	L	0-1	+ North Carolina
5-13	N2	W	9-0	+ Maryland
5-14	N2	W	5-4	+ North Carolina(1)
5-14	N2	L	6-7	+ North Carolina(2)
5-22	N3	W	16-1	St. John's
5-23	N3	W	6-5	St. John's
5-26	N4	W ⁽¹⁹⁾	3-2	\$ Fordham
5-28	N4	L	1-6	\$ Rutgers
5-28	N4	W	11-1	\$ St. John's
5-29	N4	L	7-8	\$ Kentucky
* ^^	ncn O	ο. Λ	ovhih	ition game (not counted

* - ACC game; ^ - exhibition game (not counted in record): † - Wilhelm's 900th victory: + - ACC Tournament; \$ - NCAA Northeast Regional; N1 - Fresno, Calif.; N2 - Greenville, S.C.; N3 -Orlando, Fla.: N4 - New Britain, Conn.

1989 (50-20 OVERALL; 13-5 ACC, 2nd)

ACC Champion

Ranked No. 14 by Baseball America

				Collegiate Baseball Ihelm (32nd Season)
Date	Site		Score	Opponent
2-18	A	W	22-5	Coastal Carolina
2-19	Α	W	6-5	Coastal Carolina
2-25	Н	W	4-2	Auburn
2-26	Н	L	6-7	Auburn
2-28	Н	W	9-8	Western Carolina
3-2	Н	W	13-4	East Tennessee State
3-4	Н	W	15-2	UNCW
3-5	Н	W	9-4	UNCW
3-6	Н	L ⁽¹⁰⁾	1-3	Old Dominion
3-7	Н	W	6-3	Old Dominion
3-8	Н.	W ⁽¹⁵⁾	3-2	Old Dominion
3-10 3-11	H	W	5-4 10-4	App State
3-11	Н	W	8-2	* Virginia * Virginia
3-12		W	7-6	Western Carolina
3-15	-:-	W	3-0	Furman
3-13	H	w	16-3	* Maryland
3-19	A	W	11-0	* Wake Forest
3-20	Α	W	6-2	* Wake Forest
3-24	Α	W	6-4	* NC State
3-25	Α	W	4-3	* North Carolina
3-26	Α	L	0-3	* North Carolina
3-28	Н	W	7-5	Seton Hall
3-29	Н	W	8-5	Seton Hall
3-30	Н	W	17-7	Seton Hall
3-31	Н	W	7-1	South Carolina
4-1	Н	W	12-6	South Carolina
4-2	Н	W	9-6	South Carolina
4-3	Н	W	15-4	Davidson
4-5	Α	W	7-5	Tennessee
4-6	A	W	14-2	Western Carolina
4-9	Н	W	6-3	* Wake Forest
4-10 4-11	H A	W	12-4 4-0	Western Carolina Furman
4-11				
	Δ	۱۸/	7-5	* Georgia Tech
	Α	W	7-5 8-0	* Georgia Tech
4-14	Α	W	8-0	* Virginia
4-14 4-16	A		8-0 4-5	* Virginia * Maryland ⁽¹⁾
4-14 4-16 4-16	Α	W L ⁽¹²⁾	8-0 4-5 3-4	* Virginia * Maryland ⁽¹⁾ * Maryland ⁽²⁾
4-14 4-16	A A A	W L ⁽¹²⁾ L ⁽⁵⁾	8-0 4-5 3-4 5-6	* Virginia * Maryland ⁽¹⁾
4-14 4-16 4-16 4-18	A A A	W L ⁽¹²⁾ L ⁽⁵⁾	8-0 4-5 3-4	* Virginia * Maryland ⁽¹⁾ * Maryland ⁽²⁾ Georgia
4-14 4-16 4-16 4-18 4-19	A A A H	W L(12) L(5) L	8-0 4-5 3-4 5-6 16-5	* Virginia * Maryland ⁽¹⁾ * Maryland ⁽²⁾ Georgia * Georgia Tech
4-14 4-16 4-16 4-18 4-19 4-20	A A A H	W L(12) L(5) L W	8-0 4-5 3-4 5-6 16-5 5-3	* Virginia * Maryland(1) * Maryland(2) Georgia * Georgia Tech South Carolina
4-14 4-16 4-16 4-18 4-19 4-20 4-21	A A A H A	W L(12) L(5) L W W L L	8-0 4-5 3-4 5-6 16-5 5-3 3-8 1-7 3-4	* Virginia * Maryland ⁽¹⁾ * Maryland ⁽²⁾ Georgia * Georgia Tech South Carolina South Carolina
4-14 4-16 4-16 4-18 4-19 4-20 4-21 4-22 4-23 4-25	A A A H A A A H	W L(12) L(5) W W L L L W(12) W(12)	8-0 4-5 3-4 5-6 16-5 5-3 3-8 1-7 3-4 3-2	* Virginia * Maryland ⁽¹⁾ * Maryland ⁽²⁾ Georgia * Georgia Tech South Carolina South Carolina South Carolina * North Carolina Georgia
4-14 4-16 4-16 4-18 4-19 4-20 4-21 4-22 4-23 4-25 4-26	A A A H A A A H	W L(12) L(5) L W L L L L L L L L L L	8-0 4-5 3-4 5-6 16-5 5-3 3-8 1-7 3-4 3-2 4-11	* Virginia * Maryland(1) * Maryland(2) Georgia * Georgia Tech South Carolina South Carolina South Carolina * North Carolina Georgia * Georgia Tech
4-14 4-16 4-16 4-18 4-19 4-20 4-21 4-22 4-23 4-25 4-26 4-28	A A A H A A H H	W L(12) L(5) L W L L L L L L L	8-0 4-5 3-4 5-6 16-5 5-3 3-8 1-7 3-4 3-2 4-11 5-11	* Virginia * Maryland ⁽¹⁾ * Maryland ⁽²⁾ Georgia * Georgia Tech South Carolina South Carolina South Carolina * North Carolina Georgia * Georgia Tech Miami (Fla.)
4-14 4-16 4-18 4-19 4-20 4-21 4-22 4-23 4-26 4-28 4-29	A A A A A A H H A	W L(12) L(5) L W L L L L L L L	8-0 4-5 3-4 5-6 16-5 5-3 3-8 1-7 3-4 3-2 4-11 5-11 2-10	* Virginia * Maryland(1) * Maryland(2) Georgia * Georgia Tech South Carolina South Carolina South Carolina * North Carolina Georgia * Georgia Tech Miami (Fla.) Miami (Fla.)
4-14 4-16 4-18 4-19 4-20 4-21 4-22 4-23 4-26 4-28 4-29 4-30	A A A A A A H H A A H H H H	W L(12) L(5) W W L L L L L L L W	8-0 4-5 3-4 5-6 16-5 5-3 3-8 1-7 3-4 3-2 4-11 5-11 2-10 5-4	* Virginia * Maryland ⁽¹⁾ * Maryland ⁽²⁾ Georgia * Georgia Tech South Carolina South Carolina South Carolina * North Carolina Georgia * Georgia Tech Miami (Fla.) Miami (Fla.)
4-14 4-16 4-18 4-19 4-20 4-21 4-22 4-23 4-25 4-26 4-28 4-29 4-30 5-6	A A A A A A H H H H H H H	W L(12) L(5) W W L L L L W(12) L W W	8-0 4-5 3-4 5-6 16-5 5-3 3-8 1-7 3-4 4-11 5-11 2-10 5-4 11-3	* Virginia * Maryland(1) * Maryland(2) Georgia * Georgia Tech South Carolina South Carolina South Carolina * North Carolina Georgia * Georgia Tech Miami (Fla.) Miami (Fla.) Mimi (Fla.) * NC State
4-14 4-16 4-18 4-19 4-20 4-21 4-22 4-23 4-26 4-28 4-29 4-30 5-6 5-7	A A A A A H H H H H H H H	W L(12) L(5) W W L L L L W(12) L W W W W	8-0 4-5 3-4 5-6 16-5 5-3 3-8 1-7 3-4 4-11 5-11 2-10 5-4 11-3 13-6	* Virginia * Maryland(1) * Maryland(2) Georgia Tech South Carolina South Carolina South Carolina * North Carolina Georgia * Georgia Tech Miami (Fla.) Miami (Fla.) * NC State * NC State
4-14 4-16 4-18 4-20 4-21 4-22 4-23 4-25 4-26 4-30 5-6 5-7 5-8	A A A A A A A A H H A A H H H H A A A A	W L(12) L(5) W W L L L L W W W W L L	8-0 4-5 3-4 5-6 16-5 5-3 3-8 1-7 3-4 3-2 4-11 5-11 2-10 5-4 11-3 13-6 1-4	* Virginia * Maryland ⁽¹⁾ * Maryland ⁽²⁾ Georgia * Georgia Tech South Carolina South Carolina South Carolina * North Carolina Georgia * Georgia Tech Miami (Fla.) Miami (Fla.) * NC State * NC State Georgia Southern
4-14 4-16 4-18 4-19 4-20 4-21 4-22 4-23 4-26 4-28 4-29 4-30 5-6 5-7 5-8 5-9	A A A A A A H H H H H A N 1	W L(12) L(5) L W L L L L W W W W L L W W	8-0 4-5 3-4 5-6 5-3 3-8 1-7 3-4 4-11 5-11 2-10 5-4 11-3 13-6 1-4 4-1	* Virginia * Maryland(1) * Maryland(2) Georgia * Georgia Tech South Carolina South Carolina South Carolina * North Carolina * North Carolina * Georgia * Georgia Tech Miami (Fla.) Miami (Fla.) * NC State * NC State * NC State Georgia Southern Armstrong State
4-14 4-16 4-18 4-20 4-21 4-22 4-23 4-25 4-26 4-29 4-30 5-6 5-7 5-8 5-9 5-9	A A A A A A H H H H A A N1 A	W L (12) L (5) L W W L L L L W W W L L L L W (15) W W L L L L L L L L L L L L L L L L L	8-0 4-5 3-4 5-6 16-5 5-3 3-8 1-7 3-4 11-3 13-6 1-4 4-1 7-9	* Virginia * Maryland(1) * Maryland(2) Georgia * Georgia Tech South Carolina South Carolina South Carolina * North Carolina Georgia * Georgia Tech Miami (Fla.) Miami (Fla.) Miami (Fla.) * NC State * NC State Georgia Southern Armstrong State Georgia Southern
4-14 4-16 4-18 4-19 4-20 4-21 4-22 4-23 4-26 4-28 4-29 4-30 5-6 5-7 5-8 5-9	A A A A A A H H H H A A N1 A A N1	W L(12) L(5) L W L L L L W W W W L L W W	8-0 4-5 3-4 5-6 16-5 5-3 3-8 1-7 3-4 11-3 13-6 1-4 4-1 7-9 3-5	* Virginia * Maryland(1) * Maryland(2) Georgia * Georgia Tech South Carolina South Carolina South Carolina South Carolina * North Carolina Georgia * Georgia Tech Miami (Fla.) Miami (Fla.) Miami (Fla.) * NC State * NC State Georgia Southern Armstrong State Georgia Southern Armstrong State
4-14 4-16 4-18 4-19 4-20 4-21 4-22 4-23 4-25 4-26 4-28 4-30 5-6 5-7 5-8 5-9 5-9 5-10	A A A A A A H H H H A A N1 A	W L (12) L (5) L W W L L L W W W L L L L W L L L L L	8-0 4-5 3-4 5-6 16-5 5-3 3-8 1-7 3-4 11-3 13-6 1-4 4-1 7-9	* Virginia * Maryland(1) * Maryland(2) Georgia * Georgia Tech South Carolina South Carolina South Carolina * North Carolina Georgia * Georgia Tech Miami (Fla.) Miami (Fla.) Miami (Fla.) * NC State * NC State Georgia Southern Armstrong State Georgia Southern
4-14 4-16 4-18 4-19 4-20 4-21 4-22 4-23 4-25 4-26 4-28 4-29 4-30 5-6 5-7 5-8 5-9 5-10 5-10	A A A A A A A A H H H H A A N1 A A A A A A A A A A A A A A A A	W L(12) L(5) L W W L L L W W W L L L W L L L L L L	8-0 4-5 3-4 5-6 16-5 5-3 3-8 1-7 3-4 4-11 5-11 2-10 5-4 11-3 13-6 1-4 4-1 7-9 3-5 1-2 8-0	* Virginia * Maryland(1) * Maryland(2) Georgia * Georgia Tech South Carolina South Carolina South Carolina * North Carolina * North Carolina Georgia * Georgia Tech Miami (Fla.) Miami (Fla.) Miami (Fla.) * NC State * NC State Georgia Southern Armstrong State
4-14 4-16 4-18 4-19 4-20 4-21 4-22 4-23 4-25 4-26 4-28 4-29 4-30 5-6 5-7 5-8 5-9 5-10 5-10 5-13	A A A A A A A H H H H A A N1 A A N1 A N2	W	8-0 4-5 3-4 5-6 16-5 5-3 3-8 1-7 3-4 4-11 5-11 2-10 5-4 11-3 13-6 1-4 4-1 7-9 3-5 1-2 8-0	* Virginia * Maryland(1) * Maryland(2) Georgia * Georgia Tech South Carolina South Carolina South Carolina * North Carolina Georgia * Georgia Tech Miami (Fla.) Miami (Fla.) Miami (Fla.) * NC State * NC State Georgia Southern Armstrong State
4-14 4-16 4-18 4-19 4-20 4-21 4-22 4-23 4-25 4-26 4-28 4-30 5-6 5-7 5-8 5-9 5-10 5-10 5-13 5-14	A A A A A A H H H H A A N1 A N1 A N2 N2	W L(12) L(5) L W(12) L L L L W(12) L L L L W L(5) L L L W U(5) L L L W W W L(5) L L W W W W M L(5) L L W W W W M M M M M M M M M M M M M M	8-0 4-5 3-4 5-6 16-5 5-3 3-8 1-7 3-1 5-11 2-10 5-4 11-3 13-6 1-4 4-1 7-9 3-5 1-2 8-0 9-3	* Virginia * Maryland(1) * Maryland(2) Georgia * Georgia Tech South Carolina South Carolina South Carolina * Morth Carolina Georgia * Georgia Tech Miami (Fla.) Miami (Fla.) Miami (Fla.) * NC State * NC State Georgia Southern Armstrong State
4-14 4-16 4-18 4-19 4-20 4-21 4-22 4-23 4-26 4-28 4-29 5-6 5-7 5-8 5-9 5-10 5-10 5-14 5-15 5-16 5-16 5-16	A A A A A A H H A A A A N1 A A N1 A A N2 N2 N2 N2 N2	W L L W W L L W W L L	8-0 4-5 3-4 5-6 5-8 1-7 3-4 3-2 4-11 5-11 2-10 5-4 11-3 6 1-4 4-1 7-9 3-5 1-2 8-0 9-3 9-2 12-4	* Virginia * Maryland(1) * Maryland(2) Georgia * Georgia Tech South Carolina South Carolina South Carolina * North Carolina Georgia * Georgia Tech Miami (Fla.) Miami (Fla.) Miami (Fla.) * NC State * NC State Georgia Southern Armstrong State Georgia Southern + Maryland + Georgia Tech + North Carolina
4-14 4-16 4-18 4-19 4-20 4-21 4-22 4-23 4-26 4-28 4-29 5-6 5-7 5-8 5-9 5-10 5-10 5-14 5-15 6-16 5-16 5-16 5-16 5-16 5-16 5-19	A A A A A H H A A H H A A N1 A A N1 A N2 N2 N2 N3	W	8-0 4-5 3-4 5-6 5-3 3-8 1-7 3-4 4-11 2-10 5-4 11-3 13-6 1-4 4-1 7-9 3-5 1-2 8-0 9-3 5-4 1-2 8-0 9-3 5-3 1-7 1-7 1-7 1-7 1-7 1-7 1-7 1-7	* Virginia * Maryland(1) * Maryland(2) Georgia * Georgia Tech South Carolina South Carolina South Carolina * Morth Carolina Georgia * Georgia Tech Miami (Fla.) Miami (Fla.) Miami (Fla.) Miami (Fla.) * NC State * NC State * NC State Georgia Southern Armstrong State Georgia Tech + North Carolina + NC State + North Carolina
4-14 4-16 4-18 4-19 4-20 4-21 4-23 4-25 4-26 4-28 4-29 5-6 5-7 5-9 5-10 5-10 5-16 5-16 5-16 5-16 5-16 5-19 5-19 5-19 5-19	A A A A A H H A A A A N1 A A A N1 A A A N1 A A N2 N2 N2 N2 N3 N3	W	8-0 4-5 3-4 5-6 5-3 3-8 1-7 3-4 -11 5-11 5-4 11-3 13-6 1-4 4-11 7-9 3-5 1-2 8-0 9-3 5-4 9-2 12-4 10-6 10-6 10-6 10-6 10-6 10-6 10-6 10-6 10-6 10-6 10-6 10-6 10-6 10-6 10-6 10-6 10-6 10-6 10-6 10-6 10-6 10-6 10-6 10-6 10-6 10-6 10-6 10-6 10-6 10-6 10-6 10-6 10-6 10-6 10-6 10-6 10-6 10-6 10-6 10-6 10-6 10-6 10-6 10-6 10-6 10-6 10-6 10-6 10-6 10-6 10-6 10-6 10-6 10-6 10-6 10-6 10-6 10-6 10-6 10-6 10-6 10-6 10-6 10-6 10-6 10-6 10-6 10-6 10-6 10-6 10-6 10-6 10-6 10-6 10-6 10-6 10-6 10-6 10-6 10-6 10-6 10-6 10-6 10-6 10-6 10-6 10-6 10-6 10-6 10-6 10-6 10-6 10-6 10-6 10-6 10-6 10-6 10-6 10-6 10-6 10-6 10-6 10-6 10-6 10-6 10-6 10-6 10-6 10-6 10-6 10-6 10-6 10-6 10-6 10-6 10-6 10-6 10-6 10-6 10-6 10-6 10-6 10-6 10-6 10-6 10-6 10-6 10-6 10-6 10-6 10-6 10-6 10-6 10-6 10-6 10-6 10-6 10-6 10-6 10-6 10-6 10-6 10-6 10-6 10-6 10-6 10-6 10-6 10-6 10-6 10-6 10-6 10-6 10-6 10-6 10-6 10-6 10-6 10-6 10-6 10-6 10-6 10-6 10-6 10-6 10-6 10-6 10-6 10-6 10-6 10-6 10-6 10-6 10-6 10-6 10-6 10-6 10-6 10-6 10-6 10-6 10-6 10-6 10-6 10-6 10-6 10-6 10-6 10-6 10-6 10-6 10-6 10-6 10-6 10-6 10-6 10-6 10-6 10-6 10-6 10-6 10-6 10-6 10-6 10-6 10-6 10-6 10-6 10-6 10-6 10-6 10-6 10-6 10-6 10-6 10-6 10-6 10-6 10-6 10-6 10-6 10-6 10-6 10-6 10-6 10-6 10-6 10-6 10-6 10-6 10-6 10-6 10-6 10-6 10-6 10-6 10-6 10-6 10-6 10-6 10-6 10-6 10-6 10-6 10-6 10-6 10-6 10-6 10-6 10-6 10-6 10-6 10-6 10-6 10-6 10-6 10-6 10-6 10-6 10-6 10-6 10-6 10-6 10-6 10-6 10-6 10-6 10-6 10-6 10-6 10-6 10-6 10-6 10-6 10-6 10-6 10-6 10-6 10-6 10-6 10-6 10-6 10-6 10-6 10-6 10-6 10-6 10-6 10-6 10-6 10-6 10-6 10-6 10-6 10-6 10-6 10-6 10-6 10-6 10-6 10-6 10-6 10-6 10-6 10-6 10-6 10-6 10-6 10-6 10-6 10-6 10-6 10-6 10-6 10-6 10-6 10-6 10-6 10-6 10-6 10-6	* Virginia * Maryland(1) * Maryland(2) Georgia * Georgia Tech South Carolina South Carolina South Carolina * Morth Carolina Georgia * Georgia Tech Miami (Fla.) Miami (Fla.) Miami (Fla.) Miami (Fla.) * NC State * NC State * NC State Georgia Southern Armstrong State Georgia Southern Armstrong State Georgia Southern Armstrong State Georgia Southern Armstrong State Georgia Tech + Maryland + Georgia Tech + North Carolina + NC State + North Carolina + NC State + North Carolina * NC State + North Carolina % Arizona % Miami (Fla.)
4-14 4-16 4-18 4-19 4-20 4-21 4-22 4-23 4-25 4-26 5-7 5-8 5-9 5-10 5-10 5-16 5-16 5-16 5-16 5-16 5-19 5-20	A A A A A A A A A A A A A A A A A A A	W	8-0 4-5 3-4 5-6 5-3 3-8 1-7 3-2 4-11 5-11 2-10 5-4 11-3 13-6 4-1 17-9 3-5 1-2 9-2 9-2 12-4 6-2 7-1	* Virginia * Maryland(1) * Maryland(2) Georgia * Georgia Tech South Carolina South Carolina South Carolina * Morth Carolina * Morth Carolina * Georgia * Georgia Tech Miami (Fla.) Miami (Fla.) Miami (Fla.) * NC State * NC State * NC State Georgia Southern Armstrong State Georgia Southern Armstrong State Georgia Southern Armstrong State Georgia Southern + Maryland + Georgia Tech + North Carolina + NC State + North Carolina + NC State + North Carolina % Arizona % Miami (Fla.) % Mem (Fla.) % New Orleans
4-14 4-16 4-18 4-19 4-20 4-21 4-23 4-25 4-26 4-28 4-29 5-6 5-7 5-9 5-10 5-10 5-16 5-16 5-16 5-16 5-16 5-19 5-19 5-19 5-19	A A A A A H H H H A A N1 A A N2 N2 N2 N2 N3 N3 A A	W	8-0 4-5 3-4 16-5 5-3 3-8 1-7 3-4 11-3 13-6 1-4 4-11 7-9 3-5 1-2 8-0 9-3 9-3 9-3 12-4 6-8 0-2 17-0	* Virginia * Maryland(1) * Maryland(2) Georgia * Georgia Tech South Carolina South Carolina South Carolina * Morth Carolina Georgia * Georgia Tech Miami (Fla.) Miami (Fla.) Miami (Fla.) Miami (Fla.) * NC State * NC State * NC State Georgia Southern Armstrong State Georgia Southern Armstrong State Georgia Southern Armstrong State Georgia Southern Armstrong State Georgia Tech + Maryland + Georgia Tech + North Carolina + NC State + North Carolina + NC State + North Carolina * NC State + North Carolina % Arizona % Miami (Fla.)

5-27	N4	W	13-5	\$ Stetson
5-27	N4	W	11-1	\$ Auburn
5-28	Α	L	1-8	\$ Florida State
* - A	CC g	ame;	% - Ca	arolina Invitational; + -
ACC 7	Tourn	ament	; \$ - N	ICAA Atlantic Regional;
N1 -	State	esboro	, Ga.;	N2 - Greenville, S.C.;
N3 -	Chape	el Hill	, N.C.;	N4 - Tallahassee, Fla.

1990 (43-23 OVERALL; 14-6 ACC, 2nd) Head Coach - Bill Wilhelm (33rd Season) Date Site W-L Score Opponent 2-17 Α W 13-8 LINCW LINCW 2-18 Α W 18-2 2-24 Α W 6-3 Auburn 2-25 Α W 6-0 Auburn 2-28 H w 14-2 Western Carolina 3-4 Α W 12-9 * Duke(1 3-4 Α 3-4 * Duke(2) 3-6 н W 5-3 Old Dominion 3-7 н W 6-5 **Old Dominion** 3-8 н w 8-1 Old Dominion 10-4 * Wake Forest 3-9 Н W 3-10 H 1-3 * Wake Forest 3-11 н W 11-8 * Wake Forest 3-12 H W 13-0 Marshall 3-13 H W Marshall 7-3 3-14 H W 16-2 Marshall 3-17 Н W⁽⁷⁾ 10-1 * Maryland(1) 3-17 H W⁽⁷⁾ 7-1 * Maryland(2) 3-18 H W * Maryland 8-1 3-19 H W 12-6 Ohio 3-20 H 6-4 Ohio 3-22 Miami (Fla.) 3-23 A L 5-11 Miami (Fla.) 3-24 Miami (Fla.) 3-27 Н L⁽⁷⁾ 2-11 Coastal Carolina(1) 3-27 H W⁽⁷⁾ Coastal Carolina(2) 1-0 3-28 A L 8-9 Georgia 3-31 N1 6-0 South Carolina 4-1 H W(11) 6-5 South Carolina 4-2 н W 9-0 South Carolina 4-3 Н W 11-4 East Tennessee State 4-4 Α W 10-2 Furman 4-6 8-10 * North Carolina L 3-9 * North Carolina 4-7 A I 10-11 * North Carolina 4-8 Α 1 4-10 H W⁽⁷⁾ 2-1 App State 4-11 H W 17-6 Furman 4-12 Α - 1 2-21 South Carolina 4-13 H w 6-3 * NC State 4-14 H W 20-4 * NC State 6-5 * NC State 4-15 H w 4-17 н W 13-0 Georgia Southern 4-18 H L 6-9 Georgia Southern 4-20 Α W 12-6 * Virginia 4-21 A W 19-3 * Virginia 4-22 Α W 8-0 * Virginia 4-24 H L 5-7 Tennessee 4-25 Н w 14-2 Tennessee W 14-12 * Georgia Tech 4-27 Α 4-28 H L 3-8 * Georgia Tech W 17-10 †* Georgia Tech 4-29 A South Carolina(1) A L⁽⁷⁾ 5-6 3-7 South Carolina(2) 5-8 15-3 Tennessee Н 5-10 8-4 Campbell 5-12 N1 W 13-3 + Duke 5-13 N1 W 7-3 + Virginia 5-14 N1 1-3 + North Carolina 5-15 N1 5-6 + NC State 5-18 N2 0-1 % Southern California 5-19 N2 2-5 % Fresno State 9-1 % Arizona 5-20 N2 W 5-21 A 2-11 The Citadel 6-9 \$ Creighton 5-25 N3 5-26 N3 W 8-5 \$ UT Arlington 5-27 N3 L 3-4 \$ Creighton - ACC game: † - Wilhelm's 1.000th victory: + - ACC Tournament: % - Carolina Invitational: \$ - NCAA Central Regional; N1 - Greenville, S.C.: N2 - Chapel Hill, N.C.: N3 - Austin, Texas

1991 (60-10 OVERALL; 18-3 ACC, 1st)

ACC Champion

College World Series Participant Ranked No. 4 by Baseball America Head Coach - Bill Wilhelm (34th Season)

Date Site W-L Score Opponent 2-16 A W 10-4 Georgia Southern

140

4-25 N1

W

9-8 * NC State

5-25 N4

5-26 N4

W

6-2 \$ Stetson

7-14 \$ Auburn

9-1 + Duke

5-11 N2 W

2-17	А	W	16-3	Georgia Southern
2-23 2-24	H	W	6-4 7-3	Auburn Auburn
2-24	- <u></u>	W	13-0	East Tennessee State
2-28	N1	W		% Oklahoma State
3-2	N1	L	8-13	% Louisiana
3-2	Α	W	14-3	% UNLV
3-3	N1	W		% Louisiana
3-7	Н	W	9-0	Georgia Regents
3-9	Α		10-11	* Wake Forest(1)
3-9	Α	W ⁽⁷⁾	13-7	* Wake Forest ⁽²⁾
3-10	A H	W	11-5	* Wake Forest
3-15 3-16	Н	W	5-2 15-1	* Virginia * Virginia
3-10	Н	W	12-8	* Virginia
3-17	A	W	23-7	Coastal Carolina
3-20	Α	W	10-3	Coastal Carolina
3-21	Α	W	11-7	Coastal Carolina
3-22	Α	L	4-12	South Carolina
3-23	Α	L 1	0-11	South Carolina
3-24	Α	W	5-3	South Carolina
3-26	Н	W	10-0	The Citadel
3-27	Н	W	12-3	The Citadel
3-28	Н	W ⁽⁷⁾	7-5	South Carolina
3-30	Н	W	12-1	Columbus ⁽¹⁾
3-30	<u>H</u>	W	2-1	Columbus ⁽²⁾
3-31	A	L	7-9	Western Carolina
4-2 4-3	<u>H</u>	W	16-6	Furman
4-3	H	W	13-3 10-1	Western Carolina South Carolina
4-4		W	15-6	* North Carolina
4-6	Н.	W ⁽¹²⁾	6-5	* North Carolina
4-7	Н	w	6-2	* North Carolina
4-8	Н.	W ⁽⁵⁾	5-0	Winthrop
4-9	H	w	4-3	Georgia
4-10	Α	W	9-1	Georgia
4-12	Α	W	14-3	* NC State
4-13	Α	L	7-8	* NC State
4-14	Α	W	16-6	* NC State
4-16	Н	W	10-5	App State
4-17	Н	W	13-0	App State
4-19	Α	W	11-4	* Maryland
4-20	Α	W	7-2	* Maryland
4-21	A	W	17-2	* Maryland
4-23	A	W	8-3	Furman
4-24 4-25	H	W	11-8 7-6	Georgia South Carolina
4-25	-	W ⁽¹⁰⁾	9-8	* Georgia Tech
4-27	Α	W	8-0	* Georgia Tech
4-28	Н	Ë	6-11	* Georgia Tech
5-5	Н	W	17-4	* Duke
5-6	н	W ⁽⁷⁾	3-2	* Duke
5-7	Н	W	6-4	* Duke
5-8	Α	L	1-11	Tennessee
5-9	Α	W	6-3	Tennessee
5-11	N2	W	13-1	+ Maryland
5-12	N2	W	7-2	+ Wake Forest
5-13	N2	W	6-5	+ Georgia Tech
5-14	N2	W ⁽¹¹⁾	7-4	+ Virginia
5-14	N2	W	24-8	
5-17 5-18	Н	W W ⁽⁸⁾	7-2 8-0	Furman
5-18	H	W	21-1	Furman Furman
5-19	N3	W	13-5	
5-23	N3	W	8-3	\$ Villanova
5-25	N3	W	10-9	
5-26	A	W	13-5	
6-1	N4	L	4-8	! Creighton
6-3	N4		1-12	
* - AC				/ Desert Classic; + - ACC
				A Northeast Regional;

Tournament; \$ - NCAA Northeast Regional; ! - College World Series; N1 - Las Vegas, Nev.; N2 - Greenville, S.C.; N3 - Orono, Maine; N4 - Omaha, Neb.

1992 (50-14 OVERALL; 19-5 ACC, 1st)

Ranked No. 7 by Baseball America Head Coach - Bill Wilhelm (35th Season)

Site	W-L	Score	Opponent
Н	W	7-0	Eastern Kentucky(1)
Н	W	22-0	Eastern Kentucky(2)
Н	W	6-0	Western Carolina
Н	W	15-1	Tampa
Н	W	16-5	Tampa ⁽¹⁾
Н	W	3-0	Tampa ⁽²⁾
Α	W	4-3	Auburn
Α	W	9-3	Auburn
Н	W	1-0	Winthrop
Н	W	20-2	Furman
	H H H H H A A	H W H W H W H W A W H W	H W 7-0 H W 22-0 H W 6-0 H W 15-1 H W 3-0 A W 4-3 A W 9-3 H W 1-0

3-7	Н	W ⁽⁷⁾	7-2	* Wake Forest(1)
3-7	Н	W ⁽⁸⁾	2-1	* Wake Forest(2)
3-8	Н	W	7-5	* Wake Forest
3-9	Н	W	2-1	Coastal Carolina
3-10	Н	W	12-2	Coastal Carolina
3-13	Н	W	15-3	* Maryland
3-14	Н	W	10-1	* Maryland
3-15	Н	L	9-10	* Maryland
3-17	Α	W	15-7	* Duke
3-18	Α	W	9-1	* Duke
3-19	Α	L	1-2	* Duke
3-20	Α	W	8-6	* Virginia
3-21	Α	W	5-3	* Virginia
3-22	Α	W	8-2	* Virginia
3-23	Н	L	3-7	Ohio
3-24	Н	W	10-2	Ohio
3-26	Α	L	6-8	South Carolina
3-27	Н	W	10-4	* Florida State
3-28	Н	W	12-0	* Florida State
3-29	Н	W	14-0	* Florida State
3-31	Α	W	8-4	Georgia
4-1	Н	L	2-3	Georgia
4-2	N1	W ⁽¹¹⁾	12-11	Winthrop
4-3	Α	W	10-4	* North Carolina
4-4	Α	W	7-1	* North Carolina
4-5	Α	W	12-5	* North Carolina
4-7	Н	W ⁽⁷⁾	10-5	Georgia Southern(1)
4-7	Н	W ⁽⁷⁾	7-2	Georgia Southern ⁽²⁾
4-8	Н	W	5-3	† South Carolina
4-10	Н	W	6-2	* NC State
4-11	Н	L	3-6	* NC State
4-12	H	W	3-2	* NC State
4-14	Α	L	3-4	Tennessee
4-15	A	W	8-2	Tennessee
4-19	Н	W	5-3	App State
4-20	Н	W	7-5 10-9	App State
4-21	Н			South Carolina
4-22	A	W	9-1	Georgia Took
4-24	A	L L ⁽¹⁰⁾	2-6	* Georgia Tech
4-25 4-26	A	W	6-7 5-4	* Georgia Tech
5-2	A	W	8-1	* Georgia Tech UNCW
5-3 5-4	A	L W	1-5 10-2	UNCW
5-4 5-5	A	W	7-1	Georgia Southern
5-9	N2	W ⁽¹⁰⁾	3-2	Georgia Southern
		W		+ Virginia
5-11	N2	L	5-2	+ Florida State
5-12	N2		1-11	+ NC State
5-12	N2	W	5-4	+ Georgia Tech
5-13	N2		11-0	+ Florida State
5-13	N2	L _M	3-7	+ NC State
5-21 5-22	N3	W	8-4	\$ Yale
	N3	L	5-6	\$ UCLA
5-23	N3		6-7	\$ Oklahoma
				elm's 1,100th victory; + NCAA Mideast Regional;
- AUU	TOUL	шашеп	ι; ֆ - ľ	noma iviideasi kegionai;

- ACC Tournament; \$ - NCAA Mideast Regional; N1 - Fort Mill, S.C.; N2 - Greenville, S.C.; N3 - Starkville, Miss.

1993 (45-20 OVERALL; 11-11 ACC, 5th)

ACC Champion
Ranked No. 17 by Baseball America

	Rani	ked No.	I/by	Baseball America
F	≀ank	ed No.	17 by	Collegiate Baseball
He	ad C	oach -	Bill W	ilhelm (36th Season)
Date	Site	W-L	Score	Opponent
2-20	Н	W	9-6	Auburn
2-23	Н	W	13-2	App State
2-24	Н	W	11-6	Winthrop
2-27	Н	L	6-7	* Duke
2-28	Н	W	16-7	* Duke
3-1	Н	L	4-13	* Duke
3-2	Н	W	7-5	UNCW ⁽¹⁾
3-2	Н	W	9-2	UNCW ⁽²⁾
3-6	Α	L ⁽⁷⁾	1-3	* Wake Forest(1)
3-6	Α	W ⁽⁷⁾	4-1	* Wake Forest(2)
3-7	Α	W	8-5	* Wake Forest
3-9	Н	W ⁽¹¹⁾	6-5	Coastal Carolina
3-10	Н	W	8-3	Coastal Carolina
3-12	Н	W	15-1	* Virginia
3-15	N1	L	0-5	% Nebraska
3-16	N1	L	6-10	% St. John's
3-17	N1	W	8-7	% Missouri State
3-18	N1	W	5-0	% Texas Tech
3-19	N1	L	0-3	% Kansas State
3-20	N1	W ⁽¹¹⁾	5-4	% Missouri State
3-24	Н	W ⁽⁷⁾	10-7	Georgia Southern(1)
3-24	Н	W ⁽⁷⁾	4-1	Georgia Southern(2)
3-26	Н	L	2-12	Ohio
3-27	н	W ⁽⁷⁾	5-2	Ohio

3-28	Н	W	21-1	Ohio
3-30	Н	W	11-4	Furman
3-31	Α	W	6-2	Georgia
4-2	Н	W	7-2	* North Carolina
4-3	Н	L	5-10	* North Carolina
4-4	Н	W	4-3	* North Carolina
4-6	Н	W	17-3	South Carolina
4-7	Α	W	9-8	South Carolina
4-9	Α	W	4-1	* NC State
4-10	Α	L	5-20	* NC State
4-11	Α	L	12-13	* NC State
4-13	Α	W	12-2	Western Carolina
4-14	Н	W	8-6	Georgia
4-15	Н	W	8-1	Western Carolina
4-17	Α	W	6-2	* Maryland
4-18	N2	L	4-8	* Maryland
4-19	Α	W	22-4	* Maryland
4-20	Α	W	17-2	Furman
4-21	Н	W ⁽¹¹⁾	8-7	South Carolina
4-23	Н	L	0-11	* Georgia Tech
4-24	Н	L	5-10	* Georgia Tech
4-25	Н	L	0-6	* Georgia Tech
5-2	Α	W	17-1	Winthrop
5-4	Н	W	10-3	Tennessee
5-5	Н	W	4-2	Tennessee
5-7	Α	W	7-6	* Florida State
5-8	Α	L ⁽¹⁰⁾	3-4	* Florida State
5-9	Α	W	5-1	* Florida State
5-11	Н	L	2-4	Georgia
5-12	Α	L	5-8	South Carolina
5-13	Н	W	12-5	Charlotte
5-15	N3	W	4-2	+ Duke
5-16	N3	W	6-1	+ Florida State
5-17	N3	W	9-8	+ Georgia Tech
5-18	N3	W	7-4	+ North Carolina
5-18	N3	L	5-7	+ Florida State
5-19	N3	W	11-7	+ NC State
5-28	N4	W	7-3	\$ Rutgers
5-29	N4	W	10-3	\$ Fresno State
5-30	N4	L	4-11	\$ Fresno State
5-31	N4	L	1-9	\$ Kansas
* - A	CC g	ame;	% - Pe	epsi/Johnny Quik Best
				t· + - ACC Tournament

of-the-West Tournament; + - ACC Tournament; \$ - NCAA Mideast Regional; N1 - Fresno, Calif.; N2 - Baltimore, Md.; N3 - Greenville, S.C.; N4 - Knoxville, Tenn.

1994 (57-18 OVERALL; 20-4 ACC, 1st)

ACC Champion

Ranked No. 4 by Baseball America Head Coach - Jack Leggett (1st Season) Date Site W-L Score Opponent

2-12	Н	W	3-1	Western Carolina(1)
2-12	Н	W	4-1	Western Carolina(2)
2-13	Н	W ⁽¹³⁾	6-5	Western Carolina
2-19	Н	W	14-1	Tennessee
2-20	Н	W	4-2	Tennessee
2-24	N1	L	5-11	% Fresno State
2-24	Α	W	11-6	% UNLV
2-25	N1	W	13-3	% Rice
2-26	N1	L		% Rice
2-27	N1	W ⁽¹⁰⁾		% Fresno State
3-3	Н	W	11-4	Furman
3-4	Н	W	5-4	
3-5	Н	W	5-4	
3-6	Н	W	8-6	* Wake Forest
3-7	Н	W	14-2	
3-8	Н	W ⁽¹³⁾	8-7	UNCW
3-9	Α	W	9-2	Georgia
3-11	Н	W	7-5	* Maryland
3-12	Н	W	18-2	* Maryland
				•
3-13	Н	W	6-5	* Maryland
3-15	Н	W	4-1	* Maryland New Hampshire
3-15 3-16	H	W L	4-1 4-7	* Maryland New Hampshire South Carolina
3-15 3-16 3-18	H H	W L W	4-1 4-7 6-1	* Maryland New Hampshire South Carolina Hawaii Hilo
3-15 3-16 3-18 3-19	H A A	W L W	4-1 4-7 6-1 13-5	* Maryland New Hampshire South Carolina Hawaii Hilo Hawaii Hilo ⁽¹⁾
3-15 3-16 3-18 3-19 3-19	H A A A	W L W W	4-1 4-7 6-1 13-5 10-3	* Maryland New Hampshire South Carolina Hawaii Hilo Hawaii Hilo ⁽¹⁾ Hawaii Hilo ⁽²⁾
3-15 3-16 3-18 3-19 3-19 3-21	H A A A N2	W L W W	4-1 4-7 6-1 13-5 10-3 2-9	* Maryland New Hampshire South Carolina Hawaii Hilo Hawaii Hilo(1) Hawaii Hilo(2) ^ Oregon State
3-15 3-16 3-18 3-19 3-19 3-21 3-22	H A A A N2 N2	W L W W L L	4-1 4-7 6-1 13-5 10-3 2-9 2-9	* Maryland New Hampshire South Carolina Hawaii Hilo Hawaii Hilo(11) Hawaii Hilo(21) ^ Oregon State ^ Lewis-Clark State
3-15 3-16 3-18 3-19 3-19 3-21 3-22 3-23	H A A A N2 N2	W L W W L L	4-1 4-7 6-1 13-5 10-3 2-9 2-9 7-3	* Maryland New Hampshire South Carolina Hawaii Hilo Hawaii Hilo ⁽¹⁾ Hawaii Hilo ⁽²⁾ ^ Oregon State ^ Lewis-Clark State ^ Hawaii
3-15 3-16 3-18 3-19 3-21 3-22 3-23 3-23 3-25	H A A A N2 N2 A N2	W L W W L L W W (7)	4-1 4-7 6-1 13-5 10-3 2-9 2-9 7-3 3-2	* Maryland New Hampshire South Carolina Hawaii Hilo Hawaii Hilo(11) Hawaii Hilo(22) ^ Oregon State ^ Lewis-Clark State ^ Hawaii ^ Washington
3-15 3-16 3-18 3-19 3-21 3-22 3-23 3-25 3-25	H A A A N2 N2 A N2 A	W L W W L L L W W(7) W(7)	4-1 4-7 6-1 13-5 10-3 2-9 2-9 7-3 3-2 3-1	* Maryland New Hampshire South Carolina Hawaii Hilo Hawaii Hilo ⁽¹⁾ Hawaii Hilo ⁽²⁾ ^ Oregon State ^ Lewis-Clark State ^ Hawaii ^ Washington ^ Grand Canyon
3-15 3-16 3-18 3-19 3-21 3-22 3-23 3-25 3-25 3-26	H A A A N2 N2 A N2 A N2 N2	W L W W L L L W W ⁽⁷⁾	4-1 4-7 6-1 13-5 10-3 2-9 2-9 7-3 3-2 3-1 1-2	* Maryland New Hampshire South Carolina Hawaii Hilo Hawaii Hilo ⁽¹⁾ Hawaii Hilo ⁽²⁾ ^ Oregon State ^ Lewis-Clark State ^ Hawaii ^ Washington ^ Grand Canyon ^ Washington
3-15 3-16 3-18 3-19 3-21 3-22 3-23 3-25 3-25 3-26 3-27	H A A A N2 N2 A N2 N2 N2 N2	W L W W L L L W W(7) W(7) L(11) W	4-1 4-7 6-1 13-5 10-3 2-9 7-3 3-2 3-1 1-2 9-0	* Maryland New Hampshire South Carolina Hawaii Hilo Hawaii Hilo ⁽¹⁾ Hawaii Hilo ⁽²⁾ ^ Oregon State ^ Lewis-Clark State ^ Hawaii ^ Washington ^ Grand Canyon ^ Grand Canyon
3-15 3-16 3-18 3-19 3-21 3-22 3-23 3-25 3-25 3-26 3-27 3-29	H A A A N2 N2 A N2 N2 N2 N2 N2 N2	W L W W L L L W W(7) W(7) L(11) W W	4-1 4-7 6-1 13-5 10-3 2-9 7-3 3-2 3-1 1-2 9-0 7-5	* Maryland New Hampshire South Carolina Hawaii Hilo Hawaii Hilo(1) Hawaii Hilo(2) A Oregon State A Lewis-Clark State A Hawaii Washington Grand Canyon Washington Georgia Southern
3-15 3-16 3-18 3-19 3-21 3-22 3-23 3-25 3-25 3-26 3-27 3-29 3-30	H A A A N2 N2 N2 A N2 N2 A N2 N2 N4 H H	W L W W C L L C C C C C C C C C C C C C	4-1 4-7 6-1 13-5 10-3 2-9 7-3 3-2 3-1 1-2 9-0 7-5 2-3	* Maryland New Hampshire South Carolina Hawaii Hilo Hawaii Hilo Hawaii Hilo Hawaii Hilo A Oregon State A Lewis-Clark State A Hawaii A Washington Grand Canyon Grand Canyon Georgia Southern Georgia Southern
3-15 3-16 3-18 3-19 3-21 3-22 3-23 3-25 3-25 3-26 3-27 3-29 3-30 4-1	H A A A N2 N2 N2 N2 N2 N2 N4	W L W W (7) U(11) W W L W	4-1 4-7 6-1 13-5 10-3 2-9 7-3 3-2 3-1 1-2 9-0 7-5 2-3 3-2	* Maryland New Hampshire South Carolina Hawaii Hilo Hawaii Hilo Hawaii Hilo Hawaii Hilo A Oregon State A Lewis-Clark State A Hawaii A Washington Grand Canyon A Washington Georgia Southern Georgia Southern * Virginia
3-15 3-16 3-18 3-19 3-21 3-22 3-23 3-25 3-25 3-26 3-27 3-29 3-30	H A A A N2 N2 N2 A N2 N2 A N2 N2 N4 H H	W L W W C L L C C C C C C C C C C C C C	4-1 4-7 6-1 13-5 10-3 2-9 7-3 3-2 3-1 1-2 9-0 7-5 2-3	* Maryland New Hampshire South Carolina Hawaii Hilo Hawaii Hilo Hawaii Hilo Hawaii Hilo A Oregon State A Lewis-Clark State A Hawaii A Washington Grand Canyon Grand Canyon Georgia Southern Georgia Southern

4-5	Н	W	6-3	Georgia
4-6	Α	W	7-2	South Carolina
4-8	Н	W ⁽¹⁰⁾	10-8	* NC State
4-9	Н	W	9-5	* NC State
4-10	Н	W ⁽¹⁰⁾	6-5	* NC State
4-12	Н	W	8-2	App State
4-13	Α	L ⁽¹⁷⁾	4-5	South Carolina
4-15	Α	W	7-6	* Duke
4-16	Α	L	7-8	* Duke
4-17	Α	W	7-0	* Duke
4-18	Н	W	16-6	Charleston Southern
4-19	Α	W	10-6	Georgia
4-20	Н	L	3-4	South Carolina
4-22	Α	W	11-1	* North Carolina
4-23	Α	L	0-5	* North Carolina
4-24	Α	W	3-2	* North Carolina
4-26	Α	W	3-2	Tennessee
4-27	Α	L ⁽¹⁰⁾	1-5	Tennessee
4-29	Н	W	7-5	Miami (Fla.)
4-30	Н	L	3-6	Miami (Fla.)
5-1	Н	W ⁽¹²⁾	9-8	Miami (Fla.)
5-7	Н	W	5-2	* Florida State
5-8	Н	W	9-5	* Florida State
5-8 5-9	H	W L	9-5 3-8	* Florida State * Florida State
5-9 5-10	H A	L W	3-8 9-7	* Florida State Coastal Carolina
5-9 5-10 5-11	A A	W W	3-8	* Florida State Coastal Carolina Coastal Carolina
5-9 5-10 5-11 5-13	A A A	L W	3-8 9-7	* Florida State Coastal Carolina
5-9 5-10 5-11	A A	W W	3-8 9-7 8-0	*Florida State Coastal Carolina Coastal Carolina * Georgia Tech * Georgia Tech
5-9 5-10 5-11 5-13 5-14 5-15	A A A A A	W W W(10) L W	9-7 8-0 9-8 4-20 7-4	* Florida State Coastal Carolina Coastal Carolina * Georgia Tech * Georgia Tech * Georgia Tech
5-9 5-10 5-11 5-13 5-14 5-15 5-18	A A A A A N3	W W W(10) L	9-7 8-0 9-8 4-20 7-4 7-1	* Florida State Coastal Carolina Coastal Carolina * Georgia Tech * Georgia Tech * Georgia Tech + Maryland
5-9 5-10 5-11 5-13 5-14 5-15 5-18 5-19	A A A A A N3 N3	W W W(10) L W	9-7 8-0 9-8 4-20 7-4	* Florida State Coastal Carolina Coastal Carolina * Georgia Tech * Georgia Tech * Georgia Tech
5-9 5-10 5-11 5-13 5-14 5-15 5-18 5-19 5-20	H A A A A N3 N3	L W W W W W W W W W	3-8 9-7 8-0 9-8 4-20 7-4 7-1 17-5 9-6	* Florida State Coastal Carolina Coastal Carolina * Georgia Tech * Georgia Tech * Georgia Tech + Maryland + NC State + Georgia Tech
5-9 5-10 5-11 5-13 5-14 5-15 5-18 5-19 5-20 5-21	A A A A A N3 N3	L W W W(10) L W	9-7 8-0 9-8 4-20 7-4 7-1 17-5	* Florida State Coastal Carolina Coastal Carolina * Georgia Tech * Georgia Tech * Georgia Tech + Maryland + NC State + Georgia Tech
5-9 5-10 5-11 5-13 5-14 5-15 5-18 5-19 5-20 5-21 5-22	H A A A A N3 N3	W W W W W W W W W L W W	3-8 9-7 8-0 9-8 4-20 7-4 7-1 17-5 9-6	* Florida State Coastal Carolina Coastal Carolina * Georgia Tech * Georgia Tech * Maryland + NC State + Georgia Tech + Florida State + Florida State
5-9 5-10 5-11 5-13 5-14 5-15 5-18 5-19 5-20 5-21 5-22 5-26	H A A A A A N3 N3 N3 N3 N3 N3 N3	L W W C C C C C C C C	3-8 9-7 8-0 9-8 4-20 7-4 7-1 17-5 9-6 4-10 4-1 5-1	* Florida State Coastal Carolina Coastal Carolina * Georgia Tech * Georgia Tech + Maryland + NC State + Georgia Tech + Florida State + Florida State \$ The Citadel
5-9 5-10 5-11 5-13 5-14 5-15 5-18 5-19 5-20 5-21 5-22 5-26 5-27	H A A A A N3 N3 N3 N3 N3	L W W U W W W W U W W	3-8 9-7 8-0 9-8 4-20 7-4 7-1 17-5 9-6 4-10 4-1	* Florida State Coastal Carolina Coastal Carolina * Georgia Tech * Georgia Tech + Maryland + NC State + Georgia Tech + Florida State + Florida State \$ The Citadel \$ Notre Dame
5-9 5-10 5-11 5-13 5-14 5-15 5-18 5-19 5-20 5-21 5-22 5-26	H A A A A A N3 N3 N3 N3 N3 N3 N3	L W W C C C C C C C C	3-8 9-7 8-0 9-8 4-20 7-4 7-1 17-5 9-6 4-10 4-1 5-1	* Florida State Coastal Carolina Coastal Carolina * Georgia Tech * Georgia Tech * Georgia Tech + Maryland + NC State + Georgia Tech + Florida State + Florida State \$ The Citadel \$ Notre Dame \$ Old Dominion
5-9 5-10 5-11 5-13 5-14 5-15 5-18 5-20 5-21 5-22 5-22 5-26 5-27 5-28 5-28	H A A A A A N3 N3 N3 H H H H	L W W L W L W L W L W L W L W L W L W L W L W L W L W L W L W L W L W L W L W L W L W L W L W W	3-8 9-7 8-0 9-8 4-20 7-4 7-1 17-5 9-6 4-10 4-1 5-1 1-8 6-1 5-11	* Florida State Coastal Carolina Coastal Carolina * Georgia Tech * Georgia Tech * Maryland + NC State + Georgia Tech + Florida State + Florida State * The Citadel \$ Notre Dame \$ Old Dominion \$ Auburn
5-9 5-10 5-11 5-13 5-14 5-15 5-18 5-19 5-20 5-21 5-22 5-26 5-27 5-28 5-28 * - AC	H A A A A A N3 N3 N3 N3 H H C C gal	L W W W W W W L W W	9-7 8-0 9-8 4-20 7-4 7-1 17-5 9-6 4-10 4-1 5-1 1-8 6-1 5-11	* Florida State Coastal Carolina Coastal Carolina * Georgia Tech * Georgia Tech * Maryland + NC State + Georgia Tech + Florida State + Florida State \$ The Citadel \$ Notre Dame \$ Old Dominion \$ Auburn / Desert Classic; ^ - Ha-
5-9 5-10 5-11 5-13 5-14 5-15 5-18 5-19 5-20 5-21 5-22 5-26 5-27 5-28 * - AC waii [8]	A A A A A A A A A A A A A A A A A A A	L W W W(10) L W W W L W L W r Tourn	3-8 9-7 8-0 9-8 4-20 7-4 7-1 17-5 9-6 4-10 4-1 5-1 1-8 6-1 5-11 - UNLY	* Florida State Coastal Carolina Coastal Carolina * Georgia Tech * Georgia Tech * Georgia Tech + Maryland + NC State + Georgia Tech + Florida State + Florida State \$ The Citadel \$ Notre Dame \$ Old Dominion \$ Auburn / Desert Classic; ^ - Hat; + - ACC Tournament;
5-9 5-10 5-11 5-13 5-14 5-15 5-18 5-20 5-21 5-22 5-26 5-27 5-28 * - AC waii & \$ - No	A A A A A A N3 N3 N3 N3 H H H CC galacte	L W W W W W W W L W L There; % or Tourn East Re	3-8 9-7 8-0 9-8 4-20 7-4 7-1 17-5 9-6 4-10 4-1 5-11 5-11 5-UNL' ameninggiona	* Florida State Coastal Carolina Coastal Carolina * Georgia Tech * Georgia Tech * Maryland + NC State + Georgia Tech + Florida State + Florida State \$ The Citadel \$ Notre Dame \$ Old Dominion \$ Auburn / Desert Classic; ^ - Ha-

1995 (54-14 OVERALL; 20-4 ACC, 1st)

College World Series Participant Ranked No. 8 by Baseball America Ranked No. 8 by Collegiate Baseball Ranked No. 8 by USA Today

Ranked No. 8 by USA Today						
He	ead C			eggett (2nd Season)		
Date	Site		Score	Opponent		
2-17	N1	L	2-5	Oklahoma State		
2-18	Α	W	18-0	UT Arlington		
2-19	N1	W	7-2	Arkansas State		
2-24	Н	W	16-2	George Mason		
2-25	Н	W	13-0	George Mason		
2-26	Н	W	9-3	George Mason		
3-1	Н	W	6-4	Tennessee		
3-2	Н	W ⁽¹⁰⁾	7-6	Tennessee		
3-4	Н	W	10-5	Old Dominion(1)		
3-4	Н	W	12-6	Old Dominion(2)		
3-5	Н	W	7-1	Old Dominion		
3-7	Н	W	5-0	James Madison		
3-8	Н	W	16-6	James Madison		
3-10	Н	W	10-0	* Duke		
3-11	Н	W	8-4	* Duke		
3-12	Н	W	9-1	* Duke		
3-14	Α	W	5-2	Western Carolina		
3-15	Н	W	11-0	App State		
3-17	Α	W	10-7	* Wake Forest		
3-18	Α	W	4-3	* Wake Forest		
3-19	Α	W	10-5	* Wake Forest		
3-21	Α	W	9-7	Old Dominion		
3-22	Α	W	4-2	Old Dominion		
3-24	Α	W ⁽¹²⁾	4-3	* Maryland		
3-25	Α	W	11-3	* Maryland		
3-26	Α	W	12-2	* Maryland		
3-28	Α	L	2-4	South Carolina		
3-29	Н	W	5-4	Western Carolina		
3-31	Н	W	3-2	* North Carolina		
4-1	Н	W	20-1	* North Carolina		
4-2	Н	L	8-11	* North Carolina		
4-4	Н	W	7-2	South Carolina		
4-5	Α	L	7-8	Georgia		
4-7	Н	W	5-4	* Virginia		
4-8	Н	W	9-0	* Virginia		
4-9	Н	W	5-2	* Virginia		
4-11	Н	W	5-4	Georgia		
4-12	Н	W	11-1	South Carolina		
4-14	Α	W ⁽¹⁰⁾	17-15	* NC State		

ALL-TIME

4-15	Α	W	13-1	* NC State
4-16	Α	W	13-4	* NC State
4-18	Н	W	5-1	Coastal Carolina
4-19	Н	W	7-2	Coastal Carolina
4-21	Α	L	2-5	* Florida State
4-22	Α	L	2-7	* Florida State
4-23	Α	L	8-9	* Florida State
4-25	Н	W	19-5	Furman
4-26	Α	W	18-6	South Carolina
4-28	Н	W	8-5	* Georgia Tech
4-29	Н	W	6-1	* Georgia Tech
4-30	Н	W	6-5	* Georgia Tech
5-7	Α	W	7-4	Georgia Southern
5-8	Α	L ⁽¹²⁾	14-15	Georgia Southern
5-12	Α	L	6-7	Miami (Fla.)
5-13	Α	W	7-5	Miami (Fla.)
5-14	Α	L	4-8	Miami (Fla.)
5-17	N2	W	10-0	+ Maryland
5-18	N2	W	6-4	+ North Carolina
5-19	N2	W	11-0	+ Florida State
5-20	N2	W	16-7	+ NC State
5-20	N2	L	2-12	+ Florida State
5-21	N2	L	2-8	+ Florida State
5-25	Н	W	8-4	\$ Navy
5-26	Н	W	11-5	\$ Jacksonville
5-27	Н	W	9-5	\$ Winthrop
5-28	Н	W	7-4	\$ Alabama
6-3	N3	L		! Tennessee
6-5	N3	L	3-8	! Stanford
* - A(CC g	ame; +	- ACC	Tournament; \$ - NCAA

East Regional; ! - College World Series; N1 - Arlington, Texas; N2 - Greenville, S.C.; N3 - Omaha, Neb.

1996 (51-17 OVERALL; 17-7 ACC, 2nd)

College World Series Participant Ranked No. 4 by Collegiate Baseball

	R			by USA Today	
Head Coach - Jack Leggett (3rd Season)					
	Site	W-L	Score	Opponent	
2-16	Н	w	4-0	South Florida	
2-17	н	Ľ.	5-6	South Florida	
2-18	Н	L	2-7	South Florida	
2-23	H	w	7-3	Maine	
2-24	н	W	6-5	Maine ⁽¹⁾	
2-24	н	W	5-1	Maine ⁽²⁾	
2-25	н	W	6-1	Maine	
2-27	Α	W	8-3	Tennessee	
2-28	Α	W ⁽¹⁰⁾	10-4	Tennessee	
3-1	Н	W	11-3	Coastal Carolina	
3-2	Н	W	8-7	Coastal Carolina	
3-3	Н	W	13-4	Coastal Carolina	
3-5	Н	W	4-2	Western Carolina	
3-8	Н	W	8-4	Virginia Tech	
3-9	Н	W	6-2	Virginia Tech	
3-10	Н	W	4-0	Virginia Tech	
3-12	Н	W	18-2	Siena	
3-13	Н	W	9-3	Siena	
3-16	Α	L ⁽⁷⁾	4-7	* Duke ⁽¹⁾	
3-16	Α	L ⁽⁷⁾	0-2	* Duke(2)	
3-17	Α	W	7-2	* Duke	
3-20	Н	W	11-3	Ohio	
3-21	н	L	2.0	Ohio	
	• • •		3-9	Ollio	
3-22	Н	W	4-0	* Maryland	
3-22	Н	W	4-0	* Maryland	
3-22 3-23	H	W W	4-0 7-0	* Maryland * Maryland	
3-22 3-23 3-24	H H H	W W W	4-0 7-0 16-6	* Maryland * Maryland * Maryland Western Carolina * Virginia	
3-22 3-23 3-24 3-28	H H H	W W W	4-0 7-0 16-6 13-3	* Maryland * Maryland * Maryland Western Carolina	
3-22 3-23 3-24 3-28 3-29	H H A A A A	W W W W	4-0 7-0 16-6 13-3 8-1	* Maryland * Maryland * Maryland Western Carolina * Virginia	
3-22 3-23 3-24 3-28 3-29 3-30 3-31 4-2	H H A A A A	W W W W L W	4-0 7-0 16-6 13-3 8-1 2-3 9-3 5-4	* Maryland * Maryland * Maryland Western Carolina * Virginia * Virginia * Virginia Georgia	
3-22 3-23 3-24 3-28 3-29 3-30 3-31	H H A A A A	W W W W L	4-0 7-0 16-6 13-3 8-1 2-3 9-3 5-4 4-2	* Maryland * Maryland * Maryland Western Carolina * Virginia * Virginia * Virginia	
3-22 3-23 3-24 3-28 3-29 3-30 3-31 4-2 4-3 4-5	H H A A A A H	W W W L W W W W W	4-0 7-0 16-6 13-3 8-1 2-3 9-3 5-4 4-2 9-1	* Maryland * Maryland * Maryland Western Carolina * Virginia * Virginia Georgia South Carolina * Wake Forest	
3-22 3-23 3-24 3-28 3-29 3-30 3-31 4-2 4-3 4-5 4-6	H H A A A A H H	W W W W W W W W W W W	4-0 7-0 16-6 13-3 8-1 2-3 9-3 5-4 4-2 9-1 6-0	* Maryland * Maryland * Maryland Western Carolina * Virginia * Virginia * Virginia Georgia South Carolina * Wake Forest * Wake Forest	
3-22 3-23 3-24 3-28 3-29 3-30 3-31 4-2 4-3 4-5 4-6 4-7	H H A A A A H	W W W L W W L	4-0 7-0 16-6 13-3 8-1 2-3 9-3 5-4 4-2 9-1 6-0 7-8	* Maryland * Maryland * Maryland Western Carolina * Virginia * Virginia * Virginia Georgia South Carolina * Wake Forest * Wake Forest	
3-22 3-23 3-24 3-28 3-29 3-30 3-31 4-2 4-3 4-5 4-6 4-7	H H A A A A H H H H	W W W L W W L W W W W W W W W W W W W W	4-0 7-0 16-6 13-3 8-1 2-3 9-3 5-4 4-2 9-1 6-0 7-8	* Maryland * Maryland * Maryland Western Carolina * Virginia * Virginia * Virginia Georgia South Carolina * Wake Forest * Wake Forest * Wake Forest Western Carolina	
3-22 3-23 3-24 3-28 3-29 3-30 3-31 4-2 4-3 4-5 4-6 4-7 4-9 4-10	H H A A A A H H H H	W W W W W W L W W W W W W W W W W W W W	4-0 7-0 16-6 13-3 8-1 2-3 9-3 5-4 4-2 9-1 6-0 7-8 10-4 11-0	* Maryland * Maryland * Maryland Western Carolina * Virginia * Virginia Georgia South Carolina * Wake Forest * Wake Forest * Wake Forest Western Carolina South Carolina	
3-22 3-23 3-24 3-28 3-29 3-30 4-2 4-3 4-5 4-6 4-7 4-9 4-10 4-12	H H A A A A H H H H H	W W W W W W W W W W W W W W W W W W W	4-0 7-0 16-6 13-3 8-1 2-3 9-3 5-4 4-2 9-1 6-0 7-8 10-4 11-0	* Maryland * Maryland * Maryland Western Carolina * Virginia * Virginia * Virginia Georgia South Carolina * Wake Forest * Wake Forest * Wake Forest Western Carolina South Carolina * North Carolina	
3-22 3-23 3-24 3-29 3-30 3-31 4-2 4-3 4-5 4-6 4-7 4-9 4-10 4-12 4-13	H H A A A A H H H H H H	W W W W L W W W W W W W W W W W W W W W	4-0 7-0 16-6 13-3 8-1 2-3 9-3 5-4 4-2 9-1 6-0 7-8 10-4 11-0 11-1 7-5	* Maryland * Maryland * Maryland Western Carolina * Virginia * Virginia * Virginia Georgia South Carolina * Wake Forest * Wake Forest * Wake Forest Western Carolina South Carolina * North Carolina * North Carolina	
3-22 3-23 3-24 3-28 3-29 3-30 3-31 4-2 4-3 4-5 4-6 4-7 4-9 4-10 4-12 4-13 4-14	H H A A A A H H H H H A A	W W W W W W W W W W W W W W W W W W W	4-0 7-0 16-6 13-3 8-1 2-3 9-3 5-4 4-2 9-1 6-0 7-8 10-4 11-0 11-1 7-5 7-2	* Maryland * Maryland * Maryland Western Carolina * Virginia * Virginia * Virginia Georgia South Carolina * Wake Forest * Wake Forest * Wake Forest Western Carolina South Carolina * North Carolina * North Carolina * North Carolina * North Carolina	
3-22 3-23 3-24 3-28 3-30 3-31 4-2 4-3 4-5 4-6 4-7 4-9 4-10 4-12 4-13 4-14 4-16	H H A A A A H H H H H A A A A	W W W W L W W W W W W W W W W W L L W W W W W W W W W W W W W W W W W W W W	4-0 7-0 16-6 13-3 8-1 2-3 9-3 5-4 4-2 9-1 6-0 7-8 10-4 11-0 11-1 7-5 7-2 2-6	* Maryland * Maryland * Maryland Western Carolina * Virginia * Virginia * Virginia * Virginia * Virginia * Wake Forest * Wake Forest * Wake Forest * Wake Forest * Worth Carolina * North Carolina Georgia	
3-22 3-23 3-24 3-28 3-29 3-30 4-3 4-5 4-6 4-7 4-9 4-10 4-12 4-13 4-14 4-16 4-17	H H H A A A A A H H H H H A A A A A A A	W W W U W W W W W W W W W W W W W W W W	4-0 7-0 16-6 13-3 8-1 2-3 9-3 5-4 4-2 9-1 6-0 7-8 10-4 11-0 11-1 7-5 7-2 2-6 8-0	* Maryland * Maryland * Maryland Western Carolina * Virginia * Virginia * Virginia Georgia South Carolina * Wake Forest * Wake Forest * Wake Forest * Wake Forest * Worth Carolina * North Carolina * North Carolina * North Carolina South Carolina South Carolina South Carolina	
3-22 3-23 3-24 3-28 3-29 3-30 4-3 4-5 4-6 4-7 4-9 4-10 4-12 4-13 4-14 4-16 4-17 4-21	H H H A A A A A H H H H H H H H H H H H	W W W W W W W W W W	4-0 7-0 16-6 13-3 8-1 2-3 9-3 5-4 4-2 9-1 6-0 7-8 10-4 11-0 7-5 7-2 2-6 8-0 6-8	* Maryland * Maryland * Maryland Western Carolina * Virginia * Virginia * Virginia * Virginia * Virginia * Wake Forest * Wake Forest * Wake Forest * Wake Forest Western Carolina * North Carolina * North Carolina * North Carolina South Carolina South Carolina Carolina Georgia South Carolina Georgia	
3-22 3-23 3-24 3-28 3-29 3-30 4-3 4-5 4-6 4-7 4-10 4-12 4-13 4-14 4-16 4-17 4-21 4-21	H H H A A A A A H H H H H H H H H H H H	W W W W W W W W W W	4-0 7-0 16-6 13-3 8-1 2-3 9-3 5-4 4-2 9-1 6-0 7-8 10-4 11-0 11-1 7-5 7-2 2-6 8-0 6-8 7-9	* Maryland * Maryland * Maryland Western Carolina * Virginia * Virginia * Virginia * Virginia Georgia South Carolina * Wake Forest * Wake Forest * Wake Forest Western Carolina * North Carolina * North Carolina * North Carolina South Carolina * North Carolina Georgia South Carolina Georgia Southern(1) Georgia Southern(2)	
3-22 3-28 3-29 3-30 3-31 4-2 4-3 4-5 4-6 4-7 4-10 4-12 4-13 4-14 4-16 4-17 4-11 4-12 4-21 4-21	H H H A A A A A H H H H A A A A A A A A	W W W U L W W W W U L W W W W W U L W W W W	4-0 7-0 16-6 13-3 8-1 2-3 9-3 5-4 4-2 9-1 6-0 7-8 10-4 11-0 11-1 7-5 7-2 2-6 6-8 7-9 7-5	* Maryland * Maryland * Maryland * Maryland Western Carolina * Virginia * Virginia * Virginia * Virginia * Wake Forgia South Carolina * Wake Forest * Wake Forest * Wake Forest * Wake Forest * Wate Forest * Worth Carolina * North Carolina * North Carolina * North Carolina * North Carolina Georgia South Carolina Georgia Southern(1) Georgia Southern(2) South Carolina	
3-22 3-23 3-24 3-28 3-29 3-30 4-3 4-5 4-6 4-7 4-10 4-12 4-13 4-14 4-16 4-17 4-21 4-21	H H H A A A A A H H H H H H H H H H H H	W W W W W W W W W W	4-0 7-0 16-6 13-3 8-1 2-3 9-3 5-4 4-2 9-1 6-0 7-8 10-4 11-0 11-1 7-5 7-2 2-6 8-0 6-8 7-9	* Maryland * Maryland * Maryland Western Carolina * Virginia * Virginia * Virginia * Virginia Georgia South Carolina * Wake Forest * Wake Forest * Wake Forest Western Carolina * North Carolina * North Carolina * North Carolina South Carolina * North Carolina Georgia South Carolina Georgia Southern(1) Georgia Southern(2)	

Н	W	3-0	* Florida State
Н	W	2-1	* Florida State
Н	W	2-0	* Florida State
Н	W	13-4	Furman
Α	W ⁽¹⁰⁾	9-8	* Georgia Tech
Α	L	0-4	* Georgia Tech
Α	W	9-2	* Georgia Tech
N1	W	6-1	+ Duke
N1	W	6-1	+ Georgia Tech
N2	L	2-4	+ Virginia
N2	L	1-2	+ Florida State
Н	W	9-1	\$ Charleston Southern
Н	W	5-1	\$ Old Dominion
	W	6-3	\$ West Virginia
Н	44		
H	W		\$ Tennessee
		12-5	·
Н	W	12-5	\$ Tennessee ! Miami (Fla.)
H N3	W L W ⁽¹⁰⁾	12-5 3-7	\$ Tennessee ! Miami (Fla.) ! Oklahoma State
H N3 N3	W L W ⁽¹⁰⁾	12-5 3-7 8-5 4-13	\$ Tennessee ! Miami (Fla.) ! Oklahoma State
H N3 N3 N3 N3	W L W(10) W 1	3-7 8-5 4-13 5-14	\$ Tennessee ! Miami (Fla.) ! Oklahoma State ! Alabama ! Miami (Fla.)
N3 N3 N3 N3 CC ga	W L W(10) W 1 L ame; +	3-7 8-5 4-13 5-14 - ACC	\$ Tennessee ! Miami (Fla.) ! Oklahoma State ! Alabama ! Miami (Fla.) Tournament; \$ - NCA
N3 N3 N3 N3 N3 CC ga Regi	W L W(10) W 1 L ame; + onal; !	3-7 8-5 4-13 5-14 - ACC - Col	\$ Tennessee ! Miami (Fla.) ! Oklahoma State ! Alabama ! Miami (Fla.) Tournament; \$ - NCA lege World Series; N
N3 N3 N3 N3 N3 CC ga Regi	W L W(10) W 1 L ame; + onal; !	3-7 8-5 4-13 5-14 - ACC - Col	\$ Tennessee ! Miami (Fla.) ! Oklahoma State ! Alabama
	H H A A A N1 N1 N2 N2 H	H W H W A W(10) A L A W N1 W N1 W N1 W N2 L N2 L H W H W	H W 2-1 H W 2-0 H W 13-4 A W 0-0 A W 9-2 N1 W 6-1 N1 W 6-1 N2 L 2-4 N2 L 1-2 H W 9-1 H W 9-1

				lege World Series; N1
				? - Durham, N.C.; N3 -
Omah			.0.,	burnam, mor, mo
Oman	,	00.		
1997	7 (4:	1-23 ()VERA	ALL; 13-10 ACC, 4th)
				by USA Today
Не				eggett (4th Season)
Date	Site	W-L	Score	Opponent
2-15	Н	W	6-2	Morehead State(1)
2-15	Н	W	9-1	Morehead State(2)
2-16	н	W	1-0	Morehead State
2-18	Н	W	7-2	Charleston Southern
2-22	Н	W	7-6	Kentucky ⁽¹⁾
2-22	Н	W	4-3	Kentucky ⁽²⁾
2-23	Н	W	10-3	Kentucky
2-27	N1	W	8-7	% CSUN
2-28	N1	W	12-7	% Northwestern
2-28	Α	L	3-4	% UNLV
3-1	N1	W	10-2	% Northwestern
3-2	N1	L	5-18	% CSUN
3-4	Н	W	12-5	James Madison
3-5	Н	W	11-3	James Madison
3-7	Н	W	17-2	Coastal Carolina
3-8	Н		22-11	Coastal Carolina
3-9	Н	W	13-3	Coastal Carolina
3-12	Н	W	17-4	App State
3-14	Н	W	3-2	* Virginia
3-15	Н	W	6-1	* Virginia
3-16	Н	W	7-3	* Virginia
3-19	Α	L	3-7	Tennessee
3-21	Α	L	1-13	* Maryland
3-22	Α	W	17-10	* Maryland
3-23	Α	L ⁽¹⁰⁾	6-7	* Maryland
3-25	Α	L	4-9	Western Carolina
3-26	H	W	14-9	Western Carolina
3-28	Α	L	2-11	* Wake Forest
3-29	Α	W	10-9	* Wake Forest
3-30	Α	W	18-7	* Wake Forest
4-1	A	L	2-3	Georgia
4-2	H	L	3-11	South Carolina
4-4 4-5	A A	W	10-7	* Florida State
4-5 4-6	A	L L ⁽¹²⁾	5-20 10-11	* Florida State
4-8	Н	W	10-11	* Florida State Furman
4-9	A	W	15-1	South Carolina
4-11	Ĥ	w	11-1	* Duke
4-12	Н.	L ⁽¹⁰⁾	3-4	* Duke
4-13	Н	W	14-2	* Duke
4-15	"	w	13-5	Tennessee
4-16	-H	w	12-9	South Carolina
4-18	A	-i-	9-16	* NC State
4-19	Α	L	4-17	* NC State
4-20	Α	L	7-9	* NC State
4-23	A	L	16-38	South Carolina
4-25	H	w	7-4	* Georgia Tech
4-26	Н	L	4-19	* Georgia Tech
5-2	A	W	11-4	Davidson
5-4	Н	W	17-2	* North Carolina
5-5	Н	W	11-10	* North Carolina
5-6	Н	W	5-4	* North Carolina

5-7 H W 9-8 Charleston Southern

W(10) 11-6 + NC State

California

7-4 + Georgia Tech

4-8 + Florida State

H L 11-12 California 5-10 H W 15-3 California 5-11 H L 10-12

5-14 N2 W 8-6 + Wake Forest

5-17 N2 L 0-10 + Florida State

W

5-9

5-15 N2

5-16 N2 L

5-17 N2

	R	E	S	U	LTS
i,	5-22	N3	W	13-9	\$ Nevada
	5-23		L		\$ Rice
	5-24	N3	L	7-12	\$ Texas State
	* - A	CC g	ame;	% - UN	ILV Desert Classic; + -
					ICAA Central Regional;
	N1 -	Las V	egas,	Nev.; N2	2 - St. Petersburg, Fla.;
	N3 -	Lubb	ock, T	exas	
	1998				LL; 14-9 ACC, T-2 nd)
					by USA Today
					eggett (5th Season)
	Date	Sita	VA/ I	C	
				Score	
	2-6	N1	W	4-2 9	% South Florida
	2-7	N1 N1	W	4-2 °	% South Florida % UCF
	2-7 2-8	N1 N1 N1	W W W	4-2 9 7-6 9	% South Florida % UCF % Auburn
	2-7 2-8 2-13	N1 N1 N1 H	W W W	4-2 ° 7-6 ° 9-4 ° 1-6	% South Florida % UCF % Auburn East Carolina
	2-7 2-8 2-13 2-14	N1 N1 N1 H	W W W L	4-2 ° 7-6 ° 9-4 ° 1-6 16-4	% South Florida % UCF % Auburn East Carolina East Carolina
	2-7 2-8 2-13 2-14 2-15	N1 N1 N1 H H	W W W L W	4-2 ° 7-6 ° 9-4 ° 1-6 16-4 8-2	% South Florida % UCF % Auburn East Carolina East Carolina East Carolina
	2-7 2-8 2-13 2-14 2-15 2-20	N1 N1 N1 H H	W W W L W W	4-2 ° 7-6 ° 9-4 ° 1-6 16-4 8-2 5-4	% South Florida % UCF % Auburn East Carolina East Carolina Dld Dominion
	2-7 2-8 2-13 2-14 2-15 2-20 2-21	N1 N1 N1 H H H	W W W L W W	4-2 ° 7-6 ° 9-4 ° 1-6 16-4 8-2 5-4 11-10	% South Florida % UCF % Auburn East Carolina East Carolina East Carolina Old Dominion Old Dominion
	2-7 2-8 2-13 2-14 2-15 2-20 2-21 2-22	N1 N1 N1 H H H	W W W L W W W	4-2 ° 7-6 ° 9-4 ° 1-6 16-4 8-2 5-4 11-10 12-7	% South Florida % UCF % Auburn East Carolina East Carolina East Carolina Old Dominion Old Dominion Old Dominion
	2-7 2-8 2-13 2-14 2-15 2-20 2-21 2-22 2-26	N1 N1 N1 H H H H	W W W W W W W W W	4-2 ° 7-6 ° 9-4 ° 1-6 16-4 8-2 5-4 11-10 12-7 11-7	% South Florida % UCF % Auburn East Carolina East Carolina Old Dominion Old Dominion Old Dominion Charlotte
	2-7 2-8 2-13 2-14 2-15 2-20 2-21 2-22 2-26 2-27	N1 N1 N1 H H H H	W W W L W W W W	4-2 ° 7-6 ° 9-4 ° 1-6 16-4 8-2 5-4 11-10 12-7 11-7 13-0	% South Florida % UCF % Auburn East Carolina East Carolina Old Dominion Old Dominion Old Dominion Charlotte UNCW
	2-7 2-8 2-13 2-14 2-15 2-20 2-21 2-22 2-26 2-27 2-28	N1 N1 N1 H H H H	W W W L W W W W W	4-2 ° 7-6 ° 9-4 ° 1-6 16-4 8-2 5-4 11-10 12-7 11-7 13-0 19-6	% South Florida % UCF % Auburn East Carolina East Carolina Old Dominion Old Dominion Old Dominion Charlotte UNCW UNCW
	2-7 2-8 2-13 2-14 2-15 2-20 2-21 2-22 2-26 2-27 2-28 3-1	N1 N1 N1 H H H H H	W W W W W W W W W W W W W	7-6 ° 9-4 ° 1-6 16-4 8-2 5-4 11-10 12-7 11-7 13-0 19-6 6-3	% South Florida % UCF % Auburn East Carolina East Carolina East Carolina Old Dominion Old Dominion Old Dominion Charlotte UNCW UNCW
	2-7 2-8 2-13 2-14 2-15 2-20 2-21 2-22 2-26 2-27 2-28	N1 N1 N1 H H H H	W W W L W W W W W	4-2 ° 7-6 ° 9-4 ° 1-6 16-4 8-2 5-4 11-10 12-7 11-7 13-0 19-6	% South Florida % UCF % Auburn East Carolina East Carolina Old Dominion Old Dominion Old Dominion Charlotte UNCW UNCW

on ntic ntic 3-6 H W 22-4 Stetson H W 10-5 Stetson(1) н W⁽⁸⁾ 9-4 Stetson(2) 3-8 3-10 H W 17-3 Coastal Carolina 3-13 H 12-2 Maine 3-14 H W 18-2 Maine(1) 3-14 H W 19-11 Maine(2) 3-17 H W 5-1 Western Carolina 3-19 A 7-10 Western Carolina 3-20 H W 5-3 * Maryland 3-21 H W 19-6 * Maryland 3-22 H W 15-6 * Maryland 3-25 H W 5-0 The Citadel 3-27 10-2 * Wake Forest н W 6-5 * Wake Forest 3-28 H W 2-8 * Wake Forest 3-29 H I 3-31 H W⁽¹⁰⁾ 5-4 Georgia A W 6-4 South Carolina 4-1 9-7 * Virginia 4-3 A W 6-7 * Virginia 4-4 A L A W 15-6 * Virginia 4-5 H W 18-0 Furman 4-7 4-8 H W 13-3 Charleston Southern 4-11 Α W 8-2 * Duke(1) 6-7 * Duke(2) 4-11 A L 4-12 Α 2-6 * Duke 4-15 H W 14-6 UNC Asheville

4-17 H W⁽¹²⁾ 11-10 * NC State 4-18 H W 17-6 * NC State 4-22 W 9-2 Georgia 4-24 H W 2-1 * Florida State 4-25 H W 5-4 * Florida State 4-26 H L 2-7 * Florida State 6-7 * Georgia Tech 5-3 7-9 * Georgia Tech A L 5-14 * Georgia Tech Α

5-9 A W 8-1 * North Carolina(2) 5-10 A W 7-6 * North Carolina 5-13 N2 _<u>L___</u> 1-4 + North Carolina 5-14 N2 L 6-10 + Georgia Tech 5-21 H W 12-3 \$ The Citadel

9-12 * North Carolina⁽¹⁾

5-9

A L

5-22 H L⁽¹⁶⁾ 1-2 \$ South Alabama 5-23 H L 5-8 \$ Southern California * - ACC game; % - Olive Garden Classic; + - ACC

Tournament: \$ - NCAA East Regional: N1 - Kissimmee, Fla.: N2 - Durham, N.C.

1999 (42-27 OVERALL; 13-10 ACC, 3rd)

Ranked No. 13 by Collegiate Baseball								
H	Head Coach - Jack Leggett (6th Season)							
Date	Site	W-L	Score	Opponent				
2-12	Н	W	10-7	Kansas State				
2-13	Н	W	10-4	Kansas State				
2-14	Н	W	11-3	Kansas State				
2-25	N1	W	13-12	% Washington				
2-26	N1	L	3-4	% Creighton				
2-26	Α	L ⁽¹⁰⁾	11-12	% UNLV				
2-27	N1	L	5-7	% Nevada				
2-28	N1	W	13-10	% Creighton				
3-3	Н	L	15-18	The Citadel				
3-5	Н	L	9-10	Liberty				

3-6	н	L	8-11	Liberty ⁽¹⁾
3-6	Н	W	11-6	Liberty ⁽²⁾
3-10	Н	W	14-6	Coastal Carolina
3-12	Н	W	14-4	George Mason
3-13	Н	W	13-2	George Mason ⁽¹⁾
3-13	Н	W	21-0	George Mason ⁽²⁾
3-16	Α	L	4-5	East Carolina
3-17	Α	L	2-14	East Carolina
3-19	Α	W	8-6	* Maryland
3-20	Α	W	9-2	* Maryland
3-23	Н	W	17-5	Georgia
3-24	Н	W	12-4	Wofford
3-26	Α	L	1-5	* Wake Forest
3-27	Α	L	6-11	* Wake Forest
3-28	A	L	2-10	* Wake Forest
3-30	A	W	7-6	Georgia
4-1	Н	w	18-1	East Tennessee State
4-2	N2	L	3-5	Miami (Fla.)
4-3	N2	W	7-5	Miami (Fla.)
4-4 4-6	N2 A	L 1	8-9	Miami (Fla.)
				Western Carolina
4-7 4-9	H A		0-8	* Florida State
4-10	A	L W	8-4	* Florida State
4-10	A	L	3-5	* Florida State
4-11	H	W	12-9	Furman
4-13	A	W	8-7	South Carolina
4-16	Ĥ	w	18-1	* Duke
4-17	Н	L ⁽¹⁰⁾	3-5	* Duke
4-17	Н	W	7-5	* Duke
4-18	Н.	W	5-4	South Carolina
4-23	H	w	24-4	* Georgia Tech
4-24	Н.	w	13-8	* Georgia Tech
4-25	Н.	w	6-5	* Georgia Tech
5-1	¨	-ii	3-9	* Virginia ⁽¹⁾
5-1	н	W ⁽¹¹⁾	5-4	* Virginia ⁽²⁾
5-2	Н	W	12-5	* Virginia
5-4	Н	W ⁽¹⁰⁾	11-10	Western Carolina
5-7	Н	W	14-2	Winthrop
5-8	Н	L	2-4	Coastal Carolina
5-9	Н	W	20-7	* North Carolina
5-10	Н	W	5-4	* North Carolina
5-11	Н	L	5-7	* North Carolina
5-14	Α	L	9-19	* NC State
5-15	Α	L	4-7	* NC State
5-16	Α	W	7-4	* NC State
5-19	N3	W	7-6	+ NC State
5-20	N3	L	3-6	+ Wake Forest
5-21	N3	W	7-6	+ Maryland
5-22	N3	W	8-7	+ Florida State
5-22	N3	L	5-9	+ Wake Forest
5-28	N4	L	5-23	\$ Missouri State
5-29	N4	W	17-3	\$ Delaware
5-29	Α	W	12-4	\$ Arkansas
5-30	N4	W	8-7	\$ Missouri State(1)
5-30	N4	W	7-5	\$ Missouri State(2)
6-4	Α	L	3-20	¶Texas A&M
6-5	Α	W	10-3	¶Texas A&M
6-6	Α	L	4-5	¶Texas A&M
* - A0				_V/Coors Desert Classic;
				- NCAA Regional; ¶ -
NCAA		per Reg		N1 - Las Vegas, Nev.;

N2 - Fort Mill, S.C.; N3 - Durham, N.C.; N4 - Fayetteville, Ark.

2000 (51-18 OVERALL; 17-7 ACC, 2nd)

College World Series Participant Ranked No. 5 by USA Today

Head Coach - Jack Leggett (7th Season)

Head Coach - Jack Leggett (7th Season)						
Date	Site	W-L	Score	Opponent		
1-28	N1	W	3-1 9	6 Rice		
1-29	N1	W	4-0 %	6 Miami (Fla.)		
1-30	N1	L	0-5 %	6 UCF		
2-18	Н	W	5-0	Old Dominion		
2-19	Н	W	3-1	Old Dominion		
2-20	Н	W	10-2	Old Dominion		
2-25	Н	W	5-1	James Madison		
2-26	Н	W	12-4	James Madison		
2-27	Н	W	5-3	James Madison		
3-1	Н	W	4-3	Coastal Carolina		
3-3	Н	W	8-0	UNLV		
3-4	Н	W	5-3	UNLV		
3-5	Н	L	3-4	UNLV		
3-8	Н	W	10-6	William & Mary		
3-10	Н	W	9-4	Ohio ⁽¹⁾		
3-10	Н	W	6-1	Ohio(2)		
3-11	Н	W	16-2	Ohio		
3-14	Н	W	7-0	East Carolina		
3-15	Н	L	4-12	East Carolina		

142

4-26 H W 14-0 * NC State

4-27 H L(10) 1-4 * NC State

3-17	Н	W	8-6	* Maryland
3-18	Н	W	9-3	* Maryland ⁽¹⁾
3-18	Н	W	11-2	* Maryland ⁽²⁾
3-22	<u>H</u>	W	14-2	Charlotte
3-24	Н	W	9-3	The Citadel
3-25	Н	W	7-5	The Citadel
3-26	H	W	6-3	The Citadel
3-29	A	L L	6-10	* North Carolina
	A	W	0-6	* North Carolina
4-1			10-2	
4-2 4-4	A	L	2-5	* North Carolina
	Н.	W	11-7	Western Carolina
4-5	Н	w	3-2	Furman
4-7	Н	L	1-5	* NC State
4-8	Н	W	9-0	* NC State
4-9	<u>H</u>	W	8-4	* NC State
4-11	Н	w	9-7	Georgia
4-12	Н	W ⁽¹⁵⁾	3-6	South Carolina
4-15	Н		6-5	* Wake Forest(1)
4-15	Н	W	5-4	* Wake Forest(2)
4-16	Н	L	4-6	* Wake Forest
4-18	H	W	17-5	Elon
4-19	A	L ⁽¹²⁾	8-9	South Carolina
4-21	Α	W	8-5	* Duke
4-22	Α	W	8-5	* Duke
4-23	Α	W	12-8	* Duke
4-26	N2	W	13-4	Western Carolina
4-28	Α	L	4-7	* Georgia Tech
4-29	Α	L	7-9	* Georgia Tech
4-30	Α		13-12	* Georgia Tech
5-6	Н	W	8-7	* Florida State
5-7	Н	W	5-4	* Florida State
5-8	Н	W	7-4	* Florida State
5-11	Α	L	4-6	Liberty
5-13	Α	W	9-7	* Virginia ⁽¹⁾
5-13	Α	L	0-11	* Virginia ⁽²⁾
5-14	Α	W	20-9	* Virginia
5-17	N3	W	9-5	+ Virginia
5-18	N3	W	8-4	+ Florida State
5-19	N3	L	8-9	+ Georgia Tech
5-20	N3	W	12-5	+ Virginia
5-20	N3	L	4-8	+ Georgia Tech
5-26	Н	W	4-0	\$ Middle Tennessee
5-27	Н	W	9-3	\$ Illinois
5-28	Н	W	21-3	\$ Middle Tennessee
6-2	Н	W	11-4	¶ Mississippi State
6-3	Н	W	9-4	¶ Mississippi State
6-9	N4	W	10-6	! San Jose State
6-11	N4	L	4-10	! Stanford
6-14		L	4-5	! Louisiana
* - A	CC g	ame; %	- ACC	C Disney Blast; + - ACC

Tournament; \$ - NCAA Regional; ¶ - NCAA Super Regional; ! - College World Series; N1 - Lake Buena Vista, Fla.; N2 - Asheville, N.C.; N3 - Fort Mill, S.C.; N4 - Omaha, Neb.

2001 (41-22 OVERALL; 17-7 ACC, 2nd)

Ranked No. 13 by Collegiate Baseball Head Coach - Jack Leggett (8th Season) Date Site W-L Score Opponent 2-16 H L 5-10 Richmond 2-17 H W 14-4 Richmond 2-18 H W 7-3 Richmond 2-22 A W 10-6 % UNLV 2-23 N1 9-5 % Oregon State 6-14 % UNLV 2-23 A L 2-24 N1 L 9-10 % Oregon State 2-25 N1 W⁽⁷⁾ 13-2 % Oregon State 2-28 H W 7-4 Furman 3-3 Н 8-21 South Carolina L South Carolina 3-4 Α 7-4 3-7 H W 5-3 College of Charleston 3-10 H W 5-2 Ohio 3-11 H W Ohio 17-4 3-13 H L⁽¹⁰⁾ 9-12 Georgia Southern 3-14 H W 9-3 Georgia Southern 8-6 * Maryland 3-16 A W 9-6 * Maryland 3-17 A W 7-0 * Maryland 3-18 A W 3-20 A W 11-1 Old Dominion A L 3-21 8-10 Old Dominion 3-23 A W⁽¹²⁾ 4-1 * Wake Forest 3-24 A L 3-12 * Wake Forest 9-1 * Wake Forest 3-25 Α W 3-27 H W 6-0 Wofford 3-28 4-8 Georgia 3-30 H W 24-3 New York Tech 3-31 H W 13-0 New York Tech(1)

4-4	Н	L	4-8	Winthrop
4-6	Α	L	4-7	* Florida State
4-7	Α	L	6-7	* Florida State
4-8	Α	L	1-6	* Florida State
4-10	Н	L	5-10	Coastal Carolina
4-11	Н	W ⁽¹¹⁾	8-7	Coastal Carolina
4-13	Н	W	10-2	* Duke
4-14	Н	W	10-1	* Duke
4-15	Н	W	6-4	* Duke
4-17	Н	W	10-4	Georgia
4-18	Α	L	3-9	South Carolina
4-20	Н	W	3-0	* Georgia Tech
4-21	Н	W	5-1	* Georgia Tech
4-22	Н	L	3-5	* Georgia Tech
4-24	Н	W	8-2	Western Carolina
4-25	Н	L	1-2	South Carolina
4-27	Н	W	6-3	* North Carolina
4-28	Н	W ⁽¹⁰⁾	10-9	* North Carolina
4-29	Н	L	0-4	* North Carolina
5-5	Α	W	7-6	* NC State(1)
5-5 5-5	A A	W L	7-6 3-4	* NC State ⁽¹⁾ * NC State ⁽²⁾
		L W		
5-5	Α	L	3-4	* NC State(2)
5-5 5-6	A A	L W	3-4 10-2	* NC State ⁽²⁾ * NC State
5-5 5-6 5-9	A A	W W(11)	3-4 10-2 9-6	* NC State(2) * NC State Furman
5-5 5-6 5-9 5-12	A A A	W (11)	3-4 10-2 9-6 8-1	* NC State ⁽²⁾ * NC State Furman * Virginia ⁽¹⁾
5-5 5-6 5-9 5-12 5-12	A A A H H	W (11) W W	3-4 10-2 9-6 8-1 17-1	* NC State(2) * NC State Furman * Virginia(1) * Virginia(2)
5-5 5-6 5-9 5-12 5-12 5-13	A A A H H	W (11) W W W	3-4 10-2 9-6 8-1 17-1 5-4	* NC State ⁽²⁾ * NC State Furman * Virginia ⁽¹⁾ * Virginia ⁽²⁾ * Virginia
5-5 5-6 5-9 5-12 5-12 5-13 5-16	A A H H H	W (11) W (W) W (W) L	3-4 10-2 9-6 8-1 17-1 5-4 3-7	* NC State(2) * NC State Furman * Virginia(1) * Virginia(2) * Virginia + Virginia
5-5 5-6 5-9 5-12 5-13 5-16 5-17	A A H H H N2	L W W(11) W W W L	3-4 10-2 9-6 8-1 17-1 5-4 3-7 7-6	* NC State(2) * NC State Furman * Virginia(1) * Virginia(2) * Virginia + Virginia + North Carolina
5-5 5-6 5-9 5-12 5-13 5-16 5-17 5-18	A A H H H N2 N2	L W (11) W W W L W	3-4 10-2 9-6 8-1 17-1 5-4 3-7 7-6 4-5	* NC State(2) * NC State Furman * Virginia(1) * Virginia(2) * Virginia + Virginia + North Carolina + Florida State \$ William & Mary
5-5 5-6 5-9 5-12 5-13 5-16 5-17 5-18 5-25	A A A H H H N2 N2 N2 N2 H	L W (11) W W W L L W L	3-4 10-2 9-6 8-1 17-1 5-4 3-7 7-6 4-5 4-1	* NC State(2) * NC State Furman * Virginia(1) * Virginia(2) * Virginia + Virginia + North Carolina + Florida State \$ William & Mary
5-5 5-6 5-9 5-12 5-13 5-16 5-17 5-18 5-25 5-26	A A A H H H N2 N2 N2 H H H	L W W(11) W W L W L W	3-4 10-2 9-6 8-1 17-1 5-4 3-7 7-6 4-5 4-1 24-4 8-2	* NC State(2) * NC State Furman * Virginia(1) * Virginia(2) * Virginia + Virginia + Virginia + North Carolina + Florida State \$ William & Mary \$ Seton Hall
5-5 5-6 5-9 5-12 5-13 5-16 5-17 5-18 5-25 5-26 5-27	A A A H H H N2 N2 N2 H H H H	L W W(11) W W W L W L W L W W	3-4 10-2 9-6 8-1 17-1 5-4 3-7 7-6 4-5 4-1 24-4 8-2 8-10	* NC State(2) * NC State Furman * Virginia(1) * Virginia(2) * Virginia + Virginia + North Carolina + Florida State \$ William & Mary \$ Seton Hall \$ Seton Hall
5-5 5-6 5-9 5-12 5-13 5-16 5-17 5-18 5-25 5-26 5-27 6-1 6-2 * - A0	A A A H H N2 N2 N2 H H A A CC ga	L W W(11) W W L W L W L L me; %	3-4 10-2 9-6 8-1 17-1 5-4 3-7 7-6 4-5 4-1 24-4 8-2 8-10 6-14	* NC State(2) * NC State Furman * Virginia(1) * Virginia(2) * Virginia + Virginia + Virginia + North Carolina + Florida State \$ William & Mary \$ Seton Hall \$ Seton Hall ¶ Miami (Fla.) ¶ Miami (Fla.)
5-5 5-6 5-9 5-12 5-13 5-16 5-17 5-18 5-25 5-26 5-27 6-1 6-2 * - A0	A A A H H N2 N2 N2 H H A A CC ga	L W W(11) W W L W L W L L me; %	3-4 10-2 9-6 8-1 17-1 5-4 3-7 7-6 4-5 4-1 24-4 8-2 8-10 6-14	* NC State(2) * NC State Furman * Virginia(1) * Virginia(2) * Virginia + Virginia + Virginia + North Carolina + Florida State \$ William & Mary \$ Seton Hall \$ Seton Hall ¶ Miami (Fla.)

2002 (54-17 OVERALL; 16-8 ACC, 4th)

N2 - Fort Mill, S.C.

College World Series Participant Ranked No. 3 by Baseball America Ranked No. 3 by Collegiate Baseball Ranked No. 3 by USA Today

Head Coach - Jack Leggett (9th Season)					
Date		W-L		Opponent	
2-22	Н	W	7-4	Auburn	
2-23	Н	W	8-5	Auburn	
2-24	H	W	6-5	Auburn	
3-1	Α	W	14-6	College of Charleston	
3-2	Α	W	9-7	South Carolina	
3-3	Н	W ⁽¹⁰		South Carolina	
3-6	Н	W	12-1	College of Charleston	
3-8	Н	W	5-3	Purdue	
3-9	Н	W	9-6	Purdue	
3-10	Н	W	4-2	Purdue	
3-12	Н	W	20-8	Georgia Southern	
3-13	Н	W	9-2	Georgia Southern	
3-15	Н	W	13-1	South Alabama	
3-16	Н	L	4-6	South Alabama	
3-17	Н	W	11-3	South Alabama	
3-19	Н	W	23-5	UNC Asheville	
3-21	Н	W	8-0	Maine	
3-22	Н	W	13-0	Maine	
3-23	Н	W	8-3	Maine	
3-26	Н	W	19-1	Coastal Carolina	
3-27	Н	W	6-2	Coastal Carolina	
3-29	Н	W	13-6	* Maryland	
3-30	Н	W	16-7	* Maryland	
3-31	Н	W	7-2	* Maryland	
4-2	Н	W	7-1	East Tennessee State	
4-3	Н	W	6-4	Winthrop	
4-5	Н	W	6-4	* NC State	
4-6	Н	L	0-3	* NC State	
4-7	Н	W	10-2	* NC State	
4-9	Α	L	4-5	Georgia	
4-10	н	W	6-5	Georgia	
4-12	Α	W(10		* North Carolina	
4-13	Α	W	4-2	* North Carolina	
4-14	Α	Ĺ	5-12	* North Carolina	
4-16	Н	w	13-9	Western Carolina	
4-17	Н	L	6-8	South Carolina	
4-19	A	w	5-3	* Duke	
4-20	Α	W	4-1	* Duke	
4-21	Α	W	2-1	* Duke	
4-23	Н	w	18-7	Furman	
4-24	A	W	4-1	South Carolina	
4-26	Н	- L	2-4	* Wake Forest	
7-20	- ::	-	2-4	Trane Forest	

5-3 * Wake Forest

4-28	Н	W	4-0	* Wake Forest
5-4	Α	W	12-9	* Georgia Tech
5-5	Α	L	6-15	* Georgia Tech
5-6	Α	L	0-11	* Georgia Tech
5-8	Н	W	9-2	Wofford
5-9	Н	L	6-8	Elon
5-11	Α	W	15-4	* Virginia
5-12	Α	W	15-2	* Virginia
5-13	Α	W	5-3	* Virginia
5-15	Α	W	12-4	Western Carolina
5-17	Н	L	3-9	* Florida State
5-18	Н	L	3-12	* Florida State
5-19	Н	L	3-9	* Florida State
5-22	N1	W	10-0	+ Georgia Tech
5-23	N1	L	4-9	+ Florida State
5-24	N1	W	5-3	+ NC State
5-25	N1	W	8-6	+ Wake Forest
5-25	N1	L	1-4	+ Florida State
5-31	Н	W	15-1	\$ Georgia Southern
6-1	Н	W	4-2	\$ East Carolina
6-2	Н	W	21-1	\$ East Carolina
6-7	Н	L	6-9	¶ Arkansas
6-8	Н	W	8-7	¶ Arkansas
6-9	Н	W	7-4	¶ Arkansas
6-14		W	11-10	! Nebraska
6-16	N2	W	9-7	! Georgia Tech
6-19	N2	L	4-12	! South Carolina
6-21	N2	L	2-10	! South Carolina
Regio	nal; '	¶ - NC	CAA Sup	Tournament; \$ - NCA/ per Regional; ! - College
Omah			ıı - St.	Petersburg, Fla.; N2

2003 (39-22 OVERALL; 15-9 ACC, T-3 rd)						
Hea	ad C	oach -	Jack Le	eggett (10th Season)		
Date	Site	W-L	Score	Opponent		
2-22	Α	L	1-8	Auburn ⁽¹⁾		
2-22	Α	W	11-8	Auburn ⁽²⁾		
2-23	Α	L	3-7	Auburn		
2-26	Н	W ⁽⁸⁾	5-0	Charleston Southern		
3-1	Н	W	8-0	South Carolina		
3-2	Α	L	4-6	South Carolina		
3-4	Н	W	5-4	Winthrop		
3-5	Н	W	6-2	College of Charleston		
3-6	Н	W	6-2	^ Chukyo		
3-7	Н	W	2-0	Old Dominion		
3-8	Н	W	5-1	Old Dominion		
3-9	Н	W	18-2	Old Dominion		
3-11	Н	W	7-5	Tennessee Tech		
3-12	Н	W	8-0	Tennessee Tech		
3-16	N1	W	11-1	Georgia Southern		
3-17	N1	W	8-0	Georgia Southern		
3-18	Α	W	7-6	College of Charleston		
3-20	Н	W	8-6	Maine		
3-21	Н	W	7-6	Maine		
3-22	Н	W	11-7	Maine		
3-24	Н	W	21-7	Wofford		
3-25	Α	L	5-9	Western Carolina		
3-26	Н	W	7-3	Georgia		
3-28	A2	L ⁽¹¹⁾	2-3	* NC State		
3-29	A2	L	2-12	* NC State(1)		
3-29	Α2	W	12-10	* NC State(2)		
4-1	Н	W	5-3	Western Carolina		
4-2	Α	W	4-2	South Carolina		
4-4	Н	W	9-4	* Virginia		
4-5	Н	L	1-4	* Virginia		
4-6	Н	W	9-2	* Virginia		
4-9	Н	W	4-2	South Carolina		
4-11	Α	W	8-4	* Florida State		
4-12	Α	L	2-7	* Florida State		
4-13	Α	L	1-8	* Florida State		
4-15	Н	L	1-5	Coastal Carolina		
4-16	Н	W	7-3	Coastal Carolina		
4-19	Α	L	6-9	* Maryland ⁽¹⁾		
4-19	Α	L	4-8	* Maryland ⁽²⁾		
4-20	Α	W	20-5	* Maryland		
4-22	Α	L	3-9	Georgia		
4-23	Н	W ⁽¹²⁾	6-3	East Tennessee State		
4-25	Н	W ⁽¹⁰⁾	9-7	* Georgia Tech		
4-26	Н	W	10-5	* Georgia Tech		
4-27	Н	W	11-3	* Georgia Tech		
5-4	Н	W	7-6	* Duke		
5-5	Н	L	6-7	* Duke		
5-6	Н	W	13-2	* Duke		
5-7	Н	L	2-11	Elon		
5-8	Α	L	8-10	Furman		
5-10	Н	L	4-9	* North Carolina		
5-11	Н	W ⁽¹⁰⁾	5-4	* North Carolina		
5-12	Н	W	5-2	* North Carolina		

5-13	Н	L	9-12	Furman
5-15	Α	W	6-2	* Wake Forest
5-16	Α	W	14-3	* Wake Forest
5-17	Α	W	4-3	* Wake Forest
5-22	N3	L	2-10	+ North Carolina
5-23	N3	L	4-7	+ Duke
5-30	N4	L	8-10	\$ Ohio State
5-31	N4	W ⁽¹⁰⁾	7-6	\$ Princeton
5-31	Α	L	0-15	\$ Auburn
* - AC	C ga	me; ^ -	exhib	ition game (not counted
in rec	ord)	+ - AC	C Tou	rnament; \$ - NCAA Re-
giona	l; N1	- Charle	eston,	S.C.; A2 - Kinston, N.C.;
N3 -	Saler	n, Va.;	N4 - <i>F</i>	Auburn, Ala.

2004 (39-26 OVERALL; 14-10 ACC, T-4 th)						
				eggett (11th Season)		
Date	Site	W-L	Score 4-5			
2-24 2-28	H N1	L W		Charlotte % Georgia Southern		
2-28	A	L(11)		% East Carolina		
2-29	N1	W		% Georgia Southern		
2-29	A	L		% East Carolina		
3-3	H	w	8-5	Gardner-Webb		
3-5	Α	W	15-4	College of Charleston		
3-6	Α	L	2-5	South Carolina		
3-7	Н	L ⁽¹⁰⁾	7-8	South Carolina		
3-10	Α	W	6-0	Wofford		
3-12	Н	W	14-9	Auburn		
3-13	Н	L	4-5	Auburn		
3-14	Н	L	6-9	Auburn		
3-16	H	W	9-4	Coastal Carolina		
3-19	A	W	7-3	Texas Tech		
3-20	A		10-13	Texas Tech		
3-21	A H	W	3-5	Texas Tech		
3-23 3-24	Н	L VV	10-6 1-7	Elon Elon		
3-24		W	13-6	* Wake Forest		
3-20	Н	W	7-4	* Wake Forest		
3-28	Н	W	6-5	* Wake Forest		
3-30	A	W	6-2	Georgia		
3-31	Н	w	19-4	Georgia		
4-2	¨	w	3-2	* Maryland		
4-3	Н	W	9-2	* Maryland		
4-4	Н	W	8-2	* Maryland		
4-7	Н	W	9-4	South Carolina		
4-9	Α	L	1-5	* Virginia		
4-10	Α	L	3-4	* Virginia(1)		
4-10	Α	L	1-3	* Virginia ⁽²⁾		
4-13	Н	W	9-5	Winthrop		
4-14	Α	W	13-5	South Carolina		
4-16	Α	W	2-1	* North Carolina		
4-17	Α	L	0-4	* North Carolina		
4-18	Α	W ⁽¹⁰⁾		* North Carolina		
4-20	Н	W	13-4	The Citadel		
4-21	Н	W	8-7	Western Carolina		
4-23	Н	W	2-1	* NC State		
4-24	Н	W	4-3	* NC State		
4-25	Н.	W	9-6	* NC State		
5-1 5-2	H	L L	6-11 1-10	* Florida State * Florida State		
5-2 5-3	Н	W	18-9	* Florida State		
5-5 5-5	- <u></u> -	W	3-2	Charleston Southern		
5-7	'	w	8-5	UCF		
5-8	Н.	Ë	4-7	UCF		
5-9	Н	Ē	2-3	UCF		
5-11	H	W	16-5	Furman		
5-12	Н	W	19-8	College of Charleston		
5-14	A	L	3-8	* Georgia Tech		
5-15	Α	L	3-11	* Georgia Tech		
5-16	Α	L	4-8	* Georgia Tech		
5-20	Α	W	10-1	* Duke		
5-21	Α	L	1-2	* Duke		
5-22	Α	W	9-6	* Duke		
5-26	N2	W	7-6	+ North Carolina		
5-27	N2	L ⁽¹³⁾	7-11	+ Georgia Tech		
5-28	N2	W	12-1	+ NC State		
5-28	N2	L	5-6	+ North Carolina		
6-4	N3	W	10-6	\$ Birmingham-Southern		
6-5	Α	L	3-6	\$ Georgia		
6-5	N3	W	5-4	\$ Birmingham-Southern		
6-6	Α	W	10-9	\$ Georgia ⁽¹⁾		
6-6	Α	L ⁽¹⁰⁾	6-7			
				ith LeClair Invitational;		
				\$ - NCAA Regional;		
			N.C.;	N2 - Salem, Va.; N3 -		
Ather						

14-0 New York Tech(2)

4-27 H W

W

Athens, Ga.

2005 (43-23 OVERALL: 21-9 ACC. 2nd)

				Collegiate Baseball
He	ad Coa	ach -	Jack Le	ggett (12th Season)
ate	Site	W-L	Score	Opponent

				Collegiate Baseball
				eggett (12th Season)
Date	Site	W-L	Score	Opponent
2-18	N1	W		% West Virginia
2-19	A1	L		% Coastal Carolina
2-20	N1	L		% East Carolina
2-25	Н	W	3-2	UC Irvine
2-26	Н	W	5-4	UC Irvine
2-27	Н	W	10-2	UC Irvine
3-4	Α	L	5-6	Auburn
3-5	Α	L	4-8	Auburn
3-6	Α	W	14-3	Auburn
3-9	Н	L	2-8	Winthrop
3-12	Н	L	3-6	South Carolina
3-13	Α	L	5-6	South Carolina
3-16	Н	W	11-1	Furman
3-18	Н	L	1-2	* North Carolina
3-19	Н	W	9-1	* North Carolina
3-20	Н	W	7-3	* North Carolina
3-22	Α	W	1-0	Old Dominion
3-23	Α	L	2-3	Old Dominion
3-25	Α	W	14-3	* Maryland
3-26	Α	W ⁽¹³	6-4	* Maryland ⁽¹⁾
3-26	Α	W	12-0	* Maryland ⁽²⁾
3-29	Н	W	14-5	Coastal Carolina
3-30	Н	W	8-1	Coastal Carolina
4-2	Α	L	1-3	* Florida State
4-3	Α	L	4-5	* Florida State(1)
4-3	Α	W	7-3	* Florida State(2)
4-5	Α	L	10-11	Georgia
4-6	Н	L	1-4	Georgia
4-8	Н	W	9-3	* Duke
4-9	н	W	11-6	* Duke
4-10	н	W	16-6	* Duke
4-12	Α	W	7-4	Western Carolina
4-13	Н	W	12-2	South Carolina
4-15	Н	W	13-4	* Virginia
4-16	н	W	3-2	* Virginia
4-17	н	L	2-9	* Virginia
4-19	Н	W	10-1	Western Carolina
4-20	Α	W	7-5	South Carolina
4-22	Α	L	3-8	* NC State
4-23	Α	W	16-9	* NC State
4-24	Α	L	8-9	* NC State
4-26	Н	W	9-6	Elon
4-27	Н	W	7-1	Wofford
4-29	Н	L	14-18	* Georgia Tech
4-30	Н	w	6-5	* Georgia Tech
5-1	Н	L	4-6	* Georgia Tech
5-8	A	Ē	7-11	* Virginia Tech
5-9	Α	W	7-0	* Virginia Tech
5-10	Α	W	6-2	* Virginia Tech
5-13	A	W	4-1	* Wake Forest
5-14	Α	W ⁽¹¹		* Wake Forest
5-15	Α	W	6-5	* Wake Forest
5-17	Н	W	8-5	College of Charleston
5-19	Н	W	15-5	* Miami (Fla.)
5-20	Н	W	9-2	* Miami (Fla.)
5-21	Н	W	6-2	* Miami (Fla.)
5-25	N2	L	1-8	+ Virginia
5-26	N2	W	9-1	+ Miami (Fla.)
5-27	N2	W	5-4	+ NC State
5-28	N2	L	4-5	+ Virginia
6-3	Н	w	12-2	\$ North Carolina A&T
6-4	H	w	6-0	\$ College of Charleston
6-5				\$ Oral Roberts
	н	w	8-3	
	H A	W	8-3	
6-11	Α	W	4-2	¶ Baylor

* - ACC game; % - Baseball at The Beach; + -ACC Tournament; \$ - NCAA Regional; ¶ - NCAA Super Regional; N1,A1 - Myrtle Beach, S.C.; N2 - Jacksonville, Fla.

2006 (53-16 OVERALL; 24-6 ACC, 1st (ATLANTIC))

ACC Champion

College World Series Participant Ranked No. 5 by Baseball America Ranked No. 5 by Collegiate Baseball Ranked No. 5 by USA Today

Head Coach - Jack Leggett (13th Season)

Date	Site	W-L	Score	Opponent
2-17	Н	W	8-1	James Madison(1)
2-17	Н	W	3-0	James Madison(2)
2-19	Н	W	6-1	James Madison
2-24	Н	W	5-1	Mercer
2-26	Н	L	2-3	Mercer ⁽¹⁾
2-26	Н	W	9-4	Mercer ⁽²⁾

3-3	Α	W	6-0	College of Charleston			
3-4	A	L	2-6	South Carolina			
3-5	Н	w	6-4	South Carolina			
3-8	Н	W	10-5	William & Mary			
3-10	Н	W	7-2	Kansas			
3-11	Н	L	5-6	Kansas			
3-12	Н	W	4-3	Kansas			
3-15	Н	W	10-5	Gardner-Webb			
3-17	Α	L	1-2	* Virginia			
3-18	Α	L	2-10	* Virginia			
3-19	Α	L	4-7	* Virginia			
3-21	Н	W	5-3	Elon			
3-22	Н	W	7-4	Elon			
3-24	Н	W	9-5	* NC State			
3-25	Н	W	4-2	* NC State			
3-26	Н	W	6-2	* NC State			
3-28	A	L ⁽¹⁰⁾	11-12	Georgia			
3-29	H	W	10-7	Georgia			
3-31	Α	W	8-6	* Miami (Fla.)			
4-1	Α	W	6-2	* Miami (Fla.)			
4-2	A	W	14-1	* Miami (Fla.)			
4-4	Н	L	6-8	Western Carolina			
4-5	A	W	3-2	South Carolina			
4-7	Н	W W ⁽¹¹⁾	3-1	* Maryland			
4-8	Н			* Maryland			
4-9 4-11	H A	W	15-7	* Maryland			
	H	w	8-3	Western Carolina South Carolina			
4-12 4-14	A	W	10-5 7-6	* Georgia Tech			
4-14	A	L	3-12	* Georgia Tech			
4-16	A	L	4-22	* Georgia Tech			
4-18	H	È	3-6	Winthrop			
4-19	!!	ī	4-5	Furman			
4-21	A	W	6-3	* Boston College			
4-22	A	L	2-3	* Boston College(1)			
4-22	Α	W	4-1	* Boston College(2)			
4-26	Н	w	10-1	Wofford			
4-28	Н	W	11-2	* Virginia Tech			
4-29	Н	W	11-4	* Virginia Tech			
4-30	Н	W	7-3	* Virginia Tech			
5-8	Α	W	7-4	* Duke ⁽¹⁾			
5-8	Α	W	14-0	* Duke(2)			
5-9	Α	W	8-2	* Duke			
5-12	Н	W	9-1	* Florida State			
5-13	Н	W ⁽¹⁰⁾	4-3	* Florida State			
5-14	Н	W	11-2	* Florida State			
5-16	Н	W	1-0	College of Charleston			
5-18	Н	W	26-1	* Wake Forest			
5-19	Н	W	6-0	* Wake Forest			
5-20	Н	W	7-3	* Wake Forest			
5-24	N1	W ⁽⁷⁾	13-1	+ Wake Forest			
5-25	N1	W	3-2	+ Georgia Tech			
5-27	N1	L ⁽¹⁰⁾	7-8	+ Georgia Tech(1)			
5-27	N1		16-11	+ Georgia Tech ⁽²⁾			
5-28	N1	W	8-4	+ NC State			
6-2	Н	W	3-0	\$ UNC Asheville			
6-3	Н	W		\$ Elon			
6-4	Н_	W		\$ Mississippi State			
6-9	Н	W	11-8	¶ Oral Roberts			
6-10	H	W	6-5	¶ Oral Roberts			
6-16	N2	W	8-4	! Georgia Tech			
6-18	N2	L	0-2	! North Carolina			
6-20	N2	L	6-7	! Cal State Fullerton			
				Tournament; \$ - NCAA			
				per Regional; ! - College			
			ı - Ja	acksonville, Fla.; N2 -			
Omah	a, INE	υ.					
2007	41-2	OVED	ΔΙΙ- 19	R-12 ACC 2nd (ATI ANTIC))			
	2007 (41-23 OVERALL; 18-12 ACC, 2 nd (ATLANTIC))						

Ranked No. 12 by Collegiate Baseball Head Coach - Jack Leggett (14th Season)

Date	Site	W-L	Score	Opponent
2-16	Н	W	14-0	George Mason
2-17	Н	L	1-5	George Mason
2-18	Н	W	5-4	George Mason
2-21	Н	W ⁽⁶⁾	11-3	High Point
2-23	Н	W	8-3	Pacific
2-24	Н	W ⁽¹¹⁾	4-3	Pacific ⁽¹⁾
2-24	Н	W	5-4	Pacific ⁽²⁾
2-28	Н	W	6-4	Winthrop
3-3	Н	L	0-12	South Carolina
3-4	Α	L	2-3	South Carolina
3-7	Н	W	4-0	Coastal Carolina
3-9	Н	L ⁽¹⁰⁾	4-6	Memphis
3-10	Н	W	8-2	Memphis
3-11	Н	W	7-2	Memphis
3-14	Н	W	3-0	Georgia Southern
3-16	Н	W	6-4	* Duke
3-17	н	w	7-2	* Duke

		***		+ D - I
3-18	H	W	9-6	* Duke
3-20	A	_ <u>L</u>	3-6	Western Carolina
3-23	Α	L	3-4	* Maryland
3-24	Α	L	1-4	* Maryland
3-25	Α	W	5-0	* Maryland
3-27	Н	W	14-2	Gardner-Webb
3-28	Н	W	15-6	Western Carolina
3-30	Н	L	3-10	* Miami (Fla.)
3-31	Н	W	4-1	* Miami (Fla.)
4-1	Н	L	6-7	* Miami (Fla.)
4-3	Α	W	4-2	Georgia
4-4	Н	W	11-10	Georgia
4-6	Α	W	6-3	* Virginia Tech
4-7	Α	W	8-5	* Virginia Tech
4-8	Α	W ⁽¹⁰⁾	5-2	* Virginia Tech
4-13	Α	W	6-2	* Wake Forest
4-14	Α	L	5-6	* Wake Forest
4-15	Α	W	5-4	* Wake Forest
4-18	Α	L	2-4	South Carolina
4-20	Н	L	3-5	* Virginia
4-21	н	L	0-3	* Virginia
4-22	н	W	2-1	* Virginia
4-24	H		12-13	Elon
4-25	H	w	14-5	South Carolina
4-27	Н.	W ⁽¹¹⁾		* Georgia Tech
4-28	н.	w	10-3	* Georgia Tech
4-29	н.	Ľ	3-6	* Georgia Tech
5-5	- <u>''</u>	w	4-3	* Boston College
5-6	Н	L	6-8	* Boston College(1)
5-6	Н	w	7-6	* Boston College(2)
5-8	N1	W	12-3	Wofford
5-6	H		3-6	
	п	L		Furman
				* Elevisia Otata
5-11	Α	L	1-11	* Florida State
5-12	A A	W	7-6	* Florida State
5-12 5-13	A A A	W W	7-6 11-6	* Florida State * Florida State
5-12 5-13 5-15	A A A	W W	7-6 11-6 19-7	* Florida State * Florida State College of Charleston
5-12 <u>5-13</u> 5-15 5-17	A A A H	W W L	7-6 11-6 19-7 4-11	* Florida State * Florida State * College of Charleston * NC State
5-12 <u>5-13</u> <u>5-15</u> 5-17 5-18	A A A H A	W W W	7-6 11-6 19-7 4-11 5-6	* Florida State * Florida State * College of Charleston * NC State * NC State
5-12 5-13 5-15 5-17 5-18 5-19	A A A H A A	W W W L L	7-6 11-6 19-7 4-11 5-6 6-3	* Florida State * Florida State * College of Charleston * NC State * NC State * NC State * NC State
5-12 5-13 5-15 5-17 5-18 5-19 5-23	A A H A A A N2	W W W	7-6 11-6 19-7 4-11 5-6 6-3 5-4	* Florida State * Florida State College of Charleston * NC State * NC State * NC State + Miami (Fla.)
5-12 5-13 5-15 5-17 5-18 5-19 <u>5-23</u> 5-25	A A H A A A N2 N2	W W W L L W W(13)	7-6 11-6 19-7 4-11 5-6 6-3 5-4 2-3	* Florida State * Florida State College of Charleston * NC State * NC State * NC State + Miami (Fla.) + Wake Forest
5-12 5-13 5-15 5-17 5-18 5-19 <u>5-23</u> 5-25 5-26	A A A H A A A N2 N2 N2	W W L L W W(13)	7-6 11-6 19-7 4-11 5-6 6-3 5-4	* Florida State * Florida State College of Charleston * NC State * NC State * NC State + Miami (Fla.) + Wake Forest + Florida State
5-12 5-13 5-15 5-17 5-18 5-19 <u>5-23</u> <u>5-25</u> <u>6-1</u>	A A H A A A N2 N2	W W W L L W W(13)	7-6 11-6 19-7 4-11 5-6 6-3 5-4 2-3	* Florida State * Florida State College of Charleston * NC State * NC State * NC State + Miami (Fla.) + Wake Forest
5-12 5-13 5-15 5-17 5-18 5-19 <u>5-23</u> 5-25 5-26	A A A H A A A N2 N2 N2	W W L L W W(13)	7-6 11-6 19-7 4-11 5-6 6-3 5-4 2-3 5-1	* Florida State * Florida State College of Charleston * NC State * NC State * NC State + Miami (Fla.) + Wake Forest + Florida State
5-12 5-13 5-15 5-17 5-18 5-19 <u>5-23</u> <u>5-25</u> <u>6-1</u>	A A A H A A A N2 N2 N2 N2 N3	W W W L L W W (13) L W W	7-6 11-6 19-7 4-11 5-6 6-3 5-4 2-3 5-1 3-2	* Florida State * Florida State College of Charleston * NC State * NC State * NC State * NC State + Miami (Fla.) + Wake Forest + Florida State \$ St. John's
5-12 5-13 5-15 5-17 5-18 5-19 <u>5-23</u> <u>5-25</u> <u>5-26</u> 6-1 6-3	A A A A A A N2 N2 N2 N2 N3 A3	W W L L W W (13) L W W W	7-6 11-6 19-7 4-11 5-6 6-3 5-4 2-3 5-1 3-2 11-8	* Florida State * Florida State College of Charleston * NC State * NC State * NC State + Miami (Fla.) + Wake Forest + Florida State \$ St. John's \$ Coastal Carolina
5-12 5-13 5-15 5-17 5-18 5-19 5-23 5-25 5-26 6-1 6-3 6-4	A A A H A A A N2 N2 N2 N2 N3 A3 A3	W W L L W W (13) L W W W W W	7-6 11-6 19-7 4-11 5-6 6-3 5-4 2-3 5-1 3-2 11-8 15-3	* Florida State * Florida State * College of Charleston * NC State * NC State * NC State * NC State + Miami (Fla.) + Wake Forest + Florida State \$St. John's \$ Coastal Carolina \$ Coastal Carolina
5-12 5-13 5-15 5-17 5-18 5-19 5-23 5-25 5-26 6-1 6-3 6-4 6-8 6-9	A A A H A A N2 N2 N2 N2 N3 A3 A3 A3	W W L L W W W L L L L L L L L L L L L L	7-6 11-6 19-7 4-11 5-6 6-3 5-4 2-3 5-1 3-2 11-8 15-3 6-8 5-8	* Florida State * Florida State College of Charleston * NC State * NC State * NC State * NC State + Miami (Fla.) + Wake Forest + Florida State \$ St. John's \$ Coastal Carolina \$ Coastal Carolina \$ Mississippi State ¶ Mississippi State
5-12 5-13 5-15 5-17 5-18 5-19 5-23 5-25 5-26 6-1 6-3 6-4 6-8 6-9 * - A0	A A A A A A A A A A A A A A A A A A A	W W W L W W W W L L L W W W W W W W L L L W W W W W W W W W W W W W W W W W W W W	7-6 11-6 19-7 4-11 5-6 6-3 5-4 2-3 5-1 3-2 11-8 15-3 6-8 5-8	* Florida State * Florida State College of Charleston * NC State * NC State * NC State * NC State + Miami (Fla.) + Wake Forest + Florida State \$ St. John's \$ Coastal Carolina \$ Coastal Carolina ¶ Mississippi State ¶ Mississippi State Tournament; \$ - NCAA
5-12 5-13 5-15 5-17 5-18 5-23 5-25 5-26 6-1 6-3 6-4 6-8 6-9 * - A0 Region	A A A A A A A N2 N2 N2 N3 A3 A3 A3 A CCC ga	W W W L L W W W W W W L L L M W W W W W	7-6 11-6 19-7 4-11 5-6 6-3 5-4 2-3 5-1 3-2 11-8 15-3 6-8 5-8 - ACC	* Florida State * Florida State * Florida State College of Charleston * NC State * NC State * NC State * NC State + Miami (Fla.) + Wake Forest + Florida State \$St. John's \$Coastal Carolina \$Coastal Carolina * Mississippi State * Mississippi State * Tournament; \$ - NCAAer Regional; N1 - Green-
5-12 5-13 5-15 5-17 5-18 5-29 5-25 5-26 6-1 6-3 6-4 6-8 6-9 * - A0 Region	A A A A A A A A N2 N2 N2 N3 A3 A3 A CC ga	W W W L L W W W W W L L L M W (Fluor	7-6 11-6 19-7 4-11 5-6 6-3 5-4 2-3 5-1 3-2 11-8 15-3 6-8 5-8 - ACC	* Florida State * Florida State * College of Charleston * NC State * Hamin (Fla.) * + Wake Forest * Florida State * St. John's * Coastal Carolina * Coastal Carolina * Mississippi State * Mississippi State * Mississippi State * Tournament; \$ - NCAA * Regional; N1 - Green- N2 - Jacksonville, Fla.;
5-12 5-13 5-15 5-17 5-18 5-29 5-25 5-26 6-1 6-3 6-4 6-8 6-9 * - A0 Region	A A A A A A A A N2 N2 N2 N3 A3 A3 A CC ga	W W W L L W W W W W L L L M W (Fluor	7-6 11-6 19-7 4-11 5-6 6-3 5-4 2-3 5-1 3-2 11-8 15-3 6-8 5-8 - ACC	* Florida State * Florida State * College of Charleston * NC State * Hamin (Fla.) * + Wake Forest * Florida State * St. John's * Coastal Carolina * Coastal Carolina * Mississippi State * Mississippi State * Mississippi State * Tournament; \$ - NCAA * Regional; N1 - Green- N2 - Jacksonville, Fla.;

2008 (31-27-1 OVERALL; 11-18-1 ACC, 4th (ATLANTIC))

Head Coach - Jack Leggett (15th Season) Date Site W-L Score Opponent 2-23 H W 12-5 Mercer⁽¹⁾ 2-23 H W 6-5 Mercer⁽²⁾ 2-24 H W 10-3 Mercer 2-27 H W 12-3 High Point 2-29 A W College of Charleston 1-10 South Carolina 1-5 South Carolina Н W 9-7 Wofford A L 11-13 * Wake Forest 3-8 3-5 * Wake Forest(1) A W 12-11 * Wake Forest(2) 3-11 H W 11-10 UNC Greensboro 3-12 H W 6-5 UNC Greensboro 3-14 H L 4-6 * Boston College 6-7 * Boston College 3-15 H L 16-2 * Boston College 3-16 H 3-18 H W 9-6 Coastal Carolina 3-20 H W 14-2 Furman 3-21 H 4-5 * NC State 3-22 H W 3-2 * NC State 2-0 * NC State 3-23 H W 3-25 H W 5-4 Elon 3-26 H W 2-1 Elon 3-28 A W 2-1 * Maryland 3-29 A L 3-5 * Maryland 6-2 * Maryland Α W 3-30 4-1 Α L 3-11 Georgia H L 4-6 Georgia 4-6 * Miami (Fla.) 5-15 * Miami (Fla.) 4-5 A L 6-7 * Miami (Fla.) 4-6 Α 1-7 South Carolina 4-9 A L 4-11 H L 2-8 * North Carolina

3-4 * North Carolina

4-13	Н	L	4-8	* North Carolina
4-15	Н	L	2-6	Western Carolina
4-16	Н	L	0-6	South Carolina
4-18	Α	W	7-4	* Duke
4-19	Α	L	1-10	* Duke
4-20	Α	T ⁽¹⁰⁾	6-6	* Duke
4-22	Α	W	6-0	Western Carolina
4-23	N1	W	12-7	Presbyterian
4-25	Н	W	13-5	* Virginia Tech
4-26	Н	W	8-7	* Virginia Tech
4-27	Н	W	10-2	0 1 1
5-3	Н	L ⁽¹⁰⁾	8-9	* Florida State
5-4	Н	L	4-13	* Florida State
5-5	Н	L	2-4	* Florida State
5-7	Α1	W	11-5	Furman
5-9	Α	L	1-5	* Georgia Tech
5-10	Α	L	1-7	* Georgia Tech
5-11	Α	W	16-6	* Georgia Tech
5-13	Н	W	12-6	
5-15	Α	W	9-1	UCF
5-16	Α	W	7-3	UCF
5-17	Α	W	8-5	UCF
5-21	N2	L	1-7	+ Miami (Fla.)
5-22	N2	L ⁽⁷⁾	0-10	+ NC State
5-24	N2	W	10-4	+ Georgia Tech
* - A	CC §	game; -	+ - AC	CC Tournament; N1,A1
- Gre	envil	le, S.C.	. (Fluo	r Field); N2 - Jackson-
ville,	Fla.			

ville, F	-la.			
2009 ()-11 ACC, 2 nd (ATLANTIC)
				by USA Today
				eggett (16th Season)
	Site		Score	Opponent
2-20	Н	W	8-3	Charlotte
2-21	Н	W	4-0	Charlotte
2-22	Н	W ⁽¹⁰⁾	6-5	Charlotte
2-25	Н	W	8-2	Wofford
2-28	Н	L	1-3	South Carolina
3-3	Н	L ⁽¹⁴⁾	2-4	Furman
3-4	Н	W	17-2	UNC Asheville
3-6	Α	W ⁽¹⁰⁾	5-4	* North Carolina
3-7	Α	L	2-5	* North Carolina
3-8	Α	L	8-9	* North Carolina
3-10	Н	W	15-2	Michigan State
3-11	N1	W	6-1	Michigan State
3-13	Н	W	4-1	* Wake Forest(1)
3-13	Н	W	6-1	* Wake Forest(2)
3-15	Н	W	7-3	* Wake Forest
3-17	Н	W	8-0	Presbyterian
3-18	Н	W	14-0	# USC Upstate
3-20	A	L	2-5	* Florida State
3-21	Α	W ⁽¹¹⁾	8-7	* Florida State
3-22	A	ï	4-7	* Florida State
3-24	H	w	5-3	Elon ⁽¹⁾
3-24	н	w	8-7	Elon ⁽²⁾
3-24 3-27	A		1-13	* Boston College
3-27 3-28	A	L W		* Boston College(1)
			7-6	
3-28	A	W	5-3	* Boston College ⁽²⁾
3-31	Α	L	5-6	Georgia
4-1	Н	L	2-4	Georgia
4-3	Н	W	7-3	* Duke
4-4	Н	L	7-10	* Duke
4-5	Н	W	10-1	* Duke
4-7	Α	L	6-7	South Carolina
4-8	Н	W	7-5	South Carolina
4-11	Н	L	8-12	* Miami (Fla.)(1)
4-11	Н	W	9-1	* Miami (Fla.)(2)
4-12	Н	W	9-6	* Miami (Fla.)
4-14	Α	W	11-1	Western Carolina
4-15	Н	W	13-2	Western Carolina
4-17	Α	L	2-5	* Virginia Tech
4-18	Α	L	3-7	* Virginia Tech
4-19	Α	W	8-1	* Virginia Tech
4-21	Н	W	5-3	Coastal Carolina
4-22	Α	W	12-2	South Carolina
4-24	Н	L	4-5	* Georgia Tech
4-25	Н	W	8-5	* Georgia Tech
4-26	Н	W	6-3	* Georgia Tech
5-2	Н	W	11-2	* Maryland
5-3	н	W	7-4	* Maryland(1)
5-3	н	L	6-8	* Maryland ⁽²⁾
5-8	Н.	w	13-2	UNCW
5-9	н	w	11-3	UNCW
5-10	н	Ľ	3-4	UNCW
5-11	A1	W	8-5	Furman
	Н	w	5-2	College of Charlesto
	17			* NC State
5-12	Λ	۱۸/		
5-12 5-14	A	W	13-8	
5-12	A A A	W W W	13-8 11-5 5-4	* NC State * NC State * NC State

144

4-12 H L

LL-TIME RESUI

5-21	N2	L	5-6	+ Virginia
5-22	N2	L	4-10	+ Duke
5-23	N2	W ⁽¹¹⁾	4-3	+ North Carolina
5-29	Н	W	5-4	\$ Tennessee Tech
5-30	Н	L	2-3	\$ Oklahoma State
5-31	Н	W	10-0	\$ Tennessee Tech
5-31	Н	W	15-1	\$ Oklahoma State
6-1	Н	W	6-5	\$ Oklahoma State
6-6	Α	L	4-7	¶Arizona State
6-7	Α	L	2-8	¶ Arizona State
- 00	20	- 11		1 AOO T

* - ACC game; # - no-hit game; + - ACC Tournament; \$ - NCAA Regional; ¶ - NCAA Super Regional; N1,A1 - Greenville, S.C. (Fluor Field); N2 - Durham, N.C.

2010 (45-25 OVERALL; 18-12 ACC, T-1st (ATLANTIC))

College World Series Participant Ranked No. 4 by Collegiate Baseball

			- Dy C	Collegiate Baseball
				by USA Today
				eggett (17th Season)
Date	Site	W-L	Score	Opponent
2-19	Н	W	11-0	# Miami (Ohio)
2-20	N1	W	10-2	# Michigan State
2-21	Н	W	8-5	# Furman
2-26	Н	W	4-3	Wright State
2-27	Н	W	8-6	Wright State
2-28	Н	W	12-6	Wright State
3-3	Н	W ⁽¹⁰⁾		Dayton
3-5	Н	W	4-3	South Carolina
3-6	N1	L	5-7	South Carolina
3-7	Α	W	19-6	South Carolina
3-11	Н	W	13-2	Gardner-Webb
3-13	Н	W	12-7	* NC State(1)
3-13	Н	W	12-6	* NC State ⁽²⁾
3-14	Н	W	7-6	* NC State
3-16	Α	L	10-11	Charlotte
3-17	Н	W	22-6	Georgia Southern
3-19	Н	W	3-0	* Virginia Tech
3-20	Н	W	5-2	* Virginia Tech(1)
3-20	Н	W	13-8	* Virginia Tech(2)
3-23	Н	L	10-15	Elon
3-24	Н	L ⁽¹⁰⁾	3-4	Elon
3-26	Α	L	3-4	* Virginia
3-27	Α	W	8-5	* Virginia(1)
3-27	Α	L	1-3	* Virginia ⁽²⁾
3-31	Н	L ⁽¹¹⁾	3-4	Coastal Carolina
4-2	Н	w	15-2	* Boston College
4-3	Н	Ĺ	5-11	* Boston College
4-4	Н	w	14-9	* Boston College
4-6	A	W	15-5	Georgia
4-7	н	w	14-6	Georgia
4-9	A	L	9-10	* Duke
4-10	A	W(11)		* Duke
4-10	A	L	2-7	* Duke
4-14		L	5-7	Western Carolina
4-14	A	L(10)	6-8	* Georgia Tech
4-17	A	L	3-4	* Georgia Tech
4-17	A	L	3-11	* Georgia Tech
4-10	Н	w	22-4	USC Upstate
4-23	H	L	3-5	* North Carolina
4-23	Н	w	10-6	* North Carolina
4-24	Н	L	3-4	* North Carolina
5-1	규	÷	2-4	Florida Gulf Coast
				Florida Gulf Coast ⁽¹⁾
5-2	Н	W	9-3	
5-2	Н		7-6	Florida Gulf Coast ⁽²⁾
5-4	H	W	14-2	Florida Gulf Coast
5-7	Α	W	18-6	* Maryland
5-8		147		
	Α	W	12-8	* Maryland
5-9	Α	W	12-8 7-5	* Maryland * Maryland
5-9 5-11	A A1	W	12-8 7-5 12-1	* Maryland * Maryland Furman
5-9 5-11 5-14	A A1 A	W W L	12-8 7-5 12-1 5-9	* Maryland * Maryland Furman * Wake Forest
5-9 5-11 5-14 5-15	A A1 A A	W W L W	12-8 7-5 12-1 5-9 17-5	* Maryland * Maryland Furman * Wake Forest * Wake Forest
5-9 5-11 5-14 5-15 5-16	A A A A	W W L W L	12-8 7-5 12-1 5-9 17-5 2-11	* Maryland * Maryland Furman * Wake Forest * Wake Forest * Wake Forest
5-9 5-11 5-14 5-15 5-16 5-18	A1 A A A A	W L W L	12-8 7-5 12-1 5-9 17-5 2-11 8-2	* Maryland * Maryland Furman * Wake Forest * Wake Forest * Wake Forest Presbyterian
5-9 5-11 5-14 5-15 5-16 5-18 5-20	A A1 A A A H	W U U U U W W W	12-8 7-5 12-1 5-9 17-5 2-11 8-2 9-8	* Maryland * Maryland Furman * Wake Forest * Wake Forest * Wake Forest Presbyterian * Florida State
5-9 5-11 5-14 5-15 5-16 5-18 5-20 5-21	A A A A H H	W L W L W W W	12-8 7-5 12-1 5-9 17-5 2-11 8-2 9-8 8-4	* Maryland * Maryland Furman * Wake Forest * Wake Forest Presbyterian * Florida State * Florida State
5-9 5-11 5-14 5-15 5-16 5-18 5-20 5-21 5-22	A A A A H H H	W L W L W W W W	12-8 7-5 12-1 5-9 17-5 2-11 8-2 9-8 8-4 8-3	* Maryland * Maryland Furman * Wake Forest * Wake Forest Presbyterian * Florida State * Florida State
5-9 5-11 5-14 5-15 5-16 5-18 5-20 5-21 5-22 5-26	A A1 A A A H H H N2	W L W L W W U U W U U U U U U U U U U U	12-8 7-5 12-1 5-9 17-5 2-11 8-2 9-8 8-4 8-3 8-13	* Maryland * Maryland Furman * Wake Forest * Wake Forest Presbyterian * Florida State * Florida State + NC State
5-9 5-11 5-14 5-15 5-16 5-18 5-20 5-21 5-22 5-26 5-28	A A1 A A B H H H N2 N2	W W L W W W L L L L L	12-8 7-5 12-1 5-9 17-5 2-11 8-2 9-8 8-4 8-3 8-13	* Maryland * Maryland Furman * Wake Forest * Wake Forest Presbyterian * Florida State * Florida State + NC State + Virginia Tech
5-9 5-11 5-14 5-15 5-16 5-18 5-20 5-21 5-26 5-28 5-29	A A1 A A A H H H N2 N2 N2	W W L L W W W W W W W W W W W W W W W W	12-8 7-5 12-1 5-9 17-5 2-11 8-2 9-8 8-4 8-3 8-13 8-9 9-3	* Maryland * Maryland Furman * Wake Forest * Wake Forest Presbyterian * Florida State * Florida State * Florida State + NC State + Virginia Tech + Georgia Tech
5-9 5-11 5-14 5-15 5-16 5-18 5-20 5-21 5-22 5-26 5-28 5-29 6-4	A1 A A A H H H N2 N2 N2 N3	W W L W W W W W W W W W W W W W W W W W	12-8 7-5 12-1 5-9 17-5 2-11 8-2 9-8 8-4 8-3 8-13 8-9 9-3 10-1	* Maryland * Maryland Furman * Wake Forest * Wake Forest Presbyterian * Florida State * Florida State + NC State + Virginia Tech + Georgia Tech \$ Southern Mississippi
5-9 5-11 5-14 5-15 5-16 5-18 5-20 5-21 5-26 5-28 5-29 6-4 6-5	A1 A A A H H N2 N2 N2 N3 A	W W L L W W W W W W W W W W W	12-8 7-5 12-1 5-9 17-5 2-11 8-2 9-8 8-4 8-3 8-13 8-9 9-3 10-1 5-2	* Maryland * Maryland Furman * Wake Forest * Wake Forest * Wake Forest Presbyterian * Florida State * Florida State + NC State + Virginia Tech + Georgia Tech \$ Southern Mississippi \$ Auburn
5-9 5-11 5-14 5-15 5-16 5-18 5-20 5-21 5-26 5-28 5-29 6-4 6-5 6-6	A A A A H H N2 N2 N2 N3 A A	W W L L W W W W W W W W W W W	12-8 7-5 12-1 5-9 17-5 2-11 8-2 9-8 8-4 8-3 8-13 8-9 9-3 10-1 5-2	* Maryland * Maryland Furman * Wake Forest * Wake Forest Presbyterian * Florida State * Florida State + NC State + Virginia Tech + Georgia Tech \$ Southern Mississippi \$ Auburn
5-9 5-11 5-14 5-15 5-16 5-18 5-20 5-21 5-26 5-28 5-29 6-4 6-5 6-6 6-7	A A A A H H H N2 N2 N2 N3 A A	W W L W W W W W L L W W W W	12-8 7-5 12-1 5-9 17-5 2-11 8-2 9-8 8-4 8-3 8-13 8-9 9-3 10-1 5-2 10-11 13-7	* Maryland * Maryland Furman * Wake Forest * Wake Forest * Wake Forest Presbyterian * Florida State * Florida State + NC State + Virginia Tech + Georgia Tech \$ Southern Mississippi \$ Auburn
5-9 5-11 5-14 5-15 5-16 5-18 5-20 5-21 5-26 5-28 5-29 6-4 6-5 6-6 6-7 6-12	A A A A H H N2 N2 N2 N3 A A	W W L W W W W W L L W W L L W W L L W W L L W W L L W W L L W W L L W W L L W M L L W M L L W M L L W M L L W M L L W M L L W M L L W M L L W M L L W M L L W M L L W M L L W M L L W M L L W M L M M M M	12-8 7-5 12-1 5-9 17-5 2-11 8-2 9-8 8-4 8-3 8-13 8-9 9-3 10-1 5-2 10-11 13-7 4-5	* Maryland * Maryland Furman * Wake Forest * Wake Forest Presbyterian * Florida State * Florida State + NC State + Virginia Tech + Georgia Tech \$ Southern Mississippi \$ Auburn
5-9 5-11 5-14 5-15 5-16 5-18 5-20 5-21 5-26 5-28 5-29 6-4 6-5 6-6 6-7	A A A A H H H N2 N2 N2 N3 A A	W W L W W W W W W L W W L W W L W W L W W W W L W W W L W W L W W W W W L W W W W W W W W W W W W W W W W W W W W	12-8 7-5 12-1 5-9 17-5 2-11 8-2 9-8 8-4 8-3 8-13 8-9 9-3 10-1 5-2 10-11 13-7 4-5 19-5	* Maryland * Maryland Furman * Wake Forest * Wake Forest * Wake Forest Presbyterian * Florida State * Florida State + NC State + NC State + Virginia Tech + Georgia Tech \$ Southern Mississippi \$ Auburn \$ Auburn ¶ Alabama ¶ Alabama
5-9 5-11 5-14 5-15 5-16 5-18 5-20 5-21 5-26 5-28 5-29 6-4 6-5 6-6 6-7 6-12	A A A A H H N2 N2 N3 A A A H H	W W L W W W W W L L W W L L W W L L W W L L W W L L W W L L W W L L W W L L W M L L W M L L W M L L W M L L W M L L W M L L W M L L W M L L W M L L W M L L W M L L W M L L W M L L W M L L W M L M M M M	12-8 7-5 12-1 5-9 17-5 2-11 8-2 9-8 8-4 8-3 8-13 8-9 9-3 10-1 5-2 10-11 13-7 4-5	* Maryland * Maryland Furman * Wake Forest * Wake Forest * Wake Forest Presbyterian * Florida State * Florida State + NC State + Virginia Tech + Georgia Tech \$ Southern Mississippi \$ Auburn \$ Auburn \$ Alabama

6-25 N4	L	1-5	! South Carolina
6-26 N4	L	3-4	! South Carolina
* - ACC ga	me; #	- First	Pitch Invitational; + -
ACC Tourna	ament;	\$ - NC	AA Regional; ¶ - NCAA
Super Regi	onal; !	- Colle	ge World Series; N1,A1
- Greenville	e, S.C.	(Fluor F	Field); N2 - Greensboro,
N.C.; N3 -	Aubur	n, Ala.;	N4 - Omaha, Neb.

2011 (43-20 OVERALL; 17-13 ACC, 2nd (ATLANTIC)) Ranked No. 16 by USA Today

Head Coach - Jack Leggett (18th Season) Date Site W-L Score Opponent 2-18 H W 14-3 Eastern Michigan 2-19 H L 6-7 Eastern Michigan 5-1 Eastern Michigan

2-20 H W 2-25 H W 15-4 # Cincinnati 2-26 H W 19-1 # Charleston Southern 2-27 N1 W 8-0 # Michigan State H W 5-1 Wofford 3-4 3-6 South Carolina 3-6 H W 10-5 South Carolina 3-8 N1 4-5 South Carolina 3-11 H 0-5 * Virginia 3-12 H L 7-8 * Virginia 3-13 H 6-7 * Virginia 3-4

Presbyterian 3-16 N1 3-18 H W 9-6 * Duke 3-19 H W 16-7 * Duke 3-20 H 9-3 * Duke 3-22 W 7-2 3-23 H W 9-2 Elon 3-25 0-6 NC State 3-5 * NC State 3-26 A L 3-27 7-3 * NC State

3-29 H W 11-5 Georgia 3-13 * North Carolina Α 5-9 * North Carolina 4-2 A L 4-5 * North Carolina 4-3 H W⁽¹⁰⁾ 5-4 Coastal Carolina 4-5 4-6 H W 12-3 Western Carolina * Maryland 4-8 н W 12-3

7-0 * Maryland 4-9 H W 6-7 * Maryland 4-10 H I 4-12 H W 7-2 Presbyterian 4-15 9-2 Α W * Boston College 7-5 * Boston College(1) 4-16 A W 9-2 * Boston College(2) 4-16 Α W W 4-20 Α 5-2 Georgia 4-22 H W 2-0 * Wake Forest

10-4 * Wake Forest 4-24 H W 4-26 H W 5-0 Furman 4-27 W(8 6-4 Western Carolina 4-29 H W 4-2 * Georgia Tech 4-30 H L 1-5 * Georgia Tech н W 3-1 * Georgia Tech 5-7 Н w 13-1 Gardner-Webb(1)

3-9 * Wake Forest

4-23 H L

5-7 H W 12-0 Gardner-Webb(2) W Gardner-Webb 5-1 5-10 A1 W 5-1 Furman 5-11 H W 8-3 East Tennessee State * Virginia Tech(1) 5-14 A W 8-3 * Virginia Tech(2)

2-3 * Virginia Tech 5-15 A 5-17 19-0 Davidson 6-8 * Florida State Α 5-20 A W 7-4 * Florida State A W 8-5 * Florida State 5-21

5-25 N2 9-0 + Georgia Tech 5-26 N2 3-6 + Florida State 5-28 N2 6-3 + NC State 6-3 H W 11-1 \$ Sacred Heart H W 12-7 \$ Coastal Carolina 6-4

6-7 \$ UConn 6-5 L 1-14 \$ UConn H L 6-6 * - ACC game; # - First Pitch Invitational: + - ACC Tournament: \$ - NCAA Regional: N1.A1 -

Greenville, S.C. (Fluor Field): N2 - Durham, N.C. 2012 (35-28 OVERALL: 16-14 ACC, 3rd (ATLANTIC))

Head Coach - Jack Leggett (19th Season) Date Site W-L Score Opponent 2-17 H L 1-2 UAB 2-18 H W 6-1 UAR(1) UAB⁽²⁾ 2-18 H W 7-4 2-24 H L 5-6 Maine 2-25 H W 9-5 Maine

> 9-6 Maine

South Carolina

3-3	Α	L	6-9	South Carolina
3-4	Н	W	6-5	South Carolina
3-7	Н	W	16-4	Holy Cross
3-9	Н	L	3-4	* North Carolina
3-10	н	L	3-6	* North Carolina
3-11	н	L(11)	5-6	* North Carolina
3-14	Α	Ĺ	4-8	Western Carolina
3-16	H	W	6-4	* Boston College
3-17	н	w	6-3	* Boston College
3-18	н	w	5-1	* Boston College
3-10	- <u>n</u>	W	6-2	Elon
	N2	W		
3-21			4-2	Elon
3-23	Α	L	3-6	* Virginia
3-24	Α	L	1-5	* Virginia
3-25	Α	L	3-5	* Virginia
3-27	Α	W	10-5	Georgia
3-28	Н	L	4-8	Presbyterian
3-30	Н	W	3-1	* Miami (Fla.)
3-31	Н	W	3-1	* Miami (Fla.)
4-1	Н	L	2-4	* Miami (Fla.)
4-3	Н	W	11-0	Winthrop
4-4	Н	L	8-13	Western Carolina
4-6	Α	W ⁽¹¹⁾	4-1	* Duke
4-7	Α	W	11-5	* Duke
4-8	Α	W	4-2	* Duke
4-10	A2	W	12-5	Furman
4-11	Н	L	7-8	Georgia
4-13	Н	W ⁽¹²⁾	7-6	* NC State
4-14	н	Ĺ	1-3	* NC State
4-15		Ē		
	н		3-6	* NC State
	Н		3-6	* NC State Charleston Southern
4-17	Н	W	3-2	Charleston Southern
4-17 4-20	H A	W	3-2 5-4	* Maryland
4-17 4-20 4-21	A A	W W	3-2 5-4 5-3	* Maryland * Maryland ⁽¹⁾
4-17 4-20 4-21 4-21	A A A	W W W	3-2 5-4 5-3 7-2	* Maryland * Maryland ⁽¹⁾ * Maryland ⁽²⁾
4-17 4-20 4-21 4-21 4-24	Н А А А	W W W L	3-2 5-4 5-3 7-2 7-10	* Maryland * Maryland(1) * Maryland(2) * Maryland(2) Coastal Carolina
4-17 4-20 4-21 4-21 4-24 4-27	Н А А А Н	W W W W L	3-2 5-4 5-3 7-2 7-10 5-6	* Maryland * Maryland(1) * Maryland(2) * Maryland(2) * Coastal Carolina * Georgia Tech
4-17 4-20 4-21 4-21 4-24 4-27 4-28	Н А А Н А	W W W L L(13)	3-2 5-4 5-3 7-2 7-10 5-6 13-7	* Maryland * Maryland(1) * Maryland(2) * Coastal Carolina * Georgia Tech * Georgia Tech
4-17 4-20 4-21 4-21 4-24 4-27 4-28 4-29	H A A A H A A	W W W L L(13) W	3-2 5-4 5-3 7-2 7-10 5-6 13-7 11-8	* Maryland * Maryland(1) * Maryland(2) * Maryland(2) * Coastal Carolina * Georgia Tech * Georgia Tech * Georgia Tech
4-17 4-20 4-21 4-21 4-24 4-27 4-28 4-29 5-5	H A A A H A A	W W W L L ⁽¹³⁾ W W	3-2 5-4 5-3 7-2 7-10 5-6 13-7 11-8 4-3	* Maryland * Maryland(1) * Maryland(2) * Coastal Carolina * Georgia Tech * Georgia Tech * Georgia Tech College of Charleston
4-17 4-20 4-21 4-21 4-24 4-27 4-28 4-29 5-5 5-6	H A A A H A A H	W W W L L(13) W W W W(11) W	3-2 5-4 5-3 7-2 7-10 5-6 13-7 11-8 4-3 13-7	Charleston Southern * Maryland * Maryland(1) * Maryland(2) Coastal Carolina * Georgia Tech * Georgia Tech * Georgia Tech College of Charleston College of Charleston
4-17 4-20 4-21 4-21 4-24 4-27 4-28 4-29 5-5 5-6 5-7	H A A H A A H H	W W W L L(13) W W W L L L L(13) W W W L L	3-2 5-4 5-3 7-2 7-10 5-6 13-7 11-8 4-3 13-7 2-4	* Maryland * Maryland(1) * Maryland(1) * Maryland(2) * Coastal Carolina * Georgia Tech * Georgia Tech * Georgia Tech * College of Charleston College of Charleston College of Charleston
4-17 4-20 4-21 4-24 4-27 4-28 4-29 5-5 5-6 5-7 5-8	H A A A H A A H H H	W W W L L(13) W W L W(10)	3-2 5-4 5-3 7-2 7-10 5-6 13-7 11-8 4-3 13-7 2-4 9-8	* Maryland * Maryland(1) * Maryland(2) * Maryland(2) * Coastal Carolina * Georgia Tech * Georgia Tech * Georgia Tech College of Charleston College of Charleston Tennessee Tech
4-17 4-20 4-21 4-24 4-27 4-28 4-29 5-5 5-6 5-7 5-8 5-12	H A A A A A H H H H	W W W L L (13) W W L L W (10) W	3-2 5-4 5-3 7-2 7-10 5-6 13-7 11-8 4-3 13-7 2-4 9-8 7-2	* Maryland * Maryland(1) * Maryland(2) * Coastal Carolina * Georgia Tech * Georgia Tech * Georgia Tech College of Charleston College of Charleston Tennessee Tech * Florida State
4-17 4-20 4-21 4-24 4-27 4-28 4-29 5-5 5-6 5-7 5-8	H A A A H A A H H H	W W W L L(13) W W L W(10)	3-2 5-4 5-3 7-2 7-10 5-6 13-7 11-8 4-3 13-7 2-4 9-8 7-2 9-7	Charleston Southern * Maryland * Maryland(1) * Maryland(2) Coastal Carolina * Georgia Tech * Georgia Tech College of Charleston College of Charleston College of Charleston Tennessee Tech * Florida State * Florida State(1)
4-17 4-20 4-21 4-24 4-27 4-28 4-29 5-5 5-6 5-7 5-8 5-12	H A A A A A H H H H	W W W L L (13) W W L L W (10) W	3-2 5-4 5-3 7-2 7-10 5-6 13-7 11-8 4-3 13-7 2-4 9-8 7-2	* Maryland * Maryland(1) * Maryland(2) * Coastal Carolina * Georgia Tech * Georgia Tech * Georgia Tech College of Charleston College of Charleston Tennessee Tech * Florida State
4-17 4-20 4-21 4-24 4-27 4-28 4-29 5-5 5-6 5-7 5-8 5-12 5-14	H A A A A A H H H H	W W W L L(13) W W(11) W L W(10) W W	3-2 5-4 5-3 7-2 7-10 5-6 13-7 11-8 4-3 13-7 2-4 9-8 7-2 9-7	Charleston Southern * Maryland * Maryland(1) * Maryland(2) Coastal Carolina * Georgia Tech * Georgia Tech College of Charleston College of Charleston College of Charleston Tennessee Tech * Florida State * Florida State(1)
4-17 4-20 4-21 4-24 4-27 4-28 4-29 5-5 5-6 5-7 5-8 5-12 5-14 5-14	H A A A H H H H H H H H	W W W L L(13) W W L L L(10) W W L L L L(10) W W L L L L(10) W W L L L L L L L L L L L L L L L L L	3-2 5-4 5-3 7-2 7-10 5-6 13-7 11-8 4-3 13-7 2-4 9-8 7-2 9-7 5-9	* Maryland * Maryland(1) * Maryland(1) * Maryland(2) Coastal Carolina * Georgia Tech * Georgia Tech * Georgia Tech College of Charleston College of Charleston College of Charleston Tennessee Tech * Florida State(1) * Florida State(2)
4-17 4-20 4-21 4-21 4-27 4-28 4-29 5-5 5-6 5-7 5-8 5-12 5-14 5-14 5-15	H A A A A H H H H H H H H H H H H H H H	W W W L W (10) W W L W W	3-2 5-4 5-3 7-2 7-10 5-6 13-7 11-8 4-3 13-7 2-4 9-8 7-2 9-7 5-9	* Maryland * Maryland(1) * Maryland(1) * Maryland(2) * Coastal Carolina * Georgia Tech * Georgia Tech * Georgia Tech * College of Charleston College of Charleston College of Charleston Tennessee Tech * Florida State * Florida State(2) * Florman
4-17 4-20 4-21 4-21 4-27 4-28 4-29 5-5 5-6 5-7 5-8 5-14 5-14 5-15 5-17	H A A A A H H H H H H A A A	W W W L W L L	3-2 5-4 5-3 7-2 7-10 5-6 13-7 11-8 4-3 13-7 2-4 9-8 7-2 9-7 5-9 9-2 2-5	* Maryland * Maryland(1) * Maryland(1) * Maryland(2) * Coastal Carolina * Georgia Tech * Georgia Tech * Georgia Tech College of Charleston College of Charleston College of Charleston Tennessee Tech * Florida State * Florida State(2) * Furman * Wake Forest
4-17 4-20 4-21 4-24 4-27 4-28 4-29 5-5 5-6 5-7 5-8 5-12 5-14 5-14 5-15 5-17 5-18	H A A A A H H H H H H A A A	W W W L L L L L L L L L L L L L L L L L	3-2 5-4 5-3 7-2 7-10 5-6 13-7 11-8 4-3 13-7 2-4 9-8 7-2 9-7 5-9 9-2 2-5 1-2	Charleston Southern * Maryland * Maryland(1) * Maryland(2) Coastal Carolina * Georgia Tech * Georgia Tech College of Charleston College of Charleston College of Charleston Tennessee Tech * Florida State * Florida State(1) * Florida State(2) Furman * Wake Forest * Wake Forest
4-17 4-20 4-21 4-24 4-27 4-28 4-29 5-5 5-6 5-7 5-8 5-12 5-14 5-15 5-18 5-19	H A A A H H H H H H A A A A	W W W L L L L L	3-2 5-4 5-3 7-2 7-10 5-6 13-7 11-8 4-3 13-7 2-4 9-8 7-2 9-7 5-9 9-2 2-5 1-2 0-7	Charleston Southern * Maryland(1) * Maryland(1) * Maryland(2) Coastal Carolina * Georgia Tech * Georgia Tech College of Charleston College of Charleston College of Charleston Tennessee Tech * Florida State(1) * Florida State(2) Furman * Wake Forest * Wake Forest * Wake Forest
4-17 4-20 4-21 4-24 4-27 4-28 4-29 5-5 5-6 5-7 5-8 5-14 5-15 5-17 5-18 5-19 5-24 5-25	H A A A H H H H H H A A A N S N S	W W W L L(13) W W L L(14) W W L L L L L W W L L	3-2 5-4 5-3 7-2 7-10 5-6 13-7 11-8 4-3 13-7 2-4 9-8 7-2 9-7 9-9 9-2 2-5 1-2 0-7 2-3 9-7	Charleston Southern * Maryland * Maryland(1) * Maryland(2) Coastal Carolina * Georgia Tech * Georgia Tech College of Charleston College of Charleston College of Charleston Tennessee Tech * Florida State * Florida State(2) Furman * Wake Forest * Wake Forest + Wignia + Florida State + Florida State * Florida State(2) Furman
4-17 4-20 4-21 4-24 4-27 4-28 5-5 5-6 5-7 5-8 5-14 5-15 5-14 5-15 5-19 5-24 5-25 5-26	H A A A A H H H H H A A A A N 3 N 3 N 3	W W W L W W L W L L	3-2 5-4 5-3 7-2 7-10 5-6 13-7 11-8 4-3 13-7 2-4 9-8 7-2 9-7 5-9 9-2 2-5 10-7 2-3 9-7 1-5	Charleston Southern * Maryland * Maryland(1) * Maryland(2) Coastal Carolina * Georgia Tech * Georgia Tech College of Charleston College of Charleston College of Charleston Tennessee Tech * Florida State * Florida State(2) Furman * Wake Forest * Wake Forest * Wake Forest + Virginia + Florida State + Florida State
4-17 4-20 4-21 4-24 4-27 5-5 5-6 5-7 5-8 5-14 5-15 5-18 5-19 5-26 6-1	H A A A A H H H H H A A A A N 3 N 3 N 3 N 4	W W W W W W W L L L L L L L L L W W W W	3-2 5-4 5-3 7-2 7-10 5-6 13-7 11-8 4-3 7-2 9-7 5-9 9-2 2-5 1-2 0-7 1-2 3-3 9-7 1-3 1-3	Charleston Southern * Maryland * Maryland(1) * Maryland(2) Coastal Carolina * Georgia Tech * Georgia Tech College of Charleston College of Charleston College of Charleston Tennessee Tech * Florida State * Florida State(2) Furman * Wake Forest * Wake Forest + Wake Forest + Virginia + Florida State + Florida State * Florida State(2) Furman * Wake Forest * Wake Forest + Wake Forest + Uriginia + Florida State + Georgia Tech \$ Coastal Carolina
4-17 4-20 4-21 4-24 4-27 5-5 5-6 5-7 5-8 5-12 5-14 5-25 5-24 5-26 6-1 6-2	H A A A A H H H H A A A A N 3 N 3 N 4 A A A A A A A A A A A A A A A A A A	W W W C C C C C C C	3-2 5-4 5-3 7-2 7-10 5-6 13-7 11-8 4-3 13-7 2-4 9-8 7-2 9-7 5-9 9-2 2-5 1-2 0-7 2-3 9-7 1-5 1-5 1-5 1-7 1-7 1-8 1-7 1-8 1-7 1-8 1-7 1-8 1-7 1-8 1-7 1-8 1-7 1-8 1-7 1-8 1-9 1-9 1-9 1-9 1-9 1-9 1-9 1-9	Charleston Southern * Maryland * Maryland(1) * Maryland(2) Coastal Carolina * Georgia Tech * Georgia Tech College of Charleston College of Charleston College of Charleston Tennessee Tech * Florida State(1) * Florida State(2) Furman * Wake Forest * Wake Forest * Wake Forest + Virginia + Florida State + Florida State South Carolina * South Carolina
4-17 4-20 4-21 4-27 4-28 4-29 5-5 5-7 5-8 5-12 5-14 5-15 5-26 5-26 6-1 6-2 6-3	H A A A H H H H H H A A A N N N N N N N	W W W L	3-2 5-4 5-3 7-2 7-10 5-6 13-7 11-8 4-3 13-7 2-4 9-8 7-2 9-7 2-5 1-2 0-7 2-3 9-7 1-5 1-7 1-8 1-7 1-9 1-7 1-9 1-9 1-9 1-9 1-9 1-9 1-9 1-9	Charleston Southern * Maryland * Maryland(1) * Maryland(2) Coastal Carolina * Georgia Tech * Georgia Tech * Georgia Tech College of Charleston College of Charleston College of Charleston Tennessee Tech * Florida State * Florida State(1) * Florida State(2) Furman * Wake Forest * Wake Forest * Wake Forest + Virginia + Florida State + Georgia Tech \$ Coastal Carolina \$ South Carolina \$ South Carolina
4-17 4-20 4-21 4-27 4-28 4-29 5-5 5-6 5-12 5-14 5-15 5-15 5-19 5-24 6-2 6-3 6-3	H A A A A H H H H H A A A A A A A A A A	W W W L	3-2 5-4 5-3 7-2 7-10 5-6 13-7 11-8 4-3 13-7 2-4 9-8 7-2 9-7 5-9 9-2 2-5 1-2 0-7 2-3 9-7 1-5 11-3 4-5 3-7 3-7 3-7 3-7 3-7 3-7 3-7 3-7	Charleston Southern * Maryland * Maryland(1) * Maryland(2) Coastal Carolina * Georgia Tech * Georgia Tech College of Charleston College of Charleston College of Charleston Tennessee Tech * Florida State(1) * Florida State(2) Furman * Wake Forest * Wake Forest * Wake Forest + Virginia + Florida State + Florida State South Carolina * South Carolina

2013 (40-22 OVERALL; 18-12 ACC, 3rd (ATLANTIC))

N4 - Columbia, S.C.

Regional; N1 - Charleston, S.C.; N2,A2 - Green-

ville, S.C. (Fluor Field); N3 - Greensboro, N.C.;

Ranked No. 25 by USA Today

Head Coach - Jack Leggett (20th Season) Date Site W-L Score Opponent W 2-0 William & Mary 2-16 H L 2-11 William & Mary 2-17 H W William & Mary 12-2 2-23 Н W 5-3 Wright State(1 2-23 H W Wright State(2) 6-0 Wright State 2-24 H W 7-0 2-27 H L(11) 2-3 Winthrop н South Carolina 3-1 L 0-6 South Carolina 3-2 N1 W 6-3 South Carolina 0-8 3-3 Α w 3-6 н 9-2 Wofford 3-8 Α W 10-5 * NC State 7-4 * NC State 3-9 A W 3-10 Α 1-4 * NC State 3-13 H W 3-1 Charleston Southern 3-15 H L⁽¹¹⁾ 5-6 * Virginia 7-6 * Virginia 3-16 H W 5-8 * Virginia 3-17 H 3-19 H W 10-5 Morehead State 3-20 H W 5-2 Morehead State 3-22 H w 7-0 * Duke 8-4 * Duke(1) 3-23 H W 3-23 H L 1-13 * Duke(2) 3-26 A W 9-1 Georgia

3-27	н	L	3-5	Georgia
3-30	Α	L	3-10	* North Carolina
3-31	Α	L	2-6	* North Carolina
4-1	Α	W ⁽¹¹⁾	5-4	* North Carolina
4-3	Н	W	4-1	Gardner-Webb
4-5	Α	W	7-5	* Boston College
4-6	Α	W	9-2	* Boston College
4-7	Α	W	1-0	* Boston College
4-9	Α	W	12-9	Western Carolina
4-10	Н	W	5-4	Presbyterian
4-12	Н	W	8-2	* Wake Forest
4-13	Н	W	1-0	* Wake Forest
4-14	Н	W ⁽¹¹⁾	6-4	* Wake Forest
4-19	Α	W	1-0	* Miami (Fla.)
4-20	Α	L	1-2	* Miami (Fla.)
4-21	Α	L	1-7	* Miami (Fla.)
4-24	Н	W	12-1	Western Carolina
4-26	Н	W	11-3	* Georgia Tech(1)
4-26	Н	W ⁽¹¹⁾	4-3	* Georgia Tech(2)
4-27	Н	L	9-14	* Georgia Tech
5-4	Н	L	2-7	* Maryland
5-6	Н	W	3-2	* Maryland(1)
5-6	Н	W	9-5	* Maryland(2)
5-8	Α1	W	14-2	Furman ⁽¹⁾
5-8	A1	W	12-2	Furman ⁽²⁾
5-10	Н	W	7-1	Georgia Southern
5-11	Н	W	7-0	Georgia Southern
5-12	Н	W	11-6	Georgia Southern
5-14	Н	W	8-7	USC Upstate
5-16	Α	W	8-2	* Florida State
5-17	Α	L	1-2	* Florida State
5-18	Α	L	1-6	* Florida State
5-22	N2	L	3-6	+ NC State
5-24	N2	L ⁽¹⁴⁾	7-12	+ North Carolina
5-25	N2	L	0-7	+ Miami (Fla.)
5-31	N3	L	3-8	\$ Liberty
6-1	N3	W	10-2	\$ Saint Louis
6-2	N3	L	1-3	\$ Liberty
* - A(CC ga	ame; +	- ACC	Tournament; \$ - NCAA
				nville, S.C. (Fluor Field)
				- Columbia, S.C.
		,	,	•

2014 (36-25 OVERALL: 15-14 ACC, T-2nd (ATLANTIC))

Head Coach - Jack Leggett (21st Season)

Date	Site	W-L	Score	Opponent
2-14	Н	L ⁽¹⁰⁾	5-6	Eastern Michigan
2-15	Н	W	5-3	Eastern Michigan
2-16	Н	W	9-7	Eastern Michigan
2-21	Н	W	5-2	Maine
2-22	Н	W	13-3	Maine
2-23	Н	W	10-2	Maine
2-25	Н	W	4-2	Presbyterian
2-28	Α	L	6-9	South Carolina
3-1	N1	L	2-10	South Carolina
3-2	Н	L	3-5	South Carolina
3-4	Α	L 1	10-18	Western Carolina
3-7	Н	W	7-6	* Virginia Tech
3-8	Н	W	12-2	* Virginia Tech
3-9	Н	W	11-4	* Virginia Tech
3-12	Н	W	2-1	App State
3-14	Α	L	3-4	* Wake Forest
3-15	Α	W	16-6	* Wake Forest(1)
3-15	Α	W	7-4	* Wake Forest(2)
3-18	Α	L	5-14	Georgia Southern
3-19	Α	W	5-4	Georgia Southern
3-21	Н	W	9-3	* Florida State
3-22	Н	L	1-11	* Florida State(1)
3-22	Н	L	3-4	* Florida State(2)
3-25	Α	W	16-4	Georgia
3-28	Α	W	3-1	* Maryland ⁽¹⁾
3-28	Α	W	7-1	* Maryland(2)
4-1	Н	W	13-2	Furman
4-2	Н	W	4-2	Winthrop
4-5	Н	W	6-1	* NC State
4-6	Н	L	4-9	* NC State
4-7	Н	L	1-7	* NC State
4-8	Н	L	2-6	Georgia
4-11	Α	L	2-3	* Virginia
4-12	Α	W	7-1	* Virginia
4-13	Α	L	0-1	* Virginia
4-15	Н	W	9-6	Coastal Carolina
4-18	Α	W ⁽¹¹⁾	3-2	* Pittsburgh
4-19	Α	W	3-0	* Pittsburgh
4-20	Α	L	4-13	* Pittsburgh
4-22	Н	L	3-4	Liberty
4-23	Н	W	11-3	Western Carolina
4-25	Н	L	2-5	* Miami (Fla.)
4-26	Н	L ⁽¹²⁾	2-3	* Miami (Fla.)
4-27	Н	L	2-10	* Miami (Fla.)

2-26 H W

3-2 N1 L(11) 2-3

6-3 ! Arizona State

6-4 ! Oklahoma

6-21 N4 W

W

5-2	Н	W	8-0	James Madison
5-3	Н	W	9-4	James Madison
5-4	N1	W	6-2	UNLV
5-5	Н	W	5-2	UNLV
5-7	Н	W	1-0	High Point
5-9	Α	L	1-2	* Notre Dame
5-10	Α	W	8-0	* Notre Dame
5-11	Α	L	3-11	* Notre Dame
5-13	Α1	W	7-2	Furman
5-15	Н	W	8-4	* Boston College
5-16	Н	L	1-3	* Boston College
5-17	Н	W ⁽¹³⁾	10-9	* Boston College
5-21	N2	W	5-3	+ Duke
5-22	N2	W	3-2	+ Miami (Fla.)
5-23	N2	L	0-3	+ Georgia Tech
5-30	N3	L	1-18	\$ Oregon
5-31	N3	L	4-6	\$ Xavier
* - A0	CC g	ame; +	- ACC	Tournament; \$ - NCAA

Regional; N1,A1 - Greenville, S.C. (Fluor Field); N2 - Greensboro, N.C.; N3 - Nashville, Tenn.

2015 (32-29 OVERALL - 16-13 ACC 4th (ATLANTIC))

Date Site W-L Score Opponent	2015	(32-2	9 OVER	ALL; 16	5-13 ACC, 4 th (ATLANTIC))
2-13	He	ad Co	ach	Jack Le	eggett (22nd Season)
2-14 H W 4-2 West Virginia 2-15 H L 1-6 West Virginia 2-20 N1 W 10-1 Maine 2-21 N1 W 10-2 Maine ⁽¹⁾ 2-21 N1 W 10-2 Maine ⁽²⁾ 2-25 H W 11-5 Wofford 2-27 H W 11-4 South Carolina 3-2 A W 7-0 South Carolina 3-3 H L 4-5 Winthrop 3-6 A W 6-4 *NC State 3-7 A L 3-8 *NC State 3-8 A L 6-14 *NC State 3-11 N2 L 6-8 Michigan State 3-14 H L 6-11 *Notre Dame ⁽¹⁾ 3-15 H L 1-5 *Notre Dame 3-17 A L 5-9 Coastal Carolina 3-20 A W 10-4 *Virginia Tech 3-14 H L 5-9 *Virginia Tech 3-15 H L 1-5 *Notre Dame 3-17 A L 3-8 *Virginia Tech 3-21 A W 15-8 *Virginia Tech 3-22 A L 12 3-4 *Virginia Tech 3-24 A W 19-2 Western Carolina 3-27 H L 2-8 *Wake Forest 3-28 H L 3-7 *Wake Forest 3-28 H L 3-7 *Wake Forest 3-29 H W 6-2 *Wake Forest 3-31 H W 5-4 Furman 4-1 H L 4-5 Presbyterian 4-3 H W 15-6 *North Carolina 4-4 H W 111 5-4 *North Carolina 4-5 H L 1-3 *North Carolina 4-7 H L 2-3 Georgia 4-8 H L 10-9 3-4 *Charleston Southern 4-10 A W 15-6 *Boston College 4-11 A L 7-8 *Boston College 4-12 A W 14-2 Western Carolina 4-15 H W 14-2 Western Carolina 4-16 H L 1-3 *Boston College 4-17 A L 2-4 *Georgia Tech 4-18 H W 14-2 Western Carolina 4-19 A L 1-6 *Boston College 4-10 A W 15-6 *Boston College 4-11 A L 7-8 *Boston College 4-12 A W 6-3 *Boston College 4-13 H W 6-2 *Duke ⁽¹⁾ 4-18 H W 14-2 Western Carolina 4-19 A L 1-6 *Boston College 4-10 A W 15-6 *Boston College 4-11 A L 7-8 *Boston College 4-12 A W 6-3 *Boston College 4-13 H W 14-2 Western Carolina 4-5 H C 7-8 *Boston College 4-14 H W 14-2 Western Carolina 4-5 H C 7-8 *Boston College 4-15 H W 7-5 Gardner-Webb 4-18 H W 6-1 *Gorgia Tech 4-25 A W 11-3 *Georgia Tech 4-26 A L 10-7 Georgia Tech 4-27 *Duke ⁽²⁾ 4-28 *W 23-15 Furman 5-10 H L 4-7 Georgia Southern 5-20 N3 L 1-8 *Florida State 5-20 N3 L 1-8 *Florida State 5-20 N3 L 1-8 *Florida State 5-21 N3 W 7-2 +Louisville 5-22 N3 L 3-6 +North Carolina 5-22 N3 L 3-6 +North Carolina 5-23 N4 L 4-7 \$Florida State 5-20 N3 L 1-8 *Florida State 5-20	Date	Site	W-L	Score	Opponent
2-15 H		Н		0-2	
2-20		Н	W	4-2	West Virginia
2-21 N1 W 10-2 Maine ⁽¹⁾ 2-21 N1 W 10-2 Maine ⁽²⁾ 2-27 H W 11-4 South Carolina 3-2 A W 7-0 South Carolina 3-3 H L 4-5 Winthrop 3-6 A W 6-4 *NC State 3-7 A L 3-8 *NC State 3-8 A L 6-14 *NC State 3-11 N2 L 6-8 Michigan State 3-14 H W 6-1 *Notre Dame ⁽²⁾ 3-15 H L 1-5 *Notre Dame 3-17 A L 5-9 Coastal Carolina 3-20 A W ⁽¹⁰⁾ 4-0 *Virginia Tech 3-11 H L 6-11 *Notre Dame ⁽²⁾ 3-15 H L 1-5 *Notre Dame 3-17 A L 5-9 Coastal Carolina 3-20 A W ⁽¹⁰⁾ 4-0 *Virginia Tech 3-21 A W 15-8 *Virginia Tech 3-22 A L ⁽¹²⁾ 3-4 *Virginia Tech 3-24 A W 19-2 Western Carolina 3-27 H L 2-8 *Wake Forest 3-28 H L 3-7 *Wake Forest 3-29 H W 6-2 *Wake Forest 3-29 H W 6-2 *Wake Forest 3-31 H W 5-4 Furman 4-1 H L 4-5 Presbyterian 4-3 H W 5-4 Furman 4-4 H W ⁽¹¹⁾ 5-4 *North Carolina 4-5 H L 7-8 *North Carolina 4-5 H L 7-8 *Boston College 4-11 A L 7-8 *Boston College 4-12 A W 14-2 Western Carolina 4-7 H L 2-3 Georgia 4-8 H L ⁽¹⁰⁾ 3-4 Charleston Southern 4-10 A W 15-6 *Boston College 4-11 A L 7-8 *Boston College 4-12 A W 6-3 *Boston College 4-14 H W 14-2 Western Carolina 4-5 H L 7-8 *Boston College 4-14 H W 14-2 Western Carolina 4-5 H L 7-8 *Boston College 4-14 H W 14-2 Western Carolina 4-7 *B *Boston College 4-14 H W 14-2 Western Carolina 4-15 H W 7-5 Gardner-Webb 4-18 H W 6-2 *Duke ⁽¹⁾ 4-18 H W 6-3 *College of Charleston 5-8 H W 13-5 Georgia Tech 4-25 A L 9-17 Wofford 5-6 H W 6-3 *College of Charleston 5-8 H W 13-5 Georgia Southern 5-9 H W 5-4 Georgia Southern 5-9 H W 5-4 Georgia Southern 5-10 H L 4-7 *Florida State 5-10 N L 1-3 *Florida State 5-20 N3 L 1-3 *Florida State	2-15	Н	L	1-6	West Virginia
2-21 N1 W 10-2 Maine ⁽²⁾ 2-25 H W 11-5 Wofford 2-27 H W 11-4 South Carolina 3-2 A W 7-0 South Carolina 3-2 A W 7-0 South Carolina 3-3 H L 4-5 Winthrop 3-6 A W 6-4 *NC State 3-7 A L 3-8 *NC State 3-8 A L 6-14 *NC State 3-11 N2 L 6-8 Michigan State 3-11 N2 L 6-8 Michigan State 3-14 H L 6-11 *Notre Dame ⁽¹⁾ 3-15 H L 1-5 *Notre Dame 3-17 A L 5-9 Coastal Carolina 3-20 A W ⁽¹⁰⁾ 4-0 *Virginia Tech 3-21 A W 15-8 *Virginia Tech 3-22 A L (12) 3-4 *Virginia Tech 3-24 A W 19-2 Western Carolina 3-27 H L 2-8 *Wake Forest 3-28 H L 3-7 *Wake Forest 3-28 H L 3-7 *Wake Forest 3-29 H W 6-2 *Wake Forest 3-31 H W 5-4 Furman 4-1 H L 4-5 Presbyterian 4-3 H W 5-2 *North Carolina 4-4 H W ⁽¹¹⁾ 5-4 *North Carolina 4-5 H L 1-6 *North Carolina 4-7 H L 2-3 Georgia 4-8 H L ⁽¹⁰⁾ 3-4 Charleston Southern 4-10 A W 15-6 *Boston College 4-11 A L 7-8 *Boston College 4-12 A W 6-2 *Duke ⁽¹⁾ 4-18 H W 6-2 *Duke ⁽²⁾ 4-21 A L 0-7 Georgia Tech 4-25 A W 11-3 *Georgia Tech 4-26 A L ⁽¹⁰⁾ 4-5 *Georgia Tech 4-27 A L 3-5 *Louisville 5-3 H L 3-5 *Louisville 5-3 H L 3-5 *Couisville 5-4 H L 5-9 *Louisville 5-5 A L 9-17 Wofford 5-6 H W 6-3 *College of Charleston 5-9 H W 5-4 *Florida State 5-10 N L 4-7 *Florida State 5-10 N L 4-7 *Florida State 5-10 N L 4-7 *Florida State 5-20 N3 L 1-3 *Florida State 5-20 N3 L 1-3 *Florida State 5-20 N3 L 3-6 *North Carolina 5-20 N4 L 4-7 *Florida State 5-20 N4 L 4-7 *Florida State 5-20 N4 L 4-7 *Alpican State 5-20 N4 L 4-7 *Florida State 5-20 N4 L 4-7 *Florida State	2-20	N1	W	10-1	Maine
2-25 H W 11-5 Wofford 2-27 H W 11-4 South Carolina 3-2 A W 7-0 South Carolina 3-2 A W 7-0 South Carolina 3-3 H L 4-5 Winthrop 3-6 A W 6-4 * NC State 3-7 A L 3-8 * NC State 3-8 A L 6-14 * Notre Dame ⁽¹⁾ 3-14 H W 6-1 * Notre Dame ⁽²⁾ 3-14 H L 6-1 * Notre Dame ⁽²⁾ 3-14 H L 6-1 * Notre Dame ⁽²⁾ 3-14 H L 6-1 * Notre Dame ⁽²⁾ 3-15 H L 5-9 Coastal Carolina 3-15 H L 5-9 Coastal Carolina 3-20 A W ⁽¹⁰⁾ 4-0 * Virginia Tech 3-22 A <td< td=""><td>2-21</td><td>N1</td><td>W⁽¹⁴⁾</td><td>5-4</td><td>Maine⁽¹⁾</td></td<>	2-21	N1	W ⁽¹⁴⁾	5-4	Maine ⁽¹⁾
2-27 H W 11-4 South Carolina 2-28 N2 L 1-4 South Carolina 3-2 A W 7-0 South Carolina 3-3 H L 4-5 Winthrop 3-6 A W 6-4 *NC State 3-7 A L 3-8 *NC State 3-8 A L 6-14 *NC State 3-11 N2 L 6-8 Michigan State 3-11 N2 L 6-8 Michigan State 3-14 H W 6-1 *Notre Dame ⁽¹⁾ 3-14 H L 6-11 *Notre Dame ⁽²⁾ 3-15 H L 1-5 *Notre Dame 3-17 A L 5-9 Coastal Carolina 3-20 A W ⁽¹⁰⁾ 4-0 *Virginia Tech 3-21 A W 15-8 *Virginia Tech 3-22 A L ⁽¹²⁾ 3-4 *Virginia Tech 3-22 A L ⁽¹²⁾ 3-4 *Virginia Tech 3-24 A W 19-2 Western Carolina 3-27 H L 2-8 *Wake Forest 3-28 H L 3-7 *Wake Forest 3-29 H W 6-2 *Wake Forest 3-31 H W 5-4 Furman 4-1 H L 4-5 Presbyterian 4-3 H W 5-2 *North Carolina 4-4 H W ⁽¹¹⁾ 5-4 *North Carolina 4-5 H L 7-8 *North Carolina 4-7 H L 2-3 Georgia 4-8 H L ⁽¹⁰⁾ 3-4 Charleston Southern 4-10 A W 15-6 *Boston College 4-11 A L 7-8 *Boston College 4-11 A L 7-8 *Boston College 4-14 H W 14-2 Western Carolina 4-7 H L 2-3 Georgia 4-14 H W 14-2 Western Carolina 4-15 H W 7-5 Gardner-Webb 4-18 H W 8-1 *Duke ⁽²⁾ 4-21 A L 0-7 Georgia Tech 4-25 A L 10-7 Georgia Tech 4-26 A L ⁽¹⁰⁾ 4-5 *Georgia Tech 4-27 A L 2-4 *Georgia Tech 4-28 H L 3-5 *College of Charleston 5-8 H W 13-5 Georgia Tech 4-26 A L ⁽¹⁰⁾ 4-5 *Georgia Tech 5-10 H L 4-7 Georgia Southern 5-10 H L 4-7 Florida State 5-10 N L 4-7 Sriorida State 5-20 N3 L 1-3 *Florida State 5-20 N3 L 3-6 *North Carolina 5-8 N D 3-9 *Popperdine	2-21	N1	W	10-2	Maine ⁽²⁾
2-27 H W 11-4 South Carolina 2-28 N2 L 1-4 South Carolina 3-2 A W 7-0 South Carolina 3-3 H L 4-5 Winthrop 3-6 A W 6-4 *NC State 3-7 A L 3-8 *NC State 3-8 A L 6-14 *NC State 3-11 N2 L 6-8 Michigan State 3-11 N2 L 6-8 Michigan State 3-14 H W 6-1 *Notre Dame ⁽¹⁾ 3-14 H L 6-11 *Notre Dame ⁽²⁾ 3-15 H L 1-5 *Notre Dame 3-17 A L 5-9 Coastal Carolina 3-20 A W ⁽¹⁰⁾ 4-0 *Virginia Tech 3-21 A W 15-8 *Virginia Tech 3-22 A L ⁽¹²⁾ 3-4 *Virginia Tech 3-22 A L ⁽¹²⁾ 3-4 *Virginia Tech 3-24 A W 19-2 Western Carolina 3-27 H L 2-8 *Wake Forest 3-28 H L 3-7 *Wake Forest 3-29 H W 6-2 *Wake Forest 3-31 H W 5-4 Furman 4-1 H L 4-5 Presbyterian 4-3 H W 5-2 *North Carolina 4-4 H W ⁽¹¹⁾ 5-4 *North Carolina 4-5 H L 7-8 *North Carolina 4-7 H L 2-3 Georgia 4-8 H L ⁽¹⁰⁾ 3-4 Charleston Southern 4-10 A W 15-6 *Boston College 4-11 A L 7-8 *Boston College 4-11 A L 7-8 *Boston College 4-14 H W 14-2 Western Carolina 4-7 H L 2-3 Georgia 4-14 H W 14-2 Western Carolina 4-15 H W 7-5 Gardner-Webb 4-18 H W 8-1 *Duke ⁽²⁾ 4-21 A L 0-7 Georgia Tech 4-25 A L 10-7 Georgia Tech 4-26 A L ⁽¹⁰⁾ 4-5 *Georgia Tech 4-27 A L 2-4 *Georgia Tech 4-28 H L 3-5 *College of Charleston 5-8 H W 13-5 Georgia Tech 4-26 A L ⁽¹⁰⁾ 4-5 *Georgia Tech 5-10 H L 4-7 Georgia Southern 5-10 H L 4-7 Florida State 5-10 N L 4-7 Sriorida State 5-20 N3 L 1-3 *Florida State 5-20 N3 L 3-6 *North Carolina 5-8 N D 3-9 *Popperdine	2-25	Н	W	11-5	Wofford
3-2 A W 7-0 South Carolina 3-3 H L 4-5 Winthrop 3-6 A W 6-4 * NC State 3-7 A L 6-8 Michigan State 3-11 N2 L 6-8 Michigan State 3-14 H L 6-11 * Notre Dame(1) 3-15 H L 1-5 * Notre Dame(2) 3-17 A L 1-8 * Virginia Tech 3-22 A L(12) 3-4 * Wake Forest 3-22 A L	2-27	Н	W	11-4	South Carolina
3-3 H L 4-5 Winthrop 3-6 A W 6-4 * NC State 3-7 A L 3-8 * NC State 3-8 A L 6-14 * NC State 3-11 N2 L 6-8 Michigan State 3-14 H W 6-1 * Notre Dame ⁽¹⁾ 3-14 H L 6-11 * Notre Dame ⁽²⁾ 3-15 H L 1-5 * Notre Dame 3-17 A L 5-9 Coastal Carolina 3-20 A W ⁽¹⁰⁾ 4-0 * Virginia Tech 3-21 A W 15-8 * Virginia Tech 3-22 A L ⁽¹²⁾ 3-4 * Virginia Tech 3-24 A W 19-2 Western Carolina 3-27 H L 2-8 * Wake Forest 3-28 H L 3-7 * Wake Forest 3-29 H W 6-2 * Wake Forest 3-29 H W 6-2 * Wake Forest 3-31 H W 5-4 Furman 4-1 H L 4-5 Presbyterian 4-3 H W 5-2 * North Carolina 4-4 H W ⁽¹¹⁾ 5-4 * North Carolina 4-7 H L 2-3 Georgia 4-8 H L ⁽¹⁰⁾ 3-4 Charleston Southern 4-10 A W 15-6 * Boston College 4-11 A L 7-8 * Boston College 4-12 A W 6-3 * Boston College 4-14 H W 14-2 Western Carolina 4-15 H W 7-5 Gardner-Webb 4-18 H W 6-2 * Duke ⁽¹⁾ 4-18 H W 8-1 * Duke ⁽²⁾ 4-21 A L 0-7 Georgia 4-24 A L 2-4 * Georgia Tech 4-25 A W 11-3 * Georgia Tech 4-26 A L ⁽¹⁰⁾ 4-5 * Georgia Tech 4-27 A L 3-5 * Louisville 5-4 H L 5-9 * Louisville 5-3 H L 3-5 * Louisville 5-4 H L 5-9 * Louisville 5-10 H L 4-7 Georgia Southern 5-10 A W 7-0 * Florida State 5-20 N3 L 1-3 * Florida State 5-21 N3 W 7-2 + Louisville 5-22 N3 L 3-6 + North Carolina 5-29 N4 L 4-7 * Speperdine	2-28	N2	L	1-4	South Carolina
3-6	3-2	Α	W	7-0	South Carolina
3-7 A L 3-8 *NC State 3-8 A L 6-14 *NC State 3-11 N2 L 6-8 Michigan State 3-14 H W 6-1 *Notre Dame ⁽¹⁾ 3-14 H L 6-11 *Notre Dame ⁽²⁾ 3-15 H L 1-5 *Notre Dame 3-17 A L 5-9 Coastal Carolina 3-20 A W ⁽¹⁰⁾ 4-0 *Virginia Tech 3-21 A W 15-8 *Virginia Tech 3-22 A L ⁽¹²⁾ 3-4 *Virginia Tech 3-24 A W 19-2 Western Carolina 3-27 H L 2-8 *Wake Forest 3-28 H L 3-7 *Wake Forest 3-29 H W 6-2 *Wake Forest 3-31 H W 5-4 Furman 4-1 H L 4-5 Presbyterian 4-3 H W 5-2 *North Carolina 4-4 H W ⁽¹¹⁾ 5-4 *North Carolina 4-5 H L 7-8 *North Carolina 4-7 H L 2-3 Georgia 4-10 A W 15-6 *Boston College 4-11 A L 7-8 *Boston College 4-11 A L 7-8 *Boston College 4-12 A W 6-2 *Duke ⁽¹⁾ 4-18 H W 6-2 *Duke ⁽¹⁾ 4-18 H W 6-2 *Duke ⁽²⁾ 4-21 A L 0-7 Georgia Tech 4-25 A L 1-3 *Georgia Tech 4-26 A L 1-3 *Georgia Tech 4-27 A L 2-4 *Georgia Tech 4-28 A L 2-4 *Georgia Tech 4-29 A L 2-4 *Georgia Tech 4-20 A L 9-17 Wofford 5-6 H W 6-3 *College of Charleston 5-8 H W 13-5 Georgia Tech 4-26 A L 1-10 *A *Georgia Tech 4-27 A L 9-17 Wofford 5-8 H W 13-5 Georgia Tech 4-28 A L 9-17 Wofford 5-9 H W 5-4 Furman 5-10 H L 4-7 Georgia Southern 5-10 H L 4-7 Florida State 5-20 N3 L 1-3 *Florida State 5-21 N3 W 7-2 *Louisville 5-22 N3 L 3-6 *North Carolina 5-29 N4 L 4-7 \$Arizona State 5-20 N3 L 1-3 *Florida State 5-20 N3 L 1-3 *Florida State		Н	L	4-5	Winthrop
3-7 A L 3-8 *NC State 3-8 A L 6-14 *NC State 3-11 N2 L 6-8 Michigan State 3-14 H W 6-1 *Notre Dame ⁽¹⁾ 3-14 H L 6-11 *Notre Dame ⁽²⁾ 3-15 H L 1-5 *Notre Dame 3-17 A L 5-9 Coastal Carolina 3-20 A W 10-4 0 *Virginia Tech 3-21 A W 15-8 *Virginia Tech 3-22 A L 12 3-4 *Virginia Tech 3-24 A W 19-2 Western Carolina 3-27 H L 2-8 *Wake Forest 3-28 H L 3-7 *Wake Forest 3-29 H W 6-2 *Wake Forest 3-31 H W 5-4 Furman 4-1 H L 4-5 Presbyterian 4-3 H W 5-2 *North Carolina 4-4 H W 111 5-4 *North Carolina 4-5 H L 7-8 *North Carolina 4-7 H L 2-3 Georgia 4-10 A W 15-6 *Boston College 4-11 A L 7-8 *Boston College 4-11 A L 7-8 *Boston College 4-12 A W 6-2 *Duke ⁽¹⁾ 4-18 H W 6-2 *Duke ⁽²⁾ 4-21 A L 0-7 Georgia Tech 4-25 A L 1-3 *Feorgia Tech 4-26 A L 10 4-5 *Georgia Tech 4-27 A L 2-4 *Georgia Tech 4-28 A L 2-4 *Georgia Tech 4-29 A L 2-4 *Georgia Tech 4-20 A L 9-17 Wofford 5-6 H W 6-3 *College of Charleston 5-8 H W 13-5 Georgia Tech 4-26 A L 10 4-7 Georgia Southern 5-10 H L 4-7 Georgia Southern 5-10 H L 4-7 Georgia Southern 5-10 H L 4-7 Georgia Southern 5-14 A W 4-1 *Florida State 5-20 N3 L 1-3 *Florida State 5-21 N3 W 7-2 *Louisville 5-22 N3 L 3-6 *North Carolina 5-29 N4 L 4-7 \$Arizona State 5-20 N3 L 1-3 *Florida State 5-20 N3 L 1-3 *Florida State 5-20 N3 L 3-6 *North Carolina 5-8 *Porthod State 5-20 N3 L 4-7 \$Arizona State 5-20 N4 L 4-7 \$Arizona State	3-6	Α	W	6-4	* NC State
3-11 N2		Α	L	3-8	* NC State
3-11 N2	3-8	Α	L	6-14	* NC State
3-14 H L 1-5 * Notre Dame 20 3-15 H L 1-5 * Notre Dame 3-17 A L 5-9 Coastal Carolina 3-20 A W 100-4-0 * Virginia Tech 3-21 A W 15-8 * Virginia Tech 3-22 A L 120 3-4 * Virginia Tech 3-24 A W 19-2 Western Carolina 3-27 H L 2-8 * Wake Forest 3-28 H L 3-7 * Wake Forest 3-29 H W 6-2 * Wake Forest 3-31 H W 5-4 Furman 4-1 H L 4-5 Presbyterian 4-3 H W 5-2 * North Carolina 4-4 H W 110 5-4 * North Carolina 4-5 H L 2-3 Georgia 4-1 A L 10 A Charleston Southern 4-10 A W 15-6 * Boston College 4-11 A L 7-8 * Boston College 4-11 A L 7-8 * Boston College 4-12 A W 6-2 * Duke 10 A W 14-2 Western Carolina 4-15 H W 14-2 Western Carolina 4-15 H W 14-2 Western Carolina 4-16 H W 14-2 Western Carolina 4-17 H W 14-2 Western Carolina 4-18 H W 14-2 Western Carolina 4-19 A L 0-7 Georgia Tech 4-24 A L 2-4 * Georgia Tech 4-25 A L 10-3 * Georgia Tech 4-26 A L 100 * A S * Georgia Tech 4-26 A L 100 * A S * Georgia Tech 4-26 A L 100 * A S * Georgia Tech 4-26 A L 100 * A S * Georgia Tech 4-26 A L 100 * A S * Georgia Tech 4-26 A L 100 * A S * Georgia Tech 4-26 A L 100 * A S * Georgia Tech 4-26 A L 100 * A S * Georgia Tech 4-26 A L 100 * A S * Georgia Tech 4-26 A L 100 * A S * Georgia Tech 4-26 A L 100 * A S * Georgia Tech 4-26 A L 100 * A S * Georgia Tech 4-26 A L 100 * A S * Georgia Tech 4-26 A L 100 * A S * Georgia Tech 4-27 * Georgia Southern 5-9 H W 5-4 * Georgia Southern 5-9 H W 5-4 * Georgia Southern 5-9 H W 5-4 * Florida State 5-10 A W 7-0 * Florida State 5-20 N3 L 1-3 * Florida State 5-20 N3 L 1-3 * Florida State 5-20 N3 L 1-3 * Florida State 5-20 N3 L 3-6 * North Carolina 5-29 N4 L 4-7 * A Frizona State 5-20 N4 L 4-7 * A Frizona State 5-20 N4 L 4-7 * A Frizona State 5-20 N4 L 4-7 * A Frizona State 5-30 N4 L 8-10 * Pepperdine	3-11	N2	L	6-8	
3-15 H L 1-5 * Notre Dame 3-17 A L 5-9 Coastal Carolina 3-20 A W¹¹¹¹²² * Virginia Tech 3-21 A W¹¹¹²² 3-4 * Virginia Tech 3-24 A W¹¹¹²² 3-4 * Virginia Tech 3-27 H L 2-8 * Wake Forest 3-28 H L 3-7 * Wake Forest 3-29 H W 6-2 * Wake Forest 3-31 H W 5-4 Furman 4-1 H L 4-5 Presbyterian 4-3 H W 5-2 * North Carolina 4-4 H W¹¹¹¹² S-4 * North Carolina 4-5 H L 7-8 * North Carolina 4-7 H L 2-3 Georgia 4-1 A W 15-6 * Boston College 4-11 A L	3-14	Н	W	6-1	* Notre Dame(1)
3-15 H L 1-5 * Notre Dame 3-17 A L 5-9 Coastal Carolina 3-20 A W¹¹¹¹²² * Virginia Tech 3-21 A W¹¹¹²² 3-4 * Virginia Tech 3-24 A W¹¹¹²² 3-4 * Virginia Tech 3-27 H L 2-8 * Wake Forest 3-28 H L 3-7 * Wake Forest 3-29 H W 6-2 * Wake Forest 3-31 H W 5-4 Furman 4-1 H L 4-5 Presbyterian 4-3 H W 5-2 * North Carolina 4-4 H W¹¹¹¹² S-4 * North Carolina 4-5 H L 7-8 * North Carolina 4-7 H L 2-3 Georgia 4-1 A W 15-6 * Boston College 4-11 A L		Н	L	6-11	
3-20 A W ⁽¹⁰⁾ 4-0 *Virginia Tech 3-21 A W 15-8 *Virginia Tech 3-22 A L ⁽¹²⁾ 3-4 *Virginia Tech 3-24 A W 19-2 Western Carolina 3-27 H L 2-8 *Wake Forest 3-28 H L 3-7 *Wake Forest 3-29 H W 6-2 *Wake Forest 3-31 H W 5-4 Furman 4-1 H L 4-5 Presbyterian 4-3 H W 5-2 *North Carolina 4-4 H W ⁽¹¹⁾ 5-4 *North Carolina 4-5 H L 7-8 *North Carolina 4-5 H L 7-8 *North Carolina 4-7 H L 2-3 Georgia 4-8 H L ⁽¹⁰⁾ 3-4 Charleston Southern 4-10 A W 15-6 *Boston College 4-11 A L 7-8 *Boston College 4-11 A L 7-8 *Boston College 4-12 A W 6-3 *Boston College 4-13 H W 7-5 Gardner-Webb 4-18 H W 8-1 *Duke ⁽²⁾ 4-18 H W 8-1 *Duke ⁽²⁾ 4-18 H W 8-1 *Duke ⁽²⁾ 4-21 A L 0-7 Georgia 4-24 A L 2-4 *Georgia Tech 4-25 A W 11-3 *Georgia Tech 4-26 A L ⁽¹⁰⁾ 4-5 *Georgia Tech 4-27 H L 5-9 *Louisville 5-3 H L 3-5 *Louisville 5-4 H L 5-9 *Louisville 5-5 A L 9-17 Wofford 5-6 H W 6-3 College of Charleston 5-8 H W 13-5 Georgia Southern 5-10 H L 4-7 Florida State 5-10 N 4 L 8-10 \$Pepperdine	3-15	Н	L	1-5	
3-20 A W10 4-0 *Virginia Tech 3-21 A W 15-8 *Virginia Tech 3-22 A L123 3-4 *Virginia Tech 3-24 A W 19-2 Western Carolina 3-27 H L 2-8 *Wake Forest 3-28 H L 3-7 *Wake Forest 3-29 H W 6-2 *Wake Forest 3-31 H W 5-4 Furman 4-1 H L 4-5 Presbyterian 4-3 H W 5-2 *North Carolina 4-4 H W111 5-4 *North Carolina 4-5 H L 7-8 *North Carolina 4-5 H L 7-8 *North Carolina 4-7 H L 2-3 Georgia 4-8 H L109 3-4 Charleston Southern 4-10 A W 15-6 *Boston College 4-11 A L 7-8 *Boston College 4-11 A L 7-8 *Boston College 4-12 A W 6-3 *Boston College 4-13 H W 14-2 Western Carolina 4-15 H W 7-5 Gardner-Webb 4-18 H W 8-1 *Duke¹2 4-21 A L 0-7 Georgia 4-24 A L 2-4 *Georgia Tech 4-25 A W 11-3 *Georgia Tech 4-26 A L¹00 4-5 *Georgia Tech 4-27 H L 5-9 *Louisville 5-3 H L 3-5 *Louisville 5-4 H L 5-9 *Louisville 5-5 A L 9-17 Wofford 5-6 H W 6-3 College of Charleston 5-8 H W 13-5 Georgia Southern 5-10 H L 4-7 Florida State 5-10 N 4 L 8-10 \$Pepperdine	3-17	Α	L	5-9	Coastal Carolina
3-22 A L(12) 3-4 *Virginia Tech 3-24 A W 19-2 Western Carolina 3-27 H L 2-8 *Wake Forest 3-28 H W 6-2 *Wake Forest 3-31 H W 5-4 Furman 4-1 H L 4-5 Presbyterian 4-3 H W 5-2 *North Carolina 4-4 H W(11) 5-4 *North Carolina 4-5 H L 7-8 *North Carolina 4-7 H L 2-3 Georgia 4-8 H L(10) 3-4 Charleston Southern 4-10 A W 15-6 *Boston College 4-11 A L 7-8 *Boston College 4-14 H W 14-2 Western Carolina 4-15 H W 7-5 Gardner-Webb 4-18 H W	3-20	Α	W ⁽¹⁰⁾	4-0	
3-24 A W 19-2 Western Carolina 3-27 H L 2-8 *Wake Forest 3-28 H L 3-7 *Wake Forest 3-29 H W 6-2 *Wake Forest 3-31 H W 5-4 Furman 4-1 H L 4-5 Presbyterian 4-3 H W 5-2 *North Carolina 4-4 H W 110 5-4 *North Carolina 4-5 H L 7-8 *North Carolina 4-7 H L 2-3 Georgia 4-8 H L 10 3-4 Charleston Southern 4-10 A W 15-6 *Boston College 4-11 A L 7-8 *Boston College 4-11 A L 7-8 *Boston College 4-12 A W 6-3 *Boston College 4-14 H W 14-2 Western Carolina 4-15 H W 7-5 Gardner-Webb 4-18 H W 8-1 *Duke 10 4-18 H W 8-1 *Duke 10 4-24 A L 2-4 *Georgia Tech 4-25 A W 11-3 *Georgia Tech 4-26 A L 10 7 Georgia 4-24 A L 2-4 *Georgia Tech 4-25 A W 11-3 *Georgia Tech 4-26 A L 10 7 Georgia Tech 4-26 A L 10 7 Georgia Tech 4-27 H L 3-5 *Louisville 5-3 H L 3-5 *Louisville 5-3 H L 3-5 *Louisville 5-4 H L 5-9 *Louisville 5-5 A L 9-17 Wofford 5-6 H W 6-3 College of Charleston 5-8 H W 13-5 Georgia Southern 5-9 H W 5-4 Georgia Southern 5-10 H L 4-7 Georgia Southern 5-12 A2 W 23-15 Furman 5-14 A W 4-1 *Florida State 5-15 A W 7-0 *Florida State 5-16 A W 9-6 *Florida State 5-20 N3 L 1-3 *Florida State 5-21 N3 W 7-2 +Louisville 5-22 N3 L 3-6 +North Carolina 5-29 N4 L 4-7 \$Arizona State 5-29 N4 L 4-7 \$Arizona State 5-20 N3 L 3-6 +North Carolina 5-29 N4 L 4-7 \$Arizona State 5-30 N4 L 8-70 \$Pepperdine	3-21	Α	W	15-8	* Virginia Tech
3-24 A W 19-2 Western Carolina 3-27 H L 2-8 *Wake Forest 3-28 H L 3-7 *Wake Forest 3-29 H W 6-2 *Wake Forest 3-31 H W 5-4 Furman 4-1 H L 4-5 Presbyterian 4-3 H W 5-2 *North Carolina 4-5 H L 7-8 *North Carolina 4-5 H L 2-3 Georgia 4-8 H L ⁽¹⁰⁾ 3-4 Charleston Southern 4-10 A W 15-6 *Boston College 4-11 A L 7-8 *Boston College 4-11 A L 7-8 *Boston College 4-12 A W 6-3 *Boston College 4-14 H W 14-2 Western Carolina 4-15 H W 7-5 Gardner-Webb 4-15 H W 7-5 Gardner-Webb 4-18 H W 8-1 *Duke ⁽²⁾ 4-21 A L 0-7 Georgia 4-24 A L 2-4 *Georgia Tech 4-25 A W 11-3 *Georgia Tech 4-26 A L ⁽¹⁰⁾ 4-5 *Georgia Tech 4-26 A L ⁽¹⁰⁾ 4-5 *Georgia Tech 4-27 A L 3-5 *Louisville 5-3 H L 3-5 *Louisville 5-4 H L 5-9 *Louisville 5-5 A L 9-17 Wofford 5-6 H W 6-3 College of Charleston 5-8 H W 13-5 Georgia Southern 5-9 H W 5-4 Georgia Southern 5-10 H L 4-7 Georgia Southern 5-12 A2 W 23-15 Furman 5-14 A W 4-1 *Florida State 5-15 A W 7-0 *Florida State 5-20 N3 L 1-3 *Florida State 5-21 N3 W 7-2 +Louisville 5-22 N3 L 3-6 + North Carolina 5-29 N4 L 4-7 \$ Arizona State 5-29 N4 L 4-7 \$ Arizona State 5-20 N3 L 1-3 *Pepperdine	3-22	Α	L ⁽¹²⁾	3-4	* Virginia Tech
3-27 H L 2-8 *Wake Forest 3-28 H L 3-7 *Wake Forest 3-29 H W 6-2 *Wake Forest 3-29 H W 6-2 *Wake Forest 3-31 H W 5-4 Furman 4-1 H L 4-5 Presbyterian 4-3 H W 5-2 *North Carolina 4-5 H L 7-8 *North Carolina 4-5 H L 7-8 *Soston College 4-7 H L 2-3 Georgia 4-10 A W 15-6 *Boston College 4-11 A L 7-8 *Boston College 4-12 A W 6-3 *Boston College 4-14 H W 14-2 Western Carolina 4-15 H W 7-5 Gardner-Webb 4-18 H W 8-1 </td <td></td> <td></td> <td>W</td> <td></td> <td></td>			W		
3-28 H L 3-7 *Wake Forest 3-29 H W 6-2 *Wake Forest 3-31 H W 5-4 Furman 4-1 H L 4-5 Presbyterian 4-3 H W 5-2 *North Carolina 4-4 H W(11) 5-4 *North Carolina 4-7 H L 2-3 Georgia 4-8 H L(109) 3-4 Charleston Southern 4-10 A W 15-6 *Boston College 4-11 A L 7-8 *Boston College 4-12 A W 6-3 *Boston College 4-14 H W 14-2 Western Carolina 4-15 H W 6-2 *Duke'19 4-18 H W 8-1 *Duke'29 4-21 A L 0-7 Georgia Tech 4-24 A L		Н	L		
3-29 H W 6-2 * Wake Forest 3-31 H W 5-4 Furman 4-1 H L 4-5 Fresbyterian 4-3 H W 5-2 * North Carolina 4-4 H W(11) 5-4 * North Carolina 4-7 H L 2-3 & Gorgia 4-8 H L(10) 3-4 Charleston Southern 4-10 A W 15-6 * Boston College 4-11 A L 7-8 * Boston College 4-11 A L 7-8 * Boston College 4-14 H W 14-2 Western Carolina 4-15 H W 6-2 * Duke(1) 4-18 H W 8-1 * Duke(2) 4-21 A L 0-7 Georgia 4-24 A L 2-4 * Georgia Tech 4-25 A W	3-28	н	L	3-7	* Wake Forest
3-31 H W 5-4 Furman 4-1 H L 4-5 Presbyterian 4-3 H W 5-2 * North Carolina 4-4 H W 1115 5-4 * North Carolina 4-5 H L 7-8 * North Carolina 4-7 H L 2-3 Georgia 4-8 H L 110 3-4 Charleston Southern 4-10 A W 15-6 * Boston College 4-11 A L 7-8 * Boston College 4-12 A W 6-3 * Boston College 4-14 H W 14-2 Western Carolina 4-15 H W 7-5 Gardner-Webb 4-18 H W 8-1 * Duke 12 4-21 A L 0-7 Georgia 4-24 A L 2-4 * Georgia Tech 4-25 A W 11-3 * Georgia Tech 4-26 A L 110 4-5 * Georgia Tech 4-26 A L 100 + 5 * Georgia Tech 5-2 H W 9-1 * Louisville 5-3 H L 3-5 * Louisville 5-4 H L 5-9 * Louisville 5-5 A L 9-17 Wofford 5-6 H W 6-3 College of Charleston 5-8 H W 13-5 Georgia Southern 5-9 H W 5-4 Georgia Southern 5-10 H L 4-7 Georgia Southern 5-12 A2 W 23-15 Furman 5-14 A W 4-1 * Florida State 5-15 A W 7-0 * Florida State 5-20 N3 L 1-3 + Florida State 5-21 N3 W 7-2 + Louisville 5-22 N3 L 3-6 + North Carolina 5-29 N4 L 4-7 \$ Arizona State 5-29 N4 L 4-7 \$ Arizona State 5-29 N4 L 4-7 \$ Peperdine					
4-1 H L 4-5 Presbyterian 4-3 H W 5-2 * North Carolina 4-4 H W(11) 5-4 * North Carolina 4-5 H L 2-3 Georgia 4-7 H L 2-3 Georgia 4-10 A W 15-6 * Boston College 4-11 A L 7-8 * Boston College 4-12 A W 6-3 * Boston College 4-14 H W 14-2 Western Carolina 4-15 H W 6-2 * Duke(1) 4-18 H W 6-2 * Duke(1) 4-18 H W 8-1 * Duke(2) 4-21 A L			W		
4-3 H W 5-2 * North Carolina 4-4 H W(11) 5-4 * North Carolina 4-5 H L 7-8 * North Carolina 4-7 H L 2-3 Georgia 4-8 H L(10) 3-4 Charleston Southern 4-10 A W 15-6 * Boston College 4-11 A L 7-8 * Boston College 4-12 A W 6-3 * Boston College 4-14 H W 4-2 Western Carolina 4-15 H W 7-5 Gardner-Webb 4-18 H W 6-2 * Duke(1) 4-18 H W 8-1 * Duke(2) 4-21 A L 0-7 Georgia 4-21 A L 0-7 Georgia 4-24 A L 2-4 * Georgia Tech 4-25 A W					
4-4 H W(11) 5-4 * North Carolina 4-5 H L 7-8 * North Carolina 4-7 H L 2-3 Georgia 4-8 H L ⁽¹⁰⁾ 3-4 Charleston Southern 4-10 A W 15-6 * Boston College 4-11 A L 7-8 * Boston College 4-12 A W 6-3 * Boston College 4-14 H W 14-2 Western Carolina 4-15 H W 7-5 Gardner-Webb 4-18 H W 6-2 * Duke ⁽¹⁾ 4-18 H W 8-1 * Duke ⁽²⁾ 4-21 A L 0-7 Georgia 4-24 A L 2-4 * Georgia Tech 4-25 A W 11-3 * Georgia Tech 5-2 H W 9-1 * Louisville 5-3 H L<					
4-5 H L 7-8 *North Carolina 4-7 H L 2-3 Georgia 4-8 H L ⁽¹⁰⁾ 3-4 Charleston Southern 4-10 A W 15-6 * Boston College 4-11 A L 7-8 * Boston College 4-12 A W 6-3 * Boston College 4-14 H W 14-2 Western Carolina 4-15 H W 7-5 Gardner-Webb 4-18 H W 8-1 * Duke ⁽²⁾ 4-21 A L 0-7 Georgia Tech 4-24 A L 2-4 * Georgia Tech 4-25 A W 9-1 * Louisville 5-3 H L					
4-7 H L 2-3 Georgia 4-8 H L ⁽¹⁰⁾ 3-4 Charleston Southern 4-10 A W 15-6 * Boston College 4-11 A W 6-3 * Boston College 4-12 A W 6-3 * Boston College 4-14 H W 14-2 Western Carolina 4-15 H W 7-5 Gardner-Webb 4-18 H W 8-1 * Duke ⁽¹⁾ 4-18 H W 8-1 * Duke ⁽²⁾ 4-21 A L 0-7 Georgia 4-21 A L 0-7 Georgia 4-25 A W 11-3 * Georgia Tech 4-25 A U 1-4 * S * Georgia Tech 4-26 A L 3-5 * Louisville 5-3 H L 3-5 * Louisville 5-4 H L					
4-8 H L¹¹¹¹³ 3-4 Charleston Southern 4-10 A W 15-6 * Boston College 4-11 A L 7-8 * Boston College 4-12 A W 6-3 * Boston College 4-14 H W 14-2 Western Carolina 4-15 H W 7-5 Gardner-Webb 4-18 H W 6-2 * Duke¹¹¹ 4-18 H W 8-1 * Duke¹¹² 4-21 A L 2-4 * Georgia Tech 4-24 A L 2-4 * Georgia Tech 4-25 A W 11-3 * Georgia Tech 4-25 A W 11-3 * Georgia Tech 5-2 H W 9-1 * Louisville 5-3 H L 5-9 * Louisville 5-4 H L 5-9 * Louisville 5-5 A L<					
4-10					
4-11 A L 7-8 * Boston College 4-12 A W 6-3 * Boston College 4-14 H W 14-2 Western Carolina 4-15 H W 6-2 * Duke(1) 4-18 H W 8-1 * Duke(2) 4-21 A L 0-7 Georgia 4-24 A L 2-4 * Georgia Tech 4-25 A W 11-3 * Georgia Tech 4-26 A L(10) 4-5 * Georgia Tech 5-2 H W 9-1 * Louisville 5-3 H L 3-5 * Louisville 5-4 H L 5-9 * Louisville 5-5 A L 9-17 Wofford 5-8 H W 13-5 Georgia Southern 5-9 H W 5-4 Georgia Southern 5-9 H W 2-					
4-12 A W 6-3 * Boston College 4-14 H W 14-2 Western Carolina 4-15 H W 7-5 Gardner-Webb 4-18 H W 8-1 * Duke ⁽²⁾ 4-21 A L 0-7 Georgia 4-21 A L 0-7 Georgia Tech 4-25 A W 11-3 * Georgia Tech 4-26 A L' ⁽¹⁰⁾ 4-5 * Georgia Tech 5-2 H W 9-1 * Louisville 5-3 H L 3-5 * Louisville 5-4 H L 5-9 * Louisville 5-5 A L 9-17 Wofford 5-8 H W 1-3 Georgia Southern 5-9 H W 5-3 Georgia Southern 5-10 H L 4-7 Georgia Southern 5-12 A2 W					
4-14 H W 14-2 Western Carolina 4-15 H W 7-5 Gardner-Webb 4-18 H W 6-2 *Duke ⁽¹⁾ 4-18 H W 8-1 *Duke ⁽²⁾ 4-21 A L 0-7 Georgia 4-24 A L 2-4 *Georgia Tech 4-26 A L ⁽¹⁰⁾ 4-5 *Georgia Tech 5-2 H W 9-1 *Louisville 5-3 H L 3-5 *Louisville 5-4 H L 5-9 *Louisville 5-5 A L 9-17 Wofford 5-6 H W 6-3 College of Charleston 5-8 H W 13-5 Georgia Southern 5-9 H W 5-4 Georgia Southern 5-10 H L 4-7 Florida State 5-10 H L 4-7<					
4-15 H W 7-5 Gardner-Webb 4-18 H W 6-2 * Duke(1) 4-18 H W 8-1 * Duke(2) 4-21 A L 0-7 Georgia 4-24 A L 2-4 * Georgia Tech 4-25 A W 11-3 * Georgia Tech 4-26 A L(10) 4-5 * Georgia Tech 5-2 H W 9-1 * Louisville 5-3 H L 3-5 * Louisville 5-4 H L 5-9 * Louisville 5-5 A L 9-17 Wofford 5-6 H W 6-3 College of Charleston 5-8 H W 13-5 Georgia Southern 5-9 H W 5-4 Georgia Southern 5-10 H L 4-7 Florida State 5-10 H L 4-7 </td <td></td> <td></td> <td></td> <td></td> <td></td>					
4-18 H W 6-2 * Duke ⁽¹⁾ 4-18 H W 8-1 * Duke ⁽²⁾ 4-21 A L 0-7 Georgia 4-24 A L 2-4 * Georgia Tech 4-26 A L ⁽¹⁰⁾ 4-5 * Georgia Tech 5-2 H W 9-1 * Louisville 5-3 H L 3-5 * Louisville 5-5 A L 9-17 Wofford 5-6 H W 6-3 College of Charleston 5-8 H W 13-5 Georgia Southern 5-9 H W 5-4 Georgia Southern 5-9 H W 5-4 Georgia Southern 5-9 H W 23-15 Furman 5-10 H L 4-7 Georgia Southern 5-10 H L 4-7 Florida State 5-15 A W <td< td=""><td></td><td></td><td></td><td></td><td></td></td<>					
4-18 H W 8-1 * Duke(²) 4-21 A L 0-7 Georgia 4-24 A L 2-4 * Georgia Tech 4-25 A W 11-3 * Georgia Tech 5-2 H W 9-1 * Louisville 5-3 H L 3-5 * Louisville 5-4 H L 5-9 * Louisville 5-5 A L 9-17 Wofford 5-6 H W 6-3 College of Charleston 5-8 H W 13-5 Georgia Southern 5-9 H W 5-3 Georgia Southern 5-10 H L 4-7 Georgia Southern 5-12 A2 W 23-15 Furman 5-14 A W 4-1 * Florida State 5-15 A W 7-0 * Florida State 5-15 A W 7					
4-21 A L 0-7 Georgia 4-24 A L 2-4 * Georgia Tech 4-25 A L 11-3 * Georgia Tech 4-26 A L 100 4-5 * Georgia Tech 5-2 H W 9-1 * Louisville 5-3 H L 3-5 * Louisville 5-4 H L 5-9 * Louisville 5-6 H W 6-3 College of Charleston 5-8 H W 13-5 Georgia Southern 5-9 H W 5-4 Georgia Southern 5-10 H L 4-7 Georgia Southern 5-12 A2 W 23-15 Furman 5-14 A W 4-1 * Florida State 5-15 A W 7-0 * Florida State 5-16 A W 9-6 * Florida State 5-20 N3 <td></td> <td>н</td> <td>W</td> <td></td> <td></td>		н	W		
4-24 A L 2-4 * Georgia Tech 4-25 A W 11-3 * Georgia Tech 4-26 A L ⁽¹⁰⁾ 4-5 * Georgia Tech 5-2 H W 9-1 * Louisville 5-3 H L 3-5 * Louisville 5-5 A L 9-17 Wofford 5-6 H W 6-3 College of Charleston 5-8 H W 13-5 Georgia Southern 5-9 H W 5-4 Georgia Southern 5-10 H L 4-7 Georgia Southern 5-12 A2 W 23-15 Furman 5-14 A W 4-1 * Florida State 5-15 A W 7-0 * Florida State 5-16 A W 9-6 * Florida State 5-12 N3 L 1-3 + Florida State 5-20 N3					
4-25 A W 11-3 * Georgia Tech 4-26 A L ⁽¹⁰⁾ 4-5 * Georgia Tech 5-2 H W 9-1 * Louisville 5-3 H L 3-5 * Louisville 5-5 A L 9-17 Wofford 5-6 H W 6-3 College of Charleston 5-8 H W 13-5 Georgia Southern 5-9 H W 5-4 Georgia Southern 5-9 H W 5-4 Georgia Southern 5-9 H W 23-15 Furman 5-10 H L 4-7 Florida State 5-12 A2 W 23-15 Furman 5-14 A W 4-1 * Florida State 5-15 A W 7-0 * Florida State 5-16 A W 9-6 * Florida State 5-20 N3 L					
4-26 A L(10) 4-5 * Georgia Tech 5-2 H W 9-1 * Louisville 5-3 H L 3-5 * Louisville 5-4 H L 9-17 Wofford 5-5 A L 9-17 Wofford 5-8 H W 13-5 Georgia Southern 5-9 H W 5-4 Georgia Southern 5-9 H L 4-7 Georgia Southern 5-10 H L 4-7 Georgia Southern 5-12 A2 W 23-15 Furman 5-14 A W 4-1 * Florida State 5-15 A W 7-0 * Florida State 5-16 A W 7-0 * Florida State 5-20 N3 L 1-3 + Florida State 5-21 N3 W 7-2 + Louisville 5-29 N4 L					
5-2 H W 9-1 *Louisville 5-3 H L 3-5 *Louisville 5-4 H L 5-9 *Louisville 5-5 A L 9-17 Wofford 5-6 H W 6-3 College of Charleston 5-8 H W 13-5 Georgia Southern 5-9 H W 5-4 Georgia Southern 5-10 H L 4-7 Georgia Southern 5-12 A2 W 23-15 Furman 5-14 A W 2-1 *Florida State 5-15 A W 7-0 *Florida State 5-16 A W 9-6 *Florida State 5-20 N3 L 1-3 +Florida State 5-21 N3 W 7-2 + Louisville 5-22 N4 L 4-7 \$Arizona State 5-29 N4 L					
5-3 H L 3-5 * Louisville 5-4 H L 5-9 * Louisville 5-5 A L 9-17 Wofford 5-6 H W 6-3 College of Charleston 5-8 H W 13-5 Georgia Southern 5-9 H W 5-4 Georgia Southern 5-10 H L 4-7 Georgia Southern 5-12 A2 W 23-15 Furman 5-14 A W 4-1 * Florida State 5-15 A W 7-0 * Florida State 5-16 A W 9-6 * Florida State 5-20 N3 L 1-3 + Florida State 5-21 N3 W 7-2 + Louisville 5-29 N4 L 4-7 \$ Arizona State 5-20 N4 L 4-7 \$ Prizona State 5-30 N4					
5-4 H L 5-9 *Louisville 5-5 A L 9-17 Wofford 5-6 H W 6-3 College of Charleston 5-8 H W 13-5 Georgia Southern 5-9 H W 5-4 Georgia Southern 5-10 H L 4-7 Georgia Southern 5-12 A2 W 23-15 Furman 5-14 A W 4-1 *Florida State 5-15 A W 7-0 *Florida State 5-16 A W 9-6 *Florida State 5-20 N3 L 1-3 +Florida State 5-21 N3 W 7-2 +Louisville 5-22 N4 L 3-6 +North Carolina 5-29 N4 L 4-7 \$Arizona State 5-30 N4 L 8-10 \$Pepperdine					
5-5 A L 9-17 Wofford 5-6 H W 6-3 College of Charleston 5-8 H W 13-5 Georgia Southern 5-9 H W 5-4 Georgia Southern 5-10 H L 4-7 Georgia Southern 5-12 A2 W 23-15 Furman 5-14 A W 4-1 * Florida State 5-15 A W 7-0 * Florida State 5-16 A W 9-6 * Florida State 5-20 N3 L 1-3 + Florida State 5-21 N3 W 7-2 + Louisville 5-29 N4 L 4-7 \$ Arizona State 5-29 N4 L 4-7 \$ Pepperdine					
5-6 H W 6-3 College of Charleston 5-8 H W 13-5 Georgia Southern 5-9 H W 5-4 Georgia Southern 5-10 H L 4-7 Georgia Southern 5-12 A2 W 23-15 Furman 5-14 A W 4-1 *Florida State 5-15 A W 7-0 *Florida State 5-16 A W 9-6 *Florida State 5-20 N3 L 1-3 +Florida State 5-21 N3 W 7-2 +Louisville 5-22 N3 L 3-6 +North Carolina 5-29 N4 L 4-7 \$Arizona State 5-30 N4 L 8-10 \$Pepperdine					
5-8 H W 13-5 Georgia Southern 5-9 H W 5-4 Georgia Southern 5-10 H L 4-7 Georgia Southern 5-12 A2 W 23-15 Furman 5-14 A W 4-1 *Florida State 5-15 A W 7-0 *Florida State 5-16 A W 9-6 *Florida State 5-20 N3 L 1-3 +Florida State 5-21 N3 W 7-2 + Louisville 5-22 N3 L 3-6 + North Carolina 5-29 N4 L 4-7 \$Arizona State 5-30 N4 L 8-10 \$Pepperdine			w		
5-9 H W 5-4 Georgia Southern 5-10 H L 4-7 Georgia Southern 5-12 A2 W 23-15 Furman 5-14 A W 4-1 * Florida State 5-15 A W 9-6 * Florida State 5-16 A W 9-6 * Florida State 5-20 N3 L 1-3 + Florida State 5-21 N3 W 7-2 + Louisville 5-22 N3 L 3-6 + North Carolina 5-29 N4 L 4-7 * \$Arizona State 5-30 N4 L 8-10 * \$Pepperdine					
5-10 H L 4-7 Georgia Southern 5-12 A2 W 23-15 Furman 5-14 A W 4-1 * Florida State 5-15 A W 9-6 * Florida State 5-16 A W 9-6 * Florida State 5-20 N3 L 1-3 + Florida State 5-21 N3 W 7-2 + Louisville 5-22 N3 L 3-6 + North Carolina 5-29 N4 L 4-7 \$ Arizona State 5-30 N4 L 8-10 \$ Pepperdine					
5-12 A2 W 23-15 Furman 5-14 A W 4-1 * Florida State 5-15 A W 7-0 * Florida State 5-16 A W 9-6 * Florida State 5-20 N3 L 1-3 + Florida State 5-21 N3 W 7-2 + Louisville 5-22 N3 L 3-6 + North Carolina 5-29 N4 L 4-7 \$ Arizona State 5-30 N4 L 8-10 \$ Pepperdine					-
5-14 A W 4-1 *Florida State 5-15 A W 7-0 *Florida State 5-16 A W 9-6 *Florida State 5-20 N3 L 1-3 +Florida State 5-21 N3 W 7-2 +Louisville 5-22 N3 L 3-6 +North Carolina 5-29 N4 L 4-7 \$Arizona State 5-30 N4 L 8-10 \$Pepperdine					
5-15 A W 7-0 *Florida State 5-16 A W 9-6 *Florida State 5-20 N3 L 1-3 +Florida State 5-21 N3 W 7-2 +Louisville 5-22 N3 L 3-6 +North Carolina 5-29 N4 L 4-7 \$Arizona State 5-30 N4 L 8-10 \$Pepperdine					
5-16 A W 9-6 *Florida State 5-20 N3 L 1-3 +Florida State 5-21 N3 W 7-2 + Louisville 5-22 N3 L 3-6 + North Carolina 5-29 N4 L 4-7 \$Arizona State 5-30 N4 L 8-10 \$Pepperdine					
5-20 N3 L 1-3 + Florida State 5-21 N3 W 7-2 + Louisville 5-22 N3 L 3-6 + North Carolina 5-29 N4 L 4-7 \$Arizona State 5-30 N4 L 8-10 \$Pepperdine					
5-21 N3 W 7-2 + Louisville 5-22 N3 L 3-6 + North Carolina 5-29 N4 L 4-7 \$Arizona State 5-30 N4 L 8-10 \$Pepperdine					
5-22 N3 L 3-6 + North Carolina 5-29 N4 L 4-7 \$ Arizona State 5-30 N4 L 8-10 \$ Pepperdine					
5-29 N4 L 4-7 \$ Arizona State 5-30 N4 L 8-10 \$ Pepperdine					
5-30 N4 L 8-10 \$ Pepperdine					
					Tournament: \$ - NCAA

* - ACC game; + - ACC Tournament; \$ - NCAA Regional; N1 - Augusta, Ga.; N2,A2 - Greenville, S.C. (Fluor Field); N3 - Durham, N.C.; N4 - Fullerton, Calif.

2016 (44-20 OVERALL; 16-14 ACC, 4TH (ATLANTIC))

ACC Champion

Ranked No. 15 by USA Today Head Coach - Monte Lee (1st Season) Date Site W-L Score Opponent

Date	Site		Score	Opponent
2-19	Н	L	3-4	Maine
2-20	Н	W	9-4	Maine
2-21	Н	W	19-2	Maine
2-26	Н	W	6-1	James Madison
2-27	Н	W	10-1	James Madison
2-28	Н	W	11-2	James Madison
3-1	Н	W	7-0	Wofford
3-4	Α	L	1-8	South Carolina
3-5	N1	W	5-0	South Carolina
3-6	Н	W	4-1	South Carolina
3-9	Н	W	4-3	Winthrop
3-11	Α	L	4-6	* Wake Forest
3-12	Α	W	6-5	* Wake Forest
3-13	Α	W	13-8	* Wake Forest
3-15	Α	W	12-1	The Citadel
3-16	Α	W	5-4	The Citadel
3-18	Н	W	6-2	* Boston College
3-19	Н	W	6-1	* Boston College
3-20	Н	W ⁽¹⁰⁾	3-2	* Boston College
3-22	Н	W	8-4	Presbyterian
3-25	Α	L	8-9	* Miami (Fla.)
3-26	Α	L(11)	4-5	* Miami (Fla.)
3-27	Α	L	5-10	* Miami (Fla.)
3-29	A1	W	9-7	Furman
3-30	A	W	10-8	Western Carolina
4-1	H	W	14-6	* Pittsburgh
4-2	Н.	Ë	5-15	* Pittsburgh
4-3	H	W	4-3	* Pittsburgh
4-5	A	W	11-6	Georgia
4-8	A	L	3-5	* Duke
4-8	A	W	3-3	* Duke
4-10	A	L	1-2	* Duke
4-10	- A	W ⁽¹⁰⁾		
			7-6	Western Carolina
4-15	A	L	2-15	* Louisville
4-16 4-17	A A	L L	2-7	* Louisville
4-17	H	W	8-9 12-0	* Louisville
4-19		W ⁽¹⁰⁾	8-7	Georgia * Georgia Tech
4-23	Н.	Ľ.	1-16	* Georgia Tech
4-23	Н	i	5-7	* Georgia Tech
4-24		W	10-3	* Florida State
5-1	Н	L	2-11	* Florida State
5-1				* Florida State
	<u>H</u>	W W ⁽¹¹⁾	7-3	Furman
5-4	Н.	W	7-6	
5-6	н		10 -	
5-7			10-5	* NC State
	Н	L	9-20	* NC State * NC State
5-8	Н	L W	9-20 2-1	* NC State * NC State * NC State
5-10	H	W W	9-20 2-1 13-4	* NC State * NC State * NC State College of Charleston
5-10 5-11	H H H	W W L	9-20 2-1 13-4 4-11	* NC State * NC State * NC State * NC State College of Charleston College of Charleston
5-10 5-11 5-13	H H H	W W L	9-20 2-1 13-4 4-11 12-1	* NC State * NC State * NC State * NC State College of Charleston College of Charleston Georgia Southern
5-10 5-11 5-13 5-14	H H A A	W W L W	9-20 2-1 13-4 4-11 12-1 6-7	* NC State * NC State * NC State College of Charleston College of Charleston Georgia Southern Georgia Southern
5-10 5-11 5-13 5-14 5-15	H H A A	W W L W L	9-20 2-1 13-4 4-11 12-1 6-7 17-4	* NC State * NC State * NC State College of Charleston Georgia Southern Georgia Southern Georgia Southern
5-10 5-11 5-13 5-14 5-15 5-17	H H A A A	W W L W L W	9-20 2-1 13-4 4-11 12-1 6-7 17-4 3-2	* NC State * NC State * NC State * NC State College of Charleston Georgia Southern Georgia Southern Georgia Southern Charleston Southern
5-10 5-11 5-13 5-14 5-15 5-17 5-19	H H A A A H	L W L W L W W W W W	9-20 2-1 13-4 4-11 12-1 6-7 17-4 3-2	* NC State * NC State * NC State College of Charleston College of Charleston Georgia Southern Georgia Southern Georgia Southern Charleston Southern * Notre Dame
5-10 5-11 5-13 5-14 5-15 5-17 5-19 5-20	H H A A A	L W L W L W W W W W	9-20 2-1 13-4 4-11 12-1 6-7 17-4 3-2 2-1 11-1	*NC State * NC State * NC State * NC State College of Charleston College of Charleston Georgia Southern Georgia Southern Georgia Southern Charleston Southern * Notre Dame * Notre Dame
5-10 5-11 5-13 5-14 5-15 5-17 5-19 5-20 5-21	H H A A A H A	L W L W L W W W W W	9-20 2-1 13-4 4-11 12-1 6-7 17-4 3-2 2-1 11-1 6-2	* NC State * NC State * NC State * NC State College of Charleston Georgia Southern Georgia Southern Georgia Southern Charleston Southern * Notre Dame * Notre Dame * Notre Dame
5-10 5-11 5-13 5-14 5-15 5-17 5-19 5-20 5-21 5-26	H H A A A H A A A N2	L W L W L W W W W W	9-20 2-1 13-4 4-11 12-1 6-7 17-4 3-2 2-1 11-1 6-2 5-4	* NC State * NC State * NC State * NC State College of Charleston Georgia Southern Georgia Southern Georgia Southern Charleston Southern * Notre Dame * Notre Dame * Notre Dame + Virginia
5-10 5-11 5-13 5-14 5-15 5-17 5-19 5-20 5-21 5-26 5-27	H H A A A H A A A N2 N2	L W L W L W W W W W	9-20 2-1 13-4 4-11 12-1 6-7 17-4 3-2 2-1 11-1 6-2 5-4 5-3	* NC State * NC State * NC State * NC State College of Charleston Georgia Southern Georgia Southern Georgia Southern * Notre Dame * Notre Dame * Notre Dame * Notre Dame + Virginia + Louisville
5-10 5-11 5-13 5-14 5-15 5-17 5-19 5-20 5-21 5-26 5-27 5-28	H H A A A H A A A N2 N2	L W L W L W W W W W	9-20 2-1 13-4 4-11 12-1 6-7 17-4 3-2 2-1 11-1 6-2 5-4 5-3 5-4	* NC State * NC State * NC State College of Charleston College of Charleston Georgia Southern Georgia Southern Georgia Southern Charleston Southern * Notre Dame * Notre Dame * Notre Dame + Virginia + Louisville + Wake Forest
5-10 5-11 5-13 5-14 5-15 5-17 5-19 5-20 5-21 5-26 5-27	H H A A A H A A A N2 N2	L W L W L W W W W W	9-20 2-1 13-4 4-11 12-1 6-7 17-4 3-2 2-1 11-1 6-2 5-4 5-3 5-4 8-13	* NC State * NC State * NC State * NC State College of Charleston Georgia Southern Georgia Southern Georgia Southern * Notre Dame * Notre Dame * Notre Dame * Notre Dame + Virginia + Louisville
5-10 5-11 5-13 5-14 5-15 5-17 5-19 5-20 5-21 5-26 5-27 5-28 5-29 6-3	H H A A A H A A A N2 N2	L W L W L W W W W W	9-20 2-1 13-4 4-11 12-1 6-7 17-4 3-2 2-1 11-1 6-2 5-4 5-3 5-4 8-13 24-10	* NC State * NC State * NC State * NC State College of Charleston Georgia Southern Georgia Southern Georgia Southern Charleston Southern * Notre Dame * Notre Dame * Notre Dame + Virginia + Louisville + Wake Forest + Florida State \$ Western Carolina
5-10 5-11 5-13 5-14 5-15 5-17 5-19 5-20 5-21 5-26 5-27 5-28 5-29	H H A A A A A A N2 N2 N2 N2	L W L W L W W W W M M Z L L M M M Z L M M M M M M M M M	9-20 2-1 13-4 4-11 12-1 6-7 17-4 3-2 2-1 11-1 6-2 5-4 5-3 5-4 18-13 24-10 2-12	*NC State * NC State * NC State * NC State College of Charleston College of Charleston Georgia Southern Georgia Southern Charleston Southern * Notre Dame * Notre Dame * Notre Dame + Virginia + Louisville + Wake Forest + Florida State
5-10 5-11 5-13 5-14 5-15 5-17 5-19 5-20 5-21 5-26 5-27 5-28 5-29 6-3 6-4 6-5	H H A A A A A A N2 N2 N2 N2 N2	L W L W L W W W W M M W M M M	9-20 2-1 13-4 4-11 12-1 6-7 17-4 3-2 2-1 11-1 6-2 5-4 5-3 5-4 8-13 24-10	* NC State * NC State * NC State * NC State College of Charleston Georgia Southern Georgia Southern Georgia Southern Charleston Southern * Notre Dame * Notre Dame * Notre Dame + Virginia + Louisville + Wake Forest + Florida State \$ Western Carolina
5-10 5-11 5-13 5-14 5-15 5-17 5-19 5-20 5-21 5-26 5-27 5-28 5-29 6-3 6-4 6-5 6-5	H H A A A A H A A X N 2 N 2 N 1 N 1 N 1 N 1 N 1 N 1 N 1 N 1	L W L W W W W W W W	9-20 2-1 13-4 4-11 12-1 6-7 17-4 3-2 2-1 11-1 6-2 5-4 8-13 24-10 2-12 15-3 2-9	* NC State * NC State * NC State * NC State College of Charleston College of Charleston Georgia Southern Georgia Southern Georgia Southern * Notre Dame * Notre Dame * Notre Dame + Virginia + Louisville + Wake Forest + Florida State \$ Western Carolina \$ Oklahoma State \$ Western Carolina \$ Oklahoma State
5-10 5-11 5-13 5-14 5-15 5-17 5-19 5-20 5-21 5-26 5-27 5-28 5-29 6-3 6-4 6-5 6-5	H H A A A A H A A X P N 2 N 2 N 1 N 1 N 1 H H H H	L W L W W W W W W W	9-20 2-1 13-4 4-11 12-1 6-7 17-4 3-2 2-1 11-1 6-2 5-4 8-13 24-10 2-12 15-3 2-9	* NC State * NC State * NC State College of Charleston College of Charleston Georgia Southern Georgia Southern Georgia Southern * Notre Dame Notre Dame Notre Dame Virginia + Louisville + Wake Forest + Florida State \$ Western Carolina \$ Oklahoma State \$ Western Carolina
5-10 5-13 5-14 5-15 5-17 5-19 5-20 5-21 5-26 5-27 5-28 5-29 6-3 6-4 6-5 6-5 * - A(H H A A A A M N2 N2 N2 H H H H CCC ga	L W L W L W W W W W W W W W W L L W	9-20 2-1 13-4 4-11 12-1 6-7 17-4 3-2 2-1 11-1 6-2 5-4 5-3 5-4 18-13 24-10 2-12 15-3 2-9 - ACC	* NC State * NC State * NC State * NC State College of Charleston College of Charleston Georgia Southern Georgia Southern Georgia Southern * Notre Dame * Notre Dame * Notre Dame + Virginia + Louisville + Wake Forest + Florida State \$ Western Carolina \$ Oklahoma State \$ Western Carolina \$ Oklahoma State

A N2 - Durham, N.C.

2017 (42-21 OVERALL; 17-13 ACC, 3rd (ATLANTIC))

Ranked No. 22 by USA Today

Н	ead	Coach -	Monte	Lee (2nd Season)
Date	Site	W-L	Score	Opponent
2-17	Н	L	4-6	Wright State
2-18	Н	W	6-2	Wright State
2-19	Н	L	2-9	Wright State
2-22	Н	W	11-5	Western Carolina
2-24	Н	W ⁽¹³⁾	1-0	Elon
2-25	Н	W	13-5	Elon
2-26	Н	W	3-0	Elon
2-28	Н	W	9-2	Wofford
3-3	Н	L	0-2	South Carolina
3-4	N1	W	8-7	South Carolina
3-5	Α	W ⁽¹¹⁾	5-3	South Carolina
3-8	N1	W	9-2	Michigan State

3-10	Н	W	4-1	* Notre Dame
3-11	Н	W	6-5	* Notre Dame
3-12	Н	W	4-0	* Notre Dame
3-14	Н	W	10-6	Yale
3-15	Н	W	10-8	Yale
3-17	Н	L	0-2	* Virginia
3-18	н	W	7-6	* Virginia
3-19	н	W	12-1	* Virginia
3-21	Α	W	8-4	College of Charlesto
3-24	A2	W	8-2	* Boston College
3-25	A2	W	1-0	* Boston College
3-26	A2	W	2-0	* Boston College
3-28	Н	w	8-0	Furman
3-29	Н.	W ⁽¹		Winthrop
3-31	A	W	11-6	* Georgia Tech
4-1	A	L	1-5	* Georgia Tech
4-2	A	W	13-6	* Georgia Tech
4-2	A	W	4-0	Georgia
4-7	Н	W	12-1	* Virginia Tech
4-8	Н	W	6-3	* Virginia Tech
4-9	Н	W	8-3	* Virginia Tech
4-11	H	W ⁽¹		Charleston Souther
4-15	Α	W	12-10	* Florida State
4-16	Α	L	3-7	* Florida State
4-17	Α	L	6-7	* Florida State
4-19	Н	W	9-7	Georgia
4-21	Н	W	8-7	* Wake Forest
4-22	Н	W	11-0	* Wake Forest(1)
4-22	Н	L	3-8	* Wake Forest(2)
4-25	Н	W	7-2	College of Charlesto
4-28	Α	L	1-5	* North Carolina
4-29	Α	L	4-5	* North Carolina
4-30	Α	L(10	2-3	* North Carolina
5-6	Н	W	5-2	Nevada
5-7	Н	L	5-7	Nevada
5-8	Н	W	9-4	Nevada
5-9	A1	W	10-5	Furman
5-12	Н	L	2-4	* Louisville
5-13	Н	L	4-6	* Louisville
5-14	н	L	4-6	* Louisville
5-16	Н	W	11-8	Coastal Carolina
5-18	Α	L	2-3	* NC State
5-19	Α	L	10-12	* NC State
5-20	Α	W	15-6	* NC State
5-23	N3	-	3-6	+ Duke
5-26	N3	L	2-10	+ Virginia
6-2	Н	w	5-4	\$ UNC Greensboro
6-3	Н.	ü	4-9	\$ Vanderbilt
	H.	w	6-3	\$ UNC Greensboro
	- <u>n</u>	W	6-0	\$ Vanderbilt
6-4				
6-4 6-4		- 1	በ ያ	
6-4 6-4 6-5	н	L	0-8	\$ Vanderbilt
6-4 6-4 6-5 * - AC	H CC ga	ıme; -	- ACC	Tournament; \$ - NCA
6-4 6-4 6-5 * - A0	H CC ga nal; f	me; - N1,A1	- ACC - Greer	

2018 (47-16 OVERALL; 22-8 ACC, 1st (ATLANTIC))

Ranked No. 12 by Perfect Game

				y refrect dame
				e Lee (3rd Season)
Date	Site	W-L	Score	Opponent
2-16	Н	W ⁽¹⁰⁾	5-4	William & Mary
2-17	Н	W	7-6	William & Mary
2-18	Н	W	2-1	William & Mary
2-20	Н	W	12-4	Furman
2-23	Н	W	12-1	DBU
2-24	Н	W	9-1	DBU ⁽¹⁾
2-24	Н	W	3-2	DBU ⁽²⁾
2-27	Н	W ⁽¹⁰⁾	9-8	Winthrop
3-2	Α	L	2-3	South Carolina
3-3	N1	W	5-1	South Carolina
3-4	Н	W	8-7	South Carolina
3-6	Н	W	6-3	Wofford
3-7	N1	W	9-7	Michigan State
3-9				
0 0	Н	W	3-2	* Georgia Tech
3-10		W W		
	Н		3-2	* Georgia Tech
3-10	H	W	3-2 7-3	* Georgia Tech * Georgia Tech(1)
3-10 3-10	H H	W W	3-2 7-3 13-2	* Georgia Tech * Georgia Tech(1) * Georgia Tech(2)
3-10 3-10 3-13	H H H	W W	3-2 7-3 13-2 5-0	* Georgia Tech * Georgia Tech ⁽¹⁾ * Georgia Tech ⁽²⁾ Charleston Southern
3-10 3-10 3-13 3-16	H H H	W W W	3-2 7-3 13-2 5-0 0-4	* Georgia Tech * Georgia Tech(1) * Georgia Tech(2) Charleston Southern * NC State * NC State
3-10 3-10 3-13 3-16 3-17	H H H H	W W W L L	3-2 7-3 13-2 5-0 0-4 1-6	* Georgia Tech * Georgia Tech(1) * Georgia Tech(2) Charleston Southern * NC State * NC State

4-3 * Louisville⁽¹⁾

1-5 * Louisville(2)

10-2 * Boston College

9-4 * Boston College 8-3 * Boston College

6-1 Coastal Carolina

2-5 * Notre Dame

10-5 Furman

4-8	Α	W	6-3	* Notre Dame(1)
4-8	Α	W	5-2	* Notre Dame(2)
4-10	N2	L	3-6	Georgia
4-13	Н	L ⁽¹²⁾	11-12	* Miami (Fla.)
4-14	Н	L	1-6	* Miami (Fla.)(1)
4-14	Н	W	8-3	* Miami (Fla.)(2)
4-17	Α	L	1-6	Georgia
4-20	Α	W	7-5	* Wake Forest
4-21	Α	W	4-3	* Wake Forest
4-22	Α	W	9-4	* Wake Forest
4-24	Н	W	9-4	Kennesaw State
4-25	Н	W	14-4	Presbyterian
4-27	Α	W	3-2	* Virginia
4-28	Α	W	5-4	* Virginia
4-29	Α	W	9-8	* Virginia
5-5	Н	L ⁽¹³⁾	2-3	* Florida State
5-6	Н	W	12-7	* Florida State
5-7	Н	W	5-4	* Florida State
5-9	Н	W	10-8	Western Carolina
5-11	Н	L	3-6	Austin Peay
5-12	Н	W	10-1	Austin Peay
5-13	Н	W ⁽¹¹⁾	3-2	Austin Peay
5-15	Α	W	7-2	Kennesaw State
5-17	Α	W	16-6	* Pittsburgh
5-18	Α	W	4-1	* Pittsburgh
5-19	Α	W	5-0	* Pittsburgh
5-23	N3	W ⁽⁷⁾	21-4	+ Notre Dame
5-24	N3	W	7-1	+ Miami (Fla.)
5-26	N3	L	4-5	+ Florida State
6-1	Н	W ⁽¹⁰⁾	4-3	\$ Morehead State
6-2	Н	L	3-4	\$ Vanderbilt
6-3	Н	W	9-8	\$ St. John's
6-3	Н	L	6-19	\$ Vanderbilt
* - A(CC ga	ame; +	- ACC	Tournament; \$ - NCAA
Regio	nal;	N1,A1 -	Green	nville, S.C. (Fluor Field)
NIO	Ninaki		40 0	O NO Dumbana NO

N2 - North Augusta, S.C.; N3 - Durham, N.C.

2019 (35-26 OVERALL; 15-15 ACC, 4th (ATLANTIC))

				-13 ACC, 4 (AILANIIC))
	Site	W-L		e Lee (4th Season)
Date			Score	Opponent
2-15	Н	W	6-2	South Alabama
2-16	Н	W	7-2	South Alabama(1)
2-16	Н	L	3-4	South Alabama ⁽²⁾
2-18	Н.	W	7-6	Charlotte
2-23	Н	W	8-6	VMI ⁽¹⁾
2-23	Н	W	8-2	VMI ⁽²⁾
2-24	Н.	W	11-6	VMI
2-26	Н	W	14-3	East Tennessee State
3-1	Н	L	4-5	South Carolina
3-2	N1	W	11-5	South Carolina
3-3	Α	L	3-14	South Carolina
3-5	A1	W	3-1	Furman
3-9	Н	W	3-2	* North Carolina(1)
3-9	Н	W	17-3	* North Carolina(2)
3-10	Н	W	5-4	* North Carolina
3-13	Н	W	8-5	Coastal Carolina
3-15	Н	L	2-9	* Notre Dame
3-16	Н	W	5-1	* Notre Dame
3-17	Н	L ⁽¹⁰⁾	2-4	* Notre Dame
3-19	Н	W	13-1	College of Charleston
3-20	N2	W	4-1	College of Charleston
3-22	Α	W	8-1	* Boston College
3-23	Α	W	9-5	* Boston College
3-24	Α	L	2-3	* Boston College
3-26	АЗ	W	8-5	Charlotte
3-29	Α	W	6-4	* Virginia Tech
3-30	Α	W	14-1	* Virginia Tech
3-31	Α	W	12-9	* Virginia Tech
4-2	Н	L	3-5	Georgia
4-5	Н	W	5-1	* Louisville
4-6	Н	W	6-3	* Louisville
4-7	Н	L(11)	4-7	* Louisville
4-10	Н	W	2-0	Furman
4-12	Α	L	2-6	* Florida State
4-13	Α	L	2-16	* Florida State
4-14	Α	L	4-6	* Florida State
4-16	Α	L ⁽²⁰⁾	2-3	Georgia
4-19	Н	L	8-9	* Duke
4-20	н	L	3-5	* Duke
4-21	Н	L	8-9	* Duke
4-23	Н	L	6-8	Winthrop
4-24	Н	W	7-4	Tennessee Tech
4-26	Α	L	7-8	* Georgia Tech
4-27	Α	L	8-13	* Georgia Tech
4-28	Α	W	11-7	* Georgia Tech
5-4	Н	W	10-2	Gardner-Webb
5-5	A4	Ĺ	7-9	Gardner-Webb
5-7	Н.	L	7-8	Presbyterian
5-8	Н.	w	17-3	The Citadel
			2. 3	

146

3-25 A W

3-27 A1 W

3-30 H W

3-31 H W

W

3-29 H

3-25 Α

4-3 Н W

5-10	Α	L	1-6	* NC State
5-11	Α	W ⁽¹⁰⁾	4-3	* NC State
5-12	Α	L	3-8	* NC State
5-14	Α	W	14-3	Coastal Carolina
5-16	Н	W	4-3	* Wake Forest
5-17	Н	W	10-9	* Wake Forest
5-18	Н	L	5-14	* Wake Forest
5-18 5-21	H N5	L L ⁽¹¹⁾		* Wake Forest + Boston College
			5-7	
5-21	N5	L ⁽¹¹⁾	5-7 7-1	+ Boston College
5-21 5-23	N5 N5	L ⁽¹¹⁾	5-7 7-1 8-4	+ Boston College + Louisville

8-2 No E 2-3 spacestring of the ACC game; + - ACC Tournament; \$ - NCAA Regional; N1,A1 - Greenville, S.C. (Fluor Field); N2 - Columbia, S.C.; A3 - Charlotte, N.C. (BB&T Ballpark); A4 - Shelby, N.C.; N5 - Durham, N.C.; N6 - Oxford, Miss.

2020 (14-3 OVERALL; 3-0 ACC)

Ranked No. 19 by Perfect Game Head Coach - Monte Lee (5th Season)

Date	Site	W-L	Score	Opponent
2-14	Н	W	5-3	Liberty
2-15	Н	W	1-0	Liberty
2-16	Н	W	6-2	Liberty
2-19	Н	W	3-2	Furman
2-21	н	W	2-0	Stony Brook

2-22	Н	W ⁽¹⁰⁾	1-0	Stony Brook
2-23	Н	W	3-1	Stony Brook
2-25	Н	L	3-5	East Tennessee State
2-28	Α	W	7-1	South Carolina
2-29	N1	L	5-8	South Carolina
3-1	Н	W	5-2	South Carolina
3-4	Н	L	2-11	College of Charleston
3-6	Н	W	4-3	* Boston College
3-7	Н	W	12-5	* Boston College
3-8	Н	W	7-6	* Boston College
3-10	Н	W	12-0	Presbyterian
3-11	Н	W ⁽¹¹⁾	3-2	Winthrop
* - A	.CC e	game;	N1 - (Columbia, S.C. (Segra

* - ACC game; N1 - Columbia, S.C. (Segra Park); Note: Season suspended March 12 and later canceled due to a coronavirus (COVID-19) pandemic.

2021 (25-27 OVERALL; 16-20 ACC, 5th (ATLANTIC))

2-21	Н	W ⁽¹⁰⁾	8-7	Cincinnati
2-27	N1	L(11)	2-3	South Carolina
2-28	Α	L	7-8	South Carolina
3-2	Н	W	7-3	East Tennessee State
2.5	ш	۱۸/	12.7	* Notro Damo

3-6	Н	L	1-3	* Notre Dame
3-7	Н	L	2-3	* Notre Dame
3-9	Н	L	2-12	USC Upstate
3-12	Α	L	3-8	* North Carolina
3-13	Α	L	4-5	* North Carolina
3-14	Α	L	3-5	* North Carolina
3-16	Н	W	7-2	Georgia State
3-19	Н	W	8-2	* Virginia Tech
3-20	Н	L	3-11	* Virginia Tech
3-21	Н	W	4-2	* Virginia Tech
3-23	N2	W	6-4	Georgia Southern
3-26	Α	W	16-12	* Boston College
3-27	Α	W ⁽¹	0) 9-3	* Boston College(1)
3-27	Α	W	7-2	* Boston College(2)
3-30	Н	L	0-2	Georgia
4-2	Α	W	10-6	* NC State
4-3	Α	W	9-3	* NC State
4-4	Α	L	5-9	* NC State
4-9	Н	W	6-1	* Virginia
4-10	Н	L	4-8	* Virginia
4-11	Н	L	5-6	* Virginia
4-13	Н	L	6-13	College of Charleston
4-16	Α	L	3-12	* Miami (Fla.)
4-17	Α	L	2-10	* Miami (Fla.)
4-18	Α	L	2-3	* Miami (Fla.)
4-20	Α	L	7-8	Georgia
4-23	Н	W	5-2	* Wake Forest

4-25	Н	W	6-4	* Wake Forest ⁽¹⁾
4-25 4-30	<u>H</u>	W	3-2 11-3	
5-1	н.	W	5-4	* Louisville
5-2	Н	W	15-5	
5-5	Н	W	9-2	USC Upstate
5-7	Α	L	1-6	* Georgia Tech
5-8	Α	L	5-6	* Georgia Tech
5-9	Α	L	8-9	* Georgia Tech
5-11	Н	W	7-2	South Carolina
5-14	Α	L	3-8	* Florida State
5-15	Α	W	9-5	* Florida State
5-16	Α	L	6-9	* Florida State
5-20	Н	L	1-5	* Duke
5-21	Н	L	8-14	* Duke
5-22	Н	L	2-4	* Duke
5-25	N3	L	10-15	+ Louisville
5-26	N3	W	11-5	+ Georgia Tech
* - A	CC g	game;	+ - A	CC Tournament; N1 -
Greer	ville,	S.C.;	N2 - N	lorth Augusta, S.C.; N3

- Charlotte, N.C.

2022 (35-23 OVERALL; 13-16 ACC, 6th (ATLANTIC)) Head Coach - Monte Lee (7th Season)

	iead	Coacn	- IVIOIIL	e Lee (7th Season)
Date	Site	W-L	Score	Opponent
2-18	Н	W	9-0	Indiana
2-19	Н	W	19-4	Indiana
2-20	Н	W ⁽¹⁰⁾	5-4	Indiana
2-22	Н	W	2-1	College of Charleston
2-25	Н	W	6-1	Hartford
2-26	Н	W	13-3	Hartford ⁽¹⁾
2-26	Н	W	28-3	Hartford ⁽²⁾
3-1	Н	W	8-5	USC Upstate
3-4	Α	W	3-2	South Carolina
3-5	N1	W	10-2	South Carolina
3-6	Н	W	5-2	South Carolina
3-9	N2	W	4-2	Michigan State
3-11	Н	W	9-6	Northeastern
3-12	Н	W	10-4	Northeastern
3-13	Н	L	3-5	Northeastern
3-15	Н	L	1-6	Georgia State
3-18	Н	L	4-11	* Miami (Fla.)
3-19	Н	L	1-4	* Miami (Fla.)
3-20	Н	W	20-5	* Miami (Fla.)
3-22	Н	L	7-16	Coastal Carolina
3-23	Н	W	10-2	Winthrop
3-25	Α	L	0-8	* Pittsburgh ⁽¹⁾
3-25	Α	L	7-10	* Pittsburgh ⁽²⁾
3-29	Α	W	9-3	Winthrop
4-1	Н	W	14-3	* NC State
4-2	Н	L	2-5	* NC State
4-3	Н	L	7-9	* NC State
4-5	Н	W	4-3	Georgia
4-8	Α	L	1-4	* Notre Dame
4-9	Α	L	1-8	* Notre Dame
4-10	Α	L	3-9	* Notre Dame
4-12	N2	W	11-2	USC Upstate
4-15	Α	W	1-0	* Wake Forest
4-16	Α	L ⁽¹⁰⁾	9-12	* Wake Forest
4-17	Α	W	10-8	* Wake Forest
4-19	Α	W	8-4	Georgia
4-20	Н	W	12-2	East Tennessee State
4-22	Н	W	6-4	* Florida State
4-23	Н	L	3-4	* Florida State
4-24	Н	W	8-5	* Florida State
4-26	Н	W	12-3	Presbyterian
4-27	Н	W	17-4	Wofford
4-29	Α	L	2-7	* Louisville
4-30	Α	L	8-10	* Louisville
5-1	Α	L 1	15-18	* Louisville
5-6	Н	W	9-3	* Georgia Tech
5-7	Н	W	12-9	* Georgia Tech
5-8	Н	W	14-2	* Georgia Tech
5-10	N1	L	5-7	College of Charleston
5-13	Α	L	6-11	* Virginia
5-15	Α	W	8-2	* Virginia ⁽¹⁾
5-15	Α	L	3-6	* Virginia ⁽²⁾
5-17	Α	L	2-17	Coastal Carolina
5-19	,,,			* Baston Callana
	H	W	15-1	* Boston College
5-20		W	15-1 6-2	* Boston College
	Н			
5-20	H	W	6-2	* Boston College
5-20 5-21	H H	W W	6-2 5-0	* Boston College * Boston College

* - ACC game; + - ACC Tournament; N1 - Columbia, S.C. (Segra Park); N2 - Greenville, S.C.; N3 - Charlotte, N.C.

Note: Clemson home games in **bold**.

	NICK HOFFMANN PITCHED A COMPLETE GAME IN CLEMSON'S 7-2 WIN AT BOSTON COLLEGE IN THE SECOND GAME OF A DOUBLEHEADER ON MARCH 27, 2021.

LAST TIME IT HAPPENED (INDIVIDUAL)

3 HOME RUNS BY 1 PLAYER

Clemson - It had been three years since a Tiger had hit three homers in one game, but Caden Grice pulled the trick against Louisville at Doug Kingsmore Stadium on April 30, 2021 in a game the Tigers won 11-3. He went 3-for-5 with three home runs and eight RBIs in the game. He hit a grand slam in the first inning, a solo homer in the third inning and a three-run home run in the fifth inning.

Opponent - Georgia State shortstop Griffin Cheney hit three home runs and totaled four RBIs against the Tigers at Doug Kingsmore Stadium on March 15, 2022. Cheney hit a two-run homer in the first inning. In the third inning, Cheney hit a solo homer, then he belted a solo homer in the eighth inning. The Panthers won the game 6-1.

4 HITS BY 3 PLAYERS

Clemson - Sam Hall went 4-for-6 with two doubles, four RBIs and three runs, Grayson Byrd went 4-for-5 with a double, five RBIs and two runs and Bryar Hawkins went 4-for-5 with a homer, three RBIs and three runs in Clemson's 17-3 win over No. 3 North Carolina at Doug Kingsmore Stadium in the second game of a doubleheader on March 9, 2019. It was the first time since 2003 and second time since 1985 a Tiger trio accomplished the feat.


Opponent - Georgia Tech accomplished this feat for the first time by a Tiger opponent in 13 years on April 18, 2010 in Atlanta. Three Yellow Jackets had at least four hits in the 11-3 win over Clemson. Jeff Rowland had four hits, three RBIs and three runs, Tony Plagman had four hits, two RBIs and two runs, and Jacob Esch had four hits, one RBI and two runs.

5 HITS BY 1 PLAYER

Clemson - Spencer Kieboom went 5-for-5 with two RBIs and one run in Clemson's 11-8 win at Georgia Tech on April 29, 2012.

Opponent - Patrick Frick of Wake Forest went 5-for-6 with two RBIs and four runs against the Tigers at Doug Kingsmore Stadium on May 18, 2019 in the Demon Deacons' 14-5 win.

WA	LKOFF HOME RUNS		
Player	Opponent (Date)	Score	RBI
Bill Barnett	Furman (4-22-1953)	13-12	1
Calvin Weeks	East Tennessee State (3-15-1969)	5-4	1
Mike Ward	Virginia Tech (3-21-1969)	5-4	1
Billy Weems	Toledo (3-24-1977)	5-3	2
Bill Foley	Ole Miss (5-20-1977)	8-7	1
Robbie Allen	Wake Forest (3-14-1980)	5-4	1
Jimmy Key	Wake Forest (4-24-1981)	6-5	1
Chuck Baldwin	Alabama (4-2-1985)	5-4	1
Brian Kowitz	Georgia (2-25-1988)	13-12	1
Joe DeBerry	Ohio (3-20-1990)	6-4	2
Billy McMillon	Columbus (3-30-1991)	2-1	1
Chad Phillips	Missouri State (3-20-1993)	5-4	1
Seth Brizek	NC State (4-8-1994)	10-8	2
Doug Livingston	Coastal Carolina (3-2-1996)	8-7	3
Eric DeMoura	North Carolina (5-6-1997)	5-4	3
Jeff Baker	Winthrop (4-3-2002)	6-4	2
Michael Johnson	East Tennessee State (4-23-2003)	6-3	3
Brad McCann	Georgia Tech (4-25-2003)	9-7	3
Tyler Colvin	Oral Roberts (6-9-2006)	11-8	4
Doug Hogan	Georgia Tech (4-27-2007)	3-2	1
Jeff Schaus	Coastal Carolina (4-21-2009)	5-3	4
Richie Shaffer	Tennessee Tech (5-8-2012)	9-8	1
Jon McGibbon	Florida State (5-25-2012)	9-7	3
Steven Duggar	Wake Forest (4-14-2013)	6-4	2
Kevin Bradley	USC Upstate (5-14-2013)	8-7	3
Seth Beer	Boston College (3-20-2016)	3-2	1
Jordan Greene	Florida State (5-7-2018)	5-4	1
Grayson Byrd	Austin Peay (5-13-2018)	3-2	1
Logan Davidson	North Carolina (3-10-2019)	5-4	2
Alex Urban*	Georgia Southern (3-23-2021)	6-4	2
Davis Sharpe	Wake Forest (4-25-2021)(1)	6-4	2
* - pinch-hit hom	e run		



5 HITS BY 2 PLAYERS

Clemson - Brooks Shumake hit a homer and four singles and Jimmy Key added two doubles and three singles against Georgia Southern at Statesboro, Ga., on May 13, 1982 in a game Clemson won 25-5.

Opponent - South Carolina's **Derick Urquhart** totaled five hits and **Ryan Bordenick** added six hits, as the Gamecocks defeated Clemson by a score of 38-16 in Columbia, S.C., on April 23, 1997. It was the first time since 1980 that two opposing players accomplished this feat.

BACK-TO-BACK HOME RUNS

Clemson - Blake Wright and Max Wagner hit back-to-back solo homers with two outs in the first inning against Florida State at Doug Kingsmore Stadium on April 23, 2022.

Opponent - Nick Biddson, Gavin Cross and Tanner Schobel of Virginia Tech hit back-to-back-to-back homers with two outs in the third inning in the Hokies' 18-6 win in the ACC Tournament at Charlotte, N.C. on May 26, 2022.

CYCLE BY 1 PLAYER

Clemson - Gary Burnham performed the feat at UT Arlington on Feb. 18, 1995. **Burnham** had a double in the first inning, a triple in the third, walked in the fifth, struck out in the sixth, hit a three-run homer in the seventh and completed the cycle with a single in the ninth inning. He added four RBIs and scored four runs.

Opponent - Chris Pittaro of North Carolina in Chapel Hill on March 21, 1981 had a double in the first, a single in the second, a home run in the third and a triple in the sixth, along with two RBIs. North Carolina defeated the Tigers by a score of 10-7.

GRAND SLAM

Clemson - Max Wagner hit a grand slam with one out in the eighth inning in Clemson's 6-4 win over Florida State at Doug Kingsmore Stadium on April 22, 2022.

Opponent - Dale Thomas of Coastal Carolina hit a grand slam at Conway, S.C. on May 17, 2022. The grand slam came with no outs in the fourth inning in a game Coastal Carolina won 17-2.

INSIDE-THE-PARK HOME RUN

Clemson - Bryce Teodosio hit a solo inside-the-park home run with two outs in the sixth inning in Clemson's

11-5 win against Georgia Tech in the ACC Tournament at Charlotte, N.C. on May 26, 2021.

Opponent - N/A

NO-HITTER

Clemson - Five Tigers combined to pitch Clemson's first no-hitter in 25 years in the Tigers' 14-0 win over USC Upstate at Doug Kingsmore Stadium on March 18, 2009. Justin Sarratt, Scott Weismann, Kyle Deese, Tomas Cruz and Matt Vaughn combined to allow just two baserunners and faced only one batter over the minimum.

Opponent - Auburn's Dana Becton and Ken Deriso combined to no-hit Clemson for the first time in almost 16 years on March 11, 1979 at Auburn. Becton pitched the first six innings and struck out seven batters, while Deriso hurled the last three innings and struck out four batters. Clemson lost the game by a score of 10-1, as the Tigers scored a run on two errors and a passed ball.

SHUTOUT BY 1 PITCHER

Clemson - Tyler Jackson pitched a shutout when he blanked Vanderbilt at Doug Kingsmore Stadium on June 4, 2017. He allowed two hits and one walk with three strikeouts in the Tigers' 6-0 win.

Opponent - Andrew Suarez of Miami (Fla.) went the distance against Clemson at Coral Gables, Fla., on April 21, 2013. He allowed six hits with five strikeouts in a game Miami won 7-0.

TRIPLE PLAY

Clemson - Clemson completed its first triple play in 24 years against George Mason on Feb. 26, 1995 at Doug Kingsmore Stadium. Mark Watson gave up a leadoff walk to Joey Goodwin in the fourth inning, followed by a single by Ron Pennell. Brendan Pickett hit a line shot to first-baseman David Miller, who stepped on first to double off Pennell and threw to Seth Brizek at second, and the throw beat Goodwin for the third out. The Tigers won 9-3.

Opponent - Dan Griffin, Matt Robinson and Rick Figueredo of Florida State combined for a triple play on March 2, 1983 in Tallahassee. After Bob Paulling singled and Craig Roberson walked to open the second inning, Jamie Swanner grounded to Griffin, who forced Paulling at third. Griffin threw to Robinson, forcing Roberson at second, and Robinson relayed to Figueredo at first for the putout on Swanner. The teams tied 3-3 in 10 innings.

